
# lar Electronics® DECEMBER 1978/\$1 WORLD'S LARGEST-SELLING ELECTRONICS MAGAZINE

AM Stereo — Soon On The Air? Security Systems to Protect Property Electronic Gifts to Buy and Build

Build a Computer-vs-You Chess Game

PLUS: 1978 ARTICLE **INDEX** 



Retailers: Notice of display-allowance plan is within last three pages.

62156 VD

SOSIBE DEK PESONOSO IFID NOALS

te LR-120Db AM/Stereo FM Receiver 819 Cassette Deck Crown DL2 Digilogic Control Center

issue

# FOR THOSE OF YOU WHO ARE HAVING SECOND THOUGHTS ABOUT YOUR FIRST CB.

Move up to the all-new Cobra 29GTL. It's the third generation of the trucker-proven Cobra 29. And like the 29 and the 29XLR before it, it advances the state of the art.

Transmitter circuitry has been refined and updated to improve

performance.

Receiver circuits have been redesigned to include dual FET mixers, a monolithic crystal filter and a ceramic filter to reduce interference and improve reception.

By improving the transmitter circuitry the 29GTL keeps you punching through loud and clear. By incorporating new features for better reception everything you copy comes back loud and clear.

So if you're having second thoughts about your first CB, make your next CB the Cobra 29GTL.

We back it with a guaranteed warranty and a nationwide network of Authorized Service Centers where factory-trained technicians are available to help you with installation, service and advice.

But more important than that, we sell it at a price you won't have second thoughts about.



# Punches through loud and clear.

Cobra Communications Products DYNASCAN CORPORATION 6460 W. Cortland St., Chicago, Illinois 60635

Write for color brochure


EXPORTERS: Empire · Plainview, N.Y · CANADA: Atlas Electronics · Ontario

CIRCLE NO. 11 ON PREE INFORMATION CARD



The JS&A Mini Travel Alarm will fit in your briefcase, pocket or purse and is no larger than four quarters.





The new JS&A Chess Computer plays six levels of chess and costs only \$99.95.

# The Winners

These two products continue to be our best sellers. Can you figure out why?

The two products shown above are our best selling new products. The Chess Computer compares with similar computers selling for up to \$400. The JS&A Mini Travel Alarm compares to the \$100 Seiko alarm but is smaller and less than half the price.

Is there more to these products than value? Let's take a closer look. The following are descriptions of these two new items with our conclusions at the end.

# THE MINI TRAVEL ALARM

It's small. And because it's small, it fits anywhere. In your briefcase or in your pocket.

The new JS&A Mini Travel Alarm measures only 3/8" x 11/4" x 21/2" and has a small easel support on the back. Just set the alarm, and the electronic beep will wake you up. The clock movement is totally solid-state, and a built-in night light lets you view the time in the dark.

But the JS&A Mini Travel Alarm does more. First, it makes a great pocket watch. The small imitation black leatherette carrying case that comes with the unit has a window so you can view the time even when the unit is in its case. Secondly, it tells accurate time—within fifteen seconds accuracy per month. And finally, it's inexpensive—only \$29.95 complete with carrying case and two readily-available hearing aid batteries. It makes a perfect gift for everyone on your gift list.

There is also a deluxe version with a built-in timer and dual time zone capability. You can now display one time while keeping the second time in memory.

The Mini Travel Alarm can be ordered by

calling our toll-free number below or sending your check for \$29.95 for the regular version or \$39.95 for the deluxe version. Please add \$2.50 postage and handling and Illinois residents add 5% sales tax.

# THE JS&A CHESS COMPUTER

It's a chess-playing robot. The new JS&A Chess Computer is not only programmed with the rules of international chess, but it has a brain that thinks for itself.

You enter your move and the computer examines all the probabilities and makes its move. There are six levels of play—from beginner to professional—so the game increases in difficulty as you become more proficient. And you can change levels right in the middle of a game if the robot starts to beat you.

The computer is small, easy to store, and is played with your own board and chess pieces. The JS&A Chess Computer has been programmed to handle all the international chess rules including castling, en passant, and pawn promotion. The entire unit is housed in a handsome case only 4" x 7" x 2½" high, weighs 14 ounces and comes with an AC adapter.

One of the major breakthroughs has been its price. The JS&A Chess Computer is available for only \$99.95 complete with AC adapter and complete instructions. (Add \$2.50 for postage and handling and Illinois residents please add 5% sales tax.) If you play chess, you already own half of the system—your board and chess pieces. With JS&A's Chess Computer, you'll own the other half plus a very clever opponent.

# **OUR CONCLUSIONS**

Why are the above two products so successful? Value would seem the most obvious reason. These products easily represent 50% lower prices than popular brand name products. Or is it features? Each product has real advantages over the competition. Or is it simply our 30 day trial period? It's the most consumer-oriented way to use and experience a product before you buy.

Why do people buy these products from JS&A? Value? Certainly. Features? Yes. But most importantly, we give you the assurance that if you are not satisfied with any JS&A product, you may return it within 30 days for a prompt and courteous refund. There's no stuffy sales clerk to ask you embarrassing questions, no parking problems, and no long lines. And we'll even refund our \$2.50 postage and handling charge.

Why not join the space-age revolution with one or both of our most exciting new products. Order any one of our two winners at no obligation, today.



# Bearcat® 250 Features:

- 50 Channels/5 banks—Program 50 frequencies from infinite frequency combinations. Designate certain banks for specific types of activity, for example, use bank 1-10 for Police. 11-20 for Secret Service. 21-30 for Drug Enforcement Agencies, etc.
- 5-Band Coverage—Includes Low and High VHF bands. UHF and 2 meter plus ¾ meter amateur bands. With special programming techniques, this unit can monitor additional frequencies not published in factory specifications
- Self-Destruct—In case your scanner falls into enemy hands, you can electronically erase up to 64 frequencies in storage memory with only two key strokes.
- Search/Store—"Hands-off" automatic search operation that locates and "remembers" active frequencies.
- Search/Recall—Used in conjunction with search, displays frequencies found in search/store sequence.
- Communications Electronics\*—quality control approval rating #1. Our highest quality grade for technologically sophisticated equipment.
- Crystalless—Without ever buying a crystal, you can select from all local frequencies by simply pushing a few buttons.
- Priority—Samples programmed priority frequency on channel 1 every 2 seconds regardless of other scanner operations—important for professionals who must monitor a certain frequency.
- Time—Brilliant digital LED clock—will display hours, minutes and seconds. Extremely accurate!
- Count—Frequency "traffic analysis" may be easily recorded to keep track of potentially hostile forces. Automatically counts numbers of transmissions on each channel to determine the most active frequencies.
- Non-Volatile Memory-No batteries required to retain memory, even when scanner is unplugged. MNOS integrated circuit utilized for memory.
- Scrambler/Tape Audio Output-Top secret cryptographic messages may be received and decoded by connecting the Bearcai 250's audio output Jack to a correctly keyworded decrypting device, even if it utilizes the National Bureau of Standards. Data Encryption Standard.
- Small Size—The Bearcat 250's small physical size lends iself to government monitoring applications. When used with a battery power supply and a tape recorder, the Bearcat 250 may be easily concealed in an attache case for unattended, unobtrusive surveillance.
- Auxiliary—On/Off control of auxiliary equipment (tape deck, alarm, light, motor) when transmissions occur on programmed channels. Now, law enforcement agents can activate a tape recorder by remote control when a "body mike" transmission is received.
- **Speed**—Choice of either 15 or 5 channels per second scan speed for closer monitoring of desired frequencies
- Limit—Sets the upper and lower frequencies of the user controlled search range.
- Birdie-Lockout—Avoid annoying scanner "lockup" during search mode. Scanner will skip over any programmed birdies!
- Search Direction-Determines in which direction search goes for faster return to desired frequencies
- Direct Channel Access-Move directly to desired
- channel without stepping through all channels
   Automatic Squelch—Factory-set squelch
- itomatically blocks out unwanted noise
- **Decimal Display**—Shows frequency and channel number as well as programmed function.
- Deluxe Keyboard-Makes frequency and feature election easy for simple programming
- Patented Track Tuning—Receive frequencies across the full band without adjustment. Circuitry is automatically aligned to each frequency monitored.
- Selective Scan Delay—Adds a two-second delay to prevent missing transmissions when "calls" and 'answers" are on the same frequency.
- Extended Frequency Coverage—With special programming techniques, the Bearcar 250 can monitor 125-146 MHz. and 399-420 MHz in addition to the normal frequencies, without special modifications.
- Simple Programming—Simply punch in on the keyboard the frequency you wish to monitor.
- Space Age Circuitry—Custom Integrated circuits a Bearcat tradition in scanning radios.
- Rolling Zeros—This Bearcat exclusive tells you which channels your scanner is monitoring.
- UL Listed/FCC Certified—In addition to the #1 rating from Communications Electronics," the UL and FCC certification assures you of quality design and manufacture.

The new Communications Electronics Bearcat® 250 is an incredible scanning radio offering the scanning professional and the knowledgeable scanning enthusiast more monitoring capabilities, more frequency versatility, than any other scanning monitor available today.

It uses patented Bearcar integrated circuitry, so there's never a crystal to buy. With pushbutton ease, up to 50 channels can be programmed in five banks of ten channels each. The keyboard is easy to comprehend, simple to use. All functions are Instantly displayed in bright LED numbers and letters.

All programmed frequencies and pertinent scan in structions are memorized in an electronic memory that operates even when the unit is unplugged from wall power-there is no need for batteries.

Not only will the Bearcat 250 capture more scanning action, it will "remember" where and how often it heard that action. Now it's easy to Identify which frequency is used most often. It will search automatically through a selected frequency range and memorize in its search memory up to 64 active frequencies. To determine what frequencies were found during the search store mode, simply push the recall button and they will be displayed one at a time. Press the enter key and any of these frequencies is entered automatically into the scan



# Bearcat® 250 Specifications

### Frequency Reception Range

32-50 MHz 146-174 MH VHF Band 420-512 MHz **UHF** Band

### Extended frequency range

extended frequency range
With special programming techniques the
Bearcat 250 will also cover the fallowing
frequencles with a reduction in sensitivity
VHF Band
UHF Band
399-420 MHz

Scanner Dimensions 27.0 cm Wide x 7.6 cm High x 19.4 cm Deep (10%" Wide x 3" High x 7%" Deep)

### Scanner Weight 2 27 Kilogr

(5 pounds)

# Shipping Weight 3.18 Kilograms

(7 pounds)

Power Requirements (Note: 220 Volt AC Export model may be available April. 1979) 110-130 V ac. 60 Hz, 15 Watts 12-15 V dc. 8 Watts

Audio Output Al least 2.0 Watts rms

# Antenna

Telescoping (supplied)

Scan Rate 15 or 5 channels per second

# Sensitivity

0.4 microvolts for 12dB SINAD on VHF bands. UHF band slightly less

# Selectivity

Better than: -60dB @ ±25 KHz

Audio Quality

The BC-250's audio is more noise-free and suffers less distortion than the Bearcat 210 by a margin of 10 dB or more.

Image Rejection
The Bearcat 250 rejects image frequencies by at least 8 dB better in all bands than the Bearcat 210.

Connectors

External antenna and speaker, AC & DC Power; Auxiliary control output, tape audio output

# Accessories

Vehicle mounting bracket and hardware. AC & DC power cords

The Communications Electronics Bearcat 250 even has an automatic count function that remembers how often any or all programmed frequencies were activated by transmissions while scanning. This will help you determine the value of your frequency selections. The Bearcat 250 will literally search and seize active frequencies.

An important feature for professionals who must monitor a specific frequency is the priority channel, Channel 1. If desired, whatever frequency is programmed for this channel will be sampled every two seconds anytime the set is turned on.

S 1 COMMUNICATIONS **ELECTRONICS** 

Box 1002, Ann Arbor, Michigan 48106 U.S.A.



The Bearcat 250 has an auxiliary output feature which can be programmed to actuate external devices such as a light, alarm, motor

# ONE-YEAR LIMITED WARRANTY

With your Bearcat 250, we will send all accessories, a complete set of simple operating instructions and a one-year limited warranty. If service is ever required. just send your receiver to one of our approved national service centers. When you purchase your scanner from Communications Electronics, you're buying from the world's leader in no-crystal scanners. We've sold more synthesized scanners than any other com
NO OBLIGATION 31 DAY TRIAL

Test our Bearcat 250 for 31 days before you decide to keep it. If you do, you'll own the most sophisticated and technologically advanced scanner in the world. If for any reason you are not completely satisfied, return it in new condition with all accessories in 31 days, for a courteous

# and prompt refund (less shipping charges). ADVANCED YET UNCOMPLICATED

Besides all the advanced features that put the Communications Electronics Bearcot 250 light years ahead of any other scanning radio. It has the superior engineering and "standard" features that have made Bearcat the greatest selling scanner in America.

Bearcat's patented track tuning insures full band coverage for maximum reception. And a single electronically switched antenna eliminates the need for an additional low band antenna. A detailed service manual is also available for \$15.00 postpaid.

BUY WITH CONFIDENCE

The Communications Electronics Bearcat 250 is an extraordinary scanning instrument. It provides virtually any scanning function that the most professional monitor could require. The Bearcar 250 lets those who need to know, know more. To get the Jastest delivery of your super synthesized Bearcat 250, send or phone your order directly to our Bearcat Scanner Distribution Center." Mail orders to: Communications Electronics. Box 1002 - Department PE12. Ann Arbor, Michigan 48106 U.S.A. Send \$319.00 plus \$5.00 for U.P.S. shipping or \$9.00 for U.P.S. air shipping (Michigan residents please add 4% sales tax). Foreign orders invited at a slightly higher cost. International customers, please read special shipping information (in our catalog) before ordering. Further price discounts are available to quantity buyers. Suggested list price is \$399.95 but you can get 6 Bearcat 250 s @ \$309.00. 12 units @ 299.00. 24 units @ \$289.00, 48 units @ \$279.00. 96 units @ \$269.00. 252 units and up @ 259.00. Add \$15.00 for each 6 scanners ordered for U.P.S. U.S. ground shipping. Add \$195.00 shipping charge for each 6 scanners. on international shipments or write for a pro-forma invoice. If you have a Master Charge or Visa card you may call and order toll free 800-521-4414 to place a credit card order. If you are outside the U.S. or in Michigan dial ordering. Further price discounts are available to quantity order. If you are outside the U.S. or in Michigan dial 313-994-4444. All order lines at Communications Electronics" are staffed 24 hours.

Since this Bearcat scanner is the most popular unit ordered through our Scanner Distribution Center." you must order your Bearcat 250 today at no obligation, to assure prompt delivery.

Autoprogramming," Scanner Distribution Center" and CE Autoprogramming, Scamer Distribution Center and Scallogos are trademarks of Communications Electronics."

Bearcat<sup>®</sup> is a registered trademark of Masco Corporation of Indiana.

Copyright \*1978 Communications Electronics\*

master charge



**ORDER YOUR BEARCAT 250** TODAY!

FOR YOUR FREE COMMUNICATIONS ELECTRONICS BEARCAT® SCANNER CATALOG. CIRCLE 1 ON FREE INFORMATION CARD

# Popular Electronics®

**VOLUME 14, NUMBER 6** 

WORLD'S LARGEST-SELLING ELECTRONICS MAGAZINE

# Coming Next Month

- A GUIDE TO PROJECTION TV RECEIVERS
- BUILD A UNIVERSAL **ELECTRONIC TIMER**
- FREQUENCY CONTROL METHODS FOR FM TUNERS/RECEIVERS

NOTE: PART 3 of THE MINI-WAVE, SCHEDULED FOR DECEMBER, WILL BE PUBLISHED IN JANUARY. WATCH FOR IT THEN!

# Cover Art by George Kelvin

POPULAR ELECTRONICS, December 1978, Volume 14, Number 6. Published monthly at One Park Avenue, New York, NY 10016. One year subscription rate for U.S. and Possessions, \$13.00; Canada, \$16.00; all other countries, \$18.00 (cash orders only, payable in U.S. currency). Second Class postage paid at New York, NY and at additional mailing offices. Authorized as second class mail by the Post Office Department, Ottawa, Canada, and for payment of postage in cash.
POPULAR ELECTRONICS including ELECTRONICS WORLD, Trade Mark Registered. Indexed in the Reader's Guide to Periodical Literature.
COPYRIGHT of 1978 BY ZIFF-DAVIS PUBLISH-ING COMPANY. ALL RIGHTS RESERVED.
ZIff-Davis also publishes Boating, Car and Driver, Cycle, Flying, Popular Photography, Skiing, Stereo Review, Electronic Experimenter's Handbook, Tape Recording & Buying Guide, Stereo Drectory & Buying Guide, and Communications Handbook.

Handbook.

Material in this publication may not be reproduced in any form without permission. Requests for permission should be directed to Jerry Schneider, Rights and Permissions, Zith-Davis Publishing Co., One Park Ave., New York, NY 10015.

Editorial correspondence: POPULAR ELEC-TRONICS, 1 Park Ave., New York, NY 10016. Edi-torial contributions must be accompanied by re-turn postage and will be handled with reasonable care; however, publisher assumes no responsi-bility for return or safety of manuscripts, art work, or models.

Forms 3579 and all subscription correspondence: POPULAR ELECTRONICS, Circulation Dept., P.O. Box 2774, Boulder, CO 80302. Please allow at least eight weeks for change of address. Include your old address, enclosing, if possible, an address label from a recent issue.

The publisher has no knowledge of any proprietary rights which will be violated by the making or using of any items disclosed in this







# **Feature Articles**

- **DOLBY FM BROADCASTING / Julian Hirsch** 24
- AM STEREO-SOON ON THE AIR? / Joe DeAngelo 59
  - Five proposals have been made to the FCC. One may be on the air in 1979
- HOLIDAY SEASON ELECTRONIC GIFTS PE EDITORS WISH THEY'D RECEIVE 74
- SHORTWAVE BROADCASTS IN ENGLISH TO NORTH AMERICA. 94
- NOV. 1978 to MARCH 1979 / Glenn Hauser
- POPULAR ELECTRONICS INDEX, VOLUMES 13 & 14, 1978. 99

# Construction Articles

- 49 **BUILD A COMPUTER-VS-YOU CHESS GAME / Bill Green** Microprocessor-based game has three player levels.
- **SECURITY FOCUS: TWO ELECTRONIC SYSTEMS** 66 TO PROTECT YOU AND YOUR PROPERTY
- AN INFRARED INTRUSION SYSTEM / Hank Olson 66
- A PORTABLE ALARM FOR SINGLE ENTRIES / John Hollabaugh 69

# Columns

- STEREO SCENE / Ralph Hodges 14
  - So You Want to Build . . . A Speaker?
- SOLID STATE / Lou Garner 78 Holiday Projects.
- 83 HOBBY SCENE Q&A / John McVeigh
- **EXPERIMENTER'S CORNER / Forrest M. Mims** 84 The 74154 Multiplexer.
- **COMPUTER BITS / Leslie Solomon** 90 Enhanced Graphics.

# Julian Hirsch Audio Reports

- LAFAYETTE MODEL LR-120Db AM/FM STEREO RECEIVER 32
- **DUAL MODEL C 819 CASSETTE DECK** 38
- CROWN MODEL DL2 DIGILOGIC CONTROL CENTER 42

# Departments

- 4 EDITORIAL / Art Salsberg FCC Stomps on R-F Modulators.
- 6
- 8 **NEW PRODUCTS**
- 93 **SOFTWARE SOURCES**
- 98 **OPERATION ASSIST**
- 121 **ADVERTISERS INDEX**
- **NEWS HIGHLIGHTS IN BRIEF** 122

# **Popular Electronics**\*

JOSEPH E. MESICS
Publisher

ARTHUR P. SALSBERG

Editorial Director

LESLIE SOLOMON
Technical Director

JOHN R. RIGGS
Managing Editor

IVAN BERGER Senior Editor

ALEXANDER W. BURAWA

Features Editor

EDWARD I. BUXBAUM
Art Director

JOHN McVEIGH

Assistant Technical Editor

ANDRE DUZANT
Technical Illustrator

CARMEN VELAZQUEZ

Production Editor

RUTH POLSKY Editorial Assistant

Contributing Editors
Hai Chamberlin, Lou Qarner, Qienn Hauser
Julian Hirsch, Raiph Hodges, Forrest Mims

JEFF NEWMAN

Assistant to the Editor

LINDA BLUM

Advertising Service Manager

KATHERINE REINHARDSEN

Executive Assistant

EDGAR W. HOPPER

Publishing Director

ZIFF-DAVIS PUBLISHING COMPANY
Philip B. Korsant, President
Furman Hebb, Executive Vice President
John R. Emery, Sr. Vice President, Finance
Phillip T. Heffernan, Sr. Vice President
Edward D. Muhlfeld, Sr. Vice President
Philip Sine, Sr. Vice President, Secretary
awrence Sporn, Sr. Vice President, Circulation and Marketing
Arthur W. Butzow, Vice President, Production

George Morrissey, Vice President Sydney H. Rogers, Vice President Sidney Holtz, Vice President Albert S. Traina, Vice President Paul H. Chook, Vice President Edgar W. Hopper, Vice President Robert N. Bavier, Jr., Vice President Selwyn Taubman, Treasurer

W. Bradford Briggs, Vice Chairman

ZIFF CORPORATION
William Ziff, Chairman
I. Martin Pompadur, President
Hershel B. Sarbin, Executive Vice President

ZIFF-DAVIS PUBLISHING COMPANY Editorial and Executive Offices One Park Avenue, New York, New York 10016 212-725-3500 Joseph E. Mesics (725-3568) John J. Corton (725-3578) Bonnie B. Kaiser (725-3580)

Midwestern Office Suite 1400, 180 N. Michigan Ave., Chicago, IL 60601 (312-346-2600) Midwest Representative: Buzz Vincent

Western Office
9025 Wilshire Boulevard, Beverly Hills, CA 90211
213-273-8050: BRadshaw 2-1161
Western Advertising Manager: Bud Dean

Western Representative: Norm Schindler Suite 205, 20121 Ventura Blvd. Woodland Hills, CA 91364 (213-999-1414)

Japan: James Yagi, Oji Palace Aoyama; 6-25, Minami Aoyama, 6 Chome, Minato-Ku, Tokyo, 407-1930/6821, 582-2851

# **Editorial**

# FCC STOMPS ON R-F MODULATORS

I felt it was just a matter of time before the FCC turned its attention to the widespread use of r-f modulators for equipment other than video games. It finally did, advising that it plans to notify makers of r-f modulators that sales of the devices are illegal!

The FCC is pointedly talking about adding separate r-f modulators to personal computers, though the principle could well be carried over to security systems. Most personal computers are not supplied with r-f modulators and TV antenna isolation switches, as are TV video games. A modulator and computer combined, however, are considered to be class I TV devices; separately, they do not fall into this classification. Together, then, they must be approved by the FCC.

One does not require an r-f modulator to obtain video, of course, Simply use a video monitor or connect the computer directly to the video amplifier circuit of a conventional TV receiver. The former route is costlier, but you'll get the sharpest pictures. This is especially important when viewing the small characters generated by some computer systems. Home-brewing a video input jack on a TV receiver requires circuit modification. It's less expensive than buying a monitor, could be dangerous if modifying a "hot" chassis, and falls short in resolution as compared to a video monitor since its video bandpass is, at best, 4.2 MHz. Both approaches provide better video quality than using a vhf oscillator at the antenna terminals of a TV receiver.

But using an r-f modulator has its advantages: no muss, no fuss. The obvious objection is that the modulator and/or isolation switch could cause interference to other equipment, such as your neighbors' TV reception.

There are a host of problems that arise as a result of the FCC's starting a drive for such Class I devices to be approved by the agency. Firstly, how does one compel present end users of r-f modulators/personal computers to submit the package to the FCC for type acceptance—especially when the four-figure evaluation charge is sometimes more than the end user paid for his entire system.

If the personal computer maker were to incorporate an r-f modulator into its equipment, the same up-front monies would have to be paid, Many of the smaller manufacturers would find this to be prohibitively high. Moreover, governmental delays in finalizing type acceptance (a not uncommon occurence, judging from video game and CB transceiver experiences with the FCC) or notification of failure might be the kiss of death to a new, promising model; maybe even to the company itself.

Interestingly, there is no prohibition on the sale of r-f modulators in kit form, according to an FCC spokesman. So though it is illegal to sell these devices separate from the video source in assembled form, one can still sell a kit version with impunity.

What continues to distress me and others is the lack of foresight on the part of the FCC. The agency has ignored this problem and similar ones for what seems interminable periods of time when it could have acted with dispatch as soon as it became evident that Class I FCC rules, among others, were being violated.

Just imagine the penalties that would be extracted if private industry operated in this manner. Ignore illegal use of one's trademark, for example, and it can be lost forever. That's why Xerox's legal staff jumps on anyone using the name generically, such as in the incorrect expression, "I'm going to Xerox this page."

I'm surprised, too, that television receiver manufacturers haven't grasped an opportunity to meet growing needs of consumers by incorporating video input jacks and audio output jacks into their better models. I suggested this to a TV manufacturer some three years ago. If the company had followed this counsel, it would have made life easier for computer and audio enthusiasts (hi-fi audio is now available on network and public broadcast channels) as well as the FCC. It would have given the manufacturer a leg up on competition, too.

Best Wishes for a Joyous Holiday Season and a Happy New Year

lat Salsberg

# The Age of Affordable Personal Computing Has Finally Arrived.

Ohio Scientific has made a major breakthrough in small computer technology which dramatically reduces the cost of personal computers. By use of custom LSI micro circuits, we have managed to put a complete ultra high performance computer and all necessary interfaces, including the keyboard and power supply, on a single printed circuit board. This new computer actually has more features and higher performance than some home or personal computers that are selling today for up to \$2000. It is more powerful than computer systems which cost over \$20,000 in the early 1970's.

This new machine can entertain your whole family with spectacular video games and cartoons, made possible by its ultra high resolution graphics and super fast BASIC. It can help you with your personal finances and budget planning, made possible by its decimal arithmetic ability and cassette data storage capabilities. It can assist you in school or industry as an ultra powerful scientific calculator, made possible by its advanced scientific

math functions and built-in "immediate" mode which allows complex problem solving without programming! This computer can actually entertain your children while it educates them in topics ranging from naming the Presidents of the United States to tutoring trigonometry all possible by its fast extended BASIC, graphics and data storage ability.

The machine can be economically expanded to assist in your business, remotely control your home, communicate with other computers and perform many other tasks via the broadest line of expansion accessories in the microcomputer industry.

This machine is super easy to use because it communicates naturally in BASIC, an English-like programming language. So you can easily instruct it or program it to do whatever you want, but you don't have to. You don't because it comes with a complete software library on cassette including programs for each application stated above. Ohio Scientific also offers you hundreds of inexpensive programs on ready-to-run cassettes. Program it yourself or just enjoy it; the choice is yours.



Ohio Scientific offers you this remarkable new computer two ways.

Challenger 1P \$349
Fully packaged with power supply. Just plug in a video monitor or TV

through an RF converter to be up and running.

Superboard II \$279

For electronic buffs. Fully assembled and tested. Requires +5V. at 3 Amps and a video monitor or TV with RF converter to be up and running.



# Standard Features\_

- Uses the ultra powerful 6502 microprocessor
- 8K Microsoft BASIC-in-ROM
  - Full feature BASIC runs faster than currently available personal computers and all 8080-based business computers.
- 4K static RAM on board expandable to 8K

without overscan up to 30 X 30 characters.

- Full 53-key keyboard with upper/lower case and user programmability
- Kansas City standard audio cassette interface for high reliability
- Full machine code monitor and I/O utilities in ROM
   Direct access video display has 1K of dedicated memory (besides 4K user memory), features upper case, lower case, graphics and gaming characters for an effective screen resolution of up to 256 by 256 points. Normal TV's with overscan display about 24 rows of 24 characters;

# **Extras**

- Available expander board features 24K static RAM (additional), dual mini-floppy interface, port adapter for printer and modem and an OSI 48 line expansion interface.
- Assembler/editor and extended machine code monitor available.

- ☐ Personal Computers ☐ Business Systems
- ☐ Send me a Superboard II \$279 enclosed ☐ Send me a Challenger 1P \$349 enclosed
- ☐ Include 4 more K of RAM (8K Total) \$69 more enclosed

Name \_\_\_\_\_\_

City\_\_\_\_\_State\_\_\_\_Zıp\_\_\_

Payment by: BAC (VISA) \_\_\_\_Master Charge \_\_\_\_ Money Order \_\_\_

Credit Card Account # \_\_\_\_\_\_

Expires \_\_\_ Interbank #(Master Charge) \_\_\_\_\_\_

Ohio Residents add 4 % Sales Tax

TOTAL CHARGED OR ENCLOSED

All orders shipped insured UPS unless otherwise requested. FOB Aurora, OH

Interested in a bigger system? Ohio Scientific offers 15 other models of microcomputer systems ranging from single board units to 74 million byte hard disk systems.

# **OHIO SCIENTIFIC**

America's Largest Full Line Microcomputer Company 1333 S. Chillicothe Road • Aurora, Ohio 44202 (216) 562-3101

Address \_



# FILTER DOES THE JOB

I had been trying to eliminate a loud, highpitched alternator whine coming through my

automobile FM tape deck for over a year and a half. I tried every commercial and homebrew filter I could think of without reducing the level at all. Then I built the "Super Audio Filter" featured in your September 1978 issue, and have been listening to whine-free stereo sound ever since. - John D. McCormick. Laurel, MS.

# **UPGRADE KEYPAD DESIGN**

"The Versatile Keypad" (August 1978) was a fine article on keypads. I have a suggestion to add, however. One should consider using a 74C922 IC in the design. This chip decodes the switch matrix without diodes and features internal scanning and debouncing. It can also

latch the most recent entry from the pad onto the output lines. The 74C922 is available from many mail-order sources for less than \$6.00. A typical setup for this chip is shown in the diagram.-Philip Thompson, Princeton,

# **SMOKE DETECTOR SOURCES**

In the September 1978 "Solid State" column, you mentioned only Motorola and National as suppliers of ICs for smoke detectors. The largest two IC manufacturers are in fact Siliconix and Supertex. Also, you mentioned ionization chamber detectors but did not mention where the chambers themselves can be purchased. The Amersham Corp. is the largest supplier of radioactive products in the world and the leading supplier of both radiation sources and ionization chambers for smoke detectors.-G. W. Dunbar, Jr., Amersham Corp., Arlington Heights, IL.

### **HI-FI TV SOUND**

The article "Now You Can Enjoy Hi-Fi Television Sound" (September 1978) presents some misconceptions regarding the development of diplexing for television audio. Work on the new diplexing system, which went into service on January 13, 1978 (prior to the Super Bowl), began at the recommendation of a joint TV industry/Bell System committee. Bell Laboratories provided the overall system engineering and Western Electric awarded the contract for the diplexer to Farinon.


Bell System and independent telephone companies installed the diplexers at TV stations. Pools of portable diplexers have been established under the management of the A. T. & T. Long Lines Dept. to be used in the provision of part-time (occasional) service to network and non-network customers. The new method does indeed deliver high-fidelity FM sound and has resulted in substantial cost saving to A. T. & T. Present plans call for offering the second audio channel in the near future, leaving open the option of stereophonic sound for TV .-- H. J. Cohan, A. T. & T.

# **ADD A ZENER DIODE**

After building the "Compressor Guard" (June 1978), I encountered a problem. The red LED can draw enough current to prevent the relay from dropping out. The LEDs would change, but the relay would remain energized. I solved the problem by installing an 8.2-volt zener diode (1N756 or similar) in series with LED1. The cathode end of the zener diode goes to the LED2/D3 relay junction, while the anode end goes to the anode terminal of LED1.-James P. Donovan, Louisville,

# **SOURCE FOR DUAL OP AMP**

The address of the supplier in the U.S.A., of the TBA231 dual op amp (IC1 in my article "Listen to a New World of Sounds with Ultrasonic Detector," July 1978) has been changed to SG-ATES Semiconductor Corp., 79 Massasoit St., Waltham, MA 02154; Tel: 617-891-3710. Note also that the Fairchild μ A739 can be used. —Brian Dance.



Design of Digital Systems - six volumes

The products of digital electronics techno-The products of digital electronics technology will play an important role in your future, Calculators, digital watches and TV games are already commonplace. Now, microprocessors are generating a whole new range of products. Personal computers will be in widespread use very soon. Your TV, telephone and computer will combine to change your children's education, your jobyour entire way of life.

# WRITTEN BY EXPERTS

WRITTEN BY EXPERTS

These courses were written by experts in electronics and learning systems so that you could teach yourself the theory and application of digital logic. Learning by self-instruction has the advantages of being faster and more thorough than classroom learning. You work at your own pace and respond by answering questions on each new piece of information before proceeding. After completing these courses you will have broadened your career prospects as well as your understanding of the rapidly changing technological world around you. The courses are designed as much for the professional engineer as for the amateur enthusiast. You'll learn about microprocessing as well as personal computing – not to mention all the other aspects of digital electronics design.

electronics design.

# ADVANCED COURSE DESIGN OF DIGITAL SYSTEMS

Design of Digital Systems is written for the engineer and serious hobbyist who wants to learn more about digital electronics. Its six large-format volumes—each 11%" x 8%" are packed with information, diagrams and questions designed to lead you step by step through number systems and Boolean algebra to memories; counters and simple arithmetic to memories, counters and simple arithmetic circuits, and finally to a complete understanding of the design and operation of micro-processors and computers,

# CONTENTS

The contents of Design of Digital Systems

include:
Book 1: Octal, hexadecimal and binary number systems; representation of negative numbers; complementary systems; binary mulitiplication and division,
Book 2: OR and AND functions; logic gates; NOT, exclusive-OR, NAND,NOR and exclusive - NOR functions; multiple input gates; truth tables; DeMorgan's Laws; canonical forms; logic conventions; Karnaush manical forms; logic conventions; Karnaugh map-ping; three-state and wired logic.

adable st Isading somputers starts see Mary 1 New York NY mputer Co., 1253 West Bin St., Ere, PA more Computers, 16440 Debrooch Mouston, FX red Computers, 16440 Et Cammon Rest, Houston, FX red Computers, 16440 Et Cammon Rest, Houston, FX Computer Stores, 6 Wimpager Are, Bulleto, NY Computer Stores, 6 Wimpager Are, Bulleto, NY Computer Stores, 1617 Yorgy St. Widemodale, Onlare, Co-tompater Cambril, 81810 Yorgy St. Widemodale, Onlare, Co

# **Personal Computers** & Microprocessing

Here are two inexpensive programmed learning courses designed to keep you up-to-date in digital electronics.

# NO RISK GUARANTEE

There's absolutely no risk to you. If you're not completely satisfied with your courses, simply return them to GFN within 30 days. We'll send you a prompt, full refund, Plus return postage.

# TAX DEDUCTIBLE

In most cases, the full cost of GFN's courses can be a tax deductible expense.

# HOW TO ORDER

To order by credit card, call GFN's toll-free number - (800)331-1000; or send your check or money order (payable to GFN Industries, Inc.) to the address below.

Prices include overseas surface mail post ge. Air Mail: additional costs (10 volumes); Caribbean \$10; Europe \$15: Africa, South America \$20; Australia, Asia \$25; or write

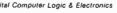
for exact quote

Write for educational discounts, quantity discounts and dealer costs.

# LOW PRICES - SAVE \$5

We ship promptly from stock. There are no extras—we pay all shipping costs; we even pay your sales tax where required. And if you order both courses, you save \$5. Order at no obilgation today.

Design of Digital Systems 6 volumes	\$19.95
Digital Computer Logic	\$14.95
Both courses - 10 volumes	\$29.90



# CONTENTS

Book 3: Half adders and full adders: sub

Book 3: Half adders and full adders; sub-tractors; serial and parallel adders; processors and arithmetic logic units (ALUs); multi-plication and division systems, Book 4: Flip-flops; shift registers; asynch-ronous counters; ring, Johnson and exclusive -OR feedback counter; random access mem-ories (RAMs); read-only memories (ROMs), Book 5: Structure of calculators; keyboard encoding; decoding display data; register systems; control unit; program ROM, address decoding; instruction sets; instruction decod-ing; control program structure, Book 6: Central processing unit (CPU); memory organization; character represen-tation; program stroage; address modes;

BASIC COURSE

program storage; address modes. input/output systems; program interrupts; interrupt priorities; programming; assemblers; executive programs, operating systems, and

CONTENTS

Digital Computer Logic and Electronics is designed for the beginner. No mathmetical knowledge other than simple arithmetic is assumed, though you should have an aptitude for logical thought. It consists of 4 volumes—each 11½" x 8½"—and serves as an introduction to the subject of digital electronics. Contents include: Binary, octal and decimal number systems; conversion between number systems; AND, OR, NOR and NAND gates and inverters; Boolean algebra and truth tables; DeMorgan's Laws; design of logical circuits using NOR gates; R-S and J-K flipflops; binary counters, shift registers and half-adders.

GFN Industries, Inc. Suite 400 - U 988 Seventh Ave New York N.Y. 10019

Call TOLL-FREE (800) 331-1000



# MOST MUSIC IS RECORDED UNDER IDEAL CONDITIONS. UNFORTUNATELY, IT USUALLY ISN'T PLAYED BACK THAT WAY.

Recording studios are designed for perfect sound reproduction.

Your living room wasn't.

So even if you own the world's best hi fi system, you may not be hearing your music at its fullest potential.

Your rugs may be soaking up the

highs

Your high ceilings or blank walls can make every singer sound as if he's singing in an echo chamber.

And if your room is stuffed with overstuffed furniture, even live recordings can sound lifeless.

At Pioneer, we've developed a simple, and inexpensive way to avoid redecorating with an audio consultant: the Pioneer SG9500 graphic equalizer. In brief, the SG9500 plugs

In brief, the SG9500 plugs into the back of your receiver or amplifier and acts as a massive

tone control. It then divides the musical spectrum up into ten different frequency bands, and gives you a separate level control that lets you add or subtract up to ten decibels to each frequency.

So you can cut the exact frequencies that are rattling the windows.

Or boost the bass your bookcases are soaking up.

THE PLANTED SCORGO

THE PIONEER SG9500.
CIRCLE NO. 61 ON PREE INFORMATION DARD

Or simply remix the music to compensate for your own musical tastes, or bad speaker placement.

Of course, if you're not lucky enough to be blessed with components that are all of Pioneer quality, you can also use the SG9500 to overcome deficiencies in the rest of your audio equipment. Like tape hiss in your cassette deck. Or audible rumble in your turntable.

You can hear the difference the SG9500 can make at almost any Pioneer dealer.

Your living room may not have been built like a recording studio.

But with an SG9500, at least it can sound like one.

# **WPIONEER**We bring it back alive.

©1978, U.S. Ploneer Electronics Corp. 85 Oxford Drive, Moonachie, New Jersey 07074



Additional information on new products covered in this section is available from the manufacturers. Either circle the item's code number on the Free Information Card or write to the manufacturer at the address given.

# SAE Preamp/Amps

SAE's Model 2922 amplifier (a combination of the Model 2900 preamp and the Model 2200 power amp) is rated to deliver 100 watts/channel into 8 ohms at no more



than 0.05% THD and features a parametric equalizer for creating virtually any sonic effect. The preamp and amplifier are actually separate sections including a power supply. The only parts in common are the chassis and the power switch. Other features include tape/line equalization for tape recording flexibility, tape/line filters to protect tape recordings, a two-stage phono circuit that is said to eliminate TIM characteristics, and separate bass, treble and midrange controls for each channel. Address: Scientific Audio Electronics, Inc., 701 E. Macy St., Los Angeles, CA 90012. CIRCLE NO. 92 ON READER SERVICE CARD

# Multicore Solder Sampler Kit

A kit of five types of solder, each for a particular application, is available from Multicore Solders. Packaged in feed-out metal dispenser packs, the kit includes solders for stainless steel and jewelry, plumbing,



sheet metal and general metal joining, electrical wiring, electronic assemblies and pc boards, and aluminum. The kit is intended to give the user a good idea of the purposes for which the various alloys and flux combinations were formulated. Included with each Sampler Kit is a "Solder User's Guide." \$8.95. Address: Multicore Solders, Westbury, NY 11590.

CIRCLE NO. 93 ON READER SERVICE CARD

# One-Hand Keyboard

A one-handed keyboard for computers, terminals, displays, and other 128-character ASCII- or ISO-coded devices is available from NewO in both right- and left-hand models. It features snap-action




switches, key-pressed signals, and strobe pulses to signal that data is available. The small keyboard is for touch typing and data entry where a free hand is needed. The Writehander™ keyboardcan be interfaced with any computer, terminal, printer, or other device that accepts 7-bit code signals and provides the nominal power required. Keys are mounted on a 5" (12.7-cm) diameter hemisphere that conveniently accommodates the human hand. The shape and key locations have been designed so that the fingers and thumb naturally fall on the appropriate switches. There are four models: right-hand, left-hand, large (thumb to little-finger span 81/2" or more), and small. Power required is 5 volts at 52 mA dc. Address: NewO Company, 246 Walter Hays Dr., Palo Alto, CA 94303.

CIRCLE NO. 94 ON READER SERVICE CARD

# Pioneer AM/FM Stereo Receiver

The Model SX-880 AM/FM stereo receiver from Pioneer is rated at 60 watts/channel into 8 ohms, over 20 to 20,000 Hz at no more than 0.05% total harmonic distortion.



The power amplifier section features a direct-coupled OCL output and two discrete power transistors in each channel. A dualgate MOSFET in the FM front end is said to provide a sensitivity of 10.3 dBf (1.8 microvolts) mono. Two meters provide signal-strength and center tuning indications, while two other meters indicate output power from 0.01 to 120 watts, without sensitivity switching. Other claimed ratings for the amplifier: phono frequency response. 20 to 20,000 Hz ±0.2 dB; IM distortion (50:7090 Hz = 4:1, from AUX), less than 0.03% for 30 W/Channel at 8 ohms; and phono input sensitivity, 2.5 mV/50,000 ohms. The FM tuner section has a 50-dB quieting sensitivity rating of 16.2 dBf (3.6 microvolts); capture ration of 1.0 dB; and alternate channel selectivity of 75 dB. Dimensions are 18.875"W x 5.5"H x 12.625"D (48 x 14 x 32 cm), \$425. Address: U.S. Pioneer Electronics Corp., 85 Oxford Dr., Moonachie, NJ 07074.

CIRCLE NO. 95 ON READER SERVICE CARD

# Portable Dual-Trace Oscilloscope

Ancrona Corp. has announced availability of its new Model TTM 303 dual-trace, triggered-sweep portable oscilloscope with three power modes. The scope has a 15-MHz vertical bandwidth and can be oper-



ated from the ac line (90 to 260 volts at 48 to 440 Hz), internal NiCd battery, or external dc (11 to 30 volts) source. It features a 3" (7.7-cm) CRT,  $5\times$  magnifier, X-Y operation, and compact size. Overall size is less than  $1134"\times834"\times4"$  (29.8  $\times$  22.2  $\times$  10.2 cm) and weight is 10 lb (4.5 kg). \$895. Address: Ancrona Corp., P.O. Box 2208, Culver City, CA 90230.

CIRCLE NO. 96 ON READER SERVICE CARD

# PAL Firesticks CB Antennas

The latest models of the PAL Firestick top-(Continued on page 10)



The new B&K-PRECISION Model 2810 may well be the highest resolution  $3\frac{1}{2}$ -digit DMM availble. It is certainly the lowest cost DMM to provide .01 $\Omega$  resolution. With ohms resolution ten times greater than most DMM's, the 2810 allows you to detect shorted windings in coils, transformers or motors.

You'll also be able to accurately check the low contact resistance of switches, relays, breaker points or connectors. Many poor solder connections or PC board imperfections can also be located.

The 2810 is a full-feature DMM providing selectable high-/low-power ohms, auto-zeroing and 100% overrange reading. Twenty-nine ranges provide maximum readings to 1500 volts DC, 2

amps, and 20 megohms. All ranges are fully overload protected. Typical DC accuracy is 0.5% with resolution to  $100\mu V$ . And unlike many electronic voltmeters, the 2810 is RFI shielded and can be accurately used in high R-F energy fields.

B&K-PRECISION also has a full complement of optional accessories for the 2810. Accessories include a carrying case, wire tilt stand, AC adapter/charger, high-voltage probe, direct/isolation probe, NiCad batteries and 10-amp current shunt.

At \$130.00, the 2810 is a standout value in today's DMM jungle. Don't resist the temptation...contact your local distributor for immediate delivery.



6460 West Cortland Street, Chicago, Illinois 60635 · 312/889-9087

In Canada: Atlas Electronics, Ontario
International Sales: Empire Exporters, 270 Newtown Rd., Plainview, L.I. N.Y. 11803
CIRCLE NO. 9 ON FREE INFORMATION CARD

# You have your own calculator. Why not a DMM?



Finally, a digital multimeter that's yours, just like your pocket calculator, and more useful. Only \$169.

You pack only 13 ozs. in your pocket or service kit, but size is deceptive. The 8020A has more useful features than any other multimeter available-at any price! Features like 26 ranges and seven functions, including conductance. 2000-count resolution. Hi/lo power ohms.

And it's rugged. The high-impact case protects a minimum number of component parts (47 in all), and they're all readily available from any of the worldwide Fluke service centers. Your 8020A is factory calibrated by NBS traceable equipment. And we guarantee it'll live up to published specs for a

The 8020A is a true field instrument. designed with a highly readable LCD display, and inexpensive 9V transistor battery power for continuous use up to 200 hours. Reliability, quality and value: that's Fluke tradition.

To get your hands on one, call (800) 426-0361\*, toll free. We'll tell you the location of the closest Fluke office or distributor for a personal hands-on feel for the best value in DMMs going.

Price U.S. only.

\*Alaska, Hawaii and Washington residents — please call (206) 774-2481.

# The DMM for Home Electronics Experts.



The GX-267D open-reel tape deck from

three basic mounts. The antennas are rated by the manufacturer for frequencies from 26.900 to over 27.700 MHz with no tuning necessary, and an average SWR of 1.5:1. According to the company, a noiselimiting cover reduces static up to 50%. The antennas themselves are available in lengths of 3, 4, 5 and 7 feet, at prices of \$14, \$15, \$16 and \$18, respectively. Colors available are red with white tip, or red tip with black or white shaft. The mounting kit options, which range from \$13.50 to \$18 for single mounts and \$25 to \$32 for twin mounts, include a no-hole trunk-lip mount and single or twin mirror mounts with terminal lug or coax connector base terminations. Address: PAL Firestick Antenna Corp., 2614 E. Adams, Phoenix, AZ 85034. CIRCLE NO. 97 ON READER SERVICE CARD

loaded fiberglass antennas are available in four lengths, three color schemes, and

# Wrist Static Strap

This new wrist grounding strap to eliminate static discharges that could damage MOS devices is 48" long, with a built-in, encapsulated 270,000 ohm or 1 megohm resistor. The wrist contact section is an adjustable bead chain, with a swivel to prevent tangling and twisting. Address: Controlled Static Co., 9846 Jersey Ave., Santa Fe Springs, CA 90670

# Akai Open-Reel Tape Deck

Akai has an ac-servo, direct-drive capstan motor and two reel motors. Tape speed is 3¾ or 7½ ips and the deck can be oper-

ated either vertically or horizontally. Function controls are solenoid operated for record/playback in both directions. Other features include the use of GX glass and crystal ferrite heads; dual VU meters; 4digit tape counter; pause and timer-set rec-(Continued on page 12)

2507-7304

# Spendless. Test more.

Faster, easier and more economical digital testing. That's what CSC's Logic Probes are all about. And that's what engineers, technicians and hobbyists need, to deal with the increased use and complexity of digital circuits.

Unlike oscilloscopes, meters and other conventional test equipment, CSC probes are logic-state oriented: Just touch the probe to a circuit node and instantly read logic state, detect level transitions, check duty cycles. And store high-speed, low-rep-rate events that even fast scopes miss.

By accurately detecting the state of individual logic elements without removing ICs or cutting copper paths, CSC's circuit-powered,



multi-family Logic Probes locate over 95% of circuit problems in minutes instead of hours. And they're easy to use. Simply connect two clip leads across the power supply, touch the probe tip to a node and watch the LEDs.

LP-1 LOGIC PROBE. \$44.95\*

LP-1 has a minimum detectable pulse width of 50 nanoseconds and maximum input frequency of 10 MHz. This 100 K ohm probe is an inexpensive workhorse for any shop, lab or field service tool kit. It detects high-speed pulse trains or one-shot events and stores pulse or level transitions, replacing separate level detectors, pulse detectors, pulse stretchers and pulse memory devices. All, for less than the price of a DVM.

LP-2 LOGIC PROBE. \$24.95\*

LP-2 performs the same basic functions as the LP-1, but for slower-speed circuits and

without pulse memory capability. Handling a minimum pulse width of 300 nanoseconds, this 300 K ohm probe is the economical way to test



circuits up to 1.5 MHz. It detects pulse trains or single-shot events in TTL, DTL, HTL and CMOS circuits, replacing separate pulse detectors, pulse stretchers and node state analyzers.

LP-3 LOGIC PROBE. \$69.95\*

Our LP-3 has all the features of the LP-1 plus extra high speed. It captures pulses as narrow as 10 nanoseconds, and monitors pulse trains to over 50 MHz. Giving you the essential capabilities of a high-quality memory scope at

about 1/100th the cost. LP-3 captures one-shot or low-rep-rate-events all-but-impossible to detect any other way. All without the weight, bulk, inconvenience and power consumption of conventional methods.



Use CSC's highly versatile logic probes for testing, debugging or servicing any type of digital circuit. They give you a lot of information about IC circuit conditions...and help you do more in less time. For less money.

**NEED MORE INFORMATION? CALL 203-624-3103** to order, or for the name of your local distributor. Prices slightly higher outside U.S.A.

© 1978, Continental Specialties Corporation. Prices, specifications, subject to change without notice.

\*Manufacturer's suggested retail.

Continental Specialties Corporation 70 Fulton Terr., Box 1942, New Haven, CT 06509 351 California St., San Francisco, CA 94104 (415) 421-8872, TWX 910-372-7992



Europe, Africa, Mid-East: CSC UK LTD. Shire Hill Industrial Estate, Units 1 and 2 Saffron Walden, Essex CB 11 3AQ Telephone Number: SAFFRON WALDEN 21682 TLX 817477

CIRCLE NO. 12 ON FREE INFORMATION CARD

ord mute controls; and single-direction, auto, or continuous auto-reverse play. Wow and flutter are claimed to be less than 0.06% rms at 71/2 ips, with S/N better than 56 dB, distortion less than 0.5% and frequency response 30 to 25,000 Hz ±3 dB at 71/2 ips. Dimensions are: 18.5"H x 17.3"W x 9.8"D (47 x 44 x 25 cm), Weight is 45.5 lb (21 kg). Approximate price is \$800. Address: Akai America, Ltd., 2139 E. Del Amo Blvd., Box 6010, Compton, CA 90224

CIRCLE NO. 98 ON READER SERVICE CARD

# Sylvania Cables For TV Repairs

Sylvania's "Chek-A-Board" extension cable kits enable technicians to service solid-



state TV receiver modules without removing the chassis. Designed for use with RCA and Zenith modular TV receivers, the kits contain cables with female connectors for modules on one end and mating chassis connectors on the other end. Using the cables, an operating module can be brought out onto the workbench for testing and repairs. The extension cables feature plated-alloy conductors on heavy-gauge fiberglass printed circuit boards and consist of stranded multilead ribbon cable. Each side of the cable is color-coded differently to assure proper orientation. The cables are 24" (61 cm) long. Address: General Telephone & Electronics Corp., Public Affairs Dept., 1 Stamford Forum, Stamford, CT 06904.

# Osawa Tonearm

The Osawa Model AC-300MKII tonearm features a single needle-point support, adjustable oil-damping system, and interchangeable plug-in arm stems to optimize performance for a wide variety of phono cartridges. The arm support system is designed to eliminate resonance effects associated with conventional gimbal, knifeedge, and ball-bearing mountings. A knob atop the arm permits the user to adjust the oil damping system to flatten out the



low-frequency resonant peak created by the stylus/tonearm combination. Elimination of the headshell concentrates the arm's mass at the base of the arm to reduce effective mass. It also permits interchanging the standard straight arm stem with a selection of S-shaped, other straight-line, and straight carbon graphite arm stems. An adjustable antiskating control, oil-damped cueing lever, and locking rest-stop are provided. \$325 for tonearm. \$60 arm stem. Address: Osawa & Co., 521 Fifth Ave., N.Y., NY

CIRCLE NO. 99 ON READER SERVICE CARD

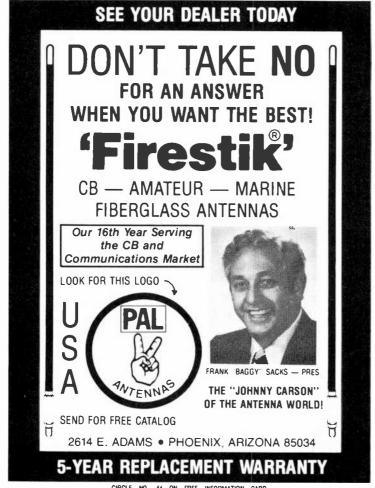
# **EICO 3-Digit Digital Multimeter**

The EICO Model 272 portable digital multimeter has a claimed accuracy of 0.5% on dc volts and 1.0% on all other functions. It measures to 1000 volts dc, 600 volts ac, 1000 mA (1 A) dc and ac, and 1 megohm resistance. Its 0.3" (7.6-mm) LED numeric display flashes when an overrange condition exists and automatically displays polarity on dc. Input impedance is 10 megohms. The DMM is powered by four AA cells (supplied), and a testpoint for checking battery condition is built in. Dimensions are 6"L x 3.75"W x 3.75"D (15.2 x 9.5 x 4.4 cm). \$69.95. Address: EICO Electronic Instrument Co., Inc., 108 New South Rd., Hicksville, NY 11801.

CIRCLE NO. 100 ON READER SERVICE CARD

# Suburban Personal Security Alarm

The "Protektor" is the name of a solidstate, battery-powered personal security and safety alarm from Suburban Electronics Co. It is totally self-contained, can be used on doors, medicine cabinets, in vehicles, in the office, and even on luggage, camera bags, handbags, and briefcases. The Protektor can be armed simply by setting a "secret" code on two combination wheels. Then the slightest movement will trigger it to emit a piercing alarm sound. \$29.95. Address: Suburban Electronics Co., 1250 W. Dorothy Ln., Dayton, OH





# The priceless gift of learning now has a price: \$599. And a name: the Radio Shack TRS-80<sup>™</sup> Microcomputer. And now, at last, your child has a chance to discover Tomorrow on Christmas morning.

"Tomorrow" is an electronic world, based on computers — and it's already here. In it your child can be a number in a machine, like a robot. Because he or she does not understand either the number or the machine. Or your child can be pleasurably elevated into this brave new world with a gift that has only become affordable in recent months.

# **Quotes from Fascinated Customers**

The Radio Shack personal computer surely ought to be on the gift list of every concerned parent, despite that \$599—though less than a moped—is costlier than an electric train. A father writes to tell us "this investment is one of the most significant in value to our family and to the future education of our child that we have ever seen."

value to our family and to the future education of our child that we have ever seen."

A Californian, aged 12, writes to tell us that he's "too young to go to work for Radio Shack . . . but maybe we could work a deal where I could write some programs for you." An educator thanks us for "making possible the tapping of human innovation and creativity on an unprecedented scale."

# **Advice for Parents Who Care**

In your lifetime the possibility of owning or giving a computer — up to now — was unthinkable. A computer? That can teach? Remember? Display on its own screen? Play games? Complete with a standard typewriter keyboard? Unthinkable — up to now.

But now the Tomorrow Machine is not only thinkable but practical, affordable and available at every Radio Shack store and participating dealer. The TRS-80 personal computer system? For the kids? For Christmas? Crazy? Like a fox!



A Division of Tandy Corporation Fort Worth, Texas 76102



Plain-English 232-page manual makes it easy to start programming with no computer experience.



Includes 12" video screen, 53-key keyboard, compact cassette recorder and 2 game



TRS-80 is expandable and can grow in power and utility. Everyone in the family becomes involved, entertained, informed.



# Stereo Scene

By Ralph Hodges

# SO YOU WANT TO BUILD... A SPEAKER!?

ROM ALL indications, there are some audio enthusiasts who like to build speakers, though they are in the minority. Let's assume that you are one. What's your motive? Is it: (1) A plan to utilize that expensive table cutting saw you incautiously bought last year? (2) A wish to get more creatively involved with your high-fidelity interest? (3) A desire to assemble a real killer that will make the neighbors wish you had never been born? (4) Part of an interior decorating scheme. (5) An economy measure? (6) An irresistable compulsion to challenge the "state of the art"?

None of the above is really a bad idea: even (6) has its possibilities (rank amateurs have come up with some astonishingly good speaker systems), although they are remote. And it is certainly true that anything you create yourself that actually works is likely to give more satisfaction than a store-bought item. (My last speaker-system design, which provided several years of genuine listening pleasure, was finally sold to a composer living somewhere in the north woods. He immediately altered the crossover network and disconnected the mid-range driver-a move that, much as I loved that loudspeaker, I have to admit was an excellent idea.) But when it comes to sheer practicalities, there are certainly some factors to give one pause.

Take economy, for example. If you start from scratch, you face the problem of acquiring raw drivers and crossovernetwork components at the quantity-discount prices a mass producer can command—if he doesn't actually make his own drivers and crossovers. And what about enclosures? You will pay rather more than he does for veneered particle board, but it is true that you can beat him


out if you construct your cabinets out of concrete (a time-honored and effective technique) or some other material next to impossible for him to ship. In the end, however, he has probably got you.

Then again, you can avoid starting from scratch. Loudspeaker kits are sold by Altec, Audionics, Electro-Voice, Heath, I. M. Fried, JBL, Speakerlab, and no doubt a host of others. A kit is either a set of raw drivers, a crossover network, and comprehensive instructions for building an enclosure, or all of the aforementioned plus a knocked-down enclosure that you put together and finish yourself. Of course, in either case, you

abandon the creative role of designer and become instead a loudspeaker assembler. But on the positive side, you cannot go wrong. The instructions you are given—at least in the case of the suppliers listed previously—will infallibly result in a pre-proven design with distinguished performance credentials.

Going Wrong. Carrying things beyond the kit stage takes us into the land of unpredictables. For example, say you have found some unused space around the house-a dispensable closet or simply the empty area behind the walls-that seems appropriate for a built-in speaker system. Proceeding methodically, you calculate the volume of this space, alter it if necessary, and go about selecting a woofer designed to work into such a volume. (Probably you would be thinking in terms of an air-suspension design, but a ported configuration is also a possibility.) You duly consult the woofer's manufacturer about the type and amount of damping material the space should contain (in most cases you can expect excellent cooperation from the woofer's manufacturer as far as such advice goes; some of the larger manufacturers even keep a staff on hand to answer customer questions), and you throw the whole thing together in a weekend, having chosen a midrange and/or tweeter and the necessary crossover compo-

(Continued on page 20)




# PROFESSIONAL

Nashville, the Center of Country Music, is Stanton Country, too!



Kitty Fucket checks out 45 rpm stamper, while auditioning one at 331/3 rpm.



Scanning Electron Beam Microscope photo of Stereohedron® stylus, 2000 times magnification; brackets point out wider contact area.

© STANTON 1978

The Nashville Production Co., uses Stanton exclusively throughout its two Disc Cutting Studios. Naturally, they are mostly involved with Country Music, but they also get into Pop and Rock.

John Eberle, Studio Manager, states that they use the Stanton Calibrated 681A "for cutting system calibration, including level and frequency response" . . . and they use the Calibrated 681 Triple-E in their Disc Cutting operation ... with plans to soon move up to the new Professional Calibration Standard, Stanton's 881S.

Each Stanton 681 series and 881S cartridge, is guaranteed to meet its specifications within exacting limits, and each one boasts the most meaningful warranty . . . an individually calibrated test result is packed with each unit.

Whether your usage involves recording, broadcasting, or home entertainment, your choice should be the choice of the Professionals . . . the Stanton Calibrated Cartridge.

For further information write to: Stanton Magnetics, Terminal Drive, Plainview, N. Y. 11803



The choice of the professionals™

DIRCLE NO. 56 ON FREE INFORMATION CARD





You build color TV, hi-fi, professional instruments.

Now, in addition to learning color TV and audio systems servicing, you get state-of-the-art lessons in maintaining and repairing video cassette recorders, playbacks and the amazing new video disc players, both mechanical and laser-beam types.

# Learn at Home in Your Spare Time

And you learn right at home, at your own convenience, without quitting your job or going to night school. NRI "bite-size" lessons make learning easier...NRI "hands-on" training gives you practical bench experience as you progress. You not only get theory, you actually build and test electronic circuits, a complete audio system, even a color TV.

# Build Color TV, 4-Channel Audio

As part of your training in NRI's Master Course in TV and Audio Servicing, you actually assemble and keep NRI's exclusive, designed-for-learning 25" diagonal color TV. As you build it, you introduce and correct electronic faults, study circuits to gain a better understanding of what they're for and how they interface with others.

Likewise, as part of your audio training, you construct a 4-channel stereo amplifier and tuner, complete with cabinet and speakers. You even assemble professional-grade test instruments, so you know what makes them tick, too. Then you use them in your course, keep them for actual TV and audio servicing work.

# NRI Includes the Instruments You Need

You start by building a transistorized volt-ohm meter which you use for basic training in electronic theory. Then you assemble a digital CMOS frequency counter for use with lessons in analog and digital circuitry, FM principles. You also get an integrated circuit TV pattern generator, and an advanced design solid-state 5" triggered-sweep oscilloscope. Use them for learning, then use them for earning.

# NRI Training Works... Choice of the Pros

More than 60 years and a million students later, NRI is still first choice in home study schools. A national survey of successful TV repairmen shows that more than half have had home study training, and among them, it's NRI 3 to 1 over any other school. (Summary of survey)

That's because you can't beat the training and you can't beat the value! For hundreds of dollars less

than competing schools, NRI
gives you both color TV and
audio...and now includes
training in video cassette and
disc systems. Send for our free
catalog and see for yourself
why NRI works for you.



Other NRI training includes Computer Technology, Complete Communications Electronics.

# Free Catalog... No Salesman Will Call

Our free 100-page catalog completely describes all the equipment and every lesson. You can choose from five different TV and audio courses. Or explore the opportunities in other NRI home study courses like Computer Technology, CB and Mobile Radio, Aircraft and Marine Radio, or Complete Communications. Send the postage-paid card today and get a head start on the state of the art.

If card has been removed, write to:

NRI Z//:3 NRI-Schools McGraw Hill Continuing Education Center 3939 Wisconsin Ave. Washington, D.C. 20016



nents by similarly methodical means. Great? Well, maybe.

Times have changed since this form of installation was considered the last word in speaker-system sophistication. Panel resonances have been discovered, and some of them have been reported to exceed the output of the actual driver by several decibels-in a conventionally designed and executed speakersystem enclosure! A wall or a closet door is not a speaker enclosure. In most cases it is not nearly as stiff and physically inert as it needs to be for this application. I can recall one pathetic instance of a poor chap trying to make part of the crawl space under his eaves serve as an enclosure. After doing everything he could to keep the wall from "taking off" at its own particular set of resonance frequencies he finally bought a pair of already-enclosed speaker systems and built them into the crawl-space areas. Evidently he built them in too solidly because the wall still took off in much the same way. The only reasonable solution was to dig the systems out and use them free-standing in the room, just as almost everybody else does.

But this is not necessarily meant as discouragement. There would seem to be some very persuasive advantages to built-in systems of this type. However, there are also unpredictables.

Walking the Wild Side. You can't readily buy a speaker system incorporating something like Electro-Voice's 30-inch woofer designed for the discontinued Patrician II, but according to last report you can still buy the woofer itself. This is about the heaviest artillery available for sound reproduction, and it enjoys considerable popularity in overseas markets as a subwoofer. Sometimes it is installed in the ceiling so that it can use the entire room above as an enclosure. Since most recordings do not incorporate much information below about 40 Hz (and most music doesn't, either), the capabilities of such an enormous device are not going to be realized very often. except in the reproduction of noise from record warps and faulty disc electroforming. Still, for those who make their own master tapes or listen to material of comparable quality, an almost unlimited low-frequency response has proved useful in recapturing the full sense of the reality of the original event. There are even those who say that it's verv essential.

You'll wind up paying many hundreds of dollars to buy the Electro-Voice behe-

moth (or its 24-inch Hartley counterpart), enclose it, and work out a crossover network that will properly interface it with the rest of your system. It's not a bad idea if you can afford it, and if the most arresting sense of sonic reality is what you're after. But be warned that typical recorded material is going to be a limiting factor, and that anything found below 40 Hz on most records is going to be something you'd probably rather not hear anyway.

As regards other do-it-yourself monster speaker systems, it strikes me that most of them are best left undone. A discotheque in the Roppongi district of To-kyo is about as far as you can go in this direction. Internally it has been plaster-formed in a cave-like shape, and embedded in virtually every available surface is a mid-range or tweeter, usually of the compression type and fitted with a flared horn. It is truly a junkyard of speakers, and it sounds like it.

If you pay over—to be on the conservative side—\$300 apiece for a pair of good loudspeakers today, and fit them with an emplifier of suitable (high) power, you are going to be able to generate sound levels you won't be able to stay in the room with, provided you don't live in a cathedral. And the sound will be—or should be—good.

**State of the art?** There are two ways of designing a state-of-the-art speaker system: listening or measuring. The former has generally been the better up to now, but the latter shows signs of catching up.

Some years ago a friend of mine decided to try this approach; and since he was a not-very-distant neighbor, I had an occasional chance to look in and see how he was going about it. First he bought or otherwise laid hands on just about every driver in existence—surely an investment of several thousands of dollars. Then he started testing these drivers, mostly by setting them up in various configurations and inviting people in to listen, but also by playing them to a microphone and examining the results on an oscilloscope. All of this was immensely time-consuming and requiring of the closest concentration. Occasionally, this chap could be seen carrying a battered set of LPs, most of them remarkable for their bad sound, to the home of a friend who had just acquired some exotic new speaker he hadn't had a chance to hear. (His deliberate choice of bad-sounding records is interesting in itself. A good record sounds like music, and one tends to listen to it as music and overlook any deficiencies in the reproduced sound. But a really bad record—one that has been over-equalized and/or grotesquely miked and mixed—sounds like a parody of music. Then provided one is sufficiently familiar with the record, it is possible to be very objective about just how accurately that badness is reproduced.)

Ultimately the speaker got built, and today it is generally considered to be among the best sound-reproduction devices that any reasonable amount of money can buy. Could any of us mere mortals hope to duplicate this design feat? I think so, given enough time. My friend's engineering credentials, practical experience, and highly developed intuition for this sort of work surely speeded up the process considerably, but all he really did was listen to his speakers and listen to the opinions of others he played them for. The applied engineering that went into the project could be duplicated by anyone who read the appropriate books and technical journals with an alert mind. However, the basic engineering seems to be a great deal less than the whole story, as is eloquently demonstrated by the great horde of available speakers that do not really give much pleasure to some people but were created by first-rate engineers in first-rate laboratories.

However, this designer had something else going for him as well: a "master plan." He had an idea in mind that had been overlooked or underemphasized by other speaker designers. If you're looking for a similar plan, here are some ideas that are up for grabs.


- (1) Speaker systems are not necessarily designed from the bottom up these days. Dealing with the woofer and its enclosure requirements has now become more of a science than an art, and there are numerous computers that will come up with the magic numbers in no time. Matching the low-frequency part of the system to your listening room remains the greatest impediment to optimum results.
- (2) As you consider what drivers you're going to use for the midrange and tweeter portions of the system (we'll assume you're aiming for a three-way system, that being somewhat easier to control in the critical midrange area than a two-way), consider dispersion and resonance characteristics of the individual drivers. Unless you have instruments above and beyond those at the disposal of the typical home constructor, you're

**POPULAR ELECTRONICS** 

# More kids wish for Koss stereophones than any other headphone. Santa Claus Audio Expert North Pole

66 Nearly every letter I receive at the North Pole wishes for Koss stereophones. 99

May all their wishes come true! And, they can. Because they're wishing for the world's most asked for stereophones. Indeed ever since Koss invented the stereophone, Koss has led the way as the innovator and developer of the state of the art in personal and private listening. Today, that leadership continues as strong and vibrant as ever ... producing a full line of stereophones you truly have to hear to believe. 66 Fulfilling wishes is never very easy, but the superior quality and diversity of models makes any wish for Koss a



We believe in Santa
Claus. Don't you?
66 Of course, I read all
the test reports, but never
have I read such glowing
reports as I have on the
Koss Pro/4 Triple A.
And when I heard them

The world famous Pro/4 Double A was a tough act to follow but the Pro/4 Triple A's extra

they really brought a

twinkle to my eyes. 99

large voice coil and oversized diaphragm offer an incredibly beautiful, fullbandwidth, dynamic response over the entire frequency range of 10 Hz to 22 kHz.

out ambient noise so well that even I drift off with visions of sugar plums dancing in my head.

The Triple A's special, human-engineered,


direct-contoured
Pneumalite® ear cushions
create a gentle yet perfect
seal for flat, low bass
response to below audibility as well as sealing out
ambient noise. And the
unique Koss dual suspension headband makes
wearing the Triple A's as
much of a pleasure as
listening to them.

Dash away, dash away, dash away, dash away all!

Dash away to your audio dealer and ask for a live demonstration of the Sound of Koss. Or write, c/o Santa Claus, for our free full-color catalog. We think you'll agree with Santa Claus that when it comes to Koss stereophones and loudspeakers: "hearing is believing."

g: 1978 Koss Corp.

# Stereophones/loudspeakers hearing is believing™



Build. Rebuild. Stack. Rack. Solderless breadboarding is all so easy with A P Super-Strips.

Build a circuit almost as fast as you dream it up. Pull it apart and do another—everything's as good as new. Any solid hookup wire up to #20 plugs right in to connect DIPs, discretes and other compon-

entry. Our Super-Strip solderless breadboards give you 840 solderless plug-in tie points—both 5-point terminal and distribution capability—enough capacity to build circuits with as many as nine 14-pin DIPs. And the price is right. Nearest dealer? We'll tell you. Phone (toll-free) 800-321-9668 right now. And ask for our complete A P catalog, The Faster and Easier Book.



# A P PRODUCTS INCORPORATED

Box 110 A • 72 Corwin Drive Painesville, Ohio 44077 Tel. 216/354-2101 TWX: 810-425-2250

# Faster and Easier is what we're all about.

going to have to rely on guesswork and manufacturer's advice here. But the essential idea is to limit each driver's operating range to frequencies no higher than an octave below the point at which a major diaphragm-breakup mode sets in, and to wavelengths no shorter than those that can be adequately dispersed by the effective radiating area of the driver's diaphragm. According to many experts, strict attention to these rules will result in a "seamless" transition between midrange and tweeter. And, of course, the father you can keep away from the problematic higher frequencies the better.

Also, naturally, you'll have to consider the driver's *low*-frequency limitations, essentially dictated by its excursion capabilities as translated into acoustic output. (You didn't think this business was going to be easy, did you?)

(3) The simplest possible crossover network is likely to be the best, according to many authorities, because it will keep the acoustic phase angle between drivers relatively smooth in transition. The trouble is that the simplest crossover network will give you a mere 6-dB-per-octave rolloff, which means you'll pay a price in various types of distortion unless you can keep well away from the troublesome higher frequencies mentioned above. Here it becomes necessary to make certain difficult design decisions. The best decision should, in theory, result in the best loudspeaker.

And, oh yes, don't make the mistake of believing that any two drivers of the same make and model will perform identically. They often won't.

(4) Once you have decided on which enclosure principle you're going to use for the woofer, you should be able to get adequate guidance on its construction from the manufacturer. The rest is carpentry. But two factors are critical. The first is to make the box just as stiff and inert as possible. The second is to make it virtually disappear as far as the midrange and tweeter are concerned. Many experts now agree that acoustic diffraction effects are one of the major causes of loudspeaker coloration. You can combat these by eliminating all edges, moldings, and other sharp transitions in the cabinetry, and by generally keeping the whole thing out of the radiation pattern of the higher-frequency drivers.

There are other matters to be considered as well, but their acoustic significance is not so well established. If you can master just the above you'll be off to a very good start. Good luck!



# Introducing Electroscan. A quiet CB radio!

We finally built a CB so complete, there's only one popular feature it doesn't have.

Radio Hash. You know, the irritating noise you hear every time your squelch is wide open.

Because Motorola's exclusive VariComonoise elimination system combines RF and IF gain to selectively reduce noise on the channels. It trims away radio hash for cleaner operation, especially when the squelch is wide open and you're listening really hard.

The Electroscan's microprocessor also has the convenient programmable memory which allows you to set, in the sequence you desire, any 10 channels you enjoy listening to everyday.

The Electroscan also offers a scanner

which lets you search quickly for either an available, open channel to continue your conversation...or the nearest occupied channel to locate other CB'ers.

Besides these features, Electroscan also offers the Extender® noise blanker and fully variable noise limiter. Plus variable control/dynamic gain microphone that adjusts mic gain over a 20 db range to make your voice sound better.

So stop in today at a Motorola® Dealer and take a look at the Electroscan, the first CB that virtually eliminates radio hash.



To find the dealer nearest you, write: Market Relations Manager, Motorola, Inc., Automotive Products Division, 1299 East Algonquin Road, Schaumburg, Illinois 60196.

Motorola, VariCom, and Extender are registered trademarks of Motorola Inc.

CIRCLE NO. 35 ON FREE INFORMATION CARD



# Julian Hirsch Audio Report

# Dolby FM Broadcasting

IT HAS been more than five years since Dolby-B processing was first used in FM-stereo broadcasting. Unlike the case with cassette recording, where Dolby-B noise reduction has been almost universally accepted, relatively few FM stations have opted for the Dolby system, and correspondingly few stereo receivers have the built-in Dolby processors needed to realize its benefits. Although most audio hobbvists have some understanding of the purpose of Dolby-B processing in tape recording and playback, there is still widespread confusion about its role in FM broadcasting. The problem is aggravated by some genuine differences between the two situations.

In the case of tape recorders, the problem is the degradation of signal-tonoise ratio (S/N) in the recording and playback process, resulting from the hiss inherent in the tape medium itself. The Dolby-B system boosts the high frequencies during recording and attenuates them in a complementary manner during playback. The net result is an unchanged frequency response, insofar as the program itself is concerned, with a net reduction of the hiss added during the record/playback process.

The amount of boost and cut (and to some extent, the frequencies affected) are a constantly varying function of signal level. The strong signals are unmodified, and progressively larger amounts of boost and cut are introduced as the level decreases. The total effective noise reduction at high frequencies beyond about 5000 Hz is typically 10 dB in a properly adjusted Dolby-B system. (The Dolby-A system, used in professional recording, is similar in principle but operates over the entire audio range in several frequency bands.) The operating time constants, signal levels, and other circuit operating details are rigorously defined in Dolby patents and licensing agreements, so that a Dolbyized tape made on one recorder can be played back correctly on any other Dolby-equipped machine.

The FM broadcaster faces a somewhat similar, yet different, problem. Noise, of course, is introduced in the transmission/reception process, and in the fringe areas of reception the background hiss can ultimately limit the public's enjoyment of a program. Traditionally, FM broadcasters tend to modulate their transmitters at the highest possible level consistent with distortion and the creation of interference on nearby channels. Since the highest audio frequencies in a program are usually at a much lower level than the middle and low frequencies, the FM transmission is preemphasized, or boosted, at high frequencies with a 75-us time constant (a 6-dB/octave boost above 2120 Hz).

In an FM receiver, there is a complementary 75-µs deemphasis, rolling off the response of the detected program at 6 dB/octave above 2120 Hz. The reduction in noise, compared to "flat" transmission and reception, is about 11 dB. At the time when these standards were established, there was little problem with excessive high-frequency program material. Today, the situation is different, and the amount of high-frequency energy present in the recorded program material could easily overmodulate a transmitter, causing distortion and interference.

Reducing average program levels by about 5 dB could eliminate much of this problem. However, no FM broadcaster wishes to sound weaker than his competition, and this would also reduce the overall S/N ratio by the same amount. The most common solution is


"The benefits
of Dolby FM
are rarely
as dramatic
as those in
cassette
recording . . .
because the
system is so
compatible with
existing
FM practice."

(Continued on page 30)

# If you can find a receiver that does more.

DC configuration OCL power amplifier with fully complementary output stage Bimodal electrosensor relay protection and delay circuit with LED indication Differential current mirror loaded low noise input stage Center channel and signal strength tuning meters 18 LED Analog to digital logarithmic power display indication calibrated in watts and dBW 3 stage IF amplifier incorporating 3 linear phase ceramic filters with differential limiter and quadrature detector

LED function indicators



Connections for 3 pair of speakers

11 position detent bass/ midrange/treble tone controls with variable turnover frequencies and by-pass

Twin position active subsonic and high filters

32 detent logarithmic volume attenuator calibrated imdB 2 tape monitors with full tape copy capability Multiplex filter

2 phono inputs

5 gang FM tuning capacitor with twin stage dual gate MOS FET TRF amp

Scott's new 390R is perhaps the most complete receiver ever made.

A professional control center for your entire sound system, the 390R delivers a full 120 watts per channel min. RMS, at 8 ohms from 20-20,000 Hz with no more than 0.03% THD. And it offers more options, features and flexibility than you'll find on most separates.

Compare the Scott 390R with any other receiver on the market today. If you can find one that does

Warranty Identification Card

Scott's unique


Warranty Number: 101102 Model: 390R Receiver Serial Number: 304 7832/662 1745 Expiration Date: September 15, 1981 Scott's unique, gold warranty card. Individualized with your warranty, model and serial numbers, and expiration date. Scott's fully transferable, three-year parts and labor-limited

warranty is your assurance of lasting pleasure.

For specifications on our complete line of audio components, contact your nearest Scott dealer, or write H.H. Scott, Inc. Corporate Headquarters, 20 Commerce Way, Dept. KR, Woburn, MA 01801. In Canada: Paco Electronics, Ltd., Quebec, Canada.

# SCOTT. The Name to listen to: Makers of high quality high fidelity equipment since 1947.

# "If you're going to learn electronics, you might as well learn it right!"



ou've probably seen advertisements from other electronics schools. Maybe you think they're all the same.

They're not! CIE is the largest independent home study school in the world that specializes exclu-

sively in electronics.

# **Meet the Electronics** Specialists.

When you pick an electronics school, you're getting ready to invest some time and money. And your whole future depends on the education you get in return.

That's why it makes so much sense to go with number one . . . with the specialists...with CIE!

# There's no such thing as bargain education.

If you talked with some of our graduates, chances are you'd find a lot of them shopped around for their training. Not for the lowest priced but for the best. They pretty much knew what was available when they picked CIE as number one.

We don't promise you the moon. We do promise you a proven way to build valuable career skills. The CIE faculty and staff are dedicated to that. When you graduate, your diploma shows employers you know what you're about. Today, it's pretty hard to put a price on that.

# Because we're specialists, we have to stay ahead.

At CIE, we've got a position of leadership to maintain. Here are some of the ways we hang onto it . . .

# Our step-by-step learning includes "hands-on" training.

At CIE, we believe theory is important. And our famous Auto-Programmed® Lessons teach you the principles in logical steps.

But professionals need more than theory. That's why some of our courses train you to use tools of the trade like a 5 MHz triggered-sweep, solid-state oscilloscope vou build yourself-and use to practice troubleshooting. Or a beauty of a 19-inch diagonal Zenith solid-state color TV you use to perform actual service operations.

# Our specialists offer you personal attention.

Sometimes, you may even have a question about a specific lesson. Fine. Write it down and mail it in. Our experts will answer you promptly in writing. You may even get the specialized knowledge of all the CIE specialists. And the answer you get becomes a part of your permanent reference file. You may find this even better than having a classroom teacher.

# Pick the pace that's right for you.

CIE understands people need to learn at their own pace. There's no pressure to keep up . . . no slow learners hold you back. If you're a beginner, you start with the basics. If you already know some electronics, you move ahead to your own level.

# Enjoy the promptness of CIE's "same day" grading cycle.

When we receive your lesson before noon Monday through Saturday, we grade it and mail it backthe same day. You find out quickly how well you're doing!

# CIE can prepare you for your FCC License.

For some electronics jobs, you must have your FCC License. For others, employers often consider it a mark in your favor. Either way, it's government-certified proof of your specific knowledge and skills!

More than half of CIE's courses prepare you to pass the governmentadministered exam. In continuing surveys, nearly 4 out of 5 CIE graduates who take the exam get their Licenses!

# For professionals only.

CIE training is not for the hobbyist. It's for people who are willing to roll up their sleeves and go to work to build a career. The work can be hard, sure. But the benefits are worth it.

# Send for more details and a FREE school catalog.

Mail the card today. If it's gone, cut out and mail the coupon. You'll get a FREE school catalog plus complete information on independent home study. For your convenience, we'll try to have a CIE representative contact you to answer any questions you may have.

Mail the card or the coupon or write CIE (mentioning name and date of this magazine) at: 1776 East 17th Street, Cleveland, Ohio 44114.



Patterns shown on TV and oscilloscope screens are simulated.

1776 East 17	Institute of Electronics, Inc. 7th Street, Cleveland, Ohio 44114
Accredite	d Member National Home Study Council
TESI want the best of catalog—including details about of home study information.	f everything! Send me my FREE CIE school troubleshooting courses – plus my FREE package PE-7
Print Name	
Address	Apt
City	
CityState	Zip

to use some form of dynamic high-frequency peak limiting to prevent excessive deviation at the high frequencies while retaining a high average modulation level. The "price" exacted by this technique is a loss of natural quality and openness in the received sound. In many cases, this effect is so severe as to destroy the appeal of the program to any truly serious music listener.

It was to this overall problem that Dolby Laboratories addressed itself in its adapting of the Dolby-B system to FM broadcasting. The hardware and its operating characteristics were already developed and in wide use. The major problem that faced Dolby engineers was compatibility with receivers lacking Dolby decoding circuits, which, at the time, was virtually all the FM receivers then in existence!

Cassette tape users have learned that a Dolby tape can be played without decoding, but it will sound undesirably shrill and bright and noisy. Some treble rolloff with tone controls can make such a program listenable, but this is hardly a satisfactory solution for a medium so widely used as FM broadcasting. Although the Dolby system, in principle at least, should be able to replace the fixed preemphasis and deemphasis now in use, it would obviously be impractical to eliminate the preemphasis at the transmitter. Such a program, when heard through any ordinary FM receiver, would sound unacceptably dull and lacking in highs (the response would be down 13.8 dB at 10,000 Hz). Ultimately, Dolby decided that a combination of B-type encoding and a 25-µs preemphasis characteristic at the transmitter would be the most desirable compromise. This would boost the highs above 6360 Hz at 6 dB per octave and greatly reduce the possibility of high-frequency overmodulation. Heard on a conventional receiver with 75-µs deemphasis, the loss of highs resulting from the added high-frequency rolloff in the receiver would be approximately compensated by the added brightness from the Dolby process. The latter is dynamic and differs with signal level. The former is fixed, but it was empirically determined

that the combination was satisfactory. In extensive trials, most listeners were not aware of any change in transmission characteristics when listening to such programs on their conventional receivers.

The listener with a Dolbyequipped receiver will also have a 25-µs deemphasis time constant... which is usually selected by the same switch that turns on the Dolby system. Thus, his received program will have the correct "flat" frequency response before it enters the Dolby decoder, whose action is devoted to its principal task of noise reduction. Some receivers have a switch that changes the deemphasis from 75 to 25 µs but require the use of an external Dolby-B decoder. There are also inexpensive accessories that can change the effective deemphasis externally for adapting older receivers to add-on Dolby units.

In the transmission of a Dolbyized signal, the 10-dB S/N improvement of the Dolby-B system is divided approximately equally between noise reduction and an increase in average program level. The change to a 25-µs preemphasis makes it possible to raise the average program level a few decibels or/and to dispense with high-frequency limiting. The dynamic range of a program will be typically increased by about 5 dB at the high-level end, and the noise level in reception will be reduced by about the same amount, for a total improvement of 10 dB.

About 180 stations in the United States are equipped for Dolby-B transmission. Most metropolitan areas, and many rural areas, are served by one or more of these stations. The benefits of Dolby FM, however, are rarely as obvious or dramatic as those of Dolby-B in cassette recording. Ironically, this is because Dolby has been so successful in making the system compatible with existing FM broadcast practice. A Dolbyized broadcast sounds quite conventional on a non-Dolby receiver. Stations rarely, if ever, identify themselves as using Dolby noise reduction. Published FM schedules and programs never mention the existence of Dolby. No tell-tale signal, such as the stereo pilot carrier, is present to switch the receiver's Dolby circuits on or alert the user to the presence of a Dolby transmission. (We understand that Dolby Laboratories has developed such a system that may be put into use in the near future.)

Since the user rarely knows, in the absence of other information. whether a particular signal is Dolbyized, how is he to know when to turn on his receiver's Dolby circuits? The answer, sad to say, is that he cannot know. We have used a number of Dolby-equipped receivers, the most recent being the Lafavette Model LR-120Db, reviewed this month, and have always been disturbed by the difficulty of deciding whether or not a signal requires Dolby decoding. In our area, three stations are listed by Dolby as using their system. Much of the time, we hear little or no change in their programs when changing from 75-us without Dolby to 25-µs with Dolby reception. Sometimes the sound is slightly softer and less bright with Dolby, as one would expect it to be, and sometimes the hiss level is audibly reduced. Since the relative audibility of these effects is a function of program content, instantaneous program level, and received signal strength, it is really quite difficult or even impossible to predict the audible benefits of Dolby reception. To be sure, in some cases we have heard an improvement in sound almost as dramatic as that achieved by Dolby in a typical cassette deck. Unfortunately, there is no way to predict such a result.

The Lafayette Model LR-120Db fell between the extremes mentioned above. If we oriented the antenna to get a slightly hissy background on one of the local Dolby stations, the improvement in S/N was quite noticeable. On the other hand, with fully limiting signals, there was no change whatever when the Dolby system was used, except the slightly softer quality resulting from its dynamic frequency-response effects.

Dolby does not expect that the Dolby-B system will ever be adopted by a large segment of the U.S. FM broadcast industry. It presupposes a strong concern with sound quality and an audience that shares that concern. Stations that specialize in rock and most popu-

# Performance vs Dollars: This DMM is a Winner Our new, 3½ digit DMM does more, more accurately, for as little as \$89.95

MADEINUSA

The Sabtronics Model 2010 Digital Multimeter gives you 6 functions in 31 ranges. This all-new bench/portable multimeter has been designed to meet all your testing needs with laboratory standard accuracy.

Professional or hobbyist, you'll find the Model 2010 an invaluable addition to your lab or workshop or for field use. Design features include the use of a precision laser-trimmed resistor network for greater long-term accuracy (basic DCV and Ohms accuracy 0.1%).

Other wanted features: current measurements up to 10 Amps AC or DC; input overload protection to 1200 VDC or RMS on all voltage ranges. Plus, the Model 2010 has a "display hold" feature you can use with "touch-and-hold probes" to hold the reading after removing the probe tip from the test point.

The unique "X10" switch provides a convenient means of selecting the next higher range. And a convenient 3-range diode test capability plus Hi-Low Ohms.



And, of course, with the Model 2010 you have overrange indication, automatic polarity, automatic zeroing, plus a built-in constant-current regulator for charging nickel-cadmium batteries with the AC adaptor/charger.

The large, easy-to-read LED display gives readings to  $\pm$  1999 with automatic decimal point.

The Model 2010 comes to you completely assembled and factory tested. Test leads and probes are included. (You furnish "C" cells). Or order optional rechargeable nickel-cadmium battery pack, and/or AC adaptor/charger.

You'd expect to pay much more for a unit of comparable quality, features, and convenience. At Sabtronics, specialists in digital technology, we use only top-quality, state-of-the-art components, such as our laser-trimmed thick-film resistor network, and single-chip LSI logic. The Model 2010 offers you the best value-for-money DMM available today.

Because you buy direct from the manufacturer you get high-quality, professional performance at this special low price.

See for yourself! Call us with your Master Charge or Visa order; or use the coupon to order yours today.

# Model 2010 Specifications

DC Volts 100  $\mu$ V to 1 kV in 5 ranges (Basic accuracy 0.1%  $\pm$  1 digit) AC Volts: 100  $\mu$ V to 1 kV RMS in 5 ranges (Basic accuracy 0.5%  $\pm$  1 digit) DC Current: 0.1 $\mu$ A to 10 A in 6 ranges (Basic accuracy 0.5%  $\pm$  1 digit) AC Current: 0.1  $\mu$ A to 10 A in 6 ranges (Basic accuracy 0.5%  $\pm$  1 digit) AC Current: 0.1  $\mu$ A to 10 A in 6 ranges (Basic accuracy 0.5%  $\pm$  1 digit) Resistance: 0.1 $\Omega$  to 20 M $\Omega$  in 6 ranges (Basic accuracy 0.1 $\Omega$  to 20 M $\Omega$  in 6 ranges (Basic accuracy 0.1 $\Omega$  to 10  $\Omega$  in 6 ranges (Basic accuracy 0.1 $\Omega$  to 10  $\Omega$  in 6 ranges (Basic accuracy 0.1 $\Omega$  to 10  $\Omega$  in 6 ranges (Basic accuracy 0.1 $\Omega$  to 10  $\Omega$  in 6 ranges (Basic accuracy 0.1 $\Omega$  to 10  $\Omega$  in 6 ranges

ACV Frequency Response: 40 Hz to 40 kHz (40 Hz to 1 kHz on 1 kV range)

Imput Impedance: 10 M $\Omega$ 

Input Overload Protection: 1200 VDC or RMS on all voltage ranges: 250 V (DC or RMS) and fuse-protected on  $\Omega$  and current ranges

Power Requirement: 4.5 to 6.5 VDC (4 "C" cells) Optional nickel-cadmium batteries or AC adaptor/charger.

Display: 0.36" (9,2 mm) 7-segment LED

Size: 8" W x 6.5" D x 3" H (203 x 165 x 76 mm)



Model 2010 Multimeter(s) \$89.95	5 \$	
AC Adaptor/Charger(s) \$ 6.95	5 \$	
Nickel-Cadmium Battery Packs	\$	
Texas residents add sales tax	. \$	
Shipping & handling, for each unit	)* \$	
Check enclosed Money order Master Charge Visa		
Account No. Exp. Date		
Name		
Street		
CityStateZip		
Continental U.S. only. AK, HI, or PR, \$5.00: Canada \$6.50. Foreign, \$19.00 Airmail.		PE-1

lar music are not likely to make the investment in Dolby encoding equipment, nor would their listeners appreciate such a move. Clearly, if one lives in an area not served by a Dolby station, or if one has no

interest in the programming of such a station, it would be difficult to justify a substantial additional investment for the Dolby circuitry in a receiver. Fortunately, the availability of Dolby-B integrated circuits has made it possible to include this feature without an unreasonable cost penalty, as illustrated by the Model LR-120Db and a number of other receivers recently introduced.

# audio test reports:

the finest receiver ever to bear the company's name




The Model LR-120Db stands at the top of Lafayette's line of AM/FM stereo

receivers and is the finest receiver ever to bear the Lafayette name. It is rated in accordance with FTC regulations to deliver 120 watts/channel into 8 ohms from 20 to 20,000 Hz with no more than 0.09% THD. Among its many features are built-in Dolby noise-reduction FM decoding circuits, triple tone controls with selectable turnover frequencies, adjustable FM muting threshold, and mixing microphone input.

The receiver measures 21"W  $\times$  17"D  $\times$  7"H (53.3  $\times$  43.2  $\times$  17.8 cm) and weighs 60 lb (27.3 kg). The receiver is catalog priced at \$649.99.

**General Description.** Most of the upper two-thirds of the receiver's front panel is dominated by a glass window behind which are AM and FM tuning scales. Also behind the window are separate center-channel and relative-signal-strength tuning meters and two output power meters caliberated from 0.1 to 120 watts into 8-ohm loads. The dial scales are tilted back slightly for maximum visibility.

To the left of the dial window is a vertical column of small pushbutton switches and a red FM STEREO indicator. One button is used to engage and disengage the Dolby system. The next is for blending the high frequencies to reduce noise on weak stereo signals with no loss in high-frequency response. The next button permits the receiver to be switched between the



# an impressive combination of features and performance in the Lafayette Model LR-120Db AM/FM stereo receiver

automatic mono/stereo and monoonly modes. The FM MUTE button at the bottom must be *out* to obtain muting action. Near the FM MUTE button is a small rotary control that permits a wide muting threshold range.

To the right of the dial window is another vertical column of pushbutton switches. At the top are the POWER

# smooth handling makes it a pleasure to operate

switch and its power-on indicator. Below the POWER switch are separate pushbuttons for switching in and out three pairs of speaker systems, only two of which can be in the circuit at any given time. The bottom button allows the sensitivity of the power meters to be increased to indicate power

levels between 0.01 and 24 watts.

Across the bottom of the panel are the main operating controls of the receiver. At the left are a MIC (microphone) jack and a PULL ON/MIC LEVEL control. The control is used for varying the gain of the microphone amplifier, which is turned on by pulling out on the control's knob. The next control, the input SELECTOR, has positions for AM, FM, PHONO 1, PHONO 2, and AUX. The two PHONO positions are for magnetic phono cartridges.

Lever switches for tape monitoring from either of two tape decks are provided for controlling and cross-connecting the decks for dubbing from one deck to the other. To the right of the tape switches are the BALANCE (detented) and VOLUME controls.

Three lever switches control the loudness compensation and two filters. There are two switch-selectable loudness compensation modes. In



# Someone you know could be counting on a Hewlett-Packard for Christmas.

What a great idea—HP calculators for Christmas.

They're so affordable, you'll want to surprise everyone. A family member. A business acquaintance. And maybe yourself.

Especially with one of our new Series E—five calculators that cover the full range of needs from student to professional:

- The HP-31E—Scientific. \$60\*
- The HP-32E—Advanced Scientific with Statistics. \$80\*
- The HP-33E—Programmable Scientific. \$100\*
- The HP-37E—Business Management. \$75\*

 The HP-38E—Advanced Financial with Programmability. \$120\*

What's more, you can choose from a large selection of accessories to go with every Hewlett-Packard. (So if someone already owns an HP, surprise them with an accessory.)

For example, a DC Adapter/Recharger that works in a boat or car as well as at home. A Reserve Power Pack that keeps spare batteries fully charged —ready to go any time. And our many Application Pacs and Solutions books that give solutions to thousands of problems—saving hours of time and trouble.

So check your Christmas list. Then CIRCLE NO 21 ON FREE INFORMATION CARD

see your nearest Hewlett-Packard dealer. (For the address, call toll-free 800-658-4711 except from Alaska or Hawaii. In Nevada, call 800-992-5710.)



Dept. 254H 1000 N.E. Circle Blvd., Corvallis, OR 97330.

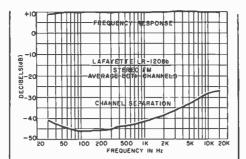
- \*Suggested retail price excluding applicable state and local taxes — Continental U.S. A., Alaska and Hawaii.
- \*Disp ays are photographed separately to simulate typical appearance.

616/81

one, only the low frequencies are boosted as the VOLUME control is turned down; in the other, both low and high frequencies are boosted. Each filter switch has separate positions for OFF and two turnover frequencies. The selectable turnover frequencies for the Low filter are 15 and 70 Hz and 7000 and 12,000 Hz for the

The BASS, MID, and TREBLE TONE controls have 11 detented positions. Adjacent to the BASS and TREBLE controls are lever switches for removing the controls from the circuit or changing their turnover frequencies (250 and 500 Hz bass and 2500 and 5000 Hz treble). The MUTE switch can be used to reduce the audio gain by either 15 or 30 dB. To the right of this switch is the large TUNING knob and two (head) PHONES jacks.

The receiver's rear apron contains the various input, speaker, and antenna connectors and slide switches that provide a choice of 2.5-, 5-, or 10-mV phono sensitivity and attenuate the input signal from the antenna to prevent overloading from strong local stations. Also on the rear apron are a hinged AM ferrite-rod antenna and a pair of



Averaged frequency response and crosstalk for both channels.

accessory ac outlets, one of which is switched. Finally, the output-transistor heat sinks extend about 2" (5.1 cm) from the rear of the receiver and occupy a big portion of the rear apron.

Laboratory Measurements. Following the one-hour preconditioning period, which caused the heat sinks of the output transistors to become uncomfortably hot, the outputs clipped at 156 watts/channel at 1000 Hz into 8 ohms (an IHF clipping headroom rating of 1.13 dB). The dynamic headroom was 1.49 dB, with a maximum short-term output of 169 watts.

The 1000-Hz distortion was un-

measurably low at very low power levels. It rose smoothly with increasing power to 0.028% at 120 watts and 0.04% at 150 watts. The IM distortion was 0.02% at 1 watt, 0.14% at 120 watts, and 0.17% at 150 watts. The THD was a maximum of 0.05% at 20,000 Hz at the rated output power. It was typically between 0.025% and 0.03% at low and middle frequencies. At reduced outputs, the distortion was still lower, typically measuring less than 0.02%.

Input sensitivity for a 1-watt output was 14 mV through the AUX inputs and 0.4 mV through the PHONO inputs with 5-mV sensitivity. The A-weighted noise level was -74.2 dB and -73.5 dB, referred to 1 watt, through the AUX and PHONO inputs. The phono preamplifier overloaded at a very high 400mV input at 1000 Hz and at 2.4 volts at 20,000 Hz. The latter figure is equivalent to 250 mV at 1000 Hz. which is thus the JHF rated maximum phono input. These figures would be halved with the 2.5-mV phono sensitivity setting and doubled with the 10mV setting. The phono input resistance was 100,000 ohms, which is higher than the recommended load for

# A System with SOCK!

Our special Motorola Microprocessor Evaluation Kit II Christmas "Package" includes the hardware you need to expand your D2 Kit to full system capabilities! Fully tested and assembled!

Send us your check or money order NOW! We can also bill to your Master Charge or Visa if you include the number and expiration date. Enclose total for entire package or any items desired plus applicable state and local taxes (include an additional \$5.00 for shipping and handling). Be sure to include your name and address and print clearly, making checks payable to Motorola Inc.

Mail to:

Motorola Mail Order Sales





MOTOROLA

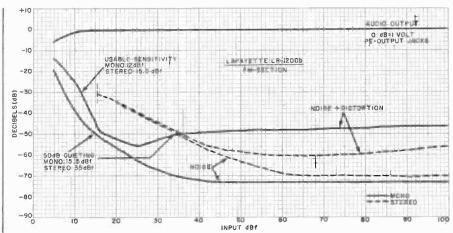
Semiconductor Products Inc.



most cartridges, and capacitance was 175 pF.

Frequency response was within +0/-1 dB from 20 to 20,000 Hz through the Aux inputs. The RIAA phono response was +0.5/-3.5 dB from 30 to 15,000 Hz, with the decrease at the low-frequency end. It decreased to -5 dB at 20 Hz. The apparent high-frequency equalization changed appreciably when it was measured through the inductance of a phono cartridge, revealing a 2.5-dB increase in output at 20,000 Hz. Most of this change was caused by the 100,000-ohm input resistance, since our measurement is based on the use of a standard 47,000-ohm input termination. Nevertheless one would expect a magnetic phono cartridge to sound slightly bright, since the extreme high-frequency response of most cartridges is enhanced when they are terminated in a higher-thannormal load resistance.

The tone controls could provide an almost infinite variety of response curves. With the 250- and 5000-Hz turnover frequencies, they were able to correct the system's response at frequency extremes with virtually no



Noise and sensitivity curves for FM section of receiver.

effect in the midrange. Responses of the filters were approximately as rated, with 6 dB/octave slopes in the bass and 12 dB/octave slopes in the treble. The unit's loudness compensation could be used with better-thanaverage effectiveness, since the audio MUTE switch could be set to permit the VOLUME control to be operated at a reasonably high setting. This avoids the excessive heaviness that mars the sound of most loudness controls. The power meters, like most such indica-

tors, gave only approximate readings. Typical errors were from 10% to 50%, except at very low outputs, where they were several hundred percent.

Performance of the FM tuner section was generally very good. Our test unit had an apparent misalignment that caused its mono distortion to be several times as high as its stereo distortion, but this was the only respect in which the tuner performance fell short of excellence.

In mono, IHF usable sensitivity was



# A major advance in cassette deck design. The new Sansui SC-5100.

If you're looking for a cassette deck that com-Dines the convenience of the Iradit and cassette deck with the tonal excellence at open reel, you needn't look any further. Because the Sansui SC-5100 gives you both. And more.

Here's why. Performance meets the standards of-oday's most acvanced component systems. All musical signals are reproduced dieanly and without distortion because of the wide frequency response (23-17,000Hz, chromium), excellent signal-to-noise rallio (67dB, with Dolby\*), and unusually low waw and fluter (0.05%, WRMS).

The SC-5100 is ultra-ponvenient to use. Solencid operation permits controls that easily respond to your

lightest touch. And with the electronicallycontrolled tape transport you get automatic play and repeat. The illuminated memory ccunter is also automatic.

For added convenience the SC-5100. when used with a timer, will recall off your tuner or receiver unattended. Cr it will wake you gently in the marring with your fcvorite music.

The SC-5100 offers all the features you'd

expect in a superior cassette deck. Such as large VU meters, a peak level indicator, line input: mic mixing sapab lity and bias and equalization controls for every tape. We've also added something you didn't expect Scnsui's exclusive Tape Lead-Ir \*\*. Just touch the control and the tape advances past the leader to the first point suitable for resording. You need never miss or spoil the start of a recording again.

Direct-O-Matic loading is ancther Sansui, exclusive. tmakes loading and un pacing a snap. cives you access to the tape well for instant insertion and easy eleaning of the heads and lets you see the cirection of the tape and how much is eff.

Now you have it, cassette deck convenience

with open real parformance. All for less than \$5001. Hear the new SC-5100 at your franchised Sansui dealer. We think you'll carree you've never heard anything like t.

\*Trademark > Datey \_cooratories, Inc.

\*Patent pending.

†Approximate ha lonally advertised value.

Actual retailpriceset at the option of the Individual declers.

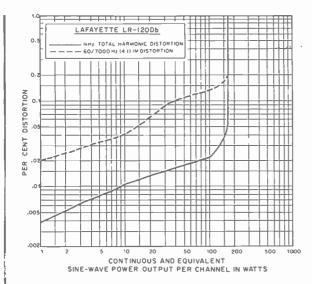
A whole new world of musical pleasure.



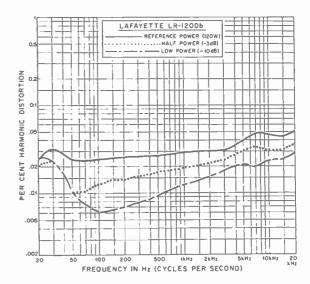
# SANSUI ELECTRONIC'S CORP.

Woodside, New York 11377 • Gardena, California 90247 SANSUI ELECTRIC CO., LTD., Tokyo, Japan SANSUI AUDIO EUROPE S.A., Antwerp, Belgium – In Canada Electronic Distributors CIRCLE NO. 51 ON FREE INFORMATION CARD





Total harmonic distortion at 1 kHz and 60/7000-Hz distortion.



Harmonic distortion at three power levels.

12 dBf; stereo sensitivity was set by the switching threshold at 15.5 dBf. The more meaningful 50-dB quieting sensitivity was 15.5 dBf in mono and 35 dBf in stereo. The mono THD + N was 0.4% at a 65 dBf input, though it was necessary to detune the receiver considerably to get the distortion down to this level. In stereo, the distortion was a very low 0.1% with the tuning meter set to its center. The respective unweighted S/N readings were 72.5 and 70 dB.

Stereo frequency response was within +0.6/-0.8 dB from 30 to 15,000 Hz. Even with its flat response at the high end, the pilot carrier component in the receiver's audio was suppressed to an almost unmeasurable -80 dB. And the tuner's hum was a very low -75 dB. Stereo channel separation was in the 50-to-56-dB range between 30 and 1500 Hz. It reduced to 37.5 dB at 15,000 Hz.

The capture ratio of 1.25 dB was slightly better than the rated 1.3 dB. AM rejection was 60 dB at a 45-dBf input and 72 dB at a 65-dBf input (it is rated at 55 dB). The image rejection and alternate-channel selectivity, both rated at 80 dB, were respectively 75.6 and 79.4 dB. Adjacent-channel selectivity was 5.8 dB. The muting threshold was adjustable from a minimum of 26 dBf drop-out and 29 dBf turn-on levels to 44 and 49 dBf, respectively.

The AM tuner section's frequency response was very limited at both high and low frequencies, being down 6 dB at 270 and 3400 Hz.

**User Comment.** The Model LR-120Db offers a most impressive combination of operating features and

# Performance Specifications

Specification	Rating	Measured
Audio		
Power output	120 W/ch into 8 ohms, 20–20,000 Hz, less than 0.09% THD	Confirmed
Hum and noise (A weighting)		
Phono	Over 70 dB (re 120 W)	73.5 dB (re 1 W)
Aux.	Over 90 dB	74.2 dB
Input sensitivity		
Phono	2.5, 5.0, 10 mV	Confirmed
Aux.	150 mV	
Phono overload	150 mV at 1000 Hz with 0.1% THD	250 mV (20 kHz, re 1 kHz)
FM Section		
Usable sensitivity		
Mono	10.3 dBf	12.0 dBf
Stereo	17.2 dBf	15.5 dBf
50-dB quieting		
Mono	14.1 dBf	15.5 dBf
Stereo	36.8 dBf	35 dBf
S/N at 65 dBf		
Mono	74 dB	72.5 dB
Stereo	70 dB	70 dB
Frequency response		
(30-15,000 Hz)	+0.5/-1.5 dB	+0.6/-0.8  dB
Distortion at 65 dBf		
Mono	0.15%	0.40%
Stereo	0.30%	0.10%
Capture ratio at 65 dBf	1.3 dB	1.25 dB
Image response	-80 dB	-75.6 dB
AM suppression	-55 dB	-72 dB
Alt. channel selectivity	80 dB	79.4 dB
Stereo separation		
100 Hz	45 dB	56 dB
1000 Hz	48 dB	51.5 dB
6000 Hz	42 dB	42 dB
Subcarrier product ratio	60 dB	80 dB
,		

electrical performance, especially for a receiver in its price range. Its smooth handling, excellent sound quality, and such niceties as a noiseless, thump-free muting system,

# dial calibration was exact and tuning was unambiguous

made the receiver a pleasure to operate. The FM-Dolby decoder worked well on the stations in our locality that

employ the Dolby system.

FM dial calibration was exact on the lower half of the band and within about 100 kHz on the upper half. The tuning was unambiguous, too, for lowest noise and distortion with the meter pointer at its center-channel position. The tone controls were certainly as versatile as anything short of a multiband equalizer. If the phono sound is too bright (as could happen with some cartridges), it might be desirable to connect a 100,000-ohm resistor across each output of the cartridge to provide a normal 50,000-ohm termination.

Most of our criticisms are minor. Labelling of the pushbutton controls is contrary to normal practice, for example. Whereas pressing a button *in* commonly produces the indicated result, the converse occurs with the FM MUTE button. Muting is *disabled* when it is pressed in. Also, the muting threshold is too high at all settings of the variable control.

These minor observations aside, we feel that the Lafayette Model LR-120Db is just about the "most" receiver for the money that we have seen and tested in the current market.

CIRCLE NO. 101 ON FREE INFORMATION CARD



# convenient editing functions mark the front-loading Dual Model C 819 cassette deck

accurate recording with foolproof level meters and low flutter



The Dual Model C 819 cassette deck has many of the operating details and per-

formance qualities of the company's higher-priced Model C939. Unlike the Model C939, however, the Model C 819 is a front-loading deck. It has a FADE EDIT function that allows one to edit out unwanted portions of a recorded program while listening to the tape playback.

Other features in the Model C 819 cassette deck include: peak-indicating level meters that monitor the signal levels after the recording equalization; a MEMORY WIND system that stops the tape when the index counter reaches 000 in both fast forward and rewind; microphone inputs that can be mixed with the line inputs; and bias and equalization selectable for ferricoxide, chromium-dioxide, and ferrichrome tape.

The deck measures 17%"W  $\times$  13%"D  $\times$  5 %"H  $(43.5 \times 33.7 \times 14.9$ 

cm) and weighs 17 3/4 lb (8.1 kg). Its suggested retail price is \$430.00.


**General Description.** The tape transport is located at the left of the front panel. Piano-key-type transport-control levers are below the cassette compartment.

Operating the EJECT key causes the viscous-damped, top-hinged cassette door to swing open slowly to provide access to the cassette tray. When the cassette door is manually closed, a window in it gives a clear view of the cassette inside the well. The other transport controls can be operated in any sequence without having to go to STOP. However the tape must be motionless before the RECORD lever can be engaged.

At the right of the front panel are two level meters whose highly visible scales are calibrated from -20 to +3 dB. The fast-responding peak-indicating meters have a long decay time. Below the meters are two pairs of concentric recording-level controls for the MIC and LINE inputs, the two microphone jacks, and a recessed button labelled FADE EDIT. To use the FADE EDIT button, a plastic door covering it must be raised. With the deck operating in the playback mode, the user presses in and holds the button for as long as he wishes to erase the tape. The FADE EDIT function gradually increases the erase current over a period of 3 to 5 seconds to remove the recorded program smoothly. Releasing the button allows the erase current to decrease gradually to zero over a 3to-5-second period, giving a smooth transition to the following portion of the program.

When a microphone is plugged into only one of the input jacks, its signal

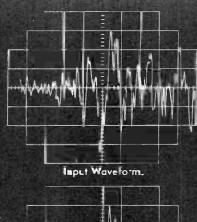
# What 0.02% THD doesn't tell you about the SE-9060, waveform fidelity will.

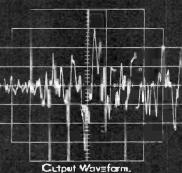


THD as low as 0.02% says a lot about any amplifier. But oscilloscope readings show t all. Look at the waveforms. The output waveform of the SE-9060 is virtually a mirror image of the input.

One way Technics achieved this goal was with dual FETs in the differential amplifier. They give the SE-9060 the DC stability necessary for the highest gain in the crucial first stage. While the constant current load and current feedback used in the voltage amplifier keep distortion to a minimum.

And since the SE-9060 is a DC amplifier, each amplifier section and the NFB loop are directly coupled without the use of any capacitors. So the SE-9060 not only has virtual y nonexistent phase shift, it also boasts flat frequency response from DC to 100 kHz. And with completely





independent power supplies for each channel, Technics eliminated all signs of transient cross alk distortion.

Compare specifications. And you'll realize there's no comparison.

POWER OUTPUT: 70 watts per channel (sterec), 180 watts (monaura) minimum RMS into 8 chms from 20 Hz to 20 xHz with no more than 0.02% total harmonic distortion.

POWER BANDWIETH: 5 Hz-50 kHz, -3 d3. S/N: 120 dB (IHF A). RESIDUAL HUM& NOISE: 100 µV INPUT SENSITIV To & IMPEDANCE: 1 V/47 kilohms. INTERMODULATION DISTORTION (60 Hz 7 kHz, 4:1) 0.02%. RESPONSE: DC~100 kHz, +0 dB, -1 dB.

Technics SE-9060. A rare combination of audia technology. A new standard of audia excellence.

Technics Projess

Prciessional Series

CHECLE PO. 55 ON FREE INFORMATION CARD

#### **Product Focus**

The FADE EDIT feature of the Dual Model C 819 is a convenient solution to the problem of "editing" a cassette tape electronically. As often happens when a commercial announcement or other unwanted material is recorded together with a desired program, it is customarily removed by playing the tape up to that point, and placing it into the record mode with no input signal for the duration of the unwanted material. The abrupt cessation of the recorded program, and its equally abrupt return, can introduce a jarring note into the final recording.

Dual's FADE EDIT circuit applies a current to the erase head while the machine is in its playback mode, and does so in a smooth and nonjarring manner. The bias/erase oscillator is normally turned on by mechanical switches when the machine is placed into its recording mode. (A red LED across the dc supply line to the oscillator glows when it is powered to show that a recording is in progress.) In the Model C 819, a Darlington transistor pair, in series with a diode, is connected across the mechanical switch contacts in the oscillator's dc supply circuit. Normally, the gate of the input transistor is returned to ground through a parallel combination of a 22-µF capacitor and a 120,000-ohm resistor. In this condition, the stage is nonconducting and has no effect on the operation of the deck.

When the FADE EDIT button is held in, the input gate is connected to the +24volt power supply through a parallel combination of 4.7-µF and 220,000 ohms. As the capacitor from gate to ground charges, the transistors begin to conduct and an exponentially increasing positive supply voltage is applied to the erase oscillator. The REC LED simultaneously begins to glow faintly, and a gradual erasure of the tape begins.

About five seconds is required for the output of the erase oscillator to reach its maximum amplitude (and the LED its full brightness). Since the tape is being played back while this is happening and the erase head precedes the record/playback head in the tape path, one hears the program smoothly fading away. The time for total erasure depends on the kind of tape being used, but is typically in the range of 3 to 5 seconds.

When the FADE EDIT button is released, the transistors are fully conducting. The charge on the 22-µF capacitor in the gate circuit drains off to ground through the shunting 120,000-ohm resistor and the Darlington stage slowly shuts off. As this happens, the REC LED dims, and the original program on the tape begins to emerge from a silent background. Like the erase process, the fade-in takes a few seconds

Although this technique still calls for careful timing of the portion of the tape to be erased, it is much smoother and more foolproof than the former method of placing the deck into its recording mode. When used carefully, it makes it possible to assemble an edited tape with a professionally smooth transition from one section to another.

can be routed to either channel, as desired. When both jacks are used, the recording is made in stereo. There are screwdriver-adjustable line-output level controls on the deck's rear apron. (The deck has a limiter that reduces the gain almost instantly when a signal peak exceeds 0 dB to prevent distortion.)

The central portion of the front panel contains the index counter, MEMO-RY WIND button, phone jack and its level controls (separate for each channel). and four pushbutton switches. Two of the switches are for switching in and out the Dolby noisereduction system and the recording limiter. The other buttons are for setting the bias and equalization, labelled Fe and Cr for the two most popular tape formulations. For ferrichrome tapes, both buttons must be engaged simultaneously. Green and red LEDs on the front panel indicate when the Dolby is in use and when the recording mode is selected, respectively.

"fade edit" circuit operates smoothly

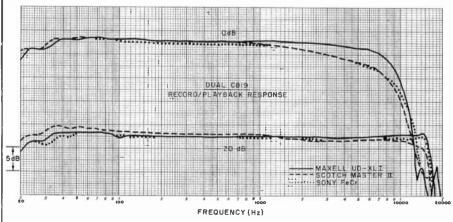
Laboratory Measurements. The user's manual for the cassette deck lists a number of tapes suitable for each of the bias and equalization switch settings. Our test deck had been adjusted by United Audio (the importer) for Maxell UD-XL I for Fe, Scotch Master II for Cr, and BASF Professional III for FeCr. We used the first two and Sony Ferrichrome tapes in our tests. (We did not have BASF Professional III tape.)

The flattest overall record/playback frequency response was obtained with Maxell UD-XL I tape, which produced a variation of only ±0.75 dB from 30 to 15,500 Hz. The low-frequency head contour ripples were relatively small compared to those of most cassette recorders. The response of Scotch Master II tape was not quite as ruler flat, sloping down steadily from 35 to 15,000 Hz. Still, the overall variation, relative to the 1000-Hz level, was a very respectable ±2.5 dB from 20 to 14,500 Hz. The Sony FeCr yielded a flat response of ±1 dB from 33 to 15,000 Hz.

The tracking of the Dolby circuits was virtually perfect, measuring less than 0.5 dB of difference between the response curves made with and without the Dolby system switched in, at any frequency up to 12,000 Hz and at any level from -20 to -40 dB.


The 120- $\mu$ s playback equalization was measured with a TDK AC-337 test tape. It was within +0.8/-1.7 dB from 40 to 12,500 Hz. The 70- $\mu$ s equalization (for Cr and FeCr tapes) was measured with a Teac 116SP test tape and was within +0.5/-1 dB from 40 to 10,000 Hz.

A line input of 44 mV was needed for a 0-dB recording level. This produced a maximum playback output level of 0.66 volt with Maxell UD-XL I.



Record/playback responses at 0 and -20 dB for three types of tape.

### The Technics ST-9030 tuner. Purists would feel better if it cost over \$1,000.



To some, tuners that offer 0.08% THD, 50 dB stereo separation, a capture ratio of 0.8 dB and waveform fidelity should demand a price tag of over \$1,000. But with the ST-9030, his performance can be yours for under \$450.

That's quite a feat for a tuner. But then the ST-9030 is quite a tuner. It has two completely independent IF circuits: A narrow band, for ultra-sham select vity. And a wide cand, for ultra-high separation and ultra-low distortion. It even selects the right band, depending on reception conditions, automatically.

Both pands give you the same extended flat frequency response. Eecause, unlike conventional tuners, the ST-90E0 utilizes an electronic pilot cancel circuit that cuts the pilot signal, without butting any of the high end. It's ingerious. And a Technies innovation.

he Technics ST-9030 has one of the quietest, most sensitive front ends of any tuner. With an advanced inear frequency 8-ganged tuning capacitor and 3 double-tuned circuits, plus dual gate MOS

FETs in the 2-stage RF amplifier and balances mixer zirzuit. What's mare, there's a servo tuning a rauit that acks into the tuned frequency, regardless of minor Fluctuations. The result: Negligible drift distortion and maximum stereo separation.

Technics ST-503D. Compare specifications. Campare prices. And you'll realize there's really no comparison.

THD (stereo): W de-3.08% (1 $\mu$ Hz). Namow-0.3%\*1kHz). S/N: 80 db. FREQUENCY RESPONSE: 20Hz-18 kHz + 0.1, - 0.5 dB. SELECTIVITY: Wide-25 dB. Narrow-90 dB. CAPTURE RATIO Wide-0.8 dB. Narrow — 2.0 dB. IF, IMAGE and SPURIOUS RESPONSE RELECTIONS (98 mHz : 135 dB. AM SUPPRESSION wide): 58 dB. STEREO SEPARATION (1 HHz): Wide-50 dB. Narrow-40 dB. CARRIER LEAK: Variable  $-65 \, dB$ 15 kHz). Fixed -70 dB (19 kHz 38 kHz). SUGGESTED RETAIL PRICE: \$449.95\*

Technics ST-903D. A ware combination of audio rechnology. A new standard of audio excellence.

\*Technics recommended plice, but actual retail prize will be set by dealers.

Professional Series

by Panasonic



0.79 volt with Scotch Master II, and 0.59 volt with Sony FeCr tapes. The MIC input sensitivity was 0.285 mV. The microphone preamplifier overloaded gradually instead of clipping. The second-harmonic distortion reached 3% with a microphone input of 57 mV. The limiter attacked rapidly and prevented any significant overload or distortion even when the input signal was +20 dB or greater. When the overload was removed, the gain was gradually restored to normal over a period of perhaps 30 seconds.

The 1000-Hz playback distortion reached the 3% reference level with a recording input of +5 dB (Maxell UD-XL I), +2 dB (Scotch Master II), and +3 dB (Sony FeCr). The respective 0-dB playback distortion levels were 0.63%, 2.0%, and 1.6%. The unweighted S/N for the three tapes was 54.5 dB (UD-XL I), 51 dB (Master II), and 53 dB (FeCr). With A weighting, these figures improved to 59, 60.3, and 58 dB. Finally, with the Dolby system in use, and with CCIR/ARM weighting, the S/N was 65.6 dB with UD-XL I, 70 dB with Master II, and 67.4 dB with FeCr. The noise increased by 10.5 dB through the microphone input at maximum gain.

The meters responded accurately to peak signal levels, indicating 100% of the steady-state value on a 0.3-second tone burst and decaying relatively slowly. The meter calibrations were also highly accurate. (Many tape decks have meter errors of a decibel or more at some points, even near their maximum readings, but the C 819 meters were "on the nose.") Calibration of the Dolby level marks (at 0 dB) on the scale was accurate within 1 dB when playing standard Dolby-level tapes. Crosstalk from right to left

#### Performance Specifications

Specification Signal-to-noise, w/Dolby	Rating	Measured
Ferric oxide	Over 64 dB	65.6 dB (CCIR/ARM)
Chromium dioxide	Over 64 dB	70 dB (CCIR/ARM)
Ferrichrome	Over 67 dB	67.4 dB (CCIR/ARM)
Crosstalk	Over 40 dB	54.5 dB (at 1000 Hz)
Wow and flutter (wrms)	Less than 0.05%	0.035% (JIS)
Harmonic distortion	Less than 0.7%	_
Speed accuracy	Less than ±0.6%	_
Fast wind time (C-60)	65 s	60 s

channel at 1000 Hz was -54.5 dB (with a TDK AC-352 test tape.)

The tape transport yielded one of the lowest flutter measurements we have yet seen on a cassette deck (and, for that matter, on most openreel decks). Using the TDK AC-342 flutter test tape, we measured the weighted peak flutter as ±0.06% (CCIR). The wrms flutter (JIS) was only 0.035%. In a combined record/ playback measurement, both figures increased by a mere 0.005%. The transport moved a C60 cassette from end to end in 60 seconds in fast forward, and 65 seconds in rewind. The headphone volume, with 200-ohm phones, was excellent.

**User Comment.** Many of the characteristics of the Dual Model C 819 invite the use of superlatives. In others, it ranks with some of the better cassette decks tested. We were most impressed with the C 819's low flutter and its foolproof level meters. (If the meters do not exceed 0 dB, one can be certain of a clean, undistorted, and uncompressed recording.) When we recorded FM tuner interstation hiss and compared playback to the origi-

nal, very little difference was found at the highest frequencies, where most cassette decks tend to sound "soft." There were audible differences at the low and middle frequencies, but on the whole the Model C 819 proved to be exceptionally accurate.

Usability of the MEMORY WIND feature in fast forward as well as in rewind is a convenient plus for this machine (most recorders with a similar feature can use it only during rewind). The FADE EDIT system worked perfectly, although it will probably be of interest only to a limited number of recordists. We must caution users of the Model C 819 that the FADE EDIT system functions on *any* cassette, even one whose recording interlock tabs have been removed.

We cannot conclude a review of the Dual Model C 819 without commenting on its unusually clean, uncluttered internal construction. Most circuits are on a single, large board on which are mounted several smaller boards. It presents a highly professional appearance when the top cover is removed, and our tests confirm that its performance fits that image.


CIRCLE NO. 102 ON FREE INFORMATION CARD

# Crown Model DL2 Digilogic Control Center can interface with 8080-based computer



To call the new Model DL2 Digilogic Control Center from Crown a stereo preamplifier is like calling a perfect diamond a "hunk of carbon." The Model DL2 is actually a "system" that consists of the Digilogic Control Center, separate power-supply module, and outboard phono preamplifier module. The system was designed to have the lowest possible noise and distortion. The rated A-weighted noise is -94 to -101 dB at maximum gain, referred to a 2.5-volt output. Distortion of any order is rated at much less than 0.001% at any usable output level.

uses separate phono-cartridge and power-supply modules



"Enormously Efficient."

The computer-optimized Wharfedale E's. Beautifully designed and crafted. For the sophisticated connoisseur of sound.

Unusually efficient (94dB/W/m), the E's are clean and easy-to-listen-to, with noteably good transient response.

Distortion is inordinately—and inaudibly—low.

"Exceptionally flat..."
Response is wide and flat (50-18,000Hz, ±3dB for the E-70), with exceptional bass performance.

That's why audio experts acclaim the E's. Why audiophiles adore them.

The Wharfedale E-70's and E-50's come in matched, hand-finished, walnut-veneer pairs. Audition the E's and our complete line of high-quality loudspeakers at your Wharfedale dealer today.

We know you'll be enormously impressed.



RANK HIFI Inc., 20 Bushes Lane, Elmwood Park, New Jersey 07407 (201) 791-7888

CIRCLE NO 68 ON FREE INFORMATION CARD

The remaining front-panel controls include two pushbutton switches for separately energizing two sets of main outputs. At the far right of the lower portion of the front panel is a pair of stereo headphone jacks that are always live, driven by a separate amplifier stage that can drive any impedance phones (not electrostatic types) to full listening levels.

The many input and output jacks, all clearly labelled, are located on the Model DL2's rear apron. Standard phono jacks are used for the inputs, but the outputs are through 1/4" phone jacks. In addition to the normal outputs, there is a pair of inverted-phase outputs for MAIN 2 and a MONO summed output for MAIN 1. A pair of buffered outputs is also provided, taken from a point just after the input selector and not affected by any controls but the LOW FILTER. High-reliability connectors are used for connection to the Power Module and computer or a projected wireless remote control system. These connectors can also be used to slave additional Model DL2s to a "master" Model DL2 to increase the system's input-channel capabilities. When so operated, the "master" level and input controls operate the "slaves" as well.

The Power Module has a momentary-contact POWER pushbutton switch and a LED power indicator. It controls the power to the entire system. On its rear apron are two unswitched and seven switched accessory ac receptacles. Three of the switched receptacles are heavy-duty three-contact types. There are also multicontact connectors for powering the Model DL2 control center and a Phono Module.

The Phono Module has a pair of phono-jack inputs at one end and a pair of ½" phone-jack outputs at the other end. Slide switches are provided for changing the input termination from 47,000 to 100,000 ohms and removing the RIAA equalization to permit the module to be used as a microphone preamplifier. Two screwdriveradjustable controls allow the gain of the phono preamp to be varied separately for each channel.

**Laboratory Measurements.** All our noise and distortion measurements merely reflected the limitations of our test equipment, rather than the performance of the Model DL2. We operated the control center with

#### outstanding tone and loudness-control versatility

standard IHF input and output terminations and gain settings. Output noise levels were well below our 100-µV minimum measurement capability, which is better than 90 dB below the 2.5-volt rated output of the DL2.

At maximum sensitivity, the preamp required a 53-mV input to generate a reference 0.5-volt output, and the OVERLOAD indicators came on abruptly at 11 volts. At maximum gain, Phono Module A required a 1.7-mV input for a 0.5-volt output. (For our measurements, the Phono Module A's gain was set to the IHF standard of 40 dB at 1000 Hz.) The phono equaliza-

tion was within ±0.1 dB of the RIAA characteristic from 30 to 15,000 Hz and within ±0.2 dB from 20 to 20,000 hertz

Measured through the inductance of a typical phono cartridge, there was no change in the phono response, although a high-inductance cartridge did produce a rise of almost 1 dB at 20,000 Hz. The input resistance was 46,000 or 93,000 ohms, depending on the Phono Module A's switch setting. The capacitance could not be measured with our instruments.

The frequency response of the Model DL2 itself was within ±0.1 dB from 10 to 50,000 Hz. It was down 0.2 dB at 5 Hz and 0.5 dB at 90,000 Hz. The filter curves were excellent, with steep slopes that were roughly 10 to 15 dB/octave in the useful portions of their ranges. The Low filter's response was down about 1 dB at 20 Hz. The -3-dB response frequencies of the other settings were 37, 43, and

#### Performance Specifications

Specification	Rating	Measured	
Frequency response (10,000 ohm load)	±0.1 dB 10-50,000 Hz	Confirmed	
Hum & noise (inputs shorted, 20-20,000 Hz, below rated output 2.5 V	Max. gain: 101 dB (A-wtd) Unity gain: 107 dB. " )	Better than 90 dB down	
IM distortion (SMPTE)	Less than 0.0003% at 10 volts or less	0.002% (instrument residual)	
THD (20-20,000 Hz): 2.5 V 10 V	Less than 0.0008% Less than 0.0025%	Less than 0.01% (instrument residual)	
Maximum gain Output	20 dB ±0.2 dB (100,000 ohms) 11 V maximum	Confirmed Confirmed	
Headphone output	2.5 V rated (50 ohm) 17 V rms (1 ohm source)	_	
Gain tracking Audio imaging	±0.2 dB over 63.5-dB range 50-dB range, tracking within 0.2 dB		
Muting	5-7-s turn-on delay		
Phono Module A			
Frequency response	±0.25 dB of RIAA, 20-20,000 Hz	±0.2 dB	
Hum & noise (shorted) below 10-mV input	94 dB (A-wtd)	Less than 90 dB	
IMD (as MIC amp)	Less than 0.0005% at 2.5 V	_	
THD Gain	Less than 0.002% at 2.5 V Adjustable 30 to 50 dB	— Confirmed	
Input impedance	47,000/100,000 ohms less than 5 pF	46,000/93,000 ohms Not measured	
Input overload	33-330 mV depending on gain 100 mV at 40-dB gain	95 mV	
Output voltage	11 V (600 ohms) into 10,000-ohm load	_	



The complete control system, as shown here, includes the control center, power-supply module and separate modules for each phono cartridge input.

140 Hz. The HIGH filter's response was down 3 dB at 4100, 4400, 13,000, and 15,000 Hz.

The tone controls were capable of producing a nearly infinite variety of response curves. We noted that the shape of the curves changed when we switched the frequencies to the X0.5 and X2 conditions. Lower frequencies appeared to have lower Q, which gave a broader response peak or dip at the extreme control settings. Of course, it is of little importance to the user, who will presumably adjust the controls to obtain a desired sound quality.

The LOUDNESS CONTOUR system had its principal compensation effect below 100 Hz. It was free of the unnatural heaviness that mars the sound of most loudness-compensation systems in current use.

User Comment. We judged the Model DL2 solely on its performance as a home hi-fi system control center, under strictly manual control of all its functions. Everything—electronic and mechanical—operated flawlessly. We feel, however, that some of the system's features are not of great import in a home music system. The gain display is intriguing, for example, but its usefulness is diluted by the fact that overall gain is also affected by the AUDIO IMAGING and LOUDNESS CONTOUR controls, whose effects do not show up on the displays.

Tape recording enthusiasts will doubtlessly like the AUDIO IMAGING controls. Others might find that it's less convenient to use for channel

reversal and blending than the conventional switch controls.

The overall tape-recording facilities of the Model DL2 are second to none. Too, the filters, tone controls, and loudness compensation were outstanding. The digital gain-stepping feature is fun to use and, with practice, can be manipulated almost as easily as a standard volume-control knob.

We were puzzled to find only one power socket on the control center's rear apron for a Phono Module. Many serious audiophiles have more than one record player, and it is expected that a deluxe preamplifier such as Crown's would accept more than one phono input. Indeed, Crown points out that all eight of the Model DL2's inputs can be used for phono sources if a Phono Module is added for each. Presumably, Crown plans to have some sort of power socket accessory to permit hookup of more than one Phono Module

We cannot resolve in our minds whether this product was meant for the home-audio or professional-audio market. It is far too costly and versatile for all but a small percentage of home users. Yet, its home-decor appearance would not be entirely in keeping with strictly professional equipment. On the other hand, whatever one's needs may be,—computer control, staggering control versatility, and the highest possible electrical performance, among thém—the Model DL2 Digilogic Control Center is certainly the answer to the need.

CIRCLE NO. 103 ON FREE INFORMATION CARD



The best speaker kit is a system designed by Electro-Voice that allows you to choose your own level of performance; from a studio monitor to a modest bookshelf system, from a wide selection of woofers, tweeters, midrange drivers and crossovers.

Then Electro-Voice provides detailed plans on how to construct the enclosures designed specifically for the drivers you chose.

Only Electro-Voice gives you all the options. But, then, Electro-Voice is known for their superb quality speakers – not for kits.

To get your component speaker catalog and construction plans package, just send \$1.00 to Electro-Voice Component Speaker Systems, 600 Cecil St., Buchanan, MI 49107.



600 Cecil Street, Buchanan, Michigan 49107

Electro-	Voice Component Speaker Systems
600 Ce	il St., Buchanan, MI 49107.

Please send me \_\_\_\_\_\_ E-V component speaker packages.

I have enclosed \$1.00 for each package ordered.

Name

Address

City/State/Zip


PE-12-78

### The Realistic SCT-30 tells it like it is:

# Why 3 heads are better than 2. Why 2 capstans are better than 1. Why double Dolby\* is better than single.

#### 3 Heads.

Two independent record and play heads eliminate the compromises of one combined r/p head, and the head assembly is integrated to eliminate azimuth error. The result: cleaner sound. The third head lets you monitor



your recording an instant after it's made, without interrupting the program. SCT-30 has 3 heads!



#### 2 Capstans.

Dual capstans (instead of the usual 1) reduce wow and flutter to an inaudible 0.06% WRMS or less, and extend the audio frequency response. SCT-30 has dual capstans!

#### Double Dolby.

You know the single Dolby system cuts noise and adds dynamic range. But let's examine double Dolby. You get Dolby on both record and monitor so you know exactly what your tape will sound like.

You get a decoder for recording superb Dolby FM stereo. And you get simultaneous listening enjoyment of the decoded broadcast on receivers with tape monitoring. The Realistic SCT-30 has double Dolby! About \$380.



#### P.S.-Supertape®Gold.

To go with 3 heads, 2 capstans and double Dolby, you need a cassette tape that will enhance — not degrade — performance. That's why we design and manufac-

ture Supertape Gold in our own Fort Worth factory. Like SCT-30, it's a playmate you can believe in at a price you can afford.

#### Why Realistic®?

Because Radio Shack has delivered quality audio at sensible prices since 1921, its Realistic tape and recorder line can point to over 5,000,000 customers as living proof of these claims. Add after-sale service that isn't lip service. Add in-house engineering and manufacturing of much of the Realistic line. And add the convenience of neighborhood shopping where you get "sound talk" from a specialist. That's Realistic!



### **Popular Electronics**\*

DECEMBER 1978

# COMPUTER-vs-YOU CHESS GAME

Microprocessor-based chess game features three player levels and a unique system of switches under board squares to simplify data input of piece moves

BY BILL GREEN

■ith the development of microprocessors and their dramatically reduced prices over the years, it is not surprising that the delightful and intriguing game of chess became widely available for computer play. A natural followup to chess-game software for microcomputers were dedicated-chip chess games, including "Chess Challenger." "Boris," and "CompuChess," among others. The "Computer Chess" game project presented here is a similar type of game that features some outstanding advantages: moderate cost (\$100), battery-power capability for portability, and simplified computer data entry system.

(A pressure-switch system under each board square operates like a calculatortype keypad.)


The Computer Chess project is built around a Signetics 2650 microprocessor chip and 2 kilobytes of memory. The chess program is resident in a programmed ROM, and there are three selectable levels of skill.

Your moves are entered by pressing a chesspiece on a conventional playing "board" made up of 64 pressure-sensitive switches, one for each square on a conventional board. Commands, player moves, and computer moves appear in a two-digit seven-segment LED display.

It can operate on line power only or both line and battery power.

**Software.** The software used for the Computer Chess game is a modified form of the Claude Shannon algorithm, published in 1950 as the first practical paper on computer chess. The program is written in three sections, which include entry for command and move, move generation, and move evaluation.

In the entry mode, the playing board can be set up in a standard manner, or each piece can be entered in a special manner to play portions of games (such as mate in two moves, ends of games,



etc.). In the move-generation mode, each piece on the board is moved to all possible legal squares, while the moveevaluation mode calculates the result of each iteration through the possible moves and selects the move with the highest value for entry and display. The computer's opening moves are random.

Hardware. The complete circuit of the Computer Chess game is shown in Figs. 1 through 4. The system's 2650 centralprocessing-unit (CPU) IC1 performs all chess operations. Its operating program is stored in read-only memory IC2. The playing board and other variables are stored in the random-access-memory

#### -DI -D2 -04 -05 15 -06 -07 R2 47Ω 00 -02 DIGIT I n3 DIS 19 -D4 D5 D6 DIEN -D1 1 1 1 1 1 DZ D3 KEYBOARD - D4 06

Fig. 2. Data bus latches IC5 and IC6 drive DIS1 and DIS2. IC5 also provides row key scanning. IC7 reads keyboard colums.

#### **PARTS LIST**

B1 thru B4-Four 1.5-volt C cells in series (rechargeable Ni-Cd cells optional)

C1-1000-pF disc

C2-20-µF, 6-volt tantalum electrolytic DIS1, DIS2-TIL312 (TI) or similar red sev-

en-segment display

IC1-2650 central-processing-unit (Signetics)

IC2-91341 custom-programmed ROM

IC3.IC4-2112 random-access-memory

IC5,IC6-74LS373 octal-latch

IC7-74LS244 octal noninverting tristate buffer

IC8-74LS00 2-input low-power quad Schottky gate

IC9,IC13-74LS20 dual 4-input low-power Schottky gate

IC10-74LS14 hex low-power Schottky Schmitt trigger

IC11-74LS30 8-input low-power Schottky NAND-gate

IC12-7404 hex-inverter

All resistors 1/4-watt, 10% tolerance:

R1-1000 ohms

R2.R3-47 ohms

R4-220 ohms

R5 thru R13—10,000 ohms

S1-Normally open spst pushbutton switch

S2-Spst switch

Misc.—Suitable enclosure; printed-circuit boards; IC sockets for IC1 thru IC4; conductive elastomer; Mylar or acetate film; white contact paper; battery holder; red acrylic filter for display; 16-conductor flat ribbon cable; insulated stranded and solid hookup wire; bare wire; machine hardware;

Note: The following items are available from Alpha Electronics, P.O. Box 1005, Merritt Island, FL 32952 (Tel: 305-453-3534): Complete kit, including case but not chess pieces, batteries, battery holder, IC sockets charger, and charger jack, for \$100 (\$110 after March 1, 1979) plus \$4.50 postage and handling. (Canada \$6, others \$10). Case supplied with kit includes unfinished wood frame, cut, grooved, and drilled. Keyboard legend is silk-screened with board layout and labelled with numbers and commands. Punched separator and elastomer are supplied. Also available separately are: Both pc boards (Part No. Chess PC) for \$25 ppd; ROM (Part No. 91341) for \$50 ppd in U.S. (add \$2 for Canada, \$6 for other foreign orders). Florida residents, add 4% tax.

> system made up of IC3 and IC4, as shown in Fig. 1.

D7

Data on the data bus is latched by IC5 and IC6 (Fig. 2) for display on sevensegment displays DIS1 and DIS2. In addition, IC5 provides a scanned output to the keyboard rows, while IC7 reads data in from the keyboard columns. Integrated circuits IC8 through IC13 shown in Figs. 3 and 4 provide decoding for the memory select and the read/write select for the RAM. A part of IC10 (Fig. 3) is used to generate the power-up reset for the CPU, and a part of IC12 (Fig. 4) generates the system's clock.

With the exception of the memory, CPU and IC12, all ICs in the Computer Chess circuit are low-power devices. Hence the average current drain of the system is about 300 mA.

Construction. The Computer Chess game's circuit is best assembled on two printed-circuit boards. The etching/drilling and components placement guides for the main pc board, which is doublesided with plated-through holes, are shown in Fig. 5. The circuit board for the keyboard is a simple single-sided one as shown in Fig. 6.

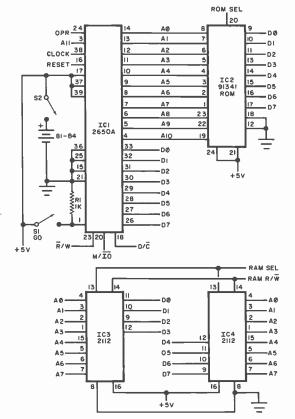


Fig. 1. The program for the CPU (IC1) is contained in ROM IC2. Program variables are stored in RAM IC3 and IC4.

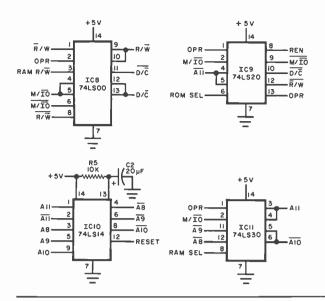
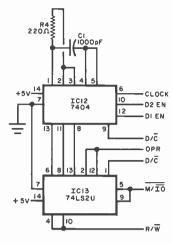


Fig. 3. These IC units provide proper decoding signals for the RAM. Part of IC10 generates system power-up reset.

Fig. 4. Some decoding signals are generated here while part of IC12 is used as the system clock.



Install the eight jumpers on the blank side of the circuit board for the keyboard from end to end, as shown. Use fine bare wire to make the three inside jumpers, for a total of five solder connections per jumper. A minimum amount of solder should be used to make these connections; trim away the excess wire as close as possible to the board. Place a small piece of electrical tape over each solder connection on the foil side.

Connect and solder a 12" (30.5-cm) length of 16-conductor flat ribbon cable (or 16 lengths of insulated hookup wire) to the solder pads on the left side of the keyboard assembly. Feed each conductor to its pad via the blank side of the board.

Divide a  $7" \times 7"$  (17.8  $\times$  17.8 cm) sheet of 0.005" (0.13-mm) Mylar or acetate into a grid consisting of 64 (eight horizontal and eight vertical) equal-size squares. Cut a  $\frac{1}{2}$ " (12.7-mm) hole in the center of each square.

Use a  $7" \times 7"$  sheet of 0.025" (0.66-mm) conductive elastomer for the common in the keyboard assembly.

Next, lay out an 8 × 8 square chessboard on a 7" ×7" sheet of white contact paper, making each square 34" × 34" (19.1 × 19.1 mm). Starting with the lower left square, paint each alternate square with red paint. When the paint is completely dry, label each square. Starting at the upper left square and moving to the right, label the squares from 00 to 07. The next row down is labelled from 10 to 17 and so on until the last row is labelled 70 to 77. Computer commands are labelled on the squares as follows: square 40—S, E, and 1; square 44—F and 2; square 42-D and 3; and square 43-L.

Place the Mylar separator sheet over

the board, positioning it so that the holes are centered over the foil contacts. Over this, place the elastomer and then the contact paper, the latter with square 00 at the upper left. Then cover the contact paper with a sheet of matte-finished Mylar and temporarily set the keyboard assembly aside.

On the component side of the main pc board, install suitable sockets at each IC location. Sockets are optional but highly recommended for MOS devices IC1 through IC4.

Install the resistors and capacitors in their respective locations on the board. be sure when you install *C2* that you observe the proper polarity.

Connect lengths of black- and redinsulated stranded hookup wire to the – and + pads, respectively. Connect two 3" (7.6-cm) lengths of insulated wire to the pads for S1, located near pin 1 of IC1. Connect and solder the free ends of these wires to S1.

Insert the 16 wires from the keyboard into their respective pads on the main circuit board assembly and solder them into place.

Connect the free end of the red stranded wire to S2. Then connect another length of red stranded wire between S2 and the positive (+) end of the battery holder. If nickel-cadmium cells are used, select an appropriate charger and mount the charging connector. (The battery consists of four C-size cells in series.)

When installing ICs, observe the usual handling procedures for MOS devices (IC1, IC2, IC3, and IC4). Make certain that pin 1 of each IC is aligned with the 1 on the pc board.

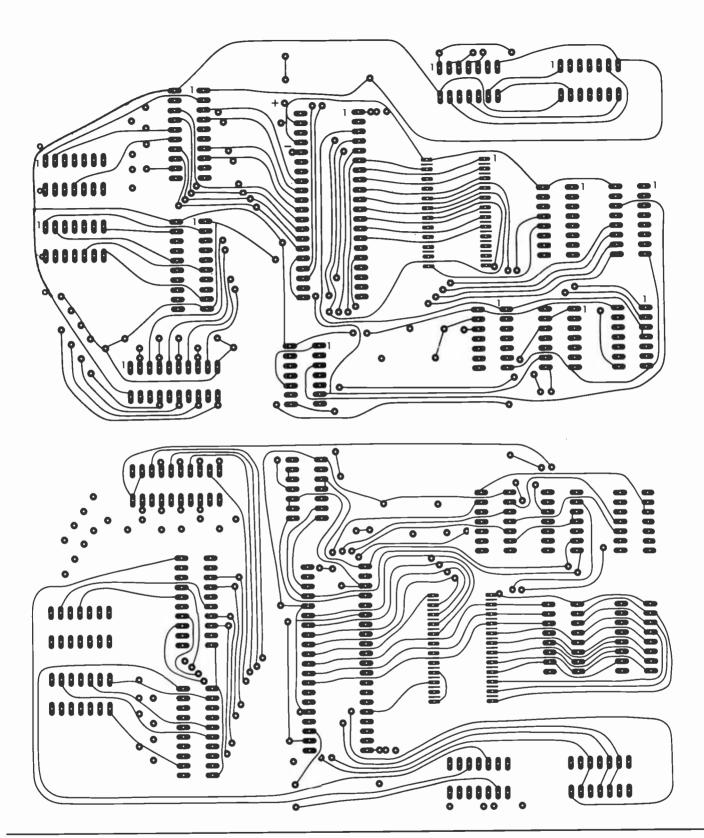
Place the keyboard on a flat surface and turn on the power. An A8 should ap-

pear in the display. Then press S on square 40; an S should replace the 8 in digit 1 of the display. (Standard seven-segment displays are used for *DIS1* and *DIS2*, so the S wiil look like a 5.) Press L on square 43; AL should now appear in the display. Now press 1, 2, or 3 (40, 41, or 42 respectively) to select the level of play; the display should read A1, A2, or A3. Finally press *S1* and hold it until the A in digit 2 of the display turns to an 8. Release *S1*. The board is now set up for playing in the normal manner.

Here's an example of what might transpire as a player and the computer develop their pieces, and it will serve as a final check of your completed project. Press the chesspiece located on square 63 (queen's pawn, white); the display should read 63. After a momentary pause, the 6 should change to an 8. The display should thus read 83. When this occurs, move the pawn two squares to square 43 and press down; the display should now read 43. Briefly press S1. The display should blank and then flash random characters until the computer has made its move. The computer's move is displayed with the "from" and "to" square numbers alternately flashing. You then follow the computer's decision by physically moving the selected piece on the "from" square to the "to" square, without pressing down on the chesspiece.

Note that when playing levels 2 or 3, several seconds may elapse before the display blanks after pressing and releasing S1. The random-character flashes will also continue for a greater period of time than on level 1 before the computer displays its move. Naturally, the highest level (3) takes the longest time.

After the computer has displayed its



move, press and hold *S1* until an 8 appears in digit 2. This turns the upcoming board move back to you. You can then enter your new move, and continue the game as previously described.

**Operation.** The computer portion of the Computer Chess game has certain commands built into it. They're accessed as follows. Command "S" on

square 40 operates only after power up; it sets up the board for standard play.

Command "L" on square 43 lets you set the level of play. Pressing this square causes an "L" to appear in digit 1, as previously described. The desired level of play can then be selected by pressing the appropriate square. Level 1 on square 40 is for beginners and for one to develop a game quickly. Level 2

on square 41 is for intermediate play and may take between 10 seconds and more than a minute for the computer to come back with its move. Level 3 on square 42 is for more advanced players. Here, the computer's move may take as long as several minutes if the board is complex.

Pressing Command "E" on square 40 permits a player to enter a piece should

POPULAR ELECTRONICS

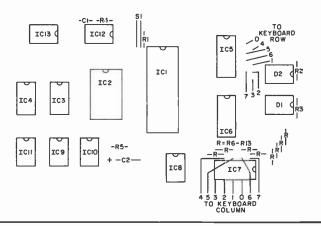

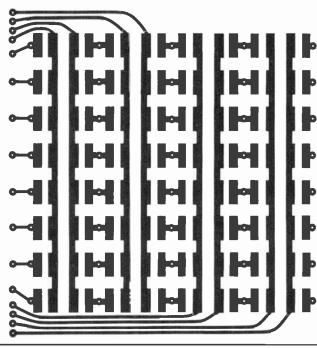


Fig. 5. Actual size etching and drilling guides for main pc board, which is double-sided, are on opposite page. Component placement is at left.

Fig. 6. Foil pattern for the keyboard pc board is shown below half-size. Below-left are connecting wires which must be added.





one wish to do so. This causes an "E" to appear in digit 1. Once the "E" appears, you press the square on which the piece you wish to enter would be in a standard setup and then press the square on which you wish to place the piece. The selected piece is displayed in the same format as in the find-piece mode, which follows.

Command "F" on square 41 finds a piece in the event you wish to check the accuracy of a piece's earlier placement on a square. You press this square until an "F" appears in digit 1 and then press the square you wish to examine. The piece on the latter square will be identified in the display. If the piece is black, a lower-case "b" appears in digit 1, as an example. If white, nothing will appear. (A complete list of the special symbols in the Computer Chess game is given in the Chesspiece Identification Table.)

Pressing Command "D" on square 42 enables you to delete a piece. Press this square and a lower-case "d" appears in

digit 1. Press the square for the piece you wish to delete, and the type of chesspiece and its color are displayed.

A variety of changes can also be made during play. These include changing the level of skill, deletion of a piece, entering a piece, finding a piece. To perform any of these changes once pieces have been developed, you must interrupt play and enter the command mode. There are two ways to enter this mode. If the computer's move is flashing, briefly press S1 when the "to" square number is displayed. (If the display is flashing 14 to 34, press S1 briefly when 34 appears.) If this is done properly, an A should appear in digit 2, which indicates that the computer is in the command mode. Now you can make your change, following which, you press and hold S1 until an 8 appears in the display. You can now resume play.

The second way of entering the command mode is on your own move, either when an 8 is displayed or by pressing

S1 until an 8 appears to avoid the trickier first method. Now you must make a false move from and to any two *empty* squares and then press S1. This will cause a lower-case "u" to appear in both digits of the display, after which the second digit will automatically change to an "A." Thus, "Au" will be shown in the display. (Each "u" is made up of segments b, f, and g in the display.) This places the computer in the command mode. Again, after making your change, press and hold S1 to obtain an 8 in the display, and resume play.

If you enter a move from an unoccupied square the display will flash "uu" after you press S1. Digit two will then display an "A." You can now use the command keys to locate, enter, or delete a piece or change the level of play. Press S1 until an 8 appears in digit two and reenter your move. If you should make a move and want to change it, press and hold S1 until an 8 appears in digit 2 and reenter your move.

If power is switched off to clear for a new game, wait about five seconds before switching the power back on to allow the reset capacitor to discharge.

The computer will castle whenever it can do so legally if there is no better move available. It moves the rook internally but does not, however, display the move. Instead, it indicates the king's move in the display.

You can castle in two steps. To do so, when it is your turn to move, enter the command mode and delete the rook you wish to use. Then reenter the rook on its new square. Press S1 to obtain an 8 in the display. Then move the king in the normal fashion, as your move. Bear in mind that the computer will accept an illegal move on your part but will not itself make an illegal move. If the computer places you in check, "--" will appear in the display between the "from" and "to" square displays. If you checkmate the computer, the




Fig. 7. Photo shows prototype unit diassembled. Keyboard fits in grooves over batteries. Battery charger plug is in rear panel.

### CHESSPIECE IDENTIFICATION TABLE

\_\_\_\_\_\_QUEEN

KING

BISHOP/BLACK

KNIGHT

----

ROOK

PAWN

INDICATES COMMAND

LEVEL SELECT MODE

YOU ARE IN CHECK (APPEARS BETWEEN FROM AND TO)

NO PIECE ON SQUARE SELECTED

STANDARD FORMAT

ENTRY MODE

FIND MODE

**DELETE MODE** 

INDICATES COMPUTER IS READY FOR YOUR NEXT MOVE display will give you the number of moves made in the game.

If you are able to promote one of your pawns, you must delete it from the board and reenter the new piece before moving it to the last rank. You can select the highest piece captured by the computer but not higher. (You cannot have more than one queen, two rooks, two knights, and two bishops on the board at any one time. If you select a captured bishop, make sure that it is the correct one for the color of the square onto which it is to be placed.)

The desired piece is entered on the square from which the pawn was deleted in the following manner. Press first the square on which the piece to which the pawn is to be promoted was located at the beginning of the game and then the square from which the pawn was deleted. (This will not affect a piece on the square first pressed when the game is resumed.) The symbol of the piece (see table of piece symbols at left) to which the pawn is to be promoted will appear in the display.

If the computer moves one of its pawns into your back rank, and its queen has been captured, it will automatically promote the pawn to a queen. If its queen has not been captured, you most promote the pawn to its (computer's) next highest available piece, in the same manner as promoting your own piece.

The Computer Chess game does not automatically perform the rarely used *en passant*. To perform such a pawn capture, you must enter the command mode and make the proper moves.

Final Assembly. After checking out the system, mount it in an enclosure like that shown in Fig. 7. The electronics pc assembly can be covered by a ½" (3.2-mm) sheet of red acrylic plastic to allow the red seven-segment LED display to be seen. Switches S2 (power) and S1 (go) also mount on this acrylic panel. Secure the battery holder to the bottom plate under the keyboard assembly. Then drill a hole in the rear panel to accept the selected battery charger's plug, and mount its jack at this location.

Check the nickel-cadmium cells (C or sub-C size) you plan to use to determine their maximum charging rate. Just about any wall-type calculator charger capable of delivering 6 to 12 volts *dc* can be used. Measure the output voltage from the charger and, using the maximum charge rate for the NiCd cells, calculate the value of the required resistor. You can determine the resistor's value by dividing the measured output voltage from the charger (minus about 10% to be on the safe side) by the maximum chargerate current specified on the cells.

If you prefer to have the Computer Chess game powered from the ac line only, simply substitute a well-regulated 5-volt dc supply capable of delivering a minimum of 100 mA.

In Conclusion. The Computer Chess game is an excellent chess-learning tool for the beginner and a challenge for those who already know how to play chess but need an opponent. 

◊

M-BROADCAST stations are about to undergo a massive change. During the summer of 1979, assuming the FCC comes to a final decision by then, many AM stations in your area will begin broadcasting in stereo.

AM stereo is not new. In 1925, WPAY (New Haven, CT) made the first wireless stereo transmissions by broadcasting from two separate AM transmitters on two different frequencies. In the mid-1950s, a small number of stations expressed renewed interest in AM stereo by experimenting with AM and FM simulcasting. Historically, then, two separate receivers were needed to obtain stereo audio. With the new systems proposed to the FCC and detailed here, a single AM-stereo transmitter and a single AM-stereo receiver are needed. The transmitted AM-stereo signal is also mono-compatible.

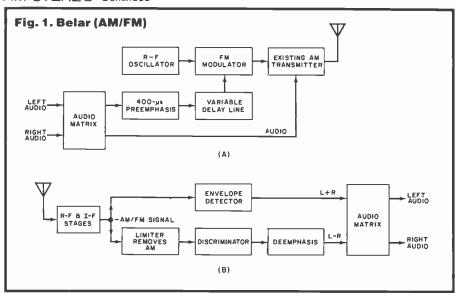
**The Contenders.** There are five AMstereo system designs presently before the FCC, proposed by Belar Laboratories, Harris Corp., Kahn Communications, Magnavox, and Motorola. Each system has its own unique method for generating stereo signals.

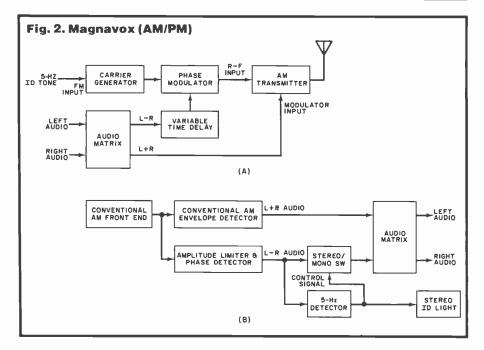
The Belar system amplitude modulates the carrier with L + R information and frequency modulates the carrier with L - R information, using 320-Hz frequency deviation and 400-us preemphasis. The Harris system employs quadrature modulation with a reduced L - R component, which is equivalent to L and R modulation of two carriers separated in phase by 30°. The Khan system uses independent-sideband (ISB) modulation to force the modulated envelope to carry L and R informaton. Magnavox's system utilizes simple L + R amplitude modulation with L - R phase modulation of the carrier with 57° phase deviation. Finally, Motorola's system, like the Harris system, employs quadrature modulation, but it predistorts the entire signal, not just the L + R sidebands, to force the modulated envelope to carry the L + R information.

Each of the proposed AM-stereo systems is compatible with the mono receivers currently in use. Compatibility with present-day mono envelope detectors and good stereo performance have been the major hurdle for the proponents of AM stereo. The challenge has been met with some success.

Some common features and methods appear in each of the proposed AMstereo systems. All process the audio







through a matrix for transmission and reception. Each system's stereo generator (similar to those used in FM) combines the two audio channels to give L + R and also subtracts them to obtain L - R signals. The stereo information is transmitted as L + R and L - R information. The AM-stereo receivers then demodulate the carrier and derive the L + R and L - R signals. Once again, the signals are passed through an audio matrix to obtain independent left- and right-channel signals.

Except for the Belar system, all of the proposed AM-stereo systems incorporate a low-frequency stereo-indentification tone. The frequency of the tone varies from system to system. Magnavox uses a 5-Hz tone, while the other systems' tones are in the range of 15 to 25 Hz. The tone is placed on the L - R

channel signal and is designed to turn on a stereo indicator in the receiver and possibly to activate an automatic stereo/ mono switching system. The ID tone could also be used to carry low-speed digital data, such as station identifications, which could appear on a numeric display in the receiver.

To preserve audio separation, each system employs time-delay networks in the L + R or/and L - R paths. A finite time delay exists between the r-f section and the modulator section of a standard broadcast transmitter. A delay network establishes the correct time relationship between the transmitted L + R and L - R signals for channel separation.

**System Details.** So far, we have enumerated only the similarities between the various competing AM-stereo

systems. Now let us look at the individual systems in brief detail.

Belar (AM/FM). This system uses AM/FM techniques for modulation. The L + R audio component is applied to the modulator stage of the transmitter and amplitude modulates an FM carrier (Fig. 1A). This allows current mono receivers to detect L + R audio and makes the Belar system mono-compatible.

To generate the stereo part of the signal, the L - R information from an audio matrix is applied to a 400- $\mu$ s preemphasis network and a time-delay network that, in turn, frequency modulates the carrier. Peak deviation of the carrier is  $\pm$  320 Hz. The FM carrier is then amplitude modulated.

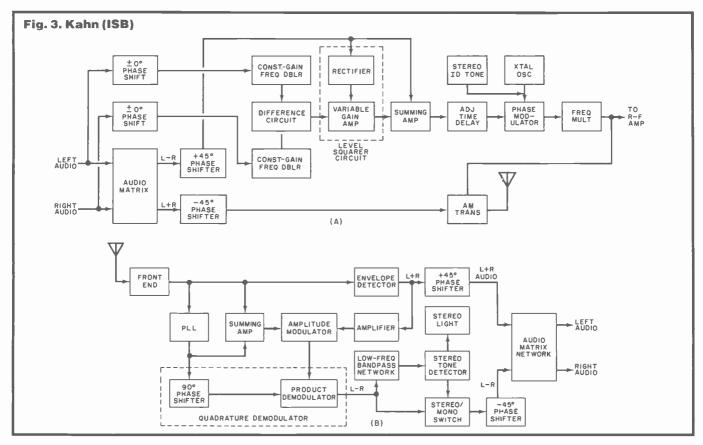
Reception of the Belar signal is perhaps the easiest for the five systems. The i-f output of the receiver (Fig. 1B) is split into two paths. One path goes to an envelope detector that recovers L + R information and the other goes to a hard limiter that strips away all AM components. The limited i-f signal then passes through a frequency discriminator that recovers L - R information. The L - R audio must then be deemphasized to cancel out the preemphasis applied at the transmitter. The detected L + R and L - R audio components are then applied to an audio matrix, where discrete left- and right-channel signals are obtained.

Magnavox (AM/PM). Somewhat similar to that of Belar, in this system, the L + R information amplitude modulates the carrier and the L - R information phase modulates the carrier (Fig. 2A). The phase variation of the carrier is held to a peak of 57°. The FM carrier is then amplitude modulated.

Reception of the AM/PM signal is illustrated in Fig. 2B. The i-f signal is split into two paths, one of which goes to an envelope detector to recover the L + R information and the other goes to a limiter to eliminate AM components. A phase detector is then used to recover the L - R audio. The recovered L + R and L - R signals are combined in an audio matrix to yield independent left- and right-channel stereo signals.

Kahn (ISB). In this independent-sideband (ISB) modulation system, the leftchannel information appears on the lower sideband and the right-channel information appears on the upper sideband. This system predistorts the entire signal to force the envelope to carry L + R signals for mono compatibility.

As shown in Fig. 3A, the left and right audio channels are applied to a matrix.



The L + R signal goes to a  $-45^\circ$  phase-shift network and is applied to the audio inputs of a standard transmitter. The L - R information passes through a  $+45^\circ$  phase-shift network. At this point, the L + R and L - R signals are  $90^\circ$  out-of-phase with each other. The L - R component feeds a summation network and controls an agc circuit. A variable time-delay network is inserted in the output of the summation amplifier to equalize the delays between the L - R and L + R signal paths.

The output of an oscillator that operates at a submultiple of the standard broadcast transmitter's frequency is applied to a phase modulator. The L - R audio signal from the time-delay network is then applied. The PM signal is brought up to the carrier frequency by a frequency multiplier. The PM carrier is then routed to the transmitter.

Kahn discovered that a further improvement in channel separation was possible by adding a second-harmonic phase-modulated component. Independent left and right audio signals are routed through differential phase networks with zero relative phase. The second-harmonic component is obtained from constant-amplitude frequency doublers, the outputs of which are applied to a difference network, followed by a level squarer.

The level squarer is essentially an agc

amplifier whose gain is controlled by a sample of the L-R signal. The agc amplifier supplies the proper amount of second-harmonic component to optimize separation. When the audio signals are equal and in-phase, the L-R commponent is zero and correspondingly reduces the agc's gain to zero. (This would be the case with mono audio.) When both channels are present and in-phase but not equal, the agc amplifier's gain is only partially reduced.

Kahn developed the ISB system with the objective that two ordinary mono AM receivers could be used to receive stereo. One receiver could be used to tune the lower sideband for the left channel and the other to tune the upper sideband for the right channel. Single AM receivers would need only be tuned on-carrier for mono L + R reception.

The ISB signal can also be recovered with a single receiver. Kahn has outlined various ways in which this can be accomplished. One reception scheme incorporates independent i-f stages. Another scheme employs a single i-f section, as shown in Fig. 3B.

Kahn Communications developed one of the first AM-stereo systems. Leonard Kahn petitioned the FCC for adoption of AM stereo as early as 1959. Since then, he has field tested his AMstereo on WFBR (Baltimore, MD) and XETRA (Tijuana, Mexico).

Motorola (C-QUAM). Motorola has developed yet another technique for transmitting and receiving AM stereo. Its C-QUAM (Compatible Quadrature Modulation) system is perhaps the most convenient means for transmitting two signals on one carrier. Quadrature modulation is perhaps best known for its application to color television, where two separate color signals are transmitted on a redundant single subcarrier.

To best understand the C-QUAM system, let us first look at an AM-stereo system that uses basic quadrature modulation. (This basic discussion on quadrature modulation also applies to the Harris AM-stereo system, which uses modified quadrature modulation.)

A system for transmitting two signals in quadrature is shown in Fig. 4A. Here, two separate transmitters are fed from a single carrier oscillator, with the phase of one carrier leading the other by 90°. One AM transmitter is modulated with left- and the other with right-channel information. The respective outputs are combined and broadcast by a common antenna. The use of two independent transmitters for generation of quadrature modulation is not necessary for practical applications. At the receiver (Fig. 4B), each carrier is detected to derive the left and right audio channels.

AM-stereo quadrature modulation presents a problem in compatibility with

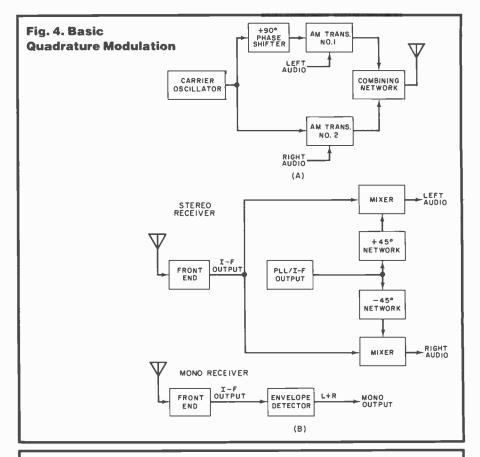
#### AM STEREO Continued

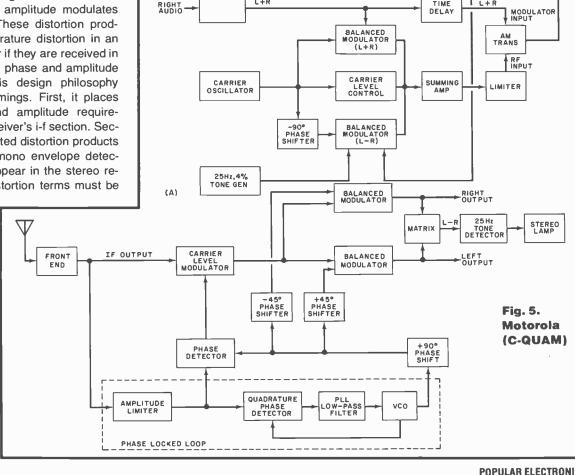
today's envelope detectors. An envelope detector is a nonlinear device that generates distortion when the quadrature signal contains a significant amount of stereo information. The signal recovered from the mono envelope detector is not the linear sum of L and R and it can also contain a significant amount of distortion (28% maximum). The C-QUAM system attempts to overcome this problem.

In the proposed C-Quam AM-stereo generator (Fig. 5A), the left and right channels are applied to the familiar audio matrix. One carrier is amplitude modulated with L + R audio and another carrier is phase shifted by 90° and amplitude modulated by L - R audio.

The L + R and L - R sidebands from the balanced modulators are combined with the carrier in a summing amplifier. The output of this amplifier is limited to remove AM components. The resultant phase-modulated carrier signal is used in place of the transmitter's crystal oscillator. The L + R information from the matrix is applied to a time-delay network and then to the transmitter.

The C-QUAM system overcomes the mono envelope-detector distortion probassociated with conventional lems guadrature modulation. The C-QUAM system inherently generates distortion products when it amplitude modulates the PM carrier. These distortion products cancel quadrature distortion in an envelope detector if they are received in the same relative phase and amplitude relationships. This design philosophy has two shortcomings. First, it places critical phase and amplitude requirements on the receiver's i-f section. Secondly, the generated distortion products that cancel the mono envelope detector's distortion appear in the stereo receiver. These distortion terms must be





L-R

L+R

LEFT AUDIO

 $\sqrt{1}$ 

TIME

corrected, for which processing circuits are required in every C-QUAM receiver.

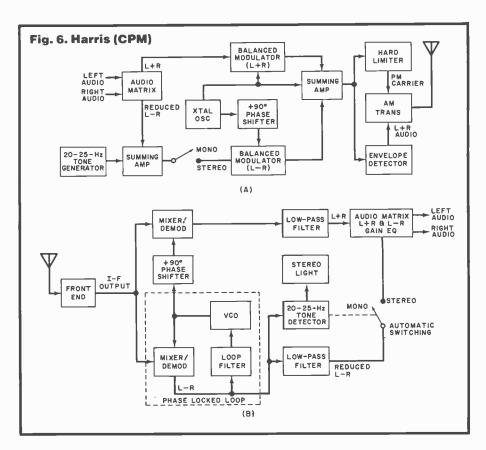
The C-QUAM AM-stereo signal can be received by using synchronous detectors, as shown in Fig. 5B. The receiver's i-f is applied to a carrier level modulator and an amplitude limiter. A voltage-controlled oscillator (vco) is locked inphase with the i-f carrier. The outputs of the vco and limiter provide input signals for the phase-detector circuit. The phase detector and the necessary low-pass filter keep the vco locked in phase quadrature with the i-f carrier signal.

The vco's output is shifted 90° to provide a signal that is in-phase with the receiver's i-f signal. The phase-shifted vco signal is used with a signal from the amplitude limiter to feed the phase detector, which, in tum, drives the carrier level modulator. The carrier level modulator is simply a multiplier that converts the CQUAM i-f signal to a quadrature i-f signal. The left and right signals can be recovered by synchronous detectors. The synchronous detectors (balanced modulators) are supplied with the quadrature i-f signal and i-f carrier generated by the vco and shifted by ±45°.

The left and right outputs of the balanced modulators can be routed to the audio amplifier. To recover the stereo identification signal, sample left and right signals are matrixed together. The matrixed L - R signal feeds a 25-Hz tone detector. The stereo ID tone then turns on a stereo indicator in the receiver and would possibly operate a stereo/mono switch in the input to the audio amplifiers.

Harris (CPM). The Harris Compatible Phase Multiplex (CPM) system is a linear-additive quadrature modulation scheme. The CPM system amplitude modulates two carrier signals separated in phase by 30°. The left-channel signal amplitude modulates a carrier that lags the transmitted resultant by 15°, and the right-channel signal modulates a carrier that leads by 15°. These two signals are linearly combined (added) to form the CPM signal. This makes Harris' the only proposed linear system.

One method of generating the CPM signal is illustrated in Fig. 6A. An audio matrix produces L + R and reduced L - R components. A low-level, low-frequency stereo ID tone is inserted in the L - R component in a summation amplifier. The 20-to-25-Hz tone is used only for AM stereo signaling purposes. The tone is not heard in mono receivers because it is in the L - R channel only. It will not be heard with stereo receivers because it appears out-of-phase on the



two channels and cancels out in the listening environment. Hence, little or no filtering is required in stereo receivers.

The L - R component is applied to a balanced modulator along with a  $+90^{\circ}$  phase-shifted carrier. The L + R information is also applied to a balanced modulator along with a normal carrier. The outputs are summed with the proper amount of carrier to produce the CPM signal. The low-level CPM signal could be transmitted as if it were followd by a linear amplifier. However, the interface requirements with current AM transmitter prohibits this.

To interface with current AM transmiters, the CPM signal is separated into envelope and phase-modulated components. An envelope detector derives L + R information from the CPM signal that is applied to the audio input of the transmitter. The CPM signal is also processed through a hard limiter to remove the AM component and yields a PM carrier signal that is used in place of the crystal oscillator in the transmitter.

The reduction in gain in the L-R quadrature channel is the key to providing compatibility with mono receivers and envelope detectors. When the CPM stereo signal is received on a mono receiver using an envelope detector, some distortion (typically 0.5%) results due to the presence of quadrature sidebands. If the L-R quadrature component were

not reduced in transmission, the distortion would be about 11%.

Stereo receivers for the Harris CPM system will use synchronous detectors, rather than envelope detectors, to obviate any distortion in the stereo and mono modes. Such a stereo receiver is detailed in Fig. 6B, which illustrates one of the several ways to recover the CPM signal. Unlike the case for the four other receivers, the CPM receiver does not require the more costly front ends with equal amplitude and phase characteristics to receive low-distortion stereo.

The receiver's i-f signal is first applied to a synchronous detector. The detector serves two purposes. First, it works as a phase detector for the phase-locked loop made up of the loop filter and vco. The vco is locked to the i-f and oscillates 90° out-of-phase with the incoming i-f signal. Secondly, the balanced modulator directly demodulates the quadrature L - R part of the signal. The vco's output signal is shifted 90° and used to demodulate the in-phase L + R component of the signal. Low-pass filters remove all carrier frequency components from the output of the detectors. The L + R and L - R signals are combined in a simple audio matrix to recover independent left and right channels. Amplitude equalization of the reduced L - R component also occurs in the matrix.

The stereo ID tone can easily be re-



### PEAKE MATION



name

city

address





Get 70 pages of speaker facts in three fact-packed

publications.

Speakerlab's Speaker Operating Manual covers everything you need to know to get the best performance out of any loudspeaker, including placement, wire gauges and allowable lengths, amp overloads, room acoustics, L-pad adjustments and impedences. Our 54-page color catalog covers enclosures, designing your own speakers and driver principles as well as our line of nine easy-to-build speaker kits ranging from a ministry to thought speaker and the principle high to

from a miniature two-way system only ten inches high to

from a miniature two-way system only ten inches high to a massive all-horn corner system. "How To Hook Up Your System" spends twelve pages of text and diagrams really explaining system hookup. From where to place your electronics for maxi-mum cooling to the intricacies of installing a cartridge;

from eliminating hum to proper record care. Get all three from the folks who take speaker

Information senously	
Dept. PE-Z, 732 N. Northlake Way Seattle, WA 98103	
For free, I can really use 70 pages of speaker information from the world's largest manufacturer of speaker kits  PE-2	

state

ZID

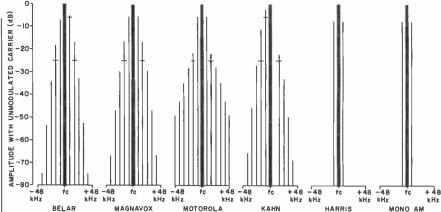



Fig. 7. Transmitted spectra of proposed AM stereo systems. Bar through spectral line indicates point that exceeds existing FCC limits for radiated sideband power.

covered. An L - R sample is applied to a 20-to-25-Hz detector, which turns on a stereo indicator and can activate a stereo/mono mode switch.

Now and the Future. The five AMstereo systems described here have all been field tested. Each system has its own advantages and disadvantages. In its technical evaluation, the FCC will consider a number of performance factors. Paramount among these will be the amount of increase in occupied channel bandwidth; mono and stereo receiver distortion under skywave, selective fading, narrow bandwidth, and mistuning conditions; and stereo separation, fre-



(PERCENT) TORTION DIST 9 O ENVEL MONO 0 MOTOROLA MAGNAVOX KAHN

Fig. 8. Monophonic envelope detector distortion through various i-f filters.

quency response, and noise under various receiving conditions.

Other conditions that are certain to come under the FCC's scrutiny include: amount of reduction in mono service area; system implementation into current and future AM receiver designs; and the use of a stereo pilot for indicator lights and/or stereo/mono switching.

System comparison charts graphs are given in Figs. 7 and 8. Final adoption and approval of an AM-stereo system based on these and other criteria could occur as early as the spring of 1979

While the five contenders have been active in designing, testing, and promoting their systems, receiver manufacturers have not been idle. Several receiver manufacturers, including Pioneer and Sansui, have already recommended to the FCC adoption of the Harris AMstereo system because of its technical advantages. Most receiver manufacturers, however, are taking few chances and have breadboarded most of the competing systems. The major semiconductor manufacturers are also gearing up for this new market by designing single-chip AM-stereo detector ICs.

AM stereo will do more than just bring to the public a new two-channel sound medium. It will also usher in higher quality of sound than was heretofore generally available with AM, and greater realism through two-dimensional sound reproduction. The new receivers may have a virtually flat audio response out to 10,000 Hz, compared with current AM receivers whose response is often down 20 dB at 5000 Hz.

The automotive market presents the greatest potential for AM-stereo receivers since AM signals now cover areas where FM does not penetrate.

Receiver manufacturers plan to have AM-stereo receivers on the market two to three months after final FCC approval. AM-stereo receiver marketing estimates go as high as \$20-billion to supplement the 425-million mono AM receivers already in use today.

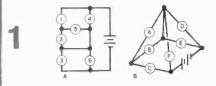
The FCC's decision to adopt AM stereo will undoubtedly have an enormous impact on the radio-listening public. The repercussions are expected to be similar to those at the time the FCC approved color television.


**POPULAR ELECTRONICS** 

# Electronics IQ QUIZ

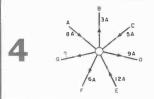
- Lamp circuits A and B are electrically identical. Can you determine which lamp in circuit B corresponds with lamp number 5 in circuit A?
- The lengths of the bars (A-E) represent the resistance values of a group of resistors.

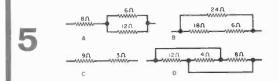
  If resistors B and D are combined in parallel, which bar would represent the resistance of the combination?
  - Which diode circuit (A-D) does not belong in this group?
  - Can you determine the magnitude of current G leaving the circuit junction?
  - Which of these resistor combinations (A-D) does not belong in this group?
    - If sketch A is the foil side of a pc board, which sketch, B or C, is the reverse, or component, side?
      - What reading is indicated 7 on this kilowatt-hour meter?
  - Match the electronic component symbols (1-3) with their corresponding mechanical analogies (A-C).
    - Which electronic component does not belong in this group?
    - If the first five rows of lamps (A-D) use the binary code (a lighted lamp is a 1) to indicate the numbers in a mathematical series, what number should row E indicate?






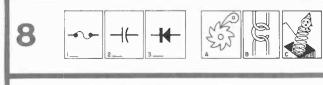


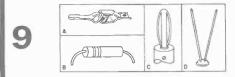













10

**SECURITY FOCUS:** 

# TWO ELECTRONIC SYSTEMS TO PROTECT YOU AND YOUR PROPERTY

## **AN INFRARED INTRUSION SYSTEM**

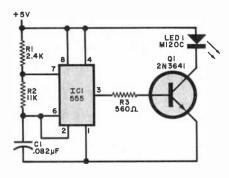


THE INTRUSION system described here uses an invisible infrared-beam design. When aimed across a doorway, window, or other area under surveillance, it is like having an invisible trip wire attached to an alarm system. To prevent intruders from using another infrared light source in an attempt to "fool" the alarm, the system uses a 700-Hz modulation of the invisible surveillance beam. The operating range can be as much as 50' (15.2 m) between transmitter and receiver.

Modulated invisible light beam...a protection range up to 50 feet

Circuit Operation. The infrared transmitter shown in Fig. 1 employs a conventional 555 timer. (IC1) to control Q1, the LED driver, at a frequency of about 700 Hz. Since the waveform is adjusted to be nearly square, the average LED current is about 50 mA. (The LED is on about 0.7 ms and off about 0.7 ms.)

BY HANK OLSON



#### TRANSMITTER PARTS LIST

C1-0.082-µF disc

IC1-555 timer

LED1-Discrete infrared light-emitting diode (Monsanto MI20C or ME60 or Motorola HEP P2002)

O1-2N3641 transistor

R1-2400-ohm, 10%, 1/2-watt resistor

R2-11,000-ohm, 10%, 1/2-watt resistor

Misc.—Suitable box (LMB 140 or similar); lens; brass tubing; etc.

Note: Four lenses are available for \$5.00 ppd from Hank Olson, P.O. Box 339, Menlo Park, CA 94025.

Fig. 1. Timer drives Q1 to turn on LED in simple transmitter.

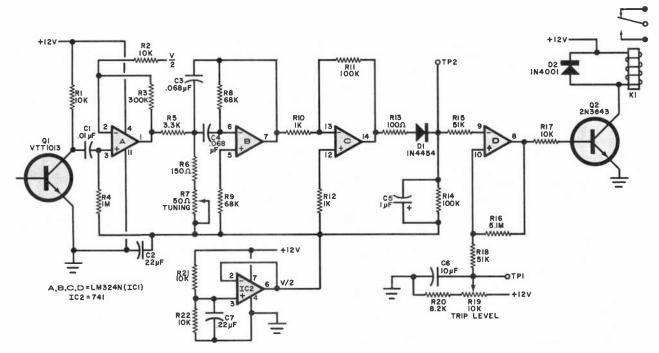
The receiver shown in Fig. 2 employs quad operational amplifier IC1, section A of which is used as a high-inputimpedance noninverting ×31 voltagegain amplifier. Phototransistor Q1 is coupled through C1 to the noninverting (+) input of IC1A. Stage IC1B is used as an active bandpass filter whose center frequency is at 700 Hz. This filter has a voltage gain of 10 and a Q of 10 and is tunable to a degree by TUNING control R7 so that its operating frequency can be matched to the frequency of the transmitted signal.

The amplified and filtered signal goes to ×100 amplifier IC1C to produce additional gain. Diode detector D1 and its associated time-constant components convert the 700-Hz ac signal to a dc voltage to drive Schmitt trigger IC1D. The trip level of IC1D can be adjusted via TRIP LEVEL control R19 between +5.5 and almost +12 volts. When the dc voltage at TP2 exceeds the voltage at TP1, the output of IC1D at pin 8 is near zero. When the dc voltage at TP2 is less than the preset voltage at TP1, IC1D's output is almost +12 volts, at which point, Q2 conducts and energizes K1.

Since IC1 operates with a 12-volt power supply (rather than its normally rated ±6-volt supply), IC2 is used to generate V/2 (6 volts) at a low impedance. Note that the output of IC2 is always half the supply voltage, even if that voltage changes slightly. It also supplies V/2 potential at low impedance, without consuming the large amounts of current that would be the case with a resistive voltage divider.

The +5-volt power supply for the transmitter is shown in two versions in Fig. 3. The ac-only version in A employs a simple rectifier/filter and a common three-terminal voltage regulator. The +12-volt ac supply for the receiver is shown in Fig. 4A.

Parts B of Figs. 3 and 4 illustrate an ac plus standby battery supply that automatically switches the transmitter/ receiver from line to battery power if the power line should fail or be cut. In the switchover circuits, a simple emitter-follower regulator uses the standby battery



#### RECEIVER PARTS LIST

C1-0.01-µF disc

C2, C7-0.22-µF disc

C3, C4-0.068-µF disc

C5-1-µF, 15-V electrolytic

C6-10-µF, 15-V electrolytic

D1-1N4454 diode

D2-1N4001 rectifier diode

IC1-LM324 quad op-amp

IC2-741 op-amp

K1-12-volt, 250-ohm relay

Q1-VVT-1013 (Vactec), MRD450 (Motoro-

la), or HEP P0003 (Motorola) phototransistor

Q2-2N3643 or HEP-S30015 transistor

The following resistors are 10%, ½-watt:

R1, R2, R17-10,000 ohms

R3, R11, R14-100,000 ohms

R4-1 megohm

R5-330 ohms

R6-150 ohms

R8, R9---68,000 ohms

R10, R12-1000 ohms

R13-100 ohms

R15, R18-51,000 ohms

R16-5.1 megohms

R20-8200 ohms


R7-50-ohm potentiometer

R19-10,000-ohm potentiometer

R21, R22-10,000-ohm, 1% resistor

Misc.—Sockets for ICs; lens; telescoping tubing; suitable box (Bud AC-429 or similar).

Fig. 2. When the dc voltage at TP2 of IC1D goes low, Q2 conducts to energize K1.






Photo shows author's prototype system with receiver at left.
Relay contact ratings will determine type and size of alarm that can be connected. Binding posts are for standby-battery power supplies. Test-point holes are located on top of receiver.

as a voltage reference, which consumes very little current, while the main current is passed through the emitter-follower from collector to emitter. When the ac line fails, the base-emitter junction of the emitter-follower acts as a diode to conduct the required current from the battery to the circuit. In the Fig. 3B power supply for the transmitter, a 5-volt regulator is used after the emitter-follower because of the voltage/frequency sensitivity of the 555 timer. Fuse F2 and diode D1 are included in the base circuit to protect against inadvertent battery-polarity reversal.

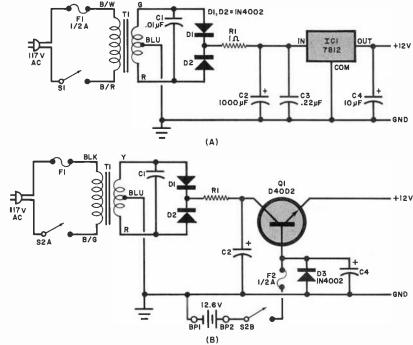
By adding a resistor between the base and collector of the emitter-follower, a float charge can be used by the rechargeable standby battery. The battery manufacturer's charging specifications can be met by varying the voltage of the transformer and the value of the resistor between the collector and base.

Construction. The transmitter and receiver can be assembled as desired on perforated board or small printed-circuit boards of your own design. Mount LED1 in the transmitter where it can be "beamed" through a lens hole cut into the wall of the box in which the transmitter is housed. Similarly mount Q1 in the receiver's box so that its sensitive surface "looks" through a lens hole. Details for the lens system to use in both the transmitter and the receiver are shown in Fig. 5. Position a small piece of Kodak Wratten #87 filter between the lens and the phototransistor in the receiver to exclude visible light.

Setting Up. Connect a triggered-

sweep oscilloscope or a frequency counter to pin 3 of capacitor *IC1* in the transmitter. With power applied to the circuit, the measured frequency should be very close to 700 Hz. If it is not, slightly alter the value of capacitor *C1* by adding a low-value capacitor either in shunt or in series with *C1*.

Remove the lenses from the system and aim the LED in the transmitter at the phototransistor in the receiver, spacing the two about a foot apart. Connect a high-impedance multimeter (VTVM, DMM, etc.) to TP2 in the receiver (Fig. 2) and adjust potentiometer R7 for a maximum reading on the meter. Connect the



#### TRANSMITTER POWER SUPPLY PARTS LIST

BP1, BP2—Five-way binding post C1—0.01- $\mu$ F, 1-kV disc

C2-2000-µF, 15-V electrolytic

C3-0.22-µF

C4-10-µF, 10-volt tantalum D1, D2, D3-1N4002 rectifier diode

F1, F2—1-ampere fuse and holder

IC1-7805 5-volt regulator

Q1-HEP S5000 (Motorola) or D4OD2 (GE)

transistor

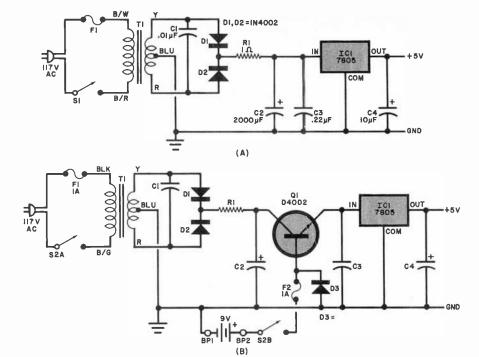
R1-1-ohm, 10%, ½-watt resistor

S1—Spst switch

S2—Dpst switch

T1-Triad No. F90X transformer.

Fig. 3. Ac-only version of power supply is shown at (A). Circuit (B) has provision for standby battery operation.



#### **RECEIVER POWER SUPPLY PARTS LIST**

BP1, BP2-Five way binding post

C1-0.01-µF, 1-kV disc

C2-1000-µF, 25-volt electrolytic

C3-0.22-µF

C4-10-µF, 15-volt tantalum

D1, D2, D3-1N4002 rectifier diode

F1-1/2-ampere fuse and holder

IC1-7812 12-volt regulator

Q1—HEP S5000 (Motorola) or D4OD2 (GE)

transistor

R1-1-ohm, 10%, 1/2-watt resistor

S1—Spst switch

S2-Dpst switch

T1-Triad No. F9OX transformer

Fig. 4. Ac power supply (A) and battery standby circuit (B).

meter to *TP1* and adjust potentiometer *R19* for a 6.2-volt meter reading.

Insert the lenses into the transmitter

and receiver and separate the two units by about 10' (3 m). Aim the lensed output of the transmitter at the lensed input of the receiver and, with the meter connected to *TP2*, adjust the aiming and lens extension of each unit to maximize the meter reading. Any level at *TP2* that is in excess of 6.2 volts set up via *R19* should cause *K1* to open. You can check this by interrupting the beam with your hand and listening for the click of

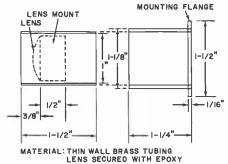


Fig. 5. How to construct the lens systems for receiver and transmitter units.

the relay. This fail-safe approach is used so that an alarm will be powered if the 700-Hz modulated infrared beam is interrupted for any reason.

The system as designed here has been used at distances up to 50' between the transmitter and receiver with the two lenses carefully aligned. This distance should be adequate for most surveillance applications.

BY JOHN HOLLABAUGH

# A PORTABLE ALARM FOR SINGLE ENTRIES

## Small, battery-operated alarm is sounded by intruder's contact with doorknob.

SILENCE is a primary requirement of a successful burglary. There are many intrusion alarms on the market to break this silence. The one described here is a special-purpose device—a portable door alarm that's especially useful for apartment dwellers or persons

who travel and thus stay frequently at motels or hotels.

The alarm is designed to be hung on the inside doorknob of the entry door. It is tripped by anyone touching the knob or inserting a key. The alarm will sound off even if the would-be intruder wears rubber gloves. Once in cannot be disabled unbutton is pressed.

The advantages of su (1) portability; (2) operation of the ac power line; (3) tion; and (4) low cost. The

**DECEMBER 1978** 





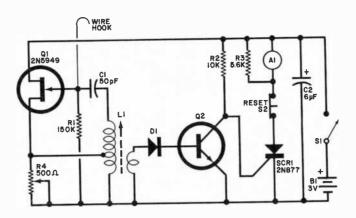
FREE CATALOG TO:

\_state\_\_\_zip\_\_\_

CTRONICS , DEPT. P

BLVD., OKLAHOMA CITY, OK 73116

ON FREE INFORMATION CARD



#### **PARTS LIST**

A1-i.5-voit buzzer

B1-Two 1.5-volt cells in series

C1-50-pF disc

C2-6-µF, 15-volt electrolytic

D1-Any germanium diode

L1-See text

Q1-2N5949 or similar FET

Q2— Low-power npn germanium transistor

R1-150,000-ohm, 1/4-watt, 10% resistor

R2-10,000-ohm, 1/4-watt, 10% resistor

R3-5600-ohm, 1/4-watt, 10% resistor

R4--500-ohm trimmer potentiometer

SCR1—2N877 or similar 0.5-ampere silicon controlled rectifier

S1-Spst switch

S2-Normally closed pushbutton switch

Misc.—Small plastic case; heavy bare copper wire (for hook); machine hardware; hookup wire; solder; etc.

Output of Hartley oscillator (Q1) keeps SCR1 from firing until the impedance at R1/C1 is changed by contact with hook and oscillations cease.

powered by two 1.5-V rechargeable batteries, which in the author's experience provide about ten 24-hour days of operation before requiring recharging.

**Circuit Operation.** As shown in the schematic diagram, the alarm's circuit consists of a Hartley oscillator made up of Q1, L1, R1, and C1. The output of the oscillator is generated across the secondary of L1 and is rectified by D1. The rectified signal is then used to forward bias Q2 so that the transistor's collectoremitter voltage is almost zero. This bias voltage is applied to the gate of SCR1, which, because the gate voltage is very close to the anode voltage, prevents the SCR from firing.

The C1/R1 junction and gate of Q1 represent a high r-f impedance that can easily be changed by the contact of any r-f-absorbing object, such as the human hand. The sensitivity of this reaction is controlled by R4, which is connected across the feedback winding of L1.

When the r-f oscillator is loaded by contact with the "hook" (a short metallic connector to the high-impedance junction), the oscillations cease and remove the positive voltage applied to the base of Q2. When this occurs, Q2's collector goes positive. This voltage is applied to the gate of SCR1 to trigger the SCR into conduction. Current now flows through alarm A1, RESET switch S2, and SCR1. Because SCR1 is powered from a dc

source, it will continue to conduct until the RESET switch is operated to momentarily break the conduction path and turn off SCR1.

**Construction.** The alarm's circuit can be built on any small perforated board or a printed-circuit board of your own design. Be sure, however, to observe good r-f wiring practice, keeping lead lengths as short as possible. (Almost any AMbroadcast-band transistor-radio coil that has a low-impedance secondary winding can be used for *L1*.)

The small board, alarm, POWER and RESET switches, and two 1.5-volt cells can be installed in a small plastic box. The hook can be made from a length of heavy bare copper wire, fed through a hole in the box and soldered to the R1/C1/Q1-gate junction.

**Checkout.** Place the case in a position so that the wire hook is vertical and away from all metal objects. With the power turned on, touch the hook with your hand. This should cause the alarm to sound. When you press the RESET switch (with your hand away from the hook), the alarm should cease sounding. Adjust potentiometer *R4* for the desired tripping sensitivity.

The alarm should be used with metal doorknobs on wooden doors. (All-metal doors may present too much of a load for the alarm's pickup.)

POPULAR ELECTRONICS

# THE BIG NEWY

HEATHKIT®
CHRISTMAS
CATALOG

Over 40 new and unique electronic products in this colorful new catalog plus nearly 400 others — all in easy-to-build, money-saving kit form. Read about all the exciting gifts you can give, OR GET!



NEW! VF-2031 Hand-Held Two-Meter Transceiver. 8-channel simplex with + or -600 kHz offsets giving you a total of 24 transmit and 8 receive channels with only 8 crystals.

NEW! ID-4001 Weather Computer. The first computerized instrument to combine all these important weather instrument functions. Displays time, wind direction and magnitude, indoor/outdoor temperature, barometric pressure, even wind chill factor. Computer memory provides useful storage and recall of data.

NEW! Rack-Mount Stereo Components. A powerful and sophisticated stereo amplifier and an LED output indicator are two new products designed for stylish rack-mounting! Both offer the power, features and value Heathkit hi-fi-equipment is famous for! More to come!

NEW! Digital Readout Car Clock with Trip Timer. Versatile clock/timer shows time in hours and minutes, 24-hour timer that reads to nearest second. Bright, easy-to-read display; low-power circuit that doesn't drain battery.

NEW! Deluxe Dual-Trace Oscilloscope. Low-priced scope features extra-bright traces, selectable triggering, 7-position variable time base, DC to 5 MHz bandwidth.

NEW! RECHARGEABLE Portable Light. Fluorescent light serves as a handy and rugged portable light for outdoor uses. Rechargeable battery power supply for years of dependable, money-saving use!



Heath Company, Dept. 310-480

Please send me my FREE Heathkit Catalog.

I am not on your mailing list.

Benton Harbor, Michigan 49022

State.

Zip.



This NEW Heathkit Catalog is yours FREE!

### OVER 40 NEW PRODUCTS — SEND FOR YOUR COPY NOW!



OR, you can redeem this coupon at your nearest Heathkit Electronic Center where Heathkit products are displayed, sold and serviced. Check the white pages of your phone book for the store nearest you. If coupon is missing, write

Heath Company, Dept. 010-480 Benton Harbor, Michgian 49022 Name

City\_

Address

HEATH

Schlumberger

MAIL COUPON

TODAY!



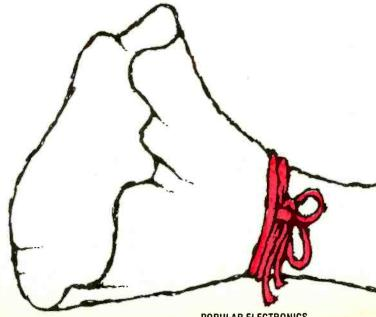
## Holiday Season Electronic Gifts PE Editors Wish They'd Receive...

HAT would you like to receive as Christmas gifts from among the multinumerous electronics products on the market? Posing this question to seven editors and the publisher of POPULAR ELECTRONICS was very revealing.

Like many readers, they own an exceptionally large number of electronics products due to their affinity for all things electronic. So the products they'd like to receive as gifts, whether purchased by a loved one or bestowed upon one's self, were very selective. It was largely influenced by what they already owned, their present activities, and what they would like to get into in the broad field of electronics.

The only condition set down for this informal survey was that their choices be made on the basis of likely monies available to be spent rather than a selection of "dream" products beyond their financial reach. Two choices were permitted for each of the following electronics products categories: Communications, audio, computers, test instruments, miscellaneous (costly), miscellaneous (inexpensive). Duplicated selections are not noted here.

How do your choices compare? To help you drop some pointed, innocent hints to, say, your wife, we've included a sample "What I'd Like As A Gift" form that you can cut out and place in a location that can be seen by your target donor.







#### PLUS OTHER SELECTIONS:

- Motorola CR-520 Remote
   Hideaway AM CB Mobile
   Transceiver
- Yaesu FT-901-DM Amateur Radio Transceiver
- Lafayette LM-300
   Dual-Scanning AM CB Mobile
   Transceiver





#### PLUS OTHER SELECTIONS:

- Southwest Technical Products CT-82 Intelligent Terminal
- Heath H36 (DEC Writer II) Printer Terminal
- Processor Technology SOL-20 Microcomputer with Keyboard
- North Star HORIZON
   Microcomputer with Floppy
   Disks
- Radio Shack TRS-80 Computer Interface
- Anderson Jacobson AJ841
   Printer Terminal
- VideoBrain System 400 Microcomputer
- Netronics 8085 Single-Board Microcomputer with Keyboard
- Axiom EX-820 Print/Plotter
- Helios Disk Drive



Ohio Scientific Challenger IP Microcomputer with Keyboard



#### CHRISTMAS 1978 ELECTRONICS HOPE CHEST








Continental Specialties "Design Mate 4"
Pulse Generator

#### PLUS OTHER SELECTIONS:

- ●Hewlett-Packard HIP-1740A Dual-Trace Oscilloscope
- ●Phillips PM3214 Dual-Trace OsciNoscope
- Sabtronics 2000 Digital Multimeter Optoelectronics OPTO-8000-1 Frequency Counter
- Heath IM-5248 Audio THD Analyzer
- Heath IM-5258 Audio IM Analyzer
- Ivie IE-10A Portable Octave Analyzer



Telequipment (from Tektronix) D66A Dual-Trace Oscilloscope



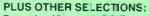
Texas Instruments Programmable 59 Hand-Held Calculator




JVC HR-3600 Vidstar Video Cassette Recorder with slow-motion and stop

#### PLUS OTHER SELECTIONS:

- RCA "SelectaVision 400" Video Cassette Recorder
- Sony Betamax Video Cassette
   Recorder
- Advent Projection TV
- Hewlett-Packard
   Card-Programmable Desk
   Calculator with Printout
- Heath OC-1401 Aircraft Navigation Hand-Held Computer




- Panavise Vise wth PC-Board Adaptor
- Xcelite "99" Tool Set
- Nye-Viking Speed-X Telegraph Key
- Radio Shack TAD-15 Automatic
  Telephone Answering System
- Weller Solder GL 1
- ●1979 Radio Amateur's Handbook ●1979 World Radio Handbook
- Reference Data For Radio
- Engineers book





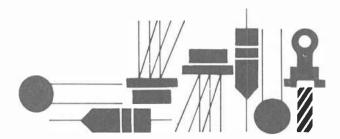
OK Machine & Tool Manual Wire Wrapper





Pioneer TVX-9500 TV Sound Tuner





### Solid State

By Lou Garner

#### **HOLIDAY PROJECTS**

WITHOUT question, the most precious gifts are those with a personal touch. For example, hand-crafted bookends express one's feelings much better than a mass-produced set from a department store. With this thought in mind, last December's column was devoted to simple circuits suitable for hobbyist gift projects. The reaction was surprisingly positive in the form of reader correspondence and phone calls. Such an enthusiastic response demands an encore. So for this Holiday Season, another visit to our treasure trove of useful circuits!

A relatively new device from Texas Instruments, Inc. (Box 5012, Dallas, TX 75222) offers some exciting possibilities for simple gift projects. Identified as the type TL489C Analog Level Detector, the inexpensive IC consists of five comparators and output drivers along with a reference voltage network in a single 8-pin plastic miniDIP.

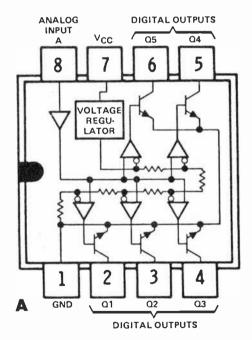
Referring to the block diagram and function table given in Figs. 1A and 1B, respectively, the TL489C accepts a positive analog dc input signal at terminal A (pin 8) and switches open collector outputs Q1 through Q5 (pins 2 to 6) from high to low levels in steps with an increasing input voltage. Initially, all outputs are high (i.e., switch open). When the input voltage increases to a nominal level of 200 mV, Q1 switches to low (that is, on or conducting).

Afterwards, Q2 switches low when the input is raised to 400 mV, Q1 remaining low. Next, Q3 switches low when the input is raised to 600 mV, and so on, until all five outputs are low with an input of 1000 mV (or 1 volt). The input level can be increased up to a maximum of 8.0 volts without damage, but there will be no further change in the outputs. If the input voltage is lowered, however, the reverse action will take place. Here, Q5 returns to a high state when the input voltage drops to approximately 800 mV. This is followed similarly by Q4, Q3, Q2, and Q1, as the input voltage is decreased to near zero. Each output can withstand up to 18 volts, sinking up to 40 mA, and is thus capable of driving LEDs, low-power incandescent lamps, sensitive relays, Sonalert alarms, and power transistors as well as all standard logic families (TTL, CMOS, etc.). The device has an (analog) input impedance of approximately 100,000 ohms, and is suitable for operation on dc sources of from 10 to 18 volts.

The TI489C is especially designed to detect and indicate analog voltage levels. It may be combined with suitable sensors or controls and, where appropriate, other circuit elements such as power transistors, op amps, logic gates, or transducers in a wide variety of industrial, scientific, consumer, and automotive applications. It also can be used in simple measuring instruments, automatic controls, timers, games, and alarms. The only real limits to its range of practical applications are the imagination and skill of the circuit designer. Among the scores of potential gift projects for the TL489C are such items as soil moisture indicators for amateur gardeners; temperature range

indicators; controls and alarms for tropical fish fanciers, budding chemists, chefs, or serious photographers; simple battery or continuity testers for home handypersons and mechanics; visual and audible action toys for the younger set; family games; and simple light organs for audio enthusiasts and musicians. Basic application circuits for the TL489C are shown in Figs. 2 and 3.

Depending on the source of the dc analog voltage, either of the circuits illustrated in Fig. 2 can be used as a coarse indicator of temperature, moisture, battery voltage, audio signal level, continuity (resistance), or control potentiometer position. Referring, first, to Fig. 2A, the TL489C is used to drive standard incandescent lamps. Shunt "keep alive" resistors are connected to ground from each output (Q1 to Q5) to maintain small currents through each lamp while "off," thus avoiding



INPUT A	OUTPUTS				
(NOM)	Ω1	Q2	<b>Q3</b>	Q4	<b>Q</b> 5
<≈200 mV	Н	Н	Н	H	Н
≈200-≈400 mV	L	Н	Н	Н	Н
≈400-≈600 mV	L	L	Н	Н	Н
≈600-≈800 mV	L	L	L	Н	Н
≈800-≈1000 mV	L	L	L	L	Н
>≈1000 mV	L	L	L.	L	L_

Fig. 1. Block diagram (A) and function table (B) of Texas Instruments' TL489C.

B

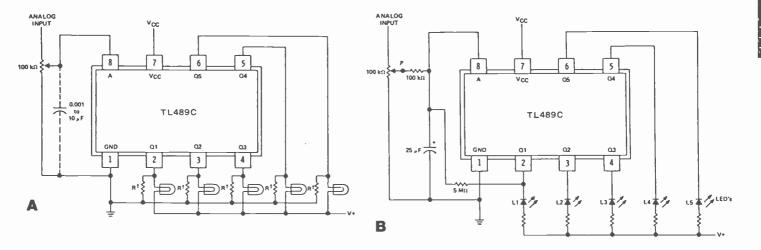


Fig. 2. TL489C level indicators: with incandescent lamps (A); with LEDs (B).

the high inrush currents which occur when voltages are first applied to cold lamp filaments. The resistance values required will depend on the source voltage and on the characteristics of the lamps used.

Owing to the device's high input impedance, an input by-pass capacitor may be needed in some applications to prevent false operation by noise signals. As indicated, the value of the bypass may range from as little as 0.001  $\mu$ F to as much as 10  $\mu$ F. In the second circuit, Fig. 2B, LED output indicators are used, each with a suitable series resistor to limit its maximum current to safe limits, depending on the source voltage. If desired, different types (and colors) of LEDs may be used for each output, with the corresponding series resistor value adjusted accordingly. The second circuit has another interesting feature. Note that Q1's output is returned to the analog input through a simple RC network. This arrangement causes LED L1 to flash periodically when the input level at point P is below 200 mV.

Either circuit can be used as a temperature indicator by connecting an appropriate thermistor (serving as a sensor) between the analog input terminal of the input potentiometer and a positive dc source voltage. The potentiometer is then used to adjust the resulting instrument to cover the desired range within the limits established by the thermistor's characteristics. As the temperature increases above the minimum preset value, one or more lamps will be turned on.

If a soil moisture indicator is preferred—a nice gift for the amateur gardener—the analog input terminal should be connected to a spike probe, with a second probe connected to a positive dc source through a series current limiting resistor. For consistent test results, the two probes should be mounted in a rigid holder to maintain a fixed separation between them. In use, the spike probe assembly is simply pressed into the soil to be checked. One or more of the lamps will light, depending on the soil's conductivity (relative moisture content). Since soil conductivity will vary with its mineral content (dissolved salts) as well as with moisture, the potentiometer should be used to adjust the unit's overall sensitivity for local conditions.

Replace the moisture tester's fixed probe assembly with flexible lead probes and you have a dandy continuity tester for the home handyperson or weekend mechanic. If you prefer a simple battery tester as a gift, simply connect a known good cell between the analog input terminal (positive) of either circuit and ground, adjusting the potentiometer until the first lamp lights. If a standard 1.5-volt cell is used for this calibra-

tion procedure, a 3-volt battery (if good) will light two lamps; 4.5 volts, three lamps; 6 volts, four; and, finally, 7.5 volts or more, all five. For your gift, you may prefer to replace the adjustable potentiometer with a fixed resistor voltage divider, providing extra terminals for checking batteries up to, say, 24 volts or more.

A simple, exciting and delightful toy for the younger set may be created using the same basic circuits. Assemble the circuit in a medium-size cabinet or case and provide a large control knob for the potentiometer. Add a battery power supply and spst on-off switch. Use different colored lamps in each position, replacing at least one with a Sonalert. Decorate with suitable decals or painted designs and give each item an appropriate label. One lamp, for example, might be marked ROCKET FUEL, another NUCLEAR REACTOR, another SENSORS, another RED ALERT, and so on, with, perhaps, ATTACK ALARM for the Sonalert device, MASTER CONTROL for the potentiometer knob, and MAIN GENERATORS for the power switch. If desired, two or more circuits could be assembled in a single cabinet, with a combination of slide and rotary potentiometers for the "controls." Sparked by their own imagination, most youngsters could spend many happy hours playing "space wars" or other games with such a toy. But make sure you have an ample supply of replacement batteries!

Additional TL489C application circuits suitable for gift projects are illustrated in Fig. 3. The first, Fig. 3A, employs standard logic to develop an output control voltage for an alarm or other purposes if the analog input voltage either drops below or exceeds preestablished limits. Here, only three of the device's five outputs are used. Outputs Q1 and Q3 are low and output Q5 is high (that is, LEDs L1 and L2 are on, L3 is off) as long as the analog input voltage is at its nominal center value but below its maximum limit.

If the input voltage drops a little, but is still above its minimum value, L2 may turn off, but L1 will remain on and there will be no alarm signal for the on gate. Similarly, if the input voltage goes above its nominal center value, but remains below its maximum limit, both L1 and L2 will remain on and L3 off with, again, no alarm output from the OR gate. If the analog input voltage drops below its minimum limit, however, Q1 and Q3 will go high and L1 and L2 will turn off. With Q1 high, though, the OR gate's output will go high to provide the required alarm control signal. On the other hand, if the input voltage exceeds the maximum limit, Q1, Q3 and Q5 all will go low, all three LEDs will be on, and the low at Q5, applied to the OR gate input through an inverter, will cause the OR gate's

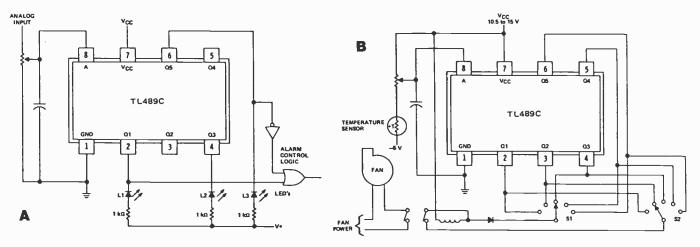


Fig. 3. Three level indicator (A) has alarm logic; control circuit (B) with selectable hysteresis.

output to go high. Again, this will develop a signal to activate the alarm.

Depending on the type of sensor used to develop the analog input voltage, this circuit can be used in burglar and fire alarm systems; in level alarms for water, fuel, or other tanks; in over/under range temperature alarms, in humidity control alarms; in hydraulic or air pressure alarms; or, for that matter, in any system requiring that an alarm or other action be initiated whenever a physical or ambient condition exceeds a predetermined value range. It may be used in such household projects as temperature alarms for hair dryers, soldering irons, photographic chemical baths, or tropical fish tanks, in humidity alarms for basements or home greenhouses, in

"low-level" warning alarms for household fuel or water tanks, or even in "too dry" alarms for lawns or indoor plants, as well as in dozens of other useful gift projects.

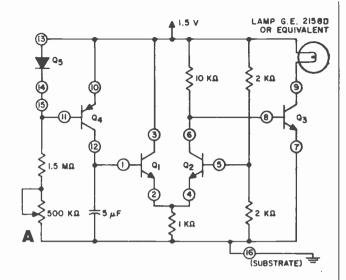
Using a dpst relay instead of digital logic, the circuit shown in Fig. 3B differs from the one just examined. It is basically an electronic limit switch, acting either to switch on or shut off an electrical, electromagnetic, or electromechanical device whenever the analog input voltage is outside the preset, (but adjustable) limits. With the arrangement shown, the circuit responds to temperature changes, switching the blower fan on when the thermistor sensor temperature reaches a given level and off when that temperature drops below a second level. For other applications, the blower fan might be replaced by a pump, heater, lamp, horn, solenoid valve, or other device, and the thermistor by a photo-resistive cell, varister, humidity detector, semiconductor pressure transducer, or other sensor, depending on the response characteristics needed.

In operation, switch *S1* selects the temperature at which the blower fan is turned on, while *S2* sets the temperature at which it is switched off. Initially, of course, the relay is open, the blower fan off, and all Q outputs are "high." As the thermistor temperature rises, the analog input voltage increases and Q1, Q2 and Q3 go "low" in successive order. With the switch positions shown, current can flow through the relay coil and isolation diode when Q3 goes low. The relay closes, switching the blower fan on. As the thermistor cools, Q3 will go "high," but relay current continues to flow through the second set of contacts and Q2, which is still "low," and the relay is held closed. Only after the thermistor has cooled enough for Q2 to go "high" does the relay drop out, switching off the blower fan and re-establishing the initial conditions.

The difference between the "turn on" and "turn off" temperatures is the *hysteresis* of the circuit. In terms of the analog input voltage, this can be as little as 10 mV when *S1* and *S2* are both set to the same "Q" output, to as much as 1000 mV (or 1.0 V) when *S1* is set to Q5 and *S2* to Q1. The input potentiometer determines the circuit's overall sensitivity and, therefore, the *actual temperature* at which initial operation occurs, regardless of the switch positions (within the limits established by the thermistor characteristics, naturally). Where other types of input sensors are used, hysteresis limits may represent two different pressures, liquid levels, humidity conditions, light intensities, line voltages, sound levels, wind speeds, weights, or other parameters rather than temperature.

Timers make excellent off-beat gifts. They are good to have in many types of games (chess, for example) and, in addition, can be used by housewives, photographers, and amateur





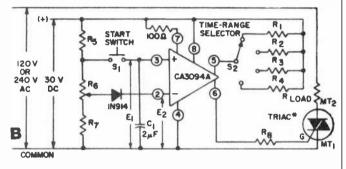


Fig. 4. Two easy-to-make timer circuits:

- (A) using five-transistor IC array;
- (B) timer can be used to switch ac loads.

chefs, as well as teenagers who overuse the family telephone. Two easy-to-duplicate timer circuits are illustrated in Fig. 4. Both were abstracted from among the dozens of practical circuits described in Circuit Ideas for RCA Linear ICs, publication Number 2M1206, a 20-page, booklet issued by RCA's Solid State Division (Box 3200, Somerville, NJ 08876).

Referring, first, to Fig. 4A, all the active solid-state devices required for this simple 10-second timer are contained in a single CA-3096 five-transistor array. Assembled in a 16-pin plastic DIP, the CA-3096 contains three npn and two pnp silicon transistors. Two of the npn transistor elements, Q1 and Q2, are interconnected to form a bistable switch while the third, Q3, serves as a driver for the lamp load. One of the pnp transistors, Q5, is diode-connected and used in the base bias network for the remaining pnp type, Q4. In operation, the 5-uF capacitor is charged slowly through Q4 at a rate determined by the bias potentiometer setting until there is sufficient voltage to trip the bistable switch, Q1-Q2. At this point, Q2 is switched to a high-impedance state and a positive base bias is applied to Q3, permitting collector current to flow through the lamp load, indicating the end of the timed interval.

There is no provision in the original design for resetting this timer circuit except by switching the source power off. If this feature is needed, however, it can be added guite easily by connecting a normally open, momentary-contact, spst pushbutton switch across the timing capacitor. Depressing and releasing the switch will discharge the capacitor and restart the timing interval. Other modifications may be made for special applications, at the builder's option. If a longer or shorter timing interval is needed, for example, other values can be used for the timing capacitor; a lower value (less than 5 µF) will re-

We have immediate openings for people with technical training and one or more years of experience in the maintenance and repair of electronic equipment. These positions require travel ranging from a few days to several months at a time. Duties will involve using your technical knowledge and the latest test equipment to troubleshoot, diagnose and repair a broad range of sophisticated PABX and central telephone office equipment.

We offer excellent starting salaries and company benefits. If qualified, please send complete resume including salary history to Tom Edminson, ITT Business Communications Division

2000 S. Wolf Rd., Des Plaines, Illinois 60018.

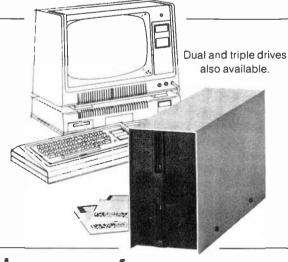
#### **☐** Business Communications Division

An Equal Opportunity Employer, M/F

CIRCLE NO. 60 ON FREE INFORMATION CARD



Add-on Mini-Disc for the TRS-80



Requires 16K RAM Level II BASIC and Expansion Interface. from

PERCOM DATA COMPANY, INC. Dept.PE - 318 BARNES - GARLAND, TEXAS 75042 Phone: (214) 272-3421 To Order Call 1-800-527-1592

CIRCLE NO 65 ON FREE INFORMATION CARD

duce the timed interval, a larger value will increase it. For control applications, the lamp load could be replaced by a suitable sensitive relay or, for alarms, by a low-voltage buzzer.

Where wider range and greater versatility are needed, as in a general purpose household timer, the circuit shown in Fig. 4B may be used. Somewhat more complex and hence more expensive to duplicate than the simpler design, this circuit features step-selectable maximum ranges of from three minutes to four hours and is capable of switching (ac) line operated loads. Here, a type CA3094A programmable power switch/amplifier serves as the active device, supplying a gate control signal to a standard Triac. In operation, depressing spst pushbutton switch S1 charges timing capacitor C1 from the dc source through R5. The voltage across C1 (E1) is applied to the amplifier's noninverting (+) input and is compared to reference voltage (E2), applied to the inverting (-) input through an isolation diode by control R6.

As long as E1 is greater than E2, the amplifier supplies a positive gate voltage to the Triac, holding the device in a conducting or on state and permitting current flow through the load. Capacitor C1 will slowly discharge through the amplifier's input impedance at a rate determined by the amplifier's input bias. This, in turn, is established by bias control resistors R1 through R4. Once C1 has discharged to the point where E2 exceeds E1, there is no longer a positive gate voltage applied to the Triac. Consequently, this device switches off. The total time during which the Triac supplies current to the load, then, depends on E2's initial value. This, in turn, reflects R6's adjustment and the input bias established by bias resistors (R1 to R4) selected by TIME RANGE SELECTOR switch S2. De-

pending on the type of Triac used, the circuit is capable of switching either 120- or 240-V ac loads.

RCA suggests values of 0.51 megohm for R1, 5.1 megohms for R2, 22 megohms for R3, and 44 megohms for R4 to provide maximum timing periods for each range of 3 minutes, 30 minutes, 2 hours, and 4 hours, respectively. Voltage divider resistors R5 and R7 should be 2700-ohm, ½-watt types, gate-current limiting resistor R8 a 1500-ohm, ½-watt unit, and timing control R6 a standard 50,000-ohm potentiometer with a linear taper. A type T2302B Triac is recommended for controlling 120-V ac loads; a type T2302D for 240-V applications. The 30-V dc source required for timer circuit operation may be obtained either from batteries or a well-filtered line-operated power supply.

On the other hand, if you're not turned on by timers and are seeking an inexpensive "stocking stuffer" gift for a friend whose interest, as yours, is electronics, you might consider giving the person one of the versatile ICs described in recent columns: perhaps the SN76477 complex sound generator described last October, an 8038 waveform generator or LH0094 multifunction converter, or TL489C analog level detector.

Should you decide on ICs as gifts, be sure to include data sheets and, if available, application notes on the device(s), together with tear sheets of any magazine articles you have featuring the units. If the device is one you've used in projects, you might also include a sketch of your favorite circuit application to add an extra personal touch to your gift.

If you don't feel that you or the recipient of your gift are sufficiently adept at building a project, see the article on page 74 for items the PE editors think would make good gifts.

# Unique, New SONIC SENTRY from Delta Blows the Horn on Vehicle Burglary and Intrusion...

...and robs would-be thieves of their most important conspirators...
Opportunity, Anonymity, and Concealment. A silent vigilant sentinel, the Sonic Sentry literally blows the horn on any intrusion into the field of harmless, invisible ultrasonic protection that is cast throughout the interior of the vehicle.

Anyone who has a 12-volt vehicle with a horn or other noisemaker, and a hard exterior surface can enjoy Sonic Sentry security. And because it's manufactured by Delta Products, you know it's backed by an established firm with an industry-wide reputation for product integrity and superior service.

Sonic Sentry is meticulously engineered to incorporate the best in ultrasonics with built-in safeguards against false alarm. In addition:

- Installation is easy, involving only three simple wire connections.
- 2. There are no holes to drill for installation.
- Sonic Sentry is keyless and includes entry/exit delay, and automatic one minute alarm timer.
- It protects the interior of any van, camper, mobile home or trailer, as well as automobiles, trucks, etc.
- Sonic Sentry is the only vehicle ultrasonic designed by a professional electronics company with extensive experience in the





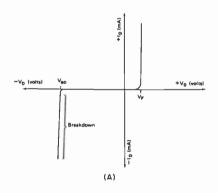
# Hobby Scene

By John McVeigh

### **HOW TO FIND PIV**

Q. I recently bought a batch of surplus diodes, most of them unmarked. How can I determine the PIV of each component without destroying it in the process?—John F. Eldredge, Nashville, TN.

**A.** The V-I characteristic of a silicon diode is shown in the diagram at A. When the diode is forward biased by a voltage equal to V<sub>F</sub>, the diode turns on and conducts heavily. Under reverse bias conditions, current through the diode remains



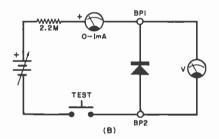
infinitesimal-on the order of nanoamperes-until the breakdown voltage V<sub>BO</sub> is reached. At that point, the diode "avalanches" into conduction and will destroy itself unless the current through it is limited by an external factor. A silicon diode is rated by a peak inverse voltage (PIV) that specifies the reverse voltage that the diode can withstand without avalanching. Diodes intended for power rectification applications generally have a PIV rating of greater than 50 volts. Some are rated as high as 1000 volts or more. Silicon switching and signal diodes usually have smaller PIV ratings on the order of 35 volts or so.

The PIV of a silicon diode can be determined nondestructively by using the circuit shown at B. The variable voltage source applies a controlled reverse bias across the diode. As the TEST button is pressed and the supply voltage is increased, the milliammeter and voltmeter should be monitored. At a certain output voltage, the voltage across the diode will no longer continue to rise and the milliammeter will begin to indicate some current through the diode. The voltage as read on the voltmeter is the VBD of

the diode. Use the diode under test only in an application in which it will not be subjected to this voltage. Also, leave a safety margin so that the diode will not be operating near the breakdown point.

The variable power supply shown in the schematic should have a peak output somewhat greater than the expected PIV of the diodes. In the case of power rectifiers, this can be as high as 1000 volts. If you want to test such reverse voltages, *EMPLOY CAUTION!* Never connect a diode to binding posts *BP1* and *BP2* while depressing *S1*. Take care when wiring the circuit.

If a variable voltage supply with an adequate range of adjustment is not available, you can use a fixed supply and a potentiometer. Connect the poten-



tiometer across the supply with the wiper to the 2.2-megohm resistor. A potentiometer with a maximum resistance of 50,000 ohms or more will be suitable. Determine the power rating of the potentiometer using the equation  $P=V^2/R$  where R is its resistance and V is the maximum output voltage of the supply. Again, take care if you are using an HV supply. Employ only a pushbutton switch or spring-loaded toggle switch (normally open) for S1 that is rated to withstand the peak output of the supply.

### **DETERMINING COAX LOSSES**

Q. I am planning to install a master television antenna system in my home. One problem—I can't find out how to determine coaxial cable attenuation. Is there a formula to determine attenuation per 100 feet (30.5 m) of RG-59/U cable, or any other type of coax?—Charles H. Lake, Jr., Independence, MO.

**A.** Transmission lines can be described by so-called distributed constants: *R*,

the resistance of the conductors in ohms per foot or meter; L, inductance per unit length; G, the conductivity of the insulating dielectric in ohms per unit length; and C, the capacitance between the conductors in microfarads per unit length. Each type of line has its own propagation constant  $\gamma$  equal to: (R+iL) (G + j C). The propagation constant is also expressed as  $\gamma = \alpha + j\beta$ , where  $\alpha$  is an attenuation factor in nepers per unit length (one neper is 0.115 decibels) and B is a phase factor in radians per unit length. We can approximate  $\alpha$  as 1/2(RVC/L+GVL/C) and β as ωLC where ω is the angular frequency in radians/ second. Thus, if we know the four distributed constants, we can determine the attenuation and phase-shift factors of the line.

However, measuring the distributed constants requires test equipment that most of us don't have. Fortunately, the results of such measurements are readily available. On page 24-41 of Reference Data for Radio Engineers (published by Howard W. Sams & Co.) a comprehensive plot of attenuation of various types of cables in dB per 100' is shown. A similar graph appears on page 93 of The ARRL Antenna Book (published by the American Radio Relay League). The graphs are valid for cable in good condition, cable that has not deteriorated from the effects of the environment. If you don't have either of these books, you'll probably find a copy in any engineering school's library.


Cable losses can be determined empirically in the following manner. Terminate one end of the cable with a carbon resistor whose resistance equals the characteristic impedance of cable. Then, connect a signal generator whose source impedance equals the characteristic impedance of the line to the other end. Adjust the generator so that it produces a convenient output level as measured on an oscilloscope or r-f voltmeter at the frequency of interest.

The vertical bandwidth of the oscilloscope or the response of the voltmeter must be such that the instrument is calibrated at the frequency of measurement. Also, the instrument must be coupled to the line so that it disturbs the conditions on it as little as possible.


Measure the signal voltage at the output of the signal generator and that at the matched termination. The attenuation exhibited by the transmission can then be determined using the formula:

 $A (dB) = 20 \log (V_{IN}/V_{OUT}).$ 

Have a problem or question on circuitry, components, parts availability, etc? Send it to the Hobby Scene Editor, POPULAR ELECTRONICS, One Park Ave., New York, N.Y. 10016. Though all letters can't be answered individually, those with wide interest will be published.



Use Quick-Wedge to fasten leads, wire in panelights, connect test equipment, install components



They do all that ordinary screwdrivers do, PLUS they hold and start the screw



Screw-holding screwdrivers

Unconditionally guaranteed. BUY A SET TODAY

See your dealer or write to: Kedman Company, P.O. Box 25667, Salt Lake City, Utah 84125 CIRCLE NO. 30 ON FREE INFORMATION CARD

# Experimenter's Corner

By Forrest M. Mims

### **THE 74154 DEMULTIPLEXER**

MULTIPLEXER, as you'll recall from last month's column, has a set of address inputs that selects one of several data inputs. The logic level at the selected input is then routed to the chip's single output pin. A demultiplexer,

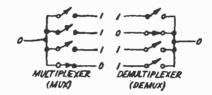


Fig. 1. Comparing multiplexer and demultiplexer.

as you might expect, performs the opposite function. A set of address inputs selects one of several *outputs*. The binary status of a single input is then steered to the selected output.

Figure 1 will help you visualize the essential difference between a multiplexer (MUX) and a demultiplexer (DEMUX).

**Simple 1-of-2 Demultiplexer.** Figure 2 shows a simple single-input DE-MUX with two outputs and one output select (address) line. The circuit is called a 1-of-2 DEMUX since the logic state of the single input is steered to one of the two outputs at any given time according

to the status of the output select line. The output select line serves the same function as the data select input of a MUX. The logic level at the output select line is called an *address* because each possible output select logic state, in this case 0 and 1, selects one and only one output.

Referring to Fig. 2, assume the data input is low (logic 0). When the address at the output select line is logic 0, NAND gate A is selected and the logic 0 at the data input appears at the A output. The B output remains at logic 1. When the output select address is logic 1, NAND gate B is selected and the logic 0 at the data input is steered to the B output. Next, assume the data input is logic 1. The outputs of both NAND gates will be high no matter which is selected by the output select address.

Try proving this explanation for yourself by following all possible input and address combinations through the circuit. If you need help, Fig. 2 also shows the truth tables for the 1-of-2 DEMUX as well as those of the gates and inverters of which it is composed.

Using Demultiplexers as Decoders. By definition, a logic decoder con-

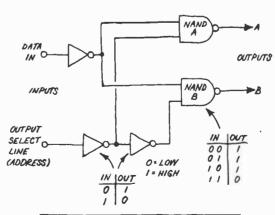


Fig. 2. Logic diagram and truth tables for a simple 1-of-2 demultiplexer.

	DATA IN	ADDRESS	OUTPUT A	OUTPUT B
1	0	0	0	/
1	0	/	/	0
1	/	0	/	/
İ	/	/		/

verts a binary input into some other number system, often octal, decimal or hexadecimal. A demultiplexer can be easily transformed into a decoder by placing its data input at the low state. This will cause the output selected by the input address to be low while all other outputs are high. If the DEMUX has four address lines and sixteen outputs, applying a sequential binary count (0000, 0001, 0010...1111) to the address lines will cause the respective outputs to sequentially drop to logic 0 one

For a better understanding of how a DEMUX can be used as a decoder, mentally assign the data input in Fig. 2 to ground (low). Then label outputs A and B with the digits (not bits) 0 and 1. If the outputs are connected to LEDs, the 0 digit LED will glow when the address. which has now become the binary input, is logic 0 and the 1 digit LED will glow when the binary input is logic 1. Demultiplexers have many applications when used as decoders.

Advanced Demultiplexers. You can easily breadboard a working version

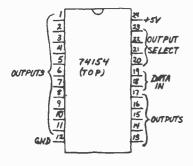


Fig. 3. Pin outline of the 74154 demultiplexer.

of the 1-of-2 DEMUX in Fig. 2. This circuit, however, has relatively limited utility. Fortunately, a number of more versatile demultiplexers are readily available. These include the 74139, 74155 and 74156 dual 1-of-4 and the 74154 1of-16 demultiplexers. CMOS demultiplexers are also available.

The 74154 Demultiplexer/Decoder. Figure 3 is the pin outline of the 74154 DEMUX. This chip has four address inputs and sixteen outputs. Two data inputs, G1 and G2, are provided. When both data inputs are at logic 0, the circuit functions as a binary-to-hexadecimal, or, as it is also known, a 4-lineto-16-line decoder. Demultiplexing is performed when one input is kept at log-(Continued on page 87) **DECEMBER 1978** 

### The world of **electronics**

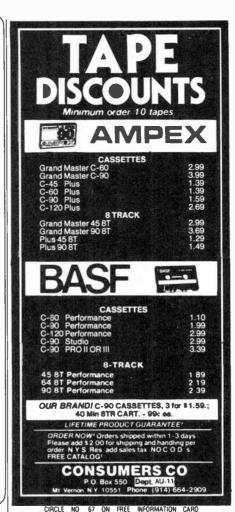


32-pages of test instruments - from the latest digital multimeters to the famous EICO scopes. Security systems. Automotive and hobbyist products. Kits and assembled. EICO quality, EICO value. For FREE catalog, check reader service card or send 75¢ for first class mail.



® 108 New South Road Hicksville, N.Y. 11801

CIRCLE NO 66 ON FREE INFORMATION CARD





Read BYTE, the leading magazine in the personal computerfield, and learn how to construct and/or program your own low-cost computer. Enjoy scores of video display games: Ping Pong, Blackjack. Space War - be captain of the Enterprise and try to out-maneuver the Klingon battle-cruiser!

Home computers are now practical and affordable. Low-cost peripherals mean more hardware and software, more applications! BYTE brings it all to you with monthly issues packed with lively articles by professionals and serious amateurs

All 6 to 8 weeks for processing, BYTE Subscription Dept. 800-258-5485



Fill in the coupon today. Read your first copy of BYTE, if it's everything you expected, honor our invoice. If it isn't, just write "CANCEL" across the invoice and mail back. You won't be billed. and the copy is yours.

BYTE Subscription Dept. • P.O. Box 590 • Martinsville, NJ 0883	36
PLEASE ENTER MY SURSCRIPTION FOR:	


☐ One year \$15 (12 issues) ☐ Two ☐ Check enclosed (entitles you ☐ Bill Visa ☐ Bill Master	to 13 issues for price	of 12)*	The Small Systems Journal  BYTE Publications, Inc. 1978
B biii visa B biii waster	Ondige B B		
Card Number		. Expirati	on Date
Signature		Name (	please print)
Address			
City	State/Country		Code

FOREIGN RATES (To expedite service, please remit in U.S. Funds)

☐ Canada or Mexico \$17.50 – One Year ☐ Two years \$32 ☐ Three years \$46.50

☐ Europe \$25 - One Year (Air delivered) All other countries except above \$25 - One year (surface delivery) Air delivery available on request,

73C8



### ADDING RAM TO A HEX KEYPAD ENCODER

The last Project of the Month described a hexadecimal keypad encoder designed around a 74150 1-of-16 multiplexer. That encoder can be used to load 4-bit nibbles onto a 4-bit microcomputer bus and to write data into a 4-bit RAM such as the 7489. The 7489 TTL chip was the subject of the December 1977 and January 1978 installments of Experimenter's Corner.

As this month's project, we will add a 7489 to the keyboard encoder. This results in a circuit with many applications, particularly if a clock and counter is included to enable the data stored in the RAM to be read out a nibble at a time at an adjustable rate. The circuit can be used as is to store hex numbers such as microprocessor instructions and data, or it can be used as a simple controller.

As a controller, the circuit can be connected to a D/A converter such as the one described in the August 1978 installment of Experimenter's Corner to generate programmable waveforms or even brief, 16-note electronic tunes. The D/A converter will also permit the speed of a motor or the brightness of a lamp to be controlled.

The schematic diagram shows a RAM

plus clock and counter you can add to the keyboard encoder described last month. If you duplicated the prototype, there should be just enough space on the circuit board for the additional circuitry.


Operation of the RAM and its associated circuits is as follows. The 74173 data storage register in the keyboard encoder is connected directly to the inputs of the 7489 RAM. When S1 is in the LOAD position, the RAM deposits the nibble stored in the 74173 into the RAM location corresponding to the address selected by the 74193.

Normally, the data loading process is begun at RAM address 0000 by opening normally closed pushbutton S2. To load the first nibble into the RAM, S3 is toggled to its DEPOSIT position and then back to READY. This delivers a single, bounce-free pulse to the 74193 counter and advances the counter to the next address (0001). The nibble in the 74173 is then safely loaded in RAM location 0000. Incidentally, the bounce-free operation of S3 is provided by an RS flip-flop made from one half of a 7400 quad NAND gate.

The RAM is now ready to receive a second nibble. If the same nibble is to be loaded in the second RAM slot as was in the first, S3 is toggled again. Otherwise, a new key on the hex keyboard is pressed and S3 toggled to deposit the new nibble at RAM address 0001 and increment the counter to address 0010.

This data loading process continues until all sixteen address slots in the 7489 are occupied. After the final nibble is selected, however, the DEPOSIT switch is *not* toggled. Rather, S1 is switched to READY. This preserves the data in address 1111 and prevents the nibble in address 0000 from being inadvertently overwritten by the data in address 1111.

When S1 is switched from LOAD to READY, clock pulses from the 555 are delivered to the 74193 and the circuit auto-



matically flashes out the data stored in the RAM a nibble at a time at a rate determined by trimmer R1.

The 7404 hex inverter between the 7489 and the LEDs connected to the RAM outputs is required to invert the RAM's data back to its original form. This is so because the RAM stores the *complement* of data at its input. (You can eliminate the 7404 if you reverse the hex numbering sequence on the keyboard switches.)

The photograph shows the prototype hex keyboard encoder plus data storage circuit. As you can see, there's just enough room for all the components on the circuit board.

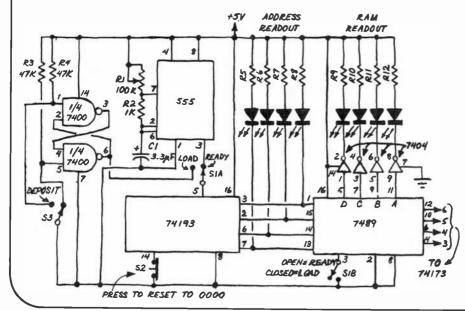
Be sure you have made no wiring errors before connecting a 5-volt supply to the completed circuit. Then press pushbutton S2 to reset the counter. All the address LEDs should turn on to indicate 0000.

Test the circuit by loading each RAM address with its hex counterpart (press 0 for address 0000, 1 for 0001, etc.). Remember to toggle S3 to deposit each keyboard entry except the final one. After the final entry, switch S2 from LOAD to READY and watch the address and RAM LED readouts. They should flash an identical 0000-1111 sequence as the counter cycles the RAM through each of its storage slots. Adjust R1 to obtain a reasonably slow clock rate if necessary.

You can manually single-step the RAM through each of its addresses by using two separate switches for S1. The switch at pin 5 of the 74193 is toggled to LOAD while the switch at pin 3 of the 7489 is left at READY. Switch S3 is then toggled to advance the RAM to successive addresses.

After the data loader is running properly, consider connecting the RAM outputs to a D/A converter and using the circuit as a controller. You will find that the data storage hex keyboard will do many things a microprocessor does but with less trouble.

You can also connect the RAM outputs to the address inputs of a 74154 decoder whose outputs are connected to LEDs, relays or tone generators. This will provide a very versatile control capability.



(Continued from page 85)

ic 0 and the other used as a data input. When the single data input is at logic 0, the output selected by the address is at

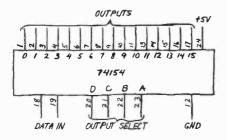


Fig. 4. How pins of the 74154 are organized.

logic 0 and all other outputs are at logic 1. When the data input is at logic 1, all outputs, including the selected one, are logic 1.

Operation of the 74154 is more easily understood by referring to Fig. 4. This figure reveals the 74154 DEMUX to be a mirror image of the 74150 MUX which was the subject of last month's Experimenter's Corner.

### A Demonstration Demultiplexer.

Figure 5 is a circuit you can make to demonstrate the operation of the 74154 as a DEMUX. The circuit has no practical applications as shown, but they can be implemented by replacing the data input and/or address switches with logic signals from other circuits.

### Binary-to-Hexadecimal Decoder.

A somewhat more practical application

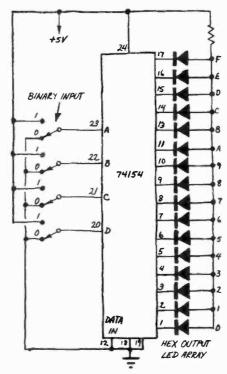
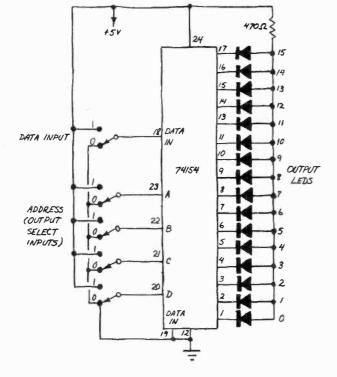



Fig. 6. A 74154 binary-tohexadecimal decoder.

for the 74154 is shown in Fig. 6. Both inputs of the 74154 are at logic 0 (grounded) to exploit the decoder capabilities of the chip. In operation, a 4-bit nibble at the address inputs is decoded by the 74154. One of the sixteen outputs from the 74154 then goes low while all the others stay high. The LED connected to the low output glows to indicate the de-

Fig. 5. A 74154 demultiplexer demonstrator circuit.



# McIntosh "A Technological Masterpiece..."



McIntosh C 32

### "More Than a Preamplifier"

McIntosh has received peerless acclaim from prominent product testing laboratories and outstanding international recognition! You can learn why the "more than a preamplifier" C 32 has been selected for these unique honors.

Send us your name and address and we'll send you the complete product reviews and data on all McIntosh products, copies of the international awards, and a North American FM directory. You will understand why McIntosh product research and development always has the appearance and technological look to the future.

### Keep up to date. **Send now** - - -

McIntosh Laboratory Inc. Box 96 East Side Station Binghamton, NY 13904

Name			
Address _			_
City	State	Zip	

If you are in a hurry for your catalog please send the coupon to McIntosh. For non-rush service send the Reader Service Card to the magazine.

CIRCLE NO. 34 ON FREE INFORMATION CARD



Audio—Computers Instruments Kits & Assembled



SAN ANTONIO, TEXAS 78216 CIRCLE NO. 55 ON FREE INFORMATION CARD

Put Professional Knowledge and a

219 W. RHAPSODY

### COLLEGE DEGREE

in your Electronics Career through



by correspondence, while continuing your present job. No commuting to class. Study at your own pace. Learn from complete and explicit lesson materials, with additional assistance from our home-study instructors. Advance as fast as you wish, but take all the time you need to master each topic. Profit from, and enjoy, the advantages of directed but self-paced home study.

The Grantham electronics degree program begins with basics, leads first to the A.S.E.T. degree, and then to the B.S.E.E. degree. Our free bulletin gives complete details of the program itself, the degrees awarded, the requirements for each degree, and how to enroll. Write for Bulletin E-80.

**Grantham College of Engineering** 2000 Stoner Avenue P. O. Box 25992

Los Angeles, CA 90025

Worldwide Career Training thru Home Study CIRCLE NO. 19 ON FREE INFORMATION CARD

coded number. Although the circuit is a binary-to-hexadecimal decoder, it can convert a 4-bit binary number into its counterpart in any other number system by properly labeling the output LEDs.

Digital Sequencer. Figure 7 shows a circuit which has numerous applications, a digital sequencer. In operation, the 555 clock delivers a train of pulses to the input of a 74193 4-bit counter. The counter outputs are applied to the address inputs of a 74154, and its 16 outputs are sequentially strobed from high to low.

In this circuit, the 74154 is operated as a 4-line-to-16-line decoder, but it can

pulse every 0.05 seconds (50 milliseconds) to use the circuit as a reaction tester. Connect an spst toggle switch and a normally closed pushbutton switch in series between pin 3 of the 555 and pin 5 of the 74193. Have a friend close the toggle switch after a random interval to start the test. As soon as the first LED glows, press the pushbutton to stop the clock. The number of the lit LED indicates your reaction time.

How can you calibrate the circuit to indicate 50 milliseconds per LED? One way is to use an oscilloscope with a calibrated horizontal timebase. Alternatively, use a digital stopwatch and adjust R1

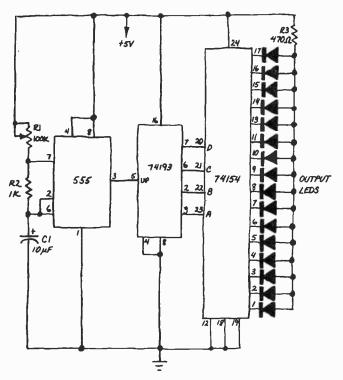


Fig. 7. A 1-of-16 sequencer circuit.

also be used as a DEMUX by disconnecting one of the two data input lines (pins 18 and 19) from ground and strobing it with a logic 0 signal when an output is desired. In either case, the outputs of the 74154 can be used to drive LEDs, relays, transistors or SCRs. They can also be connected to other logic circuits or even other DEMUX chips to provide expanded decoding capability.

If the 555 clock is calibrated to emit pulses at known intervals, the sequencer can be used as a simple clock. Applications include darkroom timing when the clock operates at 1 Hz and timing phone calls when the clock emits one pulse per minute.

Adjust the clock so that it generates a

until the first LED glows once each 0.8 seconds when the counter is running. Each LED will then indicate 1/16th of 0.8 second or 50 milliseconds.

Programmable Sequencer. The 74193 counter has a very useful pin designated CLEAR. Normally this pin is held low by connecting it to ground. If CLEAR goes high, the counter immediately resets or clears to 0000.

This feature makes possible a programmable digital sequencer. Suppose you want to sequence through only the first ten of the sixteen outputs of the 74154. Simply connect the eleventh output to the CLEAR pin of the 74193 through an inverter. As soon as the eleventh output goes low, the CLEAR input of the 74193 goes high and resets the counter. The cycle then begins anew at address 0000.

Reader Letters, I would like to thank those of you who have written expressing interest in this column. Your comments and suggestions are often taken into consideration when topics for future columns are selected. If you would like to suggest a topic for the future installment or comment upon a past one, I would appreciate hearing from you. Address your card or letter to Experimenter's Corner in care of Popular ELEC-TRONICS. Unfortunately the volume of correspondence received far exceeds the time available for composing replies. I will, however, attempt to provide a brief response to readers who include a stamped, self-addressed envelope.

Some readers have requested schematic diagrams for various circuits they wish to build. If the requested circuit appears to have the potential of wide reader appeal, I will consider developing it for inclusion in a future installment of Experimenter's Corner. Otherwise, time does not permit custom circuit design for individual readers.

Thanks also to the dozen or so readers who caught the major error in Figure 4 of the July 1978 Experimenter's Corner. As shown, the spdt input switches will cause a dead short across the 9-volt battery when they are placed in the 0 position. The error can be remedied by connecting the center pole of each switch to the four input resistors. Also, the straight line plotted on the graph in Figure 5 should be a stepped function.

On a related subject, I want to reply to a letter from Allan P. Saadus that appeared in the August 1978 issue of POP-ULAR ELECTRONICS. His letter described a way to simplify the pseudo-random number generator described in the January 1978 installment of this column.

While Allan's circuit will work, it is no longer a pseudo-random number generator. Instead, it is merely a sequential number generator or, in other words, a RAM used as a counter. The same function can be achieved with a clock and counter without the RAM.

Allan suggests that eliminating one of the clock plus counter circuits will reduce the parts count. As the text explained, however, the additional clock plus counter provides the very rapid sequence of numbers from which one is randomly selected each time the RAM is advanced to a new address.

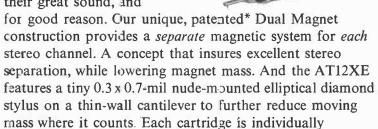
• Where should you start in your search for better sound?

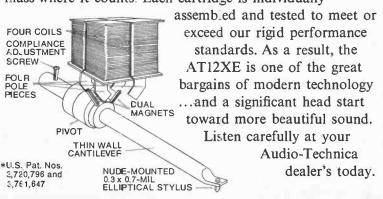
# At the beginning. With a new Audio-Technica Dual Magnet™ stereo phono cartridge.

Our AT12XE, for instance. Tracking smoothly at 1 to 1-3/4 grams, depending on your record player. Delivers smooth, peak-free response from 15 Hz to 28,000 Hz (better than most speakers available). With a minimum 24 dB of honest stereo separation at important mid frequencies, and 18 dB minimum separation even at the standard high-frequency 10 kHz test point. At just \$65

suggested list price, it's an outstanding value in these days of inflated prices.

Audio-Technica cartridges have been widely-acclaimed for their great sound, and







AUDIO-TECHNICA U.S., INC., Dept.1 28P, 33 Shlawassee Avenue, Fairlawn, Ohio 44313 In Canada: Superior Electronics, Inc. CIRCLE NO. 7 ON FREE INFORMATION CARD

### TRS-80 PET APPLE



### PLAY CHESS WITH YOUR COMPUTER!

Now you can play chess against your home computer! Microchess, a machine language program by Peter Jennings, is available for the Radio Shack TRS-80 (4K or more, Level I or II), Commodore PET (8K), and Apple II (16K). Just load it from the supplied cassette and you're ready to play. It will check your moves for legality and display the current position on a graphic chessboard. You can play White or Black, set up and play from special board positions, or even watch the computer play against itself! You can adjust the program's skill level for anything from speed chess to a long but challenging game.

To see Microchess in action, ask for a demonstration at your local computer store (for the TRS-80, at your Radio Shack store). If you're a bridge player, ask to see Bridge Challenger, which you can use to practice your game even when you can't get four people together to play! Or you can order Microchess (\$19.95) or Bridge Challenger (\$14.95) direct from our address below, by check, money order, or VISA/Master Charge. Personal Software™ offers many other exciting software packages for your computer. For a free catalog, just send a letter giving your TRS-80, PET, or Apple serial number, memory size, and your primary computer application interest.

# Personal Software TM

Box 136-E, Cambridge, MA 02138 VISA/MC orders call 617-783-0694



By Leslie Solomon

### **ENHANCED GRAPHICS**

PIOT TOO long ago, when video plug-in boards for computers came along, someone discovered that novel and interesting graphics could be created using non-alphanumeric control symbols that are present in some character generators. A classic example is the VDM-1 playing Target or TREK80.

There have been many other video displays since then, each using its own special control characters for graphics. Finally, along came a computer (Pet) that had a set of dedicated graphic symbols available at the user's fingertips.

So far, however, these forms of graphics have been limited to the symbols that the chip or computer manufacturer decided to include.

Recently, Exidy Inc. (969 Maude Ave., Sunnyvale, CA 94086) introduced its Sorcerer computer (\$895), which features up to 128 user-defined graphic symbols as well as 128 upper- and lower-case ASCII characters, and 64 Petlike graphic symbols. This 64-character by 30-line display system also uses the ubiquitous S-100 bus, and has a unique set of one-stroke BASIC commands where certain keys produce BASIC instructions (FOR, NEXT, REM, STOP, etc.) for one keystroke.

The feature of the computer that intrigued us was the user-defined graphic symbols. Such an approach allows us to use certain symbols currently not available: a tilde, an umlaut, special math and APL symbols, italics and even script! It can also be used to create certain foreign-language symbols for Arabic, Hebrew, Greek, or other languages not written in "English" symbols. We can even create strange logos, swirls, whirls or stripes for special displays. In fact, we can create any symbol we desire.

Exidy provides two approaches to the creation of special symbols. In one mode, each special character is stored in eight successive memory locations between FE00 and FFFF (where the number key symbols are stored).

To create a symbol, an  $8 \times 8$  graph is used in conjunction with a pencil to dark-

en the blocks not required for that symbol. Each row of 8 blocks is coded as a hex digit with a dark space being a "0" and a white space a "1". Each row is then ENTERED via the monitor at the desired key address. Now, when you hit that key, the symbol appears.

The second approach uses an ingenious BASIC program that, when RUN, displays an 8 × 8 array of boxes on the screen with the cursor in the top left-hand box. After selecting the number key in which you wish the character to appear, the cursor-positioning keys are used, with a graphics key depressed, to insert a white box at the desired location to form the wanted character. The space bar is used to erase any unwanted square. After RETURN is hit, the program then POKES around in the memory to insert the 1's and 0's needed to form the special symbol.

With a little practice, one can create italics, script, or any symbol desired.

Double Disk. If you use one of the small (51/4") diskettes, then you should know that there is a relatively easy way to double the storage area of the diskette. Square-1 (614 18th Ave., Menlo Park, CA 94025; Tel: 415-325-4209) is making available its Flippy Disk kit for \$9.95. It contains a hand punch, a metal template, a pencil and a set of instructions on how to use the other side of your present diskettes. This kit will work with any diskette whose "other side" is coated and burnished (shining surface). We had occasion to try this kit with some of our diskettes and found the procedure easy to follow, and very satisfying as we wound up with double our disk space. We did have one disk that did not have the required second surface.

**S-50 Parallel Interface.** Available from F&D Associates (1210 Todd Rd., New Plymouth, OH 45654), the VPI-1 Versatile Parallel Interface is a 4-port I/O board for the S-50 bus. This board can support two MC6820 PIA, two

MC6522, or one of each to give a total of 40 I/O lines, 36 of which can be input or output, and four that are input only. These lines are arranged in four groups with 8 I/O lines, one I/O handshake, and one input handshake. The lines go to selected drivers and buffers that can drive up to 300 mA at up to 80 volts. Discrete transistors, SCR's, or triac's may be used. Space is provided for clamping and transient-suppression diodes. With the 6522 you also get two programmable timers that can be used for a variety of functions. The VPI-1 can replace two SWTP MP-L boards in most applications. The bare boards are \$32.50 each plus \$2.50 shipping/handling charge. Documentation only is \$5 pp. Ohio residents please add 4% sales tax.

EPROM Erasing. A couple of new ultraviolet lamp EPROM erasers are available from Spectronics Corp. (956 Brush Hollow Rd., P.O. Box 483, Westbury, NY 11590; Tel: 516-333-4840). The Model PE-14 (\$59.50) will support up to six EPROM chips at a time and will erase them in as little as 14 minutes. The UV lamp fits into a special shielded reflector and is kept at a constant distance from the EPROM's. A safety interlock prevents the unit from operating when the tray is not fully inserted. A conductive foam pad holds the chips in place. The PE-24, at \$104.50 is similar to the PE-14 but holds up to nine EPROM's and can erase them in less than 12 minutes. A 60-minute timer is also included for automatic shutoff.

Music Boards. One of the original computer music system manufacturers, Newtech Computer Systems, Inc. (230 Clinton St., Brooklyn, NY 11201; Tel: 212-625-6220) recently announced its Plus Americana music software that works with either its S-100 bus Model-6. or its SWTP-compatible Model-68 plugin boards. These boards are available for \$59.95 (assembled and tested) at your local computer store. Supplied on an MD-1NS diskette for the North Star system or an MD-1SW disk for the SWTP system (\$19.95 each), the programs feature a dozen pre-recorded melodies, including five having two voices. The diskettes also feature Jukebox, a BASIC program that allows choice of any of the musical selections. Although the two music boards come with their own small speakers, we recommend that the audio output be fed to a conventional audio system to take advantage of the improved sound.



Stop reading about computers and get your hands on one! With ELF 11 and our new Short Course by Tom Pittman, you can master computers in no time at all! ELF 11 demonstrates all 91 commands an RCA 1802 can execute and the Short Course

commands an NCA 1802 can execute and the Short Course quickly teaches you how to use each of the 1802's capabilities. ELF 11's video output lets you display an alphanumeric readout or graphics on any TV screen or video monitor plus enjoy the latest video games, including an exciting new target/missile gun game that was specifically developed for E1E 11

But that's not all. Once you've mastered computer fundamentals, ELF II can give you PoWER with add-ons that are among the most advanced found anywhere. No wonder IEEE chapters plus hundreds of universities and major corporations have chosen the ELF II to introduce their students and personnel to microprocessor computing!

### Learn The Skill That May Soon Be Far More Important Than Your College Degree!

The ability to use a computer may soon be more important to your earning power than a college degree. Without a knowlyour earling power than a college degree. Without a knowledge of computers, you are always at the mercy of others when it comes to solving highly complex business, engineering, industrial and scientific problems. People who understand computers can command MONEY and to get in on the action, you must learn computers. Otherwise you'll be left behind.

### ELF II is The F-A-S-T Way To Learn Computer Fundamentals!

Regardless of how minimal your computer background is now Regardless of how minimal your computer background is now, you can learn to program a computer in almost no time at all. That's because Netronics has developed a special Short Course on Microprocessor And Computer Programming in non-technical language that leads you through every one of the RCA COSMAC 1802's capabilities so you'll understand everything ELF II can do...and how to get ELF III to do it!

All 91 commands that an 1802 can execute are explained to you, step-by-step. The text, written for Netronics by Tom Pittman, is a tremendous advance over every other programming book in print

Pittman, is a tremendous advance of the ming book in print.
Keyed specifically to the ELF II, it's loaded with "hands on" illustrations. When you're finished, ELF II and the 1802 will no longer hold any mysteries to you.
In fact, not only will you be able to use a personal computer creatively, you'll also be able to read magazines such as BYTE...INTERFACE AGE...POPULAR ELECTRONICS and PERSONAL COMPUTING and under-TRONICS and PERSONAL COMPUTING and understand the articles.

If you work with large computers, ELF II and our short

Course will help you to understand what makes them tick.

### A Dynamite Package For Just \$99.95!

With ELF II, you learn to use machine language—the funda-mental language of all computers. Higher level languages such

as FORTRAN and BASIC must be translated into machine language before a computer can understand them. With ELF II you build a solid foundation in computers so you'll know what you're doing, no matter how complicated things

get.
Video output also makes ELF II unique among computers selling for such a low price. Attached to your TV set, ELF II becomes a fabulous home entertainment center. It's capable of providing endless hours of fun for both adults and children of all ages! ELF 11 can create graphics, alphanumeric displays and fantastic video games. No additional hardware is required to connect ELF II to

No additional hardware is required to connect ELF II to your TV's video input. If you prefer to connect ELF II to your antenna terminals instead, simply use a low cost RF modulator (to order one, see coupon below).

ELF II's 5-card expansion bus (connectors not included) allows you to expand ELF II as your needs for power grows. If you're an engineer or hobbiest, you can also use ELF II as a counter, alarm, lock, thermostat, timer or telephone dialer, or for countless other applications. for countless other applications.

### ELF II Explodes Into A Gianti

Thanks to ongoing work by RCA and Netronics, ELF II add-ons are among the most advanced anywhere. Plug in the GIANT BOARD\*\* and you can record and play back programs, edit and debug programs, communicate with remote devices and make things happen in the outside world. Add Kluge Board to get ELF II to solve special problems such as operating a more complex alarm system or controlling a printing press. Add 4k RAM board and you can write longer programs, store more information and solve more sophisticated problems. Expanded, ELF II is perfect for engineering, business, industrial, scientific and personal finance applications. No other small computer anywhere near ELF II's low price is backed by such an extensive research and development program. and make things happen in the outside world. Add Kluge Board

The ELF-BUG<sup>RS</sup> Monitor is an extremely recent break-through that lets you debug programs with lightening speed because the key to debugging is to know what's inside the registers of the microprocessor and, instead of single stepping through your program, the ELF-BUG<sup>RS</sup> Monitor, utilizing break points, lets you display the entire contents of the registers on your TV screen at any point in your program. You find out immediately what's going on and can make any necessary changes. Programming is further simplified by displaying 24 bytes of RAM with full address, blinking cursor and auto scrolling. A must for serious programmers!

Netronics will soon be introducing the ELF II Color Graphics & Music System—more breakthroughs that ELF II owners will be the first to enjoy!

### Now BASIC Makes Programming ELF II Even Easier!

Like all computers, ELF II understands only "machine language"—the language computers use to talk to each other. But, to make life easier for you, we've developed an ELF II Tiny BASIC. It talks to ELF II in machine language for you so that you can program ELF II with simple words that can be typed out on a keyboard such as PRINT, RUN and LOAD.

### "Ask Now What Your Computer Can Do... But What Can It Do For YOU!"

But What Can It Do For YOU!"

Don't be trapped into buying a dinosaur simply because you can afford it and it's big. ELF 11 is more useful and more fun than "big name" computers that cost a lot more money.

With ELF 11, you learn to write and run your own programs. You're never reduced to being a mere keypunch operator, working blindly with someone else's predeveloped software. No matter what your specialty is, owning a computer which you really know how to use is sure to make you a leader. ELF 11 is the fastest way there is to get into computers. Order from the coupon below! the coupon below!

		_		_	_
MOW	AVAIL	ADIE	EOD	ELE	

dust cover for ELF 11, \$29,95 plus

dust cover for ELF II, \$29.95 pius \$2.50 p&h.

□ ELF II connects to the video input of your TV set. If you prefer to use your antenna terminals, order RF Modulator, \$8.95 postpaid.

☐ GIANT BOARD® kit with cassette I/O, RS 232-C/TTY I/O, 8-bit P I/O, decoders for 14 separate I/O instruc-tions and a system monitor/editor, \$39.95 plus \$2 p&h.

☐ Kluge (Prototype) Board accepts up to 36 IC's. \$17.00 plus \$1 p&h.

4k Static RAM kit. Addressable to any 4k page to 64k, \$89.95 plus \$3 p&h. ☐ Gold plated 86-pin connectors (one required for each plug-in board). \$5.70

postpaid.

Professional ASCII Keyboard kit with 128 ASCII upper/lower case set,
96 printable characters, onboard regulator, parity, logic selection and choice
of 4 handshaking signals to mate with almost any computer. \$64.95 plus \$2

- SEND TODAY! -

NOW AVAILABLE FOR ELF II—

□ Tom Pittman's Short Course On Microprocessor & Computer Programming teachs you just about everything there is to know about ELF II or any RCA 1802 computer. Written in non-technical language, it's a learning breakthrough for engineers and laymen alike. \$5.00 postpaid!

□ Deluxe metal cabinet with plexiglas PEEK, POKE. Comes fully documented and includes alphanumeric dust cover for FLF. II. \$29.95 plus generator required to display algenerator required to display algenerator required to display ai-phanumeric characters directly on your TV screen without additional hard-ware. Also plays tick-tack-toe plus a drawing game that uses ELF II's hex heyboard as a joystick. 4k memory re-quired. \$14.95 postpaid.

☐ Tom Pittman's Short Course on Tiny BASIC for ELF 11, \$5 postpaid.

☐ Expansion Power Supply (required when adding 4k RAM). \$34.95 plus \$2 p&h.
□ ELF-BUG<sup>QS</sup> Deluxe System Monitor

on cassette tape. Allows displaying the contents of all registers on your TV at any point in your program. Also displays 24 bytes of memory with full addresses, blinking cursor and auto scrolling. A must for the serious programmer! \$14.95 postpaid.

Coming Soon: A-D, D-A Converter, light Pen, Controller Board, Color Graphics & Music System ... and

Call or write for wired prices!

letronics R&D Ltd., Dept. PE-12
33 Litchfield Road, Phone
New Milford, CT 06776 (203) 354-9375
es! I want to run programs at home and
ave enclosed: \$99.95 plus \$3 postage
handling for RCA COSMAC ELF II kit,
\$4.95 for power supply (required). \$5 for RCA 1802 User's Manual,  \$5
3 \$5 for RCA 1802 User's Manual, 🗆 \$5
or Short Course on Microprocessor &
Computer Programming.
I want mine wired and tested with
ower supply, RCA 1802 User's Manual
nd Short Course included for just \$149.95
lus \$3 p&hl
I am also enclosing payment (including
ostage & handling) for the items checked
t the left.
otal Enclosed (Conn. res. add tax)
Check here if
ou are enclosing Money Order or Cashier's
heck to expedite shipment.
SE YOUR - VISA - Master Charge
or look in viow in waster charge
nterbank #)
ccount #
to

PHONE ORDERS ACCEPTED (203) 354-9375

. Zip

\_ DEALER INQUIRIES INVITED

Name

Address City

CIRCLE NO 36 ON FREE INFORMATION CARD



Apple II



Heathkit H-8



\$375



**SOL-20** \$1600

# Which of computers is for you?



**Bally Arcade** 

\$399

**Exidy Sorcerer** 

\$895

CREATIVE COMPUTING magazine is Number 1 in hardware, software and system evaluations. In-depth, thorough evaluations give you the facts before you buy. Creative Computing was the first to review these now popular systems: Radio Shack TRS-80, Exidy Sorcerer, VideoBrain, Heath H-8, Bally Basic, OSI Challenger, and many others. More important, we also review peripherals and software from independents as well as manufacturers.



Radio Shack TRS-80





Ohio Scientific C2-4P

\$598

# And what are you going to do with it?

CREATIVE COMPUTING has long been Number 1 in applications and software for micros, minis, and timesharing systems for homes, schools and small businesses. Loads of applications every issue: text editing, graphics, communications, artificial intelligence, simulations, data base and file systems, music synthesis, analog control. Complete programs with sample runs. Programming techniques: sort algorithms, file structures, shuffling, etc. Coverage of electronic and video games and other related consumer electronics products, too.

Just getting started? Then turn to our technology tutorials, learning activities, short programs, and problem solving pages. No-nonsense book reviews, too. Even some fiction and foolishness.

Subscriptions: 1 year \$15, 3 years \$40. Foreign, add \$9/year surface postage, \$26/year air. Order and

payment to: Creative Computing, Attn: Pamela, P.O. Box 789-M, Morristown, NJ 07960. Visa and Master Charge acceptable by mail or phone; call 800-631-8112 9 am to 5 pm EST (in NJ call 201-540-0445).

CREATIVE COMPUTING also publishes books, games, art prints, and T-shirts for the computer enthusiast. The most popular book of computer games in the world, Basic Computer Games is a Creative Computing book only \$8.50 postpaid.

And now, Creative Computing also produces and markets software for personal computers on tape cassette and floppy disk.

If your dealer does not carry the full line of Creative Computing products, write "catalog" on your order and we'd be happy to send you one free.

# creative computing



8080 Timesharing System. TEM-POS (Timed Environment Multi-Partitioned Operating System) is a newly upgraded timesharing system for 8080-based computers. The system permits the simultaneous execution of several different jobs or processes at once, including simultaneous batch and interactive use, and foreground/background processing. The package includes: OPUS/ TWO, a high-level language with features of BASIC, FORTRAN and ALGOL; TEXTED, a character-oriented text editor for use with OPUS/TWO, assembly language, or ASCII text; and utilities for assembly, file handling, file listing and a linking loader. Basic hardware requirements are an 8080 processor, 48k of RAM addressed from location 0, vectored interrupts, a real-time clock, and at least one "system console" I/O terminal. Driver software is supplied for MITS and iCOM floppy-disc drives, for MITS and IMSAI I/O boards, and for MITS and IMSAI vectored interrupt/real-time clocks. Support documentation provides for insertion of drivers or other hardware. TEMPOS is available on either MITS (hard-sectored) or iCOM (IBM 3740type) diskette, for \$787. A User's Manual is \$20. Administrative Systems Inc., 222 Milwaukee, Suite 102, Denver, CO 80206.

6502 DOS Software. KVOS is a miniature operating system for use with 6502 systems using the TIM monitor ROM, with the S.D. Sales "Versafloppy" or the CGRS Floppy I/O; it can be used with CGRS S-100/6502 systems or with other 6502 systems via the CGRS S-100 adapter card. Two versions are available: KVOS1T, which adds file-name disk commands to the TIM monitor. is available as one 2708 ROM and a diskette, at \$40. KVOS2T, with the addition of a disassembler and dynamic program tracing, is supplied on two 2708s plus diskette, at \$65. CGRS Microtech, Box 368, Southampton, PA 18966.

**Z80 APL Interpreter** APL is now available for Z80 based systems using Digital Group or CP/M operating systems. The APL/ Z80 interpreter includes nearly all primitive APL functions and operators. Primitives not present can be implemented as defined APL functions, according to the system's developer. Purchasers must sign and return an end user software license and nondisclosure agreement permitting use on one computer system only. \$300. Vanguard Systems Corp., 6812 San Pedro, San Antonio, TX 78216

### wirewrap

### Incredible! but True Precut wire is Cheaper than cutting your own!

No more cutting & stripping by hand

Good, clean, uniform stre Cheaper than using bulk wire

#1 \$6.95 #2 \$19.95 250 2'4" 250 5" 500 3 100 5'4" 500 3 7" 250 6" 500 4 100 6 4" 250 4 7" 100 7" 100 4% 100 5" 100 6" 3 Choose One Color

135 E Chestnut St. #5 Monrovia, CA 91016 (213) 357-5005

\$34.95 HOBBY WRAP

WITH FREE WIRE KIT#1 (\$6 95 Value)

Batteries & Charger \$11 00

tr's Like getting it for \$2800

We also have PRECUT WIRE BY SIZE WIRE WRAP SOCKETS WIRE WRAP TOOLS INTERCONNECT CABLES PROTOTYPING BOARDS

Catalog available on request

- Ordering Information:

  Orders under \$25 and COD's add \$2

  All others, shipped Ppd in U.S. via UPS
  For Blue Label (Air) or 1st Class, add \$1
- . We accept Visa & Mastercharge

Oealer Inquiries Invited

CIRCLE NO 42 ON FREE INFORMATION CARD

### THE MICROCOMPUTER MART

COMPUTER RETAIL STORES



Rainbow Computing "Complete Apple II Line" Granada Hills, CA 91344 (213) 360-2171

### **COLORADO**

Amptec, Inc. Send For Catalogue-10% Off 5975 North Broadway Denver, CO 80216 (303) 571-0833

**Byte Shop** Complete Apple II Line 3664 South Acomo Street Englewood, CO 80110 (303) 761-6232

### **ILLINOIS**

**American Microprocessors** Equipment and Supply Corp. At The Chicagoland Airport 20 North Milwaukee Avenue Half Day, IL 60069 (312) 634-0076

American Microprocessors Equipment And Supply Corp. 6934 North University Peoria, IL 61614 (309) 692-5852

Lillipute Computer Mart, Inc. Complete Microcomputers and Peripherals 4446 Oakton Street Skokie, IL 60076 (312) 674-1383

### **MARYLAND**

Computers Unlimited, Inc. Tomorrow's Technology Today 907 York Road Towson, MD 21204 (301) 321-1553

### **MICHIGAN**

The Computer Mart We Will Not Be Undersold 1800 West 14 Mile Road Royal Oak, MI 48073 (313) 576-0900

United Microsystems Corp. The Professional Computer Store 2601 South State Street Ann Arbor, MI 48104 (313) 668-6806

### **NEW JERSEY**

Computer Mart Of New Jersey The Microcomputer People<sup>TM</sup> 501 Route 27 Iselin, NJ 08830 (201) 283-0600

### **NEW YORK**

Byte Shop Of Long Island The Affordable Computer Store 2721 Hempstead Turnpike 2 Blocks East Of Wantagh Parkway Levittown, NY 11756 (516) 731-8116

Byte Shop Of New York The Affordable Computer Store 130 East 40th Street New York, NY 10016 (212) 889-4204 **Computer Mart Of New York** 

First In The East 118 Madison Avenue (30th Street Entrance) New York, NY 10016 (212) 686-7923

### OHIO

Digital Design Cincinnati's First Computer Store 7694 Camargo Road, Madeira Cincinnati, OH 45243 (513) 561-6733

Ohio Microcomputer Specialists, Inc. IMSAI Personal and Business Systems 1265 Grandview Avenue Columbus, OH 43212 (614) 488-1849

### OKLAHOMA

Microlithics, Inc. Medical Systems-Differential Diagnosis 2918 North MacArthur Boulevard Oklahoma City, OK 73127 (405) 947-5646

### **PENNSYLVANIA**

Personal Computer Corp. First In Pennsylvania Frazer Mall Lancaster Avenue and Route 352 Frazer, PA 19355 (215) 647-8463

### **SOUTH CAROLINA**

Byte Shop #32 The Affordable Computer Store 1920 Blossom Street Columbia, SC 29205 (803) 771-7824

### VIRGINIA

The Computer Hardware Store Alpha-Micro, Apple II, S-100 818 Franklin Street Alexandria, VA 22314 (703) 584-8085

### CANADA

TJB Microsystems, Ltd. Your Commodore Pet Headquarters 10991-124th Street Edmonton, Alberta, Canada **T5M OH9** 

Dealers: For information about how to have your store listed in THE MICROCOMPUTER MART, please contact: POPULAR ELECTRONICS, One Park Ave., New York, N.Y. 10016 • (212) 725-3568.

### **Popular Electronics**

### eprint series

Many important articles covering a variety of interests in the broad field of electronics are published in POPULAR ELECTRONICS. Reprints of selected articles and test reports are now available in the event that you missed some you would like to have for reference or study purposes—or for projects you wish to build. Reprints are only \$1 each; 75¢ for those marked with asterisk; \$1.50 for those noted. Minimum order is \$3.

Denotes new reprints available for the first time!

### SPECIAL ARTICLES

### **AUDIO**

- 40854 How The New FTC Hi-Fi Rules Affect You
- 40855 How To Evaluate Tape Recording Specs 40856 A New Standard For FM Tuner Measurements Build The HI-Fi/TV Audio Minder Upgrading Your Old Stereo FM Tuner System &
- **∠**41097 Expanders
- ✓ 41098 Build An Audio Compander ✓41099 How FM Tuners Work, Part I ✓ 41100\* How FM Tuners Work, Part II

### COMPUTER

- 40860 How To Select A Microcomputer 40861 Ins & Outs Of Computers For Beginners 40966 Introducing Speechlab—The First Hobbylst Vocal Interface For A Computer—\$1.50
- COSMAC "ELF" SERIES
- 40857 Low Cost Experimenter's Microcomputer 40858 Experimenter's Microcomputer/With Hardware Improvements & More Programming Details 40859 Microcomputer/ How To Expand Memory, Plus
- More Programs

  40870 Build The Pixie Graphic Display ₩41101 Expanding Elf II

### COMMUNICATIONS

- 40862 CB Specifications Made Easy 40863\* How To Choose CB Base Station Antennas 40965 Bulld Morse-A-Letter \$1.50
- ✓ 41102 Choosing A Mobile CB Antenna

### OTHER

- 40867 How To Design Your Own Power Supplies 40868 The Care & Feeding Of NiCd Batteries
- 40869 Build A Gas & Fume Detector
- 40963\* Six CMOS Circuits For Experimenters 40967 Programming Calculators For Fun and Games—\$1.50
- 40968\* Zap New Life Into Dead NiCd Batteries
- 41103 How To Design TLL Digital Systems ✓41104 Build An Autoranging Digital Capacitance Meter LEARNING ELECTRONIC THEORY WITH CALCULATORS SERIES
  - 40864 Basic Equations and OHM's Law 40865 Reactance, Time Constants And AC
  - Calculations 40866 RC Coupling, Basic Amplifier Calculations, and RLC Relationship
- \*REPRINTS ARE \$1 EACH; 75¢ FOR THOSE MARKED WITH ASTERISK; \$1.50 FOR THOSE NOTED. MINIMUM ORDER \$3.00.

POPULAR ELECTRONICS REPRINTS, Dept. C1281 P. O. Box 278, Pratt Station Brooklyn, New York 11205

### Please send the reprints listed below:

Reprint #	Quan.	Reprint #	Quan.
JMBER OF REP	PRINTS ORD	ERED:	

@\$1.00 TOTAL ENCLOSED S. (MINIMUM ORDER \$3.00)

Print Name. Address

City\_ <sup>†</sup> Residents of CA, CO, DC, FL, IL, MI, MO, NY STATE, and VT add applicable sales tax. Outside U.S.A. add \$2.00 per order.

### Shortwave Broadcasts in English to North America November 1978 to March 1979 by Glenn Hauser

TIME' EST	TIME UTC/GMT	STATION	QUAL.2	FREQUENCIES, kHz <sup>3</sup>
4:00-4:15 a.m.	0900-0915	BBC	Α	11955, 9640, 9510, 7150, 6195
4:00-4:15 a.m.	0900-0915	R, Japan <sup>4</sup>	В	9505
4:00-5:00 a.m.	0800-1000	R. Australia	C	9670,9540
4:00-6:00 a.m.	0900-1100	R. Oman	D	11890
5:00-5:05 a.m.	1000-1005	UN Radio	A	9565, 5955 (Tue-Sat)
5:00-5:30 a.m.	1000-1030	R. Japan	В	9505
5:00-5:30 a.m.	1000-1030	V, of Vietnam	C	12035, 10040
5:00-6:00 a.m.	1000-1100	KGEI, San Francisco	A	5980 (frequent changes)
5:00-sunrise	1000-	R. Australia	В	5995
5:30-6:30 a.m.	1030-1130	Sri Lanka Br. Corp.	C	17850, 15120, 11835 (not all Eng.)
5:55-6:55 a.m.	1055-1155	R. Thailand	C	11905, 9655
6:00-6:15 a.m.	1100-1115	R. Japan	В	9505
6:00-6:56 a.m.	1100-1156	R. RSA	C	21535, 25790
6:00-7: <b>3</b> 5 a.m.	1100-1235	TWR-Bonaire	Α	11815 (Sat, Sun-1220)
6:00-7:50 a.m.	1100-1250	R. Pyongyang	C	11535, 9977
6:00-8:00 a.m.	1100-1300	R. Australia	Α	9580
6:00-8:30 a.m.	1100-1330	BBC	A-B	11775, 6195, 5990
6:00-9:00 a.m.	1100-1400	4VEH, Haiti	В	11835, 9770
6:00-9:00 a.m.	1100-1400	VOA	A	9730, 9565 (to 1430), 5955,
				6185 (to 1430)
6:30-9:00 a.m.	1130-1400	CBC Northern Service	В	9625, 6065 (not all Eng.)
7:00-7:15 a.m.	1200-1215	R. Japan	В	9505
7:00-7: <b>3</b> 0 a.m.	1200-1230	Israel Radio	С	25605, 21495, 17685, 15530, 15405, 11655
7:00-7:30 a.m.	1200-1230	R. Tashkent	C	9600, 9540, 6025, 5975
7:00-7:45 a.m.	1200-1245	V. of Germany	В	21600, 17765, 15410
7:00-7:45 a.m.	1200-1245	R. Berlin International	C	21540, 15320, 15125
7:00-7:55 a.m.	1200-1255	R. Peking	C	11685
7:00-9:00 a.m.	1200-1400	AFRTS-Washington	A	15430, 15330, 9700, 6095
7:00-11:30 a.m.	1200-1630	HCJB, Ecuador	A	15115, 11745
7:15-7:30 a.m.	1215-1230	V. of Greece	В	17830, 15345, 11730
7:20-7:50 a.m.	1220-1250	R. Ulan Bator, Mongolia	D	12070, 6383 (not Sun)
7:30-7:55 a.m.	1230-1255	Austrian R.	C	17725 (frequent changes)
7:30-8:00 a.m.	1230-1300	R. Bangladesh	D	21683, 15520 (both vary)
7:30-8:00 a.m.	1230-1300	R. Sweden	C	21700
7:30-8:20 a.m. (Sat)	1230-1320	TWR-Bonaire	Α	15255
7:30-9:20 a.m. (Sun)	1230-1420			
8:00-8:15 a.m.	1300-1315	R. Japan	В	9505
8:00-8:30 a.m.	1300-1330	R. Finland	C	15210
8:00-10:50 a.m.	1300-1550	R. RSA	В	25790, 21535, 15220, 11900
8:00-11:00 a.m.	1300-1600	HCJB, Ecuador	В	17890
8:15-8:45 a.m.	1315-1345	Swiss R. International	С	21630, 21545-SSB, 21520, 15350, 17790
8:30-9:30 a.m.	1330-1430	R. Finland	C	15105 (Sun, only)
8:30-10:00 a.m.	1330-1500	All India R.	C	15335, 11810
8:30-11:00 a.m.	1330-1600	BBC	B-C	21710, 17705, 15400 (from 1430), 15070
9:00-9:30 a.m.	1400-1430	R. Japan	В	9505
9:00-9:30 a.m.	1400-1430	R. Sweden	В	21505
:00-9:30 a.m.	1400-1430	R. Norway	В	17840, 15175 (Sun only)
:00-9:30 a.m.	1400-1430	V. Rev. Party, N. Korea	Ď	4557, 4120
1:00-9:30 a.m.	1400-1430	R. Afghanistan	D	4775
1:00-9:30 a.m.	1400-1430	R. Tashkent	C	9600, 9540, 6025, 5975
1:00-9:45 a.m.	1400-1430	R. Berlin International	В	21540, 15125
1:00-10:00 a.m.	1400-1445	V. of Indonesia	C	11789
1:00-10:00 a.m.	1400-1500	R. Veritas (Phillippines)	C	11810
0:00 a.m7:00 p.m.	1400-1500	CBC Northern Service	B-C	11720, 9625 (not all Eng.)
1:30-10:00 a.m.	1430-2400	R. Finland	B	15210
1:30 a.m5:00 p.m.	1430-1500	UN Radio	A	21670, 15410 (also French; when
0.00 10.15	1500 1515			in session)
0:00-10:15 a.m.	1500-1515	R. Japan	C	9505
0:00-11:00 a,m,	1500-1600	V. of Rev. Ethiopia	0	9615 (frequent changes)
10:00-11:00 a.m.	1500-1600	BBC	В	17840, 11775 (Sat, Sun)
10:15-10:30 a.m.	1515-1530	V. of Greece	В	17830, 15345, 11730
10:30-11:00 a.m.	1530-1600	Swiss R. International	В	21570
10:30-11:30 a.m.	1530-1630	V. of Vietnam	C	12035, 10040
0.45 44 00	1646-1600	R. Canada International	A	17820, 15325 (Mon-Fri only)
0:45-11:00 a.m.	1545-1600			AND A STREET OF THE PARTY OF TH
0:45-11:00 a.m.  1:00-11:15 a.m.  1:00-11:15 a.m.	1600-1615 1600-1615	R. Japan R. Pakistan	C	9505 17830, 15520, 11672

11:00-11:30 a.m.	1600-1630	O Name	-	from and the tree of
11:00-11:30 a.m.	1600-1630	THE RESERVE OF THE PARTY OF THE	B	17715, 15175 (Sun only) 26040, 21485, 17870, 17710
11:00 a.m12:09 p.m.			B	17840, 11775 (Sat, Sun-1745)
-11:30 a.m.	-1630		C	11940 (fade-in time varies)
11:45-12:00 a.m.	1645-1700		Α	17820, 15325
12:00-12:15 p.m.	1700-1715		C	9505
12:00-1:00 p.m. 12:00-2:00 p.m.	1700-1800 1700-1900	The state of the s	В	21480, 17745, 15295
12.00°2.00 p.m.	1700-1300	VUA	Α	26040, 21590, 21485, 17870, 17785, 17710
12:05-12:55 p.m.	1705-1755	R. France International	В	15425, 15360, 15300, 15210
12:45-3:00 p.m.	1745-2000		C	15400, 12095 (11820 from 8200)
1:00-1:15 p.m.	1800-1815	THE PERSON NAMED IN COLUMN TO SERVICE ASSESSMENT OF THE PERSON OF THE PE	В	9505
1:00-1:30 p.m.	1800-1830		В	17760, 15260
1:00-1:30 p.m. 1:00-1:30 p.m.	1800-1830 1800-1830	THE RESERVE AND ADDRESS OF THE PARTY OF THE	C	11895 (Sun only)
1:00-1:30 p.m.	1800-1830		C	9720 9510
1:00-2:30 p.m.	1800-1930		C	15120, 11770
1:00-3:00 p.m.	1800-2000		A	17765, 15430, 15330, 11805, 11790
1:00-4:00 p.m.	1800-2100	R. Kuwait	C	12085
1:15-1:45 p.m.	1815-1845		C	15305
1:15-2:00 p.m.	1815-1900	The second secon	C	15310 (varies) (Sun only)
1:30-1:35 p.m. 1:45-2:45 p.m.	1830-1835 1845-1945	A CONTRACTOR OF THE PARTY OF TH	A	21670, 19505-SSB, 15410 (Mon-Fri)
1:45-3:00 p.m.	1845-2000	A STATE OF THE PARTY OF THE PAR	C	17850, 15120, 15115, 11 <b>87</b> 0 11920
2:00-2:10 p.m.	1900-1910		C	15170, 11825 (exc Sun)
2:00-2:15 p.m.	1900-1915	A CONTRACTOR OF THE PARTY OF TH	C	15105
2:00-2:30 p.m.	1900-1930	R. Canada International	Α	17820, 15325, 11905
		THE REAL PROPERTY.	В	17760, 15260
2:00-2:30 p.m.	1900-1930		C	11770 or 11820 (frequent changes)
2:00-3:00 p.m. 2:00-3:30 p.m.	1900-2000 1900-2030		C	11855
2:00-5:00 p.m.	1900-2000		BA	21480, 17770, 15295 21590, 21485, 17870, 17785, 17710
2:30-3:00 p.m.	1930-2000		c	9022
3:00-3:15 p.m.	2000-2015	R. Japan	В	15105
3:00-3:30 p.m.	2000-2030	R. Korea	C	11860
3:00-3:30 p.m.	2000-2030	R. Canada International	Α	17820, 15325, 11945, 11905
3:00-3:30 p.m.	2000-2030		C	11655, 9815
3:00-6:00 p.m. 3:00-4:15 p.m.	2000-2300 2000-2115	AFRTS-Washington BBC	A	17765, 15430, 15330, 11790
3:10-4:50 p.m.	2010-2115	R. Habana Cuba	A	17840, 15260, 6175 17855
3:30-4:20 p.m.	2030-2120	R. Nederland	В	21640, 17810, 11740, 11730
3:30-4:30 p.m.	2030-2130	V. of Vietnam	C	15012, 12035, 10040
3:50-4:40 p.m.	2050-2140	R. Habane Cuba	C	17750, 9770
4:00-4:15 p.m.	2100-2115	R. Japan	В	15105
4:00-4:50 p.m. 4:15-5:00 p.m.	2100-2150 2115-2200	R. RSA BBC	B	17780, 15155, 11900 15260, 6175
4:30-5:00 p.m.	2130-2200	R. Canada International	A	±17820, 15325, 15150, 11945
4:30-5:00 p.m.	2130-2200	KGEI San Francisco	C	15280
4:30-5:00 p.m.	2130-2200	R. Sofia	В	11850, 11750
4:30-5:30 p.m.	2130-2230	R. Baghdad	C	.9745
4:30-6:00 p.m. 4:40-5:40 p.m.	2130-2300	V. of Turkey V. of Free China	C	9665, 9515, 7270, 7170
5:00-5:15 p.m.	2140-2240 2200-2215	R. Yugoslavia	C	17890, 15345 9620
5:00-5:15 p.m.	2200-2215	R. Japan	В	17755
5:00-5:30 p.m.	2200-2230	R. Nacional, Venezuela	В	15400 (irregular)
5:00-5: <b>3</b> 0 p.m.	2200-2230	R. Norway	C	9645, 9590 (Sun only)
5:00-5:30 p.m.	2200-2230	V. of Chile	В	15140
5:00-5:45 p.m.	2200-2245	BBC	Α	15260, 11910, 9590, 6195, 6175,
5:00-7:00 p.m.	2200-2400	VOA	A	5975 26095, 21610, 21460, 17895, 17820
5:30-6:00 p.m.	2230-2300	Israel R.	A	11655, 9815, 9435, 7412,5
5:45-6:00 p.m.	2245-2300	BBC	Α	15260, 11910, 9590, 9410, 7325,
				6195, 6175, 5975
5:45-6:00 p.m.	2245-2300	UN Radio	Α	15240, 11955 (Mon-Fri)
6:00-6:30 p.m.	2300-2330	BBC	Α	15260, 11910, 9590, 9580, 9410,
6:00-6:30 p.m.	2300-2330	R. Japan	В	7325, 6195, 6175, 5975 17755
6:00-6:30 p.m.	2300-2330	R, Sweden	C	11705, 9695
6:00-6:30 p.m.	2300-2330	R. Vilnius	В	7400, 7360, 7215
6:00-6:50 p.m.	2300-2350	Rdif. Argentina	C	11710 (Mon-Fri)
6:00-7:00 p.m.	2300-2400	AFRTS-Washington	A	17765, 15430, 15330, 6030
6:00-7:50 p.m. 6:00-8:00 p.m.	2300-2450 2300-0100	R. Pyongyang	C	11535, 9977
0.00-0.00 p.m.	200-0100	R. Moscow	В	17720, 15425, 15140, 12050, 7440, 7205, 7195, 7130, 7115, 7105,
				8125, 5940
6:00-8:00 p.m.	2300-0100	CBC Southern Service	Α	5960 (MonFri.)
	2330-2400	V. of Chile	В	15175, 15140
	2330-2400	R. Finland	C	11800, 9565
6:30-7:30 p.m.	2330-2430	BBC	Α	15260, 11910, 9590, 9580, 7325,

### Satellit 3000



18 X-SW; FM; MW; LW; SSB and CW plus 6 FM pre-select buttons. 24 hour LCD clock. Digital readout on all wave bands. High sensitivity; excellent selectivity; plus many other outstanding features.

\$99500

Plus shipping (List 1235°°)

### Also in stock:

Sony: CRF-330K, CRF-320, ICF-5900W ICF-6700W • Panasonic RF-2200, RF-2800, RF-4800 • Grundig 2100 • Barlow Wadley XCR-30 • World Radio TV Handbook • World DX Guide

For FREE catalog send self-addressed, stamped business-size envelope. Outside USA send 3 I.R.C's.



### RADIOS INTERNATIONAL

P. O. Box 6053 PE-12 Richardson, TX 75080

### =ABOUT YOUR= SUBSCRIPTION

Your subscription to POPULAR ELECTRONICS is maintained on one of the world's most modern, efficient computer systems, and if you're like 99% of our subscribers, you'll never have any reason to complain about your subscription service.

We have found that when complaints do arise, the majority of them occur because people have written their names or addresses differently at different times. For example, if your subscription were listed under "William Jones, Cedar Lane, Middletown, Arizona," and you were to renew it as "Bill Jones, Cedar Lane, Middletown, Arizona," our computer would think that two separate subscriptions were involved, and it would start sending you two copies of POPULAR ELECTRONICS each month. Other examples of combinations of names that would confuse the computer would include: John Henry Smith; and Mrs. Joseph Jones and Mary Jones. Minor differences in addresses can also lead to difficulties. For example, to the computer, 100 Second St. is not the same as 100 2nd St.

So, please, when you write us about your subscription, be sure to enclose the mailing label from the cover of the magazine—or else copy your name and address exactly as they appear on the mailing label. This will greatly reduce any chance of error, and we will be able to service your request much more

quickly.

6175, 6120, 5975

### <u>Popular Electronics</u>

### eprint series

Many important articles covering a variety of interests in the broad field of electronics are published in POPULAR ELECTRONICS. Reprints of selected articles and test reports are now available in the event that you missed some you would like to have for reference or study purposes—or for projects you wish to build. Reprints are only \$1 each; 75¢ for those marked with asterisk: Minimum order is \$3

- Denotes new reprints available for the first time!

### **TEST REPORTS**

### AUDIO

40871 ADC Accutrac 4000 Record Player 40874\* MXR Stereo Graphic Equalizer

40875 Nakamichi Model 500 Stereo Cassette Deck 40876\* Pickering Model XV-15/625E Stereo Phono Cartridge 40879 Pioneer Model CT-F8282 Stereo Cassette Deck 40866 Stanton Model 681EEE Stereo Phono Cartridge 40887 Teac Model PC-10 Portable Stereo Cassette Deck 40889 Thorens Model TD-126C Record Player

40969 \* Akal Model GX-270D-SS Four-Channel Tape Recorder 40970 Speakerlab Model S7 Speaker System Kit

40972\* Dual Model 1245 Automatic Turntable 40973\* Burwen Model DNF 1201A Noise Reducer System 41105 Yamaha Model CR 2020 A M/Stereo FM Receiver

✓41105 Yamaha Model CH 2020 AM/SIERCE OF M RECEIVE ✓41106\* Optonica Model RT-3535 Stereo Cassette Deck ✓4100\* Gorrard Model 128 Dynamic Range Enhancer ✓41108\* Garrard Model GT25 Automatic Record Player ✓41109\* Sansui Model AU-717 Integrated Amplifier ✓41110\* Sherwood Micro/CPU 100 FM Tuner

111113 Sony Model PS-X5 Turntable
11112 JVC Model P-3030 Stereo Preamplifler
1113 Dahlquist Model DQ-1W Low-Bass Module

### COMMUNICATIONS

COMMUNICATIONS
40890\* Cobra Model 29XLR 40-Ch. AM CB Mobile
Transceiver
40891\* Drake Model SSR-1 AM/SSB Communications
Receiver
40892\* Kenwood Model TS-820 Amateur Radio Transceiver
40893\* Kris Model XL-50 40-Ch. AM CB Mobile Transceiver
40894\* President Model "Washington" 40-Ch.
AM/SSB CB Base Station
40895\* Yashy Model ERG-7 AM/SSB Communications

40895 Yaesu Model FRG-7 AM/SSB Communications

Receiver
40971 General Electric Model 3-5825 AM/SSB CB

Transceiver
40974\* Realistic Model TRC-449 Mobile AM/SSB CB Transceiver

41114 Ten-Tec Century/21 Ham Transceiver

### TEST INSTRUMENTS

40928\* B&K-PrecIslon Model 280 Digital Multimeter 40929\* B&K-Precision Model 1471B Dual-Trace Scope 40930\* Ballantine Model 1010A Dual-Trace Scope 40931\* Fluke Model 8020A Digital Multimeter 40932\* Hewlett-Packard Model 280 Digital Multimeter 40933' Sencore Model DVM-32 Digital Multimeter 40934' Sencore Model TF-70 Portable Transistor Tester 40935' Triplet Model 60 Analog Multimeter ✓41115 B&K Precision Model 1820 Universal Frequency Counter

\*REPRINTS ARE \$1 EACH; 75¢ FOR THOSE MARKED WITH ASTERISK; MINIMUM ORDER \$3.00.

POPULAR ELECTRONICS REPRINTS, Dept. C1280 P. O. Box 278, Pratt Station Brooklyn, New York 11205

### Please send the reprints listed below:

Reprint #	Quan.	Reprint #	Quan
		-	-

NUMBER OF REPRINTS ORDERED: TOTAL ENCLOSED \$ (MINIMUM ORDER \$3.00)

Print Name Address.

City Zip.

† Residents of CA, CO, DC, FL, IL, MI, MO, NY STATE, and VT add applicable sales tax: Outside U.S.A. add \$2.00 per order.

6:45-7:45 p.m.	2345-2445	R. Japan	В	17825, 15270
7:00-7:15 p.m.	0000-0015	R. Japan	В	17755
7:00-7:25 p.m.	0000-0025	R. Tirana	В	9750, 7065
7:00-7:30 p.m.	0000-0030	R. Norway	C	9590, 6015 (Mon only)
7:00-7:55 p.m.	0000-0055	R. Peking	В	17680, 15520, 15060
7:00-8:00 p.m.	0000-0100	R. Sofia	В	9705
7:00-8:00 p.m.	0000-0100	AFRTS-Washington	Α	17765, 15330, 11790, 6030
7:00-9:00 p.m.	0000-0200	VOA	A	15205, 11740, 9650, 6130
7:00-9:00 p.m.	0000-0200	Spanish Foreign R.	В	11880, 9630
7:00-9:00 p.m.	0000-0200	R. Luxembourg	C	6090
7:00 p.m1:06 a.m.	0000-0606	CBC Northern Service	В	9625, 6195 (not all Eng.) 11955, 11730, 9760
7:15-7:30 p.m.	0015-0030	V. of Greece	B	6080
7:15-8:00 p.m.	0015-0100	BRT, Belgium	C	11885, 9515 (time varies)
7:30-7:50 p.m.	0030-0050 0030-0100	SODRE, Uruguay R. Sweden	C	11905
7:30-8:00 p.m. 7:30-8:00 p.m.	0030-0100	R. Prague	C	9630, 6055
7:30-8:00 p.m.	0030-0100	R. Kiev	В	17870, 15180, 12000, 7150,
7.30-0.00 p.m.	0030 0100	11. 1000		6020, 5980
7:30-10:30 p.m.	0030-0330	BBC	Α	15260, 11750, 9580, 9410, 7325,
7.30-10.00 p.m.	5000 0000	EUROSA STATE OF STATE	276	6175, 6120, 5975
7:30-12:00 p.m.	0030-0500	HCJB, Ecuador	В	11915, 9560
7:35-8:35 p.m.	0035-0135	TWR-Bonaire	В	11925
8:00-8:15 p.m	0100-0115	R. Japan	В	17755
8:00-8:15 p.m.	0100-0115	Vatican R.	В	11845, 9605, 6015
8:00-8:20 p.m.	0100-0120	RAI, Italy	В	11810, 9575
8:00-8:30 p.m.	0100-0130	R. Canada International	Α	11940, 9535
8:00-8:30 p.m.	0100-0130	V, of Chile	В	11890, 11765
8:00-8:45 p.m.	0100-0145	R. Berlin International	C	9730
8:00-8:55 p.m.	0100-0155	R. Prague	В	11990, 9630, 9540, 7345, 5930
8:00-8:55 p.m.	0100-0155	R. Peking	В	15060, 11945, 9940
8:00-9:00 p.m.	0100-0200	V. of Free China	C	17890, 15425, 15345
8:00-9:00 p.m.	0100-0200	AFRTS-Washington	A	17765, 15330, 11790, 6155, 6030 15425, 15100, 12050, 9700, 9635,
8:00-10:00 p.m.	0100-0300	R. Moscow	В	7440, 7205, 7195, 7115, 7105,
				6125, 5940
0.00 10.20	0100-0330	R. Habana Cuba	A	11930
8:00-10:30 p.m. 8:00-10:30 p.m.	0100-0330	R. Australia	В	17795, 21740
8:00-12:00 p.m.	0100-0500	WYFR, Family Radio	A	5985
8:30-8:50 p.m.	0130-0150	V. of Germany	Α	11865, 9605, 9565, 9545, 6100,
0.30 0.30 p.m.				6085, 6075, 6040
8:30-8:55 p.m.	0130-0155	Austrian Radio	C	9770, 6155
8:30-8:55 p.m.	0130-0155	R. Tirana	В	7120, 6200
8:30-9:25 p.m.	0130-0225	R. Bucharest	C	11940, 11840, 11705, 9690, 9570,
				6155, 5990
8:30-9:30 p.m,	0130-0230	R. Japan	B	21640, 17825, 17725, 15195 11780-SSB, 11715, 9725, 9660,
8:45-9:15 p.m.	0145-0215	Swiss R. International	В	6135
0.00.0.15	0200-0215	R. Japan	В	17755
9:00-9:15 p.m. 9:00-9:30 p.m.	0200-0215	R. Canada International	A	11845, 9535
9:00-9:30 p.m.	0200-0230	R. Norway	В	9645, 9590, 6005 (Mon only)
9:00-9:30 p.m.	0200-0230	R. Budapest	В	15225, 11910, 9833, 9585, 6000,
3.00-3.30 p.m.	0200 0200			6080 (not Mon)
9:00-9:30 p.m.	0200-0230	R. Warsaw	C	15120, 11815, 9525, 7270, 7145,
				6135, 6095
9:00-9:50 p.m.	0200-0250	R. RSA	В	11900, 9610, 9585, 5980
9:00-9:55 p.m.	0200-0255	R. Peking	В	15060, 12055, 9940
9:00-10:30 p.m.	0200-0330	R. Cairo	В	9475, 6230
9:00-10:30 p.m.	0200-0330		Α	15330, 11805, 11790, 6155, 6030
9:15-9:30 p.m.	0215-0230	THE RESERVE AND ADDRESS OF THE PARTY OF THE	В	11730, 9760, 9610
9:30-9:45 p.m.	0230-0245		C	21590, 17830
9:30-9:55 p.m.	0230-0255		B	7120, 6200 11925 (frequent changes)
9:30-10:00 p.m.	0230-0300		C	11705, 9695
9:30-10:00 p.m.	0230-0300	ARTON AND ADDRESS OF THE PARTY	В	11890, 11765
9:30-10:00 p.m.	0230-0300 0230-0315	The second second second second	C	9730
9:30-10:15 p.m. 9:30-10:25 p.m.	0230-0315		A	9590, 6165
10:00-10:15 p.m.	0300-0315	TO BE SHOULD SEE THE SECOND SE	В	17755
10:00-10:15 p.m.	0300-0315	THE LOCAL PROPERTY AND LABOUR THE PARTY AND ADDRESS OF THE PARTY AND AD	C	9770, 6155 (Sun only)
10:00-10:30 p.m.	0300-0330	The state of the s	A	11845, 9755, 9535, 5960
10:00-10:30 p.m.	0300-0330	PROGRAMME TO STATE OF THE PROPERTY OF THE PROP	В	11935, 6025 (Mon -0320)
10:00-10:30 p.m.	0300-0330		В	15225, 11910, 9833, 9585,
The state of			9.70	6080, 6000
10:00-10:30 p.m.	0300-0330	R. Warsaw	C	15120, 11815, 9525, 7270, 7145,
TO FAIR OF PLANE				6135,6095
10:00-10:30 p.m.	0300-0330	R. Kiev	В	11860, 9780, 9580, 7400, 7245, 6020, 5980
	0000 0055	D. Data	R	11990 9630 9540 7345 5930

15060, 12055, 11650, 9460

11990, 9630, 9540, 7345, 5930

9690 (Tue-Sat)

11935

В

В

C

C

10:00-10:55 p.m.

10:00-10:55 p.m.

10:00-11:00 p.m.

10:00-11:00 p.m.

0300-0355

0300-0355

0300-0400

0300-0400

R. Prague

R. Peking

R. Baghdad

RAE, Argentina

C. C. WHIS MASS		DESCRIPTION OF THE PARTY OF		Programme and the second
10:00-11:00 p.m.	0300-0400	UBC, Uganda	В	15325
10:00-11:00 p.m.	0300-0400		В	7440, 7205, 7195, 7115,
	000000000			7105, 6125, 5940
10:00-11:26 p.m.	0300-0426	R. RSA	В	11900, 9585, 7270, 5980, 4990
10:25-10:30 p.m.	0325-0330	V, of Armenia	В	15180, 12000, 9735 (Sun.,
	0020 0000	7,0,7411101110		Wed, Thu, Sat)
10:30-10:55 p.m.	0330-0355	R, Tirana	В	7300, 6200
10:30-10:55 p.m.	0330-0355	Austrian Radio	C	9770, 6155
10:30-11:00 p.m.	0330-0333	R. Australia	В	
10:30-11:15 p.m.	0330-0400	R. Berlin International	В	17795
10:30-11:45 p.m.	0330-0415	BBC		11970, 11890, 11840
10.30-11.45 p.m.	0330-0445	BBC	Α	9410, 6175, 6120 (to 0430),
10.20 11.50	0220 0450	D. H. b O. b.		5975
10:30-11:50 p.m.	0330-0450	R. Habana Cuba	A	11930, 11725
10:30-12:00 p.m.	0330-0500	AFRTS-Washington	A	11805, 11790, 9700, 6155, 6030
10:30 p.m1:00 a.m.	0330-0600	R. Habana Cuba	A	11760
10:30 p.m2:30 a.m.	0330-0730	R. Moscow	В	9735, 9665, 9635, 9610,
				9580, 7260, 6150, 5905
11:00-11:15 p.m.	0400-0415	R. Japan	В	15105
11:00-11:15 p.m.	0400-0415	R. Budapest	В	15225, 11910, 9833, 9585, 6000
				6080 (Wed & Sat)
11:00-11:30 p.m.	0400-0430	R. Bucharest	C	11940, 11840, 11705, 9690, 9570,
		The same of the same		6155, 5990
11:00-11:30 p.m.	0400-0430	V. of Chile	В	11765
11:00-11:30 p.m.	0400-0430	R. Canada International	A	<b>95</b> 35, 5960
11:00-11:30 p.m.	0400-0430	R. Norway	В	9550, 6015 (Mon only)
11:00-11:55 p.m.	0400-0455	R. Peking	В	15060, 12055, 11650, 9460
11:00-12:00 p.m.	0400-0500	R. Australia	8	17795, 15320
11:30-11:55 p.m.	0430-0455	Austrian R.	C	6015
11:30-12:00 p.m.	0430-0500	Swiss R. International	8	9725, 6045
11:30-12:00 p.m.	0430-0500	R. Sofia	В	9530
11:45 p.m.12:45 a.m.	0445-0545	BBC	A	9510, 6175, 5975 (11860 from 0500)
12:00-12:15 a.m.	0500-0515	Israel R.	В	11655, 9833
12:00-12:15 a.m.	0500-0515	R. Japan	В	15105
12:00-12:30 a,m,	0500-0530	R. Portugal	В	11935, 6025 (Mon -0520)
12:00-1:00 a.m.	0500-0600	AFRTS, Washington	A	11805, 9700, 9685, 6155, 6030
12:00-1:00 a.m.	0500-0600	R. Australia	C	21680, 17890, 17870, 17725, 15240
12:00-2:00 a.m.	0500-0700	HCJB, Ecuador	В	6095, 9560, 11915
12:15-1:15 a.m.	0515-0615	Spanish Foreign R.	В	11880, 9630
12:30·12:50 a.m.	0530-0550	V. of Germany	A	11905, 11785, 9545, 6185,
12.30 12.30 a.m.	0390-0330	V. Of Germany	^	6100, 5960
12:30-1:00 a.m.	0530-0600	V. of Chile	В	11765
12:30-1:00 a.m.	0530-0625	R. Nederland	A	9715, 6165
12:45·1:00 a.m.		UN Redio	A	A III A MATERIA PROPERTY AND A STATE OF THE ANALYSIS OF THE AN
12:45-2:30 a.m.	0545-0600	BBC		9620, 6055 (Tue-Sat)
	0545-0730		В	11955, 11860, 9640, 9510, 7150
12:55-3:35 a.m.	0555-0835	V. of Nigeria	В	15120, 11770, 7255
1:00-1:15 a.m.	0600-0615	R. Japan	8	15105
1:00-1:30 a.m. 1:00-2:00 a.m.	0600-0630	R. Norway	В	9645 (Mon only)
	0600-0700	RAE, Argentina	C	11755, 9690, 6120 (Tue-Sat only)
1:00-2:00 a.m.	0600-0700	AFRTS-Washington	Α	11805, 9700, 9685, 6155,
1.00.2.00	0000 0700	D DCA		6095, 6030
1:00-2:00 a.m.	0600-0700	R. RSA	C	17780, 15220
1:00-4:15 a.m.	0600-0915	R. Australia	В	15320
1:15-1:30 a.m.	0615-0630	R. Canada International	В	11825, 11735, 9730, 9655,
00000	0005		124	6140 (Mon-Fri)
1:25-3:55 a.m.	0625-0855	V. of Malaysia	C	15295, 12350, 9750
1:30-2:00 a.m.	0630-0700	R. Korea	C	9640
1:30-3:00 a,m.	0630-0800	R. Habana Cuba	Α	9525
1:45-2:00 a.m.	0645-0700	R. Canada International	8	11825, 11735, 9730, 9655,
			Jan 180	6140 (Mon-Fri)
2:00-2:15 a.m.	0700-0715	R. Japan	В	15105
2:00-4:00 a.m.	0700-0900	R. Australia	В	11740, 9570
2:00-7:00 a.m.	0700-1200	AFRTS-Washington	Α	9700, 9685, 6155, 6095, 6030
2:07-2:15 a.m.	0707-0715	UN Radio	A	6135, 6055 (Tue-Sat)
2:30-2:45 a.m.	0730-0745	UN Radio	Α	6135, 6055 (Tue-Sat)
2:30-3:25 a.m.	0730-0825	R. Nederland	В	9770, 9715
30-3.23 d.IR.				
2:30-4:00 a.m.	0730-0900	BBC	В	11955, 9640, 9510, 7150
		BBC R. Japan	B B	11955, 9640, 9510, 7150 9505

### Explanatory Notes.

- 1. Times in first column are EST. For AST, add 1 hour. CST, subtract 1 hour. MST, subtract 2 hours. PST, subtract 3 hours. Days of week are in GMT.
- 2. Quality. A-strong signal and very reliable reception. B-regular reception. C-occasional reception under favorable conditions. D-rarely audible. These ratings are for locations in the central USA. European and African stations are in general, more reliably received in eastern North America. Asian and Pacific stations are more reliably received in western North American stations are received well except in areas too close to the transmitter site.
- 3. The information in this listing is correct to press time. However, frequencies and schedules are constantly changing. Listen to "DX Digest" at 1800, 1900 to Europe, 2000, 0100, 0200, 0300, 0400 on Sunday and 1900 Wednesday to Africa on R. Canada International for late changes.
- 4. R.-Radio; V.-Voice



# YOU'RE READING POPULAR ELECTRONICS.

That already says a lot about you. That you're fascinated by the diversity of electronics.

Everything from microcomputers to audio, from construction projects to ham radio. Who knows what area of electronics will catch your interest next? That's why you read P.E. To keep in touch with all that's new and best in the many worlds of consumer electronics.

### **Popular Electronics**

World's largest-selling electronics magazine

### **Operation Assist**

II — you need information on outdated or rare equipment—a schematic, parts list, etc.—another reader might be able to assist. Simply send a postcard to Operation Assist. Popular Electronics. 1 Park Ave. New York, NY 10016. For those who can help readers, please respond directly to them. They'll appreciate it. (Only those items regarding equipment not available from normal sources are published.)

Concertone 727 tape recorder. Schematic or voltage chart. Clarence Lundy, Space 6, 1251 E. Lugonia Ave., Redlands, CA 92373.

Telequipment type D43 oscilloscope. Serial #72182. Aiwa TP-1001 tape recorder. Any available information. C. Bloch. Springhill Farm, Hillsdale, NY 12529. Mercury model 201 tube type tester. Tube chart and schematic. Ken Layton, 1941½ E. State, Apt. 8C, Olympia, WA 98506.

Atwater Kent model E radio. Schematic and owner's manual. Mike Bodner, 4073 Millstream Dr., Murrysville, PA 15668.

Pianola SR-850 AM-FM stereo auto radio. Schematic and any information. E.E. Leibert, Rt. 4, Box 70, Walla Walla, WA 99362

Crownscriber model CDM-10 cassette tape recorder dictating machine. Schematic and parts source. Gar Miller, 114 Bradwell Rd., Barrington, IL 60010.

Knight transistor stereo amplifier model KG-870. Schematic. George Martin, 45-57 167 St., Flushing, NY 11358.

National Electronics HRO 500 receiver. Need maintenance manual and schematics. A Giroux, 555-66-8776, HHT 2d ACR APO. NY 09093.

**Tektronix** oscilloscope model 545 wlth type CA plug in. Calibration manual, Bill Heronemus, 138 Franklin Ave., Lewes, DE 19958.

Supreme Instruments model 599 tube tester. Schematic and manual. William Groskurth, Box 1244, Terminal A, Toronto, Ontario, Canada, M5W 1G7.

**Hallicrafters** S 40B receiver. Operation manual and schematic. Stanley V. Ryba, 2954 Trimble Paducah, KY 42001.

Action Labs CB transcelver type TCV-271-3. Schematic or any available information. Danny Degraff, 20 Birch St., Everett. MA 02149.

Knight KG-690 signal tracer. Schematic, operating manual. Richard Roggeveen, 5569 Dunsburry Ct., San Jose, CA 95123.

**Dumont** Labs type 322A oscilloscope. Schematic. Dennis Smith, 19502 Bowers Dr. Topanga, CA 90290.

**Sylvania** type 132 oscilloscope. Operation and service manual. Jerry Eckard, 2412 129th Ave., Southeast, Bellevue, WA 98005.

Source Industries, Inc. electrograph 201 dual channel strip chart recorder. Schematic and instruction manual. P. Kalcich, Box 244, El Dorado, AK 71730.

Precision E-200 signal generator. Manual and schemallc. BIII Hocutt, 926 S. Shades Crest Rd., Bessemer, At. 35020.

Kenwood model 1100. Schematic and user's manual. Greg Wright 3318 Emerald Isle Dr., Glendale, CA 91206.

Sanborn Electronic Switch model 179-100. Schematics, parts list, service manual. Michael Ames, Dept. D&EA, 214 Van Rensselaer Hall, Ilhaca, NY 14853.

Knight r-f signal generator. Schematic and construction manual with parts flst. David Kisner, 601 E. 12th, Hays, KS 67601.

Zenith model 4K035 foour-tube radio. Schematic and operator's manual. Daniel Bevine, 506 South 8th St., Galesville, WI 54630.

**Triumph** model 830 oscilloscope. Schematics or any information, R. Rockwell, 2 Forest Rd., Burlington, MA 01803.

Knight kit model KG 988A stereo receiver, Schematic and parts list. Ken Bryant, 97 Williamsburg Dr., Monroe, CT 06468.

**Heathkit** oscilloscope model OL-1. Schematic. Robert Dole, Route 1, Alemna, KS 67622.

Non-Linear Systems X-2 digital multimeter. Circuit board needed. Joaquin Araujo, Box 384, San Antonio, TX 78292.

Allied Knight model KG-50. Schematic needed. Joseph Szomolyai, 15418 Collins, Romulus, MI 48174.

Signal Corp. tube tester I-77-B with adapter TTA-2B. Need updated tube charts. J. Stiles, 1420 Sunset Dr., Fairborn, OH 45324.

Crosly model 1318 (T 316). Schematic needed. Jerry Unger, RR 1, Box 537, Buchanan, MI 49107.

National high frequency receiver type NC-200. Owners/ operation manual, schematic, parts list and any other information. George Patchan, 3338 Slade Ct., Falls Church, VA 22042.

Cubic Corp. model V-45 voltmeter. Operating instructions, repair manual and schematic. Henry Heintz, 15939 Norborne, Redford, MI 48239.

Allied Radio Knight amateur transmitter model T-60. Operation and assembly manual. John Ross, Oakledge Rd., Brunswick, ME 04011.

**Tennelec** monitor, memoryscan model MS-I, Schematic and alignment procedure. Thomas R. Cannon, 7 Wistar St., Claymont, DE 19703.

Heathkit HW-2021 2-meter transcelver. Schematic diagram and parts list. Mark Canavan, 163 Thoms Cr., New Market, Ontario, Canada, L3Y-IC9.

Hallicrafters SX 110 receiver. Schematic and manual. Gary Lutes. Box 94, Beattyville, KY 41311.

Paco model S-55 oscilloscope. Need power transformer #P18-183. George Chamberlin, 2139 Penna Ave., East Liverpool. OH 43920

Clough-Brengle model 105 oscilloscope. Manual and schematic. Edna Farkas, 651 Sanford Ave., Akron, OH 44305.



control functions. Yet it's just \$249.00.
Easy to buy. And easy to program, thanks to its unique, easy-to-use interpretive language. You get a complete how-to book including programs for 20 games: fun, challenging, and ready to load and record

### Simple but powerful.

on your cassette.

Built around an RCA COSMAC microprocessor, the VIP is a complete computer system that can grow with you. It has 2K of RAM, expandable on-board to 4K. Plus a ROM monitor, audio tone output to a

Soon RCA will offer options for color graphics and 256 tone sound generation. An optional auxiliary keyboard will open up an exciting world of two-player games.

### Take the first step now.

Check your local computer store or electronics distributor for the VIP. Or contact RCA VIP Marketing, New Holland Avenue, Lancaster, PA 17604. Phone (717) 291-5848.

\*Suggested retail price. Does not Include video monitor or cassette recorder.

The fun way into computers.

RGA

# Popular Electronics®

### INDEX VOLUMES 13 AND 14 **JANUARY TO DECEMBER 1978**

AUDIO	Mo./Pg.
Amplifier Measurement, A New IHF Standard for	
(Feldman)	. Sept. 54
AM Stereo—Soon on the Air? (De Angelo)	Dec. 59
Audio Amplifier Classes (Hirsch)	. Sept. 26
Audio "Click" and "Pop" Suppressers,	N: 04
Comparing (Hirsch) Cartridge Loading and Preamplifier Interaction	Nov. 64
(Hirsch)	July 24
Cassette Recorder Tape Compatibility	odiy 24
(Hirsch)	Aug. 24
Cassette Tape Formats, The New Micro/Mini	
(Berger)	Feb. 58
DC-Coupled Speakers, Protection for	
(Cogswell)	
Dolby FM Broadcasting (Hirsch)	
Electric Guitar or Bass, Add Fuzz to	200. 24
(Barbarello)	. June 44
Electronic Music Synthesizers Work, How	
(Simonton)	
Fidelity—or Believability (Hirsch)	
Hi-Fi Equipment, What's New In (Berger) Hi-Fi Sound in Any Auto, How to Get	May 49
(Sutheim)	July 44
Hi-Fi Television Sound, Now You Can	outy 44
Enjoy (Marks)	Sept. 72
How FM Tuners Work!, Part 2 (Hirsch)	
Loudness Control—Boon or Bane? (Hirsch)	Jan. 24
Loudspeaker Efficiency and Amplifier Power	1400
(Hirsch) Metal Cassette Tape Debuts (Burawa)	May 20 Sept 73
Microprocessors in Audio Components	Обра. 73
(Hirsch)	. Nov. 22
Multitrack Tape Recording, A Practical Guide to	
(Barbarello)	. Mar. 66
Power Race—When Will it End?, The (Hirsch)	A == 00
Selectable I-F Bandwidth in an FM Tuner,	Apr. 22
How Necessary is (Hirsch)	. June 30
Speaker Specification Guide	
Speaker Systems, Focus on (Berger)	. June 56
Spectrum Analyzer in Hi-Fi Measurements (Hirsch)	Inn. 40
Stereo Blend Control, Build a (Miller)	
Stereo FM Tuner Buying Directory (Berger)	
Stereo Roto-Blender, Build a (Johnson)	
Super Audio Filter, Build a (Faulkner)	Sept. 74
Turntable Drive Systems (Hirsch)	Sept. 74 . Feb. 21
Turntable Drive Systems (Hirsch)	Sept. 74 . Feb. 21
Turntable Drive Systems (Hirsch)	Sept. 74 Feb. 21 Nov. 106
Turntable Drive Systems (Hirsch)	Sept. 74 Feb. 21 Nov. 106
Turntable Drive Systems (Hirsch)	Sept. 74 Feb. 21 Nov. 106
Turntable Drive Systems (Hirsch)	Sept. 74 Feb. 21 Nov. 106
Turntable Drive Systems (Hirsch) Unity Gain Indicator, Build a (Barbarello) What is the Best (Tuner, Amplifier, Etc.)? (Hirsch)  COMMUNICATIONS  Amateur Code Exams, Secrets of the New (Helms)	Sept. 74 Feb. 21 Nov. 106 Oct. 30
Turntable Drive Systems (Hirsch) Unity Gain Indicator, Build a (Barbarello) What is the Best (Tuner, Amplifier, Etc.)? (Hirsch)  COMMUNICATIONS  Amateur Code Exams, Secrets of the New (Helms) Broadcasts (SW) in English to North America	Sept. 74 . Feb. 21 Nov. 106 Oct. 30
Turntable Drive Systems (Hirsch) Unity Gain Indicator, Build a (Barbarello) What is the Best (Tuner, Amplifier, Etc.)? (Hirsch)  COMMUNICATIONS  Amateur Code Exams, Secrets of the New (Helms) Broadcasts (SW) in English to North America SeptOct. 1978 (Hauser)	Sept. 74 . Feb. 21 Nov. 106 Oct. 30 Oct. 56 Oct. 95
Turntable Drive Systems (Hirsch) Unity Gain Indicator, Build a (Barbarello) What is the Best (Tuner, Amplifier, Etc.)? (Hirsch)  COMMUNICATIONS  Amateur Code Exams, Secrets of the New (Helms)  Broadcasts (SW) in English to North America SeptOct. 1978 (Hauser) CB Antenna, Choosing a Mobile (McVeigh)	Sept. 74 . Feb. 21 Nov. 106 Oct. 30 Oct. 56 Oct. 95 Apr. 69
Turntable Drive Systems (Hirsch) Unity Gain Indicator, Build a (Barbarello) What is the Best (Tuner, Amplifier, Etc.)? (Hirsch)  COMMUNICATIONS  Amateur Code Exams, Secrets of the New (Helms) Broadcasts (SW) in English to North America SeptOct. 1978 (Hauser) CB Antenna, Choosing a Mobile (McVeigh) CB Today and Where It's Going	Sept. 74 . Feb. 21 Nov. 106 Oct. 30 Oct. 56 Oct. 95 Apr. 69
Turntable Drive Systems (Hirsch) Unity Gain Indicator, Build a (Barbarello) What is the Best (Tuner, Amplifier, Etc.)? (Hirsch)  COMMUNICATIONS  Amateur Code Exams, Secrets of the New (Helms) Broadcasts (SW) in English to North America SeptOct. 1978 (Hauser) CB Antenna, Choosing a Mobile (McVeigh) CB Transceivers and Antennas, How to	Sept. 74 . Feb. 21 Nov. 106 . Oct. 30 . Oct. 56 . Oct. 95 . Apr. 69
Turntable Drive Systems (Hirsch) Unity Gain Indicator, Build a (Barbarello) What is the Best (Tuner, Amplifier, Etc.)? (Hirsch)  COMMUNICATIONS  Amateur Code Exams, Secrets of the New (Helms) Broadcasts (SW) in English to North America SeptOct. 1978 (Hauser) CB Antenna, Choosing a Mobile (McVeigh) CB Today and Where It's Going	Sept. 74 . Feb. 21 Nov. 106 . Oct. 30 . Oct. 56 . Oct. 95 . Apr. 69
Turntable Drive Systems (Hirsch) Unity Gain Indicator, Build a (Barbarello) What is the Best (Tuner, Amplifier, Etc.)? (Hirsch)  COMMUNICATIONS  Amateur Code Exams, Secrets of the New (Helms) Broadcasts (SW) in English to North America SeptOct. 1978 (Hauser) CB Antenna, Choosing a Mobile (McVeigh) CB Today and Where It's Going CB Transceivers and Antennas, How to Install Mobile (Berger) English-Language Shortwave Broadcasts for Mar. & Apr. (Wood)	Sept. 74 . Feb. 21 Nov. 106 Oct. 30 Oct. 56 Oct. 56 Apr. 69 Apr. 63
Turntable Drive Systems (Hirsch). Unity Gain Indicator, Build a (Barbarello). What is the Best (Tuner, Amplifier, Etc.)? (Hirsch).  COMMUNICATIONS  Amateur Code Exams, Secrets of the New (Helms). Broadcasts (SW) in English to North America SeptOct. 1978 (Hauser). CB Antenna, Choosing a Mobile (McVeigh). CB Today and Where It's Going. CB Transceivers and Antennas, How to Install Mobile (Berger). English-Language Shortwave Broadcasts for Mar. & Apr. (Wood). English-Language Shortwave Broadcasts	Sept. 74 . Feb. 21 Nov. 106 Oct. 30 Oct. 56 Oct. 56 Oct. 95 Apr. 69 Apr. 63 Apr. 73
Turntable Drive Systems (Hirsch) Unity Gain Indicator, Build a (Barbarello) What is the Best (Tuner, Amplifier, Etc.)? (Hirsch)  COMMUNICATIONS  Amateur Code Exams, Secrets of the New (Helms) Broadcasts (SW) in English to North America SeptOct. 1978 (Hauser) CB Antenna, Choosing a Mobile (McVeigh) CB Today and Where It's Going CB Transceivers and Antennas, How to Install Mobile (Berger) English-Language Shortwave Broadcasts for Mar. & Apr. (Wood) English-Language Shortwave Broadcasts for Mar through Aug. (Wood)	Sept. 74 . Feb. 21 Nov. 106 Oct. 30 Oct. 56 Oct. 56 Oct. 95 Apr. 69 Apr. 63 Apr. 73
Turntable Drive Systems (Hirsch) Unity Gain Indicator, Build a (Barbarello) What is the Best (Tuner, Amplifier, Etc.)? (Hirsch)  COMMUNICATIONS  Amateur Code Exams, Secrets of the New (Helms) Broadcasts (SW) in English to North America SeptOct. 1978 (Hauser) CB Antenna, Choosing a Mobile (McVeigh) CB Today and Where It's Going CB Transceivers and Antennas, How to Install Mobile (Berger) English-Language Shortwave Broadcasts for Mar. & Apr. (Wood) English-Language Shortwave Broadcasts for May through Aug. (Wood) Loop Antenna Extends AM Radio Reception,	Sept. 74 . Feb. 21 Nov. 106 Oct. 56 Oct. 56 Oct. 95 Apr. 69 Apr. 63 Apr. 73 Mar. 100 May 91
Turntable Drive Systems (Hirsch) Unity Gain Indicator, Build a (Barbarello) What is the Best (Tuner, Amplifier, Etc.)? (Hirsch)  COMMUNICATIONS  Amateur Code Exams, Secrets of the New (Helms) Broadcasts (SW) in English to North America SeptOct. 1978 (Hauser) CB Antenna, Choosing a Mobile (McVeigh) CB Today and Where It's Going CB Transceivers and Antennas, How to Install Mobile (Berger) English-Language Shortwave Broadcasts for Mar. & Apr. (Wood) English-Language Shortwave Broadcasts for Mar through Aug. (Wood)	Sept. 74 . Feb. 21 Nov. 106 Oct. 56 Oct. 56 Oct. 95 Apr. 69 Apr. 63 Apr. 73 Mar. 100 May 91
Turntable Drive Systems (Hirsch). Unity Gain Indicator, Build a (Barbarello). What is the Best (Tuner, Amplifier, Etc.)? (Hirsch).  COMMUNICATIONS  Amateur Code Exams, Secrets of the New (Helms). Broadcasts (SW) in English to North America SeptOct. 1978 (Hauser). CB Antenna, Choosing a Mobile (McVeigh). CB Today and Where It's Going. CB Transceivers and Antennas, How to Install Mobile (Berger). English-Language Shortwave Broadcasts for Mar. & Apr. (Wood). English-Language Shortwave Broadcasts for May through Aug. (Wood). Loop Antenna Extends AM Radio Reception, Low-Cost (Kohl). Oscar: Communications Satellites for Everyone (Helms).	Sept. 74 . Feb. 21 Nov. 106 Oct. 30 Oct. 56 Oct. 95 Apr. 69 Apr. 63 Apr. 73 Mar. 100 May 91 July 59
Turntable Drive Systems (Hirsch) Unity Gain Indicator, Build a (Barbarello) What is the Best (Tuner, Amplifier, Etc.)? (Hirsch)  COMMUNICATIONS  Amateur Code Exams, Secrets of the New (Helms) Broadcasts (SW) in English to North America SeptOct. 1978 (Hauser) CB Antenna, Choosing a Mobile (McVeigh) CB Today and Where It's Going CB Transceivers and Antennas, How to Install Mobile (Berger) English-Language Shortwave Broadcasts for Mar. & Apr. (Wood) English-Language Shortwave Broadcasts for May through Aug. (Wood) Loop Antenna Extends AM Radio Reception, Low-Cost (Kohl) Oscar: Communications Satellites for Everyone	Sept. 74 . Feb. 21 Nov. 106 Oct. 30 Oct. 56 Oct. 95 Apr. 69 Apr. 63 Apr. 73 Mar. 100 May 91 July 59 . Feb. 60

	Mo./Pg.
Personal Microwave Communications System— The Mini-Wave, Part 2 (Cooper & Richey)	Nov. 71
Shortwave Broadcasts in English to N. America, Nov. 1978 to March 1979 (Hauser)	
Shortwave DX "Catches" from Africa (Helms)	
Transceivers, Buyers Guide to Super Mobile (Berger)	Apr. 64
COMPUTERS	
Cassette Control System for Computers, A	
(Mangieri)	
Computer Music Box Peripheral (Smaha) Chess Game, Build a Computer-vs-You (Green)	. Apr. 60 Dec. 49
Computer Remote Control, Part 2, Using Existing	
House Wiring for (Sokol, Muhonen, Miller)	Jan. 60
Computer Remote Control, Part 3, Using Existing House Wiring for (Sokol, Muhonen, Miller)	Feb. 74
Computers for Small-Business Applications.	
Personal (Isaacson) "Corona" 256-Color Peripheral (Lowenson,	Aug. 53
Marsh, Spann)	Nov. 92
Data Processing Quiz (Balin)	Nov. 70
Diskettes, How to Care for (Solomon)	lov. 104
(McCormick)	Nov. 98
Elf Microcomputer, How to Upgrade a Basic	
(McCormick)	
Eprom Programmer, Low-Cost, Part 1 (Vincent)	Feb. 41
Eprom Programmer, Low-Cost, Part 2 (Vincent)	Mar. 55
"Explorer" 8085-Based Microcomputer, The (Meyer)	Nov. 87
Logic Arrays, Experiments with Programmable	
(Lunt)	
Part 1 Part 2	
Part 3	May 56
Part 4	
16-Bit Vs. 8-Bit Microprocessor (Letwin	•
& Miller)	ov. 101
CONSTRUCTION	
Active Power "R" Box, Build an (Beene)	
Audio Alarm Backs Up Car Warning Lights or Meters (Nelson)	
Capacitance Meter, Build an Autoranging	
Digital (Dage)	
(Mangieri)	
Out of Tune Correction	Mar. 10
Chess Game, Build A Computer-vs-You (Green)	Dec. 49
Circular Sweep, Experimenting with (Kirschman)	Mar. 41
"Compressor Guard," Protect Your Air - Conditioner with a (Fermoyle)	June 41
Computer Music Box Peripheral (Smaha)	
Computer Remote Control, Part 2, Using Existing House Wiring for (Sokol, Muhonen, Miller)	Jan &
Computer Remote Control, Part 3, Using Existing	
House Wiring for (Sokol, Muhonen, Miller)	Feb. 74
Digital Clock, Add a "Tick-Tock" to Your (Kraengel)	Nov. 81
Digital Darkroom Timer, Build a (Robbins)	Aug. 47
Disco Preamp/Mixer, Build a (Roberts) S Dot/Bar Generator A Low-Cost (Penny) S	
Con Dai Generator A Lon-Cost (Ferrity)	лэрс. 70

Mo./Pg.
Electric Guitar or Bass, Add Fuzz to
(Barbarello) June 44
Electronic Voltage Regulator for Your Car,
Build an (Cheairs)
Out of Tune Correction Oct. 8
Elf Computer, A Tic-Tac-Toe Game for Your
(McCormick)
Energy Leak Detector Reveals Home Heat
and Cooling Losses (Tenny) Oct. 59
Elf II, Expanding the (Meyer) Mar. 62
Out of Tune Correction June 12
Out of Tune CorrectionJuly 6
Eprom Programmer, Low-Cost, Part 1
(Vincent) Feb. 41
Eprom Programmer, Low-Cost, Part 2
(Vincent) Mar. 55
Fail-Safe Timer, Build a (Lefkowitz) May 65
Out of Tune Correction Oct. 8
Infrared Intrusion System, An (Olson) Dec. 66
Keyboard Conversion Circuit, Build a
(Martin) Oct. 74
LED Projects, Four Easy-to-Build (Wilkins)
Loop Antenna Extends AM Radio Reception.
Low-Cost (Kohl)
Magnetometers for Investigating UFO's
and Other Magnetic Phenomena (Lawrence) May 41
Model Railroad with Audio Tape, Control Your
(Bostwick) Nov. 83
Oscilloscope, How to Add Triggered Sweep to an
(Goodpasture)
Personal Microwave Communications System—
The Mini-Wave, Part 1 (Cooper & Richey) Oct. 42
Personal Microwave Communications System—
The Mni-Wave, Part 2 (Cooper & Richey) Nov. 71
Phototachometer, Build a Digital (Sikonowiz) Mar, 47
Portable Alarm for Single Entries, A
(Hollabaugh) Dec. 69
Power Supplies, How to Design and Build, Part 1
(Carr)
Out of Tune Correction
Power Supplies, How to Design and Build, Part 2
(Carr) May 61
Security Focus: Two Electronic Systems to
Protect You and Your Property Dec. 66
Stereo Blend Control, Build a (Miller) Feb. 55
Stereo Roto-Blender, Build a (Johnson) Oct. 66
Super Audio Filter, Build a (Faulkner) Sept. 74
SWR Tester, Build a Low-Cost (Lewart) June 46
Ultrasonic Detector, Listen to a New World
of Sounds with (Dance)
Unity Gain Indicator, Build a (Barbarello) Nov. 106
DEPARTMENTS AND COLUMNS

DEPARTMENTS AND CO	LUMNS
Amateur (Radio (Thurber)	
The Ideal Novice Ham Shack	Feb. 9
Getting It Together as a Novice	June 10
The Antenna-Getting Out the Signal	
Keys, Keyers, and Other Accessories	
CB Scene (Garcia)	
Automatic Transmitter Identification	Jan. 8
Handling Radio-Frequency Interference	
Inside a Sideband Club	
Computer Bits (Chamberlin)	,
Bus Systems	Jan. 7
Microcomputer Memory	Mar. 9
Microcomputer Input/Output	
Computer Arithmetic	
Computer Arithmetic-Multiply and Divide	Sept. 10
Computer Arithmetic-Floating Point	Nov. 12
Computer Bits (Solomon)	
Music Generators and Other Items	Feb. 9:
High Resolution Graphics	Apr. 10
Computers to Aid the Handicapped	June 11
Direct-Wire Remote Control	Aug. 8
Another Graphics System	Oct. 9
Enhanced Graphics	Dec. 9
DX Listening (Hauser)	
Single Sideband Broadcasting	
Non-English Broadcasts to North America	
Current News and Future Plans	Aug. 8
Changes with the Sunspots	
Radio Clarin	Nov. 119
Editorial (Salsberg)	
Electronics and the Handicapped	
The Sound Recording Centennial	
Who Are You?	
Electronics at Winter CES	
Big Brother In Electronics	
The Perfect Speaker Quest	
The Electronic Curse!	
The Light Traveller	Aug. 4
The Software Rights Dilemma	Sept. 4
The Standards Muddle	Oct. 4
POPULAR ELECTRONICS at the	
White House	
FCC Stomps on R-F Modulators	Dec. 4
Experimenter's Comer (Mims)	
Read/Write Memories (RAMs), Part 2	
The Schmitt Trigger	Feb. 82

		Mo./F	g.
	Three-State Logic		
	The Monostable Multivibrator		
	The Voltage Multiplier  Digital to Analog Converters, Part 1	June s	18
	Digital to Analog Converters, Part 1	July	52
	Applicatio Analog Converters, Part 2	Aug. /	6
	Analog to Digital Converters, Part 1	Sept. §	12
	Analog to Digital Converters, Part 2	Oct. 8	32
	The 74150 Multiplexer	lov. 11	12
	The 74154 Demultiplexer	Dec. 8	34
3	olid State (Garner)		
	"For I Dipt into the Future"		
	The Microwave Challenge	Feb. 7	8
	Digital Meter Circuits	Mar. 7	6
	The Light Connection	may	96
	Motor Control Circuits		
	Crossing the Bridge	July 7	2
	On the Light Path		
	Solid (State) Security		
	Chirp, Jangle, Woosh, Boom!		
٥,	Holiday Projectstereo Scene (Hodges)	Dec. /	8
3	The Direct-to-Disc Revolution (?)	1 4	
	The Digital Countdown and Other	Jan. 1	6
	Timely Matters	F-6 4	
	The Furor Over (Gulpi) Cables		
	With the High Rollers in Vegas	Apr. 1	4
	For the Record		
	For the Record—II		
	RFI and Other Matters		
	"Your Show of Shows"		
	Under the Big Top		
	New Maps of Sound		
	So You Want to Build A Speaker	Uec. 1	4

### **FEATURES AND TUTORIALS**

Acceptance Could Educate Council and Automatical Counc	
Amateur Code Exams, Secrets of the New (Helms) Oct. 5	6
Amplifier Measurement, A New IHF	
Standard for (Feldman) Sept. 5	
AM Stereo—Soon on the Air? (DeAngelo) Dec. 5	9
Audio Amplifier Classes (Hirsch) Sept. 2	6
Audio "Click" and "Pop" Suppressers,	
Comparing (Hirsch) Nov. 6	4
Broadcasts (SW) in English to North America,	
SeptOct. 1978 (Hauser) Oct. 9	5
Cartridge Loading and Preamplifier Interaction	
(Hirsch) July 2	4
Cassette Recorder Tape Compatibility	
(Hirsch) Aug. 2	4
Cassette Tape Formats, the New Micro/Mini	
(Berger) Feb. 5	8
CB Antenna, Choosing a Mobile (McVeigh) Apr. 6	9
CB Today and Where It's Going Apr. 6	3
CB Transceivers and Antennas, How to	
Install Mobile (Berger) Apr. 7	3
CB Transceivers, Buyers Guide to Super Mobile	
(Berger) Apr. 6	4
Circuits for Worst-Case Performance, Designing	
(Cheairs) Oct. 6	2
Computers for Small-Business Applications,	
Personal (Isaacson)	3
"Corona" 256-Color Peripheral (Lowenson,	
Marsh, & Spann) Nov. 9	
Data Processing Quiz (Balin)	0
DC-Coupled Speakers, Protection for	
(Cogswell) Sept. 7	5
Digital Logic Probes, Clips & Pulsars.	
A Basic Guide to (Hallmark) Nov. 5	3
Diskettes, How to Care for (Solomon) Nov. 10	4
Dolby FM Broadcasting (Hirsch) Dec. 2	
Electronic Games, 1978 (Jensen)	3
Electronic Music Synthesizers Work, How	
(Simonton)	
Electronics IQ Quiz/Balin Dec. 69	5
Elf Microcomputer, How to Upgrade a Basic	_
(McCormick)	Þ
for Mar. & Apr. (Wood) Mar. 10	_
English-Language Shortwave Broadcasts	U
for May through Aug. (Wood) May 9	
"Explorer" 8085-Based Microcomputer, The	١
(Meyer) Nov. 8	7
Fidelity—or Believability (Hirsch)	, e
Hi-Fi Equipment, What's New In (Berger)	
Hi-Fi Sound in Any Auto, How to Get (Sutherim) July 4	
Hi-Fi Television Sound, Now You Can Enjoy	*
(Marks)Sept. 72	2
Holiday Season Electronic Gifts PE Editors	-
Wish They'd Receive Dec. 74	d
How FM Tuners Work! Part 2 (Hirsch) Jan. 50	
Interface Panel and End Test-Lead Clutter, Use an	_
(Shaw) Sept. 80	D
Keypad The Verentile (Penned)	<u> </u>

Out of Tune Correction ...... Nov. 6

	Mo./Pg.
Logic Arrays, Experimenting with	
Programmable (Lunt)	June 88
Loudness Control—Boon or Bane?	. 00114 00
(Hirsch)	Jan. 24
Loudspeaker Efficiency and Amplifier Power	
(Hirsch)	May 26
Measure the Resistance of Hot Elements,	-
How to (Sydnor)	Oct. 68
Metal Cassette Tape Debuts (Burawa)	. Sept. 73
Microprocessor Microcourse (Mims)	
Part 1	
Part 2	
Part 3	
Part 4	
Part 5 Microprocessors in Audio Components	July 67
(Hirsch)	New 22
Multitrack Tape Recording, A Practical Guide to	1404. 22
(Barbarello)	Mar 66
Oscar: Communications Satellites for Everyone	v.a 00
(Helms)	Feb. 60
PC Boards from a Schematic, How to Design	
(Barbarello)	Sept. 50
Printed PC Patterns with No Camera or	
Chemicals, Now: Transfer (Fisher)	Feb. 46
Power Race—When Will It End?, The	
(Hirsch)	Apr. 22
Power Supplies, How to Design and Build, Part 1	
(Carr)	
Out of Tune Correction	July 6
(Carr)	May 61
Selectable I-F Bandwidth in an FM Tuner.	IVIAN OI
How Necessary Is (Hirsch)	June 30
Shortwave Broadcasts in English to N. America.	. 00.10 00
Nov. 1978 to March 1979	Dec. 94
Shortwave DX "Catches" from Africa (Helms)	July 60
16-Bit Vs. 8-Bit Microprocessor (Letwin	
& Miller)	Nov. 101
Solid State Components Chart	
Speaker Specification Guide	
Speaker Systems, Focus on (Berger)	. June 56
Spectrum Analyzer in Hi-Fi Measurements	
(Hirsch)	
Stereo FM Tuner Buying Directory (Berger)	
Video Cassette Recorders: A Rising Home	200. 21
Entertainment Star! (Buchsbaum)	Aug. 20
What is the Best (Tuner, Amplifier, Etc.)	. Aug. 03
(Hiroch)	0-4-20

### **PRODUCT TEST REPORTS**

(Hirsch)

PRODUCT TEST REPURTS
Acoustic Research Model AR-9 Speaker
System Oct. 36
8 & K Precision Model 1820 Universal Counter Mar. 87
Crown DL2 Digilogic Control Center Dec. 42
Dahlquist Model DQ-1W Low-Bass Module Mar. 33
dbx Model 128 Dynamic Range Enhancer Jan. 31
Dual Model C 819 Cassette Deck Dec. 38
Dynaco Stereo 416 Power Amplifier May 36
E.F. Johnson Viking 4360 Remote-Control
Mobile AM CB Transceiver
Electro-Voice Interface: B Series II
Speaker System Sept. 36
Fisher Model CR-4025 Cassette Deck June 34
Garrard Model GT 25 Automatic Record Player Feb. 27
Hafler Model DH-101 Stereo Preamplifier
Harman-Kardon Model 730 AM Stereo Receiver Apr. 24
Hazeltine Model 1500 Computer Terminal Apr. 93
Heathkit Model HW-2036 2-Meter Transceiver May 79
Infinity Model Qb Speaker System
J.I.L. Minicom SX-100 Scanning Monitor
ReceiverNov_118
JBL Model L110 Bookshelf Speaker System May 27
JVC Model JT-V77 AM/FM Stereo Tuner Oct. 32
JVC Model P-3030 Stereo Preamplifier Mar. 31
Kenwood KX-1030 Cassette Deck Aug. 30
Lafayette Model LR-120Db AM/FM Stereo Receiver
Luxman Model R-1120 AM/FM Stereo
ReceiverNov. 33 Motorola CM-550 Mobile AM/SSB CB
Transceiver Aug. 78
Nikko Gamma I Stereo FM Tuner June 32
Optonica Model RT-3535 Stereo
Cassette DeckJan. 29
Panasonic RF-2800 5-Band Portable Communication Receiver Sept. 100
Communication Receiver Sept. 100
Philips Model AH673 AM/Stereo FM Tuner May 33
Pioneer GX-5050 Car Stereo FM/AM
Receiver Aug. 35
Pioneer Model CT-F900 Stereo Cassette Deck Nov. 24
Realistic Optimus-10 Speaker System Aug. 33
Sansui Model AV-717 Integrated Amplifier Feb. 29
SBE Key/Com 1000 Mobile AM CB

	Mo./Pg
Transceiver	Mar. 88
Sencore Model CB 41 Automatic CB	
Performance Tester	May 78
Sencore Model DVM37 Digital Multimeter	
Sencore Model TF 46 Transistor/FET Tester	Oct. 86
Sharp Model RT-3388 Cassette Deck	
Sherwood Micro/CPU 100 FM Tuner	
Shure Model V15 Type IV Stereo Phono	
Cartridge	lune 37
Shure SME-3009 Series III Tonearm	
Signet Model TK7E Stereo Phono Cartridge	
Sony Model ICB-1020 Portable CB	
Transceiver	July 84
Sony Model PS-X5 Tumtable	
Sony Model TA-N88 Basic Power Amplifier	
Superscope Aircommand AM CB	Oopi. Jz
Transceiver	Anr Q1
Technics Model SL-1500MK2 Direct-Drive	Apr. 91
Turntable System	lulu aa
Ten-Tec Century/21 Ham CW Transceiver	
Tram Model D62 AM/SSB Mobile CB	୮00. 00
Transceiver	
Wharfedale Model E50 Speaker System	Apr. 33
Yamaha Model CR-2020 AM/Stereo FM	
Receiver	Jan. 26

### TEST EQUIPMENT AND TV SERVICING

Capacitance Meter, Build an Autoranging Digital (Dage) Digital Logic Probes, Clips & Pulsars,	Feb. 48
A Basic Guide to (Hallmark)	Nov. 53
Dot/Bar Generator, A Low-Cost (Penny)	Sept. 78
Interface Panel and End Test-Lead Clutter,	
Use an (Shaw)	Sept. 80
Measure the Resistance of Hot Elements,	
How to (Sydnor)	Oct. 68
Oscilloscope, How to Add Triggered Sweep to an	
(Goodpasture)	May 47
Power Supplies, How to Design and Build,	
Part 1 (Carr)	Apr. 41
Out of Tune Correction	July 6
Power Supplies, How to Design and Build,	
Part 2 (Carr)	May 61
SWR Tester, Build a Low-Cost (Lewart)	

### ANSWERS ELECTRONICS IQ QUIZ

(On page 65)

- I. Answer: A. The bulbs correspond as follows: 1-C, 2-B, 3-E, 4-F, 5-A, 6-D.
- 2. Answer: A. The combined resistance of resistances in parallel is always less than the smallest one in the group.
- 3. Answer: C. All of the diodes are reverse-biased except C which is forward-biased.
- 4. Answer: 7 A. The sum of the currents entering a junction must equal the sum of the currents leaving it. With 25 amperes flowing toward the center and 18 A flowing away, current G must be 7 A.
- 5. Answer: D. All of the resistor combinations have an equivalent resistance of 12 ohms except D.
- 6. Answer: C. Drawing C is upside down. Drawing B is reversed and rightside up, but one of the holes has been moved.
- 7. Answer: 5864. A kilowatt-hour meter is read from left to right.
- 8. Answer: 1-B, 2-C, 3-A,
- 9. Answer: C. All of the components have the names of animals except C. A: crocodile clip; B: pigtails; C: banana plug; D: rabbit ears.
- 10. Answer: 24. A = 6, add 3; B = 9, add 4; C = 13, add 5; D = 18, add 6; E = 24.

100 POPULAR ELECTRONICS

### 1978 IC MASTER

Complete integrated circuit data selector. New 1978 edition (2200 pages) is twice as big as last year. Master guide to the latest I.C.'s including microprocessors and consumer circuits.

Free quarterly updates

\$<del>24.95</del> \$19.95

Tremendous Opportunity, Subject to Prior Sale, Lowest Price Ever Offered Anywhere.

### TTL LOW POWER SCHOTTKY PLASTIC DUAL-IN-LINE I.C.

Part No.	Price	Part No. Price	Part No. Price	Part No. Price	Part No.	Price	Part No. Price
74LS00	.15	74LS47 .89	74LS123 .79	74LS170 1.25	74LS258	.75	74LS368 .55
74LS01	15	74LS48 .89	74LS124 99	74LS173 .95	74LS259		74LS373 1.75
74LS02	15	74LS49 .89	74LS125 .59	74LS174 .69	74LS260		74LS374 1.75
74LS03	.15	74LS51 .19	74LS126 59	74LS175 .69	74LS261	1.85	74LS375 65
74LS04	19	74LS54 .19	74LS132 .79	74LS181 2.50	74LS266		74LS377 1.50
74LS05	19	74LS55 .19	74LS133 29	74LS 183 3.50	74LS273		74LS378 1.25
74LS08	.19	74LS63 1.50	74LS136 .39	74LS190 89	74LS275		74LS379 1.35
74LS09	.19	74LS73 .29	74LS138 .64	74LS191 .89	74LS279	.59	74LS386 .49
74LS10	15	74LS74 .35	74LS139 .64	74LS192 .95	74LS280	1.75	74LS390 1.50
74LS11	.19	74LS75 .49	74LS145 .99	74LS193 .95	74LS283	.85	74LS393 1.25
74LS12	.19	74LS76 .39	74LS147 1.95	74LS194 .75	74LS290	.85	74LS395 1.50
74LS13	.35	74LS78 .39	74LS148 .99	74LS195 .66	74LS293		74LS396 1.70
74LS14	.59	74LS83 .79	74LS151 .59	74LS196 1.09	74LS295		74LS398 2.65
74LS15	19	74LS85 .99	74LS153 .59	74LS197 1.09	74LS298		74LS399 1.50
74LS20	15	74LS86 .35	74LS155 .99	74LS221 1.25	74LS299		74LS424 4.50
74LS21	19	74LS90 .59	74LS156 .80	74LS240 1.95	74LS324		74LS445 1.25
74LS22	.19	74LS91 .99	74LS157 .59	74L\$241 1.95	74LS325		74LS447 1.25
74LS26	.25	74LS92 .59	74LS158 .69	74LS242 1.95	74LS326		74LS490 1.95
74LS27	.21	74LS93 .49	74LS160 .84	74LS243 1.95	74LS327		74LS668 .90
74LS28	.21	74LS95 .70	74LS161 .84	74LS244 1.95	74LS347		74LS669 .90
74LS30	.15	74LS96 .99	74LS162 .84	74LS245 1.95	74LS348		74LS670 2.00
74LS32	.25	74LS107 .39	74LS163 .84	74LS247 1.25	74LS352		
74LS33	.27	74LS109 .32	74LS164 .89	74LS248 1.25	74LS353	1.35	
74LS37	.23	74LS112 .32	74LS165 1.25	74LS249- 1.25	74LS362	7.00	
74LS38	.23	74LS113 .39	74LS166 1.45	74LS251 .85	74LS365		
74LS40	.19	74LS114 .39	74LS168 1.50	74LS253 .85	74LS366	.55	
74LS42	.54	74LS122 .50	74LS169 1.50	74LS257 60	74LS367	.55	

### Dual In-line

Sockets - PLUGGABLE SOCKET FOR IC PACKAGES WITH LEADS
Finest Quality
Sockets Avaliable
Anywhere - PORT - PO

	* PLAMMABILITY HATING UL 940V-0				
Slock level	Contacts	Price			
14000	8 PIN	.11			
345000	14 PIN	.13			
156000	16 PIN	.15			
33000	18 PIN	.19			
18000	22 PIN	.27			
84000	24 PIN	.28			
25000	28 PIN	.36			
46000	40 PIN	.48			

All new major manufacturer production material offered. Largest variety of device types available anywhere.

### LINEAR I.C.'S

LM324N .49 LM339N .49 LM555N ·8 .29 LM556N ·14 .59 LM723CN .34 LM723CH .39 LM741CH .37 LM741CN .8 .24 LM1458N ·8 .39	Quad Op Amp Quad Comparator Timer Dual Timer Voltage Regulator Op Amp Op Amp Dual Op Amp
--	---

### GENERAL INSTRUMENT 1.5 AMP Single Phase Silicon Bridge Rectifiers 1 Amp Rectifiers (Epoxy)

Stock level	Part No.		Price	Stock level	Part No.		Price
1.7 Million	1N4001	50V	029	29000	W02M	200V	28
9 Million	1N4002	100V	039	57000	VV04M	400V	32
5 Million	1N4003	200v	045	390000	W06M	600V	34
5.7 Million	1N4004	400V	049	80000	W08M	800V	39
1.6 Million	1N4005	600V	055	7000	WIOM	1000V	60
8 Million	1N4006	800V	065				-
1.8 Million	1N4007	1000V	07				

SWITCHING	Part No	Part No Price 1N914 (100V 4NS) .027 1N4148 (100V 4NS) .027	
DIODES	1N914	(100V 4NS)	.027
DIODES	1N4148	(100V 4NS)	.027

	and the second s			
	Z80-CPU Z80A-CPU	14.95	Z80-S10/0	59.00
		24.95	Z80A-SIO/0	68.00
Zilog	Z80-PIO Z80A-PIO	7.95 11.95	(common TX & F with DTRB)	IA CIOCKS
	Z80-CTC Z80A-CTC	7.95 11.95	Z80-SIO/1 Z80A-SIO/1	59.00 68.00
	Z80-DMA	46.00	(separate TX & R without DTRB)	X clocks

### **MOS Static RAM'S**

Stock level	Part No.	Price
41400	2114	7.50
	4K (1K x 4) 450NS	

2102LFPC 1.19 59500

1K 350NS (Low Power)

### MOS Dynamic RAM'S

Stock level	Part No.	Price
21110	4K 4060	3.95
27550	16K 416-3	11.95
18650	16K 416-5	8.95
	LIADT's	

	300NS	0.00
	UART's	
Stock level	Part No.	Price
29000	AY5-1013A	4.95
9200	AY3-1015	5.95
11/	CMOS DAM	

### TR CMOS RAM

Stock level	Part No.
4400	5101
	450NS (Low Power)

### **MICROPROCESSOR CHIPS**

### CPU's

Stock level	Part No	Price
21600	8080A	<b>5</b> ≥95 5.50
2700	6800	<b>8:95</b> 7.95

### INTERFACE SUPPORT CIRCUITS

Stock level	Part No	Price
1250	8212	1.98
1800	8214	<b>4:95</b> 3.95
11200	8216	1.98
1700	8224	2.75
2800	8226	1.98
1500	8228	4.75
1000	8238	4.75
4900	8251	5 <del>:9</del> 5 4.95
500	8253	14.95
5200	8255	5.95
1100	8257	9.95
300	8259	14.95
1500 1700 1400 2800 700	6810 6820 6821 6850 6852	3:95 3.50 4:95 3.95 4:95 3.95 5:95 4.95 5:96 4.95

### P.O. BOX 1035 FRAMINGHAM, MASSACHUSETTS 01701



Over - the - counter sales, 12 Mercer Rd., Natick, Mass. 01760 Behind Zayres on Rt. 9 Telephone Orders & Enquires (617) 879 - 0077

IN CANADA 3 LOCATIONS

5651 FERRIER ST. MONTREAL, QUEBEC H4P 2K5 Tel: (514) 735-6425

4800 DUFFERIN ST. DOWNSVIEW, ONTARIO M3H 5S9 Tel: (416) 661-1115

K2C 3P2 Tel: (613) 820-9471

Price 4.95

MINIMUM ORDER \$10.00 ● ADD \$2.00 TO COVER POSTAGE & HANDLING ● Canadian customers add 30% for exchange and handling. All federal and provincial laxes extra.

Foreign customers please remit payment on an international bank draft or international postal money order in American dollars.





SN7400N 16	7400 TTL SN7470N 29 SN7472N 29 SN7473N 35	SN74160N .89	Electronic Home Security Timer	A' A'	TELEPHONE/KEYBO Y-5-9100 Push Button Telephone Pepertory Dialler CMOS Clock Generator Y-5-2376 Keyboard Encoder (88	: Dialler \$14.95 14.95 4.95 keys) 14.95
SN7401N 18 SN7402N 18 SN7403N 18 SN7404N 18 SN7404N 29 SN7406N 29 SN7406N 29 SN7407N 29 SN7408N 20	SN7474N .35 SN7475N .49 SN7476N .35 SN7479N 5.00 SN7480N .50 SN7482N .99 SN7483N 59 SN7485N 79	\$N74161N .89 \$N74162N 1.95 \$N74163N .89 \$N74164N .89 \$N74165N .89 \$N74166N 1.25 \$N74167N 1.95 \$N74167N 1.59	A microprocessor-based pre-programmed kyth control that its vito a home will social application give a programmed kyth control that its vito a home will social application give a programmed kytherical programmed kytheric	10 10 10	IDD165	Reys) 9.95 PS 24.95 Timer 19.95 7.50 19.95
SN7409N .20 SN7410N .18 SN7411N .25 SN7412N .25 SN7413N .40 SN7414N .70 SN7414N .25 SN7414N .25	SN7486N 35 SN7489N 1.75 SN7490N 45 SN7491N 59 SN7492N 43 SN7493N 43 SN7494N .65 SN7495N 65	SN74172N 6.00 SN74173N 1.25 SN74174N .89 SN74175N .79 SN74176N .79 SN74177N .79 SN74179N 1.95 SN74180N .79	ullimate protection, because the user chooses a splintip partiern that deposts has real life partiern. He man sets the Vigilite doct, and room pattern accordingly, (See but chart below). The house actually looks according, alternoty no one is home.  Easy to install, the Vigilite unif contains an accurate digital EED clock in the control of the contr	M	CM7209 Clock Generator  MMDS READ ONLY  128 X 9 X 7 ASD II Shi 128 X 9 X 7 Math Syn 128 X 9 X 7 Alphanum Character Generator	hed with Greek 13.50 hbol & Pictures 13.50 heric Control 13.50
SN7420N 20 SN7421N 29 SN7421N 39 SN7423N 25 SN7423N 25 SN7425N 29 SN7427N 25 SN7427N 39 SN7430N 20 SN7433N 25 SN7433N 25	SN7495N 55 SN7497N 3.00 SN74100N 89 SN74107N .35 SN74109N .59 SN74116N 1.95 SN74112N .35 SN74121N .35 SN74122N .49 SN74123N .49 SN74125N 49 SN74126N 49	\$N74181N 1.95 \$N74182N 1.95 \$N74185N 1.95 \$N74185N 9.95 \$N74186N 3.95 \$N74186N 1.25 \$N74190N 1.25 \$N74191N 1.25 \$N74192N 79 \$N74193N 79 \$N74193N .89	Technical Specifications  11 Each registering - 128 VAC. 2) Cannot be used to control feet instead a control feet	1 1 1 9: 41 N	MISCELLAN LO74CN Quad Low Noise bi-fet L494CN Switching Regulator L498CP Single Switching Regulator 1690 Divide 10/11 Prescale 1699 Hi-Speed Divide 10/11 K65240 Top Octave freq. Gen 16,338 Z-7 red num. display MK502 TV Camera Sync. Gen	Op Amp 2.49 4.49 lator 1.75 Prescaler 11.95 -Isolator 3.95 erator 17.50 w/integ. logic chip 10.50 erator 10.95
SN7439N 25 SN7449N 25 SN7440N 20 SN7441M 89 SN7441M 75 SN7443M 75 SN7443M 75 SN7445N 69 SN7445N 59 SN7447M 59 SN7448N 79	SN74132N 75 SN74130N 75 SN74141N 79 SN74142N 2.95 SN74143N 2.95 SN74143N 2.95 SN74145N 79 SN74145N 1.95 SN74145N 1.29 SN74150N 89 SN74150N 89 SN74150N 89	\$N74195N 69 \$N74196N 89 \$N74197N 69 \$N74198N 1.49 \$N74198N 1.49 \$N745200 4.95 \$N74251N 1.79 \$N74251N 2.25 \$N74283N 2.25 \$N74283N 3.95 \$N74285N 3.95	XC556G green 4/\$1 XC29B red 5/\$1 XC256G clear 4/\$1 XC29B green 4/\$1 XC256G clear 4/\$1 XC29B green 4/\$1 XC256G clear 4/\$1 XC29B green 4/\$1 XC256G clear 4/\$1 XC20B green 4/\$1 XC20B green 4/\$1 XC256G clear 4/\$1 XC256G clear 4/\$1 XC256G green 4/\$1 XC256G green 4/\$1 XC256G green 4/\$1 XC256G green 4/\$1 XC256G clear 4/\$1 XC	Mul	MM5300 450 Digit OPM Loopte 10:1010/111 3% Digit AV Converte 10:1010/111 1 Photo Transistor Opto-Isolator (Same as MCT 2 or 4V25) 2/99   TV GAME CHIP AND CRYSTAL	Slock 5.95 er Set 25.00/se SN 76477 SOUND GENERATOR Senerates Complex Sounds ow Power - Programmable 3.95 each
SN7450N 20 SN7451N 20 SN7453N 20 SN7454N 20 SN7459A 25 SN7460N 20	\$N74152N 59 \$N74153N 59 \$N74154N 99 \$N74154N .79 \$N74155N .79 \$N74157N 65 combined order 25% -1000	\$N74365N .69 \$N74366N .69 \$N74367N .69 \$N74368N .69 \$N74368N .69 \$N74393N 1.95 \$N74393N 1.95	MV50 red 6/\$1 AC1110 repen 4/\$1 T1001-Transmissive \$7.95 INFRA-RED LED XC1110 repen 4/\$1 T1001-Transmissive \$7.95 I/4*x1/4*x1/16* flat XC1110 clear 4/\$1 T1001A-Reflective 8.25  DISPLAY LEDS		ncludes score display, 6 games and selection   XR205	xR2242CP 1.50
CD4000 23 CD4001 23 CD4002 23 CD4006 1.19 CD4007 25 CD4009 49 CD4010 49 CD4011 23	C/MOS C04028 1.19 C04020 1.19 C04030 .49 C04035 .99 C04040 1.19 C04041 1.25	C04070 .55 C04071 23 CD4072 49 CD4076 139 C04081 23 CD4082 23 CD4093 99 CD4098 2.49	MANI 1         Common Andoe-red         270         2,95         MAN (\$30)         Common Andoe-red ± 1         550           MAN 2         5 7 0 of Maris-red         300         4,95         MAN (\$740)         Common Cathode-red ± 1         560           MAN 3         Common Cathode-red         187         2.5         MAN (\$750)         Common Cathode-red ± 1         560           MAN 7G         Common Andoe-red         187         1.95         MAN 6760         Common Andoe-red         560           MAN 7G         Common Andoe-red         300         1.25         MAN (\$780)         Common Cathode-red         550           MAN 72         Common Andoe-red         300         99         D/170         Common Cathode-red         300           MAN 72         Common Cathode-red         300         1.25         D/170         Common Cathode-red         300           MAN 74         Common Cathode-red         300         1.25         D/170         Common Andoe-red         300	.99 99 99 99 99 99	XB355         39         XB1800         3           XB556         39         XB2206         4           XB567CP         39         XB2207         3           XB567CT         1.25         XB2207         3           XB131DP         1.30         XB2208         5           XB148BCN         3.85         XB2211         5           XB148B         1.39         XB2212         4           XB148B         1.39         XB2240         3	1.40 XR4151 2.8E 1.85 XR4194 1.45 1.20 XR4202 3.6C 1.75 XR4212 2.0C 1.25 XR4558 .75 1.35 XR4739 1.15 3.45 XR4741 1.47
CD4012 25 CD4013 39 CD4014 139 CD4015 1.19 CD4016 49 CD4017 199 CD4018 99 CD4018 1.99 CD4020 1.19 CD4021 1.19 CD4021 2.30 CD4022 79 CD4023 23 CD4024 79	C04042 99 C04043 89 C04044 89 C04046 1,79 C04047 2,50 C04049 49 C04050 49 C04051 1,19 C04050 1,19 C04050 2,95 C04059 9,95 C04059 9,95 C04059 1,49	MC14409 14 95 MC14410 14 95 MC14411 14,95 MC14419 4 95 MC14506 75 MC14507 31 99 MC14562 14 50 MC14583 3 50 MC14583 13 95 CD4510 1 39 CD4510 1 29 CD4511 1 29	MAN 94   Common Cathode-yellow   300   99   0L741   Common Anode-red   500   MAN 3500   Common Anode-range   300   99   0L745   Common Anode-red   630   MAN 3530   Common Anode-range   3 300   99   0L747   Common Cathode-red   500   MAN 3540   Common Cathode-range   3 300   99   0L749   Common Cathode-red   500   MAN 4510   Common Cathode-range   300   99   0L749   Common Cathode-red   500   MAN 4510   Common Cathode-range   400   99   DL750   Common Cathode-red   500   MAN 4710   Common Cathode-range   400   99   FN070   Common Cathode-red   500   MAN 4710   Common Cathode-red   400   99   FN070   Common Cathode-red   500   MAN 4710   Common Cathode-red   400   99   FN070   Common Cathode-red   500   MAN 4710   Common Cathode-red   500   MAN 4710   Common Cathode-red   500   99   FN0503   Common Cathode-red   500   MAN 4810   Common Cathode-red   500   99   FN0503   Common Cathode-red   500   MAN 4810   Common Cathode-red   500   99   FN0503   Common Cathode-red   500   500   MAN 4810   Common Cathode-red   500	1.49 1 1.49 1 1.49 1 35 1 69 1 75 1 99 1 99 1	TYPE VOLTS W PRICE 1, 1 1 1 1 1 1 1 1 1 1 1 1 1 1 1 1 1 1	FE VOLTS W PRI VOQ2 100 PIV 1 AMP 12/1 VOQ3 100 PIV 1 AMP 12/1 VOQ3 200 PIV 1 AMP 12/1 VOQ4 400 PIV 1 AMP 10/1 VOQ6 800 PIV 1 AMP 10/1 VOQ6 900 PIV 1 AMP 10/1 VOQ6
CD4025 23 CD4025 2.3 CD4026 2.25 CD4027 59 74C00 .39 74C02 .39 74C04 .39	CD4060 1.49 CD4066 79 CD4068 39 CD4069 45 <b>74C00</b> 74C85 2.49	CD4518 1 29 CD4520 1.29 CD4566 2 25 74C163 2.49 74C173 2.60	MAN 5630         Common Anode-orange ± 1         .560         .99         MDSP-3400         Common Anode-red         .800           MAN 6640         Common Cathode-orange ± 1         .560         .99         HDSP-3403         Common Cathode-red         .800           MAN 6550         Common Cathode-orange ± 1         .560         .99         5082-7300         4 x 7 sgl. Digit-RHDP         .800         11           MAN 6560         Common Anode-orange ± 1         .560         .99         5082-7302         4 x 7 sgl. Digit-RHDP         .600         11           MAN 6560         Common Cathode-orange ± 2         .560         .99         .5002-7302         4 x 7 sgl. Digit-RHDP         .600         11           MAN 6580         Common Cathode-orange ± 2         .560         .99         .5002-7302         4 x 7 sgl. Digit-RHDP         .600         11           MAN 6580         Common Cathode-orange ± 2         .560         .99         .5002-7302         4 x 7 sgl. Digit-RHDP         .600         11           MAN 6580         Common Cathode-orange ± 2         .560         .99         .5002-7302         4 x 7 sgl. Digit-RHDP         .600         11	2 10 11 2 10 1 9 95 1 9 95 1 5.00 1	N5234 6.2 500m 28 1N N5235 6.8 500m 28 1N N5236 7.5 500m 28 1N N5242 12 500m 28 1N N5242 15 500m 28 1N N5245 15 500m 28 1N N5245 15 500m 10 1N N5245 15 500m 10 1N	1736 6.8 1w 4738 8.2 1w 4742 12 1w 4744 15 1w 1183 50 PIV 35 AMP 1 1184 100 PIV 35 AMP 1 1185 150 PIV 35 AMP 1
74C08 .49 74C10 .39 74C14 1.95 74C20 .39 74C30 .39 74C42 1.95 74C48 2.49 74C73 .89 74C74 .89	74C90 1.95 74C93 1.95 74C195 1.95 74C107 1.25 74C151 2.90 74C154 3.00 74C157 2.15 74C160 2.49 74C161 2.49	74C192 2.49 74C193 2.49 74C195 2.49 74C922 5.95 74C923 6.25 74C925 8.95 74C926 8.95 80C95 1.50 80C97 1.50	CAGGOST 2.5 CAGGOST 1.50 MMS728 52.95 MMS711 4.95 MC1408L8 CAGGOST 1.24 CAGGOST 1.24 CAGGOST 1.25 CAGGOST 1.2			1186 200 PIV 35 AMP 1 1188 400 PIV 35 AMP 3  ERECTIFIERS  SCR12N18491 \$1 96  SCR 199  FW BRIDGE REC 19  FW BRIDGE REC 19  FW BRIDGE REC 19
78MG 1,75 LM106H 99 LM300H 80 LM301Ch/H 35 LM302H 75 LM302H 75 LM305H 1.00 LM305Ch/H 35 LM309Ch/H 1.00 LM309H 1.10 LM309H 1.15	LINEAR  LM340K-18 1.35  LM3401-5 1.25  LM3401-6 1.25  LM3407-8 1.25  LM3407-12 1.25  LM3407-15 1.25  LM3407-11 1.25  LM3407-18 1.25  LM3407-19 1.25	LM710N 79 LM711N 39 LM723N/H 55 LM733N 1 00 LM739N 1 19 LM741CN/H 35 LM741-14N 39 LM747N/H 79 LM748N/H 39 LM1310N 2 95 LM1458CN/H 59	C43081N 2.00 CA3600N 3.50 CA LED driver 1.50 MM5941 9.95 MA494P  1.50 CIRCRETAIL — LOW PROFILE (TIN) SOCKETS  1.24 25.49 50-100  8 pin LP 517 1.6 1.5  14 pin LP 22 120 1.9 1.8  16 pin LP 22 2.21 2.0  18 pin LP 32 28 pin LP 33 37 36  18 pin LP 22 2.1 2.0  18 pin LP 32 38 37 36  28 pin LP 45 44  18 pin LP 22 2.1 50 59  20 pin LP 34 32 30 SOLDERTAIL STANDARD (TIN) 40 pin LP 6.5 5.9  20 pin LP 34 32 30 SOLDERTAIL STANDARD (TIN) 40 pin LP 6.5 5.9	4.50 0-100 .35 .36 .43 .58 .61	PN2907 Pusito 771.00 TRANSIST C10681 5.0 ML5905 8.0 PN395 PN5805 5.1 0.0 2N3392 MPSA06 5.1 0.0 2N3392 MPSA06 5.1 0.0 PN3567 11598 671.00 PN3568 40410 1.75 PN5599 40410 1.75 MPS3038A 40673 1.75 MPS3702	ORS         2N3904         4/1           1,00         2N3905         4/1           5/1,00         2N3905         4/1           5/1,00         2N3906         4/1           3/1,00         2N4103         3/1           3/1,00         2N4123         6/1           4/1,00         PN4249         4/1           4/1,00         PN4250         4/1           5/1,00         2N4400         4/1           4/1,00         4/1         4/1           5/1,00         2N4401         4/1
LM310CN 1.15 LM311N/M .90 LM312H 1.95 LM317K 6.50 LM319CN/M 1.50 LM319N 1.30 LM320K-5 1.35 LM320K-12 1.35 LM320K-12 1.35 LM320K-12 1.35	LM358N 1.00 LM370N 1.95 LM373N 3.25 LM377N 4.00 LM380N 1.25 LM380CN .99 LM381N 1.79 NE501N 8.00 NE510A 6.00	MC1488N 1 95 MC1489N 1 95 LM1496N . 95 LM1556V 1.75 MC1741SCP 3.00 LM2111N 1.95 LM2901N 2 95 LM3053N 1.50 LM3055N 1 49 LM3900N(3401), 401	14 pp S1	.57 .90 1 26 1 .45	2N2219A 2/1.00 MPS3704 2N2221A 4/1.00 2N3705 2N2222A 5/1.00 MPS3705	5/1.00 28/4402 4/1 5/1.00 28/4403 4/1 5/1.00 28/4403 5/1 5/1.00 28/5086 4/1 5/1.00 28/5087 4/1 5/1.00 28/5087 4/1 5/1.00 28/5088 4/1 5/1.00 28/5089 4/1 5/1.00 28/5129 5/1 1.00 PN5134 5/1 1.00 PN5138 5/1 2.25 28/5139 5/1
LM320K-16 1.35 LM320K-24 1.35 LM320T-5 1.25 LM320T-5.2 1.25 LM320T-8 1.25 LM320T-12 1.25 LM320T-15 1.25	NE529A 4,95 NE531H/V 3.95 NE536T 6.00 NE540L 6.00 NE544N 4.95 NE550N 1.30 NE555V .39	LM3905N .89 LM3909N 1.25 MC5558V .59 8038B 4.95 LM75450N 49 75451CN .39 75452CN .39	10 pin WW 45 41 37 2pin WW 1.03 1.23 16 pin WW 43 42 41 25 pin WW 43 42 41 25 pin WW 1.04 1.25 1.55 1.55 pin WW 1.05 1.55 1.55	1.10	MJE2955 1.25 2N3823 2N3053 27.00 2N3903 2N3055 89 PN2222 Plastic CAPACITOR 50 VOLT C DISC CAPA	1.00 2N5210 Sit 5/1.00 2N5449 3/1 7/1.00 2N5951 3/1 ERAMIC CORNE
LM320T-18 1,25 LM320T-24 1,25 LM323K-5 5,95 LM324N 1,80 LM339N ,99 LM340K-5 1,35 LM340K-6 1,35 LM340K-8 1,35 LM340K-12 1,35	ME556N 99 NE550B 5.00 NE561B 5.00 NE562B 5.00 NE565N/H 1.25 NE566N/H .99 NE570N 4.95 LM7030N/H 69	75453CN .39 75454CN .39 75491CN .79 75492CN .89 75493N .89 RC4136 1.25 RC4136 1.25 RC4194 5.95	ASST. 1 5 ea. 7 OHM 30 OHM 12 OHM 18 OHM 22 OHM 50 PCS \$1.75  ASST. 2 5 ea. 12 OHM 20 OHM 20 OHM 270 OHM 18 OHM 150 OHM 50 PCS \$1.75  ASST. 3 5 ea. 12 K 150 OHM 270 OHM 270 OHM 300 OHM 300 OHM 50 OHM 50 PCS \$1.75  ASST. 3 5 ea. 1.2 K 1.5 K 1.8 K 2.7 K 2.7 K 50 PCS 1.75		22 pt 05 04 03 0 47 pt 05 04 03 0 100 pt 05 04 03 0 220 pt 05 04 03 0 470 ot 05 04 03 0 100 VOLT MYLAR FILL 001mt 12 10 07 0 0022 12 10 07 0	1.9 10-99 10 01µF 05 04 00 047µF 05 04 03 1µF 05 04 03 1µF 05 04 03 147µF 06 05 04 74µF 12 09 05 04 07 12 09 07 MCAPACITORS 13 11 07 147ml 21 17 1 mt 27 23 mt
LM340K-15 1.35  74LS00 23  74LS01 23  74LS02 23  74LS03 23  74LS04 29  74LS05 29  74LS06 23	74LS00TTL 74LS47 69 74LS51 23 74LS55 23 74LS55 23 74LS73 35 74LS74 35	RC4195 4.49  74LS138 69  74LS139 69  74LS151 59  74LS155 69  74LS157 69  74LS160 88  74LS161 89  74LS162 88	ASST 7 6 2 2 2 2 2 2 2 2 2 2 2 2 2 2 2 2 2 2		01ml 12 10 0.7 2 1.755 28 01PE 0 TANTAL UM 1.755 28 23 17 2 1.5735 28 23 17 2.2 2.2735 28 23 17 2.3 33735 28 23 17 4.4 47735 28 23 17 10 669.35 28 23 17 10 1.0735 28 23 17 10	2ml 33 27 2 \$ I SOLID CAPACITORS \$ J35V 30 26 .2 \$ 275V 31 27 .2 \$ 1725V 32 28 .2 \$ 1725V 36 31 .2 \$ 275V 36 31 .2 \$ 275V 36 31 .2 \$ 275V 36 31 .2 \$ 275V 36 .3 \$ 275V .40 .35 .2 \$ 275V .63 .50 .4
74LS09 29 74LS10 23 75LS11 50 74LS13 49 74LS14 99 74LS15 29 74LS20 23 74LS21 29 74LS26 29 74LS26 29 74LS26 29 74LS26 29 74LS26 29 74LS27 29 74LS28 29 74LS28 29 74LS28 29 74LS28 29 74LS32 29 74LS32 29 74LS32 29 74LS32 29	74L\$75 49 74L\$76 35 74L\$78 39 74L\$83 75 74L\$85 99 74L\$85 99 74L\$90 49 74L\$92 59 74L\$93 59 74L\$93 59 74L\$93 35 74L\$95 79 74L\$95 89 74L\$107 35	74LS163 .88 74LS164 .96 74LS175 .77 74LS181 .2 .44 74LS191 .88 74LS192 .89 74LS193 .80 74LS194 .89 74LS195 .80 74LS195 .80 74LS195 .80 74LS196 .87 74LS258 .80 74LS258 .80	ASST. 8R Includes Resistor Assortments 1-7 (350 PCS.) \$9.95 ea  \$5.00 Minimum Order – U.S. Funds Only California Residents – Add 6% Sales Tax  Spec Sheets – 25¢ 1979 Catalog Available—Send 41c star  PHONE ORDERS WELCOM (415) 592-8	mp S IE	A7/50V	TROLYTIC CAPACITORS  Radial Lead 7/25V 15 13 1 5/550V 15 13 1 7/16V 15 13 1 7/25V 15 1
74LS37 .35 74LS40 .29 74LS42 .69	74LS112 .35 74LS123 .99 74LS125 .69 74LS132 .79 74LS136 .39	74LS260 .55 74LS279 .55 74LS367 .55 74LS368 .55 74LS670 1.95	MAIL ORDER ELECTRONICS — WORLDWIDE 1021 HOWARD AVENUE, SAN CARLOS, CA 94070 Advantical Prices, Good Tarlos, CA 94070		220/50V .45 .41 .38 10 470/25V .33 .29 .27 10 1000/16V .55 .50 .45 22	/50V 24 21 1 0/16V 19 15 1 0/25V 24 20 1 0/50V 35 30 2 0/16V 23 17 1 0/25V 31 28 2

### ameco New ELECTRONICS

### Regulated Power Supply



- ◆ Uses LM 309k
- · Heat sink provided . P.C. board construction
- Provides a solid 1 amp (iii 5V
- Includes components. hardware and instructions • Sizes: 3-1/2" x 5" x 2" high

JE200 \$14.95

### **Function Generator Kit**



- . Provides 3 basic wave forms: sine, trlangle & square wave
- Frequency range from 1 Hz to 100K Hz
- Output amplitude from 0-volts to over 6 volts (peak to peak) Uses a 12V supply or a ±
- 6V split supply Includes chip, P.C. board, components and instruc

JE2206B

\$19.95

### Digital Stopwatch Kit



- Use Intersil 7205 Chip
- · Plated thru double-sided P.C. Board
- LED display (red)
- . Times to 59 min. 59.59 sec. with auto reset
- Quartz crystal controlled
- . Three stopwatches in one single event, split (cummulative) and taylor (sequential timing) Uses 3 penlite batteries
- . Size: 4.5" x 2.15" x .90"

JE900 \$39.95

### 4-Digit Clock Kit



- Bright .357" ht. red display
- Sequential flashing colon \* 12 or 24 hour operation
- Extruded aluminum case (black)
- · Pressure switches for hours, minutes and hold modes . Includes all components, case and wall transformer
- . Size: 3-1/4" x 1-3/4" x 1-1/4"

**JE730** 

\$14.95



6-Digit Clock Kit

0:28

- Bright .300 ht. common cathode display
- ◆ Uses MM5314 clock chip
- . Switches for hours, minutes and hold functions . Hours easily viewable to 20 feet
- . Simulated walnut case
- 115 VAC operation
- . 12 or 24 hour operation
- . Includes all components, case and wall transformer
- Size: 6-3/4" x 3-1/8" x 1-3/4"

**JE701** 

\$19.95



### Jumbo 6-Digit Clock

- . Four .630" ht. and two .300" ht. common anode displays
- . Uses MM5314 clock chip
- Switches for hours, minutes and hold functions
- Hours easily viewable to 30 feet
  Simulated walnut case
- 115 VAC operation
- . 12 or 24 hour operation
- Includes all components, case and wall transformer
   Size: 6-3/4" x 3-1/8" x 1-3/4"

**JE747** \$29.95

### MICROPROCESSOR COMPONENTS

	8080A/8080A SUPPORT DEVICES			-MICROPR	DCESSOR MANUALS	
A0808	CPU	5 9.95	M-Z80	User Manu	al	\$7.5
8212	8-8it Input/Output	3 25	M-CDP1802	User Manie	al	7.5
8214	Priority Interrupt Control	5 95	M-2650	User Mane		5.0
8216	Bi-Directional Bus Driver	3.49				
8224	Clock Generator/Oriver	3.95		_	ROM'S	_
8226	Bus Driver	3 49	2513(2140)	Character 1	Generatorlupper casei	\$9.9
8228	System Controller/Bus Driver	5.95	2513(3021)		Generatorflower case)	9.9
8238	System Controller	5 95	2516	Character 4		10.9
8251	Prog Comm 1/0 (USART)	7 95	MM5230N		ead Only Memory	1.9
8253	Prog Interval Timer	14.95	THE STORY	(0 10 011 1	dad drift inclinding	
8255	Prog Perion 1/0 (PPI)	9.95			RAM'S	
8257	Prog DMA Control	19.95	1101	256X1	Static	51.4
8259	Prog Interrupt Control	19.95	1103	1024X1	Dynamic	317
	- 6800 6800 SUPPORT CEVICES-	75.55	2101(8101)		Static	3 9
MC6800	MPI	\$14.95	2102	1024X1	Static	17
MC6802CP	MPU with Clock and Ram		21L02	1024X1	Static	15
MC6810API	128X8 Static Ram	24.95	2111(8111)		Static	3 9
MC6821,		5.95				4.
MC6828	Periph Inter Adapt (MC682D)	7 49	2112	256X4 1024X4	Static MOS Static 450ns	9 !
	Priority Interrupt Controller	12 95				
MC6830L8	1024X8 Bit ROM (MC68A30-8)	14 95	2114L	1024X4	Static 450ns low power	10 9
MC6850	Asynchronous Comm Adapter	7 95	2114-3	1024X4	Static 300ns	10 1
MC6852	Synchronous Serial Data Arlant,	9.95	2114L-3	1024X4	Static 300ns low power	11 !
MC6860	Synchronous Serial Data Adapt, 0-600 bps Digital MODEM 2400 bps Modulator	12.95	5101	256X4	Static	7.5
MC6862		14.95	5280/2107	4096×1	Dynamic	4.5
MC6880A	Quad 3-State Bus Trans (MC8726)	2 25	7489	16X4	Static	1.3
- MICRI	PROCESSOR CHIPS-MISCELLANEOU	·s	74S20 <b>0</b>	256X1	Static Tristate	4.9
Z80(780C)	CPU	\$19.95	93421	256X1	Static	2 9
Z80A/780-11		24.95	UP0414	4K	Dynamic 16 pin	4.5
COP1802	CPU	19.95	(MK4027)			
2650	MPII		UP0416	16K	Dynamic 16 pin	14.9
		19.95	(MK4116)			
8035	8-Bit MPU w/clock, RAM, 1/3 lines	19.95	TMS4044-	4K	Static	14 5
P8085	CPU	19.95	45NL			
TMS9900JL	16-Bit MPU w/hardware, multiply		TMS4045	1024X4	Static	14.5
	& divide	49.95	2117	16.384X1	Dynamic 350ns	9.9
	SHIFT REGISTERS		2		(house marked)	
MM500H	Dual 25 Bit Dynamic	\$.50	MM5262	2KX1	Dynamic	3/1.5
MM503H	Dual 50 Bit Dynamic	.50	4111132.02	B1011	O) William	
MM504H	Qual 16 Bit Static	.50				
MM506H	Dual 100 Bit Static	.50	_		PROM'S -	
MM510H	Dual 64 Bit Accumulator	50	1702A	2048	FAMOS	\$5.
MM5016H	500/S12 Bit Dynamic	89	TMS2516	16K*	EPROMilintel 27161	49
25041	1824 Dynamic	3 95	(2716)		single + 5V power supply	43
2518	Hex 32 Bit Static	4.95	TMS2532	4KX8	EPROM	89.
2522	Dual 132 Bit Static	2.95			FPROM	10
2524	512 Static	99	2708	8K		
2525	1024 Dynamic	2 95	2716 T I	16K**	EPROM	29
2527	Dual 256 Bit Static	2.95			oltages, —5V5V12V	
2528	Dual 250 Static	4.00	5203	2048	FAMOS	14.
2529	Dual 240 Bit Static	4 00	6301-1(7611)		Tristate Bipolar	3.
2532	Quad 80 Bit Static	2.95	6330-1(7602		Open C Bipolar	2.
2532	1024 Static		8 <b>2</b> 523	32X8	Open Callector	3.
3341	Fifn	2.95	82S115	4096	Bipolar	19.
		6.95	825123	32X8	Tristate	3.
74LS570	4X4 Register File (TriState)	1 95	74186	512	TTL Open Collector	9
	UART'S		74188	256	TTL Open Collector	3
A-Y-5-1013	30K BAUD	5.95	745287	1024	Static	2



The Sinclair PDM35 A personal digital multimeter for only \$59.95

100 MHz

8-Digit

Counter

127

The

XMAS SPECIAL - Get your PDM-35 PLUS the 117 volt AC Adapter and Padded carrying case for only (Retail value \$73.85)

\$64.50 31/2-Digit Portable DMM

- Aido Zetoirg 1mv: 1Va. 0 1 ohm resolutii

... Model 2800

New

\$99.95

**BK** PRECISION

10 meg input im DC Accuracy 1% Itt Accuracy 1% Norcal
Ranges: DC Voltage - 0-1000V
AC Voltage 0-1000V
free Respirate 50-400 HZ
DC:AC Current: 0-100mA
Resistance 0-10 mag ohm
Size 6-4 + 4-4 + 2

Accessories:

AC Adapter BC-28 \$9.00

Rechargeable
Batteries BP-26 20.00
Carrying Case LC-28 7.50

MAX-100 \$134.95



ACCESSORIES FOR MAX 100:
Mobile Charger Eliminator
use power from car battery
Charger / Eliminator
use 110 V AC Model Madel 180 - CLA \$3.95 Model 100 - CAI \$9.95

### ➡ ■ Mini-Max 6 Digit 50MHz Frequency Counter

Guaranteed frequency range of 100 Hz to 50 MHz

Fall 6 digit display with antiquare window

Fully automatic-range, polarity, slope, ingger, input level switching not required.

Lead-zero blanking—All zeros to the left of the first non-zero digit are blanked. Kilo Hertz
and Mega Hertz decimal points automatically light up when the unit is turned or.

Butt in input overvoltage protection.

Uses 99 Satrey or 110/2209 power.

Complete with immaticena.

MINI-MAX \$89.95

Accessories For Mini-Max Part No. Description MM-A4 MM-C5 MM-IP0 MM-AC Carrying case Input cable with clip leads

\$5.00 Minimum Order — U.S. Funds Only California Residents — Add 6% Sales Tax

Spec Sheets — 25¢ 1979 Catalog Available—Send 41¢ stamp



PHONE ORDERS (415) 592-8097

Price

MAIL ORDER ELECTRONICS — WORLDWIDE 1021 HOWARD AVENUE, SAN CARLOS, CA 9407D Advertised Prices Good Thru December

CIRCLE NO. 29 ON FREE INFORMATION CARD

The Incredible

"Pennywhistle 103"

\$139.95 kit only The Pennywhistle t03 is capable of recor

Frequency-Shift Keying full-duplex thatf-duple:

Asynchronous Serial Freturn to mark level require between each character? 2265 kt for mark 2265 kt for special period of the control of the c Receive Channel Frequencies ramsmit Channel Frequencies to 20 dom Frequency reference automatically adjusts to allow for operation between 1800 Hz and 2400 Hz ESA RS-232C or 20 mac current loop (receiver is conference and and an applicability). Receive Frequency Tolerance optoisolated and non-polar)
1.20 VAC, single phase, 10 Waits
All components mount on a single 5" by 9
printed circuit board. All components included.
Frequency Counter and/or Oscilloscope to align.

TRS-80 16K Conversion Kit Expand your 4K TRS-80 System to 16K. Kit

comes complete with B each UPD416 (16K Dynamic Rams)

Documentation for conversion

TRS-16K

\$115.00

Special Offer - Order both your TRS-16K and the Sup'R' MOD II Interface kit together (retail value \$144.95) for only \$139.95

### COMPUTER CASSETTES



5 4 800 5 S.

1 100 100

11 100 1

A . 100 m

- . 6 EACH 15 MINUTE HIGH QUALITY C-15 CASSETTES PLASTIC CASE INCLUDED
  12 CASSETTE CAPACITY
- ADDITIONAL CASSETTES AVAILABLE #C-15-\$2.50 ea

CAS-6 \$14.95

(Case and 6 Cassettes)

### SUP 'R' MOD II

UHF Channel 33 TV Interface Unit Kit

★ Wide Band 8/W or Color System ★ Converts TV to Video Display for home computers, CCTV camera, Apple II, works with Cromeco Daz-zler, SOL-20, IRS-80, Challenger

★ MOD II is pretuned to Channel 33

\* Includes coaxial cable and antenna transform

MOD II

Part No.

DB25P-4-P

\$29.95 Kit

### **Custom Cables & Jumpers**



**DB 25 Series Cables** 

Cable Length Connectors 2-DP25P S15.95 ea 1-DP25P 1-25S S16.95 ea 2-DP25S S17.95 ea Dip Jumpers

DB25S-4-S -14 Pin -16 Pin 1.79 ea. 2.79 ea. 2.79 ea. D.116-1 D.124-1 1-24 Pin D.114-1-14 D.116-1-16 D.24-1-16 2-24 Pin 4.95 ea

For Custom Cables & Jumpers, See JAMECO 1979 Catalog for Pric



### CONNECTORS 25 Pin-D Subminiature

OB25P(as pictured) PLUG SOCKET Cable Cover for DB25 P or S DB51226-1

63-Key Unencoded Keyboard

This is a 63-key, terminal keyboard newly manufactured by a large computer manufacturer. It is unencoded with SPST keys, unattached to any kind of PC board. A very solid molded plastic 13 x  $\tilde{\epsilon}^*$  base sults most application. IN STOCK S29.95/each

Hexadecimal Unencoded Keypad

> 19-key pad includes 1-10 keys. ABCDEF and 2 optional keys and a shift key. \$10.95/each



### Radio Shack: No. 1 Parts Place **Low Prices and New Items Everyday!**

Top-quality devices, fully functional, carefully inspected. Guaranteed to meet all specifications, both electrically and mechanically. All are made by well-known American manufacturers, and all have to pass manufacturer's quality control procedures. These are not rajects, not fallouts, not seconds. In fact, there are none better on the market! Always count on Radio Shack for the finest quality electronic parts!

### Linear ICs

By National Semiconductor and Motorola - first quality

Туре	Cat. No.	ONLY
301CN	276-017	49¢
324N	276-1711	1.49
339N	276-1712	1.49
386CN	276-1731	99¢
555CN	276-1723	79¢
556CN	276-1728	1.39
566CN	276-1724	1.69
567CN	276-1721	1.99
723CN	276-1740	69¢
741CN	276-007	49¢
741H	276-010	49¢
3900N	276-1713	99:
3909N	276-1705	99¢
4558CN	276-038	79¢
75491	276-1701	99¢
75492	276-1702	99¢
7805	276-1770	1.29
7812	276-1771	1.29
7815	276-1772	1.29

### Hand-Held 6-Digit Frequency Counter

 Counts from 100 Hz to 45 MHz kHz and MHz

Decimals

A high quality "pocket" counter with accuracy of 3ppm at 25°C or less than 30 Hz at 10 MHz! Overload-protected 1-meg input. Sensitivity, 30 mV up to 30 MHz. Lead-zero blanking. Just 3x4½". With mini-rod antenna, leads, case, instructions. Requires 9V alkaline battery. 22-351



### Wire Wrapping Accessories



### Computer Chip



8-Bit Data Bus 16-Bit Address Bus

8080A Microprocessor. 100% prime CPU handles up to 65K bytes memory. 12.95

### RAM Memory IC




Under 450 nS **Access Time** 

2102 1K Static RAM. Low power version. 16-pin DIP. Buy 8 and save! 276-2501 .......... 2.49 Ea. or 8/14.95

### TTL and **CMOS Logic ICs**

Full-Spec Devices Motorola and National Semiconductor





### IC Breadboard Sockets





Modular boards snap together and feature standard 0.3" center. Ac cepts 22 through 30-gauge solid hookup wire

Mini-Socket. 22 rows of 5 tie points each, plus 2 bus strips with 10 connections each. 2½x1½" 276-176
 3.95



### Solar Cells

Electricity from Light

4cm x 2cm Silicon

SALE

Silicon type cell converts light to electrical power, delivering up to 100 mA at 0.5V. Use several in series-parallel for higher voltage or current 276-120 Reg. 2.99 .... Sale 2.29



Highly efficient! Delivers up to 400 mA at 0.5V. Ideal for solar power projects, battery charg-ing and operating electronic



Volts

6.3 CT 12.6 CT 25.2 CT

12 18 CT\*



• Primaries Designed to Operate from 120VAC, 60 Hz Solder Lugs for Easy Wiring or PC Board Mounting

Current

34 2A 5A 4A

Volts	Current	Cat. No.	Each
6.3	1.2A	273-050	2.49
6.3	300 mA	273-1384	1.99
12	300 mA	273-1385	1.99
24	300 mA	273-1386	2.49
24	1.2A	273-1480	2.99
12 6 CT	1.2A	273-1505	2 89

Ideal for 5V (using CT) or 12V solid-state regulators

### 3-Amp 4PDT



With Clear Protective Cover

Relay

Switch up to four different circults! Contacts rated 3 amps at 125VAC. 12VDC coll, 160 ohms resistance. Solder terminals. Just 13/8x11/8x13/16"

Radio Shack Reference Books

Cat. No

273-1510 273-1511 273-1512 273-1513



Digital Integrated Circuits. Complete specs. AC test circuits, waveforms 62-1370

Voltage Regulator Handbook. 62-1371

Linear Applications. Fully indexed and cross-referenced. 62-1373 . . . . . 2.95  Each


3.99

4.69 4.99 8.95

Memory Data Book. 62-1376 Reg. 3.95... Intel® 8080/8085 Programming Man-ual. Uses Intel's assembly language. ual. Use 62-1377

3.95

Intel Data Catalog. 928 pages of complete specs on most Intel standard devices. 62-1379 4.95



### **Paddle** Switches



NEW

Rated 6 Amps at 125VAC

Mounts in 3/4" round holeneed to cut square opening. SPST Black. 275-641 ..... 1.69 SPDT Red. 275-642 **DPDT Black. 275-643** 

### Lighted DPDT Pushbutton



Switch NEW

Push-on/push-off switch rated 4A at 12VDC. Button glows red in "on" position. Mounts in %16" hole, U.L. listed.

### 8-Rocker **DIP Switch**

Standard .100x.300 DIP



Designed for easy change of preset logic states in digital circuits. Fits 16-pin IC socket or mounts on PC board. 275-1301



For 22-pin connectors, 41/2x4". 1/10" grid. 3 styles available Standard. 276-155 . . . . 4 Digital. 276-156 . . . . . 4 4.49 4.49 Op-Amp. 276-157 22-Pin Dual Connector. 2.99

WHY WAIT FOR MAIL ORDER DELIVERY? IN STOCK NOW AT OUR STORE NEAR YOU!

Prices may vary at individual stores and dealers



A DIVISION OF TANDY CORPORATION • FORT WORTH, TEXAS 76102 OVER 7000 LOCATIONS IN NINE COUNTRIES

### LY PAKS® INT ALL

1 AMP REGULATED \$8.88
POWER SUPPLY KITS

Easy to assemble! Uses LM340K positive voltage regulators. Reverse leads for a plus/minus supply! Buy 2 for a plus/minus supply! Complete kit, nothing else to buy! Gese not Included! With step by step instructions. Wt. 4 lbs. Size 6½ x 4 x 2 42.



	PIV	Sale
3 AMP	25	10 for .89
"TEFLON"	□ 50	10 for 1.09
	□ 100	10 for 1.29
RECTIFIERS	200	10 for 1.89
	400	10 for 2.39
Order by Cat. No.	□ 600	10 for 2.89

MOTOR SPEED CONTROL "BASIC"

Controls up to 10 AMps, 1000 watts! Works with noninductive type motors and incandes cent lights. Veries from 5% to 5%. Wt. 10 oz. Cet. No. 5327

\*Basic kits include all necessary electronic components, less PC board, case lies PC board, case from the control of the components.

11	4000	EPOXY	RECTIF	IERS _
Cat. No.	Туре	PIV	Sale	-
□ 2377	1N4001	50	10 for .49	
□ 2378	1N4002	100	10 for .59	. /
□ 2379		200	10 for .69	Order by
□ 2380		400	10 for .89	Cat. No.
D 2381		600	10 for 1.09	Cus 110.
□ 2382	1N4006	800	10 for 1.49	



For cooling, flushing, heating and ventillating! Quiet & gand expected the second seco

Famous USA Makers! • 4-11/16" sq. 11/3" deep.

STEREO
AMPLIFIER
Hybrid Amplifier Modules with heat sinks included Power out ut 2 x 15W RMS, both channels into 30 shome from 40-22,000 Hz.

Uso with any proempt

Essy to build, nessembles In minutes. Uses two 15 wett

777	112	3	Order By Cat. No. 1	961
TYPE SN7400	SALE .12		7492 7493	.39

-			& Type No.	
TYPE	SALE			
☐ SN74			492	.39
□ 5N74			493	.43
□ SN74			1494	.49
□ SN74			7495	.39
☐ SN74			496	.12
□ SN74			1498	.12
☐ SN74	06 .12		74100	.79
☐ SN74			74107	.25
☐ SN74				.29
☐ SN74			4113	.49
☐ SN74			74114	.25
☐ SN74			4121	.29
☐ SN74		□ SN7	74123	.39
☐ SN74		□ SN7	4132	.65
☐ SN74	23 .12	□ 5N7	74140	.39
☐ 5N74		□ SN7	74145 74151	.59
□ SN743		□ SN7	74151	.55
☐ SN743	37 .12	□ SN7	4153	.55
☐ SN743	38 .14	□ SN7	74155	.49
□ SN744			74156	.29
□ SN744	.49		74157	.59
□ SN744			74156	.49
□ SN744			74161	.48
☐ SN744		□ SN	74163	.69
□ SN744		☐ 5N	74164	.39
□ SN745		☐ SN	74165	.69
☐ SN74!	31 .12	□ SN	74166	.99
☐ \$N74	53 .12		74173	.99
☐ SN74	54 .19		74174	.79
☐ SN745			74175	.69
☐ SN744			74177	.59
☐ SN744	84 .12		74179	1.49
☐ SN744			74180	.39
□ SN74			74182	.29
□ SN74			74190	.79
☐ SN74			74191	.99
☐ SN74			74192	.69
□ 5N74			74193	.69
☐ SN74			74194	.69
☐ SN74			74195	.19
☐ SN744			74197	.69
□ 5N74			74199	.79
□ SN74		□ SN	74200	1.99
☐ SN74			74251	.59
□ SN74			74284	2.49
□ SN741			74285 74298	2.95
☐ SN741	90 .39	I I SN		.99

1	FULL	VE BF	RIDGE	RECTI	FIERS
)	PIV	2 AMP (#1346)	6 AMP (#2456)	10 AMP	25 AMP
(	□ 50	.59	.88	1.29	1.59
3	□ 100 □ 200	.69	.99 1.25	1.69	1.79
1	<b>400</b>	.89	1.50	1.99	2.49
	□ 600 □ 800	1.19	1.75	2.25	3.75
1	□ 800		1.95 Catalog Num	2.50	4.50

### DIGITAL CAPACITANCE METER KIT

Measure any capacitor value from 100 pF to 10,000 uF! Five ranges: 0-1uF, 10uF, 100uF, 1000uF, 10,000uF. Also tests capacity of the process of the process of the country o .5" digits!

### BARGAIN PRICED ONE-LINE SPECIALS

	DARGAIN PRICED ONE-LINE SPECIALS				
	ULTRASDNIC TRANSDUCER, 42kHz, alarma, remote cont. (#5375)				
	1270C BLOCK RELAY, 5A contacts, 5PD1, 700 ohms (#4032)			1.00	
	RED DISC SPECIAL, Erie. mostly marked, pop values (# 5341)	. 150	for	2.00	,
	LONG LEAD DISC CAPACITORS, pop values, asst'd.[# 2598]     TRANSISTOR 'LYTICS, asst, pop values, unright avia! (# 2747).	100	for	\$2.0	0
	☐ TRANSISTOR 'L'TICS, asst. pop values, upright, axial.(# 2747) ☐ MOLEX IC SOCKET PINS, cut to any length.(# 3144)	541	for	\$2.0	0
	AXIAL ELECTROS, asst'd values & canacitance. (# 3227)	200	for	\$2.0	0
	LED DRIVER IC'S untented like 75001.2 Styl good (# 2200)	40	for	2.0	D
	☐ JUMBO RED LEDS, 100% prime, long leads.(# 3369) ☐ LINE CORDS, 18gs, 2 cond, with plug, 5 ft.(# 3843)	10	for :	8 Z. U	
	LINE CORDS, 18gn, 2 cond, with plug. 5 ft. (# 3843)	8 (	for	\$2.0	0
	U TOBULAR CAPACITORS, asst values from 100 of up.(# 35A219)	IT f	lor !	\$1.0	0
	COILS AND CHOKES, RF, AF, osc, peaking, and more.(# 35A297)	60 1	or !	\$1.00	0
	SLIDE SWITCHES, non types from \$257 up /s 1485)	15 1	or !	\$1.00	٥
	9 YOLT BATTERY SMAPS (For and towns for 2007)	20 1	or i	\$1.00	3
			or :	\$1.00	•
	UTILITY AC OUTLET, rect mounting. (# 3582)			\$1.00	
	1 AMP CIRCUIT BREAKERS, glass, thermal # 3905				
	CAPACITOR SPECIAL, discs, mylar, lytics, more   # 2738	100	for	2.00	í
	VOLTAGE REGULATORS, hobby LM320, 340, TO-3 (# 3330)	10	for	2.00	,
	PANEL SWITCHES, slides, rotaries, mod, etc (# 3268)  RESISTOR SPECIAL, % to 1W, carbon, metal (# 3054)	30	for	2.00	,
	HALF WATTERS, resistors, carbon, metal (# 3054)	200	for	2.00	,
	NATIONAL IC BONANZA, linears, 74C0a ROMS (# 2860)	200	for	2.00	
	LM340T VOLTAGE REGULATORS 5 to 24V TO 220 (* 2428)		4	2 00	
	D POLYSTYRENE CAPS, asst'd values, voitage, hi-Q (# 2729)	100	for	2.00	
	BRIDGES, untested, 2, 4, 6, amp, full wave (# 4022)	20	for	2.00	
	QUARTER WATTERS, resistors, metal film, merked (# 3413)  PLASTIC TRANSISTORS, untested, TO-92 (# 2804)	150	for	2.00	,
	PREFORMED RESISTORS, 44, 14, 1W, marked, asst'd (# 2608)	100	for	2.00	j
	PRECISION RESISTORS, W. W. 1W 12 22 marked in 2428	200	for	2.00	
	DIBBED MAN AND THE ALL ALL ALL ALL ALL ALL ALL ALL ALL AL	200	for	2.00	
	□ VOLUME CONTROLS, such (lines, assit a values (# 2597) □ CLOCK CHIPS, Nettonal, hobby & untested, slarm (# 5089) □ MMSSQ2 ZR AMS, hobby, untested (# 3400) □ PUSH SWITCHES, push-to-break, spsi, alarms (# 5289)	20	tor	2.00	
0	CLOCK CHIPS, Netional, hobby & untested, slarm (# 5089)	30	for	2 00	
	MM5262 2K RAMS, hobby, untested (# 3940)	30	for	2.00	
	□ PUSH SWITCHES, push-to-break, spat, alarms [≈ 5289] □ Co-4000 SERIES CMOS, untested, 505 useable yield [≈ 5284] □ CONDENSER MISE, sensitive, 500 ohms 1.5 voite [≈ 3178] □ UMMARKED CAPACITORS, polystyrene, molided, pop values [≈ 3805] □ C SCOKETS, 14, 18 pin, solder tall. [≈ 3821] □ C TRIM POTENTIOMETERS, thumbwasel, screwdriver ass't. [≈ 3345] □ C TRIM POTENTIOMETERS, thumbwasel, screwdriver ass't. [≈ 3345] □ COLOVILLME COUTROLS, sast'd values, duals, singles [≈ 3057] □ SIGNATION CAPACITORS (S. Ham & more [≈ 3250]) □ TERMINALS STIPPING (S. Ham & more [≈ 3136]) □ ME-JENDON LAMPS, all 1004 (2813) □ ME-JENDON LAMPS, all 1004 (2813) □ SHIELOEC CABLE, i cond. miles, the 2413] □ SHIELOEC CABLE, i cond. miles, the 2413]	10	for	2.00	
1	O COMPONEM MANCE S. Intested, 50% useable yield (# 5284)	25	for	2.00	
ř	UMMARKED CAPACITORS assessment 1.5 Volts (# 3178)	*	for	2.95	
ì	IC SOCKETS, 14, 18 pin, solder tall. (# 3821)	234	101	2.00	
Ü	PC TRIM POTENTIOMETERS, thumbwheel screwdriver ass't (# 2248	2.00	4	2 00	
0	SLIDE VOLUME CONTROLS, asat'd values, duals, singles (# 3057)	1:1	for	2.00	
E	CRYSTALS, may include CB, Ham & more (# 3250)	10	tor	2,00	
5	TERMINALS STRIPS, from 2 lugs up (# 3136)	100	for	2.00	
Ļ	SHIELOED CABLE, 1 cond. mikes. phomos. (# 3577)	340	for	2.00	
	SOUND TRICCER sound telepoor	VIL	for .	2.00	
	VEEDER ROOT COUNTER, DOG 998 resettable page   1 Continued	24 1	101	2.00	
	DUAL GATE MOSFET, elm. to 3N200, 3N187, tor RF & Mixer (# \$101)	II.		1.49	
	LCD THERMAL INDICATORS, 88-108 F. 7x1" flavible (# \$198)	- 2	tor	1.00	
	JOYSTICK, four 100K pots, (# 38084)	1		2.95	
0	EECO THUMBWHEEL SWITCH, BCD, 0-7 (#2870A)	1		1.49	- 1
					-
E	DATA ENTRY BUSINESS ARE SUFFICIENT AND	2	for	1.49	- 1
E		20 1	for :	2.00	
č	MINI DIP ICs, linears, untasted 502+ visit non types (# 2248)	751	tor i	2.00	
	LM380 AUDIO IC's, 2 watts on a dip 50x + yield   5284	30	lor	2.00	1
	LINEARS, OP AMPS, untested 50%+ yield, amps-dips-minidips (# 2414)	75	for	2.00	1
		1 1	lor :	1.95	
00		10 1	for :	1.00	- 1
ö	UPRIGHT ELECTROS, asst'd values & capacitance. (# 3226)	40 1	or :	2.00	-
ŏ	CALCULATOR KEYBOARDS 20 keys and un /s . 5274	150 1	lor :	2.00	-
		201	or a	4.00	
	CALCULATOR SWITCHES, SPST-N.O., asst'd, 12" aq. (# 3524)	10	lor	1.00	
	ITT & DIGIT COUNTER, 110VAC, with mounting flange (# 5392)	1.	lor !	1.95	-
		6 f	or	1.00	1

### 8 DIGIT **FREQUENCY** \$77 COUNTER

More features for the Easy to assemble an

SPECIFICATIONS: SENSITIVITY: 25mV to FREQ. RANGE: 10Hz to

POWER READON.

Cat. No. 4049 COUNTER KIT. . . \$77

Cat. No. 4050 COUNTER WIRED & CALIBRATED. . . \$112

Cat. No. 5433 COUNTER WIRED & CALIBRATED. . \$150 TRANSFORMER SALE! Cat. No. 110VAC Primaries 0 3399 0 3323 0 5407 0 5407 0 5395 0 3412 Misc
Open frame
Metal Encased
Open frame
Open frame
Open frame
Open frame
Open frame, PC

SANYO AUDIO

AMPLIFIER

$\sim$				~~
25 4 ft.	Sele 51.98 51.98 51.98 51.98	AT TH	IN PRICES  3 ft. \$1.93  3 ft. \$1.98  2 ft. \$1.98  2 ft. \$1.98	e Ultra flat! e 28 AWG Order by Cat. No. 3939 end conductors.

FREQUENCY COUNTER PRESCALER KIT Fits inside our Frequency Counter Cabinet. Requires Works with all +5VDC. 100mA. With Instruc. tions.

Cat. No. 5213 PRESCALER KIT

\$24.95 kit

\$24.9

Easy to build a complete audin amplifier for heft, tage, AM, FM, PA, and morel Resymme 20-20,000 Hz, lees than 25 fer fortion at full power. Efficient heat radiating construction of the control of the MODULES Typa STK-009 STK-013 STK-028 STK-056 STK-050 STK-014

Basy to rend 35" led digita, dependable MOS/LSI circuitry, Quartz crystal controlled for high securacy! Displays internal frequency atandard at the touch of a button. Built in power supply I flip-top black viral covered wooden cabinet for easy access.



### MICROPROCESSORS! **MEMORIES! SUPPORT!**

Or	der by C	st. No. 3459 and type
□ 8008	\$7.95	□ 8259 19.9S
□ 8080A	9.95	☐ 2102-L1 \$1.59
□ <b>6212</b>	3.50	□ 1103 .79
□ 8214	7.95	□ MM5260 .99
□ 8216	3,50	□ MM5262 .39
□ 8224	3.50	□ MM5280" 3.95
☐ \$228	6.95	☐ MK4200P-11 3.95
□ 8238	7.95	☐ MK4096 3.95
☐ \$251	9.95	□ MK4116 19.95
8253	19.95	□ 1702A 4.95
☐ 8255	10.50	□ MM5202 2.95
□ 8257	19.95	2708 10.95

GIANT SALEI	MINI	TOGGLE	SWITCHES
SWEET			

	SALEI		
	3A 125VAC contacts	Cat. No.	C
۰		4036	SI
	or betteri	☐ 5085	SI
	Top USA	4037	D
	makera!	□ 5422	D
	Makera:	□ 5434	31
	0.7	5087	46
	000	•	cent

Sale 890 990 1.29 1.49 1.69

### HINFAR "POP" OP AMPS

LIMEAN	IUI	חוט	IAII A
Type	Each i	□ NESS6N	.99
□ LM300N	.49	U NESSEV	.29
□ LM300H	.49	O NESSBH	.29
□ LM301V	.25	D NES61N	1.99
□ LM301H	.25	□ NES65N	.89
□ LM307V	.25	□ NES65H	.79
☐ LM308V	.29	□ NES67V	1.20
□ LM308H	.59	☐ LM703H	.39
□ LM309K	.99	☐ LM704H	-10
□ LM311V	.29	☐ LM709H	.19
□ LM320T-6V	.90	LM710N	.29
□ LM322N	.79	LM711H	.39
□ LM322H	.59	□ LM723N	.49
□ LM324N	.69	D LM733N	.59
□ LM339N □ LM340K-SV	.99		.19
□ LM340K-SV	.99	☐ LM741H	.19
□ LM340K-6V	.99	□ LM747H	.39
☐ LM340K-12V	.99	☐ LM1304N	.99
☐ LM340K-15V	.99	☐ LM1310N	.99
☐ LM340K-18V	.99	☐ MC1312N	2.49
□ LM340N-24V	.99	□ LM1414V □ LM1458V	.49
□ LM340T-6V	.99	□ LM1800N	.29
□ LM340T-12V	.99	☐ LM3028H	.69
□ LM340T-15V	.99	□ LM3900N	.29
□ LM340T-18V	.99	□ LM3909V	.69
□ LM340T-24V	.99	□ LM4250H	1.99
□ LM350N	.99	□ 75451	.29
□ LM377N *	1.49	□ 75453	.29
□ LM3795	5.50	75491	.49
LM380N	.89	□ 75492	.49
□ NES31H	1.49	□ 75494	.69
□ NES32N	.25	□ PA263	.77
□ NE540H	2.50	☐ DM8864	.99
O MESSEN	30	0-4 b. T.	

ME555V .39 Order by Type No. Case code: T=TO-220 Power Tab; V=Mini dip: K=TO-3; H=TO-5; N=DIP.

# 

Send for new FREE

20 page catalog including the best bargains ba:

SEMICONDUCTORS
Solar Energy
Computer Components
Fiber Optics
Output
Computer Components
Solar Energy
Fiber Optics
Solar Energy
S

SEND FOR YOURS NOW!

# POLY PAKS® P.O. BOX 942: E12 SO. LYNNFIELD, MA 01940 Terms: Add Postage Rated, Max 200

Terms: Add Postage Rated: Net 30 Phone: (617) 245-3828 Retail: 16-18 Del Carmine St.

MINIMUM ORDER: \$8 Wakefield, MA ORDERING When ordering, always use ORDERING when ordering, always use INSTRUC. sating number, type no, the name of the magazine you are ordering from and the month

TIUNS: Statement and the month

1N914 1000 1N4005 6000 1N4007 10000 1N4148 750 1N4733 5.10 1N753A 6.20 1N758A 100 1N759A 120 1N5243 130 1N5244B 140 1N5245B 150	v 1 v 10 v 1 W v 500 mV	RS mA .05 A .08 A .15 mA .05 Zener .25 Y .	8-pin 14-pin 16-pin 18-pin 22-pin 24-pin 28-pin 40-pin Molex 2 Amp	pcb pcb pcb pcb pcb pcb pcb pcb	S/BRIDGES .20 ww .20 ww .20 ww .25 ww .35 ww .45 ww .50 ww To-3 Sockets 100-prv	.35 .40 .40 .75 .95 .95 1.25	TRAN 2N2222 2N2907 2N3906 2N3904 2N3055 T1P125 LED Green, D.L.747 MAN742 MAN740 MAN82A MAN74A FND359	NPN (2N PNP PNP (Pla NPN (Pla NPN 15 PNP Do Red, Clear 7 seg 5/8' 7 seg com 7 seg com 7 seg com 7 seg com	RS, LEDS, etc. 12222 Plastic .10) 1stic - Unmarked) 1stic - Unmark	.15 .15 .10 .35 .50 .95 .15 1.95 1.25 1.25 1.25
C MOS	ĺ				T T					_
4000 .15 4001 .15 4002 .20 4004 3.95 4006 .95 4007 .20 4008 .75 4009 .35 4010 .35 4011 .20 4012 .20 4013 .40 4014 .75 4016 .35 4017 .75 4018 .75 4019 .35 4020 .85 4021 .75 4022 .75 4023 .20 4024 .75 4025 .20 4024 .75 4025 .20 4026 1.95 4027 .35 4028 .75 4030 .35 4030 .35 4030 .35 4031 .50 4034 2.45 4035 .75 4040 .75 4041 .69 4042 .65 4044 .65 4049 .45 4049 .45 4050 .45 4050 .45 4050 .45 4050 .45 4050 .45 4050 .45	7400 7401 7402 7403 7404 7405 7406 7407 7408 7409 7410 7411 7412 7413 7414 7416 7427 7430 7432 7437 7438 7440 7441 7445 7445 7445 7446 7447 7448 7451 7453 7454 7460 7470 7472	.10 .15 .15 .15 .10 .25 .25 .25 .25 .25 .25 .25 .25 .25 .25	7473 7474 7475 7476 7480 7481 7483 7485 7486 7489 7490 7491 7492 7493 7494 7495 7496 74100 74107 74121 74122 74123 74125 74126 74132 74150 74151 74150 74151 74163 74164 74165 74166 74175	.25 .30 .35 .40 .55 .75 .55 .25 1.05 .45 .75 .60 .80 1.15 .35 .35 .45 .35 .75 .90 .85 .75 .95 .70 .80 .75 .80 .75 .80 .75 .75 .80 .75 .75 .75 .75 .75 .75 .75 .75 .75 .75	74176 74180 74181 74182 74190 74191 74192 74193 74194 74195 74196 74197 74198 74221 74367 75108A 75491 75492 74H00 74H01 74H04 74H05 74H08 74H10 74H11 74H15 74H20 74H21 74H20 74H30 74H50 74H50 74H50 74H50 74H50 74H50	.85 .55 2.25 .75 1.25 .95 .95 .95 .95 .95 .95 .95 .95 .95 .9	74H72 74H101 74H103 74H106  74L00 74L02 74L03 74L04 74L10 74L20 74L30 74L451 74L55 74L72 74L73 74L74 74L75 74L93 74L123  74S00 74S02 74S03 74S04 74S05 74S08 74S11 74S20 74S40 74S51 74S64 74S74 74S112 74S114	.35 .75 .55 .95 .20 .20 .35 .45 .45 .45 .45 .45 .55 .35 .35 .35 .35 .35 .35 .35 .35 .3	74S133 74S140 74S151 74S153 74S157 74S158 74S158 74S194 74S257 (8123)  74LS00 74LS01 74LS02 74LS04 74LS05 74LS08 74LS09 74LS10 74LS11 74LS20 74LS11 74LS22 74LS32 74LS38 74LS38 74LS40 74LS42 74LS51 74LS51 74LS51 74LS51 74LS51 74LS51 74LS53 74LS151 74LS153 74LS151 74LS153 74LS153 74LS153 74LS157 74LS153 74LS157 74LS153 74LS157 74LS164 74LS193 74LS193 74LS193	.20 .20 .20 .25 .25 .25 .25 .25 .25 .25 .25 .25 .36 .30 .65 .35 .35 .35 .55 .40 1.00 .75 .75
4069/74 C04 .25		40					<u> </u>		74LS368	.65
4071 .25 4081 .30 4082 .30 MC 14409 14.50 MC 14419 4.85 4511 .95 74C151 1.90 9000 SERIES 9301 .85 95H03 9309 .35 9601 9322 .65 9602	1.10 .20 .45	MCT2 8038 LM201 LM301 LM308 (Mini LM309H LM309K (344) LM310 LM311D (Mini LM318 (Mini) LM320K5(/9 LM320K12	.65 0K-5)85 .85 ni) .75 ) 1.75	LM3 LM3 LM3 LM3 7809 LM3 LM3 LM3	5 (340T5) .9 340T12 .9 340T15 .9	65 65 65 25 75 95 95 95 95	ATORS, etc. LM340K15 LM340K18 LM340K24 78L05 78L12 78L15 78M05 LM373 LM380 (8-14 P) LM711	1.25 1.25 1.25 .75 .75 .75 .75 2.95 1N).95	LM723 LM725N LM739 LM741 (8-14 LM747 LM1307 LM1458 LM3900 LM75451 NE555	1.10 1.25 .65 .50 .65 .35
MICRO'S, RAMS, CP	νυ's, 🗍								NE565	.95
74S188 3.00 8214 1702A 4.50 8224	8.95 3.25		CI	RCLE NO. 25	ON FREE INFORMAT	ION CARD	NLIMITE			1.25 .95
8080 8.95 2708	6.00 8.50 8.50 1.50 1.50 2.00 1.00 -4 4.95 9.50 0 8.50	A O Discounts ava	II orders si pen accou iilable at OE s Prime/Gua	714) 278 hipped p nts invito M Quantit tranteed.	3-4394 (Calii repaid ed ies Califorr All orders ship	f. Res.) No COi nia Resid sped same	California 921 minimum D orders accepents add 6% Saleeday received. Express / BankA	oted s Tax	SPECIA DISCOU Total Order \$35 - \$99 \$100 - \$300 \$301 - \$1000	NTS Deduct 10% 15% 20%

INTEGRATED CIRCUITS

### DIGI-KEY CORPORATION

Quality Electronic Components

MN., AK., HI. RESIDENTS

218-681-6674

DON'T FORGET OUR DISCOUNTS WHEN COMPARING PRICES

CASO46 CATO24

CL3996
(1735) M. (1737) M.

1.38 1.35 1.10 1.90 .48 .48 .48 .48 .48 .48

3 H5/10 3 40/10 4 25/10 6 60/10 2 30/10 2 30/10 2 85/10 5 70/10

8.00/10 9.10/10

SILICON

SPDT 15 1 25/10 10:00 6 SPDT 19 1 70/10 13:00 6 DPDT 23 2:00/10 19:00 6

MOLEX I.C. SOCKET PINS MICROPROCESSORS

20 50, 27 00, 25 50, 51 00, 59 50,

1.02 1.02 1.02 1.14 1.14 1.14 1.34 1.06 84 2.50 1.18 1.06 88 86 86 86 86 1.90 1.70 1.70 1.70

I.C. SOCKETS

80C95N 80C96N 80C97N 80C98N 74C901N 74C902N 74C909N 74C926N

I.C.'S . RESISTORS . TRANSISTORS . CAPACITORS . DIODES . I.C. SOCKETS & PINS . SWITCHES CLOCK MODULES . OPTOELECTRONICS . BREADBOADING & TESTING DEVICES . DRAFTING SUPPLIES CLOCK MODULES • OPTOELECTRONICS • BRAD BOADING & TESTING DEVICES • DRAFTING SUPPLIES

DATA BOOKS • HEAT SINKS • WIRE • TOOLS ... AND MORE ... WRITE FOR FREE CATALOG ......




Trouble-free Module!

270° Swivel Mount!

Inlaid Walnut Chrome Trim Bezel! Ideal for Car, Van

or Boot! • 3-5/8"x2-3/16" Tall x



or 25. and 5 seconds per day over the range of -25. to 65.

AN ATTRACTIVE INLAID WAINUTE A KIRADER TRIM BEZE!—Designed to be either flush mounted or used as a face plate for the enclosure. Its deep recessed display eliminates glare and reflection while its blue acrylic filter provides aptimum display contrast.

A NON-GLART BLACK ENCLOSURE WITH A 270° SWIVEL BRACKET—Is made of ABS plastic and designed for mounting on under or against the ceilina dash, or almost arrivelver in your car van or boat for use as a back box if you choose to flush mount the bezel. The enclosure - bezel combination can be flush mounted no paneling up to \$16° thick and in addition is designed to lit between the ribs at most vans.

vans.

3 PUSH BUTTON SWITCHES— For quick and simple setting of hours, minutes, and display activation, with the ignition off. These switches can be mounted directly on the bezel or enclosure or mounted remately if you profer.

A SET OF EASY TO FOLLOW INSTRUCTIONS - To guide you step by step

MA1003 Clock Module and Switches only . . . . 15.95 401 Bezel and Enclosure only 5001K Digi-Clock Kit (includes MA1003 and 401) . . 21.90







ADAM OSBORNE MICROPROCESSOR BOOKS

MAMON BASIC PROGRAMS
L WITH COST ACCOUNTING IN BASIC DESIGN

ITE COMPONENTS ITE POWER SUPPLIES & CONVERTERS OR AUDIO AMPERIERS

UTER
E MINICOMPUTER & MICROCOMPUTERS.
A MICROCOMPUTERS
PRINCE
DDR; MICROCOMUTER INTERFACING AND

21546 ND 21548-ND 71540-NO

ARDWARE INTERFACING

COMMUNICATIONS; AMATEUR RADIO
APPUR 1555 AND ANGASUREMENTS

FROM A ANATUR
REAL-CLASS ANATUR
REAL-CLASS ANATUR INCENS HANDBOOK (7NO EDITS
IN AND UR ANTENNA DIMENSION CHARTS

PRATICHAL COURT TRAINING STEEM

REAL-CLASS AND TRAINING STEEM

PRATICHAL COURT EMBINIOS STEEM DYTIGN)

LASS RADIOTELEPHONE LICENSE HANDROOK

ATH (DIT)

ER FUNDAMENTALS AND APPLICATIONS

HI-BEAR COMMUNICATIONS

TINE RADIOTELEGRAPH OPERATOR LICENSE

GESTIONS AND ANSWERS ARGET ELECT

71144.ND

20586.90

21314-ND 20982-ND

. 20641-ND 20642-ND 70643-ND 20644-ND 20645-ND 71450-ND 28587-ND

21175 ND 20921-ND

20930 ND 21334 ND 21173 ND 21219 ND 20927 ND

24025-ND 71125-ND

DIOCOMMUNICATIONS.

JOLAR ENRRGY FOR RADIOCOMMUNICATIONS A
N-POWER LECTRONIC/FLECTRYC APPLICATIONS
A BROADCASTING - FOLIPPIANT - OPERATION -

MEFERTINES

MEFERT

IT ECTRICITY & ELECTRONICS HEROM TO HIDMIDICAL ELECTRO INTRODUCTION TO BIOANDICAL ELECTIONICS OPPOSICIONES ARS OR BECTROMY FOWER ARCS OR BEACH ON PRACTICAL PROPERTY OF THE PROPERTY

SER ESCHEDISTA AND BETROOK TOW TO ESCHEDISTA

BET DETECTION

BETT DETECTION

B

SPACE MAG GUIDE
JECTS.
ALLING ELECTRONIC INSTRUSION
ITHORP
XIMITY DETICTORS & MITAL LOCAL

2.1/8" Deep! Quick and Easy To Install! Part No. 5001K

CLOCK MODULE **ALE OF SALES** MA1010 0.84" High Digits

JMJ DIGITAL DISPLAY
BETEL
FOR MA1002 AND MA1010 \$4.95

144-46 11.95 144-00 9.95

PATENTEO CHROMAFR.TER SCREEN, DE CAST METAL FRAME MOBRITS IN PANELS UP TO JUIS" THICK, NO EXPOSED HARDOWARE, SCRATCH RESISTANT AND EASILY CLEANED, ELIMINATES GLARE.

MOUNTING ADAPTERS AVAILABLE TO SIMPLIFY MOUNTING AND ASSURE PERFECT ALIGNMENT. 420 MOUNTING ADAPTER FOR MATOD & MATOD2
421 MOUNTING ADAPTER FOR MATOD 1

DIGI-KEY MEANS QUALITY PRODUCTS
TOLL FREE WATS • VOLUME DISCOUNTS
• PREPAID SHIPPING AND INSURANCE •

NEW! The NIBBLER'



AT A MICROPRICE!

EATURES:
Assembled and Tested, yet only \$149.95
Standard 1.57 by 6.57 card with 72 pin edge
connector pattern
All IC's are accised for easy maintenance
Moments expandable to 28M.
This Speak Banks (100) and 100 card
This Speak Banks (100) and 2K of RAM.
Easily Interfaced with CRT or Teletype
Easily Interfaced with CRT or Teletype
The Most Annual Ray of Easily Interfaced.

8080A CHIP

1.46

ST. PLUS SIXTEEN 2102AN-4L

\$44.95

DOUBLE DIGIT DISCOUNTS SAVE YOU EVEN MORE! VOLUME DISCOUNT & HANDLING CHARGE HANDLING VOLUME

CHARGES 0.00-\$ 4.99... Add \$2.00 5.00-\$24.99... Add \$0.75 25.00-\$49.99... Add \$0.50 50.00-\$99.99... Add \$0.25

DISCOUNT

0.00-\$ 24.99 ... NET 25.00-\$ 99.99 . Less 10% 100.00-\$499.99 . Less 15% 500.00-\$999.99 . Less 20% 000.00 & Up . . Less 25% Orders Accepted by Phono or Mail
MasterCharge \* Bonk-Americard \* COD \* Check
P.O. Box 677, Thief River Falls, Minn. 56701 Money Order (218) 681-6674



Bishop COOLGLO: Light Table

566 F394 BID

PROVERSS
PROVERS FOR FORTRAN PROGRAM
SHOOTING TRACTICAL DIGITAL
HIDDTING TRACTICAL DIGITAL
HIDDTING TRACTICAL DIGITAL
FROGRAMMING PROVINS

DU CAN BUILD



Cet. Ne. 3200-ND . ... \$139.5

50 VOLT DISC

STRANDED HOOK UP WIF 20 gp PVC2 50/100\* 10.00 22 gp PVC2.60/100\* 11.25 24 gp PVC2.86/100\* 11.25

P.O. Box 677 \* \* \* \* \* \* \* \* \* \* \* \* \* \* CIRCLE NO. 15 ON FREE INFORMATION CARD

### **COMPUTER INTERFACES & PERIPHERALS**

For free catalog including parts lists and schematics, send a self-cadressed stamped envelope.

### APPLE II SERIAL I/O **INTERFACE**\*

Baud rate is continuously adjustable from 0 to 30,000 • Plugs into any peripheral connector . Low current drain. RS-232 input and output . On board switch selectable 5 to 8 data bits, 1 or 2 stop bits, and parity or no parity either odd or even . Jumper selectable address . SOFTWARE . Input and Output routine

**MODEM\*** 

• Type 103 • Full or half

duplex • Works up to 300

baud . Originate or Ans-

wer . No coils, only low

cost components • TTL

input and output-serial .

Connect 8 ohm speaker

with parts \$27.50

Part no. 6085

Part no. 109



from monitor or BASIC to teletype or other serial printer. • Program for using an Apple II for a video or an intelligent terminal. Also can output in correspondence code to interface with some selectrics. Board only - \$15.00; with parts - \$42.00; assembled and tested - \$62.00

### T.V. TYPEWRITER

Part no. 106

 Stand alone TVT • 32 char/line, 16

lines, modifications for 64 char/line included • Parallel ASCII (TTL) input . Video output • 1K on board memory . Output for computer controlled curser . Auto scroll .



Non-destructive curser . Curser inputs: up, down, left, right, home, EOL, EOS . Scroll up, down . Requires +5 volts at 1.5 amps, and -12 volts at 30 mA • All 7400, TTL chips . Char. gen. 2513 . Upper case only . Board only \$39.00; with parts \$145.00

### **8K STATIC** RAM

Part no. 300

• 8K Altair bus memory • Uses 2102 Static memory chips . Memory protect . Gold contacts . Wait states . On board regulator • S-100 bus compatible • Vector input option . TRI state buffered . Board only \$27.50; with parts \$160.00

### **RF MODULATOR\***


Part no 107

· Converts video to AM modulated RF, Channels 2 or 3. So powerful almost no tuning is reguired. On board regulated power supply makes this extremely stable. Rated very



highly in Doctor Dobbs' Journal. Recommended by Apple. • Power required is 12 volts AC C.T., or +5 volts DC • Board \$7.60; with parts \$13.50

### TIDMA \*



• Tape Interface Direct Memory Access • Record and play programs without bootstrap loader (no prom) has FSK encoder/decoder for direct connections to low cost recorder at 1200 baud rate, and direct connections for inputs and outputs to a digital recorder at any baud rate. • S-100 bus compatible • Board only \$35.00; with parts \$110.00

### RS 232/TTY\* **INTERFACE**

Part no 600

· Converts RS-232 to 20mA current loop, and 20mA current loop to RS-232 . Two separate circuits • Requires +12 and -12 volts . Board only \$4.50, with parts \$7.00



### **TAPE INTERFACE\***

**DC POWER SUPPLY\*** 

• Board supplies a regulated +5 volts

at 3 amps., +12, -12, and -5 volts at

1 amp. • Power required is 8 volts AC

at 3 amps., and 24 volts ACC.T. at 1.5

amps. . Board only \$12.50; with

parts excluding transformers \$42.50

Part no. 111

· Play and record Kansas City Standard tapes • Converts a low cost tape recorder to a digital recorder • Works up to 1200 baud . Digital in and out are TTL-serial . Output of board connects to mic. in of recorder . Earphone of



recorder connects to input on board . No coils . Requires +5 volts, low power drain • Board \$7.60; with parts \$27.50

### **UART & BAUD RATE GENERATOR\***

· Converts serial to parallel and parallel to serial . Low cost on board baud rate generator . Baud rates: 110, 150, 300, 600, 1200, and 2400 • Low power drain +5 volts and -12 volts required

• TTL compatible • All characters contain a start bit, 5 to

8 data bits, 1 or 2 stop bits, and either odd or even parity. · All connections go to a 44 pin gold plated edge connector . Board only \$12.00; with parts \$35.00 with connector

### RS 232/TTL\* **INTERFACE**

Part no. 232

 Converts TTL to RS-232 and converts RS-232 to TTL • Two separate circuits

Requires -12 and +12 volts

 All connections go to a 10 pin gold plated edge connector . Board only \$4.50; with parts \$7.00 with connector add \$2.00



P.O. Box 21638, San Jose, CA. USA 95151 Dept. PE,

### To Order:






Mention part number and description. For parts kits add "A" to part number. In USA, shipping paid for orders accompanied by check, money order, or Master Charge, BankAmericard, or VISA number, expiration date and signature. Shipping charges added to C.O.D. orders. California residents add 6.5% for tax. Outside USA add 10% for air mail postage, no C.O.D.'s. Checks and money orders must be payable in US dollars. Parts kits include sockets for all ICs, components, and circuit board. Documentation is included with all products. All items are in stock, and will be shipped the day order is received via first class mail. Prices are in US dollars. No open accounts. To eliminate tariff in Cahada boxes are marked "Computer Parts" Dealer inquiries invited. \* Circuits designed by John Bell 24 Hour Order Line: (408) 226-4064

P.D. Box 4430C Santa Clara, CA 95054 For will call only: (408) 988-1640

**ELECTRONICS** 

CLOCK MODULES Complete alarm

2322 Walsh Ave



Same day shipment. First line parts only. Factory tested. Guaranteed money back. Quality IC's and other components at factory prices

### INTEGRATED CIRCUITS

								ready to hook up with transformer ar switches. Very compact with .50° ar
7400TTL 7400N	.17	LM340T-18 LM340T-24	1,11	CD4511 CD4515	2.52	8212 8214	2 90 8 00	.84" digits. MA1002A, C or E .50" 8.5
7402N 7404N	.17	LM343H LM370	4.50	CD4516	2.52 1.10 1.02	8216 8224	2.90 2.90	102P3 Transformer 2.2
7409N 7410N	.23	LM377 LM379	4.50	CD4520	1.02	822B	5.35	102P2 Transformer 2.2
7414N	.63	t M380N	5.00	CD4527 CD4528 CD4553	1.51	8251 8253	8.50 10.00 9.25	Special transformer and six switches when purchased
7420N 7422N	1,39	LM381 LM382	1.60	CD4553 CD4566	5.75	8255 8 <b>257</b>	9.25	w/module 2.9
7430N 7442N	.20	LM703H LM709H	.4(	CD4583 CD4585	4.50	8259 CDP1802CD	19.50 19.50 19.95	MA1903 car module .3" green fluor, display 15.5
7445N	.69	LM723H/N	.50	CD40192	3 00	CDP1802D	25.00	RESISTORS % watt 5%
7447N 7448N	.60	LM733N LM741CH	.67	74C04	3 00 .28 .33	CDP1861 6820	12.95 9.95	10 per type .03 1000 per type .012
7450N 7474N	.17	LM741N LM747H/N	25 .62 35	74010	28	6850 6502	12.95	10 per type .03 1000 per type .012 25 per type .025 350 piece pack 100 per type .015 5 per type 6.75
7475N 7485N	.49	LM748N	35	74C14 74C20	2.10			KEYBOARDS 56 key ASCII keyboard kill \$62.50
7489N	2.00	LM1303N LM1304	82 1.10 1.27	74C30 74C48	1.95 .75	Solder Tin Low PIN 1 UP PII	TS Profile	
7490N 7492N	.43	LM1305 LM1307	1.27	74C74 74C76	1 40	PIN 1 UP PII 8 .15 23	N 1UP	53 key ASCII keyboard kit 55.00 Fully assembled 65.00 Enclosure 14,95
7493N 7495N	.43	LM1310 LM1458		74C90 74C93	1.15	8 .15 27 14 .18 24 18 .20 20	35	LEDS
74100N	.90	LM1800	1.75	74C154	3.00	18 .27 36	5 .58	Red T018 15 Green, Orange, Yellow T018 20 Jumbo Red 20
74107N 74121N 74123N	.90 .29 .34	LM1812 LM1889	7.50 3.00 1.75	74C154 74C160 74C175	1.44	20 .29 40 3 level with wrap	.57 oold	Green, Orange, Yellow T018 20 Jumbo Red 20
74123N 74125N	.59 .39	LM2111 LM2902	1.7 <u>5</u> 1.5Œ	74C192 74C221	1.65	3 level wire wrap 14 pm 25 1 2 level 14 pin ww	6 pm .27	Green, Brange, Yellow Jumbo 25 Clipite LED Mounting Clips 8/\$1.25
74145N 74150N	.69	LM3900N LM3905	.6C	740905 740906	3.00			(specify rad, amber, green, yellow, clear)
74151N	69	LM3909N	.61	740914	1.95	WIRE WRAP L PIN PII 14 .25 24	M.	CONTINENTAL SPECIALTIES in stock Complete line of breadboard test equip MAX-100 8 digit Freq. Ctr. \$128.95
74154N 74157N	1.00	MC1458V NE540L	2.89	74C922 74C923	5.50 5.50	16 27 28	.86	MAX-100 8 digit Freq. Ctr. \$128.95
74161N 74162N	.87	NESSON NESSSV	.65	740925	6.95 6.95	18 .57 40	1.23	OK WIRE WRAP TOOLS in stock Portable Multimeter \$18.00
74163N 74174N	.87 .96	NE556A NE565A	.43 .79 1.00	74C926 74C927	6.95	UART/FIFO	0.00	DIGITAL THERMOMETER SAR SO
74175N	.90	NE566V	1.50	INTERFACE		AY5-1013 AY5-1014	5.50 7.50 6.95	Batt. oper, General purpose or medical 32"-230"f. Disposable probe cover
74190N 74192N	1.15 .87	NE567V NE570B	1.50 1.20 5.00	8095 8096	.65 .65	3341	6.95	m.2° accuracy. Comp. Assy in compact case
74193N 74221N	.85 1.55	NE571B 78L05	5.00	9097 8098	.86 .65	PROM 1702A	3.95	COMPUTED BOARD WITE
74298N 74365N	.65	78L08	.50 70	8T09 8T10	1 25	N82S23	2.95	8K RAM Board Kit \$134.9 4K EPROM Kit 114.9
74365N	.66	78M05	85	8T13	4.50	N82S123 N82S126	2.95 3.50 3.75	1/O Board Krt 44 5 Extender Board w/connector 12 5
74367N	.66	75108 75491CN	1 75 50	8T20 8T23	5.50 3.10 3.50	N82S129 N82S131	3.75	
74LSOON	25	75492CN 75494CN	.55	BT24	3.50	N82S136 N82S137	3.75 8.75 8.75	16K EPROM board kit wro PROM5 74 5 16K Static RAM board kit 395 0
74LS02N 74LS04N	.25 .25	A to D CONVE		8725 8726	3.20 1.69 2.75	2708 DM8577		Video Interface board kit 125.0 16K EPROM board kit wro PROM5 74.5 16K Stane RAM board kit 395.0 North Star Floppy Disk Kit 5665.0 Additional Drive Kit 415.0
74LS05N	25 25 25	8038B	3.50	8728 8797	1,69	8223 2716T1	2.90	SPECIAL PRODUCTS
74LS08N 74LS10N	25	8700CJ 8701CN	13.95 22.00	8198	1.69	2716T1 2716 Intel	22.50 48.00	SPECIAL PRODUCTS MMS855 Stopwatch Timer 9.00 PC board 7,50 Switches Mom Pushbutton .27
74LS13N 74LS14N	.40	8750CJ LD130		MOS/MEMCHY 2101-1	7 RAM 3.95			Switches Mom Pushbutton .27
74LS20N 74LS22N	25 25	9400CJV/F	9.95 7.40	2102-1	.95	CHYSTALS 1 MHz	4.50	J DDS SHOR
74LS28N	41	ICL7107	9.50 14.25	2102AL-4 21F02	1.60	2 MHz 4 MHz	4.50 4.25 4.25	3 Digit Universal Counter Board Kit Operales 5-18 Volt OC to 5 MHz typ125" LED display 10,50 Volce actuated switch50
74LS30N 74LS33N	.25	CMOS		2104A-4 2107B	4.95 4.95 3.75	5 MHz 10 MHz	4.25	Operates 5-18 Volt DC to 5 MHz
74LS38N 74! S74N	36 35 47	CD34001 Fair.	.50 16	2111-1 2112-2	3.75 3.95	10 MHz	4.25 3.90 3.90	Voice actuated switch .50
74LS75N 74LS90N	.51	CD4000 CD4001 CD4002	.21	2114 4116	8.50 17.95	20 MHz 32 MHz 32768 MHz	3.90	Paratronics 100A Logic Analyzer Kit \$224.00
74LS93N	.51	CD4006 CD4007	1.10	2513B 21L02-1	6.30	1,8432 MHz	3.90 4.00 4.50 1.20 1.95	Model 10 Trigger
74LS95N 74LS107N	1.89	CD4008	.21	MM5262	1 49	1,8432 MHz 3 5795 MHz 2,0100 MHz	1.95	Model 150 Bus
74LS112N 74LS113N	.35 35	CD4009 CD4010	.39	MM5280 MM5320	3.00 9.95	2 097152 MHz	4.50	Grabber Kit \$369 00 TRANSFORMERS
74LS132N 74LS136N	.72	CD4011 CD4012	.21	MM5330 PD411D-3	5 94	2.4576 MHz 3.2768 MHz 5.0688 MHz	4.50 4.50	6V 300 ma 3.25
74LS151N	.67	CD4013 CD4014	.36	PD411D-4	4.00 5.00	5.185 MHz 5.7143 MHz	4.50 4.50	6V 300 ma 3.25 12 Voll 300 ma transformer 1.25 12.6V CT 600 ma 3.75
74LS155N 74LS157N	67	CD4015	86	P5101L 4200A	13.95	5 5536 MHz	4,50	12V 25D ma wall plug 2.95 12V CT 250 ma wall plug 3.50
74LS 162N 74LS 163N	.91	CD4016 CD4017	.36	82525 91L02A HD0165-5	9.95 2.90 1.75	14.31818 MHz 18.432 MHz	4,50 4,25 4,50	24V CT 400 ma 3 95 10V 1.2 amp wall plug 4.85
74LS174N 74LS190N	1.06	CD4018 CD4019	94	HD0165-5 MM57100	6.95 4.50	22.1184 MHz	4.50	18V 6 amp 12.95
74LS221N 74LS258N	1.95	CD4020 CD4021	1.02	GIAY38500-1 MCM6571A	9.95	CONNECTORS		
74L5367N	.89	CD4022 CD4023	86	9368	9.95 3.50	44 pin edge 100 pin edge	2.00 4.50	MAN1 CA 270 2:90 MAN3 CC 125 .39 MAN72/74 CA/CA .300 1:00
LINEAR		CD4024	.75	410D 416	10.00	100 pin edge W	₩ 5.25	DL704 CC .300 1.25 DL707/DL7078 CA .300 1.00
CA3045 CA3046	.90 67	CD4025 CD4026	1.51	CLOCKS		KEYBOARD ENC	ODEAS	DL727/728 CA/EC 500 1.90
CA3081 CA3082	1.80	CD4027 CD4028	.36	MM5309 MM5311	3.60 3.60 4.80 3.60	AY5-2376 AY5-3600	\$12,50 13.50 5.50 5.50	DL747/750 CA/CC 600 1.95
CA3089 LM301AN/AH	1.90 2.95 .35	CD4029 CD4030	1.02	MM5312	4.80	74C922 74C923	5.50	FN0359 CC .357 .70
LM305H	.87	CD4035 CD4040	1.02	MM5313 MM5314	3.60 3.90 4.00	HD0165-5	8.95	FND503/510 CC/CA 500 .90
LM307N LM308N	.89	CD4042	7.02	MM5315 MM5316	5.00	IC Test CHps		
LM309H LM309K	1.15	CD4043 CD4044	.63 .63	MM5318 MM5369	3.60	Red .55	.47 .47	4 digit bubble 80 DG8 Fluorescent 1.75 DG10 Fluorescent 1.75
LM311H/N LM317T/K	.90 Z.92	CD4046 CD4049	1 67	M M5841 M M5865	14.45	Black .55	.47	DG10 Fluorescent 1,75 5 digit 14 pin display 1,00
LM318	1.35	CD4050	36	CT7001	7.95 5.80	Keyer 8043	14.50	5 dight 14 pin display 1,00 NSN69 9 digit display .60 7520 Clairex photocells .39
LM320K-5 LM323K-5	1.20 E.95	CD4051 CD4060	1.13 1.42 71	C17002 C17010	8.95 8.95 7.25	TRANSISTORS	/SOCK	FILSTI Hex 9.50
LM320K-12 LM320K-15	1 35 1 35	CD4066 CD4068	71	CT7015 MM5375AA/N	7.25 3.90	2N2222A 2N3904	.18	COMPUTER GRADE CAPS 1500 mtd 200V 4.50
LM320T-5 LM320T-8	1,60	CD4069 CD4070	40	MM5375AA/N MM5375AB/N		2N3904 2N3906	.18	2000 mfd 45V 2.50
LM320T-12	# 50	CD4071	21	7205 7207	16.50 7.50 15.95	2N3055	.69	5500 25V 2.50
LM3201-15 LM324N	1 60 1 15 1 55	CD4072 CO4073	21 21 21	7208 7209	15,95 4,95			5800 40V 3 00 6100 40V 3.00
LM339N LM340K-5	1, 10	CD4075 CD4076	1.75	DS0026CN DS0056CN	4.95 3.75 3.75			6100 50V 3.00
LM340K-8 LM340K-12	1.10	CD4078 CD4081	40	MM53104	2.50			8000 55V 2.50
								94 <b>00</b> 65V 3 00

### QUEST Cosmac Super Elf Computer \$106.95

Compare features before you decide to buy any other computer. There is no other computer on the market today that has all the desirable benefits of the Super Elf for so little money. The Super Elf is a small single board computer that does many blg things. It is an excellent computer for training and for learning programming with its machine language and yet it is easily expanded with additional memory, Tiny Basic, Ascii Keyboards, video character generation, etc.

The Super Elf includes a ROM monitor for pro ram loading, editing and execution with SINGLE STEP for program debugging which is not cluded in others at the same price. With SINGLE STEP you can see the microprocessor chip operating with the unique Quest address and data bus displays before, during and after executing instructions. Also, CPU mode and instruction cycle are shown on several LED indicator lamps

An RCA 1861 video graphics chip allows you to connect to your own TV with an Inexpensive video. modulator to do graphics and games. There is a speaker system included for writing your own nusic or using many music programs already written. The speaker amplifier may also be used to drive relays for control purposes.

A 24 key HEX keyboard includes 16 HEX keys plus load, reset, run, input, memory protect,

### Super Expansion Board with

This is truly an astounding value! This board has been designed to allow you to decide how you want it optioned. The Super Expansion Board comes with 4K of low power RAM fully address-able anywhere in 64K with built-in memory protect and a cassette interface. Provisions have een made for all other options on the same board and it fits neatly into the hardwood cabinet alongside the Super Elf. The board includes slots for up to 6K of EPROM (2708, 2758, 2716 or TI 2716) and is fully socketed (\$12.00 value). EPROM can be used for the monitor and Tiny Basic or other purposes.

A IK Super ROM Monitor \$19.95 is available as an on board option in 2708 EPROM which has been preprogrammed with a program loader/ editor and error checking multi file cassette read/write software, (relocatible cassette file) another exclusive from Quest. It includes register save and readout, video graphics driver with blinking cursor and block move capability. The Super Monitor is written with subroutines allowing users to take advantage of monitor functions

memory select, monitor select and single step. Large, on board displays provide output and optional high and low address. There is a 44 pin standard connector for PC carcs and a 50 pln connector for the Quest Super Expansion Board. Power supply and sockets for all IC's are included in the price plus a detailed 90 page instruction manual

Many schools and universities are using the Super Elf as a course of study. OEM's use it for training and research and development.

Remember, other computers only offer Super Elf teatures at additional cost or not at all. Compare before you buy. Super EII Kit S186.95. High address option \$8.95, Low address option \$9.95. Custom Hardwood Cabinet with drilled and labelled front panel \$24.95, NiCad Battery Backup Kit \$4.95. All kits and options also come completely assembled and tested.

Questdata, a 12 page monthly software publication for \$802 computer users is available by sub-scription for \$12.00 per year.

### Tiny Basic for ANY 1802 System

Cassette \$10.00. On ROM Monitor \$38.00. Super Elf owners, 30% off. Object code listing or paper tape with manual \$5.50 Original ELF Kit Board \$14.95.

### Cassette Interface \$89.95

simply by calling them up. Improvements and revisions are easily done with the monitor. If you have the Super Expansion Board and Super Monitor the monitor is up and running at the push of a button.

Other on board options include Parallel Input and Output Ports with full handshake. They allow easy connection of an ASCII keyboard to the input port. RS 232 and 20 ma Current Loop for teletype or other device are on board and if you need more memory there are two \$-100 slots for static RAM or video boards. A Godbnut 8K RAM board is available for \$127.95. Parallel I/O Ports \$9.85, RS 232 \$4.50, TTY 20 ma I/F \$1.95, S-100 \$4.50. A 50 pin connector set with ribbon cable is available at \$12.50 for easy connection between the Super Elf and the Super Expansion Board.

The Power Supply for the Super Expansion Board is a 5 amp supply with + 8v  $\pm$  18v + 12v - 5v. Regulated voltages are +5v & +12v \$29.95. Deluxe version includes the case at \$39.95.

### **Auto Clock Kit**

\$15.95 DC clock with 4-50" displays. Uses National MA-1012 module with alarm option. Includes light dimmer, crystal timebase PC boards. Fully regulated, comp. instructs. Add \$3.95 for beau tiful dark gray case. Best value anywhere

RCA Cosmac VIP Kit 229.00 Video computer with games and graphic

Not a Cheap Clock Kit \$14.95

Includes everything except case, 2-PC boards 6-.50" LED Displays. 5314 clock chip, transformer, all components and full instrucs. Green and orange displays also avail. Same kit w/.80" displays. Red only

60 Hz Crystal Time Base Kit \$4,40

Converts digital clocks from AC line frequency to crystal time base. Outstanding accuracy. Kit Includes: PC board. MM5369, crystal, resistors, capacitors and trimmer

### Digital Temperature Meter Kit

Indoor and outdoor. Switches back and forth. Beautiful, 50" LED readouts. Nothing like it available. Needs no additional parts for com-plete, full operation. Will measure -100° to +200°F, tenths of a degree, air or liquid Very accurate. Beautiful hardwood case w/bezel

NiCad Battery Fixer/Charger Kit Opens shorted cells that won't hold a charge and then charges them up, all in one kit w/full parts and instructions

**PROM Eraser** \$49.95

Clock Calendar Kit \$23.95 CT7015 direct drive chip displays date and

time on .6" LEDS with AM-PM indicator. Alarm/doze feature includes buzzer. Complete with all parts, power supply and instructions.

TERMS: \$5.00 min. order U.S. Funds. Califresidents add 6% tax. BankAmericard and Master Charge accepted. Shipping charges will be added on charge cards.

### Sinclair 31/2 Digit Multimeter

Batt./AC oper. 1mV and .1NA resolution. Resistance to 20 mag. 1% accuracy. Small, portable. completely assem. In case. 1 yr. guarantee. Best value ever \$50 85

Video Modulator Kit Convert your TV set into a high quality monitor without affecting normal usage. Complete kit with full instructions.

2.5 MHz Frequency Counter Kit Complete kit less case \$37.50 30 MHz Frequency Counter Kit Complete kit less case

1978 IC Update Master Manual

1978 IC Update Master Manual \$30.00. Complete IC data selector, 2175 pg. Master reference guide. Over 42,000 cross references Free update service through 1978. Domestic postage \$3.50. Foreign \$6.00

Stopwatch Kit \$26.95 six digit battery operated, 2-5 volts 3.2768 MHz crystal accuracy. Times to 59 min., 59 sec., 99 1/100 sec. Times std., split and Taylor. 7205 chip, all components minus case. Full instructions.

D Connectors R\$232

25 Pin Subminiatures			
D825P	2.95	DE9P	1.50
D825S	3.95	DE9S	1.95
Cover	1.50	DA15P	2.10
RS232 Complete Set	6.50	DA15S	3.10

C. 100 Computer Board

3-100 Computer Boards	
8K Static RAM Kit	\$127.00
16K Static RAM Kit	265.00
24K Static RAM Kit	423.00
32K Dynamic RAM Kit	449.00
64K Dynamic RAM Kit	945.00
8K/16K Eprom Kit (less PROMS)	\$89.00
Video Interface Kit	\$139.00
Motherhoard \$20 Eutender D	oned 60 00

FREE: Send for your copy of our NEW 1978 QUEST CATALOG. Include 28g stamp.

PORTABLE (2.7"Hx6.4"Wx7.5"D)

TRACE MS-215

\$435.00

TRACE MS-15

\$318.00

28.00 22.00 18.50

ASTRO
COM1671 42.00 36.90 32.50
DUAL BAUD RATE Generator
COM5036 13.20 10.60 8.80
BAUD RATE GENERATOR
COM5046 11.00 8.80 6.95

BAUD HAILE GENERAL OF COMBO46 11.00 8.80 6.95 Multi-Protocol Syn Trans/Receiver COM5025 64.00 48.00 36.00 KEYBOARD ENCODERS KR2376ST 12.00 9.60 8.00 KR360STP 12.00 9.60 8.00 EA2007APC 13.50 12.50 11.00 EA2030PC 13.50 12.50 11.00 EA2030PC 13.50 12.50 11.00

DOT Matrix Character Generator CG5004L 30.00 24.00 20.50 CRT CONTROLLER

WITH RECHARGEABLE BATTERIES & CHARGER VAILABLE OPTIONS - usable on both the MS-215 and the MS-15 41-140 Leather Carrying Case \$45.00 - 41-141 10 to 1 Probe \$24.50

DIP SWITCHES JS8722-03 \$1.40 SPST SLIDE TYPE JS8722-04 1.70 JS8722-01 \$1.00 JS8722-05 1.75 JS8722-02 1.08 JS8722-06 1.80 JSB722-07 \$1.85 JS8722-01 \$1.00 JS8722-05 1.75 JS8722-09 2.95 JS8722-02 1.08 JS8722-06 1.80 JS8722-10 2.20 Dash No. indicates number of switch positions on DIP Switch.

ALU	MINUM	ELECTRO	LYTIC	(RADIAL	LEAD)	TO	PQI	JAL	ITY
mtd	10 volt	16 voit	25 volt	35 volt	50 volt			-	
1	8/\$1.00	7/\$1.00	7/\$1.00	7/\$1.00	6/\$1.00	PLES	SEY PI	DLYES	STER
4.7	7/\$1.00	7/\$1.00	6/\$1.00	5/\$1.00	4/\$1.00	MINI	BOX C	APAC	ITOR
10	7/\$1.00	7/\$1.00	6/\$1.00	5/\$1.00	4/\$1.00		25 PER		
22	7/\$1.00	6/\$1.00	5/\$1.00	4/\$1.00	4/\$1.00				
33	6/\$1.00	6/\$1.00	4/\$1.00	4/\$1.00	4/\$1.00	MFD	QTY	MFD	QTY
47	6/\$1.00	5/\$1.00	4/\$1,00	4/\$1.00	3/\$1.00	001	8/pkg	.039	7/pkg
100	5/\$1.00	5/\$1.00	4/\$1.00	4/\$1.25	3/\$1.00	.0012	8/pkg	.047	7/pkg
220	4/\$1,00	4/\$1.00	3/\$1.00	3/\$1.25	2/\$1.00	.0015	B/pkg	.056	7/pkg
330	3/\$1.00	3/\$1.00	3/\$1.25	2/S 1.00	2/\$1.00	.0018	8/pkg	.068	7/pkg
470	300 1 00	2.01.25	2/61 00	2661 26	e 20	0022	B/oka	082	71040

47	6/\$1.0	0 6	5/\$1.00	4/\$1.0	0 4/51	00 3	/\$1.00	001	8/pkg	.039	7/pkg
100			5/\$1.00	4/\$1.0			V\$1.00	.0012	8/pkg	.047	7/pkg
220			1/\$1.00	3/\$1.0			151.00	.0015	B/pkg	.056	7/pkg
330			3/\$1.00	3/\$1.2			151.00	.0018	8/pkg	.068	7/pks
470			3/\$1.25	2/\$1.0			\$ .80	.0022	B/pkg	.082	7/pkg
1000				2/\$1.2		.80	\$1.20		8 pkg	.1	7/pkg
2200				\$1.3		.60	52,50	.0033	8/pkg	.12	6/pkg
		_		-				.0039	8/pkg	.15	6/pkg
6.0	VOLT	CE	RAMIC	DISC	CAPA	CITO	RS	.0047	8/pkg	.18	5/pks
91	VOLI		OO PER					.0056	B/pkg	,22	5/pkg
pf	Qty	pf	Oty	mfd	Qty	mfd	Qty	.0068	8/pkg	.27	4/pkg
		220	8/pkg	.001	9/pkg	.015	B/pkc	.0082	8/pkg	.33	4/pkg
		270	7/pkg	.0015	9/pkg	.02	8/pkg	.01	B/pkg	.39	3/pkg
		300	7/pkg	.0022	9/pkg	.022	B/pkg	.012	8/pkg	.47	3/pkg
		330		.003	9/pkg	.03	8/pkg	.015	7/pkg	.56	3/pk
	B/pkg	390	7 1369	.0047	9/pkg	.039		.018	7/pkg	.68	2/pk
	B/pkg	470		.005	9/pkg	.047		.022	7/pkg	.82	2/pk
	8/pkg	560		.01	9 pkg	.1	6/pkg	.027	7/pkg	1.0	2/pks
	8/pkg	680			D- p B			.033	7/pkg		
150	Urpky	000	, , pag					1	_		

COM2017P COM2017HP COM2502P COM2502HP

COM6402 M6402-IPL

USRT

١	Microprocesso		10 up pport	100up ICs
	D8212 P8212 D8216 P8216 D8224 AM8224PC D8226 D8228 AM8228PC D8238 AM8238PC C8251 P8251 C8255	24.80 11.20 5.95 26.75 22.00 4.40 3.26 4.20 3.06 5.60 4.00 7.00 11.20 5.95	20.15 9.60 5.10 23.00 19.00 3.85 2.85 3.67 2.68 4.90 3.50 6.12 7.00 6.12 9.60 5.10 8.75	15.50 8.00 4.25 19.25 16.00 3.30 2.44 3.15 2.29 4.20 3.00 3.15 2.29 6.00 5.25 6.00 5.25 8.00 4.25 7.30
	P8255 AM8257PC		4.80	10.25
	VIDEO DISP	LAY C	ONTRO 25 up	100up

PB085A	22.00	19.00	
D8212	4.40	3.85	
P8212	3,26	2.85	
D8216	4.20	3.67	3.15
P8216	3.06	2.6B	2.29
D8224	5.60	4.90	
AM8224PC	4.00	3.50	
D8226 P8226	4.20	3.67	
P8226	3.06	2.86	
D8228	8.00	7.00	
AM8228PC	7.00	6.12	
D8238	8.00		
AM8238PC			5.25
C8251	11.20		
P8251	5.95	5.10	
C8255	10.25	8.75	7.30
	5.60		
AM8257PC	14.35	12,30	10.25
VIDEO DISI	LAY C	ONTRO	DLLER
1	1.24	25 up	100up

VIDEO DICE	AV 00	ONTROLLER
VIDEO DISFI	1.24	25 up 100up
CRT8002A	35.00	29.90 27.60
LINEAR	1-24	25 up 100 up

	1.24	25 up	100up	CRICONTROLLER
CRT8002A	35.00		27.60	CRT5027 50.00 44.00 38.70
LINEAR	1-24	25 up 1	00 up	LINEAR 1-24 25 up 100 up
LM100H	\$7.00	\$5.55	\$4.65	LM339AN(14)1.95 \$1.56 \$1.30
LM101H	1.65	1.32	1.10	LM339J 2.50 1.98 1.67
LM101AH	1.80	1.44	1.20	LM339N 1.05 .84 .70
LM105H	4.85	3.90	3.25	LM348D 2.63 2.10 1.75
LM106H	4.80	3.80	3.20	LM34BN(14) 1.80 1.44 1.20
LM107H	2.10	1.68	1.40	LM349D 2.90 2.30 1.95
	5.70	4.50	3.90	LM349N(14) 2.00 1.60 1.35
LM109K		4.80	4.00	LF355H 1.60 1.25 .95
LM110H	6.00		3.00	
LM111H	4.50	3.60	3.00	LF356H 1.60 1.25 .95 LF357H 1.60 1.25 .95
LM114	4.50	3.60		
LM118H		10.20	8.50	
LM124D	3.23	2.58	2.15	
LM200H	6.00	4.80	4.00	
LM201H	1.80	.86	.72	
LM201AN(1	4)1.95	1,55	1.30	NE555N .45 .35 .30
LM202H	7.50	6.00	5.00	NE556A 1.12 .98 .84
LM205H	5.50	4.40	3.70	LM565CN 1.50 1.20 1.00
LM206H	4.25	3.40	2.85	LM566CN(8) 2.60 1.90 1.60
LM208H	6.60	5.25	4.40	AM592PC 1.80 1.45 1.20
LM209H	3.00	2.50	2.10	AM685DL 14.25 11.40 9.50
LM209K	3.25	2.75	2.45	AM685HL 13.40 10.70 8.95
LM210H	6.05	4.85	4.05	AM686CN 5.25 4.20 3.50
LM211H	3.45	2.75	2.30	AM686HC 13.40 10.70 8.95
LM211N(8)	5.50	4.50	3.65	AM687ADL 28.50 22.80 19.00
	10.65	8.50	7.10	AM687DL 22.50 18.00 15.00
LM218H	2.70	2.15	1.80	LM703L 1.50 1.20 1.00
LM300H	.95	.78	.65	LM709CH .90 .70 .60
LM301 AH			.83	LM709CN .62 .51 .43
LM301AJ	1.25	.98		LM710CH 1.25 .99 .83
LM302D	4.35	3.45	2.90	LM710CN 1,00 .79 .66
LM302H	4.00	3.20	2.65	LM710DC 1.80 1.60 1.40
LM304H	3.25	2.58	2.15	LM711CH 1.85 1.47 1.23
LM305H	1.45	1,15	.90	
LM306H	1.80	1.40	1.20	
LM307H	.90	.72	.60	
LM307N(8)	.80	.64	.53	
LM307N(14		.72	.60	
LM308H	1,28	1.02	.85	
LM308AH	5.10	4.00	3.40	LM723PC 1.15 .90 .75
LM308AD	6.75	5.40	4.50	LM725DC 5.25 4.20 3.50
LM308AN(8	4.50	3.60	3.00	LM725HC 4.50 3.60 3.00
LM308D	3.45	2.75	2:30	LM725HM 18.00 14.40 12.00
LM308N(B)	.86	.68	.57	LM733HC 1.35 1.08 .90
LM309H	1.85	1.60	1.10	LM733DC 2.20 1.75 1.45
LM309K	2.40	2.00	1,40	LM733CN(14)2.00 1.60 1.35
LM310H	2.55	2.00	1.70	LM741DC 1.15 .90 .75
LM3100	4.80	3.85	3.20	LM741HC .90 .72 .60
LM310N(8)	2.00		1.34	LM741CN(14) .85 .67 .56
LM3110	5.50		3.20	LM741CN(B) .75 .60 .50
	1.05	.84	.70	LM741DM 2.25 1.80 1.50
LM311H		.84	.70	LM741HM 1.40 1.15 .95
LM311N(8)	1.05		2.75	LM747DC 2.10 1.65 1,40
LM312H	3.53		2.35	LM747HC 1,95 1.55 1.30
LM316H	6.45	5.15	4.30	LM747PC 1.65 1,30 1,10
LM317H	3.45		2.00	LM747DM 2.18 1.74 1.45
LM317K	3.95		2.35	
LM318H	3.38		2.25	
LM318N(8)				
LM319H	2.85		1.90	LM748HM 1.50 1.20 1.00
LM319N(14	2.48		1,65	LM748CN(8) .90 .72 .60
LM324D	1,58	1,26	1.05	LM748CN(14) .95 .7B .65
LM324N(14				UA1458CH 1.95 1.55 1.30
LM339AD	3.00			LM3909N 1.80 1.40 1.20
	2100	-		

### LM324N(14) 1.50 LM324N(14) 3.00 PHONE ORDERS:

Call 213-641-4064

CALIFORNIA ANCRONA 11080 Jefferson Bivd Cuiver City, CA 90230 (213) 390-3595	CALIFORNIA ANCRONA 1300 E Edinger Ave. Senta Ana, CA 92705 [714] 547-8424	CALIFORNIA ANCRONA 1054 E. El Camino Real Sunnyvela, CA 94087 (408) 243-4121	CANADA, B.C ANCRONA 5656 Freser St Vancouver, B.C V5W2V4 (604) 324-070
--	---	--	---



KIM-1 MICROCOMPUTER Fully Assembled & Tested Including Documentation **NEW LOW PRICE** 

\$179.00



\$35000

Ballantine Model 1010A Dual Channel/X-Y Scope

A professional oscilloscope to fit your basic needs.

High quality, easy to maintain, and easy to use. Ideal for production, design laboratories, field service and schools. FREQUENCY: DC to 15MHz each channel – 24ns rise time. SENSITIVITY: 2mV/cm to 20V/cm – Continuously verible gain. TIME BASE: 100ns/cm to 1.25s/cm—X100 Magnifier – Trigger beyond 20MHz. PORTABILITY: Only 7Kg(15 pounds). DISPLAY: 8x10cm CRT with 3600 volts. \$695.00

The Instructor 50

from SIGNETICS Complete, Ready-Tp-Use Microprocessor Learning Package Includes everything you need to write, run and debug machine-language programs—housed in one compact package.

MODEL 303 DUAL TRACE PORTABLE OSCILLOSCOPE

15MHz/5mV — Fully Automatic Triggering
— Three Power Source,AC, Rechargeable
Ni-cad, or external DC source from 11 to
— Safety Recharging – Small & Light — Stabilized Power

- High Reliability MODEL 303 Complete w/Probes and NI-cad Bat. \$895.00

INTERSIL ICL8038CCP0 ICL7106CPL	1-24 \$ 4.45 14.70	25 up \$ 3.75 11.75	100up \$ 3.13 9.80	AMD MH0026CN 2524V	1.24 \$1.68 2.50		100up \$1.26 1.95
ICL7107CPL FAIRCHILD	13.85	11.10	9.25	2525V 2533V	3.65	3.55	3.42
741PC	.35	.30	.25	AM 6080PC	7.50	6.00	5.00

### POWER SUPPLIES from ADTECH POWER



MODE		RATING					
NUMBE		Vdc	Amps				
APS5-3		5	3				
APS6-2	.5	6	2.5				
APS12-	1.6	12	1.6				
APS15-	1.5	15	1,5				
1-4 \$42.00		-9 4.00	10 up \$32.20				



MODEL		RATING
NUMBER	٧d	c Amps
DAPS 5.8	±5	
DAPS 9-12	.5 \$9 to	12 0.5
DAPS 12.7	5 11	2 0.75
DAPS 15	50 ±1!	5 0.60
1-4	5-9	10 up
\$53.00	\$43.00	\$40.70

### 1802 SERIES MICROPROCESSOR INTEGRATED CIRCUITS

CERAMIC	55 10 · 1	25 C		EPOXY 40	ta + 85	С	
	1-24	25 up	100 up		1-24	25 up	100 up
1802LD	\$19.95	\$17.35	\$15.90	1802LE		\$10,60	
1822LD	14.00	13.20	11.00	1822LE	8.05	7.20	6.10
1824LD	7.75	6.75	6.10	1824LE	3.55	3 35	2.80
1852LO	8,25	7.15	6.50	1852LE	1,90	1.80	1.50
1853LO	5.65	4.90	4.45	1853LE	1.45	1.40	1.15
1854LD	11.70	11.00	9.20	1854LE	8.50	8.00	6.65
1856L D	5.50	4.75	4.30	1856LE	1,10	1.05	87
1857LD	5.50	4.75	4.30	1857L€	1.10	1.05	87
1858LD	5.65	4.90	4.45	1858LE	1.45	1,40	1.15
1859LD	5.65	4.90		1859LE	1.45	1.40	1.15
		MIC	ROMOS	MEMORIES			
SCM5101E	8.55	7.65	6.45	SCM5555AE	9.00	7.40	6.30



THE COMPLETE

THE COMPLETE MICROCOMPUTER SYSTEM
Fully Assembled – Features KIM-1 hardware compatibility – 28 Double Function keypadlw/audio responces – 6-Digit HEX display – 3 on board programmable interval timers – 4K byte ROM-resident monitor – 1 K eavandable in 4K bytes on board – 3

byte 2114 static RAM (expandable to 4K bytes on board – 3 PROM/ROM expansion sockets for 2316/2332/2716 EPROMs STANDARD INTERFACE: Audio Cassette Recorder (135 Baud KIM-1 compatible and 2400 Baud) – Full Duplex 20me TTY Interface – System Expansion Bus (KIM-1 compatible – TTY Controller Board – CRT compatible interface – Application Port wi15 Bidfrectional TTL lines for user applications. Requires a single 5 volt supply.

.....\$269.00 ORDER YOURS TODAY .... Use a POWERACE for faster and easie





Culver City, Calif. 90230. California residents add 6% sales tax. Minimum Order; \$10.00. Add \$1.00 to cover postage and handling Master Charge and Visa welcomed. Please include your charge card number. Interbank number and expiration date.

The FLUKE 8020A Over 100.000 will be sold in 1978



for one year.

8010A . . . . . . \$23900



Low cost multifunction Counter

hand and you will know why.



g zero suppression innunciation/overflow High Sensitivity 25mV rms, typically 15mV

Autoreset

Autoreset
On all Cate time Intervals
On all Function switches
Four Selectable Gate Times
0.1 Hz resolution
Unique Autoranging
Accurately measures signa
containing large amounts
FM or PM

. . . . \$ 34500 1900A . . .

LCD Display—True RMS, 50k Hz and Higher—Conductance Ranges for noise-free leakage measure-ments to 10,000 Megohm.

Low cost DMM for bench or field

reants to 10,000 Megonm.
Function Power 22 ranges of AC
and DC volts and current, 6 ranges
of resistance, and 3 ranges of conductance. Plus Specks you Expect
from Fluke-Like ±0.1% on DC

3½ Digit LED, Digital Multimeter



0.1% Basic DC Accuracy Full Overload Protection

The Model 8000A gives you more functions for your money. There are 26 ranges, including 5 ranges each of ac and dc voltage, 5 ranges each of ac and dc current, and 6 ranges of resistance

8000A . . . . . . . \$ 32500

### Intersil LED or LCD 31/2 DIGIT PANEL METER KITS WITH

UILD A WORKING DPM IN 1/2 HOUR WIT THESE COMPLETE EVALUATION KITS

ICL7106EV (LCD) \$29.95 ICL7107 (LED) \$24.95





POWER AMPLIFIER

SI-1010G (10W output) SI-1020G [20W output) A-SI-8 (Socket for above) SI-1030G (30W output) SI-1050G (50W output) A-SI-10 (Socket for above)

.95 \$19.00 \$27.80 Data with Application Notes .50

### Soft-Touch TONE DIALER

Convert standard rotary phones into Touch-Tone, Improved microphone for better audio. Solid State reliability. Convenient operation. Utilize for tone signaling, also. Five second installation: Unscrew the mouthpiese on your telephone and drop out the carbon microphone disk. Screw on the Soft-Touch unit and it's ready for use

es in Six colors - Black, Tan, Green, White, Rec

\$34.95 ORDER YOURS TODAY P/N 2006-color

### HIGH QUALITY ¼ Watt 5% Carbon Film RESISTOR SETS



1					
3		H			
-		-	7		1
5%					
Only %W	in	ML	1/ti	<i>pla</i>	5 0

18

62

680 750

910

91K

Part No. RS-14-25 \$24.90 Complete with Storage Bin

CARE	ONE	II AA D	ESIST	200	D	- 1	P	s o					
								1-24	25	up	50	up 1	00 up
y in Mu	Itiples	of 100	pcs per	value	lLO	W	PRO	FILE					
	\$1.69	%v	V	\$1.69	A8	ZΤ	-T1	.14		13		2	.11
100	1.0K	10K	100K	1.0M			T·TI	.17		16		5	.14
110	1.1K	11K	110K	1.1M			T-T1	.20		19		8	.17
120	1.2 K	12K	120K	1,2M			T-TI	.25		24		23	.22
		13 K	130K	1.3M			T-TI	.33		32		31	.30
13D	1.3K						T-TI	.34		33		12	.31
150	1.5⊀	15K	150K	1.5M			T-TI	.39		38		37	.36
160	1.6 K	16K	160K	1.6M			T-TI	.43		42	.4	1	.40
180	1.8K	18K	180K	1.8M	WI	RE	WR	AP (G					
200	2.0K	20K	200K	2.0M	A1			.49		48		17	.46
220	2.2K	22K	220K	2.2M	A1			.51		50		19	.48
240	2.4K	24 K	240K	2.4M	A1			.53		52		51	.50
				2.7M	A1			.64		63		52	.61
270	2.7 K	27 K	270K		A2	44	/G	1.05		95		32	.90
300	3.0K	30K	300K	3.0M	A2			1.40		25	1.3		1.16
330	3,3K	33 K	330K	3.3M	A3			1.59		55	1.5		1.50
360	3.6 K	36 K	360K	3.6M	A4	OV	/G	1.70	1.	65	1.0	60	1.55
390	3.9K	39 K	390K	3.9M			ZAN	RIPA.	w	ΑV	EE	OB	м
430	4.3K	43 K	430K	4.3M	1.8	1	00,000	100					OR
470	4.7K	47 K	470K	4.7M		61	400	24	GE				Un
510	5.1K	51 K	510K	5.1 M		45	1	/_			KIT		
560	5.6K	56 K	560K	5.6M	ш	37						••	



\$ 2500

6.2K 62K 620K 6.2M 6.8K 68K 680K 6.8M 7.5K 75K 750K 7.5M 8.2K 82K 820K 8.2M PC board, 750K 7.5M Kit includes; etched and drilled PC board, 2 XR205 IC's, and 910K 10.0M complete assembly instructions.

### FIRST QUALITY ELECTRONIC COMPONENTS

ARIZONA ANCRONA B E. Brondway Ion, AZ 85711	GEDRGIA ANCRONA 3330 Piedmont Rd, N.E. Atlanta, GA 30305 (404) 261-7100	OREGON ANCRONA 1125 N.E. B2nd Ave. Portland, OR 97220 (503) 254-5541	TEXAS ANCRONA 2649 Hichmond Houston, TX 77098 (713) 529-3489

### UNIVERSAL 4Kx8 MEMORY BOARD KIT PRINTED CIRCUIT BOARD TRANSISTOR SPECIALS Full Wave Bridges DIP SOCKETS 2N6233-NPN SWITCHING POWER \$ 1.95 MRF-8004 a CB RF Transistor NPN \$ .75 2N3772 NPN St TO 3 \$ \$ 1.00 \$69.95 30-2102-1 fully buffered, 16 address lines, on board decoding for any 4 of 64 pages, standard 44 pin buss, may be used with F-8 & KIM RD 1 16" thick contribut 1.30 14 PIN .20 .75 1.25 2.00 16 PIN .22 .95 1.50 3.00 16 PIN .22 1.20 1.75 4.00 18 PIN .25 2N1546 PNP GE TO-3 2N4908 PNP Si TO 3 2N6056 NPN Si TO 3 Darlington 2N5086 PNP Si TO-92 EXPANDABLE F8 CPU BOARD KIT 2N 3820 P FET 2N 5457 N FET 2N2646 .UJT ER 900 TRIGGER DIODES \$99.00 eaturing Fairbug PSU 1K-of static ram, RS 232 nterface, documentation, 64 BYTE regis.er \$ 45 SANKEN AUDIO POWER AMPS 2N3137 NPN SI RF S .55 S .45 4 S1 00 2N3137 NPN SI RF. 2N319 NPN SI TO 3 RF 2N1420 NPN SI TO 5 2N3767 NPN SI TO 6 2N2222 NPN SI TO 18 2N3055 NPN SI TO 18 2N3004 NPN SI TO 92 2N3906 PNP SI TO 92 2N5906 PNP SI TO 220 2N6103 PNP SI TO 220 2N6103 PNP SI TO 220 1010 G 10 WATTS 1020 G 20 WATTS 6028 PROG UJT C/MOS (DIODE CLAMPED) 2N 6028 PHOG UJT 5 65 MINIATURE MULTI-TURN TRIM POTS 100, 1K, 2K, 5K, 10K, 20K, 50K, 100K, 200K, 500K, 1Meg, 2Meg, S.75 each 3/\$2.00 .18 4019 .18 4020 .95 4021 .18 4022 .37 4023 .37 4024 .18 4025 .18 4027 .29 4028 .75 4029 .75 4030 .29 4035 .90 4042 .90 4046 - Sb /4c73 - Sb /4c74 - Sb /4c73 - Sb /4c74 - Sb /4c74 - Sb /4c75 - Sb /4c74 - Sb /4c75 - Sb /4c74 **TANTULUM CAPACITORS** 22UF 35V 5/\$1 00 47UF 35V 5 \$1 00 68UF 35V 5 \$1 00 1UF 35V 5 \$1 00 2 2 UF 20V5 \$1 00 3 3UF 20V 4/\$1 00 4.7UF 15V 5/\$1.00 CHARGED COUPLE DEVICES 22UF 25V \$ 40 15UF 35V 3/\$1,00 30UF 6V 5/\$1.00 47UF 20V \$ .35 CCD 201C 100x100 Image Sensor . . . . \$95.00 CCD 202C 100x100 Image Sensor . . . . \$145.00 CCD 202C 100x10u Image Sensor VERIPAX PC BOARD. \$4.00 This board is a 1/16" lingle sided paper epoxy board, 4%" x6%" DRILLED and ETCHED which will hold up to 21 single 14 pin IC"s or 8,16 or LSI DIP IC's with busses for power supply connector. 47UF 20V \$ .35 68 UF 15V \$ .50 100 UF 10V \$ .40 PNPS I TO 5 MPSA 1 SNPN S: 7400- 13 7446- 65 7400- 13 7446- 65 7401- 13 7446- 65 7401- 13 7446- 65 7402- 13 7466- 68 7403- 13 7466- 68 7403- 13 7466- 13 7403- 13 7466- 13 7403- 13 7466- 13 7403- 18 7473- 28 7407- 20 7475- 45 7408- 18 7476- 30 7409- 18 7486- 30 7409- 18 7486- 31 7412- 13 7488- 85 7412- 13 7488- 125 7414- 60 7489- 125 7417- 25 7497- 28 7417- 25 7498- 65 7430- 13 7498- 65 7430- 13 7408- 65 7430- 13 7408- 29 7437- 21 7417- 28 7437- 21 7417- 28 7437- 21 7417- 28 7437- 21 7417- 28 7437- 21 7417- 28 7438- 21 74172- 38 7446- 13 7417- 36 7446- 13 7417- 36 7446- 13 7417- 36 7446- 13 7417- 36 7446- 13 7417- 36 7446- 13 7417- 36 7446- 13 7417- 36 7446- 13 7417- 36 7446- 13 7417- 36 7446- 13 7417- 36 7446- 13 7417- 36 73154 73155-78157-78161-74162-73164-74165-74170-74173-74174-74175-78176-74180-4017 FP 100 PMOTO TRANS RED, YELLOW, GREEN or AMBER LARGE LED'S 2" TIL-118 OPTO-ISOLATOR 6/\$1.00 MOLEX PINS 100/\$1.00 2114 4K STATIC RAM IPDW 4116. 1116. MCM 6571 A 7 x 9 character gen ... S10.75 Silicon Power Rectifiers \_240A CRYSTALS \$3.45 ea. RIBBON CABLE LAT (COLOR CODED) #30 WIRE 1024 a REDICON 1024 stage analog DATA CASSETTES 1/2 HR S .95 Brigade" shift register. 22/44 Pin Solder Tail .156" Con-. position dip switch LIGHT ACTIVATED SCR's TO 18, 200V 1A S1.60 IN 4148 (IN914) 15.51.00 MM 5387AA new clock chip which will directly drive LED's 12/24 hrs. 1 supply & ararm \$5.95 RS232 D8 25P male CONNECTORS DB 25S female SILICON SOLAR CELLS NO. 30 WIRE WRAP WIRE SINGLE STRAND 100' \$1.40 TRIACS REGULATORS STRAND 100° S1.40 ALCO MINIATURE TOGGLE SWITC MTA 106 SPDT MTA 206 PDT MTA 206 PDDT CENTER OFF MSD 206 P DPDT CENTER OFF LEVER SWITCH 340K-12,15 or 24V....\$ 95 340T-5, 6, 8, 12 15,18 or 24V \$ .95 723 LM 376 320T-12, 15 .95 .50 25A 1.5A 70 1 30 1 10 1 75 1 60 2 60 \$ 1.85 or 24V \$1.25 SOLID STATE SALES s: FOB Cambridge, Mass. Check or Money Order. Check or Money Order. Check or Money Order. Transistors and Rectifiers Transistors and Rectifiers 145-Hampshire St., Cambridge, Mass.



ASSEMBLED! NOT A KIT!

ZULU VERSION!

#MA1008D - \$9.95

SOMERVILLE, MASS. 02143 TEL. (617) 547-7053

WE SHIP OVER 95% OF OUR ORDERS THE DAY WE RECEIVE THEM

CIRCLE NO. 54 ON FREE INFORMATION CARD

### JUMBO LED READOUT ARRAY



By Bowmar. .5 in. character common cathode. Designed for use with multi-

### \$1.95 LIMITED STOCK | plexed clock chips 4 digits in 1 pack! COMPUTER PARTS

Z-80	_	\$19.95
Z-80A	_	\$24.95
A0808	_	\$6.95
8212		\$2.25

### NATIONAL SEMICONDUCTOR JUMBO CLOCK MODULE



PERFECT FOR USE

WITH A TIMEBASE.

2 FOR \$13

(AC XFMR \$1.95)

MA1008A

BRAND NEW!

SCR'S

1 00

8 PIN .17 24 PIN .35 14 PIN .20 28 PIN .40

16 PIN .22 40 PIN .60

6 8UF 35V 4 \$1.00 10UF 10V \$ .25 \$ .25 \$ 40

TINEAR CIRCUITS
UNEAR CIRCUITS
UNION 198
UNION

FEATURES:

• FOUR JUMBO % INCH LED DISPLAYS

• 12 HR REAL TIME FORMAT

• 24 HR ALARM SIGNAL OUTPUT

• 50 OR 60 Hz OPERATION

• LED BRIGHTNESS CONTROL

• POWER FAILURE INDICATOR

• SLEEP & SNOOZE TIMERS

• DIRECT LED DRIVE (LOW BRI)

• COMES WITH FULL DATA

COMPARE AT UP TO TWICE **OUR PRICE!** 

MANUFACTURER'S CLOSEOUT!

### **16K DYNAMIC RAM CHIP**

16K X 1 Bits. 16 Pin Package. Same as Mostek 4116-4. 250 NS access. 410 NS cycle time. Our best price yet for this state of the art RAM, 32K and 64K RAM boards using this chip are readily available. These are new, fully guaranteed devices by a VERY LIMITED STOCK!

\$1495 each

8 FOR \$89.95



the 24 HR Real

EXPERIMENTER'S CRYSTAL 262 144KHZ This frequency is 2 to the 18th power. Easily divided down to any power of 2, and even

to 1HZ New by CTS-Knight, A \$5 \$1.25 each

### SALE! **1N4148 DIODES**

High speed switching diodes. Silicon. Same as 1N914. Brand New. Full Leads. Prime!

100 FOR \$2 1000 FOR \$17.50

### FAIRCHILD JUMBO READOUTS 5 Inch Char. High Efficiencyt FND-503-Common Cathode FND-510-Common Anode

YOUR CHOICE 69¢ 10 FOR \$5.75

### FET SALE!

2N4304. Brand New N Channel, Junction Fet BVGD0-30V IDSS-15 MA Typ. 1500 uMHOS. TO-18 Plastic Case. Mfg. by Teledyne. 6 FOR \$1

### 20 for \$1.00

2N4905 TO-3 case. 90W. VCEO-60. HFE-100 max. at 2.5A. Good mate for the 2N3055. PRIME! 75¢ ea.

### Motorola PNP Power!

**DISC CAPACITORS** 

.1 MFD 16V. P.C. leads. Most popular value! By Sprague.

4/\$2.50

### Full Wave Bridge 4 Amp 200 PIV 10/5.75 69¢ea.

### COMPUTER CAPACITOR

By GE. 36,000 MFD 15W VDC Small Size: 4% x 1% Inches SUPER DEAL! \$2.95 Each 3 FOR \$8

### POWER SUPPLY CAPACITOR 1500 MFD 16 WVDC 3/\$1.00 10/\$2.95

MALLORY

FACTORY FRESHI SMALL SIZE

### RECTIFIER SALE! 1N4006. Prime

New by ITT. 1 AMP. 800 PIV. 15 FOR \$1

### RCA MICRO-POWER OP AMP.

\*CA3078T Metal Can Most OPAMPS require 215V to operate But the CA3078 is des to operate force: TEV to 68/m Perfect for battery use Standby power as low as 700 kW High Call and 20 B typical Open Loop Gain Regulies only one capacitor for compensation see ROA Linear Data Book for more details. Similar to National LMH12 Originally cost See ROA Linear Data Book for more details. Similar to National LMH12 Originally cost about \$2 each. 75¢ EACH 3 FOR \$2

### Digital Research Corporation

P. O. BOX 401247A GARLAND, TEXAS 75040 • (214) 271-2461

TERMS: Add 30¢ postage, we pay balance. Orders under \$15 add 75¢ handling. No C.O.D. We accept Visa, Mastercharge, and American Express cards. Tex. Res. add 5% Tax. Foreign orders (except Canada) add 20% P & H. 90 Day Money Back Guarantee on all items.



CIRCLE NO. 17 ON FREE INFORMATION CARD

### THE ECONORAM' they're static, they work.

Now most Econorams are available as "unkits" (sockets, bypass caps pre-soldered in place for easy assembly) or assembled and qualifled under the CertIfled System Components program (CSC boards are burned in for 200 hours, tested, serial numbered, and guaranteed to run at 4 MHz over the full temperature range. We exchange board if failure occurs within 1 year of invoice date).

All Econorams handle DMA devices and feature full buffering, static design, low power/high speed operation, and specialty features too numerous to mention here along with a 1 year limited warranty. For more information, request our free flyer.

# FAMILY OF MEMORIES... they're cost-effective, SK ECONORAM II: Use with any S-100 machine. Dual block configuration. Kit \$135.

8K ECONORAM II: Use with any S-100 machine. Dual block configuration. Kit \$135, 3 kits \$375, assembled/tested \$155.

12K ECONORAM VI: Brings Econoram quality to the Heath H8 buss. Unkit \$235, SPECIAL — 2 unkits \$399, assm/tested \$270.

16K ECONORAM IV: Use with any S-100 machine. Under 2000 mA current guaranteed. Unkil \$279. assmitested \$314, CSC qualified \$414.

24K ECONORAM VII: Our top of the line for the S-100 buss. Under 2500 mA current guaranteed. Unkit \$445, assm/tested \$485, CSC qualified \$605.

ALL OF THE ABOVE ARE AVAILABLE FROM STOCK. Coming soon: 32K boards for the S-100 buss, the Intel/National 80/10 and 80/20 machines, and the Digital Group . . . plus an S-100 dual USART I/O board and our new family of S-100 PROM boards. Write for price and availability, or better yet, visit your local computer store as they should have Information by the time this appears in print.

# TRS-80 MEMORY EXPANSION \$159

Our Conversion Kit contains all parts (and detailed instructions) necessary to upgrade a 4K TRS-80 mainframe to 16K, or populate the Memory Expansion Module. Also works with APPLES. Only \$159 (3kits/\$450)... and we back up our parts with a 1 year warranty.

### 12 V 8 A POWER SUPPLY KIT



\$44.50

Handles 12A with 50% duty cycle. Ideal for powering mobile equipment in the home. Crowbar overvoltage protection, foldback current limiting, adjustable output 11-14V, custom wound heavy-duty transformer, RF suppression, easy assembly (all parts except xfrm/filler caps/diodes mount on circuit board). Case not included. With full assembly instructions.

# MA1003 CLOCK MODULE \$ 16 50 Add 3 time-setting switches, 12V [Add 3 time-setting switches]



Add 3 time-setting switches, 12V DC, and you're up and running. Ideal for car, van, other mobile applications thanks to xtal-controlled timebase. Large (0.3") blue-green flourescent readouts. Includes custom options for car applications (automatic dimming when headlights are turned on, etc.). Whether you need a clock yourself or want to present someone with a fine gift, this is an excellent choice. With applications data. 3/\$46.

EDEC EL VED. Our 40 page they liese bargain after hargain. Send us volur

FREE FLYER: Our 40 page flyer lists bargain after bargain. Send us your name and address, we'll take care of the rest.

TERMS: Cat res add tax. Allow 5% Shipping, (more for power supply) excess refunded. COD OK with street address for UPS. VISA\*/Mastercharge\* call 24 hr. order desk at (415) 562-0636). Thanks for your business.



### PRIME TTL & CMOS AT LOWEST PRICES

	7480 0.31	74181 1.75	74LS42 0.60	74LS192 . 0.90	74578 0.58	74048 0.96	4007 0.16	1 4086 0.64
74xx TTL	7482 0.50	74182 0.75	74LS47 0.75	74LS193 . 0.90	74S112 0.58	74073 0.62	4008 0.74	4089 2.75
	7483 0.54	74184 1.75	74LS48 0.72	74LS194 . 0.85	74S113 0.58	74C74 0.48	4009 0.35	4093 1.55
7400\$0.14	7485 0.80	74185 1.75	74LS51 0.25	74LS195 . 0.50	74S114 0.58	74076 0.68	4010 0.35	4099 2.10
7401 0.15	7486 0.27	74188 2.80	74LS54 0.25	74LS196 . 0.80	74S132 0.75	74C83 1.28	4011 0.16	4104 2.40
7402 0.15	7489 1.75	74190 0.95	74LS55 0.25	74LS197 . 0.80	745133 0.38	74085 1.20	4012 0.16	4503 0.98
7403 0.15	7490 0.40	74191 0.95	74LS73 0.38	74LS221 . 1.05	74S134 0.38	74086 0.40	4013 0.31	4507 0.37
7404 0.16	7491 0.51	74192 0.80	74LS74 0.35	74LS251 . 0.80	745135 . 0.49	74089 3.95	4014 0.73	4510 0.37
7405 0.16	7492 0.40	74193 0.80	74LS76 0.37	74LS253 . 0.80	74\$138 0.77	74090 0.92	4015 0.73	
7406 0.24	7493 0.40	74194 0.80	74LS78 0.36	74LS257 . 0.70	745139 1.50			4511 0.93
7407 0.24	7494 0.60	74195 0.49	74LS83 . 0.75	74LS258 . 0.70		74093 0.92	4016 0.28	4512 0.64
7408 0.17	7495 0.60	74196 0.73	74LS85 . 1.30		745140 0.47	74095 1.04	4017 0.78	4516 0.76
7409 0.17	7496 0.60	74197 0.73	74LS86 0.36	74LS259 . 1.60	74\$151 1.25	74C107 0.68	4018 0.78	4518 0.76
7410 0.15	7497 2.45	74198 1.30		74LS260 . 0.34	74S153 2.10	74C1511.78	4019 0.21	4519 0,62
7411 0.18	74107 0.29		74LS90 0.50	74LS266 . 0.26	74S157 0.75	74C154 2.90	4020 0.83	4520 0.68
		74199 1.30	74LS92 0.50	74LS279 . 0.52	748158 1.25	74C157 1.78	4021 0.83	4527 1.48
7412 0.20	741090.32	74251 1.00	74LS93 0.50	74LS283 . 0.72	74S1741.50	74C160 1.08	4022 0.83	4528 0.86
7413 0.25	74121 0.29	74279 0.49	74LS95 0.85	74LS290 . 0.60	74S175 1.45	74C1611,08	4023 0.16	4532 0.86
7414 0.55	74122 0.35	74283 1.00	74LS107 0.35	74LS295 . 0.90	74S189 2.75	74C1621.08	4024 0.66	4539 1.10
7416 0.22	74123 0.39	74290 0.59	74LS109 . 0.35	74LS298 . 0.90	74S194 1.75	74C1631.08	4025 0.16	4555 0.67
7417 0.22	74125 0.37	74293 0.57	74LS112 . 0.35	74LS365 . 0.52	74S200 3.25	7401641.08	4027 0.37	4556 0.88
7420 0.15	74126 0.38	74298 0.92	74LS113 . 0.35	74LS366 . 0.52	74\$206 3.75	74C1651.08	4028 0.73	4582 0.88
7421 0.17	74132 0.65	74365 0.62	74LS114 . 0.35	74LS367 . 0.52	74S253 0.95	74C1731.16	4029 0.98	4584 0.74
7423 0.25	74141 0.70	74366 0.62	74LS123 . 0.90	74LS368 . 0.52	74S257 1.15	74C174 1.08	4030 0.21	4702 7.10
7425 0.25	74145 0.65	74367 0.62	74LS125 . 0.46	74LS386 . 0.36	74S258 1.15	74C175 1.04	4031 2.97	4703 8.25
7426 0.22	74147 1.50	74368 0.62	74LS126 . 0.46	74LS390 . 1.65	74S280 2.25	740192 1.30	4034 2.75	4704 7.30
7427 0.19	741481.15		74LS132 . 0.72	74LS393 . 1.35	74S287 3.20	740193 1.30	4035 0.84	4705 9.25
7430 0.15	74150 0.79	74LSxx TTL	74LS133 . 0.34	74LS490 . 1.10	74S289 3.55	74C195 1.10	4040 0.86	4706 9.75
7432 0.23	74151 0.59	/ TLUXX TIL	74LS136 . 0.35	74LS670 . 2.29	74S300 1.60	74C200 7.50	4041 0.64	4707 9.25
7437 0.21	74152 0.59	74LS00 . S0.21	74LS138 . 0.70		74\$305 1.90	74C221 . 1.38	4042 0.64	4708 14.35
7438 0.21	74153 0.60	74LS01 0.27	74LS139 . 0.70	74Sxx TTL	74S310 2.85	740901 0.48	4043 0.62	4710 6.40
7439 0.25	74154 0.95	74LS02 0.21	74LS151 . 0.65	/ TJAX IIL	74S312 1.05	740902 0.48	4044 0.62	4720 6.95
7440 0.15	74155 0.65	74LS03 0.21	74LS152 . 0.65	74S00 S0.35	74\$313 1.55	74C903 0.48	4046 1.35	4721 31.35
7441 0.70	74156 0.65	74LS04 0.24	74LS153 . 0.66	74S02 0.35	74S316 2.80	740904 0.48	4047 1.45	4723 0.93
7442 0.38	74157 0.59	74LS05 0.24	74LS154 . 1.00	74503 0.35	74\$341 4.10	740905 6.00	4048 0.95	4724 1.29
7443 0.55	74158 0.59	74LS08 0.23	74LS155 . 0.62	74504 0.36	74\$342 1.20	740906 0.48	4049 0.33	
7444 0.55	74160 0.79	74LS09 0.23	74LS156 . 0.62	74S05 0.36	74\$343 4.95	740907 0.48	4050 0.33	4725 1.29
7445 0.55	74161 0.79	74LS10 0.21	74LS157 . 0.62	74\$08 0.38	74\$346 1.25	740908 0.96		40014 0.72
7446 0.62	74162 0.79	74LS11 0.21	74L\$158 . 0.70	74S09 0.38	74\$362 2.15			40085 1.47
7447 0.57	74163 0.79	74LS12 0.27	74LS160 . 0.82	74810 0.35	74\$387 4.70	740909 1.78	4052 0.89	40097 0.54
7448 0.60	74164 0.79	74LS13 0.40	74LS161 . 0.82	74\$11 0.38	7455074.70	740910 6.00	4053 : 0.89	40098 0.54
7450 0.15	74165 0.90	74LS14 0.85	74LS162 . 0.82	74\$15 0.38	CONTRACTOR OF THE	740914 0.90	4060 1.40	40106 0.90
7451 0.15	74166 0.95	74LS15 0.26			74Cxx TTL	740918 1.16	4066 0.54	401601.08
7453 0.15	74167 3.20		74LS163 . 0.82	74\$20 0.35	34000 0004	740925 7.80	4068 0.34	40161 1.08
7454 0.15	74170 1.85	74LS20 0.23	74LS164 . 0.98	74\$22 0.36	74000 \$0.24	74C926 7.80	4069 0.26	40162 1.08
7459 0.15		74LS21 0.23	74LS168 . 0.83	74\$300.27	74C02 0.24	74C927 7.80	4070 0.40	40163 1.08
7460 0.15	741731.10	74LS22 0.23	74LS169 . 0.83	74\$32 0.50	74004 0.26	740928 7.80	4071 0.19	40174 1.08
7470 0.15	74174 0.85	74LS26 0.31	74LS170 . 1.60	74840 0.35	74008 0.25		4073 0.21	
	74175 0.75	74LS27 0.26	74LS173 . 1.00	74S51 0.17	74010 0.24	4xxx CMOS	4075 0.21	
7472 0.24	74176 0.69	74LS30 0.23	74LS174 . 0.75	74S60 0.35	74C14 0.90		4976 1.16	
7473 0.24	74177 0.70	74LS32 0.30	74LS175 . 0.79	74S64 0.38	74C20 0.25	4000\$0.16	4077 0.46	
7474 0.24	74178 1.20	74LS37 0.31	74LS181 . 2.50	74865 0.38	74030 0.24	4001 0.16	4078 0.35	
7475 0.45	74179 1,20	74LS38 0.31	74LS190 . 0.90	74874 0.58	74032 0.25	4002 0.16	4081 0.19	
7476 0.29	74180 0.65	74LS40 0.26	74LS191 . 0.90	74S76 0.58	74C42 0.94	4006 0.85	4085 0.64	

۷C	LUME	DISCOUN	T SCHEDULE
M	erchandi	se Total	Discount
			NET
S	10.00-	\$ 24.99	LESS 5%
S	25.00-	\$ 99.99	LESS 10%
			LESS 15%
			LESS 20%
Si	1000.00 a	nd Up	LESS 25%

### STANDARD SHIPPING CHARGES

If your Merchandise Total is between:
\$ 0.00-\$ 4.99add \$2.00
\$ 5.00-\$24.99add \$1.00
\$ 25.00-\$49.99 add \$0.75
\$ 50.00-\$99.99add \$0.50
\$100 and Up NO CHARGE

The above charges include shipping via First Class Mail or UPS (your choice) and insurance on all domestic

### SPECIAL SHIPPING CHARG

	_
COD S1.00-addit	ional
UPS Blue \$2.00 -addit	ional
Postal Insurance \$1.00-addit	ional
Special Delivery \$1.25-addit	ional

### INTERNATIONAL COMPONENTS CORPORATION



P. O. BOX 1837 COLUMBIA, MO 65201 PHONE: (314) 474-9485



CIRCLE NO. 26 ON FREE INFORMATION CARD

### **New Tone Electronics** Quality components at fair prices

### HIGH FIDELITY SPEAKERS

### **8-INCH COAXIAL**

Combines a high quality 8" woofer and a tweeter into a pre-phased sound reporducer. Built-in cross-over network. Excellent choice for a low cost Hi-Fi system for autos, vans, or in your home. Frequency response is a smooth 80-15000 Hz. 8-ohm VC, 10 or. ceramic ring magnet. 25W rating. NT577 \$13.99 plus 40 cents postage

### **10-INCH WOOFER**

The speaker for your "big sound" system. Frequency response is 20-4000 Fz; 8-ohm aluminum VC; powerful 20 oz. ceramic ring magnet and a rubberized accordion-edge suspension for excellent compliance. Handles 50W max. Use with the NT576 for a super system NT578 \$17.99 plus 40 cents postage

### **50W DOME TWEETER**

Here is the super tweeter. A rugged 10 cm (4") dome tweeter which handles EDW max. Frequency response is 4000-20000 Hz. 8-ohm VC, 8-oz. ceramic magnet. Your system can have a brilliance you never imagined. NT576 \$6.99

Resistors Standard values, ±5%, first quality. Packed 5 of one value. %W 5 for \$.25 %W 5 for \$.30

Capacitor Special 3600 mF, 40Vdc Sprague "Powerlytic" \$1.89

Relay SPDT, 12Vdc - 5A contacts NT565 \$1.79

Sound Activated Switch Complete, ready to use. Built-in microphone's output triggers a Triac which acts as a switch. Measures only 1" x 3". Requires 3-6Vdc.

NT527 \$1.29

And, the largest inventory of domestic and Japanese transistors and ICs in the United States.

### **ALL PARTS GUARANTEED** WRITE FOR FREE CATALOG

Minimum Order \$5. Add \$1.50 Postage and Handling. Canada add \$2.00. N.J. Residents add 5% Sales Tax.



**New Tone Electronics** PO BOX 1738 Bloomfield, N.J. 07003

### **Digital Auto Security System** 3-Way Protection For Your **Entire Car or Van**

- Proximity Triggered Theft Protection for valuables, CB or Ham equipment.
- Voltage Triggered Entry Protection for doors and trunk.
- Mechanically Triggered Entry Protection for under-hood parts.
- Activated by Personal 4-Digit Code.

Uses Your Auto Horn As An Alarm, Or Add A Siren.

Forget about anything you may have heard about other anti-theft systems. The OCULAR 2®, total security system, adds a new dimension to automobile security — Proximity Detection. Even if the would-be thief could enter your car without triggering the voltage sensing circuit (not likely) — just approaching the protected area will sould your alarm instantly. **He does not have to touch anything!** Attention is the one thing the "rip-off" artist doesn't want.

And, there's more protection. Raising the hood sounds the alarm. Any change in voltage (dome or trunk light on, starting the car) sounds the alarm. If the cable connecting the units in the passenger compartment is cut, the OCULAR 2 turns itself on and sounds the alarm.

Your personal 4-digit code activates and deactivates the whole system. Just enter your code through the attractive push-button "Code Lok" keyboard when you leave your car and the system is activated. When you return, there's enough time to enter your code to deactivate the system before the alarm sounds.

Installation is easy and requires only simple hand tools. Complete with all hardware, instructions and your personal code. For 12-volt, negative-ground electrical systems only.

Sorry, but at this price, we must limit each order to only two systems per customer.

Was \$49.95, now ...... Ocular 2 \$19.95

# PLANNING TO Let us know 8 weeks in advance so that you

won't miss a single issue of POPULAR
ELECTRONICS.
Attach old label where indicated and print
new address in space provided. Also include
your mailing label whenever you write con-
cerning your subscription. It helps us serve
you promptly.
Write to: P.O. Box 2774, Boulder, CO 80322
giving the following information:
Change address only   Extend my subscription

### **ENTER NEW SUBSCRIPTION**

1 year \$13.00 Allow 30-60 days for Payment enclosed
(1 extra BONUS issue) ☐ Bill me later

> Reg. 49

**AA-051** 

Wall Plates

### AFFIX OLD LABEL If you have no label handy, print OLD address here. please print City NEW ADDRESS HERE 0228 Name\_ please print Apt. Address City\_

## 2 Station INTERCOM

Additional postage on foreign orders: add \$3 a year for Canada, \$5 a year for all other countries outside the U.S. and its possessions. Cash only on foreign orders, payable in U.S. currency.



State

999 AM-252

Complete

Economical To Operate

### . Mounts In Standard Wall Box •For Flat TV Lead-In Shpg\_wt.



- •For CB or Monitors
- •SO-239 Antenna Jack
- •For 6-12 VDC



. Mounts Under Hood or In/On Truck Cab

### ium Phosphide LOW AS



•2Volt-10mA •Shpg. wt. PL-233. Large Red 59¢ PL-235. Large Green 89¢ PL-237. Large Yellow 89¢ PL-249. Large Orange 89¢ PL-274. Large Clear 899



Reg. 59¢ MO-333

- Used in Most Slot Cars
- •Will Withstand Many Hours

### RECORDER MIKE



A Perfect Replacement For Most Portable Cassette Recorders

•Fits Easily in Hand-

### Copper-Clad PERFBOARDS

HF-184

•1 16" Thick-Unpunched •2 Sizes

### Dept. IK 260 S. Forge St. Akron, Ohio 44327 NAME **ADDRESS** CITY STATE ZIP Price Ea Total Description Stk. # Tax Please send me a free subscription Postage to Olson Value Packed Catalog. Total

CIRCLE NO. 41 ON FREE INFORMATION CARD

### MOTORS



Sturdy Construction

### of Use

HW-184 2 :x3" Reg. 59¢. 29¢ HW-182. 6x6" Reg. 1.29 . 79¢

### NTERNATIONAL ELECTRONICS UNLIMITED CERAMIC CAPACITOR CAPACITOR PACKAGE \$7.9

.... \$2.00

ASSORTMENT - 50V

By 33pt 82pt 220pt 820pt 0.22uf
5pt 43pt 180pt 73pp .001ut .030pt
10pt 5pt 15pt 74pp .003ut .030pt
22pt 8pt 180pt 600pt .01ut .01spt
22pt 8pt 180pt 600pt .01ut .01ut .01spt
22pt 8pt 180pt 600pt .01ut .01spt
22pt 8pt 180pt 600pt .01ut .01ut .01spt
22pt 8pt 180pt .000pt .01ut Def ACTION / ACCASE
electrolytic - axial
5 each of the following
.luf/200v 22uf/50v
luf/16v 100uf/10v
2.2uf/25v 150uf/25v
5uf/25v 220uf/25v
10uf/50v 500uf/30v shipping & handling
US, Canada & Mexico \$1.00
Other countries \$2.50

CAPACITOR PACKAGE \$3.95

polyester radial ± 10% 10 each of following values .0047uf/100V .022uf/100V .015uf/100V .033uf/100V .018uf/100V .047uf/200V

LED DISPLAY SPECIALS .30" red CC LHDP .8" red CA LHDP .8" red CC LHDP .43" red CA RHDP .43" red CC RHDP \$.59



TO-220 package minum, PC mt tabs 5/\$1.00 100/\$15.00

### miniature cermet single turn, Mepco 8014 2 each of following values 500 ohm, 1K, 2K, 5K, 10K, 20K, 50K, 100K, 500K, 1M TANTALUM CAPACITOR

TRIMPOT PACKAGE \$11.95

ASSORTMENT 

RESISTOR PACKAGE
carbon film, \$51, 1/4 or 1/2 watt
100, 220, 470, 18, 1.5x, 3.3x, 4.7x
6.8k, 10x, 33x, 100x, 1W
15ea of above values.....\$5.45

14 PIN 1C SOCKETS 1 low profile soldertail 10/\$1.65 100/\$15.00

REGULATED POWER SUPPLY Plus & minus 5V 12V 15V

Uses 3 LM340T and 3 LM320T regulators, 115V/29V CT transformer plus PC board capacitors & diodes. All parts, schematic, instructions PS-29.....\$12.95 + \$1.00 Shppng

PRECISION

RESISTOR PACKAGE Rote

Metal film, :15, 1/4w. 50pp 240 resistors, 4 ea. from 10.5 Supplied in steel cabinet with stryene drawers .......\$39.50 Cabinet shipping chrg. US & Can.\$2.00

METAL FILM RESISTORS + 1%, 1/4w, + 50 PPM/oC Standard Decade Values 10.5 - 464K

Ronn

Ea. Min 10/value Min 100/value \$.20 \$.15 .20 .10 \$9.00/100 \$9.00/100 100-999 1000-

Complete satisfaction guaranteed. Shipment to US and Canada prepaid unless indicated otherwise. Other countries add IDX-eacess refunded. Orders shipped in 3 working days from except, Minimum order \$10.00 California residents add sales tax. Minimum COD or charge order \$15.00

INTERNATIONAL ELECTRONICS UNLIMITED YILLAGE SQUARE. P.O. BOX 409, CARMEL VALLEY, CA 939724 USA TELEPHONE 408 459-3171

CIRCLE NO. 27 ON FREE INFORMATION CARD

DIRECT FROM JAPAN'S BIGGEST ELECTRONICS SUPPLIER

10.000 80.000 10 25C1175 25C1209 25C1211 25C1212 25C1223 25C12264 25C1237 25C1239 25C1306 25C1307

TV, RADID, STERED, SPARE PARTS KITS (with beautiful fitted case)



DIP IC TEST

EXTRA LENGTH TEST CLIPS



- NEW

ADO ELECTRONIC INDUSTRIAL CO.,LTD Kitazawa Bidg., 10-7, Sotokanda 3-chome, Chiyoda-ku, Tokyo 0222-4754 ADO J. Tel; (03 253-8303 Cable; MIDRAIN

CIRCLE NO. 3 ON FREE INFORMATION CARD

SPEAKER ENCLOSURES

Mfg. Close Out — FAMOUS MANUFACTUERE had model change & close out of production run. They might have slight blemishes, or 2nds on the finish — Only we saved big for you. (Sample picture shown) — most are ducked port 3 & 4 way with popoff grills & tweeters mid-range controls on front. Sold by pair only.

8" - 35wt - 3 way - DP - L.P. \$198.00 . 10" - 50wt - 3 way - DP - L.P. \$279.50 12" - 70wt - 3 way - DP - L.P. \$349.50 12" - 96wt - 4 way - 12" P.R. - \$399.51 Cost \$118.88 .Cost \$199.88



TOUCH SWITCH **ALARM** 

NEW! packaged system. A super close cut item. Protects your valuables; guns, CB's, stereo equipment, test equipment, etc. . . . . . List Price S22.88

.8MI10474 . .8MI10474 S22.88/3

RACK CABINETS EQUIPTO on front & back for mounting equipment on 19" centers. No doors or sides - list price \$185.00 NEW SURPLUS! Your cost only \$50.00 each. Qty Itd. Frt. collect \$50.00 80B2049

MOTION DETECTOR

0000

80

This alarm sensor fills the protected are:

with an energy screen that cannot be seen, felt for heard. Triggers your alarm whenever burglar moves through detector field. Mounts on ceiling, wall, desk, shelf etc. Optional delay mode, autoreset. Operates on 12.5 VDC. A close-out that originally sold for \$179.00! 3 Lbs. Qty. Ltd. #8D30336. \$49.88

an energy screen that cannot be



MOTOROLA PIEZO-ELECTRIC TWEETERS

ORDERS

WELCOME!

(617) 531-5774

CHARGE

Super Horn . S7.88 Ea. \$14.88 Pr. "Horn Tweeter. . . . \$17.88 /Pair \*2X5" Horn Tweeter \*2X6" Horn Tweeter \$23.88/Pair





Brand New! Originally for TV usa .... you can use it to control stereo · on/off tape, on/off power, volume, & more. All are controlled from across the room with a nand held xmitter. For the serious custom designer. Includes transmiter & receiver. Also includes Mfg's schematics. Sh.Wt. 1 Lb. . . 8C30372 . 8C30372 \$25.00



Send orders to: B & F ENTERPRISES DEPT. R-12

119 Foster Street Peabody, MA. 01960 (617) 531-5774

Use your BA/MC o AE for telephone orders Call (617) 531-5774 - No C.O.D's Please. Add POSTAGE,

O≡ O⊑

CIRCLE READER SERVICE CARD FOR FREE JUMBO CATALOG
CIRCLE NO. 8 DN FREE INFORMATION CARD

DUMPE, INC., next to WOOLCO, 777 Willow St., Manchester, New Hampshire.



# 

540 Weddell Drive, #4, Sunnyvale, CA 94086 (408)734-8470

CM	os	74C08	.65	7427	.35	74161	1.00	8973	2.95	8334	4.00
0	-	74C10	.25	7430	.15	74163	1.30	8974	2.95	8553	6.50
4000	.15	74C14	1.75	7432	.340	74164	1.45	8976	2.95	8556	3.25
4001	.20	74C20	.26	7437	.44	74165	1.35	75107	3.25	8599	3.25
4002	.20	74 C30	.26	7440	.18	74166	1.20	75450	1.00	0033	3,23
4007	.20	74C32	.30	7442	1.00	74173	1.70	75451	.80		_ =
4010	.36	74C42	1.40	7445	.70	74175	1.05	75452	.80	LINE	
4011	.20	74C48	2.75	7446	.70	74177	.90	75453	.80	301N	.35
4012	.20	74C73	1.25	7448	.70	74182	.95	75491	1.25	307N	.35
4013	.35	74C74	.75	7450	.25	74191	1.20	75492	1.40	308H	1.00
4014	.80	74C86	1.00	7451	.25	74192	1.45	75494	1.50	309K	1.25
4015	.30	74090	1.t0	7453	.25	74193	1.35			309H	1.00
4016	.35	74C93	1.25	7454	.35	74195	1.00	Perip	heral	318H	1.50
4017	.92	74C151	2.75	7460	.27	74196	1.10	8212	3.50	320H-5	.88
4018	.92	74C154	3.00	7472	.40	74197	1.10	8214	8.50	320T-5	1.25
4019	.20	74C157	2.10	7473	.40	74199	2.25	8216	3.75	320T-12	
4020	1.00	74C160	1.40	7474	.40	74367	.90	8224	4.75	324N	1.75
4022	.83	74C162	1.70	7475	.55			8228	9.90	340T-5	1.25
4023	.21	74C164	1,75	7476	.45	Inter	ace	8251	11,50	340T-12	1.25
4024	.75	74C165	1.75	7483	1.05	0025	3.50	8255	10.50	340T-15	1.25
4025	.20	74C174	1.50	7435	1.10	0026	1.75	2513	9.50	340T-24	1,25
4027	.34	740902	.85	7436	.43	8640	1,25	2516	9.50	387N	1.25
4028	.79	740904	.85	7489	2.00	8641	2.75	1013	6.50	388N	1,15
4029	1.00	74 C905	3.00	7492	.75	<b>B80</b> 6	3.00			555N	.35
4030	.20	740914	1.95	7493	.65	8819	1.25	8000	TTL	556N	.85
4035	.95			7495	.78	8820	5.00	8T20	3.25	558N	2.80
4040	1.00	11	L	7496	.85	8830	4.90	8797	1.75	561N	5.00
4041	1.00	7400	.16	74121	.35	8833	2.45	8092	.95	566N	1.70
4042	.70	7401	.17	74122	.49	8835	2.45	8094	.60	567N	1.65
4044	.60	7403	.17	74123	.65	8836	1.25	8095	.80	709N	.30
4049	.35	7404	.19	74126	.65	8837	2.45	8096	.90	741H	.25
4051	1.10	7406	.40	74132	1.25	8838	2.45	8098	.90	3035	2.40
4066	.70	7407	.40	74141	1.15	8859	1.50	8121	2.25	3401	1.25
4068	.40	7409	.25	74145	1.10	8865	1.50	8136	3.25		
4069	.40	7410	.18	741481	. 1.20	8866	1.50	8220	3.25	74LS	OK ®
4075	.20	7413	.78	74150	.90	8867	1.85	8231	2.25		
4082	.23	7414	.68	74153	1.10	8869	1.75	8242	1.75	74 LS00	.25
74C00	.25	7417	.38	74154	1.25	8879	2.25	8250	1.75	throug	nh
74C02	.45	7420	.18	74155	.75	8880	2.75	8260	2.25		
74C04	.32	7421	.35	74157	1.00	8884	2.45	8281	1.00	74LS670	3_95
		_									

\* For more 74LSxx, refer to our ad in the June issue of this magazine.

### SPECIAL DISCOUNT

### **OEM EDUCATORS AND SCHOOLS**

For a low quote, send a list of your needs and, if possible, desired prices. No quantity is too small.

Winimum order \$5,00 US currency. Check or money order only, Add 5% to cover shipping and nandling charges. Calif. residents add 6% sales taxs, Santa Clara County residents add 6,5% sales tax

CIRCLE NO. 23 ON FREE INFORMATION CARD

### **NEW-TONE ELECTRONICS**

Specializing in Japanese Semiconductors, with THE LARGEST INVENTORY AND LOWEST PRICES ANYWHERE

AND YOU CAN ORDER TOLL FREE 800-631-1250 Check the prices in this list.

Dealers send for our complete volume discount price list

-	- 0 s - VI	J. Car. 117, 12				010 10141	
INTEGRATED CIRCUITS		INTEGRATED CIRCUITS		INTEGRATED		TRANSI TOFS	
AN115	2 25	M51202	1 80	UPC574	1 20	2SC1429	1 49
AN228	4 65	M53216P	1.80	UPC583C	3 30	2SC1452	1 60
AN272	3 90	M53273P	1 60	UPC1028	1 80	2SC1474	1,05
AN313	4 85	M58473P	7.90	UPC1031H	2 98	2SC1548	79
AN321	2 25	MB3710	2.95	UPC1032H	1 35	2SC1583	68
AN376	3 30	MB8719	7 70			25C1622	49
AN362	2 70	MN3006	5 90		- 1	25C1630	3.60
AN366	2 49	MN3007	19.95			2SC1681	.39
AN606	5.50	NPC5107	14 95	1	- 1	25C1682	.39
AN612	2.70	PLL03A	8.75			2SC1761	1.58
BA401	1.50	\$G264A	7 80		1	2SC1762	4 85
BA402	1.50	\$G609	4.50			2SC1775	.40
BA505	6 30	SG629 3	3 40			2SC1778	45
BA617	2.40	5G6573	17 40	TRANSIS	TORS	2SC1787	64
BA1310	7 50	S+1010	6 90	25A777	1.05	2SC1881	1.29
HA1125	2 10	\$11020	13 95	25A786	39	25C1844	54
MA1329	2 45	S11030	19 00	25A811	75	2SC1885	79
HA1366W	3 30	S11050	27 80	25A818	1 05	2SC1906	48
HA1366WR	3 30	\$M5104	8 90	2SA835	1.35	2SC1923	39
HA13.:8	3 85	SM51070	11.95	25A840	1 68	2SC1940	64
HA1406	1.20	STKO13	11.10	2SA841	39	2SC1945	5.50
LA1222	1 60	STK014	8 65	2SA842	43	2SC1951	1.59
LA1365	2 70	STK041	17.40	25A861	1 55	2SC1959	.39
LA1368	3 90	S1K075	8.22	2SA879	1.25	2SC1963	3.30
LA3101	3 75	STK413	8.98	25A880	90	2SC1981	2 60
LA4220	2.55	TA7092P	5.45	2SA911	70	25C1982	3 30
LA4430	2 70	TA7117P	3 60	25A915	77	2SC2009	85
LD3000	2 70	TA7206P	3 06	2SA922	3 98	2SC2021	,65
LD3080	3 00	TA7214P	4.75	2SA923	4 50	2SC2072	3 95
LD3110A	3 75	TA7217AP	3 30	2\$A940	96	2SC7120	.45
LD3150	1 95	TA7222P	3.50	2SA991	58	2SC2212	1.65
M5109P	3 30	TA7521M	3 55	258509	1.55	25C2213	1.45
M5112Y	6 70	TA7607P	9 90	258528	1 40	2SC2214	2.95
M5118L	2.50	TA7609P	4 80	25B549	7.3	2SD388	3.65
M5130P	3,12	TBASIDAS	3 30	258567	2 30	250477	1 95
M5135P	3 40	TBABIODS	3 30	258618	2 95	2SD528	3 30
M5142P	5.70	TBA810S	3 30	25C352A	7 50	2SK58	3.30
M5340P	2 20	TBA810SH	2.35	2SC356	1.25	2SK58	4,45
M5930P	85	T8A820	2 10	2SC583C	90	2SK97	4.85
M5935P	1 20	TOA11902	6.50	2SCB95	4 90	2SK 107	1.15
M5946P	85	TDA2002	4.60	2SC983	95	2SK 120	1.20
M5953P	2 55	UPC141C	2 50	2SC1056	6.00	2SK 121	1.20
M5962P	85	UPC572C	4 10	2SC1424	2.98	2SK 125	1.75
						25K 130A	2 00

AN214 AN217 AN239 AN241 AN247 AN315 8A511/ 8A521 2 35 6 95 2 45 2 95 3 60 2 70 2 35 1 89 6 80 2 45 16 50 11 55 7 04 CX1010 HA1306V HA1339A LA1366 LA4051P LA4400 LD3141 M5115P M51513L MN3001 MN3002 MN3003 PLL01A PLL02A PLL02A 5.85 PLL02A G STKOIL STKOIS STKON 5 T K 050

5.85 4.35 4.85 13.80 28.86 10.90 8.10 10.10 2.45 1.15 1.10 STK056 STK415 STK439 TA7045N TA7060P TA7063P TA7074P 2,90 2,45 5,45 1,05 6,60 3,15 2,85 2,45 1,95 1,55 TA70891 TA7092P TA7120 TA71536 TA2201 T A 7203

5 D 50 JPC 20C 2 ED UPC555+ UPC563H2 8 00 **UPC566**н UPC575C2 UPC592H2 UPC1001HE UPC10080 UPC1020H UPC1026H UPC1025H UPC1152H UPC1156H UPD857C UPD858C

POPULAR TYPES

2SA102 2SA473 2SA484 2SA496 2SA497 2SA564A 2SA634 6C 2.35 89 1.25 39 9C 1.25 2SA636 2SA643 25A678 2\$A682 25A683 2SA684

25A706 25A733 25B27 25B54

4C 55 1.35 .45 .45 .65 1.05 .49 .49 2SC1014 2SC1018

258324 2SC1061 2SB337 2SB370 2501096 258405 2SC1166 25840 25C11728 3 90 258435 2SC1173 70 65 7 15 7 85 1 85 2 35 45 15 1 35 1 35 2SC1173 2SC1226A 2SC1237 2SC1239 2SC1306 2SC1307 2SC1383 2SC1384 2SC1675 2SC1678 2SC1760 258474 258492 2SC372 25C372 25C373 25C380 25C387A 25C394 25C458 2SC460 25C481 1 45 1 35 60 45 3.25 .40 1 35 50 30 3 35 25 25 1.95 2SC1760 1 05 2 % 30 65 1.95 1 5 2 20 3 40 2SC482 2SC1909 2SC495 2SC1957 25C509 2SC1973 25C2078 25C2029 25C2029 25C2091 25C2092 25C2098 25D72 25C517 2SC535 2SC535 2SC627 2SC634A 2SC710 2SC730 2SC732 2SC735 2SC736 2SC778 2SC778 70 1 75 1 95 3 45 80 80 40 .80 80 55 89 60 80 2SD92 250180 250218 3 35 7.45 .40 .95 2.45 2.45 30 .43 2SD234 2SC781 2SD235 2SC784 2SC789 25D313 25D375 25D375 25D330 25K19 25C793 25C799 25CB28 7SC878 7SC839 7SC867A 2SC930 2SC945 4 50 25K33 30 .30 .65 25K55 35K22 1.60

INTERNATIONAL

A division of New-Tone Electronics

N.J. Residents add 5% Sales Tax We pay postage for prepaid orders of \$50.00 or more under \$50.00, add \$1.00. Canada \$1.50. COD's WELCOME Hours — Daily 9 AM - 7 PM E.S.T., Salt9 AM - 5 PM
All Parts, Guaranteed Against Factory Defects

NEW-TONE ELECTRONICS INTERNATIONAL P.O. Box 1739 Bloomfield, N.J. 07003 New Jersey Phone: 201/748 5089

35K40

# Electronics Classified

REGULAR CLASSIFIED: COMMERCIAL RATE: For firms or individuals offering commercial products or services, \$2.50 per word. Minimum order \$37.50. EX-PAND-AD® CLASSIFIED RATE: \$3.75 per word. Minimum order \$56.25. Frequency discount: 5% for 6 months; 10% for 12 months paid in advance. PERSONAL RATE: For individuals with a personal item to buy or sell, \$1.50 per word. No minimum! DISPLAY CLASSIFIED: 1" by 1 column (2-1/4" wide), \$30. 2" by 1 column, \$600.00. 3" by 1 column, \$900.00. Advertiser to supply film positives. For frequency rates, please inquire. COLOR: Color avail. for all classified ad styles at earned rate plus additional 25%. Color choice Publisher's option and subject to availability. Publisher reserves right to run ad in black if color not avail. on classified pages. In such cases color charge will be refunded or credited. GENERAL INFORMATION: Ad copy must be typewritten or clearly printed. Payment must accompany copy except when ads are to be billed on credit cards — American Express, Diners Club, Master Charge, VISA — or when ads are placed by accredited advertising agencies. First word in all ads set in caps. All copy subject to publisher's approval. All advertisers using Post Office Boxes in their addresses MUST supply publisher with permanent address and telephone number before ad can be run. Advertisements will not be published which advertise or promote the use of devices for the surreptitious interception of communications. Ads are not acknowledged. They will appear in first issue to go to press after closing date. Closing Date: 1st of the 2nd month preceding cover date (for example, March issue closes January 1st). Send order and remittance to Classified Advertising, POPULAR ELECTRONICS, One Park Avenue, New York, N.Y. 10016. For inquiries, contact Gladys Mathieu at (212) 725-3926.

### **FOR SALE**

FREE! Bargain Catalog—I.C.'s, LED's, readouts, fiber optics, calculators parts & kits, semiconductors, parts. Poly Paks, Box 942PE, Lynnfield, Mass. 01940.

GOVERNMENT and industrial surplus receivers, transmitters, snooperscopes, electronic parts, Picture Catalog 25 cents. Meshna, Nahant, Mass. 01908.

LOWEST Prices Electronic Parts. Confidential Catalog Free. KNAPP, 4750 96th St N., St. Petersburg, FL 33708.

ELECTRONIC PARTS, semiconductors, kits. FREE FLYER. Large catalog \$1.00 deposit. BIGELOW ELECTRONICS, Bluffton, Ohio 45817.

RADIO—T.V. Tubes—36 cents each. Send for free catalog. Cornell, 4213 University, San Diego, Calif. 92105.

AMATEUR SCIENTISTS, Electronics Experimenters, Science Fair Students . . . Construction plans — Complete, including drawings, schematics, parts list with prices and sources . . . Robot Man — Psychedelic shows — Lasers — Emotion/Lie Detector — Touch Tone Dial — Quadraphonic Adapter — Transistorized Ignition — Burglar Alarm — Sound Meter . . . over 60 items. Send 50 cents coin (no stamps) for complete catalog. Technical Writers Group, Box 5994, University Station, Raleigh, N.C. 27607.

ROTARY SWITCH 4P11P 5/\$5; 6P11P 5/\$7.25. Dip Switch 10-SPST 10/\$15. Transformers 12.2 V CT-6A plus 8.5V-5A \$6.95. 24V-5A \$5.95. 10' RG58C/U 12/\$10. Ferliks, 5400 Ella St., Philadelphia, PA 19120.

SOUND SYNTHESIZER KITS—Surf \$14.95, Wind \$14.95, Wind Chimes \$19.95, Musical Accessories, many more. Catalog free. PAIA Electronics, Box J14359, Oklahoma City, OK 73114.

HEAR POLICE / FIRE Dispatchers! Catalog shows exclusive directories of "confidential" channels, scanners. Send postage stamp. Communications, Box 56-PE, Commack, N.Y. 11725.

UNSCRAMBLERS: Fits any scanner or monitor, easily adjusts to all scrambled frequencies. Only 4" square \$29.95, tully guaranteed. Dealer inquiries welcomed. PDQ Electronics, Box 841, North Little Rock, Arkansas 72115.

TELETYPE EQUIPMENT for sale for beginners and experienced computer enthusiast. Teletype machines, parts, supplies. Catalogue \$1.00 to: ATLANTIC SALES, 3730 Nautilus Ave., Brooklyn, NY 11224. Tel: (212) 372-0349.

WHOLESALE C.B., Scanners, Antennas, Catalog 25 cents. Crystals: Special cut, \$4.95, Monitor \$3.95. Send make, model, frequency. G. Enterprises, Box 461P, Clearlield, UT 84015.

BUILD AND SAVE TELEPHONES, TELEVISION, DETECTIVE, BROADCAST Electronics. We sell construction plans with an Engineering Service. Speakerphones, Answering Machines, Carphones, Phonevision, Dialers, Color TV Converters, VTR, Games, \$25 TV Camera, Electron Microscope, Special Effects Generator, Time Base Corrector, Chroma Key. Engineering Courses in Telephone, Integrated Circuits, Detective Electronics. PLUS MUCH MORE. NEW Super Hobby Catalog PLUS year's subscription to Electronic News Letter, \$1.00. Don Britton Enterprises, 6200 Wilshire Blvd., Los Angeles, Calif. 90048.

WEATHER MAP RECORDERS: Copy Satellite Photographs, National-Local Weather Maps. Learn How! \$1.00. Atlantic Sales, 3730 Nautilus Ave., Brooklyn, N.Y. 11224. Tel: (212) 372-0349.

NAME BRAND TEST EQUIPMENT at discount prices. 72 page catalogue free. Write: Dept. PE, North American Electronics, 1468 West 25th Street, Cleveland, OH 44113.

NAME BRAND Test Equipment. Up to 50% discount. Free catalog. Salen Electronics, Box 82, Skokie, Illinois 60076.

SURPLUS COMPONENTS, Communication and test equipment. Illustrated catalog 25 cents. E. French, P.O. Box 249, Aurora. Illinois 60505.

TELEPHONES UNLIMITED, Equipment Supplies, All types, Regular, Keyed, Modular. Catalog 50 cents. Box 1147E, San Diego, California 92112.

UNSCRAMBLERS FOR any scanner. Several models available. Free literature. Capri Electronics, 8753T Windom, St. Louis. MO 63114.

RADIO SHACK Authorized Sales Center offering 10% discount on products including TRS-80. 1117 Conway, Mission, TX 78572.

UNSCRAMBLER KIT. Tunes all scramble frequencies, may be built-in most scanners, 2-3/4 x 2-1/4 X 1/2. \$19.95. Factory built Code-Breaker. \$29.95. Free Catalog: KRYSTAL KITS, Box 445, Bentonville, Ark. 72712. (501) 273-5340.



ETCO ELECTRONICS, Dept. EB North Country Shopping Center Rt. 9N, Plattsburgh, N.Y. 12901

B&K Test Equipment. Free catalog. Free Shipping. Dinosaur discounts. Spacetron-AM, 948 Prospect, Elmhurst, IL 60126.

### SURPLUS ELECTRONICS

ATTENTION HOBBYISTS — SEND FOR YOUR FREE CATALOG

Great buys in tape drives, keyboards, power supplies, and transformers. We also have heat sinks, steel cabinets, I/O terminals, video dis plays, printers, and equipment cases. And of course components, fans, wire, and cable. Write now to

Worldwide Electronics Nashua, N.H. 03060

### SPEAKER INFORMATION KIT


Get 70 pages of speaker facts, specs, construction tips plus into on our raw speakers, crossovers and a line of 9 quality hi-fi speaker system kits. We'll send you our full-color catalog; plus How to Hook Up Your System, an exhaustive step-by-step treatise on hi-fi system installation; and our Speaker Operating Manual,

chock full of facts on how to get the most from any speaker system, for Free. Even if you don't buy from us we want you to have the facts. That's how we got to be the world's largest manufacturer of speaker kits.

Send to: **Speakerlab**, Dept. PE-Y 735 N. Northlake Seattle, WA 98103

BUILD THE ARTISAN ELECTRONIC ORGAN . . . The 20th century successor to the classic pipe organ. Kits feature modular construction, with logic controlled stops and RAM Pre-Set Memory System. Be an ar-ti-san. Write for our free brochure. AOK Manufacturing, Inc., Box 445, Kenmore, WA 98028.

PLASTIC BAGS. All sizes. Buy in small quantities. Free Catalog. SAKet, 6151-D Colbath, Van Nuys, Ca 91401.



DETROIT APPROVED: No rust or weld sediment • Install one hour—lightweight, no bodywork required • Complete Kit • Guaranteed life of vehicle • Meets Federal & State standards For FREE Catalog-TOLL FREE 800/433-2386 (In TEXAS call 817/756-6221)

PICKUP & VAN EQUIPMENT CO. Dept. PE, P.O. Drawer C, Hewitt, TX 76643

### THE BEST CB ANTENNA

SEND FOR FREE PAL FULL LINE
CATALOG AND DECAL



Antenna Corp.

2614 EAST ADAMS · PHOENIX, ARIZONA 85034

PRINTED CIRCUITRY. Complete supplies. Failproof instructions. Major credit cards. Catalog \$1.00 refundable. CIRCOLEX, Box 198, Marcy, NY 13403.

POLICE/FIRE SCANNERS, crystals, antennas, CBs, Radar Detectors. HPR, Box 19224, Denver, CO 80219.

1802 EXTENDED MONITOR. Relocatable, K.C. tape routines, 18 powerful subroutines, requires 1K memory. K.C. tape \$20.00, paper tape \$18.00, w/manual and listing. Information sase. Benchmark Computer Systems, 17 Hanover Place, Hicksville, L.I., N.Y. 11801.

TEST EQUIPMENT CATALOG listing used Tektronix, HP and GR equipment at bargain prices. PTI, Box 8699, White Bear Lake, MN 55110. Price \$1.00 refundable with first order.

CB RADIOS, VHF-UHF Scanners, Crystal, Antennas, Radar Detectors Wholesale. Southland, Box 3591, Baytown, TX 77520



± 100 milliamp
Duat Voltage
Tracking Power Supplies
± 15 volts
± 12 volts



X 14 VOITS

+ 5, -12 volts

These PC mounted power supplies are just the Ihing for op amp projects where a dual voltage power supply is required, line and load regulation normally less than 30 mm. Inguil 15 VAC. Pully repairable

Jim Turner 10305 Newport El Paso, TX 79924 \$21.95
Tirros residente add E% estos (al Baccily voltage cutput require)

PRINTED CIRCUIT boards from sketch or artwork. Affordable prices, free details. DANOCINTHS INC., Box 261, Westland, MI 48185.

NEW, ADJUSTABLE, THREE OUTPUT, REGULATED POWER SUPPLY plus 900 parts worth over \$400.00 in complete CARTRIVISION television electronic assembly. Documentation included. Perfect for MICROPROCESSOR and all electronic applications. \$16.45 plus \$4.50 S&H. Master Charge, VISA. Free brochure. Madison Electronics, 369, Madison, Alabama 35758. SATISFACTION GUARANTEED. 205-837-6658. Res.

3 DIGIT LED VOLTMETER KIT \$19.50 complete. s.a.s.e. brings specifications, schematic, ALPHA-SUPERKIT, Box 21105, Woodhaven, New York

FREE ELECTRICITY! FREE HEAT! 24 Plans. Collection, storage, sun-wind energy. \$1.95 complete guaranteed! Solar, Concord, MI 49237

BARGAINS GALORE! Buy-sell-trade classifieds in "Electronics Trader" only 10¢ word! Send \$2.00 for next four issues. Box 1333, Sun Valley, CA 91352

CARTRIVISION CTI-I Color VTR'S have two with OEM service manual and extra's package \$450.00. Complete. Jim Hansen, 1055 Leffingwell N.E., Grand Rapids, MI 49506. (616) 949-5932

TRANSISTORS FOR C-B Repair, IC's and diodes TV audio repairs 2SC756A — \$2.40, 2SC1306 — \$2.95, 2SC1307 — \$3.85, PLLOZAG — \$7.50, AN239 — \$5.50, STK439 — \$8.95. Many more. FREE Catalog and transistor. B&D Enterprizes, Box 32, Mt. Jewett, PA 16740.

SPECIAL



CAMERAS

1301 BROADWAY ATV Research DAKOTA CITY, NE. 68731



VIDEO to RF

MODUL ATORS

### UNSCRAMBLE CODED MESSAGES!

Decodes Police Fire and Medical Channels Works with any Scanner Channels Works with any Scanner or Monitor Satisfaction quaranteed same day service. Write or call for NOT A KIT -

VIDEO



DEPT PE

ELECTRONICS EQUIPMENT HOTLINE is a classified adver-

tising newsletter for professional, industrial, and surplus el tronic equipment. Subscriptions \$6/year, ads 50¢ word. P.O. Box 4768, Dept. PE, Panorama City, CA 91412.

CB VISOR MIRROR — Dual Purpose ten-code reference \$4.25. Box 9088, Stockton, CA 95207

FREE MINT US Stamp Price List. Fast, Quality. Arizona Stamp, 4668Cl Speedway, Tucson, AZ 85712.

TI-59, TI-58, SR-52, w/wo PC 100A 20 Psychic programs Demonstrations, Research, Pleasure. Fully documented \$5.00 ppd. Dickey, 7056 Styers Ferry, Clemmons, N.C. 27012

YOUR DIGITAL MULTIMETER can read resistance values in the milliohm range. Send \$2.95 to G. Peterson, RD1, Box 8G, Slate Hill, N.Y. 10973 for schematic and instructions

METAL FILM RESISTORS, RN55, 1%, 70 values, 12¢ each. Gold plated phono connectors available. Send SASE for information. Component Systems, 5556 Personality Court, Indianapolis, Indiana 46227

CIRCUIT BOARDS from camera-ready artwork, Free details. Quantity discounts. CM Circuits, 22 Maple Ave., Lackawanna, NY 14218

CHESS, 4-PLAYER RULES, \$2.00. Party fun. Gift for everyone. Easily learned, challenging. Shipped immediately. Diel, 1154-A Galahad, Casselberry, Fl 32707.

FREE CATALOG, unbelievable savings, antennas, stereos, ham, cable RG58U RG59U \$5.95/100'. RG8U Foam \$16.95/100' \$2/100' Postage. Bank-Americard. Nemal Electronics, Box 2712, Miami, FL 33140.

"YOUR CIGARETTE LIGHTER" can protect your car from thieves. Plans \$3.00, Unit \$12.95, 1 year guarantee. KEK Enterprises, 38 Pilgrim Dr., Clifton, N.J. 07013.

### PLANS AND KITS

FREE KIT Catalog contains Test and Experimenter's Equipment. Dage Scientific Instruments, Box 1054P, Livermore, CA 94550.

TV-OSCILLOSCOPE externally adapts TV into audio frequency oscilloscope. Info. \$1.00, Plans \$5.00, with P.C. \$12.00. Evolutionics, Box 855-B, San Rafael, CA 94902.

TAPE - SLIDE Synchronizer, multiprojector, lap-dissolve plans, \$5.50. Audiovisual group, \$8.50. Millers, 1896 Maywood, S. Euclid, OH 44121.

### **AMAZING ELECTRONIC** PRODUCTS /

LASERS SUPER POWERED, RIFLE, PISTOL, POCKET - SEE IN DARK PYRO-TECHNICAL DE BUGGING - UNCRAMBLERS - GIANT TESTA - STUMMAND - TV DISRUPTER - FINEREY PRODUCING, SCHEWTIFC DETECTION, ELECTRIPYING, CHEMICAL, ULTRASONIC, CB, AERO, AUTO AND MECH DEWCES, HUNOREDS MORE - ALL MEW PLUS INFO UNITO PARTS SERVICE

INFORMATION unfimited Dept. E8. Box 716, Amherst, NH 03031

TIGER SST SIMPLI-KIT - 331 FOR

THE DO-IT-YOURSELFER NOW: a high quality CD Electronic Ignition System in kit form.

Contains all components and solder to build complete Solid-State Electronic CD Ignition System for your car. Assembly requires less than 3 hours.

- Increases MPG 15%
   Increases horsepower 15% Instant starting, any Plugs and Points last 50,000 miles
   Cual system switch
- weather

  Dual system switch

Fits only 12 volt rieg, ground . . . Only \$21.95 postpaid

Tri-Star Corporation P.O. Box 1727 Grand Junction, Colorado 81501

**BUILD YOUR OWN SYMPHONY** OF SOUND!

It's fun and easy—takes just min-utes a day! Complete kits for organs, pianos, strings, rythms, amplifiers, synthesizers. Also factory assembled. 104-page catalog \$2.00

### **WUERSI**

Wersi Electronics, Inc. Dept. ZD, 1720 Hempstead Road Lancaster, PA 17601

CB/HAM HIGH GAIN ANTENNAS. Modulation boosting VOX-COMPRESSOR. Portable 300MHz COUNTER with memory! Plans \$3.00 ea. \$7.50/all. Many others, catalog with order, PANAXIS, Box 130-A12. Paradise, CA 95969.

MODIFY YOUR P.L.L. or Crystal Synthesis C.B. for extra channels, linear and antenna tips. Send \$12.95 for instruction book. Action Protection Systems, RD1, Box 6003, Milford, PA 18337.

LIGHT TRIGGERED: I.C. Relay Driver 6 V.D.C. adjustable threshold, all assembled only \$3.00 #302AT. SONIC SWITCH: Turns on lamps, motors, etc. Completely assembled. Solid State Super Buy only \$3.00 #210AT. 3 TRANSIS-TOR Audio Pre-Amp for mike, phono, tape etc. Hi-Q input, 8-45V output, 9 V.D.C. Assembled with schematic \$4.00 #AT032. ABT Systems, P.O.B. 173, Schererville, Ind. 46375.

UNUSUAL SCIENTIFIC CREATIONS. Catalog \$100 Robotics-Ultra-high powered lasers - high voltage equipment — chemicals — etc.!!! Advanced Research Scientific, P.O. Box. 19041, Detroit, Michigan 48219

### **TELEPHONES & PARTS**

CORDLESS TELEPHONES: Operate 300 ft. from base. Factory rechecked, schematics included for personal mainte-nance. Originally \$399.50 — now \$149.95. Check, M.O. or Credit Card. Telephone Marketers, P.O. Box 216, Brookfield, WI 53005

TELEPHONES, Answering Devices, Cords, Jacks. Catalog \$1.00 Refundable. TEL-TEST, P.O. Box 278, Butler, OH

OMAK PHONE CENTER. All types of telephones — keyed, modular and decorator. Catalog \$1.00 (refundable). Box 38, Beardstown, IL 62618.

FREE TELEPHONE SUPPLY CATALOG. Most standard style telephones, cords, plugs, jacks, accessories: including modular, FLEMCO, 20272 37th Ave. N.E., Seattle, WA 98155.

### **ALARMS**

QUALITY BURGLAR-FIRE ALARM EQUIPMENT at discount prices. Free Catalog! Steffens, Box 624K, Cranford, N.J.

### **Burglar · Fire · Smoke Alarm Catalog**

 Billions of dollars lost annually due to lack of protective warning alarms.

FREE CATALOG Shows you how to protect your home, business

and person. Wholesale FIRE prices. Do-it-yourself. Free engineering service.

Burdex Security Co.

Box 82802

PE-128

Lincoln, Ne. 68501

### SONAR BREAKTHROUGH

Convert your Polaroid SX-70 Sonar camera to picture-taking burglar alarm at low cost. Use also for automatic photography and remote control shots. Detailed plans and instructions, \$10.00.

> **Bev-Mor Industries** Box 1232, Reseda, CA 91335.

### MUSICAL INSTRUMENTS

UP TO 60% DISCOUNT. Name brand instruments catalog. Freeport Music, 114 G, Mahan St., W. Babylon, N.Y. 11704.

### HIGH FIDELITY

DIAMOND NEEDLES and Stereo Cartridges at Discount prices for Shure, Pickering, Stanton, Empire, Grado and ADC. Send for free catalog. LYLE CARTRIDGES, Dept. P, Box 69, Kensington Station, Brooklyn, New York 11218. For Fast Service call Toll Free 800-221-0906.

### Lambda Series II by SpeakerKit, Ltd.

Woofers with butyl surrounds, Trans-Woofers with butyl surrounds, Trans-mission lines, Open dome midrange and tweeters. Infra-woofers and ultra-tweeters. Accurate sound at a rea-sonable price, Send 25¢ for Series II catalog and manual.



Speakerkit, Box 12PE, Menomonie, WI 54751

### WANTED

GOLD, Silver, Platinum, Mercury, Tantalum wanted. Highest prices paid by refinery. Ores assayed. Free circular. Mercury Terminal, Norwood, MA 02062.



2614 EAST ADAMS - PHOENIX, ARIZONA 85034

### TUBES

TUBES-RECEIVING, Industrial and Semiconductors Factory Bexed. Free price sheet including TV, Radio and audio parts list. Low, low prices. Transelectronic, Inc., 1365-39th St., Brooklyn, New York 11218. Telephone: (212) 633-2800. Toll free: 800-221-5802

RADIO & T.V. Tubes--36 cents each. Send for free Catalog. Cornell, 4213 University, San Diego, Calif. 92105.

TUBES: "Oldies", Latest. Supplies, components, schematics. Catalog Free (stamp appreciated). Steinmetz, 7519-PE Maplewood, Hammond, Ind. 46324.

TUBES 29¢ up, no minimum order necessary. Also have obsoletes, Free list. Conelco, Box 1333, Sun Valley, CA 91352.

### TAPE AND RECORDERS

RECORDS — TAPES! Discounts to 73%; all labels, no purchase obligations; newsletter; discount dividend certificates; 100% guarantees. Free details. Discount Music Club, 650 Main St., Dept. 5-1278, New Rochelle, N.Y. 10801.

### **GOVERNMENT SURPLUS**

MANUALS for Govt Surplus radios, test sets, scopes. List 50 cents (coin). Books, 7218 Roanne Drive, Washington, D.C. 20021

JEEPS—\$59.30! — CARS—\$33.50! — 200,000 ITEMS! — GOVERNMENT SURPLUS — Most COMPREHENSIVE DI-RECTORY AVAILABLE tells how, where to buy — YOUR AREA — \$2.00 — MONEYBACK GUARANTEE — Government Information Services, Department GE-40, Box 99249, San Francisco, California 94109 (433 California).

GOVERNMENT SURPLUS. Buy in your Area. How, where. Send \$2.00. Surplus, 30177-PE Headquarters Building, Washington, D.C. 20014.

### **PERSONALS**

MAKE FRIENDS WORLDWIDE through international correspondence, illustrated brochure free. Hermes-Verlag. Box 110660/Z, D-1000 Berlin 11, Germany.

### INSTRUCTION

SCORE high on F.C.C. Exams . . . Over 300 questions and answers. Covers 3rd, 2nd, 1st and even Radar. Third and Second Test, \$14.50; First Class Test, \$15.00. All tests, \$26.50. R.E.I., Inc., Box 806, Sarasota, Fla. 33577.

UNIVERSITY DEGREES BY MAIL! Bachelors, Masters, Ph.D's. Free revealing details. Counseling, Box 317-PE012, Tustin, California 92680.

LEARN WHILE ASLEEP! HYPNOTIZE! Astonishing details, strange catalog free! Autosuggestion, Box 24-ZD, Olympia, Washington 98507.

GRANTHAM'S FCC LICENSE STUDY GUIDE — 377 pages, 1465 questions with answers/discussions — covering third, second, first radiotelephone examinations. \$13.50 postpaid. GSE, P.O. Box 25992, Los Angeles, California 90025.

INTENSIVE 5 week course for Broadcast Engineers. FCC First Class license. Student rooms at the school. Radio Engineering Inc., 61 N. Pineapple Ave., Sarasota, FL 33577 and 2402 Tidewater Trail, Fredericksburg, VA 22401.

1979 "TESTS - ANSWERS" for FCC First Class License. Plus - "Self Study Ability Test." Proven! \$9.95 Unconditional Moneyback Guarantee. Command Productions, Box 26348-P, San Francisco, CA 94126.

BROADCAST STATION: Start your own. Home, school, church, business operation. Get free equipment, records. Details free. "Broadcasting", Box 130-A12, Paradise, CA 95969.

LEARN ELECTRONIC DRAFTING: PCB design. Complete course \$10.00. VANDERLAAN, 6102-2 Turnabout Lane, Columbia MD 21044.

PASS FCC 1st, 2nd, 3rd and Radar License Examinations using course prepared by noted author-teacher. Workbook has example problems with complete solutions. Question-Answer Manual provides hundreds of practice questions. 99.95 each or both Manuals \$14.95 Postpaid. Includes Counselling. Oeffinger, Box 1240, Garden Grove, CA 92642.

UNIQUE CB repair course requires no electronic knowledge or expensive equipment. Guaranteed results. CB City-P, 6241 Glade, Suite L-303, Woodland Hills, CA 91367.

### INVENTIONS WANTED

"THE INVENTOR'S CATALOG" \$1.00 Computer Evaluations

— Patentability — marketing — taxes — etc.!!! Advanced
Research, P.O. Box 19041, Detroit, Michigan 48219.

IDEAS, INVENTIONS, New Products needed by innovative manufacturers. Marketing assistance available to individuals, tinkerers, universities, companies with feasible concepts. Write for Kit-PE, IMI, 701 Smithfield, Pittsburgh, PA 15222.

### **BUSINESS OPPORTUNITIES**

I MADE \$40,000.00 Year by Mailorder! Helped others make money! Free Proof. Torrey, Box 318-NN, Ypsilanti, Michigan

FREE CATALOGS. Repair air conditioning, refrigeration. Tools, supplies, full instructions. Doolin, 2016 Canton, Dallas, Texas 75201.

### PROFITABLE ONE-MAN ELECTRONIC FACTORY

Investment unnecessary, knowledge not required, sales handled by professionals. Postcard brings facts about this unusual opportunity. Write today! Barta-Dt., Box 248, Walnut Creek, CA 94597.

NEW LUXURY Car Without Cost. Free Details! Codex-ZZ, Box 6073, Toledo, Ohio 43614.

GET RICH!!! Secret law erases debts. Free report exposes millionaire'\$\$ secrets. Blueprints, No. EE12, 453 W. 256, NYC 10741.

\$650 WEEKLY for beginners!! Free report: Mailorder Consultants MEE12, 453 W256, NYC 10471.

MECHANICALLY INCLINED individuals desiring ownership of Small Electronics Manufacturing Business — without investment. Write: BUSINESSES, 92-K2 Brighton 11th, Brooklyn, New York 11235.

MILLIONS in Mail!!! Free Secrets. Transworld-17, Box 6226, Toledo, OH 43614.

1000% RETURN EASY in the television rental business. Free details. Carank-AL, Box 7696, Naples, FL 33941.

\$500.00 WEEKLY POSSIBLE mailing circulars! Free information. Wayne, Box 644, Ottawa, Kansas 66067.

ESTABLISH YOUR OWN Profitable Mail Order Business! Everything supplied. Michael-W, 46 Tanager Rd., Monroe, N.Y. 10950.

EARN \$1500 Monthly — Easy Home Income Mailing Circulars!! Free details: Mailhouse, Box ZD-68403, Portland, OR 97268.

### Beer Lovers.

Make the Finest Premium Beers at Home. Great Fun! Great Taste! Great Savings! First time. Every Time. Duane's Unique Home Brewery. Complete details. Free. Duane Imports Ltd., Dept. PE2, 508 Canal St., N.Y., N.Y. 10013

CB MAILING LIST. Proven buyers. CB City-P, 6241 Glade, Suite L-303, Woodland Hills, CA 91367.

### MECHANICALLY INCLINED INDIVIDUALS

Assemble electronic devices in your home. Get started in spare time. Experience, Knowledge or Investment Not Necessary. Expect big profits: \$300 - \$600/Wk. Possible. Write for free literature telling how.

ELECTRONIC DEVELOPMENT LAB Box 1535PS, Pinellas Park, FL 33565

EARN \$1,000 MONTHLY sparetime, homework, "Guaranteed." Free details, Write: UNICORN, ZD12,1140 Chelton, Colorado Springs, CO 80910.

\$3000 MONTHLY. Start immediately. Stuff envelopes at home. Information, send self-addressed stamped envelope. Village, Box 508-ZDI, West Covina, CA 91706.

YOUR OWN manufacturing business FREE. We supply all equipment and know how. Free details. Write: Mason, Room MC-376-HP, 1512 Jarvis, Chicago, IL 60626.

### **DO-IT-YOURSELF**

MODULAR TELEPHONES now available. Sets and components, compatible with Western Electric concept. Catalog 50 cents. Box 1147W, San Diego, California 92112.

AUDIO/ANALOG/SYNTHESIS. Plans, parts, kits, etc. for the most exciting sound projects ever. Get on our mailing list, send 25¢ to: CFR Associates Inc., Newton, N.H. 03858.

### **EMPLOYMENT OPPORTUNITIES**

ELECTRONICS/AVIONICS EMPLOYMENT OPPOR-TUNITIES, Report on jobs now open. Details FREE. Aviation Employment Information Service, Box 240E, Northport, New York 11768.

### **RUBBER STAMPS**

RUBBER STAMPS, BUSINESS CARDS. Many new products. Catalog. Jackson's, Dept. K, Brownsville Rd., Mt. Vernon, Ill. 62864.

### **REAL ESTATE**

BIG ... FREE ... CATALOG! Over 2,500 top values coast to coast!! UNITED FARM AGENCY, 612-EP, West 47th, Kansas City, MO 64112.

### **BOOKS AND MAGAZINES**

FREE book prophet Elijah coming before Christ. Wonderful bible evidence. MEGIDDO Mission, Dept. 64, 481 Thurston Rd., Rochester, N.Y. 14619.

HOW DOES THE OPERATOR KNOW your telephone number without you telling her? Ten digit, state of the art, call tracing systems and Telco operation detailed in depth. Government and C.C.I.T.T. publications tell it all. For comprehensive listing send s.a.s.e. and \$2.00: Tell it, Box 523, Westbrook, CT 06498.

INTERFERENCE HANDBOOKS! TELEVISION INTERFERENCE: 27 specific problems discussed in detail. Traps, attenuators, charts and reference data. \$5.95. AUDIO RECTIFICATION: Dealing with RFI in AM-FM-PHONO-AUDIO equipment. Trouble-shooting charts, filters. \$5.95. P.O. Box 13862, Savannah, GA 31406.

### **HYPNOTISM**

FREE Hypnotism. Self-Hypnosis. Sleep Learning Catalog! Drawer H400, Ruidoso, New Mexico 88345.

### **MOVIE FILMS**

WHOLE MOVIES AT HALF PRICE. Three terrific classic comedies starring Laurel and Hardy, W.C. Fields or Buster Keaton on sale now. Outstanding values. Uproarious fun. Send \$1.00 for information and sixty-eight page Film Catalog listing comedies, westerns, dramas, horror and others. (Or send \$1.00 for Video Catalog with more than 140 titles.) Write: Blackhawk Films, Dept. 4728 Davenport, Iowa 52808.

CHRISTMAS SALE — S-8 Snd Color & B/W Universal & Columbia 400' Features: Bye Bye Birdie (Ann-Margaret); Thoroughly Modern Millie (Julie Andrews); Machine Gun McCain (Peter Falk); Bryan's Song (Winner of 5 Emmy's); Centurians (George C. Scott); Anderson Tapes (Sean Connery) — all in S-8 Eastman Color. Indicate in order of preference, 444.95 ea Post-paid. B/W — Mr. Smith Goes To Town; Requiem for a Heavyweight (Anthony Quinn); On the Waterfront (Marlon Brando); Breakout (Charles Bronson), \$39.95 ea Post-paid. Operation Tall Ships; The Detective (Frank Sinatra); Poseidon Adventure (Gene Hackman) — special, \$29.95 ea + \$1.00 shipping — all 200' S-8 Color Snd. Invisible Man (Claude Rains); Frenzy (Alfred Hitchoock) — 200' S-8 B/W Snd, \$19.95 ea + \$1.00 shipping. Universal 64-pg catalog \$1.00 (\$2.00 foreign); Sportlite; Ring Classics; Universal; Columbia order form, \$0.35. SPORTLITE FILMS, Elect-12/78, 20 N. Wacker Dr., Chicago, IL 60606.

### **MISCELLANEOUS**

MPG INCREASED! Bypass Pollution Devices easily. RE-VERSIBLY!! Free details — Posco GEE12, 453 W. 256, NYC 10471.

ESPERANTO: Boon to travelers, penpals, collectors. Learn more about this fascinating international language — broaden your horizons! \$1 for full information to: ELNA, Box 1129, El Cerrito, CA 94530.

### Retail Display Plan

All magazine retailers in the United States and Canada interested in earning an allowance for the display and sale of publications of the Ziff-Davis Publishing Company are invited to write for details. Sales Manager, Select Magazines, 229 Park Avenue South, New York, New York 10003.

### **Popular Electronics**

### **ADVERTISERS INDEX**

	ADER RVICE NO.	ADVERTISER	PAGE NO.
2 3 4 6 7	Active Elect Ado Electro Ancrona Co AP Products Audio-Techr	ronic Sales Corp nics Industrial Co. rp	101 Ltd116 112 22
8 9 10	B & F Ente B & K Preci Byte	rprisession, Dynascan Cor	117 poration 9 85
11 67 12 13	Cleveland Ir Electronic Cobra, Prod Dynascan Communica Consumers Continental Creative Co CREI, Capito	cs Inc	26, 27, 28, 29 OND COVER
14 15		ng Institute5  ucts, Inc  rporation  earch Corp	
66	Edmund Sc	ientific Co	121
16 17	Fluke Fordham Ra	dio Supply	10
18 19	Godbout Ele	ries, Inc	114
5 20 21 22	Hewlett-Paci	kardd	34
23 24 25 26 27 60	IE Integrate Illinois Audi Integrated ( Internationa Internationa ITT Busines:	d Electronics  Circuits  I Components Corp  I Electronics Unlim s Communications	
28 29	J & R Music Jameco Elec JS & A Natio	World ctronics onal Sales Group	64 102, 103
30 31	Kedman Cor Koss Corpor	mpany ation	84 21
32	Lafayette Ra Electronic	idio sFOU	RTH COVER
34 35	Motorola	boratory Inc	23
36 37 38	Netronics R New-Tone E New-Tone El NRI Schools	& D Ltd	
39 40 41	Ohio Scienti OK Machine Olson Electr	ific Instrument & Tool Corporation ronics	5 35 116
42 43 44 65 45 46	PAIA Electro PAL "Firesti Percom Data Personal Sol Poly Paks	Electronics nics, Inc. k" Antenna Corp. a Company, Inc. ftware	
18		ronics	
58 54	RCA Solid St	nationaltate	43 98
19 50 51 52 53 54 55 56	Sansui Elect Scientific Au Scott, Inc., H Solid State S Southwest T Speakerlab,	nternational, Inc. nternational, Inc. ronics Corp. dio Electronics, Inc. I. H. Sales echnical Products ( Inc. netics, Inc.	
7 3 8 9	recrimes by	Panasonic	39



# THE NEW HOBBY WORLD CATALOG

Your source for factory prime, professional quality equipment. Computers, add-on boards, IC's, sockets, resistors, supplies, tools, test equipment,

books, and more. Shop your buy list at Hobby World. You'll find what you want, and at a solid savings. For example, look at this month's specials:

### THE NEW ELENCO 3½ DIGIT SOLID STATE MULTIMETER

The ultimate in performance: measures resistance to .01 ohms, voltage to 100 micro-volts, current to one micro-amp. Assembled and tested, with 2-Year warranty. Lists at \$99.95, HOBBY WORLD PRICE ONLY \$74.95!

16K MEMORY ADD-ON FOR APPLE OR TRS-80 HOBBY WORLD PRICE IS ONLY \$98.00 (specify when ordering)

WAHL ISO-TIP CORDLESS SOLDERING IRON

Includes ni-cad batteries and wall plug transformer. Lists at \$19.95, **BUT HOBBY WORLD HAS IT FOR \$14.95!** 

### SEND ME A FREE CATALOG!

Name
Address
City State

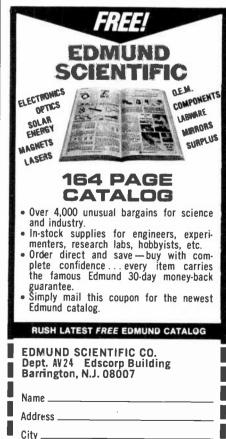
Hobby World 19355 Business Center Dr #6 Northridge CA 91324

TELEPHONE ORDERS Inside Cal 213 886 9200 Outside Cal 800 423 5387

PF-12

CIRCLE NO. 22 ON FREE INFORMATION CARD





P.O. BOX 27038, DENVER, CO. 80227 Ph; (303) 973-1052

C23280

\$3.00

ortment robe tub

CHANEY

electronics

Appx. size: 1-7/16 'L x 7/8"W x 3/4"O...

C23227 \$ 1.00

State

# THE CHIRONICS News Highlights in Brief

### **Computer Aids Disc Mastering**

According to CBS Records, its New DISComputer<sup>TM</sup> record mastering system promises louder, longer-playing records. The device uses a computer to pre-read tape being mastered 0.167 second before the cutter, and to signal the lathe to adjust the excursion of the cutting stylus to accomodate as much audible sound as possible. By allowing the lathe to anticipate signals to come, it is said to add up to 5 minutes of music per side to LP's and to increase recorded levels by as much as 2 to 5 dB. The computer, which is programmed for use with Scolly or Neumann lathes, also uses its memory to compare the preview-head signal to previously cut grooves. This allows DISComputerTM to take into account such subtleties as the average level on the disc, and to prevent groove echo by "remembering" never to closely space loud and quiet grooves. A company spokesman says 10 percent of all CBS Records produced in 1978 were mastered using the \$250,000 DISComputer<sup>TM</sup>.

### **Talking Clock**

The TCE-124 "Talking Clock" from Omnicron Electronics, Putnam, CT, automatically delivers 12- or 24-hour time announcements in "a distinctive male voice," in English, German, or Arabic. Designed to be used with voice- or device-activated recorders, the TCE-124 automatically inserts its announcements on the tape at the completion of each message or data recording. The voice is generated by solid-state electronics, and there are no tapes or discs to wear. Other features of the clock include a LED display and monitor speaker, MSI/LSI circuitry, one watt, 8-ohm audio output and compact size.

### **Pendant Saves Lives**

Microlert Systems, Burbank, CA, has developed a new wireless communicating device for emergency medical attention called "Microlert." The matchbook-size, dual-contact pendant is actually a 1-ounce transmitter. It will signal its receiver (located up to 300 ft away) to make telephone calls, giving the type and location of the emergency. When the dual-contacts are squeezed, a radio signal sets off the alarm. The system can make five or more preprogrammed, pretaped telephone calls. Although "Microlert" was developed for medical emergency purposes, it is suitable for use in a home or business to signal a robbery or any other emergency.

### **Acupuncture with Laser Beam**

Acupuncture (a fairly ancient art) and lasers (rather new) are combined in the new "akupLas" therapy unit from Germany's Messerschmitt-Bolkow-Blohm. The helium-neon laser's beam has a wavelength of 632 nm, to which the skin is fairly transparent. This allows the 1-mm diameter, 2-mW beam to penetrate to a depth of 3 to 10 mm, depending on the type of skin. A fiber-optic tube guides the beam from the laser to the therapist's hand-piece, which can be placed directly to the skin.

### VTR Interference Problems

If you have recently bought a video tape recorder and are using it with a TV receiver that is more than, say, a year old, you may be having VTR interference problems. This is generally experienced as a 1-inch to 11/2inch, 45° bending at the top of the screen. While television manufacturers say that modifications have been made to the design of their receivers in recent months to avoid such interference, some are being compelled to modify older sets to accommodate a VTR. It has been explained that the difficulty stems from anti-flutter circuits built into older TV receivers to filter the maximum amount of external interference. As a result, the circuits do not lock on to the TV signal quickly. With a VTR, however, immediate locking in of the signal is required. Some compromise in the anti-flutter circuitry is thus required for video tape machines.

### ASCII for Ham RTTY

In a move to allow Ham radio operators to operate more sophisticated amateur communications rigs, the FCC has proposed to allow them to use ASCII code for radio teletype transmissions. In the past, only Morse and five-unit Baudot codes have been permitted in amateur radio operation. The move would allow Hams to use a variety of computer terminals for transmissions.

### More Efficient Solar Cell

A prototype solar cell which converts a record 28.5% of sunlight to electricity has been developed by Varian Associates, Inc., under a Department of Energy contract administered by Sandia Laboratories. The highest efficiency previously reported was 23% for an AlGaAs cell. The new system uses two different solar cells—an AlGaAs cell and a silicon one—to absorb a wider range of solar wavelengths. A special filter reflects low-energy, long-wavelength rays to the silicon cell while permitting higher-energy, shorter-wavelength rays to pass through to the AlGaAs cell. In the prototype, various optical losses reduce the overall system efficiency to about 25%, but it is hoped that this can be raised to 30% by stacking the cells and eliminating the filter.

### **Computer Chess in Canada**

The classic struggle between man and machine was continued over the chess board at the 100th anniversary of the Canadian National Exhibition in Toronto last September. The occasion was the UNCOMMAN (UNiversal COMputer MAN) Chess Event, sponsored by WINTARIO and Control Data Corp., under the auspices of the Ontario Chess Association. The public was able to try its skill against Commodore's Pet personal computers, programmed to play chess at eight different levels of expertise. During the event, a match was played between International Master David Levy and CHESS 4.7, a computer program developed by David Slate and Peter Atkins of Northwestern U. The program was run on Control Data's CYBER 176, in Minneapolis, and connected by phone lines to a terminal in Toronto.

# You heard it was coming. You heard right!

(Make sure your Santa hears about it)

2 8.4 3 3.9 19.4







The Prince On - Board Computer. You've read about digital computers being available soon from Detroit. Now the first universal driver-operated automotive computer is available! It's a revolutionary electronic brain that's unquestionably going to be the ULTIMATE OPTION for '79.

What it will do for you. The Prince On-Board Computer provides more than two dozen different kinds of information at the touch of a button.



The On-Board Computer measures only 10.5" x 2.8" x 1.7" and mounts easily in any vehicle.

Data such as vehicle location (10/20 to CB'ers). Miles-to-go on a trip. Estimated time of arrival. Miles per gallon and

cost-per-mile. Plus five memories to store mileage points with unique audio alarm reminders — and more!

Test drive one today. Your new car dealer can arrange for a test ride in a Prince On-Board Computer-equipped car

today. Or you can contact your local A.R.A. distributor for more information. And if you're not in the market for a '79 right now, the POBC can be installed on your present car, yan or truck.


Prince on board computer

Manufactured by Prince Corporation.
Holland, Michigan. Prince and On Boarc are trademarks of Prince Corporation.
Patents pending.

CIRCLE NO. 47 ON FREE INFORMATION CARD.

\*Look in the Yellow Pages under Automotive A.R.A. Air Conditioners, or write Mr. Al Brandimarte, A.R.A., P.O. Box 870, 606 Fountain Parkway, Grand Prairie, Texas 75050. Call toll-free 800-527-7914 (U.S.A.). In Texas: 214-647-4111





# The Pile Driver: It's just no match for the Heil Driver.

speakers have laboriously "pushed" the sound out. This can result in a blurring and clipping of notes. Since the turn of the century, "Pile Driver"

the sound out. Criterion Series 3000 loudspeakers "shoots" The revolutionary new Heil Driver in Lafayette's

clearly defined ping. Every note is crisp and There's no blurring or clip-

> phragm. Sometimes referred to as a "driver." Or the sound waves out of the speaker with a diaing, speakers have produced sound by pushing pile ariver Ever since "talking machines" first started talk

This system has definite disadvantages

sound gets blurred. Parts of notes get clipped great, it fights against its own immense inertia. time (deceleration). But the mass of the driver is so areat, it fights against its own immense inertia. So have very rapid rise time (acceleration) and decay To reproduce sound faithfully, the driver has to

exactly what Dr. Oscar Heil has done. driver so it can react more quickly. And that's The only solution is to reduce the mass of the

moving part. Rather than "push" the air out, it "shoots" it out. \_afayette's new Criterion Series 3000 speakers. The Heil Driver is simplicity itself. It has just one The Heil Air Motion Transformer\* is the heart of

clipping of notes. No ragged top ends. No rounding off of the initial "attack." Every note is clear. the speed of its own motion! There is no blurring or transfers sound energy to the air more than 5 times The Heil Driver reacts incredibly swiftly. It actually The faster a driver reacts, the higher the fidelity

> THE CRITERION 3002 is a smoll-tower-design heavy duty woofer in a ported book shelf cabinet THE CRITERION 3001 incorporates a 10 in.

which couples the 10 in. woofer acoustically to a 10 in passive radiator. It delivers a deeper, fighte

featuring a 12 in. heavy duty wooter coupled acoustically to a 12 in. passive radiator. It has an even fuller, deeper bass and greater power capacity. THE CRITERION 3003 is a larger tower design

quency Brilliance Control to tailor treble response Series 3000 speakers featuring the remarkable to the acoustics of any room All 3 are equipped, with a variable high fre-We predict that your reaction to the Criterion

Heil Driver will be the same as ours

In a word: "Heil-lelujah!"

all new for 1979! 172 illustrated pages - half in thing Lafayette makes or sells. Write Lafayette full color. Features our complete line FREE 1979 CATALOG. Lafayette's catalog is Deptre 35 i 28111 Jericho Turnpike, Syosset, N.Y. 11791.





