HEAR PILOT-TO-TOWER TALK WHILE IN FLIGHT Dular Electronics WORLD'S LARGEST SELLING ELECTRONICS MAGAZINE MAY 1977/\$1.25 FOR HI-FI BUFFS HOW TO MATCH STEREO COMPONENTS BY \$\$\$ HIRSCH-HOUCK LABS EXAMINES: SENNHEISER'S WIRELESS STEREO HEADPHONES TEAC'S PORTABLE STEREO CASSETTE DECK FOR COMMUNICATION HOBBYISTS MORSE CODE ALPHANUMERIC READOUT ON TV TESTING KENWOOD'S DIGITAL HAM TRANSCEIVER HANDS-ON REPORT FOR EXPERIMENTERS THE NEW "NO CAMERA" PC BOARD KITS **VOICE COMMUNICATIONS WITH** COMPUTERS ...speech recognition device substitutes for keyboard MAJOR *YOJECT* BREAKTHROUGH

The 40-channel Cobra 29XLR. From the sleek brushed chrome face to the matte black housing, it's a beauty. But its beauty is more than skin deep. Because inside, this CB has the guts to pack a powerful punch.

The illuminated 3-in-1 meter tells you exactly how much power you're pushing out. And pulling in. It also measures the system's efficiency with an SWR check. In short, this Cobra's meter lets you keep an eye on your ears.

The Digital Channel Selector shows you the channel you're on in large LED numerals that can be read clearly in any light. There's also switchable noise blanking to reject short-pulse noise other systems can't block. The built-in power of DynaMike Plus. Automatic noise limiting

and Delta Tuning for clearer reception.

And the added protection of Cobra's nationwide network of Authorized Service Centers with factory-trained technicians to help you with installation, service and advice.

The Cobra 29XLR. It has 40 channels. And it has what it takes to improve communications by punching through loud and clear on every one of them. That's the beauty of it.



Punches through loud and clear.

Cobra Communications Products
DYNASCAN CORPORATION

6460 W. Cortland St., Chicago, Illinois 60635

Write for color brochure

EXPORTERS: Empire • Plainview, N.Y • CANADA: Atlas Electronics • Toronto

CIRCLE NO. 15 ON FREE INFORMATION CARD

# PUNCH AND BEAUTY





Software Design for Microprocessors. 378 pages

only \$12.95.\*

**Basic Electricity and DC** Circuits. 1,016 pages only \$19.95.\*

Both of these new books get down to basics-present clear, readable discussions. Loaded with examples, references, graphs, tables. Also, data sheets, bibliography and appendices. You're encouraged to learn and apply your knowledge to practical situations.

Software Design for Microprocessors. Helps you understand the hardware/software relationship of microprocessors. A convenient, standalone text, suitable for both firsttime users of microprocessors and the technically advanced.

Beginning chapters deal with basic terms, basic machine architecture, instructions and addressing. Successive chapters treat the process of generating software, defining required support and documentation, and designing a simple machine to program a problem. Sample problems at the conclusion allow you to apply your new knowledge.

Basic Electricity and DC Circuits.

A self-teaching course designed to enable you to predict and control the behavior of most basic and complex DC circuits. Each lesson begins with a listing of objectives - what new skills and knowledge you should have upon successful completion. The text within each chapter is arranged so that you progress at your own pace, with answers to commonly asked questions presented at key

Examples show you how to use the principles of basic DC electricity as

they are taught. You'll analyze basic DC circuit schematics and find yourself experimenting with your own designs. Plus, a quiz included at the end of each lesson allows you to gauge your progress.

If you're a hobbyist, student, or simply interested in broadening your knowledge of electronics, these

books are must additions to your library. Use the coupon below to order your copies today.



Texas	Instruments	Learning	Center.
lexas	instruments	Learning	Center.

Mail checks and money orders to: P.O. Box 3640, M/S 84, Dallas, Texas 75285, Postage paid, Add state and local taxes where applicable. }

Mail company purchase orders to: P.O. Box 5012, M/S 84, Dallas, Texas 75222. Postage and taxes will be added to your Invoice.


Please send me\_\_\_copies of (LCB 1891) Software Design for Microprocessors at \$12.95° per copy. \_\_\_copies of Basic Electricity and DC Circuits at \$19.95° per copy.

enclose check money order for \$ Address Stafe Zip HAII states except: AK, DE, HI, MT, NH, OR.

Suggested retail price; subject to change without notice. (1) 1976 Texas instruments incorporated

INCORPORATED

TEXAS INSTRUMENTS



"Roar Power" puts these new 40-channel CB's from
Pearce-Simpson out in front. The Lion 40™ and Tiger 40™. Built
with all the power and prestige you'll ever need in the CB jungle.
As well as some advanced Pearce-Simpson features that command
real attention. Like HetroLock™, for zeroing in on the right
frequency. Receiv-O-Slide™ tuning for the best reception
and superior adjustment of signals (even from "off-freq."sets).
And the Lion's bold new LED digital read-out.

Both sets are backed by Pearce-Simpson's over quartercentury of experience in personal two-way communications. And both are available right now. So stop by your Pearce-Simpson dealer today. He'll be glad to help you make the big cats roar.

For further information, write Pearce-Simpson, 4701 N.W. 77th Ave., Miami, FL 33166. In Canada, Scotcomm Radio, Inc., 4643 Levesque Blvd., Chomesday, Laval, Quebec.





PEARCE-SIMPSON

DIVISION OF **GLADDING** CORPORATION
THE CB RADIO • MARINE RADIO • ANTENNA PEOPLE.

CIRCLE NO. 47 ON FREE INFORMATION CARD

**POPULAR ELECTRONICS** 

WORLD'S LARGEST SELLING ELECTRONICS MAGAZINE

#### **FEATURE ARTICLES**

NEW "NO-CAMERA" PRINTED CIRCUIT BOARD METHODS	<sup>rj</sup> 55
How to make etching and drilling guides directly from printed matter.	
HOW TO MATCH HI-FI COMPONENTS	. 66
Price tags serve as a good guide to apportioning your money.	
MAY-AUGUST ENGLISH-LANGUAGE SW BROADCASTS	101
CONCEDUCTION APPLICATION	
CONSTRUCTION ARTICLES	
INTRODUCING SPEECHLAB—THE FIRST HOBBYIST VOCAL INTERFACE FOR A COMPUTER	
Horace Enea and John Reykjalii	43
Now your computer can respond to vocal commands.	
BUILD A LEGAL IN-FLIGHT AIRLINE RECEIVER	t 61
Hear pilot-to-control conversations with low-cost Varactor-diode crystal set.	
MORSE CODE AUTOMATIC READOUT ON A TV SCREEN	r 64
Interface the Morse-A-Letter to a "TV Typewriter."	
COLUMNS	
STEREO SCENE	
· · ·	18
The Decontamination Squad.  SOLID STATE Lou Garne	- 70
	r 76
VMOS—MOSFET's With Muscle.  EXPERIMENTER'S CORNER	
	86
Using LED's as Light Detectors.  HOBBY SCENE John J. McVeigh	
COMPUTER BITS	96
Debugging Aids.  CB SCENE	
Uncle Charlie Is Snowed-In.	98
DX LISTENING	- 100
DA LISTENINGGrenn mause	100
JULIAN HIRSCH AUDIO REPORTS	
HOW HEADPHONES ARE TESTED	26
SENNHEISER MODEL HDI 434 INFRARED HEADPHONES	32
TEAC MODEL PC-10 CASSETTE RECORDER	
	•
ELECTRONIC PRODUCT TEST REPORTS	
KENWOOD MODEL TS-820 TRANSCEIVER	90
MURA MODEL PRX-100 "PRM" CB MICROPHONE	
B&K PRECISION MODEL 1471B OSCILLOSCOPE	94
DEDARTMENTS	
DEPARTMENTS Ad Coloboration	
EDITORIAL	7 4
The CB Crossover Point.	_
LETTERS	
NEW PRODUCTS	
NEW LITERATURE	

POPULAR ELECTRONICS, May 1977, Volume 11, Number 5, Published monthly at One Park Avenue, New York, NY 10016. One year subscription rate for U.S., \$9.98; U.S. Possessions and Canada, \$12.98; all other countries, \$14.98 (cash orders only, payable in U.S. currency). Second Class postage paid at New York, NY and at additional mailing offices. Authorized as second class mail by the Post Office Department, Ottawa, Canada, and for payment of

postage in cash.
POPULAR ELECTRONICS including ELECTRONICS WORLD, Trade Mark Registered. Indexed in the Reader's Guide to Periodical Literature.

COPYRIGHT e 1977 BY ZIFF-DAVIS PUBLISHING COMPANY. ALL

RIGHTS RESERVED.

Ziff-Davis also publishes Boating, Car and Driver, Cycle, Flying, Modern Bride, Popular Photography, Skiing and Stereo Review.

Material in this publication may not be reproduced in any form without permission. Requests for permission should be directed to Jerry Schneider, Rights and Permissions, Ziff-Davis Publishing Co., One Park Ave., New York, NY

Editorial correspondence: POPULAR ELECTRONICS, 1 Park Ave., New York, NY 10016. Editorial contributions must be accompanied by return postage and will be handled with reasonable care; however, publisher assumes no responsibility for return or safety of manuscripts, art work, or models.

Forms 3579 and all subscription correspondence: POPULAR ELEC-TRONICS, Circulation Dept., P.O. Box 2774, Boulder, CO 80302. Please allow at least eight weeks for change of address. Include your old address, enclosing, if possible, an address label from a recent issue.

## Popular Electronics\*

EDGAR W. HOPPER

ARTHUR P. SALSBERG

Editorial Director

LESUIE SOLOMON

Technical Editor

JOHN R. RIGGS

Managing Editor

**IVAN BERGER** 

Somer Editor

ALEXANDER W. BURAWA Features Editor

**EDWARD I. BUXBAUM** 

Art Director

JOHN McVEIGH

Associate Editor ANDRE DUZANT

Technical Illustrates

PATRICIA GIRRIER-BROWN

Pr. dectr n Editor

Contributing Editors HAL CHAMBERLIN, LOU GARNER GLENN HAUSER, JULIAN HIRSCH RALPH HODGES, FORREST MIMS RAY NEWHALL, WILFRED SCHERER

JOSEPH E. HALLORAN

JOHN J. CORTON

Advertising Sales

LINDA BLUM Advertising Service Manager

PEGI McENEANEY

STANLEY NEUFELD

Associate Publishe

ZIFF-DAVIS PUBLISHING COMPANY Popular Electronics Editorial and Executive Offices One Park Avenue New York, New York 10016 212-725-3500 Hershel B Sarbin, President

Furman Hebb, Executive Vice President John R. Emery, Sr. Vice President, Finance and Treasurer Phillip T. Heffernan, Sr. Vice President Edward D Muhlfeld, Sr Vice President, Sports Division

Phillip Sine, Sr. Vice President Frank Pomerantz Vice President, Creative Services Arthur W. Butzow, Vice President, Production Lawrence Sporn, Vice President, Circulation George Morrissey Vice President

Sydney H Rogers, Vice President Sidney Holtz, Vice President Albert S Traina, Vice President Philip Korsant, Vice President Paul H. Chook, Vice President Edgar W Hopper, Vice President Charles B. Seton, Secretary

William Ziff, Chairman W Bradford Briggs, Vice Chairman

Midwestern Office The Pattis Group, 4761 West Touhy Ave Lincolnwood, Illinois 60644, 312 679-1100 Thomas Hockney, Michael Neril, Gerald E. Wolfe Western Office

9025 Wilshire Boulevard, Beverly Hills, CA 90211 213 273-8050; BRadshaw 2-1161 Western Advertising Manager: Bud Dean

Japan: James Yagi Oji Palace Aoyama; 6-25, Minami Aoyama 6 Chome, Minato-Ku, Tokyo 407-1930/6821, 582-2851









The publisher has no knowledge of any proprietary rights which will be violated by the making or using of any items disclosed in this issue.



## **Editorial**

#### THE CB CROSSOVER POINT

I felt the pulse of the CB industry this past February at the second annual Personal Communications 2-Way Radio Show, where some 380 manufacturers exhibited their newest CB transceivers, antennas and accessories. It was strong, though beating a little slower than in the recent past. Clearly, the crossover sales point from 23-channel CB transceivers to 40-channel units had not yet been reached in February, although indications are that it will have happened by the time you read this.

A transition period is, of course, a natural state of events, especially when the old and the new are running side by side, with the former sold at spectacular discounts. What we were watching at the PC-77 trade show was "tomorrow," while "today" was having its last hurrah in the marketplace. Making my way through the exhibit hall, I became aware of a few 40-channel misconceptions shared by some dealers and distributors—and perhaps passed on to their customers. Two of them were: 40-channel CB transceivers only produce two watts of r-f output power and they exhibit inferior modulation. Both are fallacious, of course!

Now, really, there is simply no reason why, given good design, expanding a band of frequencies a paltry 150 kHz should influence r-f power output or modulation capability. Sure, a warmed-over 23-channel design that exhibited poor automatic modulation limiting to begin with won't be able to hack it, though passing FCC type-acceptance tests. (These are actually being performed now. The "good old days" of passing tests by submitting paper results to the FCC are over, thankfully). However, we've tested enough new 40-channel rigs to verify that they can provide as much r-f carrier output power and modulation throughout the new, expanded band as the 23's. Moreover, the new rigs are decidedly less prone to overmodulate owing to improved modulation limiters. This means fewer cases of voice distortion and, more important, less splatter to interfere with adjacent channel communication.

Interestingly, the foregoing points were emphasized by a major CB radio manufacturer at a Show press meeting. Furthermore, a spokeman analyzed the signal strength required at the receiver for a standard 10-dB signal-to-noise ratio in a typical urban environment to illuminate another advantage for 40-channel rigs. Assuming a typical receiver sensitivity of 0.5 microvolts for 10-dB (S + N)/N, about 14.5 microvolts of additional signal strength is required for the current 23 channels to make the standard due to interference from on-channel users; 15 microvolts more at the receiver is needed to combat adjacent-channel interference, for a total of 30 microvolts. In contrast, the upper new channels require only a total of 1.5 microvolts to receive an intelligible communication, the manufacturer estimated.

As a consequence of the above, the communication range with the upper new channels is estimated to be four times that of the lower 23 channels (30 microvolts/1.5 microvolts = 20 times = 26 dB). Typical area coverage on the new channels (actually, 80% of the upper new ones, since some are still within splatter distance of the original 23) would, therefore, be enlarged about 16 times.

For CB'ers trying to get through during rush-hour traffic, the upper 17's on a 40-channel AM rig might be considered to simulate the effectiveness of single sideband on one of the less popular lower 23 channels. So, though 23-channel transceivers are tremendous bargains (and hard to resist), right now, 40 channels is the way to go to fully appreciate the utility of the citizens band.

Art Salaberg

#### One Call. Your Mallory distributor's got them all.

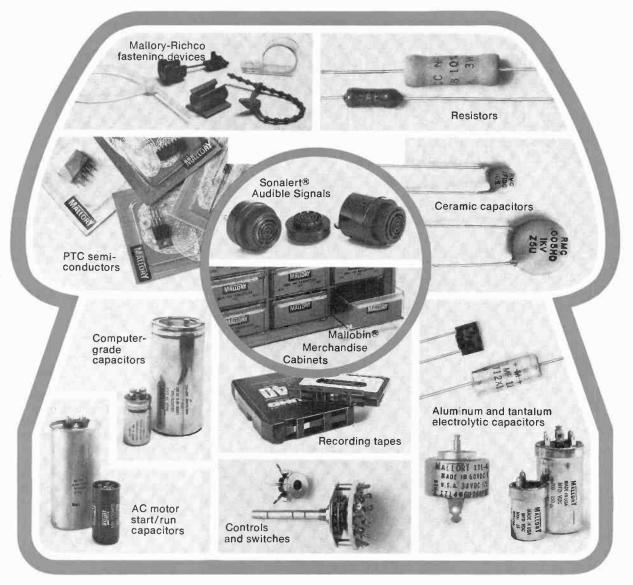
Take the search and wait out of your electronic parts finding.

Go straight to your Mallory distributor, by phone or in person.

Get to know the convenience and economy of simplified single-source buying. To

deliver exactly what you want in parts, quality, and quantity. Immediately from stock on hand, or in most cases within 24 hours from the factory.

Your Mallory distributor goes all out for his Number 1 VIP... you. Get in touch with him soon. Mallory Distributor Products Company, a division of P. R. Mallory & Co. Inc., Box 1284, Indianapolis, Indiana 46206. (317) 856-3731.



# MALLORY

Capacitors • Controls • Fastening Devices • Resistors • Security Products • Semiconductors • Solderless Terminals • Switches



#### **ABOUT PC ARTWORK**

I recently tried, for the first time, GC Electronics' new Lift-It direct-art pc kit and have a few questions I hope you will answer. First, if I

attempted to use the Lift-It master to directly expose positive-resist-treated pc blanks, would it work? I fear that the black ink will not have the density required to block out light. Secondly, if the Lift-It artwork would work, what are chances for POPULAR ELECTRONICS to print the pc etching and drilling guides as negative artwork so that one-timers like me could use commonly available negative resist without having to reverse the exposure mask? —Warren D. White, Berkeley, CA.

We have used the Lift-It artwork directly to expose presensitized pc blanks with a high degree of success. During our experience, we have not had one instance where the ink was not dense enough to exclude light. (For detailed information about the Lift-It kit and another direct-art kit from Datak, see the feature article in this issue.)

As for printing our pc etching and drilling guides as negative artwork, we have anticipated you. As you can see, beginning in this issue, our pc artwork is now printed in the negative format. We have taken this step because a recent survey revealed that almost all spray-on photoresist available to the hobbyist is the negative variety (although GC Electronics does sell a positive photo-resist). By printing our pc artwork in negative format, readers can save at least one step in the board fabrication process.

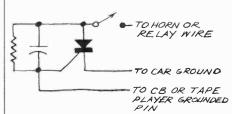
#### **CONSTANT VERSUS VARIABLE**

I believe that the explanation of dual-slope analog-to-digital conversion on page 37 of the "Multimeters For Electronics" story (February 1977) is incorrect. The  $T_1$  to  $T_2$  time period is a constant—a specific number of oscillator pulses—not a variable as stated in the text. —David E. Purdy, Philadelphia, PA

You're correct. It's the  $T_2$  to  $T_3$  time that's the variable.

#### SIMPLE TO SIMPLER

The SCR trigger circuit for possible use in protecting CB and other electronic equipment in automobiles shown in the January 1977 CB Scene can be further simplified when applied to CB transceivers. This is particularly true in the case where the rig has a three-prong plug for the 12-volt line and one of the prongs is not used. In my circuit (see below),



note the elimination of the relay. Wire #3 goes to the unused prong of the plug, while the unused contact in the mating female connector goes to ground. Removal of the power cable or physical removal of the CB rig or tape recorder from the vehicle will trigger the vehicle's horn. From actual experience, I can attest that the circuit has paid for itself in value of equipment protected. —Robert B. McKinley, Jr., Tinton Falls, NJ.

#### **AMPLIFIER DIAGRAMS SWITCHED**

In my article "Classes of Audio Amplifiers" (March 1977), the diagrams for Figs. 5 and 6 have been interchanged. The captions are correct.—Len Feldman.

#### SILENCER PC BOARDS AVAILABLE

Although no source was given for pc boards in my article "Build a Silencer" (March 1977, p 57), they are available from me at the following address: Ronald Miles, Rte. 1, Box 190, Rustburg, VA 24588. Price is \$4.60 per board. Virginia residents, add 4% sales tax.

# About damping, bi-amping and the Crown DC-300A

Because of inertia, speaker transducers over-react to amplifier signals. This can be minimized by speaker design, but it can't be eliminated entirely. In the process, the transducers feed spurious signals back into the signal processing units.

A good amplifier is designed to control excessive transducer excursions by reducing — and absorbing — the unwanted signals generated by such excursions. It's part of a process audio engineers call damping. The Crown DC-300A power amplifier, in addition to its other well-known specifications, has a damping factor of 700, which means it should easily control speaker excursions. (A rating of 400 is considered good.)

But in a standard hi-fi stereo system, the DC-300A can't do all the damping it was designed for. The sound is a little muddler than it should

Why? Because the speaker crossovers — with their own impedance get in the way. The amp is not directly hooked up to the transducers.

Solution? Move the crossovers back between amp and pre-amp. Add another DC-300A and bi-amp the speakers.

The DC-300A now damps excessive transducer excursions efficiently. Which can mean crisper, cleaner sound.

Each transducer now has 155 watts of power available to drive it, and is limited only by its *own* characteristics. Which can mean more sound pressure.

There can also be less distortion, since harmonics of low-frequency distortion cannot feed to high-frequency transducers through the crossover.

Are you interested in how to use all the power and performance of a Crown DC-300A amplifier? Write. We'll send you information about the Crown VFX-2A, a two-channel variable-frequency crossover that makes bi-amping easy. Plus reprints of some articles that may help you decide if bi-amping is for you.

## Crown VFX-2A







ay we send you your choice of these 3 practical, time-and-money-saving books as part of an unusual offer of a Trial Membership in Electronics Book Club?

Here are quality hardbound volumes, each especially designed to help you increase your know-how, earning power, and enjoyment of electronics. Whatever your interest in electronics, you'll find Electronics Book Club offers practical. quality books that you can put to immediate use

This extraordinary offer is intended to prove to you, through your own experience, that these very real advantages can be yours...that it is possible to keep up with the literature published in your areas of interest, and to save substantially while so doing. As part of your Trial Membership, you need purchase as few as four books during the coming 12 months. You would probably buy at least this many anyway...without the substantial savings offered through Club Membership.

To start your Membership on these attractive terms, simply fill out and mail the coupon today. You will receive the 3 books of your choice for 10-day inspection. YOU NEED SEND NO MONEY If you are not delighted, return the books within 10 days and your Trial Membership will be cancelled without cost or obligation.

ELECTRONICS BOOK CLUB, P.O. Box 10, Blue Ridge Summit, Pa. 17214

#### Facts About Club Membership

- The 3 introductory books of your choice carry publishers retail prices of up to \$62.70. They are yours for only 99¢ each (plus postage/handling) with your Trial Membership.
- You will receive the Club News, describing the current Selection, Alternates and other offerings, every 4 weeks (13 times a year)
- If you want the Selection, do nothing: it will be sent to you automatically. If you do not wish to receive the Selection, or if you want to order one of the many Alternates offered, you simply give instructions on the reply form (and in the envelope) provided, and return it to us by the date specified. This date allows you at least 10 days in which to return the form. If, because of late mail delivery, you do not have to days to make a decision and so receive an unwanted Selec-
- tion, you may return it at Club expense.

  Personal service for your account—no computers used!

  To complete your Trial Membership, you need buy only four additional monthly selections or alternates during the
- next 12 months. You may cancel your Membership any time after you purchase these four books. All books—including the Introductory Offer—are fully returnable after 10 days if you're not completely satisfied.
   All books are offered at low Member prices, plus a small
- postage and handling charge
- postage and nationing charge.

  Continuing Bonus: If you continue after this Trial Membership, you will earn a Dividend Certificate for every book you purchase. Three Certificates, plus payment of the nominal sum of \$1.98, will entitle you to a valuable Book Dividend of your choice which you may choose from a list provided Members

#### **ELECTRONICS BOOK CLUB**

P.O. Box 10

Blue Ridge Summit, Pa. 17214

Please open my Trial Membership in ELECTRONICS BOOK CLUB and send me the 3 books circled below. I understand the cost of the books I have selected is only 99c each, plus a small shipping charge. If not delighted, I may return the books within 10 days and owe nothing, and have my Trial Membership cancelled. I agree to purchase at least four additional books during the next 12 months, after which I may cancel my membership at any time.

101		132/62	7/672	5	63/636	62	8/637
, 	652		714	743	74	8/749	
754	785	800	836	841	855/885	891	970
Name	e				_Phone		
Addr	ess						

State. Zip (This offer valid for new Members only, Foreign and Canada add 10%) PE-57

CIRCLE NO. 22 ON FREE INFORMATION CARD

# Where do the pros get their training?



Almost half of the successful TV servicemen have home study training and with them, it's NRI 2 to 1.

It's a fact! Among men actually making their living repairing TV and audio equipment, more have taken training from NRI than any other home study school. More than twice as many!

A national survey\*, performed by an independent research organization, showed that the pros named NRI most often as a recommended school and as the first choice by far among those who had taken home study courses from any school. Why? Perhaps NRI's 62-year record with over a million students . . . the solid training and value built into every NRI course . . . and the designed-forlearning equipment originated by NRI provide the answer. But send for your free NRI catalog and decide for vourself.



#### 25" Diagonal Color TV... And 4-channel Quadraphonic Stereo.

As a part of NRI's Master Course in color TV/Audio servicing, you build a 25" diagonal

solid state color TV with console cabinet. As you build it, you perform stage-by-stage experiments designed to give you actual bench experience. And you get a Quadraphonic system with 4 speakers. NRI's

instruments are
a cut
above the
average,
including
a transistor-

ized volt ohm-

meter, triggered sweep 5" oscilloscope, CMOS digital frequency counter and digital integrated circuit color TV pattern generator. They're top professional quality, designed to give you years of reliable service. You can pay hundreds of dollars more for a similar course and not get a nickel's worth extra in training and equipment.

### Widest Choice of Courses and Careers.

NRI doesn't stop with just one course in TV/Audio servicing. You can pick from five different courses (including an advanced color course for practicing technicians) so you can fit your training to your needs and your budget. Or, you can go into Computer Technology, learning on a real, digital computer you build yourself. Communications with your own 400 channel digitally-synthesized VHF transceiver. Aircraft or Marine Electronics. CB, Mobile Radio, and more.

#### Free Catalog... No Salesman Will Call.

Send the postage-paid card for our free color catalog showing details on all NRI electronics courses. Lesson plans, equipment, and career opportunities are fully described. Check card for information on G.I. benefits. No obligation, no salesman will call. Mail today and see for yourself why the pros select NRI two to one!

If card is missing, write,



#### Two Famous Educators... NRI and McGraw-Hill.

NRI is a part of McGraw-Hill, world's largest publishers of educational material. Together, they give you the kind of training that's geared for success . . . practical know-how aimed at giving you a real shot at a better job or a business of your own. You learn at home at your convenience, with "bite-size" lessons that ease learning and speed comprehension. Kits designed to give you practical bench experience also become first-class professional instruments you'll use in your work.



Summary of survey results upon request.

#### NRI SCHOOLS

McGraw-Hill Continuing Education Center 3939 Wisconsin Avenue, Washington, D.C. 20016



Additional information on new products covered in this section is available from the manufacturers. Either circle the item's code number on the Reader Service Card inside the back cover or write to the manufacturer at the address given.

#### PRESIDENT 40-CHANNEL CB TRANSCEIVER

The "Zachary T" 40-channel CB AM basestation transceiver from President Electronics features a new automatic speech compression circuit and a PLL in the frequency synthesizing system. The compressor is designed to provide consistent high-level modulation, while the PLL circuit is said to provide




better on-frequency response than is possible with a conventional synthesizer. Selectivity is rated at -65 dB. Controls include volume, r-f and mike gain, anl (with manual override) and PA/CB switches. Also on the front panel is an S/r-f meter. Back-panel jacks provide for both ac and dc power input, antenna connection, and hookup of PA and external speakers. The earphone and mike jacks are up front. The transceiver also features a LED numeric channel display. \$249.95.

CIRCLE NO. 92 ON FREE INFORMATION CARD

#### SANSUI HIGH-POWER STEREO RECEIVER

Sansui's high-power Model 9090DB AM/ stereo FM receiver is rated at 125 watts / channel (8 ohms) minimum rms at no more than 0.1% THD. The power amplifier is directcoupled throughout, with fully complementary parallel push-pull OCL circuitry. Twin power meters provide convenient output power monitoring. Built in is a Dolby noise reduction system that can be used for both encoding and decoding for full flexibility. The tuner section features a PLL IC multiplex demodulator



that provides improved stereo separation on FM. FM sensitivity is rated at 9.8 dBf (1.7  $\mu$ V) and capture ratio and alternate-channel selectivity are rated at 1.5 and 85 dB, respectively. A front-panel microphone jack, with its own level control, permits mixing any selected source with the microphone signal for use in PA systems. \$750.

CIRCLE NO. 93 ON FREE INFORMATION CARD

#### CIBCO CB PERFORMANCE MONITOR

A constant CB performance indicator that features light-emitting diodes for easy monitoring of SWR and transmitter output power is available from CiBco Division of Southwest Factories, Inc. The Model CPi II in-line monitor employs a green LED that indicates trans-



mission output of 3.5 watts or more. A red LED comes on when reflected power exceeds a 1.8:1 SWR. (The red LED doubles as a speech modulation indicator.) Indications are produced automatically by pressing the microphone switch. In case of trouble, the red LED flashes an immediate warning. Hence, shorting or theft of the antenna is immediately evident, preventing damage to the output transistors in a CB transmitter. The monitor comes with a PL259 connector for easy installation between transceiver and antenna. \$19.95. Address: CiBco Div., Southwest Factories, Inc., 3801 Willow Springs, Oklahoma City, OK 73112.

#### **MICRO-ACOUSTICS PHONO CARTRIDGE**

The Model 282-e stereo phono cartridge from Micro-Acoustics has a unique design that is said to enable it to track warped records 25% better than competitive cartridges. It is also said to be immune to the effects of cable ca-



pacitance and not to be tonearm sensitive. The cartridge is fitted with a 0.002 × 0.007 mil elliptical diamond stylus. Frequency response is rated at 5 to 20,000 Hz ±2 dB, tracking force range at 0.75 to 1.5 grams, separation at nominally 25 dB at 1000 Hz (15 dB at 10,000 Hz), and output voltage at 3.5 mV/channel at 5 cm/s peak recorded velocity. Load requirements are not critical and can

be anywhere in the range from 10,000 to 100,000 ohms. Similarly, cable capacity is not critical at 100 to 1500 pF.

CIRCLE NO. 94 ON FREE INFORMATION CARD

#### **AMI MICROCOMPUTER KIT**

American Microsystems, Inc., is offering its S6800 µP in kit form for computer hobbyists. The top-of-the-line Model EVK 200 kit contains all necessary components for complete construction, including a preprogrammed ROM for system monitor and general software utilities. Only a power supply and suitable I/O devices are required for operation. Level-control circuitry, baud-rate generation (50 to 9600 baud), and adjustability are built into the basic board. The CPU is the AMI \$6800 eight-bit chip, with an instruction execution of 2 µs and memory access time of 575 ns. The system provides four available interrupt vectors and three types of DMA. A 1-MHz clock provides a 100-µs and 1-ms timer. Also on-board are the I/O interfaces and an EPROM programmer (EPROM device included). \$495. (Also available fully assembled as Model EVK 300 for \$765.)

CIRCLE NO. 95 ON FREE INFORMATION CARD

#### **AVR LOGIC PROBE**

The Catch-A-Pulse logic probe from AVR is compatible with RTL, DTL, TTL, CMOS, MOS, and with microprocessors using 3.5-V to 15-V power supplies. Thresholds are automatically programmed for multi-logic-family operation. The memory circuit for single or



multi-pulse detection resets automatically. LED's indicate high and low levels, open-circuit logic, and pulses. Designed for carrying in a shirt poscket, the probe has a protective cap for the top, and a removable coiled cord. \$24.95.

CIRCLE NO. 96 ON FREE INFORMATION CARD

#### **KOSS ELECTROSTATIC STEREOPHONES**

The Model ESP/10 electrostatic stereo headphones made by Koss plug into an electrostatic energizer unit that can be operated on as little as 25 watts of continuous power per channel. The energizer, which accommodates two sets of headphones, has semi-



# Old Fashion WALLUE in the Man Tradition

Our 6800 computer system represents the best value available today, with no sacrifice in performance.

I would like to explain why this is true. The most basic reason is that the 6800 is a simpler, more elegant machine. The 6800 architecture is memory oriented rather than bus oriented as are the older 8008, 8080 and Z-80 type processors. This is an important difference. It results in a computer that is far easier to program on the more basic machine language and assembly language levels. It also results in a far simpler bus structure. The 6800 uses the SS-50 bus which has only half the connections needed in the old S-100 (IMSAI/MITS) bus system. If you don't think this makes a difference, take a look at the mother boards used in both systems-compare them. The SS-50 system has wide, low impedance 0.1 lines with good heavy, easily replaced Molex connectors. The S-100 bus, on the other hand, has a very fine hair-like lines that must be small enough to pass between pins on a 100 contact edge connector. I'll give you one guess which is the most reliable and noise free. As for cost-well any of

you who have purchased extra connectors for your S-100 machines know what kind of money this can run into. The 6800 is supplied with <u>all</u> mother board connectors. No extras, or options like memory, or connectors for the mother board are needed in our 6800 system.

The 6800 is not beautiful, but "Oh Boy" is it functional. That plain black box is strong and it has an annodized finish. This is the hardest, toughest finish you can put on aluminum. Most others use paint, or other less expensive finishes. The 6800 does not have a pretty front panel with lights and multicolor switches. This is because the lights and switches are not only expensive, and unnecessary, but also a great big pain to use. We don't crank up the 6800; we use an electric starter-a monitor ROM called Mikbug. He automatically does all the loading for you without any time wasting switch flopping. So in the 6800 system you don't buy something expensive (the console) that you will probably want to stop using as soon as you can get your hands on a PROM board and a good monitor.

That's another thing. Mikbug® is a standard Motorola part. It is used in many systems and supported by the Motorola software library in addition to our own extensive collection of programs. It is not an orphan like many monitor systems that are unique to the manufacturer using them and which can only run software provided by that manufacturer. Check the program articles in Byte. Interface and Kilobaud. You will find that almost all 6800 programs are written for systems using a Mikbug<sup>®</sup> monitor. Guess how useful these are if you have some off-brand monitor in your computer.

The 6800 will never win any beauty prizes. It is like the Model "T" and the DC-3 not pretty, but beautiful in function. It is simple, easy to use and maintain and does its job in the most reliable and economical way possible. What more could you want?

Mikbug ® is a registered trademark of Motorola Inc.



Computer System

with serial interface and 4,096 words of memory . . . . . . . . . . . . . \$395.00



	☐ Enclosed is \$395 for my SwTPC	Computer Kit	Send Data
	☐ or BAC	#	
,	or MC	Ex Date	
i			
	NAME		
	ADDRESS		
	CITY	STATE	ZIP
į	Southwest Technical Products Corp.,	Box 32040, San A	ntonio, Texas 78284



EICO's 30 Years Experience Assures More Electronics Value For Your Money!

#### TEST INSTRUMENTS



#### EICO 388 COLOR BAR GENERATOR

Pocket-size, battery operated with LED Indicator, MOS LSI IC provides 9 digitally controlled, stable patterns. Crystal controlled chroma and timing oscillators. Simply connects to TV's VHF antenna terminals.

#### Wired \$89.95

#### EICO 390 FUNCTION/SWEEP GENERATOR

Outstanding features include: Sine, Square, Triangle Waveforms; .2 Hz to 200 KHz frequency range; Linear and Log Sweep; Calibrated attenuator, VCO for External Frequency Control; BNC Front Panel Output

Wired \$169.95

#### CB ACCESSORIES



#### EICO 700 CB FREQUENCY COUNTER

Compact in-line mobile frequency counter for serious CB'er/Hobbyist. Operates auto

#### EICO LR-3 "LONG RANGER" INLINE PREAMP

Bring in those distant/weak signals. Boosts receiver sensitivity up to 20 db. Automatic transmit/receive switching. \$29.95

#### **AUTO-SWITCH**

Automatically silences car radio when CB call Is received/transmitted

#### EICOCRAFT®IC KITS

EC-5000 SCA ADAPTOR KIT **ONLY \$12.95** 



Convert your FM radio or receiver to pick up the official FCC-licensed background music service (SCA). IC decoder/adaptor permits hearing uninterrupted, commercial-free music broadcast by many FM stations (For personal, non-commercial use only).

#### IC PROJECT KITS NOW AVAILABLE

EC-5100 ESP Tester \$10.95

EC-5200 "Decision Maker" \$9.95

EC-5600 Electronic Lock \$11.95 EC-5700 Universal Power Amp \$8.95

EC-5400 Stereo Power Amplifier \$10.95 FC-5500 Stereo Pre-Amp \$9.95



matically on transmit. 10 Hz to 30 MHz. \$99.95

#### EICO CM-2 "CHANNEL MONITOR"

#### HOBBY/AUTOMOTIVE



#### BW-300 ALPHA BRAINWAVE MONITOR

Lowest cost, battery operated, professional Biofeedback System. IC Circuit design features an active filter and 5-microvolt sensitivity. Complete with stethescopic earphone, electrode headband and instructions.

Kit \$34.95 Wired \$59.95

#### 885 "TUNEMASTER" ENGINE ANALYZER

Automatic all-in-one test bench for all 6 or 12 volt ignitions-conventional or transistorized. Giant 6" meter with 6 color coded scales. Complete with tune-up and trouble-shooting manual Wired \$59.95

#### **BURGLAR/FIRE ALARMS** FREE EICO CATALOG



#### SS-500 BURGLAR/FIRE ALARM SYSTEM

Professional Security System designed for easy do-it-yourself installation. Features EICO FC-Control Center with AC/DC automatic transfer to battery operation. Complete system includes Installation Handbook. Add additional sensors, bells, to suit your own needs. \$159.95

#### SD-75 BATTERY OPERATED FIRE/SMOKE

Ionization-type detector gives earliest possible fire warning. Mounts directly to ceiling with 2 screws. "Beeps" when battery needs replacement. U.L. listed. \$39,95 The more you know about electronics, the more you'll appreciate EICO, Every EICO product is designed to provide you with the most pleasure and quality performance for your money. The fact that more than 3 million EICO products are in use attests to their quality

"BUILD-IT-YOURSELF" and save up to 50% with our famous electronic kits.

For the latest EICO Catalog and name of nearest EICO Distributor, check reader service card or send 50¢ for fast first class mail service.

EICO-283 Malta Street, Brooklyn, N.Y. 11207

Leadership in creative electronics since 1945.



peak-indicating level meters and features an automatic overload device that protects against excessive audio input levels. The LED indicator glows when the protection circuit is activated and shuts off the energizer. Once the protection circuit is activated, it keeps the energizer shut off for 3 to 4 seconds after the excessive level drops to a safe value. \$300.

CIRCLE NO. 97 ON FREE INFORMATION CARD


#### **MAYCOM CB MOBILE ANTENNAS IN COLOR**

Riotous Red, Lily White, Big Blue, Sand Tan, Cat Black, Down Brown, Grimly Gray, Machine Green, and Yellin' Yellow are the colors of a new line of CB "Colorwhip" mobile antennas from MayCom. The antennas and mounts can be purchased in matching or mixed colors to complement or coordinate with the vehicles on which they are installed. The patented fiberglass whips come in 4' and 6' (1.2 and 1.8 m) lengths with top-loaded, helically wound radiators, plastic sheaths, and chrome-plated brass ferrules. Prices are \$10.25 and \$11.25, respectively. No-drilling Model GW-7 trunk mounts are also available in color for \$13.45.

CIRCLE NO. 98 ON FREE INFORMATION CARD

#### **HEATH HIGH-BAND SCANNING RECEIVER**

The Model GR-1131 high-band scanner from the Heath Company monitors any combination of eight channels in the "emergency-services" public-safety band between 146 and 174 MHz, including those from the U.S.



Weather Service. The receiver scans each channel, stopping at any that is active, and resumes scanning after the transmission. A priority channel feature checks the channel in which the user is most interested every four seconds and automatically switches to it if there is activity there. Features include channel lockout buttons, lighted channel indicators, automatic/manual channel selection, and a four-pole crystal filter for good selectivity. For crowded areas, an optional eight-pole filter is available. Also featured are a built-in telescoping antenna and provision for an external antenna. Ac or 12-volt dc operation. \$89.95

CIRCLE NO. 90 ON FREE INFORMATION CARD

#### **AMP HAND WIRE STRIPPER**

AMP Special Industries Hand Wire Stripper employs front-feed stripping action to make short wires easy to strip. A built-in sensor

**POPULAR ELECTRONICS** 

## THE TERMINAL YOU ASKED FOR

# CT-64

- \* 16 LINES 64 or 32 CHARACTERS PER LINE
- \* SCROLLING ON EITHER OF TWO PAGES OF DISPLAY
- \* 128 CHARACTER ASCII SET UPPER AND lower CASE LETTERS
- \* PRINTS CONTROL CHARACTERS IF DESIRED
- \* FULL 32 CHARACTER CONTROL DECODING
- \* FULL 8 BIT MEMORY
- \* 110/220 Volt 50-60 Hz POWER SUPPLY
- \* COMPLETELY INDEPENDENT DESIGN—Usable with any 8 bit ASCII computer or with modem for time share applications.
- \* MOLDED PLASTIC COVER MATCHING MONITOR AVAILABLE

Now you can buy it. The terminal that has all the features that people have been asking us to include. The CT-64 has all the functions that you could want in a terminal and they may be operated by either switches, or through a software program.

All cursor movements, home-up and erase, erase to end of line, erase to end of frame, read on, read off, cursor on, cursor off, screen reversal, scroll, no scroll, solid cursor, blinking cursor, page selection and a beeper to warn you of end of page; all are provided for your use in the CT-64.

You may also switch from upper case only teletype style operation to upper-lower case typewriter style operation. You can reverse the field on individual words to highlight them, or you can reverse the whole screen.

CT-64 is complete with keyboard, power supply serial interface and case. A matching 9 inch monitor with coordinated covers is also available to make a complete system.

CT-64 Terminal Kit

\$325.00

MM-1 Monitor (assembled)

\$175.00



219 W. Rhapsody

San Antonio, Texas 78216

Enclose is \$325.00 for the CT-6	4	
Send the MM-1 monitor too.	Send Data	
or BAC	#	
or MC	Ex Date	
NAME		
ADDRESS		
CITY	STATE	ZIP

219 W. Rhapsody, San Antonio, Texas 78216



measures the wire and adjusts the tool for optimum stripping action with minimum hand pressure. The tool is molded of lightweight plastic. Wire and cable up to #12 AWG solid or stranded can be cut and stripped by the tool. Paired wires can be stripped simultaneously. \$33. Address: AMP Special Industries, Valley Forge, PA 19482.

#### **KEYBOARD VIDEO INTERFACE**

The Merlin keyboard video interface, from MiniTerm Associates, provides ASCII characters (20 lines of 40 characters), high-resolution graphics, and optional monitor and editor functions. The two boards include a DMA controller that permits displaying any part of the computer memory. Also, since the display's starting address is software-controlled, the memory segment displayed can be changed with every screen refresh. Dense graphics will display 2k words of memory as 160H by 100V dots; sparse graphics displays



1k as 80H by 100V. Versions of Merlin for Altair, Imsai, Southwest 6800 and Digital Group computers are available at \$249.00 kit plus \$34.95 for an optional on-board 2k ROM for the monitor and editor functions.

CIRCLE NO. 99 ON FREE INFORMATION CARD

#### **POLYTRON OP AMP DESIGNER TESTER**

Designed to help both the beginner and experienced user to experiment with and test circuits containing one or two op amps, the "Dual Op Amp Designer Tester" from Polytron Devices doesn't require any soldering. Components other than op amps can be plugged in. Features include solderless tie points, two 10k potentiometers, four pairs of binding posts, four IC sockets. Model 202 with ±15-V, 100-mA dc regulated power supply is \$55; Model 201, using 9-V batteries, is \$33. Address: Polytron Devices, Inc., Box 398, Paterson, NJ 07524.

#### PIONEER AM/STEREO FM TUNER

Pioneer's Model TX-9500II AM/stereo FM tuner has an automatic pilot-signal canceller that minimizes 19-kHz leakage into the audio



section. Featuring both narrow- and wideband operation, it also has a SAW (surface acoustic wave) filter that minimizes adjacentchannel interference. A switch permits using the amplifier/speaker system, minus oscilloscope, to detect multipath reflections as the FM antenna is adjusted. The alternate position of this switch generates a 440-Hz signal every 1.6 seconds (equivalent to 50% FM modulation) for checking the level on a tape deck before recording off the air. Specifications include: 8.8 dBf (1.5-µV) sensitivity in mono; 13.2 dBf (2.5 μV) in mono and 36.1 dBf (35 μV) in stereo 50-dB quieting sensitivity; 77 to 82 dB S/N at 65 dBf; 20 to 15,000 Hz +0.2/-0.5 dB stereo frequency response; and 0.05% to 0.07% distortion in mono at 1000 Hz. \$400.

CIRCLE NO. 100 ON FREE INFORMATION CARD

## Aircommand 40-channel CB.

From you file of the poor of cut the poor of c

From the people who bring you Marantz—the world's finest stereo systems—comes the Aircommand

CB-640—the finest in 40-channel CB. With Aircommand you get over 25 years experience in outstanding 2-way communications products.

Full 6 Watts of audio power. Provides plenty of punch so your speaker cuts through freeway noise.

Dual-conversion superheterodyne receiver with dual-cascaded ceramic filters. Together, both features provide the most complete rejection of unwanted signals, assuring you unsurpassed selectivity and sensitivity. 4 big Watts of RF power. Aircommand delivers the maximum power legally allowable to let you belt out the big sound. 100% modulation capability. Even when you talk softly into the mike, your message cuts through loud and clear, thanks to one of the most advanced mike preamp and compressor designs in CB today. With Aircommand, you don't have to spend an extra \$30 to \$40 on a "power mike." You can't buy better modulation than Aircommand.

Specially tailored frequency response.

**LED 40-channel selection display.** Easy-to-read, night or day. **8-LED (light emitting diode) meter display.** Provides an easy-to-read display of SWR (standing wave ratio), modulation, and incoming or outgoing signal strength—instantly, accurately.

Special emergency Channel 9 scan with exclusive Aircommand "beep" alert. No matter what channel you're on, a special Aircommand CB-640 circuit continuously and silently monitors Emergency Channel 9. When someone starts transmitting on Channel 9, a unique "beep" alerts you, so you can tune yourself in and give assistance. Public address capability. The versatile Aircommand CB-640 public address package lets you (1.) Talk into the CB mike and out an exterior public address speaker.

(2.) Attach a tape recorder to the auxiliary jack on the

16



### New Literature

#### VOLTAGE-SURGE SUPPRESSOR CROSS-REFERENCE

A new cross-reference application note, AN504A, for voltage-surge suppressors to protect power semiconductors is available. Over 175 General Electric parts numbers are listed, along with the International Rectifier replacements that are exact mechanical duplicates, including the same power-handling capability. Address: Semiconductor Division, International Rectifier, 233 Kansas St., El Segundo, Calif. 90245.

#### SEMICONDUCTOR TEST INSTRUMENTS

A 6-page brochure from B&K Precision describes the company's complete line of discrete semiconductor test instruments. Products featured include the Model 530 semiconductor tester with unity-gain frequency measurement up to 1500 MHz. Technical specifications provide data on in-circuit and out-of-

circuit tests, applied test currents, indicator, calibration and limiting in-circuit shunt values. Applications for each model are also discussed. Address: B&K Precision, 6460 W. Cortland Ave., Chicago, IL 60635.

#### **GUIDE TO SOLDERING ALUMINUM**

A 6-page brochure from Multicore Solders provides information on soldering aluminum. Performance information including a table on the solderability of various wrought and cast aluminum alloys is presented with application and technical data, joint recommendations and soldering techniques. Technical specifications and performance of the company's Alu-Sol 45D are also discussed. Address: Multicore Solders, Westbury, NY 11590.

#### **CB ANTENNA CATALOG**

A new catalog SP-4 from Antenna Incorporated describes its line of Citizens Band antennas and accessories. Specifications are provided for each base and mobile antenna with similar styles listed together for easy reference. Replacement parts and accessories are also included. The catalog, Form SP-4, is available from Antenna Incorporated distributors.

#### **VOLTAGE DROP MEASUREMENTS**

"Forward Voltage Drop Measurements" is the title of Tech Tips 4–6 from Westinghouse. The 3-page article, written to assist in making accurate measurements on power diodes and thyristors that can be used as a quality control check or matching criteria for operating devices in parallel, utilizes a simplified diagram of a test circuit and explains ways to avoid inaccurate measurements caused by pulse widths, duty cycles, peak currents, mounting and measurement techniques. Address: Semiconductor Division, Westinghouse Electric Corp., Youngwood, PA 15697.

#### **EXACT REPLACEMENT GUIDES**

Thordarson Meissner, Inc. offers two new cross-reference replacement guides for CB radios and TV sets. "TV Replacement Parts Guide" Form TVPG 9 and "CB Replacement Parts Guide" Form CBRG 2 include 127 new exact electronic replacement products recently made available by the company. Guides are available from Thordarson distributors.

#### **WIRE-WRAPPING AND TOOL CATALOG**

Catalog 36G is the new 58-page catalog from O.K. Machine and Tool Corp. which describes its line of Wire-Wrapping tools and machines. Additions to the line, including circuit boards, closures and instrument cases, are described; an illustrated section explains the technology of Wire-Wrapping. Address: O.K. Machine and Tool Corp., 3455 Conner St., Bronx, NY 10475.

# ...You never heard it so good!!!

CB-640 rear panel, and boom your tape out through the same external speaker. (3.) Mix your voice from the CB microphone with the program material on the tape recorder. Both voice and tape sound at the same time through the external speaker. (4.) Beam your received signal through the external speaker.

Built-in standing wave ratio circuitry. Measures the efficiency of the antenna system for optimum performance.

Other outstanding features include: Delta fine tuning control, digital synthesizer with phase-locked loop,

automatic noise limiting switch, noise blanking switch, squelch control, RF gain control.

Also available: Aircommand CB-140; Aircommand CB-340. All 3 units bring you state-of-art design, flawless craftsmanship and day-in, day-out reliability. Try them out now at your Superscope Aircommand dealer.





© 1977 Superscope, Inc., 20525 Nordhoff St., Chatsworth, CA 91311. Prices and models subject to change without notice

**MAY 1977** 



### Stereo Scene

By Raiph Hodges

#### THE DECONTAMINATION SQUAD

OR THE PAST few months (whenever I've remembered to), I've been asking people how they care for their phonograph records. Their replies have been highly individualistic. On the one hand we have the manic camp, systemized to the point where they feel vaguely uncomfortable listening to a record that has not been put through an elaborate cleaning ritual, whether they can hear any noise or not. (I number myself among this group.) At the other extreme are those joyous devil-may-cares who may blow on a disc several times (quite ineffectually, no doubt) as they carry it to the turntable, but otherwise hardly give the matter a thought.

In my circle, almost everyone who takes records seriously owns some sort of cleaning appliance for them. Velvetor plush-covered pads and specially designed brushes are common (choice of pad or brush seems to depend on intuitive "feel" for the cleaning process), as are Dust Bugs and similar devices. These may or may not be used religiously. I have seen some Dust Bugs so begrimed that their use would probably be a hazard rather than a help to the condition of any decent record, so the benign-neglect approach is not always inappropriate.

Ask the Experts. Why, after all these years, is record hygiene still a matter of guesswork rather than science? The question would be a fascinating one if its answer weren't so obvious. Ask the phono-cartridge manufacturers, whose interest in properly maintained records is readily apparent: "You know, we've always been meaning to look into that. We use the Whatchamacallit, or at least there's one at every testing station, and it seems to do okay. But then again, in the absence of a suitable control sam-

ple . . ." Ask the record companies: "All our records are clean and defectfree when they leave the plant, and with reasonable care . . ." In other words, no one-or at least no one who doesn't intend to manufacture a record-cleaning device of his own-has the time to undertake the research necessary. And no wonder, because when you think about it, such a research project turns out to be fairly formidable.

A few hardy types, including some of my eminent colleagues in the press, have made yeomanly attempts to settle the issue in the laboratory. Their tests have generally taken two forms. The first is to play the dirty record, count (somehow) the number and severity of the ticks and pops presumably caused by dirt, then clean the record with the device under test, and play it again to note the improvement, if any. The trouble here is that the very process of playing a record alters its noise content. According to theory, certain dust particles will become embedded in the vinylite material by the stylus pressure-embedded too firmly for removal by any practical cleaning device. Hence the cleaning device under test faces the handicap of working with a record that has already been damaged by being played when dirty. But then, if you go on to play the record several more times, the severity of the "tick" caused by the embedded particle may abate considerably, as repeated passages of the stylus smooth the blight on the groove wall. Play the record with a different stylus and the "tick" may disappear altogether, because the stylus rides lower or higher in the groove.

Testing approach number two involves the visual inspection of the dirty and cleaned record with a high-magnification device such as a scanning electron microscope. Here the problem is that on one hand, you can't be sure that what you do see will cause noise. (Certain particles will be nudged aside or missed by the stylus.) On the other hand, what you can't see may cause noise. (An invisible residue of the cleaning agent may gum the stylus and/or raise the base noise level.) Also, there is the considerable drawback of the time involved in examining the whole record-or even a significant portion of itwith high magnification. And time is critical, because with each passing moment the record acquires a little bit of new dust.

Common to both tests are such quandaries as how do you manage to use the cleaning device consistently (most of



# MAGAZINES AT DISCOUNT? You SAVE up to 50%



them are hand operated), and how do you establish an adequate control sample of the record. It has been shown repeatedly that "identical" pressings of the same record are far from identical to the stylus and the record-playing environment. According to one theory, the vinylite material of a record takes on a molecular "set" when it is molded, so that the entire disc—or certain random sections of it—acquires a permanent static charge. If the charge distribution varies from pressing to pressing (as it logically should), you have no hope of getting identical pressings.

The laboratory is revealing but not always authoritative about the recordcleaning question. The reported experiences of long-time record users are valuable but difficult to verify. At this point we need a working hypothesis of how records get dirty so that we can consider what *ought* to be done to get them clean again. Surprisingly, there is no universal

The Mechanism of Dirty Discs.

consensus on the "mechanism" of dirty discs, but here is the theory to which I generally subscribe.

First, there are airborne particles. These settle on the record as they settle on everything, and remain there unless disturbed. Perhaps they are attracted and held in place by some "net" static charge molded into the record. Then there is grosser debris, from the jacket liner or the turntable mat. This is highly visible and hence disturbing, but most of it is too big to penetrate the record grooves and thus is probably harmless. However, its persistent presence suggests that smaller, invisible bits lie within the grooves themselves.

Next comes the record-playing process, which nicely parallels the workings of a Van de Graaff generator. The intimate contact of stylus and groove (much more intimate with the superior tracing and tracking of today's cartridges) builds up some surface voltages on the disc that are probably quite impressive. These are local charges, but they apparently cooperate with any net charges present in various ways. With your record cleaner you can drag a dust particle some inches away from its location on the record surface, only to have it break free and skip back to its precise point of origin.

When the record becomes surfacecharged it acts on dust, certain colloids, and anything else available just as an electrophorous acts on a pith ball. The charges give rise to three noise-producing mechanisms. First, they hold dust motes in place where they can be played by the stylus and pounded into the vinvl. No casual puff of breath or swipe of record cleaner will effectively dislodge them. Second, they create noises-sometimes quite ones-in themselves, by freely discharging through the phono cartridge. Cartridges and arms differ in their susceptibility to this, but in a dark room you can often see sparks generated as a record is played, accompanied by loud "bam" sounds through the speakers. In milder cases the static discharges are virtually indistinguishable from noise created by dust contamination.

Third, the colloids attracted by the charges often build up to form a tar-like coating on the grooves that interferes with tracing and ultimately gums up phono styli. The irreplaceable Percy Wilson studied the atmosphere's content of such substances and their effects on discs. Ponder his results for a few minutes and you'll begin to sense the onset of black-lung disease.

On to the Bizarre. More recently, Bruce Maier of Discwasher has documented the effects of fingerprints (always to be avoided) on records, and also raised the subject of certain fungi that subsist on vinylite and that are actually encouraged by the use of some record-cleaning solutions. I was not at all impressed by Dr. Maier's ideas until, several years ago, I visited Singapore. one of the brisker hi-fi markets of today and, being a mere ninety miles from the equator, a miasma of heat and humidity. There, in the home of a prominent audiophile, I saw my first-heaven help us!-green record. According to my host, the algae-like growth forms within a few days. He takes his records to the washroom and uses soap and water to combat it. (I noted few other green records in Singapore, so perhaps he was doing something Dr. Maier wouldn't have approved of.)

Getting wet. Many record listeners (Singaporeans excepted) endorse a high-humidity environment as being ideal for the static problem. They place open jars of water beneath their turntables' closed dust covers, or spend a fortune on a large and quiet humidifier. I advise against this. My first reason (another will be discussed later on) is obvious: rust! Back when I could manage long vacations, I summered in a little cottage not twenty-five feet from a quiet seaside harbor. Hardly two years had passed before my tonearm (a cring-

ingly expensive model) began to show characteristic brown stain creeping out of its pivot housing. Most of the arm was aluminum, stainless steel, and/or chrome plated. Unfortunately, the pivot bearings weren't (and few are, for excellent reasons).

Some record-cleaning devices deliberately apply a moisture slick on the record surface and let the stylus plow through that. If there's anything wrong with these appliances (aside from the above) it's hard to detect. In the opinion of some, the stylus cantilever acts as a wick to draw fluid up toward the cartridge. I've never heard anyone complain about this, however. Perhaps what's most suspicious is that the "wet cleaners" tend to remove all noise, including that which is molded into the record as groove imperfections. This effect has been ascribed to surface tension, viscosity, and the fact that sound wavelengths are different in water than in air. Or perhaps it's simply a function of the fluid's lubrication. No one seems to know for sure, but a significant number of audiophiles-particularly those with overbright systems-seem to swear by wet playing.

The Author's Approach. I suspected you were interested in my own record-cleaning techniques, and I thought you'd never ask. With the record rotating on the turntable, I begin with an antistatic device such as the Discwasher "Zerostat" pistol, which produces clouds of positive and negative ions when the trigger is squeezed or released. This treatment is simply to release the debris particles being held by static charges. which then can be scooped up by a velvet or plush cleaning pad. (Some claim that such a pad won't scoop unless its bristles are slanted, but my experience suggests that a curvature in the contour of the cleaner accomplishes the same thing as a slanted pile). A little moisture will help the dust particles adhere to the bristles, and I am indebted to a reader for pointing out that open-mouthed breathing on a record will lightly fog it with condensed pure water vapor. So I breathe on the record as I brush.

As the record plays I use a device similar to a Dust Bug, but with a difference. Some years ago, at the height of a very humid summer (remember the objections raised to humidity earlier), I came up against an unaccountable, steady "thththth" sound on a record I knew was intrinsically good and well cared for. What?! Could it be static, encouraged by the high humidity to dis-



# IT'S WHAT YOU GET WHEN YOU RUN WITH NUMBER 1.

For 1977, Midland gives you the power to communicate. To reach out beyond your personal horizon.

In an entire new generation of Midland 40-channel CB radios, spearheaded by the remarkable Midland 838.



CIRCLE NO. 37 ON FREE INFORMATION CARD

The 838 features switchable automatic noise limiter, noise blanker and audio filter. Plus an automatic channel advance and volume control right on the mike, and a big, bright L.E.D. digital channel indicator.

But the 838 is only one of Midland's '77 CB line, which includes eighteen very comfortably priced basestation, mobile and portable 40-channel models.

All backed by Midland's 15 years of CB experience, Midland's warranty and convenient service centers, coast to coast.

No wonder we sold over 2 million Midland CB's last year, making us the world's number 1 CB brand.

Midland Power. It's what you want from a CB. It's what you get when you run with number 1.



MIDLAND CB

A member of the Beneficial Corporation Family.

Shop for these active-living products from Midland International: Medallion Car-Scand Products • Goodwin Sporting Goods • Benchmark Tools • Midland Television • Young World Toys



It sounds an alarm. A built-in alarm that's set off any time night or day—when severe weather threatens.

The alarm is triggered by a signal from your local National Weather Service transmitter. After it sounds, a report on the danger and survival instructions come on.

When conditions are normal, the Storm Alarm picks up the weather station's continuous, up-to-the-minute forecasts.

Unlike ordinary weather radios, which the user must monitor, the Storm Alarm continually monitors itself. The alarm sounds full blast whether or not you have the volume

turned up and are listening. You're warned even when sleeping. Crystal-controlled and switch-selectable.

Superior reception from as far out as 40-50 miles. Works on AC. Built-in back-up battery feature. 25" telescoping antenna. 21/4" speaker. Unit only 3" x 5" x 11/4."

With all these features, it's no wonder a leading electronics magazine called the Storm Alarm a "sensitive weather receiver and, for a relatively low price, an excellent disaster alarm.



@ 1976 by Weatheralert™. Chicago, Ill. 60605



### FROM WEATHERALERT

637 So. Dearborn, Chicago, IL 60605

Please send \_\_\_\_\_(qty.) Storm Alarm units at \$37.50 each (includes shipping and handling). Enclosed is \$.

☐ Check enclosed ☐ Bank Americand ☐ Master Charge ☐ American Express

(Master Charge Bank No.

Expiration Date

Signature

Illinois residents add \$% sales tax. Alaska, Hawaii, Puerto Rico residents add \$2.50 per unit for special shipping and handling. Not available in Canada.

PE 5

CIRCLE NO. 68 ON FREE INFORMATION CARD

charge through the cartridge in a rather relaxed fashion? Within ten minutes I had acquired one of the record-tracking/ cleaning devices that has conductive bristles intended to be grounded at the tonearm or preamp input. To my fascination, I found that the annoying sound disappeared within a few moments of my lowering the bristles to the record surface, and reappeared a few moments after I had raised them. Needless to say, I held onto this contraption, and it has been doing a fine job ever since. This is my idea of how to clean records; I welcome comments.

As long as this article has been, it has left out some pertinent points: the how and whys of stylus cleaning; the efficacy of the new friction-reducing record sprays; the "dust-bug" brushes that come attached to cartridges; the reason some records seem to be more staticprone than others; and the ways in which cartridge/tonearm choice and alignment can effect the annoyance factor of record noise (they can, apparently). I don't have firm responses to any of these (implied) questions, but I do have opinions, which will be forthcoming later on. In the meantime, let me give you several warnings:

(1) Don't rashly buy a record cleaner meant to be used while the record is playing if your turntable has limited torque, as many belt-drive units do. Dust-Bug-type devices are usually okay, but the ones that span an entire LP radius or which are driven off the turntable itself may make it impossible for your record player to get up to speed.

(2) Don't use the turntable's dust cover as a record cleaner. Laboratory tests have shown pretty conclusively that many dust covers provide an excellent path for acoustic feedback. Keep the cover removed or at least raised when you play a record. It is meant only to keep the turntable clean when it is not in use, and I don't know of any responsible turntable manufacturer who claims that it is otherwise.

(3) Experiment with anything meant to be applied to a record cautiously. All solvents and even distilled water are suspect with many, although they are beloved by some. When you feel you must evaluate a record-treating substance, dose one half (180 degrees) of a good record with the stuff and leave the other half untreated. At 33 1/3 rpm you should be able to detect the transition from the one side to the other (at 45 rpm things may happen too fast). And be prepared to buy a new record just in case your experiment doesn't work.

# Sais | Kriket GBspeaker Sound and Safe Sound and Safe Speakers are our only business They have to be b Designed with security and superior mind, the AFS. KRIKET KAMEL sion hump while criving. CB dals are CB transceiver mounts on speaker base forming single unit. No installation problems. For maximum security, nplug antenna and power lea unk. No screws to unscrev rattles while driving. Solid! "WORKING WALL" enclosure fiberboard deadens static and channel Available at CB dealers everywhere voice distortion. AFS makes having an expensive CB rig in your truck safe and worthwhile. Isn't it about time son Kriket Cares ACOUSTIC FIBER SOUND SYSTEMS, INC. 7999 KNUE ROAD, SUITE 116 INDIANAPOLIS, INDIANA 46250 (317) 842-0620 Canadian Distributor Muntz Canada Ltd. 1149 Pioneer Road Burlington Ontario, Canada (416) 639-5373 All AFS<sup>®</sup>/KRIKET<sup>®</sup> speakers are manufactured in the U.S.A. using American materials and craftsman. Copyright 1976 Acoustic Fiber Sound Systems, Inc.

## Julian Hirsch



# **Audio Reports**

#### **HOW HEADPHONES ARE TESTED**

MANY PEOPLE are aware, at least in general terms, of some of the effects that room reflections and resonances have on the perceived frequency response of a loudspeaker. For example, the bass response varies widely as one moves about the room, usually being strongest at an opposite wall or corner or close to the woofer, and weakest in the center of the room. High frequencies, on the other hand, are progressively absorbed by room furnishings as one moves away from the speaker. High-frequency level can also change greatly at different angles between the listener and the speaker.

There are ways to circumvent these problems, and even put them to good use, when measuring loud-speaker performance. Most designers, though, choose to test a speaker in an anechoic chamber (a room whose interior surfaces absorb essentially all sound impinging on them, and reflect little or nothing to a microphone placed in the chamber). In this way, the characteristics of the speaker can be determined, free from interaction with its surroundings.

In the case of headphones, the audible results are closely related to the dimensions of the wearer's ear cavity, and the manner in which the earpieces fit the pinna or external ear. These are analogous to the relationship of the room to the loudspeaker. Although anechoic measurements might be possible with headphones, they would be of little practical value since the ear affects the frequency response through the entire audio range.

It is possible to measure headphone response directly on a human head by means of probe microphones inserted into the ear cavity. This is valuable for psychoacoustic and physiological studies, but clearly is of no use to someone wishing to evaluate a headphone. It would be convenient to have a "standard ear," on which any phone could be checked. Even if such an ear were not identical to any specific human ear, it would provide a test bed on which to make comparative headphone measurements.

There are standard artifical ears—several different types, in fact. Some have been shaped to correspond roughly to the external human ear, but others merely present a flat surface to the headphone's ear cushion, with a cavity drilled in the center to expose the end of a calibrated capacitor microphone that simulates the eardrum. This is the basic configuration of the ANSI standard headphone coupler, which we use in slightly modified form for our headphone tests.


The original purpose of the standard coupler was to measure headphone response in the speech frequency range (300 to 5000 Hz). It was recognized that resonances in the coupler cavity would produce severe response changes at higher frequencies. The standard coupler has a 6-cc cavity, simulating the volume of a typical ear. The shape of this cavity is subject to slight modification to suit the particular type of headphone being tested.

Experiments made by Koss Electronics indicated that a good correlation between measured frequency response and the subjective headphone response would be achieved with a slight modification of the shape of the coupler cavity (keeping its volume at the standard 6 cc). The Koss coupler, which we use for our tests, conforms to the 1949 ANSI standard, except for the details of the cavity shape. It is a flat plate coupler into which our test microphone fits snugly. When the headphones are mounted on the coupler stand, the normal tension of the headband provides sealing around the ear cushion of the measured earpiece, equivalent to what would exist with normal wearing.

Although the Koss coupler makes it possible to measure headphone frequency response through the full audible range, it has a few intrinsic high-frequency resonances that make measurements less reliable above 10,000 Hz. Our coupler has been calibrated by Koss, with the aid of a calibrated set of its ESP-9 electrostatic phones. This enables us to check the performance of the test set-up and also provides an absolute calibration of sound pressure level (SPL), since the output of the ESP-9 phones is known at a particular frequency and drive level.

To measure the frequency response of a headphone, it is placed on the coupler and driven from an amplifier whose input is derived from our General Radio frequency-response plotter. The microphone output goes directly to the graphic level recorder input, and the chart reads out directly in dB on the SPL scale (referred to 0.0002 dyne/cm²). The voltage across the phone is set to a value recommended by the manufacturer (usually in the range of 1 to 3 volts) and a swept response measurement is made using a fast chart speed (25 inches per minute) and moderate pen damping (pen speed, 3 inches per second) to smooth out small variations caused by the coupler.

Distortion is measured at 1000 Hz as a function of applied voltage. The microphone output goes direct-



Fighting a fire takes tough men. And tough equipment. Equipment like the Motorola® 2-way radios carried by so many fire fighters.

Today you can own a 2-way radio with many of the engineering principles that go into Motorola professional radios.

You can own a Motorola CB.


Features like gain control, audio compression, and noise limiting are built in, fully automatic.

So a Motorola CB is exceptionally simple to operate. Yet offers outstanding talk/listen performance.

A top-fire 3½-inch professionalquality speaker produces an audio fidelity that must be heard to be fully appreciated.

A power mic that doesn't require batteries, that doesn't cost extra, is standard equipment.

When you've made 2-way radios as long as Motorola, the result is a radio with a difference you can hear.






From the voice of experience in 2-way radio.



# You gotta shop around.



When you do, you'll probably pick CIE.
You can't afford to settle for
less when it comes to something like
electronics training that could
affect your whole life.

hen you shop around for tires, you look for a bargain. After all, if it's the same brand, better price – why not save money?

Education's different.

There's no such thing as "same brand." No two schools are alike. And, once you've made your choice, the training you get stays with you for the rest of your life.

So, shop around for your training. Not for the bargain. For the best. Thorough, professional training to help give you pride and confidence.

\* If you talked to some of our graduates, chances are you'd find a lot of them shopped around for their training. They pretty much knew what was available. And they picked CIE as number one.

Why you should shop around yourself.

We hope you'll shop around. Because, frankly, CIE isn't for

everyone.

There are other options for the hobbyist. If you're the ambitious type - with serious career goals in electronics take a close look at what we've planned for you at CIE.

#### What you should look for first.

Part of what makes electronics so interesting is it's based on scientific discoveries on ideas! So the first thing to look for is a program that starts with ideas and builds on them!

That's what happens with CIE's Auto-Programmed® Lessons. Each lesson takes one or two principles and helps you master them - before you start using them!

**How practical** is the training?

This is the next big important question. After all, your career will be built on what you

can do - and on how well you do it.

Here are ways some of CIE's troubleshooting programs 🤊 help you get your "hands-on" training ...

With CIE's Experimental Electronics Laboratory... you learn and review the basicsperform dozens of experiments. Plus, you use a 3-in-1 precision Multimeter to learn testing, checking, analyzing!



When you build your own 5 MHz Triggered-Sweep, Solid-State Oscilloscope you take your first real professional step. You use it as a doctor uses an X-ray machine-to "read" waveform patterns...lock them in.. study, understand and interpret them!

When you get your Zenith 19-inch Diagonal Solid-State Color TV you

apply your new skills to some real on-the-job-type troubleshooting! You learn to trace signal flow...locate malfunctions...restore perfect operating standards—just as with any sophisticated electronics equipment!



When

you work with a completely Solid-State Color

Bar Generator actually a TV signal transmitter-you study up to ten different patterns on your TV

screen . . . explore digital logic circuits...observe the action of a crystal-controlled oscillator!

Of course, CIE offers a more advanced training program, too. But the main point is simply this:

All this training takes effort. But you'll enjoy it. And it's a real plus for a troubleshooting career!

#### Do you prepare for your FCC License?

Avoid regrets later. Check this out before you enroll in

any program.

For some troubleshooting jobs, you must have your FCC License. For others, employers often consider it a mark in your favor. Either way, it's government-certified proof of specific knowledge and skills!

More than half of CIE's courses prepare you for the government-administered FCC License exam. In continuing surveys, nearly 4 out of 5 CIE graduates who take the exam get their Licenses!

#### Shop around...but send for CIE's free school catalog first!

Mail the card. If it's gone. cut out and mail the coupon. If you prefer to write, men-

tion the name and date of this magazine. We'll send you a copy of CIE's FREE school catalogplus a complete package of independent home study information! For your convenience, we'll try to have a representative contact you to answer your questions. Mail the card or coupon— or write: CIE, 1776 East 17th St., Cleveland, OH 44114.

CIE Clevelar	nd Institute ronics, Inc.
1776 East 17th Street, Clev Accredited Member National Ho	
for the <b>right</b> kind of in electronics trouble CIE sounds well wore Please send me my I catalog – including outroubleshooting cout FREE package of ho information!	career training eshooting—and th looking into. FREE CIE school details about rses—plus my
Print Name	
Address	Apt
City	
State	Zip
AgePhone(area c	ode)
	ill information: Active Duty
Mail today!	

ly to a Hewlett-Packard 3580A spectrum analyzer, on which all significant harmonic amplitudes can be measured. Impedance is measured by driving the phones through a fairly high resistance and plotting the voltage across them on the chart recorder. The resistance axis of the recorder chart is calibrated against a precision standard decade resistor, substituted for the headphones.

Interpreting the frequency-response curve of a headphone measured in this way is not as easy as we would like it to be. Sometimes the response is relatively flat over most of the audio range, and this is always associated with a phone which has a smooth, natural sound. Sometimes there will be one or more huge peaks (as great as 30 dB in amplitude) in the upper midrange. Such a phone always sounds harsh and unnaturally colored. The difficulty is in the intermediate cases, which comprise the majority of

phones. Their response curves often have rather sizable peaks or holes in the range of a few kilohertz. These cannot easily be separated into true headphone response and the coupler response. Many of these phones sound excellent, virtually indistinguishable from some which test much better, while others that are seemingly not too different sound mediocre.

Thus, as with speakers, the only way to buy a headphone is to listen for yourself. With headphones, you have the advantage that the listening room is not a part of the equation, so the phones will sound the same in your home as at the dealer's showroom. Since the physical "fit" of a headphone can be as important as its sound, a personal selection is highly desirable. Test reports can be a guide to those phones that are worthy of your consideration, but response curves should never take priority over the judgment of your own ears.





#### **SENNHEISER MODEL HDI 434 INFRARED HEADPHONES**

Cordless headphones provide unfettered personal listening.





With these innovative, cordless, stereo headphones, the listener can be free

at last from the tether that attached him to the headphone jack. In the past, most attempts at designing cordless hi-fi headphones failed to meet the high quality sound needs of the home listener. The various cordless approaches tried were plagued by poor sound quality, high noise levels, and inability to handle stereo program material. The new Model HDI 434 infrared stereo

phones from Sennheiser have solved most of the technical problems.

The Model HDI 434 is actually a headphone "system" that consists of rather large (but lightweight) phones and a separate infrared transmitting unit. No physical connection is needed between the phones and transmitter, nor are there antennas or other appendages on the phones themselves. The only link between the phones and the transmitter is an invisible infrared beam. The transmitter plugs into the headphone jack of any amplifier, tuner, or tape deck.

The infrared transmitter measures

 $8\text{''W} \times 3.15\text{''D} \times 0.7\text{''H}$  (20.3  $\times$  8  $\times$  1.8 cm), and the headphones weigh 13.5 oz (420 g) including battery. Prices: \$209 for the Model HDI 434 phones and \$184 for the SI 434 infrared transmitter.

**General Description.** The earcups of the headphones house magnetic open-air drivers. The earcups are designed to provide little or no isolation from external sounds. The semirigid headband has a padded adjustable inner band that rests on the user's head.

On the rear of the right earcup are a pair of slide-type controls for separately adjusting the volume levels in the two earcups. A slide-type switch allows selection of normal stereo listening, channel-A mono through both earcups, or channel-B mono through both earcups. A separate switch controls power to the headphones from its own 9-volt battery. The left earcup has no controls; it houses the battery that powers the phones. A clear plastic on the front edge of the right earcup protects an infrared sensor that picks up the invisible beam radiated by the transmitter.

Across the front panel of the transmitter is a row of 12 light-emitting diodes (LED's) that generate the invisible infrared carrier beam. A separate LED, located at the far left of the panel, is used as the power-on indicator for the line-powered transmitter. The pushbutton power switch is located at the far right of the front panel.

You may have notized that few turntable manufacturers call your attention to the critical role of the tanearm in record playback. Dual is an exception.

Whatever the shape, materials, or mechanics of a tonearm, the goal is a ways the same: to maintain the cartridge in the correct geometric relationship to the groove, and to permit the stylus to follow the contours of the arrower

# Why we want you walls freely and accurately. Wherever the stylus cannot follow the gracke to know more about undulations, it will gouge its own way. And as we have tonearms. And why frequently reminded you, there is no way to repair a damaged record. Every tonearm designer should consider

stability of settings for stylus force and anti-skating. However, despite the simple fact that the shortest distance between two points is a straight line, some designers are more concerned with appearance. Hence, the curvec torearm, whose deviations between pivot and stylus simply add mass, reduce rigidity and increase the likelihood of resonance.

Dual engineers have always designed for optimum performance. The essential differences in approach and results are indicated below. You might keep all this in mind when you are considering your next turntable. Chances are you'll want it to be a Dual.

United Audio Products, 120 So. Columbus Ave. Mt. Vernon, N.Y. 10553 Exclusive J.S. Distribution Agency for Ducl

The curved tonea may appear longer than the Dual tonearm, but both actually have the identical effective length and harizontal trocking angle.

Actual size of Dual tube (A) and typical curved tonearm (B).
For the same effective length, straight Dual tonearm loss lower mass and resonance, yet greater rigidity.

Dual 1249. Single-pléy multi-play. Belt Fully automatic start and stop, plus continuous repeat. Made Selector parallels tonearm to récord la single-play; 6% pitch control viscous domped in both directions; multi-calibrated antiskating. Less than \$230.

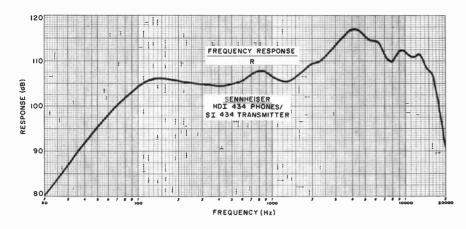
Dual 510. Similar except

groove sensor, ionearm lifts automatically at end of play and motor shuts off. Less than \$200. Dual 502: Semi-automatic. Less sensor Gimbal-mounted Dual tonearms p vot horizontally and vertically an dentical sets of pivot points and high-precision low-friction bearings. Bearing friction vertical, <0.007 gram, hor zental; <0.015 gram.

Stylus force, applied by long coiled spring around vertical pivor, remains perpendicular to record even if tuentable is not level.

Yow prid flutter, <±0:05%

CIRCLE NO. 4 ON FREE INFORMATION CARC



Overall frequency response of headphones and transmitter.

In operation, the transmitter is placed in a location where its beam will cover the preferred area of the listening room. Then, with the headphone worn in the usual manner, the stereo program is heard just as with conventional headphones. The big difference here is that the listening volume is set by the slide controls on the right earcup.

It is important to have a sufficient, but not excessive, modulation level driving the transmitter. This is accomplished by turning up the volume control of the audio component that drives the transmitter until the glowing LED on the latter suddenly begins to flash, and then backing off slightly until the flashing just ceases. Thereafter all volume level adjustments are made by operating the controls on the phones.

The stereo program is carried over the infrared beam on two subcarrier frequencies—95 KHz for the left channel and 250 kHz for the right channel. The specifications call for a 30-kHz deviation at 1-volt input to the transmitter and 50-kHz deviation at the 1.5-volt maximum allowable input. The headphones contain two FM discriminators that are tuned to the subcarrier frequencies and are capable of demodulating signals with deviations as great as 50 kHz.

The specifications for the phones call for a frequency response of 20 to 20,000 Hz (no tolerance given) with less than 1% THD at 1000 Hz (at an unspecified level) and a maximum output capability of 108 dB SPL. The S/N ratio is rated at approximately 60 dB, and estimated operating life of the standard 9-volt battery is 100 hours.

**Laboratory Measurements.** We tested the acoustic performance of the phones on a modified ANSI headphone coupler in the usual manner. The transmitter was placed a few feet from the

headset and driven directly from our General Radio response plotter. Having determined that a 1-volt drive level to the transmitter resulted in spurious "birdies" at frequencies beyond 12,000 Hz, we reduced the drive to 0.5 volt for the response measurement.

The midrange response was very flat, varying only  $\pm$  1.5 dB from 100 to 1700 Hz. The output rose at higher frequencies and was at or above the midrange level all the way up to our measurement limit of about 16,000 Hz. The low-frequency output, as is usually the case with open-air headphones, dropped off at a 12 dB/octave rate below 100 Hz. The midrange SPL was about 105 dB, or 111 dB at the recommended maximum operating level of 1 volt.

The overload indicator glowed at a 1.15-volt input with frequencies of 1000 Hz or lower. Overload occurred at smaller signal voltages at high frequencies. reducing to 0.43 volt at 10,000 Hz and 0.32 volt at 15,000 Hz. The distortion of the acoustic output of the headphone was less than 1% for drive levels up to about 1 volt at 1000 Hz. With the phone's volume controls set to maximum, the distortion increased abruptly above about 1.2 volts. This was apparently due in part to overdriving the headphone amplifiers, since reducing the setting of the volume controls by 10 dB resulted in a more gradual increase in distortion, to 2% at 1.8 volts and 3.4% at 3 volts. Distortion is not a problem when using the phones, since it became appreciable only when the SPL exceeded a very loud 110 dB.

The S/N was measured relative to the output at 1000 Hz with a drive level of 1.15 volts. Wtihout weighting, the S/N was 40 dB, and with CCIR weighting it was 54 dB. The stereo channel separation reduced with increasing frequency, from 40 dB at 100 Hz to 21 dB at 3000

Hz. It remained in the 18-to-21-dB range from 3000 to 15,000 Hz. The electrical impedance of the transmitter input was 100,000 ohms up to about 1000 Hz. It decreased to between 13,000 and 25,000 ohms in the 10,000-to-20,000-Hz range.

**User Comment.** Considered only as stereo headphones, we would rate these on a par with other Sennheiser phones we have tested. They are excellent, producing a clean, wide-range, transparent sound that could not be distinguished from conventional phones.

The listening volume was most satisfactory, and we heard no background hiss or other noise that was not in the program material. In other words, the

Editor's Note: The listening experience with these infrared phones may differ according to the environment and the placement of the transmitter. For example, using the same new Sennheiser phones in a large (25 ft  $\times$  19 ft  $\times$  8 ft) wood-paneled listening room in the editor's home, a person standing in front of the transmitter or the headphone wearer did not change the sound quality received by the phones when the infrared transmitter was positioned near the corner of the room (a position also tried during Hirsch-Houck tests). Furthermore, in this position, headphone reception was not at all marred by noise when turning a head or even one's back so that the phone receiver's single sensor was facing away from the transmitter. Nor was there any change in sound when a cigarette lighter was flicked, a pipe lighted, or pipe smoke blown by the headphone user. Moreover, the signal-to-noise ratio did not even exhibit an apparent change when the user walked into a hallway off the listening room so that he was behind the transmitter. Turning one's head in this area, however, did cause a high level of noise to occur, as did standing under a strong spotlight.

It should be mentioned, as a footnote, that this listening room has angled ceilings emanating from four-foot-high paneled walls and rising to a flat plasterboard ceiling surface. In contrast, Hirsch-Houck's ceiling is constructed with acoustic panels. These differences evidently account for the contrary results in infrared reception. It's obvious that, in the editor's home, the environment enhanced reflections of the infrared beams. As a consequence, the performance of these infrared stereo phones was superb with no reservations whatsoever.



Ask a trucker about the best antenna team for your CB operations. He knows the Citizens Band. And he knows the performance of Shakespeare's Double Trucker Antenna. Because the men who nde for a living can't settle for anything small-time in their signal

power.

Those two sclid fiberglass whips stand firmly upright for

Parfectly co-phased through Shak maximum range and clarity. Perfectly co-phased through Shake-speare's exclusive Diplexer phasing harness. Pre-tested and pretuned for the 40 channel band Delivering the kind of performance true Knights of the Road depend on

Shakespeare

The best antenna going. And coming.

Shakespeare's Double
Trucker Antenna, Style 464-1/
Installs quickly and easily on
any horizontal bar up to 3/4".
Comes complete with corrosion proof mirror mount,
cable and all connectors. Under \$35/

Shakespeare Company, Antenna Group, P.O. Box 246, Columbia, S.C. 29202. In Canada: Len Finkler, Ltd. Ontario. CIRCLE NO. 58 ON FREE INFORMATION CARD

OThe Shakespeare Company 1977

S/N of the infrared system was at least as good as that of the FM and commercial phonograph records we used for program sources.

The transmitter evidently radiates a fan-shaped pattern into the room, which does not reflect from room boundaries to any significant extent (unlike ultrasonic remote-control devices, whose output can be "bounced" off a wall to reach around a corner). This means that the phones must be in a direct line of sight with the transmitter, although distance does not seem to be a problem. (We covered 30 feet or more without difficulty.) However, if someone walks between the listener and the transmitter, the sig-

nal drops markedly or disappears altogether, delivering a burst of noise like that of an unmuted FM tuner when the signal drops out. Interestingly, a crackling sound occurred when the listener flicked a flint-type lighter, followed by noise when the lighter's flame appeared.

If one turns away from the transmitter, or even to the side so that the left ear is closest to the transmitter, however, a loss of signal is likely to occur. We found this in some ways to be restrictive, although one quickly adjusts to the minor limitation. This occurs because the receiver sensor is on the front of the right earpiece. The answer, it would seem, would be to either place a sensor on

each earpiece or mount a single one at the top of the rigid headband to prevent shadowing of the receiver as the wearer moves or turns.

Aside from the above, we were highly impressed with the concept used by these phones, as well as its execution. The system does a remarkably fine job without excessive weight or bulk. True, they are among the most expensive headphones you can buy, but they also do things that no other phones can. One simply has to experience the wonderful feeling of not being tied down to a headphone's umbilical cord to appreciate it. And, the sound is truly superb.

CIRCLE NO. 101 ON FREE INFORMATION CARD

#### TEAC MODEL PC-10 CASSETTE RECORDER

Portable stereo recorder has performance characteristics of home component types.





The Model PC-10 portable cassette recorder is part of Teac's new "Esoteric" line. It is one

of the new breed of true high-fidelity portable stereo recorders with all the features and performance quality expected of deluxe home cassette decks. It comes with a separate ac power supply for line operation and can be operated in the field from six D cells that fit within its case.

The recorder measures 11½" W  $\times$  9½" D  $\times$  3½" H (29.2  $\times$  24.1  $\times$  8.9 cm) and weighs 11 lb (5 kg). Nationally advertised value is approximately \$500.

**General Description**. The recorder features a direct-drive dc capstan motor that is servo-controlled through a phase-locked loop (PLL). This eliminates belts and flywheels; it starts up and brings the transport to final operating speed rapidly. (There is a separate dc motor for the tape hubs.) The PLL motor drive makes the recorder's operating speed relatively

independent of supply voltage and temperature, the latter specified over a range of 32° to 140° F (0° to 60° C).

The cassette well is on what would be the top of the recorder when it is placed on a shelf or table. When the recorder is carried over a shoulder via its built-on strap, the cassette well is on the side for convenient loading and unloading. A small lever opens the cassette cover, while a firmer push on the lever ejects the cassette. Located near the cassette well is a pushbutton-resettable index counter.

The control panel is dominated by two large VU meters, whose scales are labelled with the standard Dolby level mark at the +3 indexes. Between the meters is a PEAK LEVEL LED that flashes when momentary peaks reach +6 dB. The meters and PEAK LEVEL indicator function in playback as well as in the record mode.

The transport mechanism is controlled by two slide-type levers. The upper lever has STOP and PLAY positions, and next to it is the REC button that must

be pressed before going to PLAY if a recording is to be made. The second lever has three positions. The left position is for rewind, center position for off, and right position for fast forward tape motion. Neither lever can be moved unless the other lever is in its stop (center) position. A PAUSE button is located just below the REC button. A red indicator comes on for the record mode.

The REC level controls for the left and right channels are concentrically ganged together. The lowest quarter of their adjustment range is marked in white as a warning that input signal levels are excessive if the controls must be set so low. Otherwise, the rest of the scales are in red for the right channel and green for the left channel. A small button below the level controls can be pressed to momentarily illuminate the VU meters or pressed and twisted to lock on the illumination. A similar button connects the right-channel meter to give an indication of battery condition.

Separate BIAS and EQ (equalization) switches are provided for setting the operating conditions to suit most tape formulations. The bias levels roughly correspond to those used with low-noise ferric-oxide and Cr02 (or the chrome equivalent) tapes. The EQ characteristics conform to the standard 120- and 70-us curves for these tapes. (The instruction booklet that comes with the recorder lists a number of suitable tapes and recommended switch settings.) The DOLBY NR switch turns on and off the Dolby B noise-reduction system, and the LIMITER switch turns on and off a peak limiter that takes effect at levels over +3 dB.

The positions on the MIC ATT switch are labelled 0, 15, and 30 (dB). With this switch properly set, it is possible to record very high sound levels without



With so many new and unproven brands on the CB bandwagon, the reasons for buying Realistic are clearer than ever. Seventeen years' experience and sales of a million sets annually have shown us what it takes to be a leader:

Intelligent, reliable engineering. Easy-to-find sales and service — to the tune of 4800 Radio Shacks in the USA alone. And low prices that are possible only because Radio Shack is a do-it-yourself company, from factory to warehouse to sales counter.

Take a look at our new high-performance mobile transceiver, the TRC-467. Advanced phase-lock loop circuitry generates all 40 channels with an electronic precision far beyond the limits of the multi-crystal sets.

Three ceramic IF filters improve the selectivity for a whopping 80 dB of adjacent-channel rejection. An automatic noise limiter cuts pulse interference, and it's switchable for maximum clarity on stronger signals.

Illuminated signal strength/RF output meter and channel selector, LED modulation indicator — conveniences that make your CB easier and more fun to use. With dynamic plug-in microphone, adjustable mobile bracket, and power cables for any vehide with 12 VDC positive or negative ground.

Come in today and see the TRC-467. Designed, manufactured and sold only by "the" CB experts — Radio Shack. Just 119.95\*.

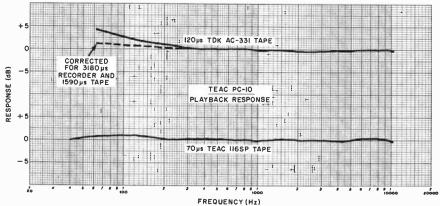


These two credit cards honored at most Radig Shacks

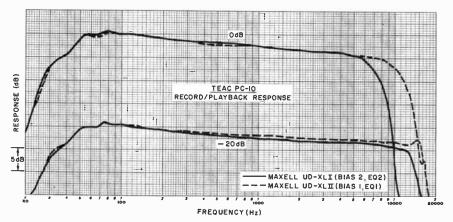
 Prices may vary at incividual stores and dealers. SOLD ONLY WHERE YOU SEE THIS SIGN:

# Radio Shaek

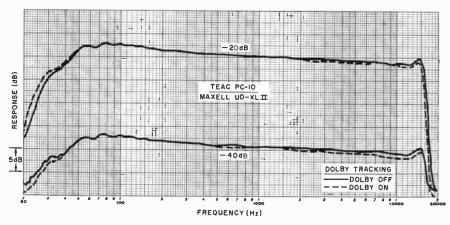
A TANDY COMPANY • FORT WORTH, TEXAS 76107 OVER 5000 LOCATIONS IN NINE COUNTRIES



Playback frequency response tests using two different types of tape.



Overall record/playback frequency responses at 0 dB and -20 dB.



Response curves showing Dolby tracking error at two levels.

overloading the microphone preamplifier stages.

Set into the right side of the recorder is a well that contains the various input and output connectors, a slide switch for selecting either the microphone or line inputs, playback output jacks, a headphone jack, and a small volume control for the built-in speaker. There is also a jack for connecting the external ac power supply to the recorder.

The published performance specifications of the recorder are similar to those for a better-quality line-operated cassette deck. The recorder can be operated continuously for approximately two hours with six fresh D cells installed.

**Laboratory Measurement.** We used TDK AC-331 tape with 120  $\mu$ s equalization and Teac 116SP tape with 70  $\mu$ s equalization during our playback frequency response tests. In both cases, the response was flat within  $\pm 0.5$  dB from 150 to 10,000 Hz, with a maximum departure from flatness of only 1 dB at the lower frequencies (which extended, respectively, to 63 and 40 Hz with the two tapes).

Several types of tapes were used to

measure the overall record/playback frequency response. The curves obtained with Maxell's ferric-oxide UD-XL I and cobalt-treated ferric-oxide UD-XL II (designed to be used with "chrome" bias and equalization) tapes were typical of the recorder's performance with other high-quality tapes. The frequency response was a nearly straight line that sloped downward with increasing frequency. The total variation was ±3 dB from 35 to 12,500 Hz using UD-XL I tape and from 35 to 15,500 Hz with UD-XL II tape. The principal difference between the two tapes was not in their frequency responses but in their high-frequency saturation characteristics. When the measurement was made at 0 dB instead of the usual -20 dB, the UD-XL II tape delivered a much better high-frequency response.

The tracking error of the Dolby circuits between the recording and playback conditions (they are supposed to be exactly balanced at all levels and frequencies) was excellent. At levels of -20 and -40 dB, there was no more than 1 dB of change in response at any frequency when using the Dolby system.

A line input of 62 mV or a microphone input of 0.22 mV was needed for a 0-dB recording level. The latter increased to 1.6 and 8 mV when the MIC ATT switch was set to its 15- and 30-dB positions. respectively. The microphone overload levels were 82, 550, and 1550 mV in the three positions of the MIC ATT switch. The playback output from a 0-dB recording level varied somewhat with the tape used. The premium ferric-oxide tapes-Maxell UD-XL II and TDK SA-gave about a 0.7-to-0.8-volt output, which roughly corresponds to the rated 0.775volt output. However, the UD-XL I tape yielded a higher output at 0.93 volt.

The playback distortion from a 0-dB recording at 1000 Hz was 0.63% with UD-XL I and 0.8% with UD-XL II tapes. The 3% THD level was reached with respective recording levels of +6.5 and +5 dB. The PEAK indicator flashed at +5 dB. The recording limiter had no effect at 0-dB or lower levels, but it made a worthwhile reduction in playback distortion when the recording levels were well off-scale on the meters. For example, at +7 dB, with UD-XL II tape, the distortion reduced from 5.3% to 2.1% with the limiter switched in. At +10 dB, the distortion was a still-tolerable 3.5%, but at 20 dB it reached an unacceptable 10%. It is clear that the presence of the limiter is not a justification for entirely ignoring recording levels.

We were pleased to note that the VU

meters were correctly named, at least with respect to their performance. Their ballistics matched the specifications for professional VU meters, with a 0.3second, 1000-Hz tone burst occurring once per second to give exactly the same meter indication as a continuous tone of the same level.

With UD-XL I tape, the S/N referred to the 3% THD level was 56.5 dB unweighted, 60.5 dB with IEC A weighting, and 56.5 dB with CCIR/ARM weighting (the type preferred by Dolby Laboratories). With the Dolby system switched in, these figures improved to 61, 68, and 66.5 dB. With UD-XL II tape, the S/N was not quite as good, yielding readings of 55 dB unweighted, 59 dB IEC A weighted, and 56 dB CCIR weighted. The Dolby system improved these figures to 56.5, 65.5, and 66 dB. The noise level through the microphone inputs was 14.5 dB greater at full gain but much less with normal settings of the recording gain. Playing a 200-nanoweber/ meter standard Dolby level tape provided meter readings within 0.5 dB of the Dolby calibration marks on the meters.

The measured wow was the 0.01% residual of our test equipment and tapes. Unweighted rms and flutter measured 0.145% in both the playback and combined record/playback tests. These figures cannot be compared to Teac's own rating, which was based on a weighted measurement. The transport operated smoothly and reliably and moved a C60 cassette from end to end in about 84 seconds. The crosstalk between stereo channels was -45 dB at 1000 Hz, measured with a TDK AC-352 test tape. All these tests were made using an ac power supply.

User Comment. The overall performance of this recorder is squarely in the class of the better component-type cassette decks used in home hi-fi systems. In fact, with respect to distortion and noise levels, almost perfect playback equalization, and virtually ideal Dolby tracking, this recorder was superior to all but a handful of the component cassette decks we have tested.

Used in a fixed home hi-fi system, the recorder's sound quality and handling convenience left little to be desired. Our only criticism of its operation concerns the eject lever. With the recorder slung over a shoulder, it is very easy to brush against the lever and inadvertently open the cassette door. Otherwise, this fine little recorder offers the best of portable and fixed operation, albeit at a price.

CIRCLE NO. 102 ON FREE INFORMATION CARD

**MAY 1977** 



FITS WITH ANY OECOR - YOU CAN CHOOSE ANY TYPE WOOD OR FORMICA THAT MATCHES YOUR FURNITURE

- THAT MATCHES YOUR FURNITUF
  FACTS

  1. The special LIFESCREEN® lens and front
  surface mirror supplied by Extron are the
  same type used by major big screen telewision manufacturers (Sony, Muntz, etc.).
  THESE PROFESSIONAL COMPONENTS
  SHOULD NOT BE CONFUSED WITH THE
  CHEAP PLASTIC MAGNIFYING IMITATIONS NOW FLOODING THE MARKET BECAUSE OF THE POPULARITY
  OF BIG SCREEN TELEVISION.
- 2. Kodak Ektalite screen (recommended because it is 16 TIMES BRIGHTER than a flat matte surface and 6 TIMES BRIGHTER than a flat matte surface and 6 TIMES BRIGHTER than most flat beaded movie screens) is the same used by major big screen television manufacturers. The Ektalite screen is made of a special treated sheeting laminated to a spherically curved "shell" frame. The Ektalite screen dramatically out-performs all other types of screens by reflecting all its incident light back to the viewer instead of absorbing it. Its parabolic shape rejects extraneous light, thereby concentrating a highly efficient and directionally selective television image that is exceptionally sharp and colorful.
- Can be used with or without remote control television because the control panel is faced toward you like any conventional televison.
- his system will reproduce whatever signals t receives. We therefore do not recommend t in poor reception areas. The distortion would be enlarged.

Extron LIFESCREEN® Projection System | 8831 Sunset Blvd. W. Hollywood, Calif 90069

CIRCLE NO

#### BUILD THE LIFESCREEN BIG SCREEN COLOR TELEVISION

THE CREATION OF BIG SCREEN TELEVISION A NEW DIMENSION IN TELEVISION VIEWING

- Sporting Event: Are An Experience As Exciting As Berng There!
- \* Movies Are Seen The Way They Were Meant To
- Pony And Other Video Games Are More Exciting
- \* Can Be Used With Video Tape Playback Equip-



NO ELECTRONIC SKILLS REQUIRED

The LIFESCREEN® TV was designed for the Doubt-Yourself enthusiast who wishes to have the enjoyment and excitement of a professional Big Screen TV but refuses to pay the \$1500 to \$4000 and higher prices that most major manufacturers charge for this luxury.

HOW THE LIFESCREEN

HOW TO ORDER COMPONENTS

The LIFESCREEN® Lens and Front Surface mirror can be ordered from Extron.

The Kodak Ektalite Screen can be purchased from a local Kodak retailer for about \$100.

The Sharp 13" Model 13A21 Color TV can be purchased from a local Sharp retailer for about \$300.

Extron can supply you with the screen or the television for the prices quoted above.

HOW TO ORDER COMPONENTS

If you now own a portable color TV that has a bright, color pure picture, IT MAY BE ACCEPTABLE with minor alterations. DETAILS WITH PLANS.

START BY OROERING YOUR PLANS TODAY! PROJECTION SYSTEM WORKS

Don't be discouraged because this is a kit! This system when built according to

motivactions is cited but as Kond as the Intellect	100 1 1 2 40	n ine markei ingay
Extron LIFESCREEN® Projection Please Rush Me one complete set of LIFESCREEN® Plans © \$9.00 Please also send me the items checked below.	System	n 8831 Sunset Blvd. W. Hollywood, Calif 90069 Calif. residents aud 6% Sales Tax
☐ LIFESCREEN~ Lens @ \$150.00	TOTAL	s
☐ LIFESCREEN® Front Surface Mirror @ \$20.00	☐ Er	nclosed
All prices F. O. B. Factory	☐ CH	harge to my credit card
Name	Card Nam	ne
Address	_ Card Nun	nber
		TANK DE LEA
	Extron LIFESCREEN® Projection Please Rush Me one complete set of LIFESCREEN® Plans © \$9.00 Please also send me the stems checked below.  LIFESCREEN® LESS © \$150.00 LIFESCREEN® Front Surface Mirror © \$20.00 All prices F. O. B. Factory Name Address City	Plans

#### The Small Systems Journal Isn't it time you had your own personal computer? Read BYTE, the leading national publication covering the fantastic new field of personal computer applications. Today, large scale integration has made it possible for the individual to enjoy the unique benefits of a general purpose computing system. Now, an entire micro industry markets microcomputer related items, products that range from computer system kits to peripherals, software and literature on the subject. But where should you go for all the details about your personal involvement in computer technology? Read BYTE, the Small Systems Journal devoted exclusively to microcomputer systems. Every issue a monthly compendium of lively articles by professionals, computer scientists, and serious amateurs Fill in subscription coupon today, or phone your request directly — call 603/924-7217 and ask for subscription department. Read your first copy of BYTE, if it's everything you expected, honor our invoice. If it isn't, write 'CANCEL' across invoice and mail it back. You won't be billed and the first issue is yours. Allow 4 to 6 weeks for processing. 70 Main St., Peterborough, N.H. 03458 Please enter my subscription to BYTE .... ☐ \$12 One Year ☐ \$22 Two Years ☐ \$30 Three Years ☐ Bill me ☐ Check Enclosed ☐ Bill BankAmericard ☐ Bill Master Charge Credit Card Number **Credit Card Expiration Date** Name (Please Print) **Address**

City

# HIGHLIGHTS

#### **Auto Cigar Lighter Transmitter**

It looks like the car's cigar lighter, since it's in the lighter slot. But the "Merc," developed by Mallard Manufacturing, Sterling, IL, is a one-ounce transmitter that, when pushed in just like a cigarette lighter, sends a coded signal that opens a garage door. The Merc (Mallard Electronic Radio Control) is said to work with any door opener on the market, and can be easily unplugged and moved to another car. Since it stays in the lighter slot, it isn't easily misplaced or, since it looks like the lighter, stolen. The Merc transmitter and companion receiver will sell for about \$65 together.

#### Hearing-aid TV Captions

The Federal Communications Commission has given approval to an electronic system for producing captions on TV programs for hearing-impaired viewers whose TV receivers are equipped with the proper decoding accessory. While this gives the nod to manufacturers who wish to make the accessories, it does not require stations to supply the captions. PBS (Public Broadcasting Service) has been experimenting with the system for two years, but opposition has come from the commercial networks who want more time for testing. According to estimates presented to the FCC, the equipment to produce the captions will cost each station \$30,000 to \$50,000 and encoding the programs is expected to add another \$1000 to \$3400/hr to production costs.

#### "Citizens Band" Movie

"Citizens Band," a feature movie about the phenomenon of CB radio and its effect on the lives of some of the people who use it, is being filmed on locations in Marysville and Yuba City in northern California. The Fields Company production for Paramount Pictures release is to be a contemporary comedy-drama about the personal adventures of an interrelated group of characters in Everytown, U.S.A. The movie depicts various uses of CB radio, including heroic rescue operations in highway and air emergencies. All the principal performers who use CB radios in the picture were given CB equipment and operating instructions long before the start of production so that they would become accomplished CB'ers and play their roles authentically.

#### The "Leap Second" Year

To keep official time in step with the spinning earth, a leap second was inserted into the world's time at the end of 1976. By recommendation of the International Time Bureau in Paris, France, the leap second began on December 31, 1976, at precisely 23:59:60 Universal Coordinated Time. It ended at 00:00:00 on January 1, 1977, making the "leap second" part of 1976, not 1977. This additional second was inserted by all standard time organizations around the world, including WWV, WWVB, and WWVH in the U.S. The 1976 leap second

was the sixth since the practice began in 1972, and is required because, in comparison with atomic clocks, the earth is slowing down enough so that the extra second is needed to keep the clocks synchronized to the spin of the earth to within one second.

#### WWV/WWVH Cutback

On February 1, 1977, the National Bureau of Standards discontinued broadcasts on the less-used frequencies of its two time and frequency radio stations. The affected frequencies are 20 and 25 MHz at WWV (Fort Collins, Colorado) and 20 MHz at WWVH (Kauai, Hawaii). Both stations will continue to broadcast on 2.5, 5, 10, and 15 MHz with no change in radiated power. Radio station WWVB will continue broadcasting on 60 kHz with no changes. Broadcast equipment previously used on the discontinued frequencies will be converted to serve as back-up systems for the remaining frequencies, and will be automatically turned on if the primary transmitters or antennas fail. The NBS also announced that this partial discontinuance of service will be reviewed periodically as changes occur in radio propagation conditions, sunspot activity, etc. If conditions warrant, a resumption of service on the higher frequencies will be considered.

#### **Video Equipment Bright Spot**

Frost & Sullivan, a market research organization, has detected many long-term bright spots in consumer electronics, including video tape systems, video discs, video games, and video projection systems. Despite stiff competition from the Japanese and Taiwan manufacturers for the TV receiver market, Frost & Sullivan concludes that the U.S. can dominate the field of video entertainment systems because of its early start and sophisticated circuitry. The video game market, which checked in at \$26 million in 1976, is expected to climb to more than \$130 million by 1985. There are now more than 70 companies in the field. Video tape systems will be dominated by the Japanese, with a market peaking in 1980 before giving way to video disc systems . . . if the industry agrees to standardization of software and hardware, says Frost & Sullivan.

#### Marine Guidelines for CB Monitors

The Coast Guard has established guidelines to assist volunteer CB-monitoring groups in relaying boating distress information. The guidelines are required to make sure a message gets through the various relay stations unchanged. The boatman can't reach the Coast Guard directly on CB because the Coast Guard doesn't monitor CB channels, a task left to REACT teams and other CB groups. The Coast Guard needs the following information: name and description of the boat, position, nature of the assistance required, number of persons aboard, radio frequencies available, name of the owner or operator and his home port and telephone number, and the name and phone number of the original contact for confirmation and callbacks.



# Now you can buy Europe's No.1 CB in the U.S.A.

The country that created superior steel, jet fighters, automobiles and cameras has also created the world's finest CB equipment.

handic, from Sweden, is the best selling, most popular CB in all Europe.

It is a true system. Base stations, mobiles, hand-helds and accessories interface with one another as a system should.

handic CBs have not only met but exceeded all FCC specifications at their time of introduction. Including the extraordinarily handsome new 40 channel line.

Ruggedly made for tough Swedish geography and extreme weather conditions, yet stunningly designed, handic has drawn rave reviews from CB publi-

h a n d i c USA, Inc., 14560 N.W. 60th Ave., Miami Lakes, FL 33014

cations in the U.S.

- A. handic 240 in-dash 40 ch/5w Mobile CB/AM/FM Radio MPX (LED) \$259.95
- B. handic 230 under-dash 40 ch/5w Mobile CB (LED) \$199.95
- handic 21 2 ch/1w Hand-held CB \$59.95 D. handic 32 - 3 ch/2w Hand-held CB - \$69.95 E. handic 43C - 4 ch/3w Hand-held CB - \$89.95
- handic 65C 6 ch/5w Hand-held CB \$109.95
- G. UCB Universal Cassette. Recharge/Power Holder for Hand-helds \$19.95 H. handic S-12 Selective Call for Base & Mobile \$79.95 I. handic 305 3 ch/5w Mobile CB \$79.95

- J. handic 4005 40 ch/5w Base CB w/Sub-receive (LED) \$279.95 K. handic 3605 40 ch/5w Base (LED) \$249.95 L. handic 007 8ch/hi-lo band Scanner w/FM Radio \$239.95
- N. handic 006-H/L 8ch/hi-lo band or UHF Scanner \$149.95 N. handic 004-U 4ch/hi-lo band or UHF Pocket Scanner \$139.95
- O. BK-305 Power-pak for handic 305, 605, 006 \$34,95
- P. handic 80 Base Power Mike \$4995

Please send the free my nearest dealer.	handic color catalog and name of
Name	J
Address	
City	handic 🏭 i
State	USA Inc.
Zip	Telephone. (305) 558-1522 Telex: 519139 Kennedy Building. 14560 N.W 60th Ave



Clockwise from top. CPU, 9" Video Monitor, Impact Printer, Keyboard, Cassette Storage System with Four Drives.

If you are seriously considering the purchase of a microcomputer system for personal or business use...or just beginning to feel the first twinges of interest in a fascinating hobby...the Digital Group is a company you should get acquainted with.

For many months now, we've been feverishly (and rather quietly) at work on our unique, high-quality product—a microcomputer system designed from the inside out to be the most comprehensive, easy-to-use and adaptable system you'll find anywhere. And our reputation has been getting around fast. In fact, you may have already heard a little something about us from a friend. We've found our own best salesmen are our many satisfied customers.

There's a good reason. Simply, the Digital Group has a lot to offer: state-of-the-art designs, a totally complete systems philosophy, unexcelled quality, reasonable software, affordable prices and the promise that our products will not become rapidly obsolete, even in this fast-moving, high-technology field.

# The Advantages

Here are a few specific advantages of our product line:

- We offer interchangeable CPUs from different manufacturers (including the new "super chip" the Z-80 from Zilog) which are interchangeable at the CPU card level. That way, your system won't become instantly obsolete with each new design breakthrough. The major portion of your investment in memory and I/O is protected.
- Digital Group systems are complete and fully featured, so there's no need to purchase bits and pieces from different manufacturers. We have everything you need, but almost any other equipment can be easily supported, too, thanks to the universal nature of our systems.
- Our systems are specifically designed to be easy to use. With our combination of TV, keyboard, and cassette recorder, you have a system that is quick, quiet, and inexpensive. To get going merely power on, load cassette and go!

# the digital group

P.O. Box 6528 Denver, Colorado 80206 (303) 777-7133

OK, I'd like to get to know you guys better. Send me the whole package!

- Design shortcuts have been avoided—all CPUs run at full maximum rated speed.
- All system components are available with our beautiful new custom cabinets. And every new product will maintain the same unmistakable Digital Group image.

# The Features

Digital Group Systems – CPUs currently being delivered: Z-80 by Zilog, 8080A/9080A, 6800, 6500 by MOS Technology.

All are completely interchangeable at the CPU card level. Standard features with all systems:

- · Video-based operating system
- Video/Cassette Interface Card 512 character upper & lower case video interface (1024 optional) 100 character/second digitally synthesized audio cassette interface
- CPU Card
   2K RAM, Direct Memory Access (DMA)
   Vectored Interrupts (up to 128)
   256 byte 1702A bootstrap loader
   All buffering, CPU dependencies, and housekeeping circuitry
- Input/Output Card
   Four 8-bit parallel input ports
   Four 8-bit parallel output ports
- Motherboard

Prices for standard systems including the above features start at \$475 for Z-80, \$425 for 8080 or 6800, \$375 for 6500.

# More

Many options, peripherals, expansion capabilities and accessories are already available. They include rapid computer-controlled cassette drives for mass storage, printers, color graphics interfaces, memory, 1/O, monitors, prom boards, multiple power supplies, prototyping cards and others. Software packages include BASICs, Assemblers, Disassemblers, Text Editors, games, ham radio applications, software training cassettes, system packages and more (even biorhythm).


# Sounds neat - now what?

Now that you know a little about who we are and what we're doing, we need to know more about you. In order for us to get more information to you, please take a few seconds and fill in our mailing list coupon. We think you'll be pleased with what you get back.

POPULAR ELECTRONICS

42

CIRCLE NO. 18 ON FREE INFORMATION CARD



# INTRODUCING SPEECHLAB

THE FIRST HOBBYIST VOCAL INTERFACE FOR A COMPUTER!

Now your computer can respond to vocal commands by the simple addition of a \$250 single-board unit.

MAGINE being able to *talk* to your computer and have it respond by way of a hard-copy device or by activating some external appliance! Computer hobbyists can now enjoy this facility by building "Speechlab," a new, low-cost (under \$250) computer peripheral. To use it, all one does is plug the single Speechlab pc board into an Altair-bus connector (used by many microcomputer manufacturers), enter a special program, and the computer does the rest.

It's a state-of-the-art approach at a moderate cost.

One section of the program allows the user to "train" the computer to accept a vocal input (via a microphone), analyze the spoken word, and create a digitized version that is stored in memory. The second part of the program allows the user to speak to the Speechlab and have the computer generate the output selected for that particular sound.

The vocabulary size of Speechlab is a

function of the speech recognition algorithm used and the amount of memory available. For the program used in this article, it is 64 bytes per spoken word.

The unique characteristics of Speechlab open many formerly closed doors. Since Speechlab will operate with any audio input (not necessarily a recognized language), a person who's vocally handicapped can operate almost any number of appliances (TV receiver, stereo system, solenoid-operated door,

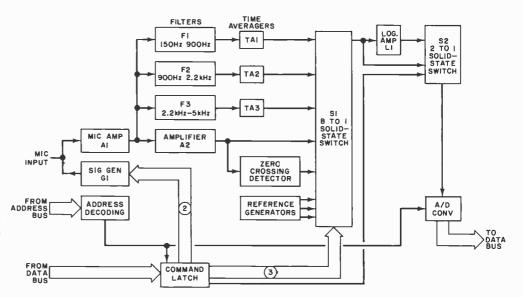


Fig. 1. The mic input is amplified, filtered and applied to S1 along with raw audio, zero-crossing detection, and three reference voltages.

Output of S1 is computer selected by switch S2 for digitizing.

etc.) using a repeatable sound such as a grunt. One can use Speechlab, too, as a vocal processor to add spoken commands to many computer games (such as the "Star Trek" game), or enter the world of artificial intelligence and advanced programming.

Circuit Operation. The basic block diagram of Speechlab is shown in Fig. 1. The audio input is amplified by A1 and applied to three 80-db/decade rolloff band-pass filters F1, F2, and F3. These filters encompass the ranges of 150 to 900 Hz, 900 Hz to 2.2 kHz, and 2.2 kHz to 5 kHz, respectively. These ranges correspond to the frequency ranges of the first three resonances of the average human vocal tract.

Each filter is passed to a time averager (*TA1*, *TA2*, and *TA3*) to generate a voltage proportional to the level of the speech waveform within each band.

The amplified audio signal from A1 is further amplified by A2 to generate an unfiltered waveform that can swing  $\pm 2$  volts about a rest level of 2 volts. This signal is also applied to a zero-crossing detector that generates a voltage proportional to the number of times the speech waveform crosses the 2-volt rest level in a given period of time, thus generating a measure of the dominant frequency in the speech signal.

These five voltages—TA1, TA2, TA3, A2, and ZCD—are fed to solid-state switch S1 along with three reference voltages used for calibration and self test. A computer output command selects one of these five voltages to be passed through S1.

The selected output from S1 is passed to a second solid-state switch (S2), and to a logarithmic amplifier (L1) that emphasizes the low-level signal be-

fore being passed to S2. Switch S2 can select either the direct output from S1, or the output from L1, and pass this selected signal to a 6-bit A/D converter where the voltage is converted to a digital value. The output of the A/D converter is fed to the computer data bus.

All operations of the Speechlab are controlled through a single I/O port (address AFhex). As shown in Fig. 2, six bits are used: bit-5 disables the 8-to-1 multiplexer (S1), and is used when switching between bands; bit-4 controls signal generator G1 which is used either to drive the microphone so that it acts like a miniature loudspeaker for prompting during voice input, or to drive the filters and zero-crossing detector during calibration and test; bit-3 selects either linear or logarithmic scaling of the voltage applied to the A/D converter; while bit-2, bit-1, and bit-0 select one of the eight signals from S1 for A/D conversion.

The input data word contains the 6-bit A/D output in bits 0 through 5, bit-6 is unused and is always 0, while bit-7 is the A/D converter status with a 1 corresponding to busy, and 0 corresponding to finished.

Speechlab is physically configured to occupy one slot in the Altair bus, and the complete schematic is shown in Fig. 3 through Fig. 7.

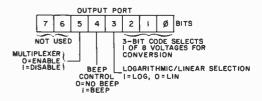
**Construction**. The two foil patterns (Speechlab uses one double-sided pc board) are shown half-size in Fig. 8. (Blow up to full size on *film* only.) Component layout is shown in Fig. 9.

All the components are mounted on one side of the board, with all the soldering done on the noncomponent side. Sockets are recommended for all IC's since most of them are MOS-types that may be damaged by improper handling.

Integrated circuits *IC1*, *IC4*, *IC7*, *IC8*, *IC9*, *IC15*, and *IC16* should be selected so they are capable of delivering a 4-volt output when using a 5-volt supply. Dual flip-flop *IC14* can be from any manufacturer but Fairchild, as their truth table is somewhat different from the conventional table.

Start construction by installing the voltage regulator (*IC6*), all the discrete components, and the IC sockets—do not install the IC's at this time. Check the board for correct parts installation, and to make sure that there are no solder bridges between adjacent foil traces. Mount the board in an Altair bus connector, and check for the presence of 5 volts at the output of the voltage regulator and at the appropriate socket pins. Remove the board from the computer.

Install *IC2* through *IC5, IC10* through *IC14*, and *IC17* through *IC22*. Install the board back in the Altair bus connector, and turn on the computer. Load the test



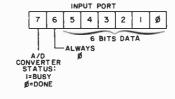
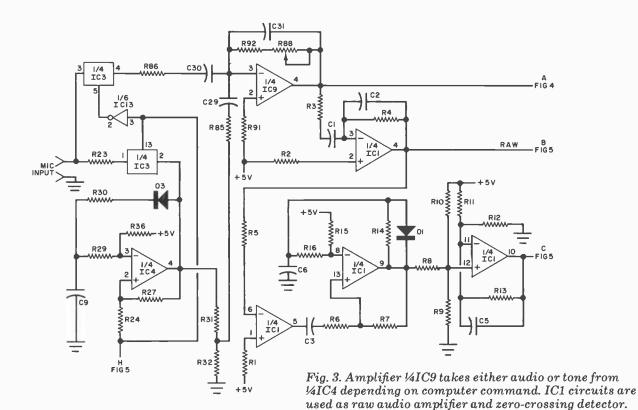


Fig. 2. Input and output port bit configuration.



### **PARTS LIST**

Unless otherwise noted, the following capacitors are 10% Mylar types, and all picofarad sizes are CM05 types.

C1, C16, C21, C43, C47, C49, C52, C57—0.0047 µF

C2, C31-100 pF

C3, C17, C20-270 pF

C4, C7, C8, C10, C12, C19, C27, C32, C33, C34, C35, C36, C37, C44, C55, C61,

C62-0.1 µF, 25-V disc

C5, C14, C18, C24, C54, C60-0.01 µF

C6, C42, C45, C53, C56-240 pF

C9, C40, C48-0.022 µF

C11, C29-47 pF

C13-15 µF, 25 V tantalum

C15, C22, C51, C59-0.0015 µF

 $C23-0.0022 \mu F$ 

C25, C26, C28, C38-1 uF

C30, C39, C46-0.047 µF

C41-0.1 µF

C50, C58-0.001 µF

D1, D3 through D6-1N4148 or 1N914 diode

D2-1N746 diode

IC1, IC4, IC7, IC8, IC9, IC15, IC16-

LM3900 quad amp

IC2-4051 8-to-1 analog multiplex

IC3-4016 quad analog switch

IC5-LM311 comparator

IC6-78M05 5-volt regulator

IC10-4024 7-stage binary counter

IC11, IC18-74C174 D flip-flop

IC12-4050 hex buffer

IC13, IC22-4049 hex buffer inverter

IC14-4013 (see text) dual-D flip-flop

IC17-74LS30 8-input NAND gate

IC19-8097 three-state hex buffer

IC20-8093 three-state quad buffer

IC21-4001 NOR gate

MIC-Mura DX-121 dynamic microphone (part of stereo set Mura DX-242)

L1-22-µH choke

Unless otherwise noted, the following resistors are 1/4-W, 5%

R1-619,000 ohms, 1%

R2-1 megohm, 1% R3-6810 ohms, 1%

R4-332,000 ohms, 1%

R5-200,000 ohms, 1% R6,R20,R21-30,000 ohms

R7, R100-3 megohms

R8, R9, R10, R12, R14, R16, R104-1 me-

gohm

R11—910,000 ohms R13—2.7 megohms

R15, R48-10 megohms

R17,R18-20,000 ohms

R19, R22, R106-10,000 ohms

R23-1000 ohms

R24, R27-1.2 megohms

R25, R34, R39-470,000 ohms

R26, R38-750,000 ohms

R28, R31-100,000 ohms

R29-110,000 ohms

R30-39,000 ohms

R32-47,000 ohms

R33, R41-68, 100 ohms, 1% R35, R96, R102-75,000 ohms

R36-3.9 megohms

R37, R46—357,000 ohms, 1%

R40, R50, R52, R54, R56, R58, R60

R61-10,000 ohms, 1%

R42-12,100 ohms, 1%

R43, R49-4750 ohms, 1%

R44 4320 ohms, 1%

R45, R47-681,000 ohms, 1%

R51, R53, R55, R57, R59-4990 ohms, 1%

R62-274,000 ohms, 1%

R63-7500 ohms

R64, R66, R72, R75-160,000 ohms

R65, R71—12,000 ohms

R67, R70-300,000 ohms

R68-931,000 ohms, 1%

R69—2 megohms

R73—620,000 ohms

R74, R76, R90, R92-62,000 ohms

R77-15,000 ohms

R78, R83, R84-147,000 ohms, 1%

R79, R80, R87-51,100 ohms, 1%

R81,R82,R89-174,000 ohms, 1%

R85-330,000 ohms

R86-680 ohms

R88--100,000-ohm pc trimmer potentiometer

R91-270,000 ohms

R93-249,000 ohms, 1%

R94-4300 ohms

R95, R97, R103, R105-360,000 ohms

R98, R101-820,000 ohms

R99-845,000 ohms, 1%

R107-158,000 ohms, 1%

R108-4700 ohms

R109, R111, R117, R119-82,000 ohms

R110, R116--5100 ohms

R112, R115-180,000 ohms

R113-549,000 ohms, 1% R114-1.6 megohms

R118—510,000 ohms R120—6800 ohms

R121-2000 ohms

Misc.—Sockets (one 8-pin, thirteen 14-pin, seven 16-pin), regulator mounting hardware, tie-wrap etc.

Note 1: The following is available from Heuristics Inc., 900 N. San Antonio Rd. (Suite C-1), Los Altos CA 94022 (Tele: 415-948-2542): complete kit of all parts including pc board, sockets, microphone, hardware manual, and 200-page lab manual, SpeechBasic, and assembly language programs at \$249. (California residents please add 61/2% sales tax.)

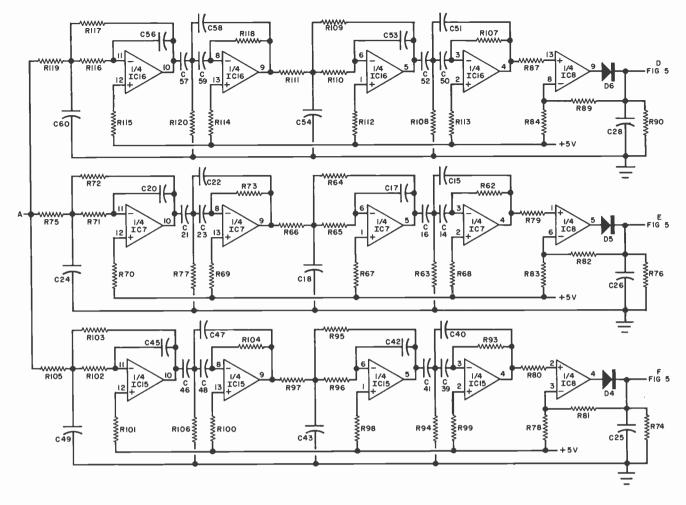


Fig. 4. Three bandpass filters and their associated time averagers. They encompass three ranges corresponding to frequency ranges of the first three resonances of an average human vocal tract.

program of Table I at 100 (hex). NOTE: all program data in this article is in hex.

You must jump to your monitor routine at address 0164-0165. Load address 195 with 05 and run the program. This will input the fixed reference voltage levels to the A/D converter and check the signal paths from switch *S1* to the computer data bus.

After running this program, examine locations 200 through 20F, 300 through 30F, and 400 through 40F. Location 200 through 20F should contain  $12\pm4$ , 300 through 30F should contain  $24\pm4$ , and 400 through 40F should contain  $36\pm4$ .

Insert the remaining IC's in their sockets, load location 195 with 10, and run the test program (Table I). This test uses the signal generator (G1) to create an input for the filters, amplifiers, and zerocrossing detector, and thereby checks the remaining signal paths on the board and calibrates the microphone preamplifier. After running the program, examine locations 200 to 20F to see if it contains 16 to 18. If not, adjust potentiometer R88 and rerun the program until these outputs occur.

# Calibration and Test Program.

The test program (Table I) is a generalpurpose calibration, test, and diagnostic program for the Speechlab. It loads at location 100 and requires memory from 100 to 600 for program and data areas. Locations 163-165 should be loaded with a jump to your monitor address so that the program will return control to your monitor after execution. If you do not have a monitor, place a halt at this location.

The program collects four 256-byte buffers of data from four of the eight pos-

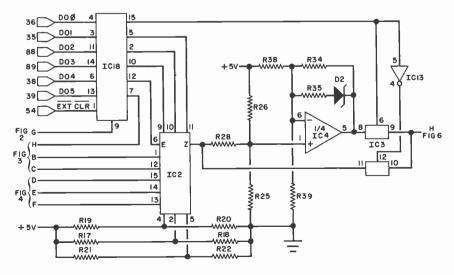
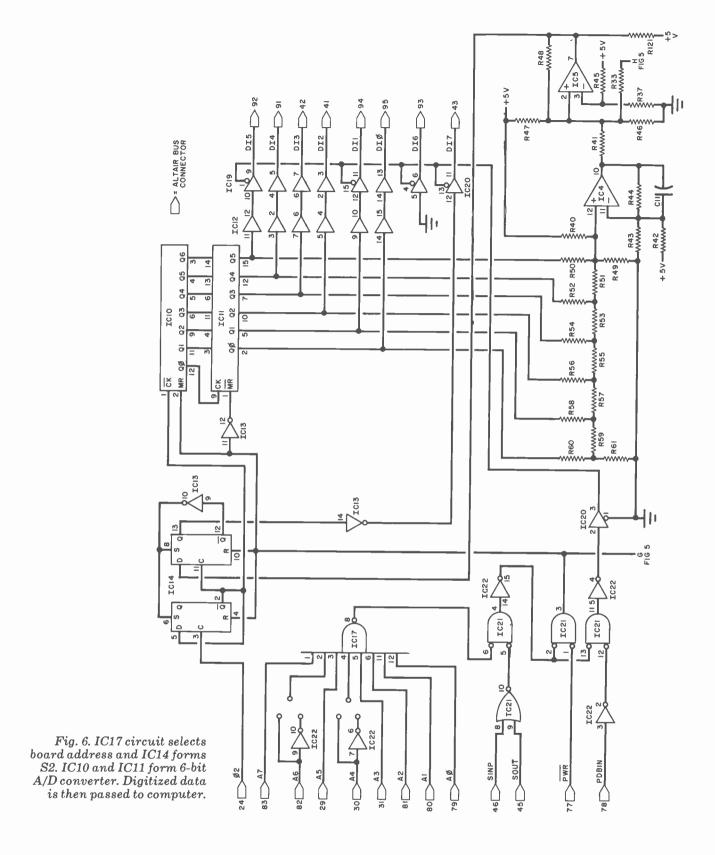


Fig. 5. Command latch (IC18) can activate tone generator and switch S1 (IC2). Op amp (¼IC4) is logarithmic amplifier.



sible inputs to the A/D converter. The first of the four bands is specified by the Test Command word, which also specifies beeper on/off and linear or logarithmic scaling. The next three bands are 1, 2, and 3 greater than specified by the Test Command word. Each band is sampled every five milliseconds until 256 samples have been collected from

each of the four bands. Data from the first band is stored in 200 to 2FF, the second band from 300 to 3FF, the third from 400 to 4FF, and the fourth from 500 to 5FF.

For example, if the Test Command word is set to 00, after the test program is run, the four data areas will contain numbers representing the outputs of band-0 (low frequency), band-1 (mid frequency), band-2 (high frequency), and band-3 (zero-crossing detector). Anything that was spoken into the microphone while the program was running, is filtered, converted into a binary number, and stored in the data areas.

If the Test Command word is set to 05, the first three data areas will contain

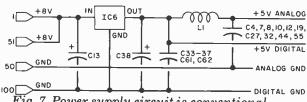


Fig. 7. Power supply circuit is conventional.

Note bypass capacitors that are actually mounted between IC power supply pins and ground.

constant numbers corresponding to the three reference voltage levels to the A/D converter on band 5, 6, and 7. This is useful for checking the A/D converter operation and isolating problem areas to one side or the other of the 8-to-1 analog switch S1.

If the Test Command word is set to 10, signal generator *G1* is enabled which begins to "beep" the microphone and connects the signal-generator output into the microphone preamplifier *A1*. The four data areas contain data from bands 0, 1, 2, and 3 as when the Test Command word was 00, but the input signal comes from the signal generator rather than from the microphone. This allows calibration of the microphone preamplifier and isolates problems in one of the filter-averager chains.

Adding bit-3 to the command word will cause logarithmic rather than linear data scaling and will isolate problems to the log amplifier or either of the two analog switches comprising S2, the 2-to-1 analog switch.

Various combinations of bits in the Test Command word will allow quick calibration and fault isolation, and also provide a quick way to look at raw data from any input through the microphone.

**Software**. A simple technique for speech recognition of the digits zero through nine with a recognition rate of 90% or better, is shown in the flowchart of Fig. 10. An 8080 program for this algorithm is shown in Table II. The program starts at memory location 0100 and requires less than 4K bytes of storage including table space.


There are two modes of operation—training and performance. During training, speech examples of the digits are read into the microphone and the parameters of the speech input are extracted and placed in the tables. In the performance mode, an unknown utterance is presented and recognized.

To use the program, enter it into the computer starting at location 0100, and then run the program. The Teletype will respond with "T" (train) or "P" (perform). Type a "T" and the Teletype will respond with "NUMBER?" which can be between 0 and F. Type the digit you desire, and the microphone will emit a "beep" indicating that the speech window is open. When this beep occurs, vocalize the same digit you just typed in. The microphone will beep again to indicate that the speech window is now closed. The machine will then type T or

# **TABLE I**

0100		ORG 100H
0100 =		START EQU 100H
0100 210002		LXI H,START+100H
0103 228D01		SHLD TEMP1
0106 210003 0109 228F01		LXI H,START+200H
0107 228F01 010C 210004		SHLD TEMP2
010F 229101		LXI H,START+300H SHLD TEMP3
0112 210005		LXI H,START+400H
0115 229301		SHLD TEMP4
0118 3A9501	GO	LDA COMAND
011B CD6601		CALL INPUT
011E 2A8D01		LHLD TEMP1
0121 77 0122 2C		MOV M+A INR L
0123 228001		SHLD TEMP1
0126 3A9501		LDA COMAND
0129 C601		LDA COMAND ADI 1
012B CD6601		CALL INPUT LHLD TEMP2
012E 2A8F01		
0131 77		HOU HA
0132 2C 0133 228F01		INR L SHLD TEMP2
0136 3A9501		LDA COHAND
0139 C602		ADI 2
013B CD6601		CALL INPUT
013E 2A9101		LHLD TEMP3
0141 77		HOU M,A
0142 2C		INR L
0143 229101		SHLD TEMP3
0146 3A9501 0149 C603		LDA COMAND
014B CD6601		ADI 3 CALL INPUT
014E 2A9301		LHLD TEMP4
0151 77		MOV MAA
0152 2C		MOV H.A INR L
0153 229301		SHLD TEMP4
0156 CA5F01 0159 CD7701		JZ STOP
015C C31801		CALL DELAY
015F 3E00	STOP	JMP GO HVI A,O
0161 D3AF	0.00	OUT OAFH
0163 C3XXXX		JMP SYSTEM
0166 F620 0168 D3AF	INPUT	ORI 20H
		OUT OAFH
016A E6DF 016C D3AF		ANI ODFH OUT OAFH
016E DBAF	LOOP	IN OAFH
0170 17	Loor	RAL
ATAT NUMBER		JC LOOP
0174 DBAF		JC LOOP IN OAFH
0176 C9		RET
0177 C5 0178 3E05	DELAY	PUSH B
017A FE00	DELO	MVI A,5 CPI 0
017C CABB01	DELU	JZ RETDEL
017F 0669		HVI B.69H
0181 00	DEL1	NOP
0182 00 0183 05		NOP
0183 05 0184 C28101		DCR B
0187 3D		JNZ DEL1 DCR A
0188 C37A01		JMP DELO
018B C1	RETDEL	POP B
018C C9		RET
C000 =	SYSTEM	
018D	TEMP1 D	
018F 0191	TEMP2 D	\$ 2 \$ 2
0193	TEMP4 D	8 2
0195 YY	COMAND	
0100 21 00 02	22 8D 01	21 00 03 22 8F 01 21 00 04 2
0110 91 01 21 0120 01 77 20	00 05 22	93 01 3A 95 01 CD 66 01 2A 8
0120 01 77 20	22 BD 01	3A 95 01 C6 01 CD 66 01 2A B
0130 01 77 2C 0140 01 77 2C	22 8F 01	3A 95 01 C6 02 CD 66 01 2A 9
0140 01 77 2C 0150 01 77 2C	22 91 01 22 93 01	3A 95 01 C6 03 CD 66 01 2A 9 CA 5F 01 CD 77 01 C3 18 01 3
0160 00 B3 AF	C3 53 00	FA 20 D3 AF FA DE D3 AF DB A
0170 17 DA 6E	01 DB AF	C9 C5 JE 05 FE 00 CA 8B 01 0
0180 69 00 00	05 C2 81	C9 C5 3E 05 FE 00 CA 8B 01 0 01 3D C3 7A 01 C1 C9 9B F7 F
0190 FE 57 DC	49 E2 A6	
7		

# "HANDS ON" EXPERIENCE WITH A TALKING COMPUTER



# BY LESLIE SOLOMON, Technical Editor

While testing the Speechlab, we borrowed an Al Cybernetic Systems (Box 4691, University Park, NM 88003) Model-1000 Speech Synthesizer (\$325, assembled) to see if our microcomputer could "talk" as well as "hear." The Model 1000 is designed to fit into one slot of an Altair bus and delivers its output via an audio cable that can be plugged into any audio amplifier system. The output level is 0.6 volt p-p; impedance is 1000 ohms; and frequency range is 150 to 4500 Hz.

This synthesizer is phoneme-oriented. Accordingly, you can program it to say anything, as opposed to speech synthesizers that have only several words fixed in ROM. Essentially, the Model 1000 is a hardwired analog of the human vocal tract and various portions of the circuit emulate the vocal cords, the lungs, and the variable-frequency resonant acoustic cavity of the mouth, tongue, lips and teeth.

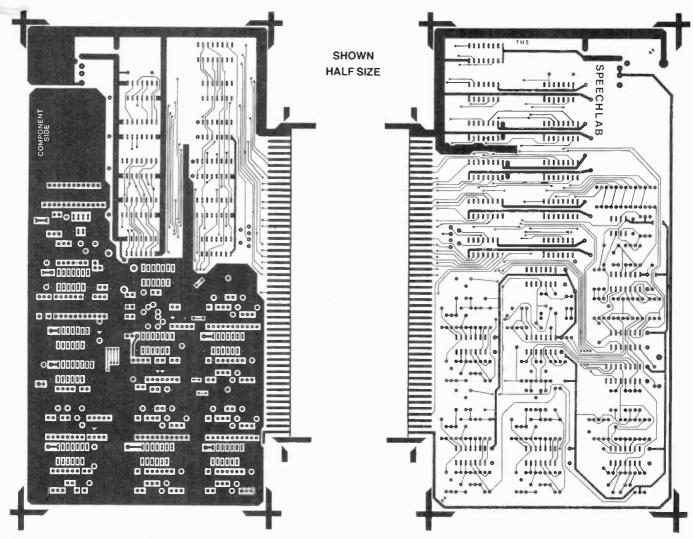


Fig. 8. Etching and drilling guides for pc board are shown half size. Guide at left is the component side. Component layout is in Fig. 9.

P again. You answer with a T, and the process is continued as long as you want. Do not exceed 16 entries with this sample program.

Once you have some vocalized digits in memory, run the program again. This time, when the Teletype asks T or P, answer with a P (for perform). Now, as you

speak the digits into the microphone, the Teletype will respond by typing that digit. When used in a quiet room, with the same vocalization, this algorithm can be

All the information necessary to perform the synthesis functions are located within a ROM that is accessed by the program. Words and sentences are formed by supplying a string of ASCII characters as would be done when outputting to any port, except that these strings also use some non-alphanumeric characters (i.e., the "+" is used to form "th" as in "thaw" or "earth"). Each ASCII character represents a particular phonetic sound or phoneme. If desired, you can create a program that produces simultaneous printout and "voiceout" of the same string.

The device requires very little software to implement: less than 50 bytes of assembly language or a handful of BASIC statements. The manual accompanying the synthesizer covers speech generation in detail, how it is created, and what is involved. It also illustrates how to "mechanize" speech, with several examples shown.

After working with the synthesizer for a couple of weeks, we

found that we have a lot to learn about how humans create speech. After many hours of studying, experimenting, and redoing programs, we made the Model-1000 utter some recognizable sentences. It is not easy, our experience showed, even when one uses the wealth of instructions provided.

Working with a phoneme-oriented speech synthesizer is a little like learning to use a microprocessor. All the logic is there, but programming it properly is another story. Like working with a processor for the first time, one must crawl frustratingly before walking. Slowly, however, the ideas start to percolate. Our computer still talks with a rather heavy "robotic" accent, but we have hopes that someday it will "humanize."

To paraphrase Sam Johnson: "Sir, a computer talking is like a dog walking on its hind legs. It is not done well; but you are surprised to find it done at all." We have a long road ahead to the "HAL-9000," but the first step has been taken.

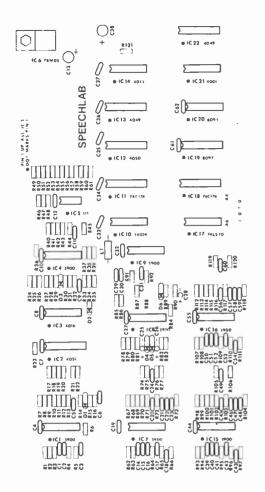


Fig. 9. Component layout for the Speechlab. See etching and drilling guide on previous page.

expected to have a recognition rate greater than 90%.

The program works as follows: the sampling subroutine is entered to obtain a sample of the amplitude every 10 milliseconds in each of the three frequency bands and to estimate the number of zero crossings during each time period. One hundred and fifty samples are collected, allowing up to 1.5 seconds of speech (between microphone "beeps"). A preset threshold is used to find the beginning and end of the word. The duration of the word can now be computed by a simple subtraction. Typically, this duration will be about 400-milliseconds for the digits. The duration time is divided by 16 to select 16 evenly spaced parameters from the three bands and zerocrossing information.

The 64 bytes obtained (16 parameters from each of the four bands) are compared with similar parameters which were collected during the training mode. A summation (running total) of the difference between the 64 parameters of the sample and the parameters of the training "templates" is computed. The totals represent a measure of the difference between the sample and each of the previously stored templates. The tem-

# **TABLE II**

5C8C601E0CB3B3E00440E0F49C8A670E2893F32020F9759E637261722E0 9893330391996088301332214455110E0F2537218869E7E398D878341038609E7E398D831133214455110E0F2537218F0878398D878344D2584 CC3FBACECD5F1698556395669422F609DF2C04F7F3B37097D7779088560D660CF6F3B37007D777908860CF2C0033700C04F7F3B37007D77790880 314553CC540699E03CD7062CD762CD77C217 033 D54 D311 DD188817111A3A4E2D572D623012868AE31E3885DA7C2F00FAF4F7 3533D7491D12675744EEE33424565533921D3914AAD3691188971 C0100107351E293A21FBCA34E151B433366FFF6931007F800CFA6115FDD2045F 030ED8A95511F2111F9314D4166DB0E3A2E555D07783A5FA6B6F60B114F338 6E5926F6211F9314D4166DB0E3A2E555D0783A5FA6B6F60B114F338 03 1F 3D CA F5 27 3E 64 3E 66 60 00 C9 0A D1 DA DA FD CD CD CD 01 03 03 4B 02 1D 02 5D 03 03 00 00 01 3A 4B 4B 4B 03A0 03B0 03C0 03D0 8B 69

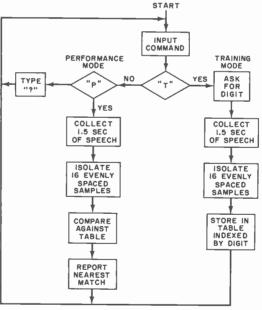



Fig. 10. Flow chart of a simple program that is used to "T" (train) and "P" (perform) a vocal operation. The program is shown in Table II.

plate with the smallest difference from the sample is then selected as the answer (output).

The above algorithm, while relatively simple, illustrates many of the basic concepts of speech recognition. A manual supplied with the Speechlab kit contains descriptions of other approaches to speech recognition, along with sample programs to demonstrate the techniques of speech recognition.

# HOBBY-WRAP WIRE-WRAPPING, STRIPPING, UNWRAPPING TOOL FOR AWG 30 (-025 SQUARE POST)







STRIP

WRAP

UNWRAP

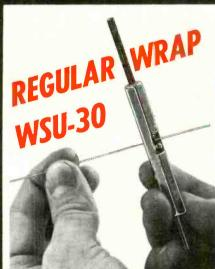


# TYPES OF WRAP

■ A "Regular" bit wraps the bare wire around the terminal. A "Modified" bit wraps a portion of insulation around the terminal in addition to the bare wire. This greatly increases the ability to withstand zibration.



HOBBY-WRAP WIRE-WRAPPIN STRING, UNWRAPPING TOOL FOR AWG 30 (.025 SQUARE POST)







STRIP

WRAP

UNWRAP

OK MACHINE & TOOL CORPORATION

3455 CONNER STREET, ERDNX, NEW YORK, N.Y. 10475 U.S.A. . PHONE (212) 994-6600

TELEX: 125091 TELEX: 232395

# MOST, 600 RECEIVERS SOUND AS GOOD AS THIS ONE.



# UNFORTUNATELY FOR THE SELLS FOR UNDER \$300.

The average \$600 receiver sounds as good as the new Pioneer SX-650 until you start listening to prices.

If \$600 is your kind of price, an \$X-650 should qualify as your kind of receiver. Not only will it give you the kind of features and sound quality you'd expect for that kind of money; it'll also leave you with roughly half your race ver budget unexpectedly unspent.

But suppose your idea of a receiver price is somewhere under \$300. The \$X-550 will sound better to you than anything you thought you could afford. Because it has more power, a wider frequency range, less distortion, and far greater versatility than most other receivers in that category.

It's a fact that the SX-650 provides a continuous power output of 35 watts per

channel, min. RMS into 8 chms, from 20 to 20,000 Hz, with no more than 0.3% total harmonic distomion. It also celivers each instrument and voice at its intended level, balanced within ±0.3dB of the RIAA curve.

The facts of its stereo separation, selectivity and sensitivity must really be experienced: sometimes only hearing is believing.

You'll also be impressed by what you don't hear from the SX-650. You won't hear the thousand miscellaneous acoustic devils that live in the limbo between FM stations on lesser receivers.

On your next visit to a high fidelity dealer, listen to a P oneer SX-650 with any reasonably accurate speakers.

You'll find either its price or its performance amazing. Depending on which you hear first.


# **OPIONEER**

U.S. Pionee: Electronics Gorp., 75 Oxford Drive, Moonachie, New Ferser 07074.

"The value shown in this adia for informational purposes only. Actual resale prices will be set by the individual Pioneer dealer at his option.

CIRCLE NOW 65 ON FREE INFORMATION CARD

# POWER.



# 

# The Megabyte Memory

Until today, the largest memory you could fit and address in a single microcomputer CPU was 65K.

Now, IMSAI presents an incredible memory system for micros 16 times more powerful than yesterday's best.

Imagine, a full megabyte of power from sixteen 65K RAM boards.

And, to control all this, the IMSAI Intelligent Memory Manager (IMM), the super control board.

You can write protect blocks throughout the full megabyte. Or, map in 16K blocks.

Plus, preset 16 mapping configurations with protect for high speed transfer or rapid change.

All interrupts are fully vectored, and there's an interrupt if an attempt is made to write into protected memory.

There's even a real "time of day" clock.

# 65K, 32K and 16K RAM Boards

Until today, the most memory you could plug into a single slot was 16K.

Now, IMSAI presents memory boards in astonishing multiples of sixteen: 65K, 32K and 16K low power, dynamic RAM Boards. They can be used in any S-100 bus computer individually or in combination to form conventional systems up to 65K

Every board is fast. With "hidden refresh" and no "wait state."

# The Complete Megabyte Microcomputer System

The IMSAI Megabyte Micro<sup>TM</sup> is only part of the story. The full system can include dual floppy disks, terminals, plotters, printers and tape cassettes.

IMSAI also offers the finest high level and peripheral software available. Paper tape and Tape Cassette I/O and super Disk Operating Systems. Plus. BASIC and Disk BASIC with more high level languages coming.

Until today, the microcomputer's potential was just something you talked about.

Now, you can put it to work. Powerfully, circle No. 30 ON FREE INFORMATION CARD

	NTLEMEN: power hungry! Send 65K RAM Board Kit \$2599  Assembled \$3899 Send 32K RAM Board Kit \$749  Assembled \$1099 Send 16K RAM Board Kit \$449  Assembled \$679 Send IMM ROM Control Kit \$299  Assembled \$399 Send IMM EROM Control Kit \$499  Assembled \$699 Send IMI EROM Control Kit \$499  Assembled \$699
	eck/MO enclosed. Amt. \$arge my: \( \subseteq \text{BAC} \subseteq \text{M/C} \)
#	Exp. Date:
Sig	
	Send name of my nearest IMSAI dealer
Ni	me
Co	mpany Title
A	dress
Ci	9
Sta	te/Zip



IMSAI Manufacturing Corporation 14860 Wicks Blvd. San Leandro, CA 94577 (415) 483-2093 TWX 910-366-7287

**POPULAR ELECTRONICS** 

# NEW NO-CAR/IERA PRINTED CIRCUIT BOARD METHODS

How to use GC Calectro and Datak kits for making pc boards directly from printed matter.

BY A. A. MANGIERI

OU CAN now copy pc etching and drilling guides directly from the printed page without using a camera or laying out an artwork master. Two pc kits that can accomplish this dream feat for the electronics hobbyist are now on the market. One of these kits is called "Lift-It" from GC Electronics; the other is Datak's No. ER-4 kit.

The two direct-copy pc kits use different approaches to achieve essentially the same end. The Lift-It technique actually lifts the printed pattern from the page with a paint-on transparent film that has an affinity for the printing ink. The ER-4 technique uses a no-camera photographic process to duplicate or reverse a printed image or a positive or negative transparency, depending on how the copy film is exposed. Either copy method will greatly speed up the artwork portion of a construction project in which a pc board is used.

Kit Lineups. The Calectro No. J4-828

Lift-It kit from GC contains seven chemicals in bottles and cans, three trays, and pc contact film. The chemical lineup includes the paint-on Lift-It film solution around which the kit is built, board-stripping solution, contact film developer, board developer, paint-on resist lacquer, aerosol resist sensitizer, and premixed ferric-chloride etching solution. Two of the trays supplied are aluminum and are meant for the developing processes, while the third tray is plastic and is for etching only.

The only additional items needed for making printed circuit boards with the Lift-It kit are a yellow "safe" light, any of several light sources for exposing the contact film and board, and copper-clad board blanks. All chemicals in the kit come premixed and ready to use.

Datak's No. ER-4 kit uses a unique direct-photocopy process, called Pos-Neg. The kit contains four chemicals, a printing frame with yellow filter, artwork aids (layout film, drafting tape, and di-

rect-etch dry-transfer pc patterns), photocopy film, and two copper-clad pc blanks. The two types of film developer, film fixer, and ferric-chloride etchant are supplied in powder form (to be mixed when needed), while the board developer and photoresist come ready to use.

The only additional materials needed with the ER-4 kit are a photoflood lamp, three glass or plastic trays, and bottles for the home-mix chemicals.

With both kits, you receive complete, detailed instructions on how to use them. In both cases, materials are supplied for making both positive and negative exposure masks for use with presensitized pc blanks (single-sheet original artwork can measure up to 5" by 5").

**Note:** The two methods are described separately on the following two pages. Methods of transferring from artwork to pc board are given on the final page of this article.

# THE "LIFT-IT" METHOD

If you are new to pc techniques and have little or no experience in working with photographic techniques, the GC Lift-It kit may prove to be more convenient to use. There are no photo methods used in making the first film artwork.

Since using the Lift-It method destroys the original published etching and drilling guide, it pays to photocopy both sides of the magazine page on which the artwork appears so that none of the published material is lost. Cut the page from the magazine, trim the artwork to leave about 1/4" (6.35 mm) excess on all sides, and tape the artwork flat on a sheet of waxed paper. Paint the Lift-It emulsion over the entire surface of the artwork and allow to dry for 15 minutes. Repeat painting on the Lift-It emulsion and allowing it to dry until six thin, even coatings have been built up. After applying the final coating, allow the emulsion to dry for at least two hours.

When final drying is complete, soak the artwork in warm, soapy water for an hour or more. Remove the artwork from the soaking bath and carefully remove the softened paper from the Lift-It film by rubbing with the tip of your finger. Be careful to avoid tearing, stretching, or deforming the film. If particles of paper

prove to be stubborn, return the artwork to the soaking bath for 15 minutes to a half hour. Finally, when all particles of paper have been removed from the film, allow the latter to completely air dry, after which you can apply a coat of the Lift-It emulsion to the ink side of the film. Make this coat as thin as possible.

You can greatly reduce the time to make the first artwork if, after applying the Lift-It emulsion, you dry it under a heat lamp or in a just-warm oven. Arrange the heating to dry the film in 3 to 5 minutes. (The wet emulsion is milky; as it dries, it becomes clear.) Using heat to speed up the drying, you can put the artwork in the soaking bath after 30 to 45 minutes of final drying. To reduce soaking time, tape the artwork, paper side up, to a clean glass plate and place both in the bath. After 10 minutes or so of soaking, cautiously rub the surface of the paper to break up any glaze. Repeatedly rub the paper gently until it begins to roll off in small bits at first and then in larger pieces. If the paper stubbornly adheres to the film, do not rub harder; allow additional soaking time and then proceed.

The prepared artwork can be used as is to expose presensitized pc blanks treated with positive photoresist, such as GC's No. 22-232 spray-on positive

resist (use only GC No. 22-225 resist developer when using this positive photoresist—not the No. J4-630 board developer supplied in the Lift-It kit).

Positive to Negative. Assuming you are using negative photoresist and have a Lift-It positive, the next step is to make a negative of the Lift-It artwork. To do this, you use the contact film supplied in the kit. The procedure is simple. Working under safe-light conditions, you cut the film to size, place it glossy side up in a contact frame (such as GC's No. 22-280 frame), place over the film the Lift-It positive with ink side down, close the frame, and expose it under coolwhite fluorescent light. If you do not have a contact frame, two clean sheets of glass will do. Excellent results are obtained with a pair of 20-watt cool-white fluorescent lamps at a distance of 4" (10.2 cm). Exposure time will first have to be established by exposing segments of a thin strip of the film for 1/2, 1, 2, and 4 minutes.


Once you have established the correct exposure time and have exposed the film through the Lift-It positive, switch to safe-light conditions, remove the film from the contact frame, and place it, dull side up, on a clean sheet of glass. Flow onto the film a liberal quanti-


# THE "POS-NEG" METHOD

The Pos-Neg method used in the Datak ER-4 kit depends on accurate timing during the exposure of the sensitized film supplied in the kit. Using the Pos-Neg copy mode, you can directly copy the pc etching and drilling guide from the printed page. This results in a film positive that can be used directly to expose positive-resist-sensitized pc blanks.

To use the direct-copy Pos-Neg method, you begin by loading the contact frame (included in the kit) with the printed etching and drilling guide with the artwork facing up, followed by a narrow test strip of the sensitized film with its brown side up, and with the yellow filter on top. The whole is firmly sandwiched together between the contact frame and its top glass.

Next, you expose the test strip in blocks for 30 to 100 seconds at 10-second intervals. After developing and fixing the exposed film strip, you may find only one block satisfactory for your

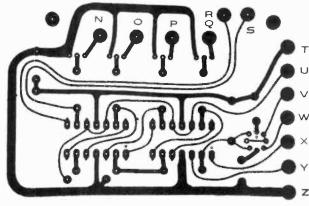




Typical ER-4 mask.



Mask made using the "Lift-It" process.



ty of contact-film developer. Soak a wad of cotton with the developer and rub gently, in a circular motion, over the entire dull surface of the exposed film. After a minute or two, the areas of the film that were not exposed to the exposing light will begin to dissolve and come away from the film. Continue rubbing until all soft areas of emulsion have been removed. Be as gentle as possible with your rubbing because the emulsion left behind at this point will be soft. When all unwanted emulsion has been removed, rinse the film under gently running warm water and allow to dry completely.

What you should now have is a high-contrast film negative with opaque orange areas surrounding water-clear conductor areas. The details should be as sharp as they are in the Lift-It positive. Carefully examine the film negative for discontinuities and other flaws. You can repair discontinuities by cutting away the appropriate portions of the film with a razor blade or sharp X-acto knife. Pits and other flaws in the emulsion can be repaired with the paint-on resist lacquer in the kit.

Although exposure time is not critical, gross underexposure will result in complete removal of the emulsion. Conversely, gross overexposure might preclude any development at all.

needs. The "good" block will have almost opaque blacks surrounded by a slight brownish haze in the "clear" areas. It is usually necessary at this point to run off another test strip, this time in 3-second steps that span the exposure time of the "good" test block, to determine the exact required exposure time within 3 seconds.

Since the Pos-Neg technique involves both direct and indirect lighting effects, it is quite critical. An accurate enlarger timer to control the on-time of the photoflood light will prove helpful. If you do not have an enlarger timer, you can use a clock with a sweep second hand and manually control the lamp.

At all times, the presensitized film must be in intimate contact with the printed etching and drilling guide. Additionally, there can be no "print-through" in the artwork. If printing on the reverse side of the page from the etching and drilling guide is visible, back the artwork with matte black paper.

The simplest of the photo copying

procedures with the ER-4 kit is the duplication of a positive from positive or negative film transparency. Here, again, you must determine the proper exposure time. You load the contact frame with the grey side of the sensitized film up, transparency, and yellow filter on top, and expose in blocks for 20 to 90 seconds in 10-second intervals. After developing and fixing the exposed film, the correct exposure time will be that represented by the block with opaque black areas surrounded by water-clear areas.

Positive to Negative. Two separate exposures of the sensitized film are required to make a positive from a film negative or vice-versa. First, you must determine a "clearing" time. To do this, you load the contact frame with the film test strip with its grey side up and place the yellow filter on top. Then, you expose the strip in blocks for 20 to 90 seconds in 10-second intervals. After this, you develop the film in fresh developer at 68° F (20° C) for 2 minutes, place it in

the fixer for 5 minutes, wash it under gently running water, and allow it to dry. The test strip should go from fully opaque black to fully water clear, with one or two intermediate shades. If the first fully clear block was exposed for 60 seconds, the clearing time is 70 seconds, for example. Record the clearing time for future reference.

Now, to reverse your film transparency, you first expose the entire test strip through the yellow filter for the recorded clearing time. Then, remove the yellow filter and substitute it with the film transparency and expose again in blocks for 3 to 21 seconds at 3-second intervals. After developing, fixing, and washing the test strip, select the block that has opaque blacks with water-clear whites. You now know the exposure times for both clearing and copying.

The ER-4 Pos-Neg system sounds more complicated than it really is. Once you gain some experience with it, it will be no more difficult to use than were other "photo" methods used in the past.

### FROM ARTWORK TO BOARD

With very little practice, you can easily photosensitize copper-clad pc blanks. The blanks must be flat and free of ragged edges. The best way to deal with a ragged edge is to use a fine steel file to remove copper burrs and fine emery cloth to smooth the edges. Next, thoroughly scour the copper with a steel-wool soap pad until it has a burnished finish and sheds water. Rinse thoroughly and allow to air dry, either at ambient room temperature or in a just-warm oven. Do *not* wipe the blank dry with a towel. The blank is now ready to be sensitized with photoresist.

Go to safe lighting conditions and place the pc blank with its copper side up on a couple of thicknesses of newspaper, thoroughly shake the can of spray resist, and spray a thin, even coating of the resist over the entire copper surface. Dry the resist for an hour at room temperature or for 15 minutes in a just-warm oven. Then inspect your work under safe lighting. If the coating of resist lacquer appears to be too thin, apply a second thin, even coat and again allow to dry. Before taking on a big job, develop a "feel" for the spray technique, using a piece of scrap pc blank.

Finishing Steps. Under safe light, place the sensitized pc blank in the contact printing frame and place the exposure mask on top. Make absolutely certain that the proper side of the mask is in contact with the blank. You can now expose the blank with any of four light sources, detailed in the instructions supplied with the kits. A fluorescent lamp with two 20-watt cool-white tubes at a distance of 4" from the top of the contact frame is suitable. You will have to determine the proper exposure time by trial and error with sensitized scrap pc blank.

Once the blank has been exposed, go to safe lighting and immerse it in the appropriate pc board developing solution and agitate. Remove the blank from the solution promptly when the circuit pattern appears, usually in about a minute or less. At this point, the resist is no longer sensitive to light, and you can switch back to normal lighting. Flush the developed blank under gently running water and allow to air dry at room temperature for an hour or in a just-warm oven for about 20 minutes. At no time before the board is dry should you touch the resist pattern. The pattern will still be soft and easily damaged.

After drying is complete, carefully inspect the pattern for faults and use

paint-on resist lacquer or dry-transfer patterns to touch up any breaks. Then etch the blank in pc etching solution. You can speed up the etching time by preheating the etching solution by setting the bottle of solution in hot water until it becomes too hot to handle. Do not pour the etchant into a pot and heat it directly on a stove. Pour the etchant into a glass or plastic tray large enough to accommodate the pc blank. Place the blank, copper side down, in the hot etchant and agitate the bath by gently rocking it back and forth. Periodically check the progress of the etching after 20 minutes. When all unwanted areas of copper have been etched away, remove the pc board from the etchant and thoroughly rinse it under running water. Then remove the resist on the copper with pc board stripping solution.

The final step in making a professional-quality pc board at home is to trim the board to size and drill all component-lead and mounting holes. From initial artwork to ready-to-go etched and drilled board, the job should take between five and eight hours, depending on the size and complexity of the board. The boards you make with either of the two kits described here will be indistinguishable from boards made by a professional.  $\Diamond$ 



# WIRE WRAPPING TOOL

For AWG 30, .025" (0,63mm) sq. post, "MODIFIED" wrap, positive indexing, anti-overwrapping device



# **OK MACHINE & TOOL CORPORATION**

3455 Conner St., Bronx, N.Y.10475 / (212) 994-6600 / Telex 125091



# If You're Still This Library is the most comprehensive work of its kind to date. There are other software books on the market but they are dedicated to computergames. The intention of this work is to allow the average individual the capability to easily perform useful and productive tasks with a computer. All of the Playing Games It's Because You Haven't Seen Our Software Library

This LIBRARY is a complete do it yourself kit. Knowledge of programming not required. EASY to read and USE. Written in compatible BASIC immediately executable in ANY computer with at least 4K, NO other peripherals needed.

programs contained within this Library have been thoroughly tested and executed on several systems. Included with each program is a description of the program, a list of potential users, instructions for execution and possible limitations that may arise when running it on various systems. Listed in the limitation section is the amount of memory that is required to store and execute the program. Each program's source code is listed in full detail. These source

code listings are not reduced in size but are shown full size for increased readability. Almost every program is self instructing and prompts the user with all required running data. Immediately following the source code listing for most of the programs is a sample executed run of the program.

This Library is destined to become one of the reference bibles for the small computer field, due to its versatility and uniqueness and the ease of operation of the programs it contains. These volumes are deductible as a business expense when purchased by a company. Send your remittance for prompt delivery, while supplies last. Volume discounts are available to qualified dealers.

The entire Library is 1000 pages long, chock full of program source code, instructions, conversions, memory requirements, examples and much more. ALL are written in compatible BASIC executable in 4K MITS, SPHERE, IMS, SWTPC, PDP, etc. BASIC compilers available for 8080 & 6800 under \$10 elsewhere.

### VOLUME ONE 4 24.95 Pert Tree Roulette Rate Part 1 Return 1 Sky Diver Return 2 BOOKKEEPING Schedule 1 Teach Me Building Part 2 PICTURES A. Newman J.F.K. Compound GAMES Cyclic Decision 1 Animals Four Linus Decision 2 Astronaut Ms. Santa Bagel Depreciation Nixon Efficient Bio Cycle Noel Noel Flow Cannons Nude Installment Checkers Peace Craps Policeman Interest Dogfight Investments Santa's Sleigh Golf Snoopy Mortgage Judy Line Up Virgin Order

### **VOLUME FOUR** Bingo Bonds 4. 9.91 Bull BASIC Enterprise Football SOFTWARE Funds 1 LIBRARY Funds 2 VOLUME IV Go-Moku Jack Life Loans Mazes Poker Popul Profits Qubic Rates Retire Savings SBA Tic-Tac-Toe

### **VOLUME TWO** Rand 2 Differences Solve Dual Plot Sphere Trian Part 3 Exp-Distri Stars Least Squares MATH & ENGINEERING Track Paired Beam Triangle Plot Variable Conv. Plotpts Vector Polynomial Fit Filter Regression Stat 1 Integration 1 Part 4 Integration 2 Stat 2 PLOTTING & STAT T-Distribution Intensity Binomial Chi-Sq. Unpaired Lola

Variance 1 Variance 2

APPENDIX A

STATEMENT DEF

VOLUME I & II - \$24.95 each VOLUME III - \$39.95 each VOLUME IV - \$9.95 each

Add \$1.50 per volume for postage and handling.

# **VOLUME THREE**

Part 5

Macro Max. Min.

Navaid

Optical

Planet

Rand 1

PSD

# ADVANCED BUSINESS Billing

Inventory Payroll Risk Schedule 2 Shipping Stocks Switch

BASIC SOFTWARE ark Stock Exchange

Confidence 1

Confidence 2

Correlations

Curve

# SCIENTIFIC RESEARCH



1712-P FARMINGTON COURT **CROFTON MD 21114** 

Phone Orders call (800) 638-9194

Information and Maryland Residents Call (301)-721-1148

BANKAMERICARO

ushoons her

**MAY 1977** 



# ...you'll want it for its features ...but it's the price that will sell you!

- High intensity LED display is easily read from at least 6 feet in the brightest room.
- Measures AC and DC voltage, AC and DC current and resistance.
- 0.5% DC accuracy.
- 100% overrange (1000 scale reads to 1999).
- Automatic polarity.
- Automatic decimal point.
- Flashing overrange indication on display.
- Four voltage ranges to 1000V
- Four current ranges to 1000mA.
- Six resistance ranges to 10 meg.
- In-circuit resistance measurements at voltage levels below conduction threshold of semiconductors.
- Overload protection on all ranges.

Complete new circuitry makes the Model 283 the most dependable and versatile 3½ digit multimeter you can buy. The extra-bright display allows you to use it where other units would cause reading problems. The selectable "low ohms" function permits accurate measurement of semiconductor shunted resistors.

An optional, internal battery pack (BP-83, \$50.00) provides 8 hours of continuous use on one overnight charging and charges when the Model 283 is in use on 115/230VAC.

Thoughtful, convenience features like a side carrying handle, tilt stand and detachable line cord add to its usefulness.

Your B&K-PRECISION distributor has them in stock and will be glad to demonstrate its features to you. Call him, or write for additional information.



6460 West Cortland Avenue Chicago, Illinois 60635 • 312/889-9087 In Canada: Atlas Electronics, Ontario



# Build a Legal In-Flight AIRLINE RECEIVER

Hear pilot-to-control conversations while in-flight with low-cost Varactor-tuned crystal set.

BY CASS R. LEWART

NTIL NOW, "armchair pilots" wishing to listen to airplane-to-tower communications have had to confine their activities to ground-based monitoring. But the project described here—essentially a vhf crystal set with a small audio amplifier—will allow reception of such conversations when the user is on board an airliner. It will do so without creating any hazard to the plane's navigation system. The receiver is easily built, using readily available, inexpensive parts.

About the Circuit. Unlike superheterodyne receivers, whose local oscillators generate signals which can interfere with reception in the 108-to-118-MHz radio-navigation band, this project can be used with complete safety. The heart of the project is a 4-transistor audio amplifier with a built-in speaker, shown schematically in Fig. 1. Power switch S1 is ganged with R1, the volume control. The amplifier draws current from a single 9-volt transistor battery, B1.

A few modifications transform this amplifier module into an airline receiver, shown schematically in Fig. 2. The receiver comprises a tuned r-f circuit (*L1*, *C1* and *D1*), a demodulator (*D2*) and the modular audio amplifier. The tuned cir-

cuit is unusual in one respect—it uses a voltage variable capacitor or Varactor as the variable capacitance. This diode, when reverse biased over a range of 0 to 9 volts, behaves like a variable capacitor of 5 to 15 pF. Because C1 is in series with D1, the effect of the fixed capacitor is neglible. The combination of L1, a small hand-wound coil, and D1 resonate to provide coverage from 118 through 135 MHz. (Construction details for L1 are given on the next page.)

A short piece of insulated, stranded hookup wire serves as an antenna. The wire is terminated with a pin or banana plug (*P1*), and is connected to the rest of

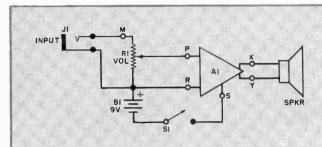


Fig. 1. Simple four-transistor audio amplifier before modification.

Fig. 2. Schematic of the amplifier with minor additional circuits needed to make airline receiver.

# **PARTS LIST**

A1—Modular Amplifier (Radio Shack 277-1008 or equivalent)

B1-9-volt transistor battery

C1-0.01-µF, 50-V disc ceramic capacitor

D1—5-15-pF voltage-variable capacitance diode (Motorola HEP R2501—do not substitute)

D2-1N34 germanium diode

J1-Miniature phone jack (part of A1)

J2-Pin or banana jack

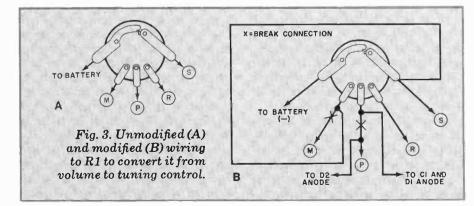
L1—Five turns of No. 24 enamelled copper wire on a %-inch form, approx. 10 turns per inch

P1-Pin or banana plug

R1-Volume/tuning control (part of A1)

S1-Spst switch (ganged with R1, part of A1)

Misc.— Dynamic earphone (8 ohms), hookup wire, solder, etc.



the circuit via J2, a pin or banana jack. Signals are thus applied to the tuned circuit, which is resonated by means of R1. This potentiometer, which served as the volume control in the unmodified amplifier, functions as a voltage divider to apply variable reverse bias across D1.

After the vhf signal has been boosted by the parallel LC circuit, it is demodulated by germanium diode D2 and applied to the audio amplifier. The output of the amplifier drives a dynamic earphone plugged into jack J1 (the former input to the amplifier).

**Construction** of the receiver is greatly simplified by modifying a ready-built audio module and adding a few additional components. In the author's prototype, a Radio Shack 277-1008 amplifier was used. However, other units can be used equally well. The additional components fit in place of the module's speaker.

Start by removing the three small Phillips screws which secure the amplifier pc board to the plastic enclosure. Then remove jack J1 and unsolder the leads running to it. Raise the pc board and unsolder the leads connected to the speaker. Remove the speaker by softening the glue holding it to the plastic enclosure. Use acetone or nail-polish remover and pry the speaker away with a sharp knife. Then attach what were the speaker leads (points X and Y) to J1. Polarity is not important.

Refer to Fig. 3A and 3B for the following steps. Open the pc foil running from the volume control (R1) to the amplifier input (point P) and to the input jack (point M) by scraping it off with a sharp blade. Connect the terminal previously running to point M to one side of switch S1 (point S), which is ganged with R1. Solder a wire to the wiper of R1 and connect the other end to one side of C1 and the anode of D1. Then solder a wire to the pc foil that formerly ran to the wiper of R1 (on the other side of the break in the foil), and attach the other end of the wire to the anode of D2.

Next, drill a hole about 1-9/16" (3.97 cm) from the top of the enclosure on the left side (as viewed from the rear) to accommodate J2, the antenna input jack. Mount the jack and secure the pc board to the enclosure with the three small Phillips screws. To form L1, wind five turns of No. 24 enamelled copper wire on a %-inch (9.53-mm) form, spaced about 10 turns per inch. Scrape the insulation off the ends of L1 and position the coil in the speaker cutout of the pc board. Connect D1, D2, L1, and C1 as indicated in the schematic, using J2

for mechanical support. Be sure to observe correct polarity for the diodes or you will damage them. Solder all remaining connections.

Alignment. The best way to align the receiver is to couple it to a signal generator producing an output at 125 MHz with internal 400-Hz modulation. Connect a small dynamic earphone to J1 and set the tuning control (R1, the former volume control). Compress or expand the winding of L1 for maximum audio output. If you can't get access to a signal generator with the required output, just go to your local airport. Connect a short (one foot or so) wire terminated with a suitable plug to J2, and listen to transmissions from the airport tower. Adjust L1 for best reception with R1 at center position.

**Operation**. The airline receiver is very simple to use. When you are taking a flight, try to get a seat near the window. Attach the antenna wire to the window with a small piece of masking tape, and plug the earphone into *J1*. This will allow you to monitor the pilot's conversations without causing a commotion.

You will not usually know the exact frequencies used by a particular airplane. Airport towers generally transmit and receive below 120 MHz. Other communications can be found anywhere between 120 and 135 MHz. Between takeoff and the time when a plane reaches cruising altitude, its pilot will use several frequencies in succession, communicating with the tower, departure control, and possibly to the particular airline controller. Similarly, the pilot will use several frequencies during the descent.

Each conversation will be brief, lasting only a few seconds. Accordingly, an important characteristic of this receiver is its broad selectivity as compared to that of a superheterodyne receiver. The user can therefore leave the tuning control at its center position. The pilot's transmission will still be heard—even if the tuned circuit is not resonant exactly at the operating frequency. The receiver can be quickly retuned for optimum reception if desired. Another possibility is to continuously tune the receiver back and forth, scanning the band until you can hear the pilot's voice.

When using the receiver, you may try to explain to the stewardess what you are doing in case other passengers think you are using a radio that might foul up airline communications. Your radio is similar to a tape recorder which would be permitted on board.



CIRCLE NO. 34 ON FREE INFORMATION CARD

# McIntush CATALOG and FM DIRECTORY

Get all the newest and latest information on the new McIntosh Solid State equipment in the McIntosh catalog. In addition you will receive an FM station directory that covers all of North America.



# **MX 113**

FM/FM STEREO - AM TUNER AND PREAMPLIFIER




- 1	
	McIntosh Laboratory, Inc.
	East Side Station P.O. Box 96
1	Binghamton, N.Y. 13904
ļ	Dept. PE
	NAME
	ADDRESS
	ADDRESS
	CITYSTATEZIP

If you are in a hurry for your catalog please send the coupon to McIntosh.

For non rush service send the *Reader Service Card* to the magazine.

CIRCLE NO. 35 ON TREE INFORMATION CARD



# MORSE CODE AUTOMATIC READOUT ON A TV SCREEN

How to interface the Morse-a-Letter to a "TV Typewriter."

BY GEORGE R. STEBER, WB9LVI

LTHOUGH the Morse-A-Letter (January 1977) deciphers Morse code signals very effectively, its usefulness is somewhat limited by its single-character LED readout. At higher code speeds, the characters are displayed briefly, straining the operator's ability to copy down the entire text. However, it's easy to interface the Morse-A-Letter to a "TV typewriter." This combination, called "Morse-A-Display," will allow message display in page format—a boon to CW operators and SWL's interested in copying Morse.

Designed with this application in mind, the Morse-A-Letter contains all electronics necessary for converting dits and dahs to TTL-compatible ASCII-6 code. The required interface is simple and straightforward. All features of the original project are retained.

**ASCII**. Before examining the interface, let's review some basics of ASCII code. This will help us understand how the Morse-A-Letter/TV typewriter team op-

erates. ASCII is a standard 8-bit information code used with most computers and data terminals. It may be used in the parallel (all bits present simultaneously on separate lines) or serial (one bit at a time on a single line) mode. Most systems do not use the eighth bit of the code and it is, therefore, assumed to be a logic one at all times. Some systems, however, use the eighth bit for parity or error testing. The remaining seven bits provide a total of 128 possible charac-

INTERCON	RECTIONS
Morse-A-Letter	TV Terminal
Connector	Connector
A13	Bit 7*
A21	Bit 6
<b>A2</b> 0	Bit 5
A19	Bit 4
A18	Bit 3
A17	Bit 2
A16	Bit 1
A14	Strobe
A1, A9	Ground
* Optional, see text	

ters. Of these, one group of 32 is reserved for the upper case alphabet and a few punctuation marks. Another group of 32 is used for numbers, spacing and additional punctuation symbols. Rarely used punctuation marks and a lower case alphabet are assigned a third group of 32. Finally, the last 32 combinations are assigned as machine or control commands. This group does not actually get printed but is provided to handle hardware operations such as line feed (LF) or carriage return (CR). If only upper case alphanumerics are needed, only the first two groups of 32 codes are required, and only six of the eight bits of the code are used. This diminutive AS-CII code is called ASCII-6 and is essentially the code produced by the Morse-A-Letter. No control codes are produced by the Morse-A-Letter, however, so most "housekeeping" operations (line feed, carriage return, etc.) must be performed by the TV terminal. This does not present a real problem, since most TV terminals are programmed to handle

these operations automatically in the absence of specific commands.

Interfacing, Almost any TV terminal capable of receiving TTL-level, 7-bit parallel ASCII code can be used with the Morse-A-Letter. Most terminals will work well with the ASCII-6 code without any changes or additions. However, some terminals require the presence of the seventh bit (B7-not to be confused with edge connector location B7) to produce a question mark (?), due to the method used to check control characters. If the seventh bit is required by your terminal, don't despair! It can easily be obtained because B7 is merely the complement of B6 for the 41 valid ASCII characters produced by the Morse-A-Letter. This modification requires a small amount of additional wiring on the Morse-A-Letter circuit board. Fortunately, no additional parts are needed since an unused inverter (actually one half of IC5, a 7413 dual NAND Schmitt Trigger) is already "on the board."

To generate bit 7, connect a wire from B6 of the ASCII output (edge connector location A21) to pin 13 of *IC5*. Also, connect a wire from pin 8 of *IC5* to edge connector location A13. This becomes B7 of the ASCII code. Keep in mind that

many TV terminals will function adequately with just the ASCII-6 code, so this addition may be optional.

The TV terminal will normally require a "data ready" signal to tell it when an ASCII character is applied to its input connector. This signal is also sometimes referred to as a "keypressed strobe" or "new character" pulse. It is usually a positive going pulse that appears whenever the ASCII character is ready to be entered. The Morse-A-Letter provides this new character pulse in the form of a positive going pulse at edge connector location A14, which is generated every time a new Morse character is received.

A word of caution is in order. If your terminal does not utilize TTL levels at the ASCII input connector and/or requires a negative-going strobe pulse, an additional interface is needed.

As an example of an interface, the Table lists the wiring requirements for interfacing the Morse-A-Letter to the Southwest Technical Products CT-1024 Terminal, which has a TTL-compatible input and a positive strobe line. All that's required is connecting a suitable cable from the appropriate points on the Morse-A-Letter connector to the TV terminal connector. Note that no power supplies or additional electronics are

necessary. Most other TV terminals will interface in a similar manner.

Operation. There are no adjustments required for the Morse-A-Display other than the normal code speed adjustment. It will function in either the code practice or the reception mode. Once a signal is properly tuned in, the television display will read out the incoming characters directly on the television screen. Illegal Morse characters will be displayed as "@." Noisy signals may generate strings of "E"s or "T"s on the screen, but this is normal. Do not expect to view perfectly edited copy since word spaces are rarely sent in Morse code and the Morse-A-Display is not designed to decode them. This is not a serious handicap, however, and with a little practice you will be able to read complete messages from the screen. To copy high-speed Morse, it might be desirable to reduce the Morse-A-Letter's C9 from 6.8 microfarads to 2.0 microfarads in the original circuit. This reduces noise immunity slightly, but enables copy at code speeds up to 50 WPM or more.


Remember it is illegal to pass information garnered from ship-to-shore, military, or press transmissions to third parties.

# **SCORE 2 WAYS WITH MARK TEN B AND...**

You can add real zip to engine performance and eliminate the need for 3 out of 4 tune-ups with a Mark Ten B Capacitive Discharge Electronic Ignition. Over a million happy, satisfied users testify to the fact that the Mark Ten B really does:

- Eliminate 3 out of 4 tune-ups.
- Improve gasoline mileage up to 20%.
- Give dramatic increases in acceleration and general performance.
- Extend spark plug life 3 to 10 times.
- Give instant all weather starts.


Put spark under the hood and score with *real* performance!



# DELTA'S MOUNTAIN MAN SADDLE BAG CAN AND ACCESSORY CARRIER\*

The only carrier with truly innovative engineering, Delta's Mountain Man Carrier installs without drilling a single hole. A completely unique concept, it forms the basic unit of the first modular system ever devised to carry a variety of accessories. Look at these great features:

 Versatility: use alone with one or two jerry cans, or use with other Mountain Man accessories. (Sorry, cans not included.)

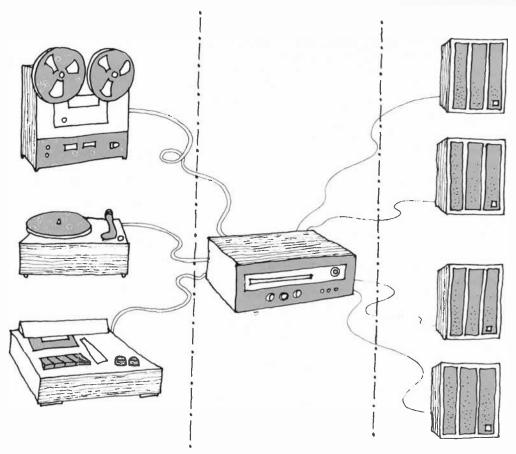


- Fits all externally mounted 14", 15" and 16.5" tires.
- Easy installation; all you need is a wrench.
- Made of rugged 11 gauge steel for strength and durability.

Winner of PV4 Magazine's 1976 Product Of The Year Award, it will score on your 4WD, van, pickup, or mini, and it's a steal at only \$39.95 F.O.B.

	One Delta Colorado	Way, De	ot. PE, Gr	and Jur		
☐ Chec	send Sa k enclosed. Americard					O.B.
Credit Card #	Interbank			Exp.		
	No.			Date	Mo	Vear

	e enclosed \$2.00 for my complete
	tain Man catalog (to be applied to my first purchase).
☐ Pleas	e rush free brochure on Mark Ter
CDIS	Systems.
Name	
Name Address	
Address	
	State



# HOW TO MATCH HI-FI COMPONENTS

Price tags serve as a good guide to apportioning dollars for each component.

ATCHING hi-fi components of a stereo or four-channel system means that each component must operate compatibly with each other.

For example, your loudspeakers should be efficient enough to deliver satisfactory sound levels—especially in the low bass region—when driven by the amplifier or receiver of your choice. Yet, they should have sufficient power-handling capacity to avoid damage if driven by too much power.

In another sense, compatibility also means that one component should not have substantially better performance

than another component in the system. It would be foolish, for example, to have a \$300 single-play turntable, \$800 receiver, and two speaker systems at \$500 each and then add a \$19.95 phono cartridge. The latter's electrical/ mechanical performance would be well below that of the other components in the system. As a result, one would not get the full performance capability inherent in the better components. Remember that the final reproduced audio will sound only as good as the weakest component link in the system.

One can often ignore electrical and

mechanical considerations at the onset of rounding up his choices, however, by viewing compatibility in terms of each component's price tag. Thanks to competition among manufacturers, the quality of each type of component varies almost directly in relation to its price (although exceptions can always be found to virtually any generalization).

Most newcomers to component hi-fi (and some experienced audiophiles, too) have little or no idea of how to apportion their dollars to the various components they plan to buy.

Many audio dealers try to simplify this

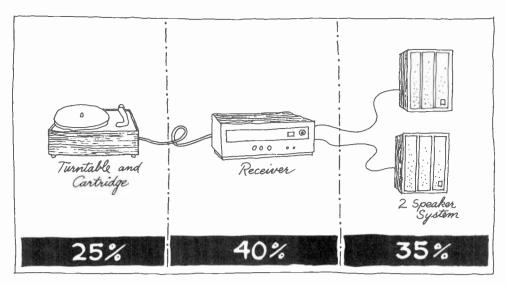


Fig. 1. Apportioning dollars to a stereo receiver/turntable/ speaker system.

problem by "assembling" pre-selected components into a complete system. Such systems usually bear a single price tag and offer significant savings over the prices of the individual components added together. There are both advantages and disadvantages in choosing such a dealer-selected system. Certainly, if the dealer is knowledgeable and reputable, you are at least

assured that the components which have been put together in this way will work compatibly with each other—and the savings in making a single purchase from one source are often worthwhile. On the other hand, you may have different ideas about which components you think sound better with which other components. Consequently, your dream system may not be represented by any

of the pre-selected groupings offered by the dealer.

In addition, it is common practice for some dealers (but not all) to have loud-speaker systems "custom designed" by local manufacturers who are essentially cabinet makers rather than speaker system designers. Since such speakers are rarely advertised nationally, almost any "suggested retail price" can be assigned

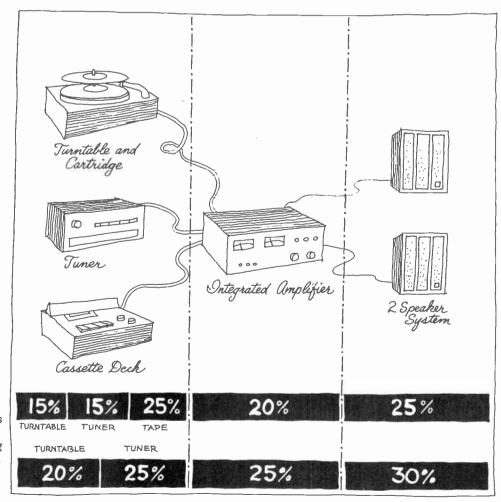


Fig. 2. Percentage of dollars to be spent on components for a system including tuner and cassette deck.

to them. In such instances, the "savings" shown in the final system price tag may actually be the result of reducing these speaker prices to more realistic levels. (This practice is not universal, of course.) What we are suggesting is that each component in such systems be analyzed and evaluated for its own mer-

fast rules; these are simply rough guidelines. In the system shown, any tape equipment would be considered extra and is not included in the initial percentage breakdown.

Suppose you decided to include a cassette deck as part of your initial hi-fi investment, and that you prefer to have

quality. In Fig. 3 we have represented a typical quadraphonic system centered around a 4-channel receiver. Again, percentages are shown below for each element of the system. If we assume that you are prepared to spend \$3000 for such a system (note that it includes both an open-reel tape deck and a stereo

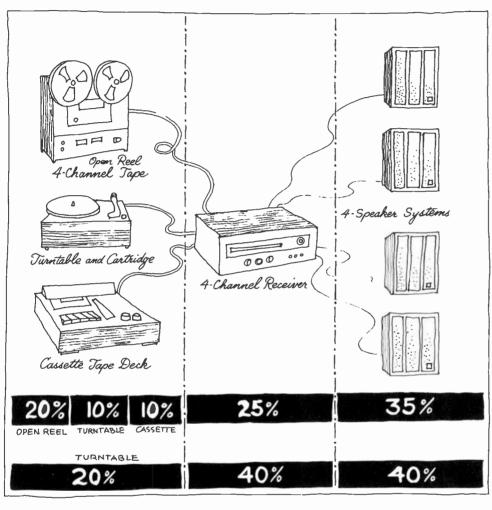


Fig. 3. How dollars should be apportioned for a four-channel system with open-reel and cassette decks.


its and performance—for that is the essence of shopping for components for your own high-fidelity system.

Apportioning Hi-Fi Dollars. By far the greatest number of high fidelity stereo component systems consist of an all-in-one receiver, a turntable system (either single-play or multiple-play) and a pair of loudspeaker systems. This basic layout is shown in Fig. 1. Below it is a typical cost breakdown in percentages of available dollars. As an example, if you have \$500 to spend on such a basic system, you might consider a turntable (including the phono cartridge, which is usually purchased separately) selling for approximately \$125, a \$200 receiver and two speakers for about \$87.50 each. There are, of course, no hard-anda separate tuner and an integrated amplifier (preamplifier-amplifier combination) instead of a receiver. Your system might then look something like that shown in Fig. 2, with the percentages spent for each component given below. Since such a system is necessarily more expensive than the simpler, 4-piece arrangement, let's start with a budget of \$1000. You might spend \$150 for a turntable and cartridge, \$150 or so for a separate FM/AM tuner, \$250 for a cassette deck with Dolby, \$200 for an integrated amplifier and perhaps \$125 for each of your two speaker systems. If the tape deck is eliminated for the moment, percentages could be reassigned as shown in the lower percentage table.

Quadraphonic systems necessarily cost more than stereo systems of equal

cassette unit) your dollars might be apportioned as follows: \$600 for the openreel deck, \$300 for the cassette deck and a similar amount for the turntable/ cartridge combination (you will need a cartridge designed to play CD-4 records this time), \$750 for the 4-channel receiver and \$262.50 for each of the four speakers in the system. If you were to omit the tape decks and had only \$2000 to spend, the lower percentage table in Fig. 3 suggests that you might spend \$800 on the 4-channel receiver, \$200 for each of the four speakers needed, and up to \$400 for the turntable/cartridge combination.

**Specs To Expect.** Although specifications are certainly not the only criterion involved in making an intelligent



# Print Your Heart Out.

# With help from the Digital Group, naturally.

Now, that small computer system you own or have been considering for personal or business use suddenly becomes a lot more usable—with the addition of a full-size *impact* printer from the Digital Group. A printer designed for small computers that need big output (like yours).

With the Digital Group printer, you can print your heart out...and it won't cost an arm and a leg. The Digital Group printer is available for less than \$500. That's right—\$500.

## Just look at these specifications:

- Fast—120 characters per second
- 96 characters per line
- 12 characters per inch horizontal
- · 6 lines per inch
- Makes up to 4 copies simultaneously
- Character set and pitch variable under software control—double width characters, etc.
- 5 x 7 character matrix
- Ribbon has built-in re-inkers for a life of 10,000,000 characters
- Paper can be either a standard 8½-inch roll, fanfold or cut page
- Interfaces to 8-bit parallel ports

There are lots of capabilities and outstanding features of the Digital Group printer...and (as always) the best news is our price. Kit prices start as low as \$495 for the printer and interface card. It simply can't be beat.

Find out all the facts about the Digital Group printer now. Just fill in the coupon below or give us a call for the details. We think you'll find a place for our printer in your system ...and in your heart.

# queng latigib ent

P.O. Box 6528 Denver, Colorado 80206 (303) 777-7133

Quick. I want to print my heart out. Send me all the details on your full-size impact printer.

Name \_\_\_\_\_

City/State/Zip\_\_\_\_\_

Please print.

# Be the "New Professional" in electronics

CREI trains you at home for one of the most important career levels in electronics—
plus offers you special arrangements for engineering degrees

Most people think there are only two levels of careers in electronics: the technician level and that of the degree engineer.

There is, however, a third and very important level. It is that of the engineering technician or *practical* engineer. The growing importance of this career level has created what might well be called the "New Professional" in electronics.

If you look at the various levels of employment in electronics, you will understand why this "New Professional" is so important.

The average technician is a person who has had vocational training in electronics. He understands the basic principles of electronics so he can trouble-shoot, repair and maintain equipment. He usually works under close supervision in performing his duties.

The engineer has college training in electronics. He usually supervises technician personnel and is responsible for planning and developing of electronic equipment and systems. Frequently, however, engineers are more heavily trained in the scientific principles of electronics and less in their practical application.

The engineering technician, by contrast, is a specialist in the practical application of electronics. His training usually consists of a two-year college program in electronic engineering technology. In many organizations, the engineering technician handles several of the responsibilities of the degree engineer. He often has the title of engineer.

CREI programs are designed to give you at home the same level and depth of training you receive in a two-year college program in electronic engineering technology. CREI programs are, in fact, more extensive than you will find in many colleges. And CREI gives you the opportunity to specialize in your choice of the major fields of electronics.

# **Unique Design Lab**

CREI gives you both theory and practical experience in circuit design with its Electronic Design Laboratory Program. The professional equipment included in this program allows you to construct, test out and correct the circuits you design until you have an effective circuit.

This Lab Program helps you understand advanced electronics. It also gives you practical experience in many other important areas of electronics, as in pro-

# **Career Training at Home**

totype construction, breadboarding, test and measurement procedures, circuit operation and behavior, characteristics of electronic components and how to apply integrated circuits.

Only CREI offers the unique Lab Program. It is a complete college Lab and, we believe better than you will find in most colleges. The "Lab" is one of the factors that makes CREI training interesting and effective. And the professional equipment in this program becomes yours to keep and use throughout your professional career after you complete the training.

# **Engineering Degree**

CREI offers you special arrangements for earning credit for engineering degrees at certain colleges and universities as part of your home study training program. An important advantage in these arrangements is that you can continue your full time job while "going to college" with CREI. This also means you can apply your CREI training in your work and get practical experience to qualify for career advancement.

# **Wide Program Choice**

CREI gives you a choice of specialization in 14 areas of electronics. You can select exactly the area of electronics best for your career field. You can specialize in such areas as computer electronics, communications engineering, microwave, CATV, television (broadcast) engineering and many other areas of modern electronics.

# Free Book


In the brief space here, there isn't room to give you all of the facts about CREI college-level, home study programs in electronics. So we invite you to send for our free catalog (if you are qualified to take a CREI program). The catalog has over 80, fully illustrated pages describing your opportunities in advanced electronics and the details of CREI home study programs.

# Qualifications

You may be eligible to take a CREI college-level program in electronics if you are a high school graduate (or the true equivalent) and have previous training or experience in electronics. Program arrangements are available depending upon whether you have extensive or minimum experience in electronics.

tied together for continuous operation.

**MAY 1977** 



Mail card or write describing qualifications to



McGraw-Hill Continuing Education Center 3939 Wisconsin Avenue Northwest Washington, D.C. 20016

**Accredited Member National Home Study Council** 

GI Bill

CREI programs are approved for training of veterans and servicemen under the G.I. Bill.



to the first NAND gate, as shown, or the two inputs may be

y be City \_\_\_\_\_ Phone Number State \_\_\_\_\_ Zip \_\_\_\_

CIRCLE NO. 29 DN FREE INFORMATION CARD

77

73



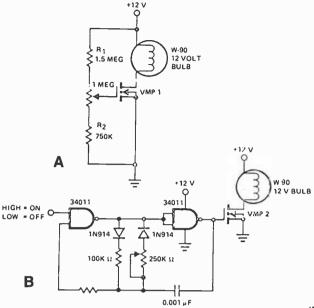


Fig. 3. VMOS light dimmer circuits: (A) Continuous (analog) control; (B) Pulse-width switched type.

4.16 0 1/2 CD4011 STROBE (LOW + OFF) 200K 12 001 # F 800K 12 O +28 V -08Ω Po=4W 1ΚΩ 100 Hz-15 kHz 4 MEG Ω E231 680K Ω 10 MEG II B

Fig. 4. VMOS audio circuits: (A) Alarm; (B) Class A amplifier.

Two of many possible audio circuit applications for VMOS transistors are illustrated in Fig. 4. The first, Fig. 4A, is a simple sound source which may be used in intrusion and fire alarms or similar projects. The design features a NAND gate oscillator similar to the one used in the second lamp dimmer circuit, with the VMOS transistor serving as a power driver for a PM loudspeaker.

The second, Fig. 4B, employs a single VMOS transistor as a Class A linear power amplifier in conjunction with a JFET preamp stage. Suitable for use in radio receivers, TV sets,

record players, intercoms, and low-power PA installations, the circuit can deliver 4 watts to a suitably matched loudspeaker load and has a reasonably flat frequency response from 100 Hz to 15 kHz. Overall distortion is kept to within 2% (at 3 W output) by 10 dB of inverse feedback provided by a 1-k resistor between the output and the preamp's source electrode. A 28-volt dc supply is required.

With their fast switching characteristics, VMOS transistors are suitable for many high-frequency projects. A typical linear vhf amplifier circuit is illustrated in Fig. 5. Designed for operation in the 144-to-146-MHz band, the design may be used in both transmitter and receiver applications. As a transmitter power amplifier, the stage has a minimum power gain of 12 dB and can deliver 5 W PEP at 146 MHz. If used as a receiver r-f preamp, the design can furnish 11 dB gain with a low noise factor of only 2.4 dB. All resistors are half-watt types and the coils are hand-wound, with T1 consisting of 8 turns of #24

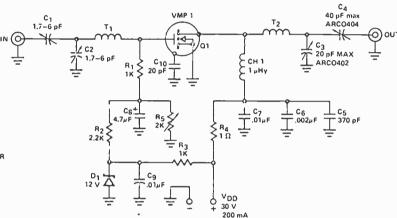


Fig. 5. Vhf linear amplifier using a VMOS transistor.

AWG, ½-in. diam., close-wound, and T2 of 5 turns of #24 AWG, ½-in. diam., close-wound. In common with most vhf designs, careful layout and proper lead dress during assembly are essential for optimum circuit performance.

A further example of the VMOS transistor's versatility is found in the high-power audio amplifier circuit shown in Fig. 6. Of potential interest to audiophiles and more advanced experimenters, the design is suitable for use in high-quality stereo or quadraphonic systems. Capable of delivering 40 watts to an 8-ohm load, the amplifier has an essentially flat closed-loop frequency response (exclusive of the r-f input filter) from 1 Hz to 1 MHz and a slew rate of better than 100 V/μs. Its total harmonic distortion at 1 kHz, full rated output, is less than 0.05%. Featuring a Class AB quasi-complementary push-pull output stage using three parallelled VMOS transistors in each arm, the circuit is described in detail in Siliconix Design Aid DA76-1, The MOSPOWERTM FET Audio Amplifier. In addition to the schematic diagram and a suggested do power supply circuit, the 4-page publication includes pc board and chassis layouts, response curves, signal waveforms, construction and adjustment hints, and a detailed parts list.

**Reader's Circuit.** Both early and contemporary design concepts are combined in the interesting AM broadcast band receiver circuit illustrated in Fig. 7. Submitted by William J. Wolf (3543 Dubarry Rd., Indianapolis, IN 46226), the circuit features a *reflex* front-end, an IC op amp audio amplifier and a Darlington power output stage. Old timers probably will re-

Top quality devices, fully functional and carefully inspected. Guaranteed to meet all specifications, both electrically and mechanically. All are made by well known American manufacturers, and all have to

pass manufacturer's quality control procedures. These are not rejects, not fallouts, not seconds. In fact, there are none better on the market! Count on Radio Shack for the finest quality parts.



# TTL Digital **ICs**

First Quality Devices Made by National Semiconductor and Motorola

Туре	Cat. No.	Reg.	SALE
7400	276-1801	\$ .49	29¢
7402	276-1811	\$ .49	29¢
7404	276-1802	\$ .59	29¢
7406	276-1821	\$ .69	39¢
7408	276-1822	\$ .49	29¢
7410	276-1807	\$ .49 \$ .49	29c
7413	276-1815	\$1.19	69c
7420	276-1809	\$ .49	29¢
7427	276-1823	\$ .49 \$ .69	39¢
7432	276-1824	\$ .69	39¢
7441	276-1804	\$1.59	89¢
7447	276-1805	\$1.99	89¢
7448	276-1816	\$1.99	89c
7451	276-1825	\$ .49	29¢
7473	276-1803	\$ .79 \$ .79	39¢
7474	276-1818	\$ .79	39c
7475	276 1806	\$1.19	69¢
7476	276-1813	\$ .79	49¢
7485	276-1826	\$1.59	99¢
7486	276-1827	\$ .69	49¢
7490	276-1808	\$1.19	69¢
7492	276-1819	\$1.19	69¢
74123	276-1817	\$1.69	89¢
74145	276-1828	\$1.49	1.19
74150	276-1829	\$1.79	1.39
74154	276-1834	\$1.79	1.19
74192	276-1831	\$1.69	99¢
74193	276-1820	\$1.69	99¢
74194	276-1832	\$1.69	1.19
74196	276-1833	\$1.69	1.19

74C	and 4000 Series	CMOS	lCs
74C00	276-2301	\$ 69	39c
74C02	276-2302	\$ .69	39c
74C04	276-2303	\$ .69	39¢
74C08	276-2305	\$ .69	39¢
74C74	276-2310	\$1.29	59c
74C76	276-2312	\$1.59	69¢
74C90	276-2315	\$2.29	99c
74C192	276-2321	\$2.49	1.29
74C193	276-2322	\$2.49	1.29
4001	276-2401	\$ .69	39¢
4011	276-2411	\$ .69	39c
4013	276-2413	\$1.29	89c
4017	276-2417	\$2.49	1.49
4020	276-2420	\$2.49	1.49
4027	276-2427	\$1.29	89¢
4049	276-2449	\$ .99	69¢
4050	276-2450	\$ .99	69¢
4511	276-2447	\$2.69	1 69
4518	276-2490	\$2.49	1 49

# Linear ICs

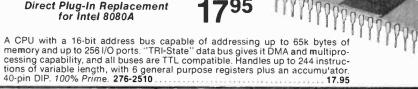
**MAY 1977** 

First Quality Devices by National Semiconductor and Motorola

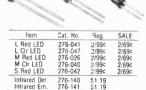
	_	0	
Туре	Cal. No.	Reg	SALE
301AH	276-017	\$ .69	29¢
324N	276-1711	\$1.99	1.49
339N	276-1712	\$1.99	1.49
386CN	276-1731	\$1.99	99¢
555CN	276-1723	\$1.49	89¢
556CN	276-1728	\$2.99	1.29
566CN	276-1724	\$2.99	1.29
567CN	276-1721	\$2.99	1.99
723CN	276-1740	\$ .99	59¢
723H	276-009	\$ .99	59¢
741CN	276-007	\$ .69	35c
741H	276-010	\$ .69	35¢
3900N	276-1713	\$1.99	59¢
3909N	276-1705	\$1.29	99¢
3911N	276-1706	\$2.19	1.99
4250CN	276-1732	\$1.99	1.19
4558CN	276-038	\$ .99	69c
13741H	276-1733	\$2.59	1.49
75491	276-1701	\$1.49	69¢
75492	276-1702	\$1.49	69¢

# 8080A Microcomputer Chip

Direct Plug-In Replacement for Intel 8080A



# LEDs/Optoelectronics



276-115 276-116 276-130

Solar Cel Photocel FPT 100

l				>/
		6-053	Y	
-1	Digits	Size	Drive	Cal. No
1	1	0.3	Anod.	276-053

276-056

Anod Cath, Anod





276-055


276-1201

100	-	100	9.8	10.0	80	1
1950	1000	es la	m	11.	nei	ß
	2	76-0	06	0		

_	Reg.	SALE	Digits	Size	Deine	C-1 N-	0	CALC
ł.	neg.	SALE	Digits	Size	Drive	Cat. No.	Reg	SALE
3	\$2.99	1.99	3	0.120	Cath.	276-055	\$1,49	99c
)	\$2.99	1.99	5	0.110"	Cath.	276-059	\$1.99	1.49
0	4/\$8.97	4/6.95	9	0.150	Cath.	276-060	\$2.99	1.99
1	4/\$8.97	4/6.95	4	0.5"	Anod.	276-1201	\$9.95	7.95
	62 00	2 00		0.5"	C-46	276 1202	60.00	7.00

# **Project Accessories**

\$1.49 \$.99 \$.79



(A) IC Troubleshooting Test Clip. Test up to 16 pins with probes or clips. 276-1951 (a) IC Troubleshooting Test Clip, 1est up to 16 pins with probes or clips. 276-1951 4.99

(b) Experimenter Sockel. 2x47 rows of 5 connected tie points. 276-172.

(c) Bus Strip. 2x40 connected tie points. Clips to socket above. 276-173.

(c) 22-Pin Edge-Card Board. Connector. 44 terminals. 276-1551

(c) 90 Standard Edge-Card Board. 22-pin. 1295 mounting holes. 276-152.

(c) 90 Standard Edge-Card Board. 22-pin. 1295 mounting holes. 276-152. Standard Edge-Lard board. 22-pm in jn holes 276-152 2.99

2-Voltage Source Edge-Card Board. 1368
mountling holes 276-154 2.99

3-Voltage Source Edge-Card Board. 1368
mountling holes 276-153 2.99

Solderless IC Experimenter Nit. For 8. 14 or 16-pin IC's. 277-101.

CExperimenter's PC Board. Mount 2 IC's. 8, 14 or 16-pin 276-151

2-49 © Experimenter's PC Board. Mount 210's, 8, 14 or 16-pin, 276-151 2.49

© Plastic Face Plates. 2x6x½

Brown Tint. 270-298 99c
Photographic PC Board Processing Kit. Complete negative process. 8 pieces. 276-1560. Reg. \$12.95



## Transformers

Heavy-duty filament transformers with primaries designed to operate from 120 VAC at 60 Hz. Long, color-coded leads. All U.S.

af 60 Hz. Long, color-coded leads. All U.S. made. 25.2 Volls. (Center Terminal), 2 Amps. 24.22 Vaz.22 273-1512 4.99 12 Volls, 5 Amps. 4x242 Vaz. 273-1513 518 Volls. (Center Terminal), 4 Amps. Ideal for 5V (using CT), or 12V solid-state requirators. 4x2x2 Vaz. 273-1514 8.95

Reg

Selected Diodes

Туре	Cat.	No.	Reg.	SAL	E
1N4001	276-1	101	2/\$.3	9 2/29	<
1N4003	276-1	102	2/\$.5	9 2/39	¢
1N4004	276-1	103	2/\$.6	9 2/49	¢
1N4005	276-1	104	2/\$.7	9 2/59	¢
1N4735	276-5	61	2/\$.8	9 2/69	¢
1N4739	276-5	62	2/\$.8	9 2/69	¢
1N4742	276-5	63	2/\$.8	9 2/69	¢
1N4744	276-5	64	2/\$ 8	9 2/69	¢
1N5401	276-1	141	2/\$.6	9 2/59	¢
1N5402	276-1	142	2/\$.8	9 2/69	¢
1N5403	276-1	143	2/\$.9	9 2/79	¢
1N5404	276-1	144	2/\$1.1	9 2/89	¢
1N914/4	148	276-	1122	10/99	4
	-	_			



# **SCRs and Triacs**

Device	Rating	Cat. No.	Reg.	SALE
SCR	50V, 6A	276-1089	\$ .99	69¢
SCR	100V, 6A	276-1090	\$1.29	79¢
SCR	200V. 6A	276-1067	\$1.39	89¢
SCR	400V. 6A	276-1020	\$1.49	99¢
Triac	50V, 6A	276-1003	\$ .99	69¢
Triac	100V, 6A	276-1002	\$1.29	79¢
Triac	200V, 6A	276-1001	\$1.39	89¢
Triac	400V. 6A	276-1000	\$1.49	99¢



# Reference Books





Digital ICs. 62-1370	3.50
Linear ICs. 62-1372	3.50
Linear Applications, 62-1373	2.75
Semiconductors, 276-4001	1.99
Voltage Regulators, 62-1371	2.25



# Low-Profile **DIP Sockets**

Sale 2/59¢

8-Pin. 276-1995. Reg. 2 for \$.69... 14-Pin. 276-1999. Reg. 2 for \$1.19 16-Pin. 276-1998. Reg. 2 for \$1.19 28-Pin. 276-1997. Reg. \$1.19 Each 46-Pin. 276-1996. Reg. \$1.39 Each Sale 2/99¢ Sale 2/99¢ Sale 99¢ Sale 1.19

Style May Vary from Photo

Sale 9.95

Operates on the scan principle utilizing TTL logic. With repeat key, negative/positive going data valid strobe, latch outputs, shift and shift-lock capability. True/false ASCII outputs, 6 extra control keys. With all necessary parts, including TTL components. Does not include test jigs, optional features or case and hardware. See store sales persons for parts list. 277-117. Complete Pkg. ..... Sale 49.95

WHY WAIT FOR MAIL DELIVERY? IN STOCK NOW AT OUR STORE NEAR YOU!

ASCII Encoded Computer Keyboard

**OVER 5000 LOCATIONS IN NINE COUNTRIES** 

A TANDY COMPANY . FORT WORTH, TEXAS 76107

American Radio History Com-



SPRING 1977

Meathidt products are known world-wide for quality, per-iormance and VALUE. And no matter what your interest there's a kit that's just right for you. Every Heathkit prod-uct comes with a thorough step-by-step assembly manual that leaves nothing to chance, and all our kits are backed by our famous "We won't let you tell" pledge. See all the exciting cironic products YOU CAN BUILD CURSELF right here in this care to




Daluxe Timing Light with Advance Meter and Tach See page 17



New Aircraf Clock/Timer





Programmable Horse
Hessing Control See page 44

Amateur Radio Self-Learning HEAT

MAIL ORDER CATALOG "Heath" and "Heathkit" are registered (rademarks Heath

01977 Heath Company See index on page 3

> Heath Company, Dept. 10-29 Benton Harbor, Michigan 49022

# Some of the most exciting electronic kits ever to come along are is a deluxe Swept-Function Lin/Log Generator. The described in this NEW Heathkit Catalog.

NEW! AS-1348 deluxe Three-Way

Our biggest and best speaker system is designed for use with the finest stereo components! Has a massive 15" woofer for bass response all the way down to 20 Hz; dual 41/2" midrange speakers for twice the power handling at the important middle frequencies, and a three-tweeter array that maintains dispersion and stereo image throughout any listening area. The AS-1348 provides "live performance" sound levels at ALL

# audible frequencies. **NEW!** Electronic Circuits Learn-at-Home Course

The latest in our series of programmed learning courses — the Electronic Circuits Course provides an explanation of most common circuits and gives you the "hands-on" experience you need for circuit design and development. Covers amplifiers, power supplies, oscillators, pulse circuits, modulation and demodulation with emphasis on integrated circuits. Includes text material, audio records and 110 electronic parts for 18 different experiments with the optional electronic trainer.

# NEW! GR-1132 3-Band VHF/UHF **Automatic Scanning Monitor**

Listen to ALL the action - automatically! Covers any combination of 8 crystal-controlled channels in the 30-50 and 146-174 MHz VHF bands, and 450-500 MHz UHF band, for police, fire, ambulances, Amateur 2meter FM, marine, emergency vehicles, U.S. Gov't weather stations and more. Has extra-large lighted channel indicators, priority channel feature and channel lockout buttons, built-in antenna for all three bands, provision for external antenna. Built-in speaker, volume and squelch controls.

# NEW! CI-1096 Deluxe Auto Timing Light with built-in Tachometer and Advance

The fast, easy way to keep tabs on your car's engine timing and distributor advance functions for smoother operating and better fuel economy. Single, compact unit houses a timing light, advance meter and tachometer. Measures up to 60° mechanical or vacuum advance from 1500 to 4500 RPM and indicates engine speed to 4500 RPM. Bright xenon flash tube lets you set timing even in daylight. Inductive pickup snaps around #1 sparkplug wire for easy hookup.

# **NEW!** Advanced Test and Service Equipment

Three new test instruments will bring advanced service capability to any test or hobby bench. The IG-1275

IG-1273 is a voltage-controlled Lin/Log Generator, and the IG-1272 is a low-distortion audio frequency oscillator perfect for audio testing. All three offer professional performance and specifications at low

PLUS nearly 400 other superb, easy-to-build, moneysaving products. You'll find a complete line of digital electronic clocks and weather instruments, plus useful and unique items for your car, home or office.

Our learn-at-home courses are now in use by the thousands! A really effective and low-cost way to teach yourself about electronics for fun, for knowledge, or for profit. We also have a wide selection of popular books covering almost everything in electronics.

There are many more exciting products to read about too! Home convenience items like a practical freezer alarm, a touch-control light switch, intercoms and a unique programmable doorbell. Automotive instruments and accessories, marine equipment, model aircraft Radio Control gear, security systems and more. Plus our world-famous Amateur Radio equipment and test and service instruments.

These are among the nearly 400 quality, fun-to-build kits described in this new Heathkit catalog. Kits for every interest. All with the world-famous Heathkit assembly manual — a step-by-step instruction guide assembly manual — a step-by-step mistruction guide that makes kitbuilding easy and leaves nothing to chance. And all backed by our "We won't let you fail" promise. Find out about the satisfaction, savings and FUN of kitbuilding.

# Send for your FREE copy today!

HEATH chlumberger	Heath Company, Dept. 10-29 Benton Harbor, Michigan 49022
Please send me I am not on you	my FREE Heathkit Catalog. Ir mailing list.
Name_	
Address	State
Cl-632	Zip

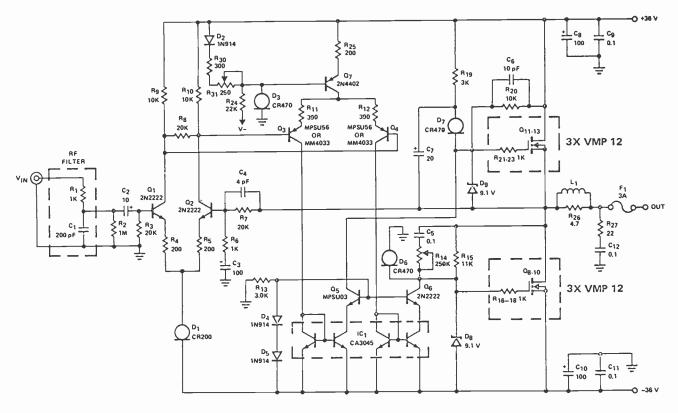


Fig. 6. 40-watt audio amplifier featuring a VMOS transistor output stage.

member the reflex circuit concept with a touch of nostalgia. Popular in the early to middle 50's, when good quality r-f transistors cost as much as fifty dollars each (pre-inflation dollars, at that!), the reflex citcuit permits a single device to amplify two different signals—r-f and audio—simultaneously.

In operation, r-f signals picked up and selected by tuned circuit *L1-C1* are applied to *Q1*, serving, initially, as an r-f amplifier. An amplified signal is developed across r-f collector load *L2* and coupled through *C3* to a detector network consisting of *D1*, *R2*, *D2* and r-f bypass *C2*. The resulting demodulated (audio) signal *also* is applied to *Q1*, now serving as an audio amplifier and developing an amplified signal across the audio collector load, *T1*'s primary winding. The RFC (*L2*) acts virtually as a short as far as audio signals are concerned. The audio signal is next coupled through gain control *R3* and dc blocking capacitor *C4* to op amp *IC1*, which serves to drive the final power output stage, Darlington connected pair *Q2-Q3*. A PM loudspeaker, shunted by *R9*, serves as the output load. Inverse feedback is provided across the power output and driver stages through *R8* to minimize distortion and optimize over-

all performance. Reflex amplifier (Q1) base bias is furnished through R1, the op amp's offset biases through R5 and R6 with, finally, the Darlington receiving its base bias directly from IC1 through current limiting resistor R7, bypassed by C6. Circuit operating power is supplied by B1, controlled by S1.

Except for the hand-wound loop antenna coil, *L1*, William has specified standard, readily available components in his design. Transistor *Q1* is a general purpose pnp device similar to Radio Shack's type RS-101, *IC1* is one section of an inexpensive type LM3900 quad op amp, *Q2* and *Q3* are hobbygrade type 2N3055 npn power transistors, and *D1* and *D2* are general-purpose diodes similar to types 1N34 or 1N60. A 2.5-mH RFC is used for *L2*, while *T2* is a small 10-k to 2-k interstage audio transformer similar to Radio Shack's No. 273-1378. Tuning capacitor *C1* is a standard 365-pF unit and all other capacitors are low-voltage disc ceramics except for *C4*, which is a 15-volt electrolytic. The fixed resistors are all one-quarter or one-half watt types. Any standard PM loud-speaker with an 8- or 16-ohm voice coil may be used as the output device. The power switch, *S1*, is a spst toggle, slide or

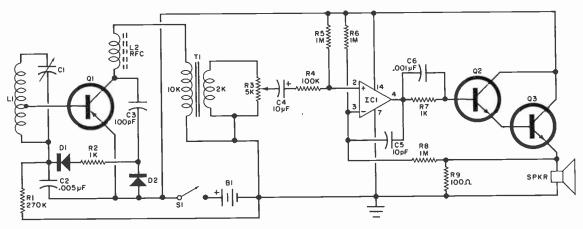


Fig. 7. Broadcast band receiver has reflex front end and IC op amp audio amplifier.

rotary type, with the power pack, *B1*, made up of six series-connected size "C" or "D" flashlight cells. William describes *L1* as a loop antenna consisting of 16 turns of #22 solid copper insulated hook-up wire tapped at 12 turns and closewound on a wooden frame measuring 10 in. high by 13 in. long by 3 in. wide.

Although neither layout nor lead dress should be critical when duplicating the circuit, good wiring practice should be followed, with signal carrying leads kept short and direct, heat sinks provided for the power transistors (Q2 and Q3), and all dc polarities observed. The reader suggests that the entire circuit, including the loudspeaker and power pack, can be assembled conveniently within the wooden frame supporting the loop antenna. Depending on Q1's individual characteristics, some experimentation with R1's value may be required for optimum performance. Some hobbyists also may wish to experiment with the number of turns on the loop antenna coil or with C1's value to obtain coverage of other radio bands. If desired, a multiple tapped coil and suitable selector switch can be provided for multi-band operation.

**Device/Product News.** Suitable for use in instruments, audio systems, controls, and similar analog applications, a new low-cost dual operational amplifier with a unity gain bandwidth over 2.5 MHz has been introduced by *Motorola Semiconductor Products, Inc.* (P.O. Box 20912, Phoenix, AZ 85036). Designated types MC4558/MC4558C, the new devices are offered in round metal cases as well as in ceramic and plastic 8-pin MiniDIP's. Internally compensated, the new op amps feature a typical large-signal voltage gain of 200 V/mV at 25°C and a CMRR of 90 dB. The two amplifiers within each package are closely matched with respect to both gain and phase, and both are protected against load short circuits.

If your requirements are for a quad rather than dual unit, you should be interested in the RC/RM4156 announced recently by *Raytheon Semiconductor* (350 Ellis St., Mountain View, CA 94040). Supplied in plastic or ceramic 14-pin DIP's, the op amps are short-circuit protected and feature a minimum unity gain bandwidth of 2.8 MHz.

The Fairchild Camera and Instrument Corp. (LSI Group, 464 Ellis St., Mountain View, CA 94042) is now offering a new dynamic bipolar 4096-bit random access memory (RAM) designed for operation on a single 5-V dc supply. Two versions of the new RAM are in production. Both are organized as 4096 × 1 bits and have a power consumption of 350 mW active, 70 mW standby, and 500 mW in page mode. The standard 93481 has a maximum access time of 120 ns with a 280-ns cycle time, and a page mode access and cycle time of 75 ns. The faster version, type 93481A, has a maximum access time of 100 ns with a 240-ns cycle time, and a page mode access and cycle time of 65 ns. Manufactured using Fairchild's Isoplanar Integrated Injection Logic process, the new RAM's are TTL compatible and are supplied in standard 16-pin ceramic DIP's.

National Semiconductor Corp. (2900 Semiconductor Drive, Santa Clara, CA 95051) has developed a new single-chip IC containing a pair of monolithic npn transistors matched to within 50  $\mu$ V of each other. Identified as type LM194, the matched pair has a noise figure so low that it is virtually immeasurable and features a minimum current gain of 500, a current-gain match of better than 2%, a CMRR of better than 120 dB, and a low drift of less than 0.1  $\mu$ V/°C. With a maximum collector-emitter voltage rating of 40 V and a maximum power dissipation of 500 mW, the LM194 is supplied in a 6-lead TO-5 style metal case.

# MIND-ABSORBING PROJECTS FOR ELECTRONIC EXPERIMENTERS AND HOBBYISTS



1977 ELECTRONIC EXPERIMENTER'S HANDBOOK

Helps you get it together with a score of build-it-yourself projects.

This latest edition includes a host of exciting construction projects for audio buffs—Audio-Controlled Detailed Power Shut Off; 9-Channel Stereo Equalizer ... For fum and games—FLIP, a CMOS Logic Game; Sound Effects with the 555 IC Timer ... for experimenter's—ESP Testing Machine; How to Make Double-Sided PC Boards; IC Digital Logic Memory Probe ... for computer/calculator enthusiasts—An Under-\$30 Scientific Calculator; Microcomputer Primer; Bits-to-Dots Computer Video. There's a host of other projects including The Executive Digital Temper Countdowner e Versatile Nickel-Cadmium Battery Charger • Shirt-Pocket Metronome • Hall Effect Magnetometer • Low-Cost Metal Locater • 3-Way Photo Flash Tripper • The 99-cent Wonder IC • High-Value Electrolytic Capacitor Meter • Guitar Sound Intensifier • IC Photo Tachometer • R-F Transistor Tester • And more! PLUS: Microcomputer product buying guide and a basic digital logic course. All with complete construction plans, parts lists and printed-circuit board patterns. Many projects are unique designs not available elsewhere. Only \$1.85!

Ziff-Davis Publishing Co.

Consumer Service Division
595 Broadway, New York, N.Y. 10012
Please send the 1977 ELECTRONIC EXPERIMENTER'S
HANDBOOK. I'm enclosing \$1.85 (\$1.50 plus 35c
for postage and handling). Outside U.S.A. \$3.00,
postpaid.
Residents of Calif., Col., Fla., III., Mich., Mo.,
N.Y. State, D.C. and Tex. add applicable sales tax
(postage and handling charges non-taxable).

address
city state zip

COMING UP IN THE JUNE

# **Popular Electronics**<sup>®</sup>

**SPECIAL FOCUS ON TEST INSTRUMENTS** 

DIGITAL IC TESTER PROJECT BUYER'S GUIDE TO SCOPES 40-MHz DIGITAL FREQUENCY COUNTER MILLIAMMETERS ON A BUDGET

POWER AND MODULATION CAPABILITY OF 40-CHANNEL CB TRANSCEIVERS

HOW TO PROGRAM CALCULATORS FOR FUN AND GAMES

BUILD A STATE-OF-THE-ART BATTERY CHARGE MONITOR



By Forrest M. Mims

# **USING LED'S AS LIGHT DETECTORS**

IGHT emitting diodes have many applications including status indication, digital readout, signal isolation, and light-beam communication. But did you know LED's can also be used as light detectors?

You can easily demonstrate the pho-

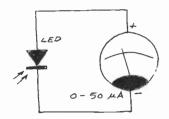


Fig. 1. Simple LED detector demonstration circuit.

tosensitivity of a LED by using the simple circuit in Fig. 1. An infrared emitting LED such as the Texas Instruments TIL32 is connected directly to the terminals of a 0–50 microampere meter. This forms a *photovoltaic* circuit, and when the LED is placed near a desklamp or other bright light source, the meter will indicate a photocurrent of at least 10 or 15 microamperes.

Though gallium-arsenide infrared emitting diodes make the best light detectors, visible emitters made from gallium arsenide phosphide, gallium phosphide, and other materials also work. For best results, use LED's with clear encapsulants. Remember that just as LED's emit a narrow spectrum of light,

they are sensitive to relatively narrow wavelength bands. Thus a green emitting diode will detect green light better than a red emitter; and infrared emitters will detect infrared far better than visible emitters.

LED's operated as detectors have several very practical applications. For example, an optoisolator can be made by mounting two infrared emitting diodes at either end of a short length of heat shrinkable tubing. The resulting op-

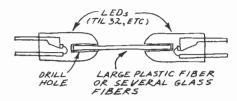


Fig. 2. LED-LED optoisolator using optical fiber coupling.

toisolator can then be used in either direction since the LED's can both emit and detect infrared.

You can also couple two epoxyencapsulated LED's with a short length of plastic or glass optical fiber. Just bore a small hole in the top of each LED, using care to avoid striking the chip or its

# Treat yourself to a new direct reading DVM today.



# DVM35

POCKET PORTABLE ANALOG REPLACEMENT 3-digit, 1% DCV Battery or AC Only \$134



# **DVM36**

LAB ACCURATE POCKET PORTABLE 3½ digit, .5% DCV Battery or AC Only \$158



# **DVM32**

BENCH & FIELD MASTER 3½ digit, .5% DCV

Only \$198

Battery or AC



# **DVM38**

"PRIME" STANDARD AT YOUR FINGERTIPS 3½ digit, .1% DCV Auto-Ranging Only \$348

# A COMPLETE LINE OF DVMs TO FILL YOUR EVERY NEED OR WANT.

You can be sure more times in more circuits, under more adverse conditions, with greater versatility, accuracy, and meter protection than any other digital multimeters on the market today; and for less money too. 10 Day Free Trial: Try any of these famous DVMs for 10 days. If the DVMs in use don't prove exactly what we say, return them to your Sencore FLPD Distributor.

SENCORE

Want more information? We would like to tell you all about the Sencore DVMs by sending you a 24-page Sencore News, a six-page brochure, and the name of your nearest Sencore Distributor today . . . simply write or circle reader's service number.

3200 Sencore Drive, Sioux Falls, SD 57107



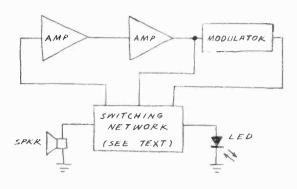


Fig. 3. Block diagram for single LED transceiver.

upper electrode wire. Then insert some clear epoxy, the fiber, and secure the fiber in place until the epoxy has cured. Figure 2 shows how two LED's are coupled together using this method.

Another possible application for a LED in the detector mode is to monitor the light intensity arriving from the sun or artificial sources at the face of a seven-segment LED display. An unused decimal-point LED could be used as the light detector for a circuit which could automatically control the brightness of the display.

The most intriguing application for

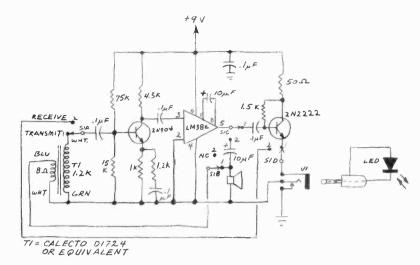


Fig. 4. Schematic diagram of a practical LED-LED transceiver.

LED's operated as detectors lies in the field of light-beam communications. One problem with light-beam communicators designed to operate through the atmosphere is optical alignment. (The *most* perplexing problem, of course, is the atmosphere itself.) Conventional light-beam communicators with separate LED transmitters and photodetector receivers must use two lens systems or complicated optics which allows both to use the same lens or lenses.

LED-LED communicators, however, need only one lens per transceiver. Then when the transmitter of one unit is aligned with the receiver of a second unit, the transmitter of the second unit is automatically aligned with the receiver of the first

**A Practical LED-LED Transceiver.** The block diagram for a basic amplitude-modulated light beam transceiver using a single infrared LED as both a



posts. Everything you need to build and test your own circuit. Used to be you'd get a circuit idea, lay out a pc board, print it, solder everything together, trouble-shoot, change your layout, try a new board, and spend absolutely too much time breadboarding. Now A P ACE All Circuit Evaluators let you breadboard in a fraction of the time. Make your changes immediately. Keep full leads on your components. Avoid the heat damage possible with repeated soldering and de-soldering. A P made the first modern solderless breadboard, and we still make them best.

Pick an ACE for Faster and Easier solderless circuit building and testing.

Send for our complete A P catalog, The Faster and Easier Book.

Part No.	ACE Model No.	Tie Points	DIP Capacity	No. Buses.	No. Posts	Board Size (inches)	Price Each
923333	200-K (kit)	728	8 (16's)	2	2	4-9/16x5-9/16	\$18.95
923332	208 (assem.)	872	8 (16's)	8	2	4-9/16x5-9/16	28.95
923334	201-K (kit)	1032	12 (14's)	2	2	4-9/16x7	24.95
923331	212 (assem.)	1224	12 (14's)	8	2	4-9/16x7	34.95
923326	218 (assem.)	1760	18 (14's)	10	2	6-1/2x7-1/8	46.95
923325	227 (assem.)	2712	27 (14's)	28	4	8x9-1/4	59.95
923324	236 (assem.)	3648	36 (14's)	36	4	10-1/4x9-1/4	79.95

Order from your A P distributor today. Our distributor list is growing daily. For the name of the distributor nearest you call Toll-Free 800-321-9668.

# AP PRODUCTS INCORPORATED

Box 110 Painesville, OH 44077 (216) 354-2101 TWX: 810-425-2250



source and a detector is illustrated in Fig. 3. The circuit consists of a preamplifier, amplifier, LED driver and a switching network to switch the LED from the input of the preamplifier (receive mode) to the output of the driver (transmit mode). Several years ago I described a LED-LED communicator patterned upon this basic design in POPULAR ELECTRONICS ("Communicate Over Light Beams with the First Single-LED Transceiver," March 1974, p. 66). While this transceiver worked quite well, it used a relatively large audio amplifier module.

Figure 4 is the circuit diagram for a more up-to-date LED-LED transceiver made with an LM386 audio amplifier IC. Thanks to the LM386, the new circuit is much smaller and somewhat simpler than the original version. Also, the new circuit incorporates a simplified one-transistor modulator, a single 8-ohm speaker which doubles as a microphone, and a 9-volt battery.

I have assembled a working version of the circuit in Fig. 4 and installed it in a miniature bakelite cabinet measuring 3-1/4" x 2-1/8" x 1-1/8" (8.26 x 5.4 x 2.86 cm). There isn't enough room here to include all the construction details, but here are a few assembly tips: Use a perforated board measuring 2" x 1-15/16" (5.08 x 4.92 cm) to leave room for the 9volt battery. Remove the upper two corners of the board to make room for the cabinet's cover screws. A 2" speaker fits perfectly in the space between battery and the upper end of the cabinet. All the components except the LED can be installed in a circle on the circuit board around the base of the speaker. The 4pdt switch fits between the upper two cover screw receptacles. Because of the limited space, the switch handle will have to emerge from the side of the cabinet opposite the front of the speaker.

Use a miniature phone jack to connect the LED to the circuit. Besides providing an automatic on-off switch, this will allow you to experiment with various kinds of LED's. It will also let you place the LED some distance from the circuit and simplify experimentation with different lenses

I've used the transceiver in Fig. 4 for communications through the atmosphere and a fiber optic cable. Results with a 10-meter (32.8') length of glass fiber with an attenuation of a few hundred dB per kilometer were excellent. This cable should soon be available from some of the firms which specialize in experimenters' electronics components. Until then, you can try high-loss plastic fibers or stick to the atmosphere.

# Hobby Scene

By John McVeigh

#### SUPPRESSING BLOWER HASH

Q. I built the CB converter described in the October issue and have installed it in a 1976 Plymouth Fury. However, the blower fan motor (for air conditioning, heating, and defrosting) creates so much static that it is impossible to operate it and the converter simultaneously. I do not have this problem when I use the AM/FM radio "straight through." Can you suggest a filter that will suppress this interference?—W. B. Grandjean, Baton Rouge, LA.

**A.** I recommend the installation of 0.25-μF coaxial capacitors across the terminals of each blower motor. The capacitor will act as a short circuit to the r-f hash generated by the sparking at the motor brushes, but will not affect the system from a dc point of view. The capacitors can be obtained from most auto supply houses, and can also be used to silence noisy gauges and sender units. Be sure that the case of the converter and the shield of the antenna lead-in are well grounded.

# **FM STATION LISTINGS**

Q. I would like to obtain a listing of FM radio stations. Do you know where I could get one?—Mrs. Don Ginest, Lakin, KS.

**A.** As I recall, a very comprehensive list of FM broadcasters is offered by the Worldwide TV-FM DX Assoc., Box 163, Deerfield, IL 60015. Also, there's a listing in *North American Radio-TV Station Guide*, by Vane A. Jones, published by Howard W. Sams & Co.

# **NIXIE INTERFACE**

Q. How can I trigger 170-volt Nixie tubes with the 12-to-14-volt "digit enable" pulse from a 5313 clock chip?—LeRoy Lee, Altus, OK.

**A.** I think the most inexpensive way to do this is to have the digit enable pulses turn on high-voltage npn switching transistors. These in turn would apply the

high voltage to the individual tubes. A suitable transistor is the Motorola HEP S0027. It has a collector-to-emitter breakdown voltage rating of 300 volts, maximum collector current of 500 mA, and a typical cut-off frequency of 50 MHz. However, if you go this route, be sure to include current limiting resistors at the base and collector of each transistor. Of course, some chips provide BCD outputs which can be decoded by suitable IC decoder/drivers. For example, the 7441 is specifically designed for use with Nixies.

# TTL VS. CMOS

Q. The circuit for the "Westminster Chime" clock (November 1976) uses CMOS IC's. Is it possible to use TTL IC's in place of them, or a mixture of the two?—Murray Voakes, Essex, Ontario.

A. Although similar CMOS and TTL gates and sequential logic circuits perform the same functions—a CMOS 2input NAND gate is logically equivalent to a TTL 2-input NAND-there are differences in input and output impedances, drive capabilities, operating voltages, etc. The great advantage of TTL over CMOS is operating speed. However, CMOS has it all over TTL in the areas of power consumption at slow speeds and noise immunity when higher operating voltages are used. In this application, switching speeds are low enough to allow CMOS to run significantly cooler than TTL. This means that a smaller power supply can be used. In fact, CMOS is becoming so popular that several manufacturers are offering MOS devices that have the same pinouts as the 7400 TTL series. This allows one to convert from TTL to CMOS with a minimum of pc board modifications. So I really don't see going TTL or hybrid in this circuit. Surplus CMOS is inexpensive, an all-CMOS design requires no level interfacing, and power supply demands are greatly reduced. As a final note, many CMOS devices are now zener diode "clamped" and won't self-destruct when you touch them!

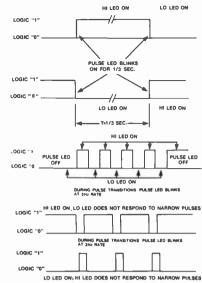
Logic Probe 1 is a compact, enormously versatile design, test and trouble-shooting tool for all types of digital applications. By simply connecting the clip leads to the circuit's power supply, setting a switch to the proper logic family and touching the probe tip to the node under test, you get an instant picture of circuit conditions.

LP-1's unique circuitry—which combines the functions of level detector, pulse detector, pulse stretcher and memory—makes one-shot, low-rep-rate, narrow pulses—nearly impossible to see, even with a fast scope—easily detectable and visible. HI LED indicates logic "1", LO LED, logic "0", and all pulse transitions—positive and negative as narrow as 50 nanoseconds—are stretched to 1/2 second and displayed on the PULSE LED.

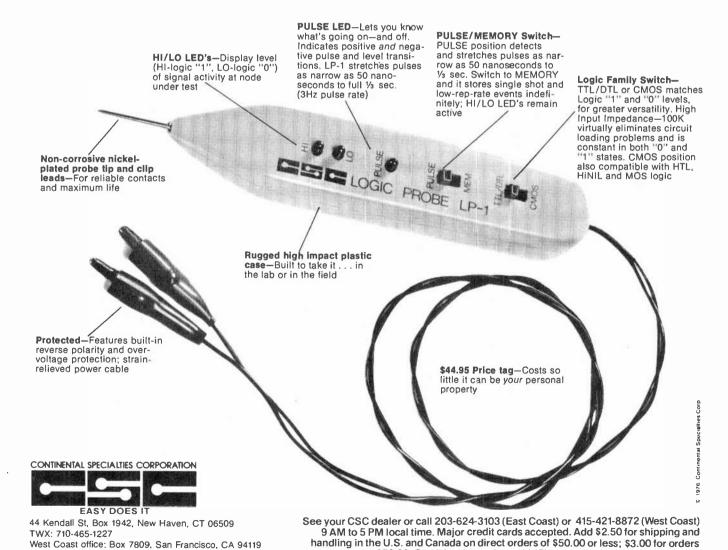
By setting the PULSE/MEMORY switch to MEMORY, single-shot events as well as low-rep-rate events can be stored indefinitely.

While high-frequency (5-10MHz) signals cause the "pulse" LED to blink at a 3Hz rate, there is an additional indication with unsymmetrical pulses: with duty cycles of less than 30%, the LO LED will light, while duty cycles over 70% will light the HI LED.

In all modes, high input impedance (100K) virtually eliminates loading problems, and impedance is constant for all states. LP-1 also features over-voltage and reverse-polarity protection. Housed in a rugged, high-impact plastic case with strain-relieved power cables, it's built to provide reliable day-in, day-out service for years to come.



# CSC'S MULTI-FAMILY LOGIC PROBE 1. AT \$44.95, IT DIGS UP A LOT OF INFORMATION WITHOUT BURYING YOUR BUDGET.



MAY 1977

TWX: 910-372-7992; Canada: Len Finkler Ltd., Ontario; Mexico: Elpro, S.A., Mexico City, 5-23-30-04

CIRCLE NO. 13 ON FREE INFORMATION CARD

over \$50.00. On all foreign orders add 15% to cover shipping and handling.



# **KENWOOD MODEL TS-820 TRANSCEIVER**

All-band hf transceiver has operating versatility and built-in speech processor.



LTHOUGH Kenwood's new Model TS-820 160 - through - 10 - Meter SSB/CW amateur transceiver physically resembles its popular Model TS-520, the two are very different in terms of circuit design and built-in features. Also, the TS-820 can accommodate an optional digital frequency readout, whereas the TS-520 cannot. Other new features (discussed later) clearly make the new transceiver Kenwood's "top of the line."

The transceiver is housed in a rugged, gray-finished cabinet that measures 13-3/16" D × 131/8" W × 6" H (33.5 × 33.3 × 15.3 cm). A versatile (110- or 220-V, 50- or 60-Hz) ac power supply is built-in, as well as a small loudspeaker. A handle on the right side of the cabinet provides a means for carrying the 35.2lb (16-kg) transceiver. The basic TS-820 transceiver is priced at \$830. The optional DG-1 digital frequency readout, which mounts inside the TS-820's cabinet and can be added at any time, is \$170. Other options include the CS-820-20 500-Hz CW crystal filter (\$45), the DS-1A dc/dc converter for mobile use (\$59), and the VFO-820 external vfo (\$139).

**General Description.** The transceiver circuitry is solid state, except for a 12BY7A driver and two S-2001A (a pinfor-pin 6146B equivalent) final amplifier tubes. The usual complement of transmitter and receiver tuning controls is provided. The multi-function, switch-controlled meter indicates final amplifier

plate current or voltage, relative r-f output, alc circuit operation, compression level from the built-in r-f speech processor, and S units.

When the MODE switch is set to TUN or FSK, power input to the finals is automatically reduced so that the tubes' rated plate dissipation is not exceeded. The r-f speech processor is activated by pulling out the COMP LEVEL/PROC control. The amount of the compression (indicated on the meter) is adjusted by rotating this control.

The transmitter pi network and transceiver preselector controls are grouped together. The PLATE tuning control uses a vernier for easy adjustment. The LOAD control is concentric with a FIX CH switch that selects any one of four crystal-controlled channels in the FIX mode (crystals optional).

The center-detented IF SHIFT control is concentrically paired with the receiver incremental tuning (RIT) control, the latter activated by a pushbutton. The CW CAR level and SSB MIC gain controls are also paired, as are the RF GAIN and AF GAIN controls. An RF ATT push-button switch inserts a 20-dB attenuator at the receiver's antenna input to combat overload and desensitization by strong local signals.

The BAND switch has positions for all amateur bands between 1.8 and 29.7 MHz, as well as JJY/wwv (reception only) on the 15-to-15.5-MHz band. The 10-Meter band is covered in four 500-kHz segments. (There is also a position on the BAND switch labelled AUX, which

apparently can be used for operations outside the regular ham bands, although the manual does not mention it.)

The FUNCTION switch is normally left in the vFo position to allow the internal vfo to control the transceive frequency. When set to FIX, both frequencies are controlled by internal crystal oscillators, with up to four frequencies selectable by the FIX CH switch. The VFO:R position uses the internal vfo to control the receiver's frequency, while the FIX:R position puts the receiver under crystal control and the transmitter under vfo control. When either the transmitter or the receiver is on vfo control, the FIX and RMT positions are used with the AUX crystalcontrolled channels of the remote vfo to zerobeat the vfo to channel frequency.

A separate HEATER switch is provided to shut off the tube heaters when the transceiver is used for reception only. All VOX controls are mounted on the front panel for ready access. Because the VOX circuit controls the changeover relay on CW (semi-break-in) as well as SSB, it is most convenient to have the DELAY control up front for easy adjustment as conditions warrant.

The large tuning knob operates two circular dial scales, one calibrated at 1-kHz intervals (numbered every 10 kHz), and the other calibrated at 50-kHz intervals and numbered from 0 to 500 every 100 kHz. The dial index can be moved to calibrate the scale against the 25-kHz marker oscillator or WWV. The dial setup uses Kenwood's "mono-scale" kilohertz dial system which fits the full 500-kHz tuning range on a single small dial with 1-kHz calibration intervals. The scale is rotated 10 turns for edge-to-edge coverage of each band segment.

When the optional digital frequency display is installed, as it was on our test model, the fluorescent readout appears in a window above the mechanical dial scales. Above the numeric display are four LED's that indicate when the ATT (attenuator) is on and when FIX, VFO, and RIT functions are active.

A button labelled DH (display hold) permits the numeric display to be "frozen" to store a frequency for quick retuning. When the display is frozen, you can tune about using the mechanical dial. To return to the original frequency, you simply note the counter display, release the DH button, and tune until that number again appears in the display.

The single-conversion receiver has an 8830-kHz i-f. A phase-locked-loop (PLL) circuit gives the benefits of both single and multiple conversion with few of the disadvantages of either. The local oscil-

**POPULAR ELECTRONICS** 

lator consists of 11 separate band-switch-selected voltage-controlled oscillators or vco's (one for each band). These oscillators employ varactor diodes. The output of the vco is heterodyned with a crystal oscillator to produce a frequency between 3.33 and 3.83 MHz. The heterodyne oscillator also consists of 11 separate oscillators. The 3.33-to-3.83-MHz signal is then heterodyned with the output of a crystal-controlled carrier oscillator operating near 8830 kHz to generate an output between 5.0 and 5.5 MHz.

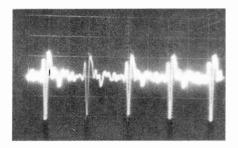
Tuning is by a conventional 5.0-to-5.5-MHz, highly stable and linear Clapp vfo. The vfo's output is compared with a down-converted vco signal by a phase comparator whose output trims the output frequency of the vco. Thus, the vco is phase locked to the 5.0-to-5.5-MHz tunable oscillator to effectively transfer the linearity and stability of the latter to the 10.5-to-39-MHz local oscillator. A phase-lock sensor disables the vco if PLL action fails, preventing off-frequency operation.

There are two separate carrier oscillators. One, controlled by two switchable crystals, operates on SSB transceive and on CW receive. The other functions in the transmit FSK and CW modes, when the receive and transmit frequencies are slightly separated.


A very useful feature is the IF SHIFT, which allows the i-f passband to be moved approximately ±1.7 kHz without affecting the pitch of the received signal. The IF SHIFT electronically varies the frequency of the carrier oscillator in the PLL system. This causes the vco to move exactly as much as the carrier frequency, resulting in no net change in the relationship between the signal and oscillator frequencies. Because the filter is fixed, the signal is moved through the filter passband.

The built-in r-f speech processor provides up to 50 dB of compression. Here's how it works. The audio input signal is applied to a balanced modulator operating at 455 kHz and is then passed through a filter to remove one sideband. The remaining sideband is compressed—not limited—by an agc amplifier. It is further filtered to remove distortion products beyond the desired modulation passband, down-converted to audio, and finally applied to the main balanced modulator of the transmitter.

Some 10 dB of r-f negative feedback is used in the driver and output stages to reduce odd-order IM products by 6 to 10 dB. This makes the signal unusually clean and free from splatter that could



10-Wavg. output with sustained "Ahhh" driving transmitter.



Average power increased to 40 W with 20 dB of compression.

interfere with QSO's on nearby frequencies. Alc is also used to prevent driving the output tubes into nonlinearity.

The transceiver has a built-in SSB receiver that is always tuned to the transmitter frequency so the operator can monitor his transmitted signal. R-f is sampled just before the driver stage, heterodyned down to audio by a product detector, and injected into the receiver's audio amplifier when the MONITOR switch is on. This is a good way to determine the effects of the r-f processor and to determine how much background noise is increased when compression is introduced.

The optional digital frequency display module counts the frequency to the nearest 10 Hz, then rounds off and displays the operating frequency to the nearest 100 Hz. Accuracy of the display is guaranteed to be 1 ppm/month.

Transmitter Tests. On 80 Meters, a two-tone test resulted in 200 W PEP input to the final amplifiers. PEP output into a 50-ohm dummy load was 115 to 120 W. Key-down CW input power measured 165 W, and CW output 100 to 110 W. On SSB, carrier suppression varied from 53 dB (LSB) to 58 dB (USB). The unwanted sideband was 60 dB down when a 1000-Hz modulating signal was applied. Distortion products measured as follows: third order -32 to -34 dB referenced to the two tones, -38 to -40 dB referenced to PEP; fifth order -56 dB referenced to the two tones, -62 dB

referenced to PEP. An audio input of 1 mV at 1000 Hz was sufficient to fully modulate the transmitter on the 7-MHz band.

The r-f speech processor produced some interesting results. A sustained "Ahhh" driving the transmitter to full PEP yielded an average power output of 10 W when no compression was applied. With 20 dB of compression (as indicated on the transceiver's meter), the average power output increased to 40 W. Peak power remained at the same level with or without compression. This translates to a 6-dB increase in "talk power," equivalent to an increase of one "ideal" S unit at the receiving end. This increase is nearly equivalent to switching in a 1000- or 1200-W PEP linear.

Of course, the processor (like all processors) introduced some a-f distortion and degraded the unwanted sideband suppression. At a modulating frequency of 1000 Hz, and at 10 dB of compression, the second harmonic of the modulating frequency was 30 dB down-equivalent to 3.2% of distortion. Unwanted sideband suppression measured 50 dB. At 750 Hz, the second harmonic measured -28 dB (4% distortion) when 10 dB of compression was introduced. The third harmonic (2250 Hz) was 20 dB down (10% distortion), and unwanted sideband suppression measured 30 dB. When a 500-Hz tone was used to modulate the transceiver, the unwanted sideband suppression improved to -35 dB. Finally, when a 400-Hz modulating tone was applied. the second harmonic measured -40 dB (1% distortion) at 10 dB of compression. The third harmonic was 10 dB down (32% distortion), and the unwanted sideband suppression measured 25 dB.

Alc action was very good. Flat-topping simply did not appear, even at maximum alc. Audio response measured (at the 6-dB points) 325-2800 Hz (USB) and 240-2700 Hz (LSB). When the speech processor was used, the response was slightly altered. Maximum VOX release time was approximately one second. When the release was shortened to allow semi-break-in CW keying, no shortened first dot or dash occurred. That is the exception, rather than the rule, among today's amateur rigs!

To check the transceiver's frequency stability (rated at better than 100 Hz/hour after a one-hour warmup and less than 1000 Hz of drift in the first hour after a one-minute warmup), the transceiver was attached to a dummy load and placed in the TUNE mode at 7 MHz, yielding an r-f power output of about 15

Frequency (MHz)	(μ <b>V</b> )	itivity for 10 S+N)/N	Image Rejection (dB)	I-f Signal Rejection (dB)	Band-to-Band Gain* (dB)
	SSB	CW			
1.8	0.1	0.05	96	100	0
3.5	0.1	0.063	92	90	-3
7	0.08	0.05	86	96	0
14	0.1	0.056	70	92	-3.5
21	0.1	0.063	66	96	-3
28	0.1	0.063	68	96	-1
					(+1 dB on 29.5-MHz segment)

\*Overall gain—not affecting sensitivity—determined by comparing audio output on each band, referenced to 1.8 and 7 MHz, produced by a given input signal. Variations in band-to-band gain occur below the agc threshold and have no effect above it.

W. The frequency of this output signal was measured by coupling a frequency counter to the dummy load. After a brief stabilization period (much less than the allowable hour), the drift averaged about 96 Hz/hour for the next few hours. The final transmitter test we performed was the measurement of r-f harmonics at the antenna output jack. They were consistently 40 dB below the fundamental.

Receiver Tests. Results of our measurements of sensitivity, image rejection, i-f signal rejection, and difference in band-to-band gain appear in the Table. Note that sensitivity measurements at these very low signal levels are usually accurate to within ±3 dB. However, even within this margin, the TS-820's receiver tested extremely "hot." A 50-µV signal (nominal) was required for an S9 meter reading; a 1-μV signal produced an S2.5 reading. Inserting the r-f attenuator in the input line (by means of the front panel pushbutton) dropped signal levels 20 dB. The receiver incremental tuning varied the receive frequency ± 3000 Hz. Unwanted sideband rejection measured 60 dB at 1000 Hz and 50 dB at 500 Hz.

No crossover birdies were found when signals below 10,000 µV were applied to the input. Internal spurious signals measured 0.2 µV (equivalent) at 21.200 MHz and less than 0.1 μV (equivalent) at 2 and 21 MHz. Two  $320-\mu V$  signals (-57 dBm, or 70 dB above the SSB sensitivity) spaced 25 kHz apart created third-order IM (intermodulation) products equivalent to the rated sensitivity (0.1 µV for 10 dB (S+N)/N). An undesired 32,000- $\mu$ V (-17 dBm) signal 110 dB above a 0.1-µV desired signal desensitized the receiver by depressing the desired signal 1 dB. The receiver section was very resistant to blocking (overload). No loss of output level or increase in distortion was detected when input signals of up to  $100,000 \,\mu\text{V}$  (-7 dBm) were applied.

When the r-f input signal varied from 0.1 to 1  $\mu$ V (a 20-dB change), the audio output rose 18 dB. When the input signal was raised from 1  $\mu$ V to 10  $\mu$ V, the agc came into play and the audio output rose only 1 dB. A 100-dB change in r-f (from 1 to 100,000  $\mu$ V) caused the audio output to increase only 2 dB. Release time from an S9 signal level to full recovery was approximately 0.75 second when the agc switch was in the FAST position and 4.5 seconds in the SLOW mode.

Nominal overall response—which included the i-f passband and audio responses-measured as follows: 400 to 2150 Hz at -6 dB, 200 to 3525 Hz at -60 dB (USB); 275 to 1850 Hz at -6 dB, 75 to 3300 Hz at -60 dB (LSB); 700 to 1250 Hz at -6 dB, 335 to 1685 Hz at -60 dB (CW). These measurements were made below the agc threshhold. The differences between USB and LSB are easily explained by the fact that the frequency of the carrier oscillator feeding the balanced modulator is deliberately shifted for proper generation of USB and LSB signals. It is the change of the relationship between the skirts of the fixed crystal filter and this carrier oscillator that causes different overall responses in the USB and LSB modes. However, in both modes the unwanted sideband suppression was 60 dB at 1000 Hz and 50 dB at 500 Hz.

The transceiver produced 1.5 W of audio output into 8 ohms. A 1000-Hz sine wave was used for this test, and at the start of clipping total harmonic distortion was less than 2%.

In our final receiver test, we applied a pulse train composed of 0.0005-µs-wide pulses at a 60-Hz rate. This pulse train

(at 100 dB above 1  $\mu$ V/MHz bandwidth) completely obliterated a 3- $\mu$ V input signal. A 10- $\mu$ V signal was depressed by at least 10 dB due to agc capture by the noise pulses. However, when the TS-820's noise blanker was activated, normal agc action was restored and undisturbed copy of even 0.1- $\mu$ V signals became possible! But the blanker had no effect on low-level pulses (less than 50 dB above 1  $\mu$ V/MHz bandwidth).

**On The Air.** With few exceptions, we confined our on-the-air testing to the 7-MHz band. Operation was equally divided between SSB and CW. During the weeks we operated this transceiver, we never felt the need to use our linear.

It seemed as natural to scan the bands with the digital numeric frequency display as it was to observe the position of a dial scale against an index line. Let us assure anyone who is not ready to make the added investment in the digital display that the mechanical dial is accurate to within about 100 Hz of the digital display.

We were pleased to note that the transceiver can be tuned with its own meter, and modulated within the maximum limits defined by its alc meter scale without compromising performance. The front-panel VOX controls proved to be rock stable. On CW, the delay could be set so that the transmitter would drop out between characters below 20 wpm and between words at higher speeds. This is not really QSK (full break-in keying), but it's pretty close! Both the keying and modulation received numerous unsolicited compliments from stations contacted. Only rarely useful on SSB, the IF SHIFT proved to be valuable on CW. It let us move QRM off the skirts of the 500-Hz filter to the point of inaudibility, without changing the pitch of the desired signal.

During our tests, an idling truck blanketed us with ignition noise at S9. Switching in the noise blanker effectively eliminated—not just reduced—the interference! This was a most impressive demonstration, which left us regretting that the blanker could not dispose of types of noise other than impulse noise.

In actual QSO's, we verified that the r-f speech processor gave a one to two S-unit improvement in signal strength. However, the processor does cause some signal distortion. Thus, the processor should be used (and is intended for use) only under conditions that warrant it. Under strong-signal conditions, all speech processors impair intelligibility to some degree. On the other

hand, when the going gets tough, a good processor like the one in this transceiver can make the difference between contact and no contact.

No sound at all could be heard from the transceiver's cooling fan. The "silent" fan's cooling effectiveness was undeniable, however. After almost two hours of either SSB or CW operation, the cabinet was cool to the touch everywhere except directly above the final tubes, where it was faintly warm.

The TS-820 is certainly a full-feature all-band ham transceiver. The only gripe we do have concerns the top-facing speaker, which managed to lose much

of its meager output in our acoustically treated ceiling. For fixed-station operation, the owner would do well to connect an external speaker to the rear-panel output jack.

In sum, the TS-820's versatility and fine performance and the obvious top craftsmanship that has been spent on its design will fill any ham with pride of ownership. If we had to pick the most attractive feature among so many admirable ones, it would be the "digital hold." With this "memory" function, we'll never again fail to return exactly to a QSO frequency after a brief listen off-channel.

CIRCLE NO. 103 ON FREE INFORMATION CARD

# **MURA MODEL PRX-100 "PRM" CB MICROPHONE**

Peak-redistribution modulation effectively increases signal power.



HE MURA PRM microphone contains a conditioning system that redistributes the asymmetrical sharp-peak portions of speech to make the signal more symmetrical. At the same time, it also holds down the peaks to allow the lower-energy components of the signal to be effectively higher in energy than would be possible with a "straight" microphone. This peak-redistribution modulation (PRM) is accomplished electronically by delaying the large sharp-peak components of the signal for minute amounts of time in relation to the lowerenergy signals before passing them on to the transmitter's modulator. The result can be an effective average modulated signal without adverse distortion.

One of the new PRM microphones for CB use is the push-to-talk Model PRX-100. It has a gain control for setting up the optimum output level for any particular CB transmitter according to the operator's voice amplitude. (The microphone cannot be used with certain CB transceivers on the market. These are

detailed by manufacturer and model on the card on which the microphone is packaged.) Operating impedance is 0 to 2500 ohms. Power for the microphone system is obtained from an internal 9volt battery. Price is \$39.95.

Test Results. We checked the Model PRX-100 with the aid of a dual-trace oscilloscope to observe simultaneously the output of the transducer cartridge and the conditioned output signal from the PRM circuit. Asymmetry at the cartridge was demonstrated with the maximum sharp-peak excursions in the positive direction. The conditioned output still produced some asymmetry, but in the opposite direction and to a lesser degree. However, the peak ratios, compared to the in-between lower-energy components, were reduced sufficiently to permit an overall higher average output level which potentially increased the average power of the modulated signal.

We also made comparisons with other microphones and with different voices. We noted that less improvement was obtained when compared to the output of the poorer-quality microphones than was the case with better units. (Lowerquality, less-expensive microphones usually exhibit their best symmetry, with lower positive/negative-peak ratios.) It should be noted that the advantages gained by using a PRM microphone apply mostly to limited-level amplifying or modulating systems in which operation is below the overload or clipping level. Systems that employ clippers or some form of automatic modulation control (amc) generally tend toward symmetry and higher average signal levels.

# The "Click and Pop" machine

only by



Ever since the invention of the recorded disc annoying "clicks" and "pops" caused by scratches, static and imperfections have consistently disturbed the listening pleasure of music lovers.

Now, SAE introduces the unique model 5000, an Impulse Noise Reduction System which eliminates those unwanted sounds with no adverse effect on the quality of the recorded material.

This breakthrough in electronic circuitry is so demonstrably effective that the SAE 5000 is destined to become an essential part of any sound system.

The SAE 5000 is compact and sleek, built to SAE's exacting standards, and ready to enhance the performance of any system, from the standard receiver/turntable combination, to the most sophisticated audiophile components.

SAE is proud to add the 5000 to their broad line of Components for the Connoisseur.

Scientific Audio Electronics, Inc. P.O. Box 60271, Terminal Annex Los Angeles, Cal. 90060	
Please send more information on 5000.	the
Name	_
Address	_
City	
StateZip	-577
CIRCLE NO. 53 ON FREE INFORMATION CARD	

**MAY 1977** 

# Empire's Blueprint For Better Listening

No matter what system you own, a new Empire phono cartridge is certain to improve its performance.

The advantages of Empire are threefold.

One, your records will last longer. Unlike other magnetic cartridges, Empire's moving iron design allows our diamond stylus to float free of its magnets and coils. This imposes much less weight on the record surface and insures longer record life.

Two, you get better separation. The small, hollow iron armature we use allows for a tighter fit in its positioning among the poles. So, even the most minute movement is accurately reproduced to give you the space and depth of the original recording.

Three, Empire uses 4 poles, 4 coils, and 3 magnets (more than any other cartridge) for better balance and hum rejection.

The end result is great listening. Audition one for yourself or write for our free brochure, "How To Get The Most Out Of Your Records." After you compare our performance specifications we think you'll agree that, for the money, you can't do better than Empire.

EVPISE
Already your system sounds better.

Empire Scientific Corp.

Empire Scientific Corp. Garden City, New York 11530 The polarity and characteristics of the existing microphone, as well as the frequency response or phase shifts in the modulating system, play an important role as to whether or not any significant improvement can be obtained with the use of a PRM microphone with a given degree of maximum modulation.

We noted that the low-frequency response of the microphone was somewhat less than usual. This resulted in a slightly crisper signal for better intelligence under adverse conditions.

**User Comment.** In many situations, with the gain control of the microphone set at maximum, the output level can be high enough to severely overload the modulator. This can produce heavy clipping or overmodulation, the latter beyond the signal-handling capabilities


of an amc system. Although the use of the microphone can make a signal sound somewhat louder, it may possibly do so at the price of high distortion and excessive adjacent-channel splatter. Therefore, caution should be taken in setting the microphone's gain. This is best done while observing the modulated r-f waveform on an oscilloscope and setting the level control so that the signal does not cause excessive or distorted modulation.

Whether or not a change to this type of microphone will be of benefit in any particular case can be determined by listening to the CB signal under maximum-modulation conditions. (The Model PRX-100 is rated to deliver up to a 4-dB increase in average modulated power, which we confirmed.)

CIRCLE NO. 104 ON FREE INFORMATION CARD

# **B&K PRECISION MODEL 1471B OSCILLOSCOPE**

Has dual-trace and trigger functions desirable in testing modern circuits.



GOOD general-purpose oscillo-A scope for servicing and electronics experimenting should have a linear triggered sweep with a broad selection of sweep rates and triggering sources. It should also have two independent traces to permit observation of both the input and output signals of a circuit under test. Moreover, its vertical amplifiers should have sufficient bandwidth and sensitivity to enable the user to work with high-frequency signals with very low and very high amplitudes. The vertical amplifiers should be dc coupled to permit the scope to double as a voltmeter, and both amplifiers should have identical characteristics to permit the instrument to be used for a vector display. Finally, if the scope is to be used in TV servicing, it should have provisions for frame and line sweeps to serve as a vectorscope for chroma alignment.

All of these characteristics can be found in B&K Precision's Model 1471B dual-trace oscilloscope.

The scope measures 16"D  $\times$  9.6"W  $\times$ 

7.7"H (40.4  $\times$  24.5  $\times$  19.6 cm) and weighs 18 lb (8.2 kg). Price is \$495.

**General Details.** Each of the vertical amplifiers in this dual-trace solid-state oscilloscope has a bandwidth that goes from dc to at least 10 MHz, risetime of 35 ns, 3% or less overshoot and ringing with a 100-kHz square-wave input, and 1 megohm paralleled by 22 pF input resistance. The deflection factor of the vertical amplifiers is from 0.01 volt/cm to 20 volts/cm in 11 calibrated ranges, fully variable between range settings.

Either amplifier (trace) can be selected separately, or the scope can be operated in the dual-trace (simultaneous display of both channels) mode. In the dual-trace mode, the traces are chopped at a 200-kHz rate at all sweep rates up to 1 ms/cm, while alternate-trace operation is automatically switched in for all faster sweep rates. Channel separation in the dual-trace mode is better than 60 dB at 1000 Hz.

The sweep circuit shared by both

channels can be automatically triggered without an input signal to the scope. The sweep range is from 1  $\mu s/cm$  to 0.5 s/cm, with full variability between ranges. In addition, the sweep can be magnified 5×, yielding a maximum sweep speed of 0.2 s/cm. There is less than 3% (typical) horizontal linearity distortion.

The switch-selectable sweep triggering can be either internal or external and from the channel in use. (Channel A is selected in the dual-trace mode.) At almost all levels, either the positive or the negative slope of the input signal can be selected to initiate the triggering. Alternatively, the triggering can be automatic. The sweep can be triggered from 20 Hz to better than 10 MHz in the internal mode (1-cm deflection on the CRT's graticule) or dc to 10 MHz from an external trigger signal. A built-in sync separator is provided to permit observation with high stability of any portion of a complex TV waveform.

The horizontal amplifier can be accessed through the channel-B connector on the front panel of the scope and is selected by one position on the sweep speed control when the instrument is in the vectorscope mode. The horizontal amplifier then has a deflection factor of from 0.01 volt/cm to 20 volts/cm, which is the same as that of the vertical amplifier, and a frequency response from dc to 1 MHz.

Intensity modulation on the Z axis is available via a TTL-compatible connector on the rear panel of the scope. A logic low increases trace brightness, while a logic high decreases the brightness. The input resistance to the Z axis is 10,000 ohms.

The scope features a 5" (12.7-cm) flat-screen CRT. Over the face of the CRT is an 8  $\times$  10 cm blue-colored engraved graticule. The bezel that holds the graticule in place can be removed easily to allow insertion of the vector overlay needed for color TV alignment. A 1-volt p-p square-wave source permits checking and calibration of the vertical amplifiers without having to use external sources.

**User Comment.** The Model 1471B oscilloscope is an excellent general-purpose instrument. Calibration was originally performed with a very accurate external voltage source. After operating the scope for six hours a day over a period of two weeks, we again calibrated the scope and found it to be still "on the head."

During our in-service tests, we deter-

mined that the scope's sync holds up under even very-low-level and relatively high-frequency signals. The trace was steady, and we experienced no trace break-up in the chop mode. The light blue color of the graticule was very easy on the eyes and permitted relatively long term waveform observation without causing optical fatigue.

All controls on the scope are clearly identified, the knobs are shaped and sized for comfortable user "feel," and the controls have positive, smooth action. The combination tilt stand/carrying

handle features a solid locking mechanism in both the carry and tilt positions.

During our tests, we used a pair of optional No. PR-31 combination 10:1/direct probes (\$25) that proved to be excellent for general-purpose work. They feature miniature spring-loaded clip-tips that enable use in circuits where terminals are very tightly spaced.

If you need fast risetime, extended bandwidth, critical circuit timing, and accurate and stable waveform viewing, the Model 1417B is an excellent choice.

CIRCLE NO. 105 ON FREE INFORMATION CARD

# An exciting, new magazine!

# Personal Computing

If you don't have your own computer by now, chances are there's one in your immediate future. Personal computers are now being sold at about the price of home stereo systems. Experts project that 1,000,000 personal systems will be up and running by 1980.

PERSONAL COMPUTING will serve as your guide into this exciting new technology. We'll provide you with all the up-to-date information on new computer products, computer clubs, computer stores, and important personal computing events. In addition, each issue contains easy-to-follow, nontechnical articles on computer programming and computer jargon. These articles illustrate how you can use personal computers at home, school, and work.

# Get your FREE issue now

Fill out the subscription form below, and we'll send you a complimentary copy. If you don't agree that Personal Computing is everything we say it is, simply write "Cancel" on the invoice and return it to us. If you do want to subscribe, simply pay the bill. In any case, the first issue is on us!

A one year subscription to PERSONAL COMPUTING is just \$8.00





ī

Please enter	my subscription to Personal Computing
I understand	that the first issue is free.
□ Bill me	☐ Enclosed is my check for \$

☐ BankAmericard ☐ Master Charge ☐ Am Express
Credit Card #
Credit Card Expiration Date

Name (print)

 Address


 City

Note: PERSONAL COMPUTING is a bi-monthly publication (6 issues per year). Rates: \$8/year in the United States. Mexico and Canada: \$10 surface mail

and \$12 airmail. All others: \$26 airmail.

PERSONAL COMPUTING/167 Corey Road, Brookline, MA 02146, USA

CIRCLE NO. 48 ON FREE INFORMATION CARD



By Hal Chamberlin

# **DEBUGGING AIDS**

HAT DO you use your computer's front panel for? Loading programs into memory, monitoring their execution, altering their execution with the sense switches, single-stepping the program to find errors ("bugs"), changing memory locations, and troubleshooting hardware are some examples. Last month, the role of monitor programs such as Motorola's Mikbug in performing routine computer operation tasks was described here. It should have been apparent that the use of a monitor for such functions is far more convenient than using a traditional front panel. But what about nonroutine, troubleshooting tasks such as tracing the execution of a new, untried program or locating a hardware malfunction on a new board? Many hobbyists feel that a control panel is indispensable in such situations. Let us examine how monitor software can be used to perform even these "debugging" functions more effectively than a front panel.

**Breakpoints.** Assume that you have just finished writing a relatively complex program of 200 instructions in machine

language and are ready to test it. First you load it into memory, hopefully using a monitor and keyboard. After loading by hand, you save the program on tape just in case it wipes itself out in memory as errant programs often do. Then using the monitor's "G" command you execute the program. Chances are it does not execute properly. In fact, it's probably not even close. At this point debugging begins, which can take considerable time without good debugging tools.

If you have an Altair, Imsai or other front-panel oriented computer you will probably single-step your way through the program in an effort to find out where it goes awry. This means simply that the computer is placed in a single-step operating mode where every operation of the "single-step" switch causes exactly one machine cycle to be executed. Generally, as each cycle is executed, you can see in the console lights the memory or input/output address referenced by the cycle and the data transferred. Additional status lights identify the type of cycle out of about a half-dozen possibilities. However there are many things that the

panel lights fail to show. For example, when executing an "add register B to register A" instruction in single-step mode, you will only see the memory address of the instruction and the operation code, 200 in octal. You will not see the contents of register A, register B, or the result of the addition. Even the condition flags such as overflow are hidden from view. Obviously the panel is of limited value if you think the root of a particular bug lies in incorrect register contents or if there is an uncertainty as to what a specific instruction does. If this information is critical (as it often is), you must temporarily modify your program to store the necessary data into memory and then halt so that it may be examined.

Another often encountered difficulty is that single-stepping through a loop a dozen times to catch an error that occurs on the thirteenth iteration can take a long time. If the problem occurs on the 387th iteration it would not even be practical to single-step. Again the program must be temporarily modified to make it halt close to the error condition. Such temporary patches are called "breakpoints."

Many monitors have commands or functions that make inserting and keeping track of breakpoints much easier. A command like "3:213B" might insert a breakpoint at location 213 in page 3 (octal notation). What would actually happen is that the monitor would first look at the indicated address and save whatever was there. Next it would store a CALL instruction in the same location which would transfer control to a "breakpoint subroutine" in the monitor. This monitor

# TEST OF DOUBLE PRECISION SUBTRACT

001:000 006 123	MVI B,123Q	SET BC TO 123:156 = 21358 DECIMAL
001:002 016 156	MVI C,156Q	
	MVI D,356Q	SET DE TO 356:312 = -4405 DECIMAL
001:006 036 312	MVI E,312Q	
001:010 315 000 003	CALL DSUB	DO THE SUBTRACTION
001:013 311	RET	RETURN TO THE MONITOR

- DOUBLE PRECISION SUBTRACT REGISTERS B AND C FROM
- D AND E WITH RESULT PLACED IN D AND E

003:000 173 003:001 221	DSUB	MOV SUB	,	SUBTRACT LOWER BYTES
003:002 137 003:003 172 003:004 230		MOV MOV SBB	A,D	MOVE RESULT INTO E SUBTRACT UPPER BYTES
003:005 127 003:006 311		MOV RET	_	MOVE RESULT INTO D RETURN

Fig. 1. Program to be traced.

```
3:0,3:6T
002:232 123
                              (Command to trace between 003:000 and 003:006
002:232 123
             1:0G
                              (Command to start execution at 001:000
003:000 173
             A=312 B=123 C=156 D=356 E=312 H=113 L=002 SP=017:374 FLG=
003:001 221
             A = 130
003:002 137
             E = 130
003:003 172
             A = 356
003:004 230
             A=203 FLG=SA
003:005 127
             D=203
002:232 123 (next command)
```

Fig. 2. Monitor printout with trace.
Underlined portion typed by user.

routine prints the contents of all registers and the condition flags.

Now that the breakpoint is set up, the program would be entered with the normal "G" command. When it got to the "CALL BREAKPOINT" instruction that was inserted, the registers and flags would be printed. After the printout, the monitor would be waiting for another command. When the breakpoint is no longer needed, an "E" command might erase the breakpoint and restore the instruction it saved.

A more sophisticated monitor could allow multiple breakpoints. It would automatically keep track of the instruction displaced by each breakpoint and identify the breakpoint when the registers were printed. A really good breakpoint routine might even execute the saved instruction after printing and then automatically return to the program being debugged. In this case, a breakpoint could not be placed on top of a JUMP or CALL instruction.

A breakpoint routine can also take care of the "error on the 387th loop" problem mentioned earlier. Each time the breakpoint routine is entered, a software counter is decremented. If the counter is not zero, the user program is re-entered without printing the registers. Only when the counter finally does become zero do the registers get printed—thus saving a lot of time and paper. There would, of course, be a command to set the initial value of the counter.

Some microprocessors make the task of implementing a breakpoint facility in a monitor much easier. In the 8080 a normal CALL instruction is three bytes long. When placed in a breakpoint location, the three bytes that were there have to be saved. These three bytes might represent as many as three separate instructions making the "print registers and continue" function very difficult to implement. The 6800 or 6502, on the other hand, has a one-byte BREAK instruction that seems to be custom designed for just this function.

**Software Single-Step.** Although breakpoint capability in a monitor greatly simplifies the debugging of machine language programs, it is not real single-stepping. A different class of monitor routines called "trace routines" allows the software equivalent of single-stepping. It is interesting to note that some microprocessors are "dynamic" and cannot be stopped to allow the usual hardware single-step function. With these, a trace routine is the only way to get a single-step operation.

Tracing is really equivalent to putting a breakpoint at every instruction in a program. Then when the program is executed, a printout of the location, instruction, and all registers would be given for each instruction executed. This would be exactly equivalent to manual single-stepping with the bonus of a written record of every aspect of the program execution. In a machine with a lot of registers, time and paper may be saved by only printing the registers that have changed since the last printout. A useful trace feature in a monitor would allow the setting of trace limits so that only the program section of interest would be traced. A fancy trace feature might even allow multiple sets of trace limits with possibly a counter to delay the printing until a specified number of traced instructions has been executed.

How are trace routines actually implemented? One simple method is to use the interrupt feature of the microprocessor itself. With this method, a simple circuit added to the computer is activated to issue an interrupt whenever an instruction is executed. This interrupt would prohibit further interrupts and cause execution of the monitor trace print subroutine. The print routine would not re-enable interrupts until just before it returns to the interrupted program, the one being traced. This prevents the trace print routine from being traced itself. The trace limit feature is implemented by having the trace print routine check if the instruction about to be printed is within the trace limits. If it is not, printing is suppressed and a return to the program is executed. An example is shown in Figs. 1 and 2.

Another method involves interpreting the instructions of the traced program rather than executing them. An interpreter is a program that acts just like the microprocessor itself. It literally looks at the operation codes, addresses, and other components of the instruction and, through software, accomplishes the same result as the real microprocessor would have. The purpose of this is that the interpreter program may also store or print detailed information about the instructions it "executes", something the real microprocessor, of course, would not do. This technique requires much more complex software than breakpoints or trace using interrupts does but it has an important advantage. Since the interpreter routine simulates the machine, it can also simulate hardware features that the real machine may not have, such as memory protect. While debugging, the simulator would trap any instruction that attempts to jump outside of the protected area as well as any instruction that tries to write into protected memory.

Unfortunately the standard, readily available monitors in read-only memory generally do not have these debugging functions. If anything, a simple breakpoint facility is all that is offered. Specialized monitors, designed primarily for debugging rather than routine operations, on the other hand can probably do everything that has been discussed as well as other handy functions. These monitors are often found in the microprocessor manufacturer's development systems, such as Intel's MDS or Motorola's Exorciser (meaning to "exorcise" bugs) and are quite expensive. However the functions described are not difficult to implement and are certainly worth the effort needed to write them. Club meetings provide opportunities to exchange such software with fellow hobbyists.  $\Diamond$ 



By Ray Newhall, KWI6010

# **UNCLE CHARLIE IS SNOWED-IN**

HEY tell us that even the ladies' room at Gettysberg is stacked high with mailbags. The FCC offices there process all Class D (now the "Citizens Band Radio Service") license applications and, between January 1st and 26th, had received more than 832,000 new CB license applications. However, reports are that their computer facility has been working so effectively that expected delays in processing those applications which were properly filed are only two to four weeks. To the FCC's delight, no more than 20% of applications received have included fees, which have to be returned since there is no longer a license charge.

Best estimates are that the FCC will issue more than 990,000 CB licenses in January. That represents an increase of more than 50% above the next greatest month (March 1976). The FCC believes that more than 8,000,000 new CB'ers will go on the air during 1977 and that the total number of licenses issued will exceed 16 million by the end of the year.

Total sales do not appear to account for the flood of license applications received. It appears that many would-be CB'ers are taking advantage of the fee amnesty and are being joined by many others who have been operating without a license. Also, different members of the same family are applying for their own licenses. FCC people tell me that, in many cases, a half dozen or so applications are arriving in the same envelope.

Why Were the Fees Dropped? As most of you know, the FCC handed CB'ers a nice Christmas present by suspending all fees, effective January 1st 1977. That sudden move was not entirely in the spirit of Christmas, however. It was prompted by a court decision ordering the FCC to suspend all fees until fee schedules are restructured, based upon the actual costs for issuance of licenses. In fact, they were ordered to refund all fees collected since January 1975, but don't hold your breath in anticipation; the

FCC's records on CB licensees do not go back that far in many cases. It is likely that fees will be reestablished again within a few months, and Congress might even pass legislation which permits the Commission to charge fees to help support the enforcement effort.

Some New Developments. When the fourth general meeting of PURAC was adjourned on January 27, it marked the halfway point in the advisory group's two-year Congressional charter. Earlier that morning the meeting was opened with an address by Al Gross, the first licensed CB'er (19W-0001). He recounted all the early efforts to get CB rolling. dating back to World War II. He showed us a pocket-sized walkie-talkie which had been used by the OSS during the war. It was this tiny radio transceiver that convinced the FCC and others that there was a viable future in personal radio communications.

Based on discussions at the meeting, quick FCC action is likely on a proposal by the public safety task group that the four callsign digits, "0911", be set aside for the exclusive use of state-level public service agencies as an emergency-aid callsign. These special calls, a "K" followed by the State's two-letter abbreviation and the four digits "0911," would be issued to any State applying for licensing under the National Emergency Radio Aid (NEAR) program. For example, in Connecticut the NEAR callsign to summon emergency road assistance on channel 9 would be KCT-0911.

The advisory committee was told that the FCC's Office of Plans and Policy would soon release a radio spectrum inventory report which would study areas of the spectrum for future expansion of Personal Radio Services, including:

- •A new FM band somewhere between 218 and 225 MHz.
- Future allocation of a portion of the reserved spectrum near 900 MHz.

A new band of FM frequencies at about 220 MHz ("Class E") was first pro-

posed nearly ten years ago; it now appears that it will be considered anew, but prospects are dim for its adoption. In contrast, the possibility of using 900 MHz for distant CB expansion is viewed more optimistically by the FCC. In any event, the FCC pronounced that the recently expanded 27-MHz band "... won't be eliminated ... is here to stay."

Meanwhile, how many CB'ers have considered moving up to the old Class A band around 465 MHz (now redesignated the General Mobile Radio Service)? Here you can use up to 50 watts of power and antenna heights up to 200 feet. Repeaters and automatic phone patches are permitted. It offers nearly all the features now enjoyed by the hams on the 2-Meter band. However, the equipment is several times the cost of present CB equipment.

From the "Future Needs" Task Group, Cary Hershey, a sociologist at Columbia University, made an interesting observation. In response to a question from the floor regarding the damaging effect of Smokey reports by mobile CB units, he said:

"We have considered the 'Smokey Syndrome' in depth and weighed its negative effects against other factors relating to personal use radio. We have concluded that the sociological advantages to the American public in talking and listening, in direct communication with one another as opposed to all listening only to the media, far outweigh the opportunities offered a minority of criminals using CB to evade the law."

He continued by pointing out that the more inventive law-enforcement agencies have found that the so-called Smokey Syndrome can actually assist their enforcement efforts.

In the area of "Rules Compliance." the committees noted that rules infractions have dropped significantly. They rate the most serious violations as those involving the continued use of "linears" to exceed r-f power output limits and deliberate interference with communications. Though FCC members rate the non-use of callsigns high on their list of violations, the non-FCC members of PURAC tend to down-grade the seriousness of this violation and are examining alternate means of transmitter identification. The primary argument against the Automatic Transmitter Identification Signal (ATIS) involves the management of a data base of information on 30-million or more transmitters. This writer, who is also a data-processing consultant, believes that the FCC will eventually have

# ORGANIZATION OF THE PERSONAL RADIO SERVICES, Part 95

Old Class Designation	New Designation	Part 95 Sub-part
Class A	General Mobile Radio Service	A
Class C	Radio Control (R/C) Service	С
Class D	Citizens Band (CB) Radio Service	D
_	All Technical Specifications	Ε

to bite the bullet and spend the money to do the job properly. It is an expensive operation.

The FCC is determined to make it very risky to operate overpowered rigs. The reason it is so up-tight about external power amplifiers (linears) is because laboratories operating in both the government and private sectors have now determined that more than 60% of all CB-caused TVI results directly from the use of these illegal devices. This is particularly true with the "cheapie" import varieties that are being sold illegally in the United States. They cause all sorts of havoc on frequencies outside of the CB band, and are illegal to manufacture, sell, or even to own in this country. In spite of this, someone managed to slip a packet of sales material onto the FCC reception table at the PURAC meeting! TVI complaints, mostly CB-related, have increased more than ten-fold over the past two or three years.

It has now also been determined through extensive field tests that modern TV receivers are less susceptible than was originally thought to fundamental signals. Most TVI occurs under conditions of severe front-end overloading of the receiver, whether caused by an antenna preamplifier or by an extremely powerful CB signal. In a recent field test by the FCC's Field Operations Bureau, where 32 randomly selected CB-related TVI complaints were examined in depth, 63% were the direct result of external power amplifiers used to boost the CB signal well above the legal limit.

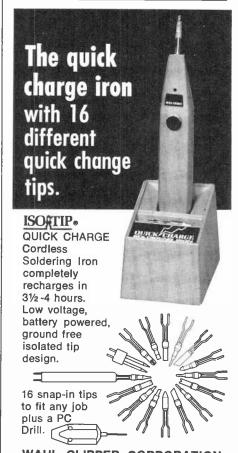
Rules Simplification. I have just completed a review of the reorganized version of Part 95, as reported earlier in this column, and I find it a great improvement over the older versions. These should be readily available through the GPO by the time this column is published. The three classes of personaluse radio services have been renamed under the overall designation of "Personal Radio Services" as shown in the Table listing. The 27 MHz CB service (Class D) has been designated the "Citi-

zens Band (CB) Radio Service." All of Part 95 required to be read and understood by a CB operator is contained in *Sub-part D*. This sub-part will be available as a separate publication.

The PURAC efforts to simplify Part 95 are still not complete. Work is already underway to simplify the language as well as the structure. It is expected that this work will be completed and available to the public by late summer 1977.

Legal Problems For CB'ers. As more and more CB'ers go on the air, their legal problems appear to be growing by leaps and bounds. Throughout the country, individual communities are attempting to outlaw CB by the use of local zoning or nuisance ordinances. In Connecticut, for example, there is a statute which was enacted long before CB was authorized making it illegal to operate a radiotelephone in a moving vehicle. Taxis, amateur radio operators, business radio users and commercial radiotelephone are exempted from the law, which appears to leave only CB'ers who can and have been arrested by the State Police. However, there are State Representatives who have pledged to work for the repeal of this law during the current legislative session.

But the number of legal actions which have reached the courts, involving either CB'ers or hams, has increased ten-fold within the past ten years, and a considerable amount of legal precedent is being accumulated. The *Personal Communications Foundation* is a new non-profit legal organization which was formed recently for the purpose of collecting and redistributing all the legal data available on such cases. Its services are free except for the actual cost of reproducing and mailing materials to those attorneys who request it in defense of a personal radio user. If you should have a legal problem, your lawyer may contact them in Lancaster, CA 93534 (805-942-0144).



WAHL CLIPPER CORPORATION ORIGINATORS OF PRACTICAL CORDLESS SOLDERING

• Sterling, Illinois 61081 • (815) 625-6525

"Manufacturing Excellence Since 1919"

CIRCLE NO. 66 ON FREE INFORMATION CARD

VALOR RADAR ALERT SYSTEM

RAS. our "seeing eye dog," gives drivers ample time to slow down before "the man" records his speed.

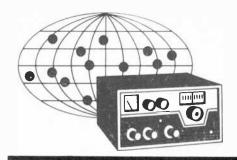
This system, the most advanced detector on the market, is designed to minimize false signals.

Simply plug into lighter or wire direct. Select audio/visual or visual only with a flip of a switch.

ENJOY TRAVEL MORE AND WORRY LESS! Retail \$109.95

\$89.95

ELECTRONICS UNLIMITEO P.O. BOX 73 LEBANON, TN. 37087 [615] 449-1901



# DX Listening

By Glenn Hauser

**Secret Shortwave Stations.** If you scan the non-broadcast bands with a good, sensitive receiver for evidence of broadcast programming, you should discover, as we did last fall, a number of tropical-band harmonics in the 18–25 MHz range. Some of them are listed below. As the sunspot count picks up, so should harmonic reception, even up to 31 MHz. Whether you hear the stations listed depends on skip conditions, but there is likely to be less interference on weekends. F<sub>2</sub> propagation peaks around noon, but sporadic E (short skip) can extend into the evening.

In regular out-of-broadcast-band tuning, you'll also find broadcast programs transmitted on SSB. Most feed the remote retransmission sites. Guyana Broadcasting Service is seldom armchair copy on 3.290 or 5.950 MHz, but when they activate 16.454 MHz, listening is easy. Radio Monte Carlo feeds Arabic programs of pop music to its MW relay on Cyprus, via 15.575 or 17.555 MHz frequently heard during the morning in North America. Chilean stations such as Radio Colo-Colo and Radio Cooperativa can be heard on 12.250, 6.6845 or 4.885 MHz at irregular hours.

MHz	Harmonic	Fundamental (MHz)	Station
24.3298	4	6.08245	R. Nacional, Peru
24.024	4	6.006	R. Reloj, Costa Rica
24.020	4	6.005	BBC, Ascension
23.850	2	11.925	Rdif. Portuguesa
23.630	2	11.815	BBC, Ascension
23.610	2	11.805	WYFR, Massachusetts
23.540	2	11.770	BBC, Ascension
19.860	4	4.965	R. Santa Fe, Colombia
19.480	2	9.740	Rdif. Portuguesa
19.328	4	4.832	R. Reloj, Costa Rica
19.210	2	9.605	Deutsche Welle, Antigua
19.100	2	9.550	R. Habana Cuba
19.050	2	9.525	R. Habana Cuba
18.5688	3	6.1896	La Voz de los Centauros, Colombia
18.3456	3	6.1152	La Voz del Llano, Colombia
18.315	3	6.105	La Pantera, Mexico
18.2262	3	6.0754	La Voz del Junco, Honduras
14.835	3	4.945	R. Colosal, Colombia
12.320	2	6.160	Em. Nueva Granada, Colombia

The World Station. Matching its image as the "number one" SW service in English, the BBC also publishes the best program guide, "London Calling." New subscribers to the illustrated free monthly had been turned down due to rising costs. But in April BBC began accepting subscriptions from anyone paying the new charge of \$10 per year (630 Fifth Ave., New York, NY 10020). Alternatively, you can consult our fortnightly column, Short Waves, in the Roundup section of the Sunday Denver Post.

A few late-April features we can tell you about here: Theatre of the Air, Sa-

turdays at 1830 GMT, Sundays at 0030 and 1130, presents Anouilh's "Antigone," Apr. 23/24. Radio Theatre, Sun. 1900, Thurs. 1345, Fri. 0030 has James Fairfax plays, "No Holds Barred," Apr. 17/21/22, and "Let's Play Politics," Apr. 24/28/29. Documentaries. Sun. 1709. Tues. 0030, Thurs. 1130 are "The Right Sort of Food," Apr. 17/19/21, and "The Changing Role of the Ambassador," Apr. 24/26/28. And Wed. 1430, Thurs. 0030, Fri. 2030, "One Hundred Years of Recorded Sound," Apr. 20/21/22, and "Shakespeare on Record," 27/28/29.

DX Programs. Radio Nederland is broadcasting a "Communications System Course" covering radio, TV, radar, navigation and radio astronomy, written by Jim Vastenhoud. Besides broadcasting each lesson two weeks in a row, printed lessons and illustrations are available free. You can still enroll in this course, which began April 7 on the Thursday "DX Juke Box" programs, and continues through the summer. R. Nederland is also celebrating 50 years of SWBC with a special QSL card, and yours truly is celebrating his 10th anniversary as a DX correspondent on the April 21 program. You can also hear our DX report in Spanish, the second Friday of each month on "Espacio DX-ista."

DX listeners are invited to participate in or monitor a ham net discussing all phases of DX'ing and SWL'ing, Wednesdays at 2130 GMT on 7.275 ±0.005 MHz (perhaps an hour earlier by GMT during daylight time). NCS is Charles, WB9NWF. Medium-wave DX'ers exchange tips Monday mornings at 0700 (0600 GMT, starting in May) on 3.900 MHz; listen for Skip, KOSBV, or Ross, W9BG.

The hams also operate a well-organized "intruder watch" designed to expunge non-ham stations from their bands, and qualified SWL's are invited to help. Contact the ARRL Intruder Watch, E. H. Conklin, K6KA, 402 Oliveta Pl., Box 1, La Canada, CA 91011.

Mark Your Calendar. The International Committee of the Red Cross broadcasts only 4 hours a day, 3 days a week, 6 weeks a year, making its QSL more of a prize than others from Switzerland. Here's the schedule, via SBC on 7.210 MHz, for the rest of 1977: May Sept. 23/25/27: July 25/27/29; 26/28/30: Nov. 21/23/25. 0600-0700, 1130-1230, 1700-1800, 2200-2300 GMT. The last, and possibly the first, have a chance of being heard in North America this time of year. Mondays are in English; Wednesdays, French/German; and Fridays, Spanish/ Arabic.

If you make a point of listening to certain stations on important dates, you may hear extended or special programming. For a starter, try 5.047 MHz on April 27, Togo's National Day. Deutsche Welle is 24 years old on May 3. Liberation Day in Czechoslovakia is May 9, and R. Prague itself marks 54 years on May 18. Cameroun stations on 4.9725 and 5.010 MHz may observe National Day on May 20. Guyana Independence Day is May 26, a good time to check

16.454 MHz. May 31 is Republic Day in South Africa. Tunisia's National Day is June 1, and June 2 is Italy's Day of the Republic. Haiti's 4VEH celebrates 27 years on the air June 2—check 9.770 and 11.834 MHz. FEBC, Philippines is

29 on June 4, while Philippine Independence Day is June 12. Republic Day in Iceland, June 17, just might bring some special transmission on 12.175 MHz. (Dates were compiled by Cees van der Zalm for the Benelux DX Club.)

# MAY-AUGUST ENGLISH-LANGUAGE SW B'CASTS by Richard E. Wood

6.28 a.m. 8.00 p.m. 1028-2400  (Nonthern Service)  7:009-25 a.m. 1100-1320  1001-1330  1001-1300  1001-1300  1001-1300  1001-1300  1001-1300  1001-1300  1001-1300  1001-1300  1001-1300  1001-1300  1001-1300  1001-1300  1001-1300  1001-1300  1001-1300  1001-1300  1001-1300  1001-1300  1	TO EASTERN NORTH AMERICA					
Nontren Service    Trans Albania   F   9   50   11   865	TIME-EDT	TIME-GMT	STATION	QUAL*	FREQUENCIES, MHz	
7.00.9:30 a.m. 100.1330	6:28 a.m8:00 p.m.	1028-2400		G	9.625, 11.72 (includes French, etc.)	
7.00.9.30 a.m. 1100.1330 London, England G 5.99 (via Sackville), 6.195 (via Antiqua), 11.79 (	7:00-7:25 a.m.	1100-1125		F.	9.50, 11.865	
7-00-10:00 a.m. 1100-1400 7-V.O.A. Washington, USA G 5-955, 9.73 7-00-10:00 a.m. 1105-1225 7-00-10:00 a.m. 1200-1230 Ganate, N.A. 7-45-8:05 a.m. 146-1205 8-00-8:00 a.m. 1200-1230 Ganate, N.A. 7-45-8:05 a.m. 1200-1230 Ganate, N.A. 1210-1230 Ganate, N.A. 1210-1230 Ganate, N.A. 1210-1230 Ganate, N.A. 1210-1230 Ganate, N.A. 1215-1230 Athens, Greece F 15-345, 17.83 Ganate, N.A. 1230-1300 Ganate, N.A. 1	7:00-9:00 a.m.	1100-1330		G		
100-10:00 a.m.   1100-1400	7:00-9:30 a.m.	1100-1330	London, England	G	5.99 (via Sackville),	
7:00-10:00 a.m.         1100-1400         "VQA, Washington, USA         6         5:955, 973           7:05-8:25 a.m.         1105-1225         Trans.World Radio, Bonaire, N.A.         6         5:955, 15.10, 15.485, 17.685           8:00-8:30 a.m.         1200-1230         Pomitreal, Chana         G         11.655, 15.10, 15.485, 17.685           8:10-8:30 a.m.         1200-1230         Peking, China         F         11.685           8:30-9:00 a.m.         1201-1230         Athens, Greece         F         15.345, 17.83           8:30-9:00 a.m.         1230-1300         Trans.World Radio, Bonaire, N.A.         15.305         15.305           8:30-11:30 a.m.         1230-1600         Trans.World Radio, Bonaire, N.A.         15.305         17.745           8:30-11:30 a.m.         1301-1600 a.m.         1301-1600 a.m.         1301-1600 a.m.         1301-1600 a.m.         1301-1600 a.m.         1301-1600 a.m.         1401-1430         1501-174           10:00-10:30 a.m.         1400-1430         Diso, Norway         G         15.176 (Sun.)           10:00-10:10 a.m.         1501-1600         Helsinki, Finland         G         15.11           11:00 a.m.         1501-1600         Helsinki, Finland         G         15.176 (Sun.)           10:20 non-12:30 p.m.         1600-1630 </td <td></td> <td></td> <td></td> <td></td> <td>6.195 (via Antiqua), 11.79 (via Antiqua,</td>					6.195 (via Antiqua), 11.79 (via Antiqua,	
1.05						
Bonaire, N.A					ACT OF THE PROPERTY AND ADDRESS OF THE PROPERTY ADDRES	
10.00   20.0	/:U5-8:25 a.m.	1105-1225		b	11.815	
8.00 8.55 a.m.   1200 1255   Peking, China   F   11.885   8.10-8:30 a.m.   1210 1230   "Santiago, Chile   F   9.566, 11.81, 15.15   8.15.830 a.m.   1210 1230   Athens, Greece   F   15.345, 17.83   HCLB, Quito, Ecuador   G   11.745   8.30 10:00 a.m.   1230 1300   Trans-World Radio, Bonaire, N.A.   8.30 11:30 a.m.   1230 1400   Trans-World Radio, Bonaire, N.A.   8.30 11:30 a.m.   1331 1345   Berne, Switzerland   G   15.14   15.15   15.14   15.15   15.14   15.15   15.14   15.15   15.14   15.15   15.14   15.15   15.14   15.15   15.14   15.15   15.14   15.15   15.14   15.10 a.m.   130 1400   "Chondon, England   G   15.07   15.17   15.25   17.74   10.00 1.01 5.m.   1400 1415   "Montreal, Canada   G   15.27   17.74   15.17						
8:10-8:30 a.m.   1210-1230   Y-Sanriago, Chile   F   9.866, 11.81, 15.15   F   15.345, 17.83   H230-1300 a.m.   1230-1300   Trans-World Radio, Bonaire, N.A.   H230-1300   H230-1300 a.m.   1230-1630   Trans-World Radio, Bonaire, N.A.   H230-1300 a.m.   1230-1630   Berne, Switzerland   H230-1300 a.m.   1330-1400   Berne, Switzerland   H230-1300 a.m.   1330-1400   Berne, Switzerland   H230-1415   H230-1410 a.m.   1330-1400   Helsinki, Finland   G   15.17   H230-1410   H230-1410   H240-1415   Montreal, Canada   G   15.17   H230-1410   H230-1410						
215 1230   Athens, Greece   Fig.   15,345, 17.83   Athens, Greece   Fig.   15,305   17.745			A STREET AND A CONTRACT OF THE PARTY OF THE			
HCJB, Quito, Ecuador   G						
	3:15-8:30 a.m.	1215-1230				
13.01-10:00 a.m.   1230-1400   Trans-World Radio, Bonaire, N.A.     13.01-11:30 a.m.   1230-1630   HCJB, Quito, Ecuador   G   11.745, 15.115     13.01-10:00 a.m.   1330-1400   Helsinki, Finland   G   15.14     13.01-11:00 a.m.   1330-1400   Helsinki, Finland   G   15.07     13.01-11:00 a.m.   1400-1415   Montreal, Ganada   G   15.325, 17.74     10:00-10:130 a.m.   1400-1415   Montreal, Ganada   G   15.325, 17.74     10:00-10:130 a.m.   1400-1430   Solo, Norway   G   15.175 (Sun.)     10:00-10:130 a.m.   1400-1430   Solo, Norway   G   15.175 (Sun.)     11:15-11:30 a.m.   1515-1530   Athens, Greece   P   11.73, 15.345, 17.83     2 noon-12:15 p.m.   1600-1615   Condon, England   G   3.88 (via Sackville)     12:00-12:30 p.m.   1601-1630   Solo, Norway   G   15.75 (Sun.)     12:04-12:56 p.m.   1604-1656   **Paris, France   G   15.325, 17.82     12:15-2:30 p.m.   1615-1830   Condon, England   G   3.88 (via Sackville)     10:00-2:30 p.m.   1800-1800   **Normala, Ganada   G   12.855, 15.325, 17.82     13:00-3:00 p.m.   1800-1800   **Montreal, Ganada   G   12.855, 15.325, 17.82     13:00-3:00 p.m.   1800-1900   **Montreal, Ganada   G   12.855, 15.325, 17.82     13:00-4:00 p.m.   1900-2000   **Montreal, Ganada   G   12.855, 15.325, 17.82     13:00-4:00 p.m.   1900-2000   **Montreal, Ganada   G   12.855, 15.325, 17.82     13:00-4:00 p.m.   1900-2000   **Montreal, Ganada   G   12.855, 15.325, 17.82     13:00-4:00 p.m.   1900-2000   **Montreal, Ganada   G   12.855, 15.225, 17.82     13:00-4:00 p.m.   1900-2000   **Montreal, Ganada   G   12.855, 15.225, 17.82     13:00-4:00 p.m.   1900-2000   **Montreal, Ganada   G   12.855, 15.225, 17.82     13:00-4:00 p.m.   1900-2000   **Montreal, Ganada   G   12.855, 15.225, 17.82     13:00-4:00 p.m.   1900-2000   **Montreal, Ganada   G   12.855, 15.24, 17.82     13:00-6:00 p.m.   1900-2000   **Montreal, Ganada   G   12.855, 15.24, 17.82     13:00-6:00 p.m.   1900-2000   **Montreal, Ganada   G   12.855, 15.24, 17.82     13:00-6:00 p.m.   1900-2000   **Montreal, Ganada   G   12.855, 15.	2 · 30 · 0 · 0 · 0 · m	1230.1300				
Sanate   Name						
13-15-94-5 a.m.   1315-1345   Berne, Switzerland   G   15.14   13.03-10:10 a.m.   1330-1400   **London, England   G   15.07			Bonaire, N.A.			
1330   10:00 a.m.   1330   1400   Helsinki, Finland   G   15,11   130   1500   10:00   10:15 a.m.   1400   1415   "Montreal, Canada   G   15,225, 17.74   10:00   10:30 a.m.   1400   1430   1500   Helsinki, Finland   G   15,175 (Sun.)   Stockholm, Sweden   G   15,305   15						
1330-1500   1330-1500   1400-1415   1400						
10:00-10:16 a.m.						
10:00-10:30 a.m.						
Stockholm, Sweden   G   15.305						
10:30-11:00 a.m.   1430-1500   Helsinki, Finland   G   15.11   17.84 (via Ascension), 9.58 (via Sackviile Sat., Sun.)   11:15-11:30 a.m.   1515-1530   Athens, Greece   P   11.73, 15.345, 17.83   17.84 (via Ascension), 9.58 (via Sackviile)   17.84 (via Ascension)   17.84 (via Ascension)   17.84 (via Ascension)   18.00-1630   Oslo, Norway   G   15.20, 15.30, 15.425, 17.72, 17.80, 17.82, 21.62   17.80, 17.82, 21.62   17.80, 17.82, 21.62   17.80, 17.82, 21.62   17.80, 17.82, 21.62   17.80, 17.82, 21.62   17.80, 17.82, 21.62   17.80, 17.82, 21.62   17.80, 17.82, 21.62   17.80, 17.82, 21.62   17.80, 17.82, 21.62   18.00-130   18.00-130   18.00-1830	10.00-10.30 a.m.	1400-1430				
11-100 a.m12 noon	10:30-11:00 a.m.	1430-1500	PRODUCE OF THE PROPERTY OF THE			
11:15-11:30 a.m.   1515-1530   London, England   G   9.58 (via Sackville)   17.84 (via Ascension)   18.64 (via Ascension)   18.65 (via Calledon)   18.65 (via C					17.84 (via Ascension), 9.58 (via	
2 noon-12:15 p.m. 1600-1615	4 45 44 00	1515 1500				
17.84 (via Ascension)   17.84 (via Ascension)   17.84 (via Ascension)   18.175 (Sun.)   18.1						
2:00 noon-12:30 p.m. 1600-1630	2 noon-12:15 p.m.	1000-1010	London, England	G		
2:04-12:56 p.m. 1604-1656 **Paris, France G 15.20, 15.30, 15.425, 17.72, 17.80, 17.82, 21.62 (2:15-2:30 p.m. 1615-1830 London, England G 9.58 (via Sackville), 15.07 (00-4:00 p.m. 1700-2000 **Kuwait, Kuwait F 9.555, 9.58, 11.845 (1.845 (1.805), 11.845 (1.	2:00 noon-12:30 n m	1600,1630	Oclo Norway	G		
12:15-2:30 p.m.   1615-1830   London, England   G   9.58 (via Sackville), 15:07					15.20, 15.30, 15.425, 17.72,	
1700-2000   **Kuwait, Kuwait   F   9.555, 9.58, 11.845   1800-1830   **Montreal, Canada   G   18,855, 15,325, 17.82   15,325   (Tues., Thur., Sat., Sun.)   1830-1900   **Montreal, Canada   G   18,855, 15,325, 17.82   15,325   (Tues., Thur., Sat., Sun.)   1800-330 p.m.   1900-1930   **Montreal, Canada   G   11,855, 15,325, 17.82   11,92 (Sun.)   1900-1930   **Montreal, Canada   G   11,855, 15,325, 17.82   11,91, 15.42 (variable)   18,00-6:00 p.m.   1900-2200   **Algiers, Algeria   F   11,91, 15.42 (variable)   18,00-6:00 p.m.   1900-2200   **Montreal, Canada   G   11,855, 15,325, 17.82   11,91, 15.42 (variable)   11,855   13,00-4:00 p.m.   1930-2000   **Montreal, Canada   G   11,855, 15,42, 17.82   11,855   13,00-4:30 p.m.   2000-2030   **Montreal, Canada   G   11,855, 15,42, 17.82   11,855   13,00-4:30 p.m.   2000-2030   **Montreal, Canada   G   11,855, 15,42, 17.82   11,855   15,225, 17.82   **Tehran, Iran   F   9.022, (11,77 alternate)   2000-2100   Accra, Ghana   F   11,85 (irregular)   11,855 (ir	9.16 2.20	1015 1020	14. 6.4. (			
1800-1830   1800-1830   **Montreal, Canada   18,855, 15,325, 17,82   **Kampala, Uganda   F   15,325 (Tues., Thur., Sat., Sun.)   1800-1900   **Montreal, Canada   G   18,855, 15,325, 17,82   19,00-1930   **Montreal, Canada   G   11,855, 15,325, 17,82   19,00-1930   **Montreal, Canada   G   11,855, 15,325, 17,82   19,00-4:00 p.m.   1900-2000   **Algiers, Algeria   F   11,91, 15,42 (variable)   **Montreal, Canada   G   11,855, 15,325, 17,82   11,91, 15,42 (variable)   **Montreal, Canada   G   11,855, 15,42, 17,82   11,90-200   **Montreal, Canada   G   15,29, 15,325, 17,82   **Tehran, Iran   F   9,022, (11,77 alternate)   11,730   11,73						
**Kampala, Uganda						
**Montreal, Canada	.00-2.30 p.m.	1000-1030				
2:50.4:00 p.m.       1850-2000       **Abidjan, Ivory Coast       G       11.92 (Sun.)         6:00.3:30 p.m.       1900-1930       **Montreal, Canada       G       11.855, 15.325, 17.82         6:00.4:00 p.m.       1900-2000       **Algers, Algeria       F       11.91, 15.42 (variable)         6:00.6:00 p.m.       1900-2200       **Jeddah, Saudi Arabia       F       11.855, 15.42, 17.82         6:00.4:00 p.m.       1930-2000       **Montreal, Canada       G       15.29, 15.325, 17.82         6:00.4:30 p.m.       2000-2030       **Montreal, Canada       G       15.29, 15.325, 17.82         7:00.4:30 p.m.       2000-2100       **Montreal, Canada       G       15.29, 15.325, 17.82         8:7 branch, Iran       F       9.022, (11.77 alternate)       P         9:00.5:00 p.m.       2000-2100       **Chra, Ghana       F       11.85 (irregular)         9:00.5:20 p.m.       2000-2120       **Haiversum, Holland       G       11.865, 17.75         90.5:30 p.m.       2100-2130       **Brazialia, Brazil       G       15.19         9:00-5:00 p.m.       2100-2200       **Brasilia, Brazil       G       15.24 (11.78, 15.245 alternate)         15:6:45 p.m.       2115-2245       London, England       G       9.58, 11.75 <t< td=""><td>:30-3:00 p.m.</td><td>1830-1900</td><td></td><td></td><td></td></t<>	:30-3:00 p.m.	1830-1900				
**Montreal, Canada						
## Algiers, Algeria						
3:30-4:00 p.m. 1930-2000 **Montreal, Canada G 11.855, 15.42, 17.82 **Montreal, Canada G 15.29, 15.325, 17.82 **Tehran, Iran F 9.022, (11.77 alternate) Jerusalem, Israel G 9.009, 9.425, 9.815, 11.655, 15.10 1.00-5:20 p.m. 2000-2120 **Hilversum, Holland G 11.73 (via Talata) 1.50-5:50 p.m. 2000-2150 **Havana, Cuba G 11.865, 17.75 **Sp. 9.585 **Sp. 9.585 **Johannesburg, S. Africa F 5.98, 9.585 **Johannesburg, S. Africa G 9.58, 11.75 **Sp. 9.585 **Sp.	3:00-4:00 p.m.	1900-2000		F	11.91, 15.42 (variable)	
**Montreal, Canada	3:00-6:00 p.m.	1900-2200	**Jeddah, Saudi Arabia	F	11.855	
**Tehran, Iran Jerusalem, Israel G 9.002, (11.77 alternate) Jerusalem, Israel G 9.009, 9.425, 9.815, 11.655, 15.10  Accra, Ghana F 11.85 (irregular)	3:30-4:00 p.m.	1930-2000	**Montreal, Canada	G	11.855, 15.42, 17.82	
Jerusalem, Israel G 9.009, 9.425, 9.815, 11.655, 15.10  Accra, Ghana F 11.85 (irregular)  Accra, Ghana F 11.85 (irregular)  Accra, Ghana F 11.85 (irregular)  **Hilversum, Holland G 11.73 (via Talata)  **Groot-5:00 p.m. 2050-2150  **Havana, Cuba G 11.865, 17.75  **Brazzaville, Congo G 15.19  **On-6:00 p.m. 2100-2130  **Brazzaville, Congo G 15.19  **Brazzaville, Saccion G 15.9  **Brazilia, Brazil G 15.24 (11.78, 15.245 alternate)  **Groot-6:00 p.m. 2100-2200  **Brasilia, Brazil G 9.58, 11.75  **Groot-6:15 p.m. 2130-2250  **Belgrade, Yugoslavia F 6.10, 7.24, 9.62  **Montreal, Canada G 11.855, 15.325  Oslo, Nurway F 15.175 (Sun.)  **Caracas, Venezuela F 15.40 (varies, MonFri.)  **Caracas, Venezuela F 15.40 (varies, MonFri.)  **Caracas, Venezuela F 9.435, 9.815, 11.655, 15.10, 15.485  Moscow, U.S.S.R. G 9.435, 9.815, 11.67, 12.05  6:30-7:20 p.m. 2230-2320 Johannesburg, S. Africa F 5.98, 9.585, 11.90	4:00-4:30 p.m.	2000-2030				
2000-5:00 p.m.   2000-2100   Accra, Ghana   F   11.85 (irregular)   10.05:20 p.m.   2000-2120   **Hilversum, Holland   G   11.73 (via Talata)   11.865, 17.75   11.87, 17.00 p.m.   2200-2215   2200-2215   2200-2216   2200						
1.00-5:20 p.m.   2000-2120   **Hilversum, Holland   G   11.73 (via Talata)	.00 5 00	2000 2100				
2:50-5:50 p.m.       2050-2150       * Havana, Cuba       G       11.865, 17.75         6:00-5:30 p.m.       2100-2130       * Brazzaville, Congo       G       15.19         6:00-5:50 p.m.       2100-2200       * Brazilia, Brazil       F       5.98, 9.585         6:00-6:00 p.m.       2100-2200       * Brazilia, Brazil       G       15.24 (11.78, 15.245 alternate)         6:15-6:45 p.m.       2115-2245       London, England       G       9.58, 11.75         6:30-6:50 p.m.       2130-2250       Hilversum, Holland       G       9.715, 11.73 (exc. Sun.)         6:00-6:15 p.m.       2200-2215       * Belgrade, Yugoslavia       F       6.10, 7.24, 9.62         6:00-6:30 p.m.       2200-2230       * Montreal, Canada       G       11.855, 15.325         0slo, Nurway       F       15.175 (Sun.)         * *Caracas, Venezuela       F       15.40 (varies, Mon, Fri.)         *:00-7:15 p.m.       2200-2315       * Cairo, Egypt       G       9.515, 11.88         6:30-7:00 p.m.       2230-2300       Ankara, Turkey       G       9.515, 11.89         6:30-7:20 p.m.       2230-2320       Johannesburg, S. Africa       F       5.98, 9.585, 11.90						
**Brazzaville, Congo G 15.19 **Brazzaville, Congo G 15.19 **Johannesburg, S. Africa F 5.98, 9.585 **Gi00-6:00 p.m. 2100-2200 **Brasilia, Brazil G 15.24 (11.78, 15.245 alternate) **Gi00-6:00 p.m. 2130-2250 Hilversum, Holland G 9.58, 11.75 **Gi00-6:15 p.m. 2200-2215 **Belgrade, Yugoslavia F 6.10, 7.24, 9.62 **Montreal, Canada G 11.855, 15.325 **Gi00-6:30 p.m. 2200-2230 **Montreal, Canada G 11.855, 15.325 **Caracas, Venezuela F 15.175 (Sun.) ***Caracas, Venezuela F 15.40 (varies, MonFri.) **Cariro, Egypt G 9.805 **Gi00-8:30 p.m. 2200-0030 Ankara, Turkey G 9.515, 11.88 **Gi30-7:00 p.m. 2230-2300 Jerusalem, Israel Moscow, U.S.S.R. G 7.105, 7.15, 7.355, 7.40, 9.655, 9.685 **Gi30-7:20 p.m. 2230-2320 Johannesburg, S. Africa F 5.98, 9.585, 11.90						
**Johannesburg, S. Africa F 5.98, 9.585 ::00.6:00 p.m. 2100-2200 **Brasilia, Brazil G 15.24 (11.78, 15.245 alternate) ::15.6:45 p.m. 2115-2245 London, England G 9.58, 11.75 ::30-6:50 p.m. 2130-2250 Hilversum, Holland G 9.715, 11.73 (exc. Sun.) ::00.6:15 p.m. 2200-2215 *Begrade, Yugoslavia F 6.10, 7.24, 9.62 ::00.6:30 p.m. 2200-2230 **Montreal, Canada G 11.855, 15.325 Oslo, Nurway F 15.175 (Sun.) **Caracas, Venezuela F 15.40 (varies, MonFri.) ::00-7:15 p.m. 2200-2315 **Cairo, Egypt G 9.805 ::00-8:30 p.m. 2200-0030 Ankara, Turkey G 9.515, 11.88 ::30-7:00 p.m. 2230-2300 Jerusalem, Israel Moscow, U.S.S.R. G 7.105, 7.15, 7.3955, 7.40, 9.655, 9.685 ::30-7:20 p.m. 2230-2320 Johannesburg, S. Africa F 5.98, 9.585, 11.90						
6:00-6:00 p.m.       2100-2200       **8rasilia, Brazil       G       15.24 (11.78, 15.245 alternate)         6:15-6:45 p.m.       2115-2245       London, England       G       9.58, 11.75         6:30-6:50 p.m.       2130-2250       Hilversum, Holland       G       9.715, 11.73 (exc, Sun.)         6:00-6:15 p.m.       2200-2215       **Belgrade, Yugoslavia       F       6.10, 7.24, 9.62         6:00-6:30 p.m.       2200-2230       **Montreal, Canada       G       11.855, 15.325         0slo, Nurway       F       15.175 (Sun.)       ***Caracas, Venezuela       F       15.40 (varies, MonFri.)         6:00-8:30 p.m.       2200-2315       **Cairo, Egypt       G       9.805         6:30-7:00 p.m.       2230-2300       Ankara, Turkey       G       9.515, 11.88         6:30-7:20 p.m.       2230-2320       Johannesburg, S. Africa       F       5.98, 9.585, 11.90						
6:15-6:45 p.m. 2115-2245 London, England G 9.58, 11.75 (exc. Sun.) 6:30-6:50 p.m. 2130-2250 Hilversum, Holland G 9.715, 11.73 (exc. Sun.) 6:00-6:15 p.m. 2200-2215 **Belgrade, Yugoslavia F 6. 10, 7.24, 9.62 6:00-6:30 p.m. 2200-2230 **Montreal, Canada G 11.855, 15.325 Gslo, Nurway F 15.175 (Sun.) **Caracas, Venezuela F 15.175 (Sun.) **Caracas, Venezuela F 15.40 (varies, MonFri.) 6:00-7:15 p.m. 2200-2315 **Cairo, Egypt G 9.805 6:00-8:30 p.m. 2200-0030 Ankara, Turkey G 9.515, 11.88 Gs.30-7:00 p.m. 2230-2300 Jerusalem, Israel G 9.435, 9.815, 11.655, 15.10, 15.485 Moscow, U.S.S.R. G 7.105, 7.15, 7.355, 7.40, 9.655, 9.685 11.735, 11.75, 11.87, 12.05 6:30-7:20 p.m. 2230-2320 Johannesburg, S. Africa F 5.98, 9.585, 11.90						
130-6:50 p.m.   2130-2250   Hilversum, Holland   G   9.715, 11.73 (exc. Sun.)						
5:00-6:15 p.m. 2200-2215 **Belgrade, Yugoslavia F 6.10, 7.24, 9.62 11.855, 15.325						
6:00-6:30 p.m.       2200-2230       **Montreal, Canada Oslo, Nurway       G       11.855, 15.325         0:00-7:15 p.m.       2200-2315       **Caracas, Venezuela       F       15.40 (varies, Mon. Fri.)         6:00-8:30 p.m.       2200-0301       Ankara, Turkey       G       9.805         6:30-7:00 p.m.       2230-2300       Jerusalem, Israel Moscow, U.S.S.R.       G       9.435, 9.815, 11.655, 15.10, 15.485         Moscow, U.S.S.R.       G       7.105, 7.15, 7.355, 7.40, 9.655, 9.685         11.735, 11.75, 11.87, 12.05         5:30-7:20 p.m.       2230-2320       Johannesburg, S. Africa       F       5.98, 9.585, 11.90	6:00-6:15 p.m.					
**Caracas, Venezuela F 15.40 (varies, MonFri.)  \$:00-7:15 p.m. 2200-2315 **Cairo, Egypt G 9.805  \$:00-8:30 p.m. 2200-0030 Ankara, Turkey G 9.515, 11.88  \$:30-7:00 p.m. 2230-2300 Jerusalem, Israel G 9.435, 9.815, 11.655, 15.10, 15.485  Moscow, U.S.S.R. G 7.105, 7.15, 7.355, 7.40, 9.655, 9.685  \$11.735, 11.75, 11.87, 12.05  \$:30-7:20 p.m. 2230-2320 Johannesburg, S. Africa F 5.98, 9.585, 11.90	6:00-6:30 p.m.			G		
6:00-7:15 p.m.       2200-2315       **Cairo, Egypt       G       9.805         6:00-8:30 p.m.       2200-0030       Ankara, Turkey       G       9.515, 11.88         6:30-7:00 p.m.       2230-2300       Jerusalem, Israel       G       9.435, 9.815, 11.655, 15.10, 15.485         Moscow, U.S.S.R.       G       7.105, 7.15, 7.355, 7.40, 9.655, 9.685         11.735, 11.75, 11.87, 12.05         5:30-7:20 p.m.       2230-2320       Johannesburg, S. Africa       F       5.98, 9.585, 11.90						
6:00-8:30 p.m.       2200-0030 (30.7:00 p.m.)       Ankara, Turkey       G       9.515, 11.88 (9.435, 9.815, 11.655, 15.10, 15.485 (9.435, 9.815, 11.655, 15.10, 15.485 (9.435, 9.815, 11.655, 15.10, 15.485 (9.435, 9.815, 11.75, 7.15, 7.355, 7.40, 9.655, 9.685 (9.530-7:20 p.m.)         5:30-7:20 p.m.       2230-2320 Johannesburg, S. Africa       F       5.98, 9.585, 11.90						
3:30-7:00 p.m. 2230-2300 Jerusalem, Israel G 9.435, 9.815, 11.655, 15.10, 15.485 Moscow, U.S.S.R. G 7.105, 7.15, 7.355, 7.40, 9.655, 9.685 11.735, 11.75, 11.87, 12.05 5:30-7:20 p.m. 2230-2320 Johannesburg, S. Africa F 5.98, 9.585, 11.90						
Moscow, U.S.S.R. G 7.105, 7.15, 7.355, 7.40, 9.655, 9.685 11.735, 11.75, 11.87, 12.05 5:30-7:20 p.m. 2230-2320 Johannesburg, S. Africa F 5.98, 9.585, 11.90						
5:30-7:20 p.m. 2230-2320 Johannesburg, S. Africa F 5.98, 9.585, 11.90	5:30-7:00 p.m.	2230-2300			7.105, 7.15, 7.355, 7.40, 9.655, 9.685	
	C. 20. 7. 20	2220 2220	Johannashuss C. Africa	-		
	6:30-7:20 p.m. 6:45-7:00 p.m.	2230-2320	London, England	G	5.98, 9.585, 11.90 5.975, 7.325, 9.58, 11.75	



CIRCLE NO. 2 ON FREE INFORMATION CARD

ELECTRONICS Box 26205, San Diego, CA 92126, (714) 566-1570



CIRCLE NO. 7 ON FREE INFORMATION CARO

1267- PO, East EDNA PL., COVINA, CAL. 91722

ALLISON AUTOMOTIVE CO.



MONEY • TIME • FREIGHT

QUALITY STEREO EQUIPMENT
AT LOWEST PRICES.

YOUR REQUEST FOR QUOTATION RETURNED SAME DAY,
FACTORY SEALED CARTONS—
GUARANTEED AND INSURED.

SAVE ON NAME BRANDS LIKE:

A.D.C. A.R. DYNACO SONY KLH SHURE KOSS FISHER

PIONEER
AND MORE THAN 50 OTHERS
BUY THE MODERN WAY
BY MAIL – FROM

illinois audio

Department 217S 12 East Delaware Chicago, Illinois 60611 312-664-0020

6:50-7:10 p.m.	2250-2310	**Santiago, Chile	F	9.56, 11.81, 15.15
7:00-7:30 p.m.	2300-2330		G	6.12, 9.695, 11.705
		Moscow, U.S.S.R.	G	7.105, 7.15, 7.355, 7.40, 9.685, 11.735,
			1	11.75, 11.87, 12.05,
		Vilnius, U.S.S.R.	G	9.655, 9.72, 9.745, 11.77
				11.90 (Sat., Sun)
7:00-7:50 p.m.	2300-2350	**Buenos Aires, Argentina	G	11.71 (MonFri.)
7:30-8:00 p.m.	2330-2400	Helsinki, Finland	Р	11.755
		**Radio Clarin, S. Domingo, Dom. Rep.		11 30 (i
		London, England	G	11.70 (irregular) 5.975, 6.12 (via Antigua, tent.
		London, England	u	by midsummer) 7.325, 9.58
7:30-8:30 p.m.	2330-0030	Moscow, U.S.S.R.	G	7.105, 7.355, 7.40, 9.655, 9.685, 9.72,
			7	9.745, 11.735, 11.75, 11.77, 1187,
				11.90, 12.05
7:45-8:45 p.m.	2345-0045	Tokyo, Japan	F	15.27, 15.30
8:00-8:25 p.m.	0000-0025	Tirana, Albania	G	7.065, 9.75 (varies)
8:00-8:30 p.m.	0000-0030	Oslo, Norway	F	9.645, 11.86 (Sun.)
8:00-8:55 p.m.	0000-0055	Sofia, Bulgaria	G	9.70 (alternate 9.705)
8:00-9:00 p.m.	0000-0100	Peking, China	F	11.675, 11.945, 15.06
8:00-10:45 p.m.	0000-0100	**VDA, Washington, USA **Luxemburg	G	6.19, 9.67, 11.83, 11.895
8:00 p.m1:06 a.m.	0000-0245	**Montreal, Canada	F	6.09
	0000 0000	(Northern Service)		6.065, 9.625
8:15-8:30 p.m.	0015-0030	Brussels, Belgium	G	9.725
8:30-8:55 p.m.	0030-0055	Prague, Czechoslovakia	F	6.055, 9.74
8:30-9:00 p.m.	0030-0100	Stockholm, Sweden	F	11.955
		Kiev, U.S.S.R.	G	9.60, 9.61, 11.69, 11.735, 12.05
8:30-9:30 p.m.	0030-0130	Moscow, U.S.S.R.	G	7.15, 9.53, 9.655, 9.685
		**Trans-World Radio,	G	11.925
0.00.44.00		Bonaire, N.A.		
8:30-11:30 p.m.	0030-0330	London, England	G	5.975, 6.12 (via Antigua, tent. by
The Property of				midsummer) 7.325, 9.51, (via
8:40-11:00 p.m.	0040 0200	HCID Outer Front		Greenville), 9.58 (via Ascension)
9:00-9:15 p.m.	0040-0300 0100-0115	HCJB, Quito, Ecuador	G	9.56, 11.915
9:00-9:20 p.m.	0100-0113	Vatican, City Rome, Italy	G	5.995, 9.605, 11.70
9:00-9:30 p.m.	0100-0130	Vilnius, U.S.S.R.	G	9.575, 11.91 7.15, 7.215, 9.61, 11.69, (Sat., Sun.)
	0.00 0.00	Montreal, Canada	G	9.535
9:00-9:45 p.m.	0100-0145	Berlin, Ger. Dem. Rep.	P	9.73
9:00-9:55 p.m.	0100-0155	Peking, China	G	7.12, 9.78 (via Tirana), 9.94, 11.945,
				15.06
0.00.44.00		Prague, Czechoslovakia	G	5.93, 7.345, 9.54, 9.63, 9.74, 11.99
9:00-11:00 p.m.	0100-0300	Melbourne, Australia	G	15.32, 17.795
9:00-11:30 p.m.	0100-0330	Havana, Cuba	G	11,725, 11.93
9:00 p.m12 mdt.	0100-0400	Madrid, Spain	G	6.08, (alternate 6.065)
9:10-9:30 p.m.	0110-0130	**Santiago, Chile	F	11.88 (exp. Sun)
9:30-9:50 p.m.	0130-0150	Cologne, Ger. Fed. Rep.	G	9.566, 11.81, 15.15 6.01, 6.04 (via Antiqua), 6.075,
	0.000	oologiic, der. i ca. iicp.	Ų	9.565, 9.605
9:30-9:55 p.m.	0130-0155	Tirana, Albania	G	6.20, 7.30
		Vienna, Austria	Р	6.155, 9.77
9:30-10:25 p.m.	0130-0225	Bucherest, Rumania	F	5.99, 9.57, 9.68, 11.775, 11.94
9:30-10:30 p.m.	0130-0230	Moscow, U.S.S.R.	G	7.15, 7.215, 9.53, 9.685,
0.45.10.45	0115 0015			9.70 (via Sofia)
9:45-10:15 p.m. 10:00-10:30 p.m.	0145-0215	Berne, Switzerland	G	5.965, 6.135, 9.725, 11,715
10.00-10:30 p.m.	0200-0230	Budapest, Hungary	G	6.00, 7.215, 9.585, 9.833, 11.91
		Oslo, Norway	F	(Exc. Sun.) 9.645, 11.86, 15.175 (Sun.)
		Montreal, Canada	G	6.085, 9.535
		Warsaw, Poland	.p	6.095, 6.135, 7.27, 9.675,
		是是 1		11.815, 11.84, 15.12
10:00-10:55 p.m.	0200-0255	Peking, China	F	9.94, 12.01, 12.055
10:00-11:20 p.m.	0200-0320	Hilversum, Holland	G	6.165 (via Bonaire)
10:00·11:30 p.m.	0200-0330	Cairo, Egypt	G	9.475
10:10-10:30 p.m.	0210-0230	**Santiago, Chile	F	9.566, 11.81, 15.15
10:15-10:30 p.m. 10:30-10:55 p.m.	0215-0230	Athens, Greece	F	9.75, 9.76, 11.73
10:30-11:00 p.m.	0230-0255 0230-0300	Tirana, Albania	G	6.20, 7.30
10.00-11.00 p.m.	0230-0300	Stockholm, Sweden Moscow, U.S.S.R.	F	9.695, 11.705
		177030077, 0.3.3.11.	u	7.39, 9.50, 9.53, 9.61, 9.685, 9.70 (via Sofia)
10:30-11:15 p.m.	0230-0315	Berlin, Ger. Dem. Rep.	Р	9.73
11:00-11:30 p.m.	0300-0330	Budapest, Hungary	F	6.00, 7.215, 9.585, 9.833, 11.91
		BAVE ILE SE SE		(Tues., Fri.)
		Kiev. U.S.S.R.	G	7.39, 9.61
		Lisbon, Portugal	F	6.025, 11.935
11,00 41,35	020202	Moscow, U.S.S.R.	G	9.50, 9.685, 9.70 (via Sofia)
11:00·11:35 p.m.	0300-0335	Warsaw, Poland	Р	6.095, 6.135, 7.27, 9.675,
11:00-11:55 p.m.	0300-0355	Pating China	_	11.815, 11.84, 15.12
11:00 p.m12 mdt,	0300-0355	Peking, China Buenos Aires, Argentina	G G	7.12, 9.78 (via Tirana)
Pint. 72 mot	0000-0400	Prague, Czechoslovakia	G	9.69 (MonFri.) 5.93, 7.345, 9.54, 9.63, 9.74, 11.99
11:00-12:25 a.m.	0300-0425	**Johannesburg, S. Africa	F	5.98, 7.27
11:00 p.m1:00 a.m.		HCJB, Quito, Ecuador	G	6.095, 9.56, 11.915
11:10-11:30 p.m.	0310-0330	**Santiago, Chile	F	9.566, 11.81, 15.15
				100 100 100 100 100 100 100 100 100 100


11:30-11:55 p.m.	0330-0355	Tirana, Albania	G	6.20, 7.30
		Vienna, Austria	P	6.155, 9.77
11:30 p.m.·12 mdt.	0330-0400	Moscow, U.S.S.R.	G	7.39, 9.50, 9.61, 9.685, 9.70 (via Sofia)
11:30 p.m.·12:30 a.m.	0330-0430	London, England	G	5.975, 6.12 (via Antiqua, tent.
11:30 p.m12:50 a.m.	0330-0450	Havana, Cuba	G	11.725, 11.76, 11.93
12:00 mdt12:15 a.m.	0400-0415	Budapest, Hungary	G	6.00, 7.215, 9.585, 9.833, 11.91
				(Tues., Fri.)
12:00 mdt,-12:25 a.m.	0400-0425	Bucharest, Rumania	F	5.99, 6.155, 6.19, 9.57, 9.68, 11.775, 11.94
12:00 mdt12:30 a.m.	0400-0430	Oslo, Norway	F	9.645, 11.86 (Sun.)
12:30-1:00 a.m.	0430-0500	London, England	G	6.175 (via Antiqua)
12:50 p.m.·2:00 a.m.	0450-0600	Havana, Cuba	G	11.725, 11.93
1:00-1:15 a.m.	0500-0515	Jerusalem, Israel	G	7.412, 9.815, 11.655
1:00-1:30 a.m.	0500-0530	Lisbon, Portugal	G	6.025, 11.935
1:00-3:00 a.m.	0500-0700	HCJB, Quito, Ecuador	G	6.095, 9.56
1:00-3:30 a.m.	0500-0730	London, England	G	6.175, (via Antigua)
				9.51 (via Antigua, tent. by midsummer)

TO WESTERN NORTH AMERICA						
TIME-PDT	TIME-GMT	STATION	QUAL*	FREQUENCIES, MHz		
4:00-4:15 a.m.	1100-1115	Tokyo, Japan	P	5.99		
4:00-5:25 a.m.	1100-1225	Trans-World Radio, Bonaire, N.A.	G	11.815		
4:00-6:30 a.m.	1100-1330	London, England	G	5.99 (via Sackville), 6.196 (via Antigua), 11.75 (via Tebrau), 11.79 (via Antigua		
4:00-7:00 a.m.	1100 1400	**VOA Washington UCA		tent. midsummer)		
4.00-7.00 a.m.	1100-1400	**VOA, Washington, USA **4VEH, Cap-Haitien, Haiti	G G	5.955, 9.73 9.77, 11.835		
5:00-5:15 a.m.	1200-1215	Tokyo, Japan	Р	5.99		
5:00-5:30 a.m.	1200-1230	**Tashkent, U.S.S.R.	G	9.60, 11.925		
5:10-5:30 a.m.	1210-1230	**Santiago, Chile	F	6.195, 9.566, 11.81, 15.15		
5:15-5:30 a.m.	1215-1230	HCJB, Quito, Ecuador	G	11.745		
5:30-7:00 a.m.	1230-1400	Trans-World Radio Bonaire, N.A.	G	15.255 (Sat., Sun.)		
5:30-9:30 a.m.	1230-1630	HCJB, Quito, Ecuador	G	11.745, 15.115		
6:00-6:15 a.m.	1300-1315	Tokyo, Japan	P	5.99		
6:30-6:50 a.m.	1330-1350	**Santiago, Chile	F	6.195, 9.566, 11.81, 15.15		
6:30-8:00 a.m.	1330-1500	**Delhi, India	F	11.81		
7:00-7:30 a.m.	1400-1430	Tokyo, Japan	G	9.505		
	3 1	**Tashkent, U.S.S.R.	G	9.60, 11.925		
7:00-8:20 a.m.	1400-1520	**Hilversum, Holland	G	11.73 (via Talata)		
7:00-9:55 a.m.	1400-1655	Manila, Philippines (VOP)	F	9.58 (Closes 1555 Sun.)		
8:00-8:15 a.m.	1500-1515	Tokyo, Japan	G	9.505		
8:00-9:00 a.m.	1500-1600	London, England	G	17.84 (via Ascension) also 9.58 (via Sackville Sat., Sun.)		
9:00-9:15 a.m.	1600-1615	Tokyo, Japan	G	9.505		
		London, England	G	9.58, 15.365 (via Sackville), 17.84 tvia Ascension)		
9:04-9:56 a.m.	1604-1656	**Paris, France	G	15.20, 15.30, 15.425, 17.72, 17.80, 17.82, 21.62		
9:15-10.09 a.m.	1615-1809	London, England	G	9.58, 15.365 (via Sackville)		
9:42-9:51 a.m.	1642-1651	Hilversum, Holland	G	15.19, 17.775 (MonFri.)		
10:00-10:15 a.m.	1700-1715	Tokyo, Japan	G	9.505		
10:00 a.m1:00 p.m.	1700-2000	**Kuwait, Kuwait	F	9.555, 9.58, 11.845		
10:09-11:00 a,m.	1709-1800	London, England	G	9.58, (via Sackville)		
11:00-11:09 a.m.	1800-1809	London, England	G	9.58 (via Sackville), 11.815 (via Ascension)		
11:00-11:15 a.m.	1800-1815	Tokyo, Japan	G	15.105		
11:00-11:30	1800-1830	**Kampala, Uganda	F	15.325, (Tues., Thur., Sat., Sun.)		
		Oslo, Norway	F	11.895 (Sun.)		
11:45 a.m1:00 p.m.	1845-2000	**Abidjan, Ivory Coast	G	11.92 (Sun.)		
12 noon-12:15 p.m.	1900-1910	**Papeete, Tahiti	F	11.825, 15.17 (exc. Sun.)		
12:00-12:15 p.m.	1900-1915	Tokyo, Japan	G	15.105		
1:00-1:15 p.m.	2000-2015	Tokyo, Japan	G	15.105		
1:00-2:20 p.m. 1:30-1:50 p.m.	2000-2120 2030-2050	Hilversum, Holland	G F	11.73 (via Talata)		
1:30-2:00 p.m.	2030-2030	**Santiago, Chile **Kampala, Uganda	F	9.566, 11.81, 15.15 9.73 (Sat., Mon. Wed., Fri.)		
2:00-2:15 p.m.	2100-2115	Tokyo, Japan	G	15.105		
2:00-2:30 p.m.	2100-21130	**Brazzaville, Congo	G	15.19		
2:00-3:00 p.m.	2100-2200	**Brazilia, Brazil	G	15.24 (alternates 11.78, 15.245)		
2:30-3:30 p.m.	2130-2230	**Taipei, Taiwan	F	15.225		
3:00-3:15 p.m.	2200-2215	Tokyo, Japan	G	15.105		
3:00-3:30 p.m.	2200-2230	* * Caracas, Venezuela	F	15.40 (varies; MonFri.)		
3:00-5:00 p.m.	2200-2400	**VOA, Washington, USA	G	17.82, 17.895, 21.61		
William Parket		Montreal, Canada	F	5.96 (Mon. Fri.)		
3:30-4:00 p.m.	2230-2300	Jerusalem, Israel	G	9.435, 9.815, 11.655, 15.10, 15.485		
3:30-4:20 p.m.	2230-2320	Johannesburg, S. Africa	F	5.98, 9.585, 11.90		
3:30-5:30 p.m.	2230 0030	Moscow, U.S.S.R.	G	9.635, 9.78, 12.05, 15.14, 15.18, 15.455, 17.72		
3:50-4:10 p.m.	2250-2310	**Santiago, Chile	F	9.566, 11.81, 15.15		
4:00-4:30 p.m. 4:00-5:00 p.m.	2300-2330 2300-2400	Tokyo, Japan **Pyongyang, Dem.	G F	15.105		
4.00-3.00 р.ш.	2300-2400	, yongyang, Dem.	,	11.535, 15.63		

Put Professional Knowledge and a

# **COLLEGE DEGREE**

in your Electronics Career through



by correspondence, while continuing your present job. No commuting to class. Study at your own pace. Learn from complete and explicit lesson materials, with additional assistance from our home-study instructors. Advance as fast as you wish, but take all the time you need to master each topic. Profit from, and enjoy, the advantages of directed but self-paced home study.

The Grantham electronics degree program begins with basics, leads first to the A.S.E.T. degree, and then to the B.S.E.E. degree. Our *free* bulletin gives complete details of the program itself, the degrees awarded, the requirements for each degree, and how to enroll. Write for *Bulletin E-77*.

# Grantham College of Engineering 2000 Stoner Avenue

P. O. Box 25992

Los Angeles, CA 90025

Worldwide Career Training thru Home Study
CIRCLE NO. 27 ON FREE INFORMATION CARD

# COMPUTER MUSIC?



# OUR EQUALLY TEMPERED D'A CONVERTER MAKES IT EASY!

- : 5+ octaves of control voltage from 6 bits of data.
- : hand-shaking logic.
- : Use with any processor.
- : drives even the simplest linear oscillators & filters.

# 8780 D/A CONVERTER KIT....\$34.95

(plus \$1.00 postage for mail orders)

8782 ENCODED KEYBOARD .... \$109.95 .. wt. 20 lbs. COMPLETE SYNTHESIZER PACKAGES AS LOW AS \$239 MODULES; VCO's, VCF's, NOISE SOURCES, & MORE \* keyboards shipped freight collect

DETAILS IN OUR FREE CATALOG



DEPT 5-P 1020 W. WILSHIRE BLVD. OKLAHOMA CITY, OK 73116

Rep. Korea

(variable)

# **HEAR-IT-YOURSELF**



This is a Speakerlab 7, a 4element acoustic suspension speaker kit you can assemble yourself in an hour with simple tools.

It saves you up to 50% over comparable ready made systems. Read about the S7 and other systems and raw speakers we sell in a new 40 page catalog. It's a factpacked manual with chapters on acoustic theory, enclosures, choosing drivers and design principles.

And it's free. Just write us and ask for the most complete catalog/manual ever written on speaker building.





# Our whole family helped assemble this wonderful Schober Organ... and now we all play it!

Talk about real *tamily* fun! We all worked together, for a few hours almost every day. Almost too soon, our Schober Organ was finished. Our keen-eyed daughter sorted resistors. Mom soldered transistor sockets, although she'd never soldered anything before. And it did our hearts good to see the care with which our son—he's only 12—installed the transistors. Me? I was the quality control inspector—they let me do the final wiring. Our completed Schober Organ compares favorably with a "ready-made" one costing twice as much! (The five models range from \$650 to \$2850.)

Just send the coupon for the fascinating Schober color catalog (or enclose \$1 for a 12-inch LPrecord that lets you hear as well as see Schober quality)

43 West 61st Str  Please send Enclosed ple	
NAME	
ADDRESS	
CITY	STATE ZIP

THE RESERVE		APPROXIMATION SHOW A SERVICE AND A SERVICE A		
4:00-4:30 p.m.	2300-2330	London, England	G	6.175, 9.51 (via Sackville),
4:30-5:00 p.m.	2330-2400	**Radio Clarin,		9.58 (via Ascension)
	2000 2 100	S. Domingo, Dom. Rep.	G	11.70 (irregular MonFri.)
4:30-5:30 p.m.	2330-0030		G	6.12 (via Antigua tent, by
5:00-5:15 p.m.	0000-0015	Tokyo, Japan	G	midsummer) 6.175, 9.51 (via Sackville) 15.105
5:00-6:00 p.m.	0000-0100	"VOA, Washington, USA	G	11.83, 11.895, 15.40
5:30-6:00 p.m.	0030-0100	Moscow, U.S.S.R.	G	9.635, 9.78, 12.05, 15.14, 15.18,
F 00 0 00				15.455, 17.72
5:30-6:30 p.m.	0030-0130	**Trans-World Radio, Bonaire, N.A.	G	11.925
5:30-8:30 p.m.	0030-0330	London, England	G	6.12 (via Antigua, tent. by
		10 A		midsummer) 6.175 (via Sackville),
				9.51 (via Greenvitte),
5:40-8:00 p.m.	0040-0300	HCJB, Quito, Ecuador	G	9.58 (via Ascension) 9.56, 11.915
6:00-6:15 p.m.	0100-0115	Tokyo, Japan	G	15.105
6:00-6:30 p.m.	0100-0130	Moscow, U.S.S.R.	G	9.635, 9.78, 12.05, 15.14,
		ACCUPANT OF THE PARTY.		15.18, 15.455
6:00-7:00 p.m.	0100-0200	Taipei, Taiwan	F	15.425, 17.89
3:00-8:00 p.m.	0100-0300	Melbourne, Australia	G	15.32, 17.795
6:00-9:00 p.m. 6:10-6:30 p.m.	0100-0400	Madrid, Spain	F	6.08, (alternate 6.065), 11.88
7:00-7:30 p.m.	0110-0130 0200-0230	**Santiago, Chile Moscow, U.S.S.R.	F	6.195, 9.566, 11.81, 15.15
:30-8:00 p.m.	0230-0300	Stockholm, Sweden	F	9.635, 9.78, 11.86, 12.05, 15.14 9.695, 11.705
TELEVILLE III 131		Moscow, U.S.S.R.	G	9.635, 9.78, 11.86, 15.14
:00-8:15 p.m.	0300-0315	Tokyo, Japan	G	15.105
:00-8:30 p.m.	0300 0330	Kiev, U.S.S.R.	G	9.58, 9.635, 9.78, 11.86
		Seoul, Rep. Korea	F	11.86
:00-8:55 p.m.	0300-0355	Moscow, U.S.S.R.	G	9.655, 12.05
.00-0.33 p.iii,	0200-0223	Peking, China	G	7.12, 9.78 (via Tirana), 11.445, 12.055,
:00-9:20 p.m.	0300-0420	**Johannesburg, S. Africa	F	15.06, 15.385, 17.735, 17.855 5.98, 7.27
:00-10:00 p.m.	0300-0500	HCJB, Quito, Ecuador	G	6.095, 9.56, 11.915
:10-8:30 p.m.	0310 0330	**Santiago, Chile	F	6.195, 9.56, 11.81, 15.15
:20-9:25 p.m.	0320-0425	**TIFC, San Jose, Costa	F	6.035, 9.645, (opens 0300 Sat., Sun.)
:22-8:28 p.m.	0322-0328	Rica Erevan, U.S.S.R.	G	9.54, 9.735, 11.69, 15.14
				(Sat./Tue./Wed./Fri.)
:30-9:00 p.m.	0330-0400	Moscow, U.S.S.R.	G	9.54, 9.58, 9.635, 9.735,
				9.78, 11.69, 15.14, 11.87, 12.00, 12.05,
:30-9:15 p.m.	0330-0415	Berlin, Ger. Dem. Rep.	F	15.10, 15.21
:30-9:30 p.m.	0330-0413	London, England	G	11.89, 12.00 6.12 (via Antiqua tent. midsummer)
	0000 0100	eondon, England	ď	6.175 (via Sackville)
:00-9:15 p.m.	0400-0415	Tokyo, Japan	G	15.105
:00-9:30 p.m.	0400-0430	Osto, Norway	F	6.18, 9.55, 9.645
		Budapest, Hungary	F	6.00, 7.215, 9.585, 9.833, 11.91
		Montreal, Canada	G	(Tue., Fri.)
:00 p.m12:30 a.m.	0400-0730	Moscow, U.S.S.R.	G	9.655, 11.765 9.54, 9.58, 9.635, 9.71, 9.78, 11.69,
		The little of th		11.87, 12.00, 12.05, 15.10, 15.21
:30·10:00 p.m.	0430-0500	Berne, Switzerland	G	9.725, 11.715
20 12 22		Sofia, Bulgaria	F	9.70 (alternate 9.705)
:30-12:30 a.m.	0430-0730	London, England	G	6.175 (via Antiqua)
0:00-10:15 p.m.	0500-0515	Jerusalem, Israel Tokyo, Japan	F G	7.412, 9.815, 11.655
0:00-10:30 p.m.	0500-0530	Lisbon, Portugal	F	15.105 6.025, 11.935 (varies)
0:00-11.20 p.m.	0500-0620	Hilversum, Holland	G	6.165, 9.715, (via Bonaire)
0:00-12 mdt.	0500-0700	HCJB, Quito, Ecuador	G	6.095, 9.56
0:00 p.m.·12:30 a.m.	0500-0730	London, England	G	6.175 (via Antiqua)
0.20 10.50	0530 0550	0.1		9.51 (via Antiqua tent. by midsummer)
0:30-10:50 p.m.	0530-0550	Cologne, Ger. Fed. Rep.	G	5.96 (via Antiqua)
1:00-11:15 p.m.	0600-0615	Tokyo, Japan	G	6.10 (via Malta), 6.185, 9.545 9.505
1:00-11:30 p.m.	0600-0630	Oslo, Norway	Р	6.18, 9.645 (Sun.)
		Seoul, Korea	F	9.73
1:00 p.m12 mdt.	0600-0700	Buenos Aires, Argentina	G	9.69 (MonFri.)
1:25 p,m1:25 a.m.	0625-0825	**Kuala, Lumpur, Malaysia	G	15.275
1:30 p.m12:50 a.m. 2:00-12:15 a.m.	0700-0715	**Hilversum, Holland Tokyo, Japan	G	9.63 (via Bonaire) 9.505
:00-1:15 a.m.	0800-0815	Tokyo, Japan	G	9.505
:00-2:20 a.m.	0800-0920	**Hilversum, Holland	G	9.715 (via Bonaire)
00-3:00 a.m.	0800-1000	Manila, Philippines (FEBC)	F	11.92
00-7:00 a.m.	0800-1400	**Port Moresby,	G	4.89
	0000 0015	Papia-New Guinea Tokyo, Japan	G	9.505
00·2:15 a.m.	0900-0913			
	0900-0915 0930-0950	**Santiago, Chile	G	6.195, 9.566, 11.81, 15.15
:00-2:15 a.m. :30-2:50 a.m. :00-3:30 a.m. :50-4:10 a.m.			G G	6.195, 9.566, 11.81, 15.15 5.99

<sup>&</sup>quot;Not intended for North America, but receivable satisfactorily

Days refer to local date in target area.

# ELECTRONICS MARKET PLA

REGULAR CLASSIFIED: COMMERCIAL RATE: For firms or individuals offering commercial products or services, \$2.25 per word. Minimum order \$33.75. EXPAND-AD CLASSIFIED RATE: \$3.35 per word. Minimum order \$50.25. Frequency discount; 5% for 6 months; 10% for 12 months paid in advance. READER RATE: For individuals with a personal item to buy or sell. \$1.35 per word. No minimum! DISPLAY CLASSIFIED: 1" by 1 column (2-1/4" wide). \$260.00. 2" by 1 column, \$520.00, 3" by 1 column, \$780.00. Advertiser to supply film positives. For frequency rates, please inquire.

GENERAL INFORMATION: Payment must accompany copy except when ads are placed by accredited advertising agencies. First word in all ads set in caps. All copy subject to publisher's approval. All advertisers using Post Office Boxes in their addresses MUST supply publisher with permanent address and telephone number before ad can be run. Advertisements will not be published which advertise or promote the use of devices for the surreptitious interception of communications. Ads are not acknowledged. They will appear in first issue to go to press after closing date. Closing Date: 1st of the 2nd month preceding cover date (for example, March issue closes January 1st, Send order and remittance to POPULAR ELECTRONICS, One Park Avenue, New York, New York 10016. Attention: Hal Cymes

### FOR SALE

FREE! Bargain Catalog-I.C.'s, LED's, readouts, fiber optics, calculators parts & kits, semiconductors, parts. Poly Paks, Box 942PE, Lynnfield, Mass. 01940.

GOVERNMENT and industrial surplus receivers. transmitters, snooperscopes, electronic parts, Picture Catalog 25 cents, Meshna, Nahant, Mass. 01908.

LOWEST Prices Electronic Parts. Confidential Catalog Free, KNAPP, 3174 8th Ave. S.W., Largo, Fla. 33540.

ELECTRONIC PARTS, semiconductors, kits, FREE FLYER, Large catalog \$1.00 deposit. BIGELOW ELECTRONICS. Bluffton, Ohio 45817.

RADIO\_T,V. Tubes\_36 cents each. Send for free catalog. Cornell, 4213 University, San Diego, Calif. 92105.

AMATEUR SCIENTISTS, Electronics Experimenters, Science Fair Students...Construction plans-Complete. including drawings, schematics, parts list with prices and sources...Robot Man - Psychedelic shows - Lasers -Emotion/Lie Detector — Touch Tone Dial — Quadraphonic Transistorized Ignition — Burglar Alarm Sound Meter...over 60 items. Send 50 cents coin (no stamps) for complete catalog. Technical Writers Group, Box 5994, University Station, Raleigh, N.C 27607.

METERS—Surplus, new, used, panel or portable. Send for list, Hanchett, Box 5577, Riverside, CA 92507.

MECHANICAL, ELECTRONIC devices catalog 10 cents. Greatest Values - Lowest Prices, Fertik's, 5249 "D", Philadelphia, Pa. 19120.

SOUND SYNTHESIZER KITS-Surf \$12.95. Wind \$12.95. Wind Chimes \$17.95, Electronic Songbird \$6.95, Musical Accessories, many more. Catalog free. PAIA Electronics. Box J14359, Oklahoma City, OK 73114.

BUGGED??? New locator finds them fast. Write, Clifton. 11500-L N.W. 7th Avenue, Miami, Florida 33168.

YOU WILL SAVE BIG MONEY! Surplus, Clearouts. Bankruptcy, Inventory, Deals, Catalog \$1 (redeemable). ETCOA Electronics, Box 741, Montreal, H3C 2V2, U.S. Inquiries.

HEAR POLICE/FIRE Dispatchers! Catalog shows exclusive directories of "confidential" channels, scanners, Send postage stamp. Communications. Box 56-PE, Commack, N.Y. 11725.

UNSCRAMBLERS: Fits any scanner or monitor, easily adjusts to all scrambled frequencies. Only 4" square \$29.95, fully quaranteed. Dealer inquiries welcomed. PDO Electronics, Box 841, North Little Rock, Arkansas 72115. RECONDITIONED Test Equipment, \$0.50 for catalog Walter's Test Equipment, 2697 Nickel, San Pablo, CA

POLICE, Fire monitors, scanners, crystals, CB Transceivers, New Crystal-less scanners. Discount priced. Box 19224, Denver, CO 80219.

TELETYPE EQUIPMENT for sale for beginners and experienced computer enthusiast. Teletype machines, parts. supplies. Catalogue \$1.00 to: ATLANTIC SALES, Nautilus Ave., Brooklyn, NY 11224, Tel: (212) 372-0349.

JAPANESE TRANSISTORS, all transistors original factory made, Free catalog, West Pacific Electronics, P.O. Box 3879, Torrance, CA 90510,

ELECTRONIC ignition: Capacitor-Discharge, pointless. Auburn Sparkplugs. Wheel Stabilizers, Information 20 cents. Anderson Engineering, Epsom, N.H. 03234.

WHOLESALE C.B., Scanners, Antennas, Catalog 25 cents. Crystals: Special cut, \$4.95, Monitor \$3.95. Send make, model, frequency, G. Enterprises, Box 461P, Clearfield, UT

COMPUTER HOBBYISTS—classified advertising newsletter. \$3.75/year. Free Sample. ON\_LINE, 24695 Santa Cruz Hwy., Los Gatos, CA 95030.

SURPLUS COMPONENTS, Communication and test equipment. Illustrated catalog 25 cents. E. French. P.O. Box 249, Aurora, Illinois 60505.



# ORGAN KITS **KEYBOARDS**

THE ULTIMATE IN DESIGN AND SOUND

Demo Record & Brochure \$1.00

DEVTRONIX ORGAN PRODUCTS, Dept. C 5872 Amapola Dr. • San Jose, CA 95129

SURPLUS 'SMART' TERMINALS, components, serious music synthesizer kits, plans, parts, and more. Send SASE for FREE INFO Package. CFR Associates, POBF, Newton, N.H. 03858.

CB RADIOS, monitors, crystals, CD ignitions, Southland, Box 3591-B. Bavtown, Texas 77520.

CB CRYSTALS over 20,000 standard and specials in stock from 6.0 MHz to 45.0 MHz. Call or write for information package. Dealer inquiries invited. Roberts Electronics Sales, 73563 29 Palms Highway, 29 Palms, California 92277. (714) 367-6235

SURPRISES GALORE! Projects, ham radio, music synthesizers, etc. IC's pots, hardware, crystals, keyboa sistors, etc. Send 13 cents stamp for catalogue. UTEP, Box 26231B, Salt Lake City, Utah 84125.

BUILD YOUR OWN SPEAKERS AND SAVE UP TO 50%.

Send fire our free fact packed 40 page catalog manual and learn row to assemble your own multi-element street. learn row to assemble your own multi-element sters speakers from scratch or from kirs. Our catalog include chapters on design construction, a overs enclosures midrarges woofers, tweeters and horns. Write us today

SPEAKERLAB
Dept PE A 5500 35th % E
Seattle Washington 98105



BUILD AND SAVE, TELEPHONES, TELEVISION, DETEC-TIVE, BROADCAST Electronics. We sell construction plans with an Engineering Service. Speakerphones, Answering Machines, Carphones, Phonevision, Dialers, Color TV Converters, VTR, Games, \$25 TV Camera, Electron Microscope, Special Effects Generator, Time Base Corrector, Chroma Key, Engineering Courses in Telephone, Integrated Circuits, Detective Electronics, PLUS MUCH MORE, NEW Super Hobby Catalog PLUS year's subscription to Electronic News Letter, \$1.00. Don Britton Enterprises, 6200 Wilshire Blvd., Los Angeles, Calif. 90048.

NAME BRAND Digital/Analog Test Equipment, Discount prices. Free catalog. Salen Electronics, Box 82, Skokie, II-

TELEPHONES UNLIMITED, Equipment, Supplies, All types, Regular, Keyed, Modular. Catalog 50 cents. Box 1147E, San Diego, California 92112. CB RADIOS-Police Scanners, Wholesale only!! Send letterhead for lowest prices anywhere. Four Wheeler, 10PE



IN SECONDS YOU'RE SCANNING THE ASTOUNDING UNIVERSE, able to see and study the breath-taking cosmos as perhaps you never have before awesome vastness, unabelievable orderliness, stark silent beauty. All the fascinating heavenly mysteries are yours to enter and explore. This new reflector telescope makes it easy for everyone to span a thousand light-years to space-age enjoyment of the heavens and outdoors. No complicated set up! Just insert the eyepiece, focus, and its big 3½ field of view gives you more stars in a single view than any other type of telescope. Bright, crisp, finely resolved images to capture your interest and imagination. It's probably the easiest to use telescope ever... over your shoulder, in your lap, on a tripod. Or just rotate the spherical base on its own mount for use on a table, car hood. Take it anywhere (only 17", 10 lb.), Top quality optical system. 4½ 1/4 parabolic primary mirror (½ wave, 17" F.L.); prealigned ½ wave diagonal on a coated optical window seals optics from moisture and dust; 28mm Kellner eyepiece (gives 15X, higher without other eyepiece or Barlow). Fast focusing (25' to infinity), Bright Scharfanian red (doesn'timpair night vision); adj. carrying strap. A 'first'' scope "must" an ideal second scope!

There is no other telescope like it. NO. 2001 AV

		m 110. Edo 11tt
	COMPLETE AND	MAIL COUPON NOW
		Edscorp Bidg., Barrington, N. J. 08007 Send me  "unique Edmund Telescope(s) #2001AV @ \$149.95 ea \$
į	Charge my American Exp  BankAmericand Master Chg	Service & Handling Charge \$ 1 00  Enclosed is Check   M 0  For TOTAL of \$
ı	Interbank No.	Signature
ļ	Card NoExpiration Date	Name(Please Print)
ŀ	30-DAY MONEY-BACK GUAR- ANTEE. You must be satis- fied or return any purchase	Address
L	in 30 days for full refund.	StateZıp

HELPING TO DEVELOP AMERICA'S TECHNOLOGY FOR OVER 30 YEARS. CIRCLE NO. 21 DN FREE INFORMATION CARD

4500 UNUSUAL BARGAINS FOR HOBBYISTS. SCHOOLS, NDUSTRY

GIANT FREE

164 PG. CATALOG

Patent

Pendino

EDMUND SCIENTIFIC CO. 300 Edscorp Bldg. Barrington N.J. 08007 America's Greatest

Science • Optics • Hobby Center (609) 547-3488

# SIZE

# MICRO MINI MIKET WIRELESS MICROPHONE

World's smallest; solid state, self-contained. Picks up and transmits most sounds without wires up to 300 ft. through FM Rawithout wires up to 300 ft. through FM Radio. Use as mike, ampft, alarm & alert sys., hot line, baby sitter, etc. Money back guar. B/A, M/C cds, COD ok. \$18.95 plus \$1.00 post. & hdlg. Calif. res. add tax. Mail orders only. Qty. Disc. Avail. AMC SALES, INC. Dept. 23. Box 928 - Downey, Calif. 90241

POWERFUL, ADJUSTABLE, REGULATED, THREE OUT-PUT POWER SUPPLY and 900 easily removable parts in complete CARTRIVISION television recorder electronic assembly with documentation. Perfect for MICROPROCESSOR, IC, transistor, television, CB radio applications, \$21.45. Free brochure. MADISON ELEC TRONICS, INCORPORATED, 369, D55, Madison, Alabama 35758. SATISFACTION GUARANTEED.

WIRE—Hookup, wire-wrap, ribbon cable, connectors, etc. Send 13 cents stamp for complete list. Ram Electronics. Box 336-P, Brookhaven, N.Y. 11719.

DIAGRAM MANUALS, Television-Radio, Iwelve volumes regular \$48.25 value, only \$19.85. Supreme Publication

TV PROJECTION Lens with detailed instructions, \$15.95. Info: JG Calor TV, Box 63. Montgomery, N.Y. 12549.

CARBON FILM RESISTORS 1/4W, 1/2W - 1.7 cents each. FREE sample / specifications. Other components. COM-PONENTS CENTER, Box 134P, New York, N.Y. 10038.

WEATHER MAP RECORDERS (FACSIMILE) removed from commercial service. Copy latest National and Local Weather information also Satellite Photographs, Learn how! Send \$1.00, Complete details. Atlantic Sales, 3730 Nautilus Avenue, Brooklyn, N.Y. 11224. Tel: (212) 372-0349.



TV CAMERAS \$125 (new), Cartrivision video heads, \$12. Automation Systems, 124 Lundy Lane, Palo Alto, Calif.

MORSE KEYBOARD Software, CDP-1802, 256 Bytes, \$3.00, WA6UYV, 4956 Andrea Blvd., Sacramento, CA 95842.

20 KEY ITEMS of transistor circuits. Fifty pages of inside little known facts. Send \$5.95. No COD. Rebekron, 511 Coachlight, Hazelwood, MO 63042.

MAY GOODIES: 555-39 cents, 741-29 cents, 747-49 cents FairchIld jumbo LED's red 12/\$1, green 8/\$1, 2N3055-88 cents. Free catalog. DIAMONDBACK, Box 194P. Spring Valley IL 61362.

# ANYONE CAN SOLDER WITH-DO-IT-YOURSELFERS!

Let Kester solder aid you in your home repairs or hobbies. A radio, TV, model train, jewelry, plumbing, etc. Save money — repair It yourself. Send self-addressed stamped envelope to Kester for a FREE Copy of "Soldering SImplified".

KESTER SOLDER / 4201 Wrightwood Ave Chicago, III, 60639

FREE CATALOG Solar Cells Ni Cads Kits Calculators Digital Walch Modules, Ultrasonics, Strobes, LEDS, Transistors, IC's, Unique Components, Chaney's, Box 27038 Denver Colorado 80227

BUILD YOUR own cushion couch send \$3.95 to: Custom Craft, 3819 Burke Ave. N, Seattle, WA 98103 for complete plans and assembly Instructions.

FREQUENCY ALLOCATION CHART 2Khz-200Ghz. Send \$2.00. Collins Chart Co., Box 1067, Coronado, CA 92118.

# 24 HOUR CB CRYS

Thousands of specials in stock. Regulars too. FREE CATALOG. Phone orders: (612) 633-1318, 8:00 A.M. - 10:00 A.M. CST. FBCO - 2928-14th St. N.W New Brighton, MN. 55112

EPROM 5203Q \$6.00, 5213 Character Generators \$6.00, 63XX Series ROMS, TTL, MOS, 64KBIT Memory Boards 540,00. Cartrivision TV Cameras and many other parts. Free Brochure, Alteer Electronics, Box 60716, Sunnyvale California 94088



B&K TEST EQUIPMENT, Free Catalog, Free shipping. Dinosaur discounts. Spacetron-B, 948 Prospect, Elmhurst, IL 60126

RADAR DETECTOR KIT Build a long range radar detector with over one mile range. Kil comes with complete documentation and drilled, etched and plated PC board, Only \$4.95. Thousands sold nationally. Satisfaction guaranteed. Same day shipment, J.B. Saunders Company, 3050 Valmont, Boulder, Colorado 80301.

RESISTORS AND CAPACITORS 1/4w 5% Resistors \$8.95/m 100 min value. 1/2w 5% resistors \$9.95m Capacitor info: 800-323-1554 or Rik-Tronics (312) 452-6888 DISCOUNT PRICES! Scanners. CB Radios. Antennas Hardware, Wire, Lubricating Oil, List 25 cents, Eastwood Products, Orlskany, N.Y. 13424.

# HIGH FIDELITY

DIAMOND NEEDLES and Steren Cartridges at Discount prices for Shure, Pickering, Stanton, Empire, Grado and ADC. Send for free catalog, LYLE CARTRIDGES, Dept. P. Box 69, Kensington Station, Brooklyn, New York 11218.

SAVE 50% build your own speaker system write: McGee Radio Electronics, 1901 McGee Street, Kansas City, Missouri 64108.

MIXERS - Preamps - Speakers. Top Quality Kits -Plans — Parts. Send 25 cents for catalog. Audio Design & Engineering Co., P.O. Box 154, Lee, Mass. 01238, (413) 243-1333.

RECTILINEAR RESEARCH CORP, would appreciate comments from interested partles on the feasibility of offering our highly rated Models 5a and 7a fully assembled, wired and tested LESS CABINET at very substantial savings. Freight prepaid within UPS zone. Detailed drawings for enclosure included. Franchised or non-franchised dealers can participate. To assist in this survey, write: Kit Division/PE, Rectilinear, 107 Bruckner Boulevard, Bronx. N.Y. 10454. (212) 585-9400.



DIVIDERS

ADVANCED

MCROCOMPUTER
P. O. BOX 17329
IRVINE, CALIFORNIA 92713
PHONE (714) 988-3865

100 PIECES MIX TAKE 10% DISCOUNT

6800

STARTER SET

Only 68 Buchs 568 00 You seet all 6800 8 to CPU 131 6850 AC15 4161 2107 RAMs

8080A

STARTER SET

All shipments first class or UPS in U.S. or add 5% for shipping and handling. Minimum order \$10,00 California Residents add 6% tax. Foreign add 8%

ORDER YOUR NEW CATALOG NOW I

Buy

BARREL KITS

AND CHOOSE THE

Free

码

12 for

\$1.98 No. 5E3302

BARREL KIT #128

Large mfgr dumped 100's lbs into barrels, Includ 741s, LM-380-8, 703, 66

10 for \$1.98

BARREL NIT #39 2N3055 HOBBY TRANSISTORS

KIT #26 PLASTIC

TRANSISTORS
100 for
\$1.98 Untested
Type T0-92 (TU-18),
manufacturers, variety
2N #'s. Cat.No 5E2604

MOSFET TRANSISTORS 60 for \$1.98

leaders TO-18 or rs UHF transis Cat.No. 5E 2429

30 for 51.98 100 100

ingles, duals, variety alues, styles, big\_ones nall ones, Cat.No. 5E2

BARREL KIT #1 SN7400 DIP IC'S.

75 for \$1.98

Marked 14 and/or with pin dips, may include ga registers, flip flops, co ers. 5E 2415 Untest

1

\$1.98 allouts of the far 2N:1055. SE 2617 10

15 for ( )

W\* 1 lb. 5E3245

# Your choice of any kit di BARREL KIT #229 KIT #237 LED DISPLAY DEADOUTS Pina %" long, 1/10" anacling. For displays, keyboards, with a buyl Untested No. 52328 BARREL KIT #210 A/ CLOWIN' PANELS \$1.98 BARREL KIT #210 A/ CLOWIN' PANELS \$1.98 \$1.98 \$2.20 \$3 for \$1.98 \$2.20 \$3 for \$1.98 \$3 for \$2.20 \$4.20 \$3 for \$1.98 \$4.20 10 for \$1.98 BARREL KIT #184 BARREL KIT #182 4-WATT METAL FILM JUMBO RED LEDS 15 for \$1.98 150 for \$100 100% material, user car cellation from factor dumps, 3V 10 mils, Fo \$1.98 00% metal film resis-ors. Long leads. 5E3413 BARREL KIT #159 MODULAR SWITCHES MAGNIFIED MAN-3's MODULAR SWITCHES 25 for \$1.98 Central ab switches. TV-makers excess. Dpd. 6pd., etc. Brand nave Cat. No. \$E3150 magnifer. Factory discontinued line. 100 % material. Cat. No. \$E3252 i.o. ess. Den. No. SE 3150 rial, Cat. No. SE 3350 IARREL KIT #135 MICRO MINI LAMPS CALCULATOR CHIPS 20 for \$1.98 | 1 or. | 15 for | 1 st. | 1 or. | 1 st. | 1 or. sted Cat. No. 5E3258 BARREL KIT #109 TERMINAL STRIPS 100 for \$1.98 BARREL KIT #112 MICRO MINI LEDS 40 for \$1.98

he tiny leds, axial, up-of Monsanto, Litronix, try of colors. Yield or better, 5E3138

BARREL KIT #76
1-WATT ZENERS
100 for \$1.98

BARREL KIT #56
POWERS! POWERS! BARREL KIT #54
B DIGIT READOUTS

BARREL #91 SILVER MICAS 100 for \$1.98

50 for \$1.98

BARREL KIT #92
3 AMP EPOXY
RECTIFIERS Unicated

100 for \$1.98

Cat. No. 5E 2724

BARREL NIT #31

METALLIC

RESISTORS

100 for \$1.98

Made mostly by Corning the finest resistor made Mostly Wo watters 1 % to

NEW FACTORY ARRANGE-MENTSI Why mix 'em' They decided to "bag" anme types, than throw bags into barrels we DON'T TEST! You test 'em yourself. Buy types of your choice at BARREL PRICES!

LINEARS

der by Cat. No. 5E 3171

and Type no.

LM300M 30 for \$1.98	LM1810M 30 for 1.98
LM300W 30 for 1.98	LM1810M 30 for 1.98
LM300W 30 for 1.98	LM2111M 50 for 1.98
LM319W 30 for 1.98	LM2901M 30 for 1.98
LM339W 30 for 1.98	LM2901M 30 for 1.98
LM339W 30 for 1.98	LM7528M 30 for 1.98
LM300M 30 for 1.98	LM7528M 30 for 1.98
LM3130M 30 for 1.98	LM7528M 30 for 1.98
LM130M 30 for 1.98	LM7528M 30 for 1.98
LM130M 30 for 1.98	LM7548M 30 for 1.98
LM130M 30 for 1.98	LM7548M 30 for 1.98
LM130M 30 for 1.98	LM7548M 30 for 1.98
LM130M 30 for 1.98	LM7548M 30 for 1.98
LM130M 30 for 1.98	LM7548M 30 for 1.98
LM130M 30 for 1.98	LM7548M 30 for 1.98
LM130M 30 for 1.98	LM7548M 30 for 1.98
LM130M 30 for 1.98	LM7548M 30 for 1.98
LM130M 30 for 1.98	LM7548M 30 for 1.98
LM180M 30 for 1.98	LM7548M 30 for 1.98
LM180M 30 for 1.98	LM180M 30 for 1.98
LM180M 30 for 1.98	LM180M 30 for 1.98
LM180M 30 for 1.98	LM180M 30 for 1.98
LM180M 30 for 1.98	LM180M 30 for 1.98
LM180M 30 for 1.98	LM180M 30 for 1.98
LM180M 30 for 1.98	LM180M 30 for 1.98
LM180M 30 for 1.98	LM180M 30 for 1.98
LM180M 30 for 1.98	LM180M 30 for 1.98
LM180M 30 for 1.98	LM180M 30 for 1.98
LM180M 30 for 1.98	

\$1.98 1.98 100 for Pak' EXCLUSIVE Avg. Ship.

Each kit carries a money-back guarantee! Test 'em yourself 'n save! Includes 100% material, too!



BARREL KIT #225
| SOUND TRIGGERS | SOUND 3 for

\$1.98 f. ozs.
"Ifand clap" sensities crystal mike amplifier, triggers fi SCR. cst. No. 55355 li
BARREL KIT #2037 CALCULATOR
KEYBOARDS

It's true! 20-key, 4 function keyboards at ridiculous give-away, Wt, 12 ozs Cat. No. 5E 3524

Gat. No. 55 3524

BARREL NIT #192

NYLON GEARS

10 for

\$1.98

Wide Variety of alzes 1" to 3" gears for the mechanical gear train hobbyical.
Wt. 10 oza. No. 5E3427

BARREL KIT #181 MICRO ZENERS 100 for \$1.98 1-Watt, tiny, 100 % mate-rial, from 2V to 30V. Axia-leads. No shorts, no opena DO-7 & micro epoxy units Cat. No. 5£3368

BARREL KIT :154 CLOCK CHIPS 20 for \$1.98 We gathered an assortment of clock chip, alarm, caten-

BARREL KIT #131 TANTALUM ELECTROS 100 for \$1.98 ELECTROS 30 for \$1.98 Mixed, marked prime, to grade asst. values, vo ages. Cat. No. 5E3255

BARREL KIT #108
TO-5 PLASTIC
TRANSISTORS
Cat.No. 5E 3101 Wide asst, of terminal strip connectors, from 1 contact up. Strip manufacturers barrel dump is your gain. 40 for \$1.98 ncludes PNP, NPN, 2N-1638, 2N3641, 2N5000 eries, etc. Untested

BARREL HIT 28 BARREL HIT 287 LITRONICS LED NATIONAL IC BONAN READOUTS 10 for \$1.98

BARREL KIT #71 CAPACITOR SPECIAL TO PCS 100 PCS \$1.98

BARREL KIT #40 PNP HIGH-POWER TRANSISTORS

10 for firming 20 for \$1.98 sergain of a lifetime! se got was 1 barrel blisdor digit 'types, Mulexeil, Car ser germanium To BARREL KIT #27 PREFORMED DISCS

PREFORMED RESISTORS 200 for \$1.98 150 for \$1.98 inventor;

BARREL KIT #17 LINEAR 4 7400 DIPS 100 for U-TEST # \$1.98 Untested rnal numbers of raw fac-ry stock. Cat.No 5E 2431 EM-N-

BARREL NIT : 75 for \$1.98 ose, antenna, who know Cat.No. 5£2422100 % g

BARREL KIT #2 LINEAR OR AMPS DIPS 75 for Un tested \$1.98
May include 709's, 74
703's, 560 series, 566
cludes, 5E2416

100 for KIT \$1.98 #202 Distributor unloads! cludes AC, DC, RF, au 4-9 pln, all kinds, Wt. 1 Cat No. 5E3527 PLUGS SOCKETS

BARREL KIT #191 CARBOFILM RESISTORS

800\* for \$1.98 \*.1/2 pound, approx. 1/a, 1/4 watters, Asst values, Un-marked, Cat. No. 5E3445

BARREL KIT #163 MINI TRIM POTS 30 for 1 os 51.98

Asst. values 100 to 1 mrg. What a buy. Single turn. 14 W, Wt. 6 oz. 5E3345 BARREL KIT #145

MINI TRANSFORMER 15 for \$1.98 outputs, into stage and audio, Only sq. Wt. 2 lbs. 5E3294

BARREL KIT #127 AXIAL ELECTROS 40 for 51.98

BARREL KIT #101 RESISTOR SPECIAL 200 for \$1.98

Includes: 1/6, 1/4, 1/2, 1 watters, carbon. 8 100 % good, 5E3054 BARREL KIT :86

O for \$1.98 Untested 40 for ly's. 727's, singles, t es, etc. 33 to 0.6, B om factory, all mixe ye fun! 5£2859

10 for \$1.98 100 for actory returns such umbers as MAN-4's, MAN-'s, MAN-3's, 11 barrets &

100 for \$1.98

BARREL KIT #25 METAL CAN TRANSISTORS

100 for \$1.98

BARREL KIT #14 PRECISION RESISTOR 200 for \_\_\_\_\_ Marked and unmarked 1/4 1/2, 2 watta, No 5E2428

ADRACS 40 for \$1.98 SCRS, TRIA \$1.98 Raw factory Terms: Add postage Rated: net 30 Phone: Wakefield, Mass. (617) 245-3829 Retail: 16-18 Del Carmine St., Wakefield.

POLY

BARREL KIT #5 SCRS, TRIACS,

25 for LAMPSING \$1.98 Distributor unloads barrels of asstd hulbs, pop'l'r voltages to 24V. Screw & bayonet. Wt. 4 ozs. No. 5E 3561

BARREL KIT #201 6V INDICATORS w/leads

15 for \$1.98 Test lamp manufactured dumps inventoryl Worth 69¢ ea. Like grain-o-wheat Cat. No. 55 3526

Cat. No. 5E 3526

BARREL KIT 5184

400 Parts

51.98

Includes Pesistors caps, terrandomers, rectifiers, diodes, attack for p.c. workings, attack for p.c. attack for p

BARREL NIT #161 SPOP' PLASTIC TRANSISTORS 25 for \$1.98 13908's of 100% ma 1, 170-92, Preference Cat. No. 5E 3343

BARREL KIT #144
RCA PHONO PLUGS
40 for \$1.98 1,000.000 RCA phono plugs for this one. You hi-fi-ers know wut they are . . . 100% material, 5E 3293

BARREL KIT \*126 40 for \$1.98 1mf to 300mf in mixtu of voltages, 100% mixk in good, 5E3226

BARREL KIT #99 10 for \$1.98 Asat. GE types, CDS typ Mixed by factory. Big for us to separate, 100 good. Cat.No. 5E3052

BARREL KIT :83 15 for \$1.98 LM-349T VOLT REG Factory referred them

BARREL KIT #65
MIXED READOUTS

Power tab Cat. 5E 2635

BARREL KIT #61

POLYSTYRENE CAPS \$1.98

Finest cups made. As a gam-ble we bought 10 barrels from factory, mixed values; all good. Cat.No. 5E 2729 BARREL KIT #37

1 AMP "BULLETT"
RECTIFIERS Untested

200 for \$1.98 Cat.No. 5E 2514 Samous maker, popular tem. Never grows old,

BARREL KIT #20 100 for \_\_\_\_\_\_ marked only. Long leads Cat.No SE 2598 100 % goo

BARREL KIT #11 POWER TAB
TRANSISTORS
40 for
\$1.98

NPN. plastic TO220 type.
Assorted 2N numbers.
8. 52 2425 Unitested.

BARREL KIT #4
"4000" RECTIFIERS
100 for S1.98 Untested.

PAKS

BARREL KIT #211 50 for \$1.98

NPN power transisto mostly good, Byceo 40V, 2A, life 30-100, Up to 2 MHZI Like RCA 2N51: Wt. 12 oz. No. 5E355

Wt. 12 or. No. 553551

BARREL NIT #200

PORT TRADOUT

MODULES

5 for

\$1.98 with calculator driver chips beneath epox. Eat. No. 553515

BARREL KIT #186 KEYBOARD CHIPS

10 for \$1.98 Truthfully we can be em, MM6740's, keyboar encoder chips. No. 5E341.

BARREL KIT #160 . REGULATORS V. REGULATORS
10 for
\$1.98
No. 553330
LM309KC TO-S V.R.'s barreled. Bot by the pound.

BARREL KIT #138
PANEL SWITCHES
30 for \$1.98 hid you hear of OAK? Another egpt maker barrelled all types of rotaries, elec-ric, slides, etc. 5E 3268

200 for \$1,98

Resistor factory tried to tool up by making 100 g color-coded resistors in harrel. But value is there 4 oz. 5E 3046 Entested ARREL KIT #81 SUBMINI RESISTORS 200 for \$1.98

PC, upright type, cotor c to us in a barrel. 5 5 2 7 4 6 1 0 0 % g c

BARREL KIT #58 30 for \$1.98 m All shapes, sizes, spat, aput, momentaries, etc. Tremen-dous shop pak for 100's of switching projects, Cat.No. 5E 2726100% good

BARREL MIT 235
NEON LAMPS
30 for
\$1.98 100 % good.
Famous NE-2's. All prime, but factory made millions and barreled 'em, Your advantage Cot.No 5£ 2613 BARREL KIT #19

60 for \$1.98 Finest capacitors making finish, Imagine fa

Cat.No.5E 2597100 % goo BARREL KIT #10 ROMS-REGISTERS

75 for \$1.98

BARREL NIT ! 3 1N4148/914 SWITCHING DIODES 100 for \$1.98

diodes at these prices! Cat.No. SE 2418 Untested

SALE ☐ Send for FREE SPRING CATALOG C.O.D.'s MA BE PHONED P.O. BOX 942E LYNNFIELD, MA. 01940

@Poty Paks Inc. Wakefield, Mass., U.S.A. 1977

CHOOSE

EM IC'S

MINIMUM ORDER - \$6.00

	CRYST		35
Part #	Frequency	Case/Style	Price
CY1A	1.000 MHz	HC33/U	\$5.95
CY2A	2.000 MHz	HC33 U	\$5.95
CY3A	4,000 MHz	HC18/U	\$4.95
CY7A	5,000 MHz	HC18 U	\$4.95
CY12A	10.000 MHz	HC18/U	\$4.95
CY14A	14.31818 MHz	HC18U	\$4.95
CY19A	18.000 MHz	HC18/U	\$4.95
CY22A	20.000 MHz	HC18/U	\$4.95
CY30B	32.000 MHz	HC18/U	\$4.95

XR-2206KE	8 Kit \$2	7.95	XR-	2206KA Kit	\$17.95
WAVEFO		EV		TIME	RS
GENERAT		EXA	7 K	XR-555CP	5 9
XR-205	\$8.40	-/\/	711	KR-320P	1.55
XR-2206CP	4,49			AR-556CP	1 85
XR-2207CP	3,85	MISCELLAN	EDUS	XR-2556CP	3 20
		XR-2211CP	\$6.70	XR-2240CP	3 25
STEREO DEC	ODERS	XR-4136	99	PHASE LOCK	
XR-1310CP	\$3.20	XR-1468	3.85	KB-210	5 20
XR-1310EP	3.20	XR-1488	5.80	AR-215	6 60
XR-1800P	3.20	XR-1489	4.80	XR-567CP	1 95
XR-2567	2.99	XR-2208	5 20	xR-567CT	1.70

# CONNECTORS

#### PRINTED CIRCUIT EDGE-CARD .156 Spacing-Tin-Double Read-Out

Bilurcated Contacts - Fits .054 to .070 P.C. Cards 15/30 PINS (Solder Eyelet) \$1.95 18/36 PINS (Solder Eyelet) \$2,49 22/44 PINS (Solder Eyelet) 50/100 (.100 Spacing) PINS (Solder Eyelet) \$6.95

25 PIN-D SUBMINATURE

DB25F PLUG **DB25S** SOCKE \$4.95



This 0-2 VDC .05 per cent digital voltmeter features the Motorola 3½ digit DVM chip set. It has a .4" LED display and operates from a single +5V power supply. The unit is provided complete with an Injection molded black plastic case complete with Bezel. An optional power supply is available which fits into the same case as the 0-2V DVM allowing 117 VAC operat

A. 0-2V DVM with Case B. 5V Power Supply

\$49.95 \$14.95

# **VECTOR WIRING PENCIL**

not which is used to guide and wrap insurants installed on pre-bunched sobbin onto component leads or terminals installed on pre-bunched vectorbord. Connections between the wrapped wire and component le vectorbord. Connections between the wrapped wire and component le verminals are made by soldering. Complete with 250 FT of led wire.

REPLACEMENT	WIRE	- BO	881	NS F	DR WIRING	PENCIL
W36-3-A-Pkg	3	250 ft	36	AWG	GREEN	\$2.40
W36-3-B-Pkg		250 ft	36	AWG	RED	\$2.40
W36-3-C-Pkg		250 ft	36	AWG	CLEAR	\$2.40
W36-3-D-Pkg	3	250 ft	36	AWG	8LUE	\$2.40

******	1/16 VECTOR BOARD							
	D.1" Hole Spacing	P-P	attern	Price				
-	Part No.	E.	W	1	2 · Up			
PHENOLIC	64P44 062xxXP	4 50	6 50	1.72	1.54			
	169P44 02 × X x P	4.50	17.00	3 69	3.32			
EPOxY	64P44 062	4 50	6.50	2 07	1.86			
GLASS	84P44 062	4.50	8 50	2 56	2 31			
	169P44 062	4 50	17.00	5.04	4.53			
	169P84 067	8 50	17.00	9.23	8 26			
COPPER CLASS	169P44 062C1	4 50	17.00	6 80	6 12			



# **HEAT SINKS**



# HEXADECIMAL ENCODER 19-KEY PAD



- 1 0 ABCDEF
- . Return Key
- Optional Key (Period)
- Key

\$10.95 each



This keyboard features 63 ime coded SPST keys unaffaction

\$19.95

100165 16 LINE TO FOUR BIT PARALLEL KEYBOARD ENCODER



# JOYSTICK

These foysticks feature four \* potentiometers, that vary resistance proportional to the angle of the stick. Sturdy metal construction with plastics components only at the mova ble joint. Perfect for electronic

\*5K Pots \$6.95 \*100K Pots \$7.95

# MICROPROCESSOR COMPONENTS

8080A 8212 8214 8216 8224 CDP180	CPU 8 Bit Input/Output Priority Interrupt Control Bi-Directional Bus Driver Clock Generator/Driver 2 - with user manual	\$19.95 4.95 15.95 6.95 10.95 39.95	MC6800L MC6820L MC6810A MC6830L	8 Bit N Periph. P1 128 x 8	ntroller - Bus Driver IPU Interface Adapter 3 Static RAM 8 Bit ROM	\$10.95 35.00 15.00 6.00 18.00 49.95
I .	CPU'S				RAM S	
8080	Super 8008	24.95	1101	256 x 1	Static	\$ 1.49
80804	Super 8008	19 95	2101	256 a 4	Static	5.95
			2102	1024 x 1	Static	1.75
1	SR'S		2107 5280	4096 x 1	Dynamic	4.95
2504	1024 Dynamic	\$ 3.95	2111	256 + 4	Static	6.95
2518	Hex 32 BHT	7 00	7489	16 x 4	Static	2 49
2519	He: 40 BiT	1 00	8101	256 x 4	Static	6.95
2524	512 Dynamic	2.49	8111	256 • 4	Static	6.95
2525	1824 Dynamic	5 00	8599	16 x 4	Static	3 49
2527	Duai 256 BiT	3 95	91L02	1024 * 1	Static	2 25
2529	Dual 512 BIT	4 00	74200	256 + 1	Static	b 95
2532	Quad 80 BrT	3 95	93421	256 x 1	Static	2 tor 1 00,
2533	1024 State	7 95	MM5262	2K x 1	Dynamic	2 for 1.00,
7.4LS670	Frio	6 95			PROMS	
452010	16 + 4 Reg	3 45	1702A	2048	Fartios	\$ 9,95
1			5203	2048	Famos	14 95
1	UART'S		82\$23	32 x 8	Open C	5 00
AY-5-1013	30K Baud	\$5 95	825123 745287	1024	Fristate	5 00
1			3601	256 x 4	Static Fast	7 95 3 95
E	RUM'S		2708	8K	Eprom	34 951
2513	Char Gen	\$ 9.95	6301-1	1024	Tri-State Bipular	3 49
2516	Char Gen	10.95	6330-1	256	Open Collector Bipolar	2 95
745387	1024-Bit Programmable	1.95	6331-1	256	Tri-State Bipmtar	2 95
Tr.					and officer	6 33

SPECIAL	REQUESTED	ITEMS

# ELECTRONIC 'PENDULUM' CLOCK

- Unique Electronic 'Swing' Pendulum
- Real Furniture Quality
- Handicrafted Unfinished Wood Case
- Large .7" Hours, and Minutes LED Display Alarm Feature
- 12 or 24 Hour Mode
- Time Set Push Buttons
- Use Module For Easy Assembly
- Special programed ROM in gendulum for animated effect!

Dimensions - 101/4" x 101/2" x 31/4"

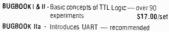
ASSEMBLED - STAINED \$69.95

KIT - UNFINISHED\* \$59.95



# BUGBOOK \*\*

Continuing Education Series



for RTTY enthusiast BUGBOOK III - Explores 808D chip — introduces Mark 80 Microcomputer \$15.00/book

555 TIMER APPLICATIONS SOURCEBOOK WITH EXPERIMENTS — over 100 design techniques \$6.95/book

CMOS-M-OESIGNERS PRIMER AND HANDBOOK a complete CMOS instruction manual

ler - all 6 books (worth \$49.95) Introductory Offe SPECIAL - \$42.95

# **CONTINENTAL SPECIALTIES**

PROTO BOARD 6 \$15.95

long X 4" wide)



Other CS Proto Boards PB100 - 4.5" x 6" PB101 - 5.8" x 4.5" \$ 19.95 29.95 PB102 - 7" x 4.5" 39.95 PB103 - 9" x 6" 59.95 79.95

PB104 - 9.5" x 8" PB203 - 9.75 x 6½ x 2¾ 75.00 PB2D3A - 9.75 x 61/2 x 21/4 120.00 \$84.95 Logic Monitor

DTL. HTL. TTL or CMOS Device

PROTO CLIPS \$4.50 16 PIN 4.75 24 PIN DESIGN MATES

DM1 - Circuit Designer 54.95 DM2 - Function Generato 69.95 DM3 - RC Bridge

59.95

# OT PROTO STRIPS

QT PRO	OT type OT-59S	#holes 590	price 12.50		
	01-595	· HERTHER! OI 185	01-59B 01-47S 01-47B	470 bus strip	2.50 10.00 2.25
	QT-59B Q1-47S	- THE OT-125	QT-358 QT-358 QT-18S	350 bus strip 180	8.50 2.00 4.75
· III de ces ha militar de .		01-85	QT-12S QT-7S	120 80 70	3.75 3.25 3.00
	Q1-35S Q1-35B	565 01-7S	Experimen		\$ 9.95 \$10.95

\$5.00 Minimum Order — U.S. Funds Dnly California Residents — Add 6% Sales Tax

Spec Sheets · 25c — Send 35c Stamp for 1977A Catalog Dealer Discount Available — Request Pricing





1021-A HOWARD AVE., SAN CARLOS, CA. 94070 PHONE ORDERS WELCOME — (415) 592-8097 All Advertised Prices Good Thru May



# PARATRONICS

# LOGIC ANALYZER KIT

Troubleshoot any type of digital system including Microcomputers.

(includes IC, power PC Board, case and LA100 KIT \$189.00

# DIGITAL AUTO INSTRUMENT

SEVEN DIFFERENT INSTRUMENTS!
MEETS OR EXCEEDS ORIGINAL AUTOMOTIVE SPECS.
Please specify which one of the seven models you want
when offering – these do not all come in one unit.
Each model must be bought separately.

4 SPEEDOMETER 5 OIL PRESSURE

2 WATER TEMP FUEL LEVEL

6 OIL TEMP

7 BATTERY MONITOR

BRIGHT YELLOW ORANGE .3" LED DISPLAY!

Add \$10.00 for required speed transducer ASSEMBLED: \$59.95

# DIGITAL STOPWATCH

- Bright 6 Digit LED Display
   Times to 59 minutes 59 59 seconds
   Crystal Controlled Time Base
   Three Stopwatches in One
   Imme Single Event Spitt & Taylor
   Size 45 x 215 x 90 (4% ounces)
   Uses 3 Penine Cetts



Assembled - \$49.95 Heavy Duty Carry Case \$5.95



Stop Watch Chip Only (7205)

# **Timeband**

# DIGITAL ALARM CLOCK \$16.95

- DOZE" Button 100% Solid State
- Large Red Led Display (.8" high) AM/PM Indicator
- Seconds Display at touch of button
- . SPECIFY BLACK OR IVORY



# QUARTZ DIGITAL AUTO CLOCK OR ELAPSED TIMER!

Elapsed Timer: Hrs, Mins and Secs 12 or 24 Hr Capacity Simple Resel - Start Pushbutton Control

Features MM5313 ctup Large.4" LED's, uracy better than a min per mo, interna ery backup. 12 voll non-polar operation.

O:MENSIONS 41: 1 4 + 2 12 pr 24 HOUR MODE

Kit: \$29.95 Assembled: \$39.95

CASE ONLY (includes hardware, mounting bracket and bezel) \$6.50



JE700 CLOCK

\$17.95 115 VAC

DIGITAL CLOCK KIT - 31/2 INCH DIGITS 4 OIGIT ASSEMBLED \$59.95 6 OIGIT KIT \$69.95 6 DIGIT ASSEMBLED \$79.95

This clock features big 3½" high dights for viewing In offices, auditoriums etc. Each dight is formed by 31 bright 0.2" LED's. The clock operates from 117 VAC, has either 12 or 24 hr. operation. The 6 dight version is 27" y 33" x 1½" and the 4 dight is 15" x 3½" x 1½". Nits come complete with all components, case and transformer.

Specify 12 or 24 Hour When Ordering

# JE803 PROBE

indespensible in trouble shooting logic families TTE, OTL RTL CMOS. It derives the power in needs to operate directly off of the circuit under test drawing a scant 10 mA may. If uses a MANI3 bindicate any or the following states on blooks (H) 1 (LOW) - o (PULSE). P The delect high frequency pulses to 45 MMz e used at MOS levels or circuit damage.



printed circuit boar



T2L 5V 1A Supply EM309K regulator IC to provide a solid 1 AMP volts. We try to make things easy for you

\$9.95 Per Kit

7400N TTL SN7475N SN7476M SN7479N SN7480N SN7483N SN7483N SN7486N SN7486N SN7488N SN74163N SN74164N SN74165N SN74166N SN74167N SN74170N SN74172N SN74173N 5N7489N 5N7499N 5N7491N SN7491N SN7491N SN7495N SN7496N SN7496N SN7410N SN7412N SN7412N SN74121N SN74121N SN74125N 5N74175N 5N74176N 5N74177N 5N74180N 5N74181N 5N74182N 5N74184N 5N74185N 5N74186N . 99 2.49 . 95 2.49 . 95 2.20 15.00 6.00 3.95 1.25 . 89 89 1.25 . 75 1.25 . 75 1.75 5.59 . 90 1.79 6.00 6.00 SN/4188N SN/4188N SN/4193N SN/4193N SN/4193N SN/4193N SN/4194N SN/4194N SN/4194N SN/4195N SN/4197N SN/4197N SN/4197N SN/4200N SN/4279N SN/4264N SN/4264N SN/4264N SN74147N SN74148N SN74150N SN74151N SN74153N MANY OTHERS AVAILABLE ON REQUEST 20% Discount for 100 Combined 7400's **CMOS** 

LINEAR LM370N LM373N LM377N LM380N B0388 LLM75450 275451CN 75452CN 75453CN 75454CN 75492CN 75492CN 75492CN 75492CN 75492CN 263023 CA3035 CA3046 CA3059 CA3081 CA3082 CA3083 CA3086 CA3083 CA3083 CA3089 CA308 CA LM733N LM739N LM739N LM741CH LM741CN LM741-14N LM747H LM748H LM748H LM748N LM1303N LM1305N LM1305N LM1307N LM1310N

**CLOCK CHIPS** 6 Digit, 8CD Öufpuis Reset PIN

6 Digit, 8CD Outputs 12 or 24 Hour

4 Digit 8CD Outputs 1 IPPS Output

6 Digit, 12 or 24 Hour, 50 or 60 Hz

4 Digit 12 or 14 Hour, 50 or 60 Hz

Video Clock Chip, For Utje Wilth MMS841 - \$9 95) DATA HANDBOOKS

ALL THREE HANDBOOKS \$6.95

**MAY 1977** 

There is only one



They can try and copy our ad, They can't copy our service!



ATARI GAME BOARDS BOARD A = 8½ ± 16 Over 60 each reusable IC's Misc. Transistors, Resistors, Diodes, Caps. Crystals, Switch, etc. S6.95 ea. ONLY 500 EA AVAILABLE

DELUXE BOARO 8 — 1112 × 181 Over 100 each reusable IC s \$9.95 ea. Over 100 each reusable IC's ONLY 500 EA
Misc Tranistors, Resistors, AvAILABLE
Diodes, Caps, Crystals Switches LEOS etc

IC SOLDERTAIL - LOW PROFILE (TIM) SOCKETS

SOLDERTAIL STANDARO (TIN) SOLOERTAIL STANOARD (GOLD) WIRE WRAP SOCKETS (GOLD) LEVEL #3

Stic Push Button 5 ...

18 AWG Solid Wire - 5" Long
- 50 (wide) 1/2 50 (high) 4-27 Thread

8 AMP @ 14 Volt - 1 AMP @ 10 Volt
- 188-1 Push On-Push Off 59 49
- Normally Open 59 49
- Normally Open 59 49 Plastic Push Button Switch

MINATURE TOGGLE SWITCH JMT-223 DPDT on/none/on \$1.75 JMT-121 SPDT on/off/on \$1.50 JMT-123 SPDT on/none/on \$1.25

DIP SWITCHES

CLIPLITE 8/\$1.49 LED MOUNTING SYSTEM use with XC556 LEDS

\$1.75 PER ASST. 50 PCS. RESISTOR ASSORTMENTS ASST. 1 330 OHM 470 OHM 550 OHM 680 OHM 1 2K T 5K 1 8K ASST. 3 1/4 WATT 5% 50 PCS 6 8K 18K ASST. 4 1/4 WATT 5% 50 PCS. ASST 5 1/4 WATT 5% 50 PCS 148K 470K 1/4 WATT 5% 50 PCS. 1.2M 3.3M ASST. 8R Includes Resistor Assortments 1-7 (350 PCS.) \$10.95 ea.

Spec Sheets - 25¢ — Send 35¢ Stamp for 1977A Catalog Dealer Discount Available — Request Pricing



# WIRE WRAP CENTER

HOBBY-WRAP TOOL-BW-630 Battery Operated (Size C)

Weighs ONLY 11 Ounces . Wraps 30 AWG Wire onto Standard DIP Sockets (.025 inch) Complete with built-in bit and sleeve

WIRE-WRAP KIT - WK-2-W WRAP • STRIP • UNWRAP
Tool for 30 AWG Wire
Roll of 50 Ft. White or Blue 30 AWG Wire

• 50 pcs. each 1", 2", 3" & 4" lengths ore-stripped wire.

\$11.95

\$34.95

WIRE WRAP TOOL WSU-30 WRAP . STRIP . UNWRAP - \$5.95

WIRE WRAP WIRE - 30 AWG

25 ft. min. \$1.25 50 ft. \$1.95 100 ft. \$2.95 1000 ft. \$15.00 SPECIFY COLOR — White - Yellow - Red - Green - Blue - Black



# **CUTTER CRIMPER TOOL (CS-8)**

- · Plier Nose (serrated-law)
- Friel Mode (Serfaleu-Jaw)
  Scissors Action Cutting
  6 Bolt Cutters (4-40, 5-40, 6-32, 8-32, 10-32, 10-24)
  Crimp Stations (7mm Auto 22-20 to
- 12-X0 elect.)
  "Up-Front" Wire Cutting
- Operant Wire Cutting
   Scissors Action Stripping (No. 22-20 to No. 10)
   Crimp Stations insulated (2w-20 to 12-10 elect.)
  Actual Size 8¼" length
   \$8.50



CADACITOD

\$24.95

# Permacel Electrical Tape

%" (wide) X 66 ft. (long) . All weather . Not import \$1.25 per roll — \$9.95 per 10 roll package

TYPE								
MAY-6   3.3   400mm   41   00   144005   500 PIV 1 AMP   101   100   147005   100 PIV 1 AMP   101   100   147005   500 PIV 1 AMP   101   100   147005   500 PIV 1 AMP   101   101   100   147005   500 PIV 1 AMP   101		ZENE	RS —	OLODE	S	RECTI	FIERS	
647514 5.1	TYPE	VOLTS	w	PRICE	TYPE	VOLIS	W	PRICE
\$\frac{1}{8}\frac{1}{2}\frac{1}\frac{1}{2}	#N746	3.3	400mm	4/1.00	1N4005	600 PIV	1 AMP	10/1 00
84753   6.2   400m   40   00   14870   50   200m   65   00   00   15   100m	€N751A	5.1	400m	4/1 00	1N4006	800 PW	1 AMP	10/1 00
3M754 6.8   400m	FN752	5.6	400m	4/1.00	1N4007	1000 PIV	1 AMP	10/1 00
BASSS   8.2   400m	aN753	6.2	400m	4/1:00	1N3600	50	200m	6/1 00
189568   15   400m   41   00   184305   75   25m   2011   00   184505   15   61   m   28   184733   62   100   184505   63   m   28   184733   62   1 m   28   184733   62   1 m   28   184735   62   1 m   28   184523   63   1 m   28   184736   63   1 m   28   184526   7.5   500m   28   184736   63   1 m   28   184526   7.5   500m   28   184736   82   1 m   28   28   28   28   28   28   28	JN754	6.8	400m	4/1 00	1N4148	75	10m	15 1 00
1952   2   5   6   500m   28   1447   3   5   6   1 w   28   1457   3   6   1 w   28   1457   3   6   8   1 w   28   1457   3   6   8   500m   28   1447   3   6   8   1 w   28   1457   3   6   8   500m   28   1447   3   8   2   1 w   28   1457   3   6   8   5   0 m   28   1447   3   8   2   1 w   28   1457   3   1457	IN959	8.2	400m	8/1 00	1N4154	35	10m	12 1 00
18/52/36         6.2         500m         28         14/27/35         6.2         1 w         28           18/52/36         6.3         500m         28         18/47/36         6.8         1 w         28           18/52/36         7.5         500m         28         18/47/38         8.2         1 w         28           18/45/36         25         40m         6-10         18/47/42         12         1 w         28           18/45/36         18         10m         6-10         18/47/42         12         1 w         28           18/45/36         18         10m         6-10         18/47/42         12         1 w         28           18/45/36         18         10m         6-10         18/47/42         12         1 w         28           18/45/36         18         10m         6-10         18/47/42         12         1 w         28           18/45/36         10m         6-10         18/18/18         10m         25 MP         1 50           18/400         10m         14m         6-10         118/18         10m         35 MP         1 50           18/400         10m         14m         12m	1N965B	15	400m	4/1.00	1N4305	75	2501	2011 00
1845235 6.8 500m 28 1847236 6.8 1 w 28 1845235 6.8 500m 28 1847236 6.8 1 w 28 1845238 6.2 1 w 28 1845238 2.2 1 w 28 1845238 2.2 1 w 28 1845238 2.2 1 w 28 184538 180 0 7m 6.0 0 184742 12 1 w 28 184536 180 0 10m 6.0 0 184741 5.1 w 28 184501 5.0 pt. 35 AMP 1.0 0 184501 0.0 pt. 35 AMP	1N5232	5.6	500m	28	184734	5.6	1w	28
194528 7,5 500m 28 184738 8.2 1 w 28 18458 150 7m 64100 184742 12 1 w 28 18488 150 7m 64100 184742 12 1 w 28 18488 150 7m 64100 184744 15 1 w 28 18488 180 10m 64100 184744 15 1 w 58 18 18 18 100 10m 64100 18183 50 PW 35 AMP 1 60 184800 50 PW 14 AMP 12 10 0 18188 100 PW 35 AMP 1 70 18400 20 PW 15 AMP 12 10 0 18181 50 PW 35 AMP 1 50 48400 20 PW 15 AMP 12 10 18186 100 PW 35 AMP 1 80 18400 20 PW 15 AMP 1 80 180 180 180 180 180 180 180 180 18	1N5234	6.2	500m	28	1N4735	6.2	1w	28
************************************	1N5235	6.8	500m	28	1N4736	6.8	1w	28
1M358   150   7m   6   100   1M4744   15   1w   28   28   25   25   26   26   26   26   26   26	1N5236	7.5	500m	28	1N4738	8.2	1 w	28
7 N 485 A         180         10m         6 1 00         1 N 1183         50 PtV         35 AMP         1 60           1 N 4001         50 PtV         1 AMP         1 2 1 00         1 N 1184         100 PtV         35 AMP         1 70           1 N 4002         1 00 PtV         1 AMP         1 2 1 00         1 N 1185         150 PtV         35 AMP         1 50           * N 4003         200 PtV         1 AMP         1 2 1 00         1 N 1186         200 PtV         35 AMP         1 80	*N-156	25	40m	6/1 00	1N4742	12	1w	28
"N4001 SQ PIV 1 AMP 12 1 00 1N184 100 PIV 35 AMP 1 70 1N4002 100 PIV 1 AMP 12 1 00 1N185 150 PIV 35 AMP 1 50 "N4003 200 PIV 1 AMP 12 1 00 1N186 200 PIV 35 AMP 1 80	IN458	150	7m	6 1 00	1N4744	15	1w	28
1N4002 100 PIV 1 AMP 12 1 00 1N1185 150 PIV 35 AMP 1 50 *N4003 200 PIV 1 AMP 12 1 00 1N1186 200 PIV 35 AMP 1 80	7N485A	180	10m	6:1.00	1N1183	50 PtV	35 AMP	1 60
*N4003 200 PIV 1 AMP 12 1 00 1N1186 200 PIV 35 AMP 1 80	*N4001	50 PIV	1 AMP	12 1 00	1N1184	100 PIV	35 AMP	1 70
	1N4002	100 PIV	1 AMP	121 00	1N1185	150 PtV	35 AMP	1.50
1N4004 400 PIV 1 AMP 12 1 00 1N1188 400 PIV 35 AMP 3 00	*N4003	200 PIV	1 AMP	12 1 00	1N1186	200 PIV	35 AMP	1 80
	*N4004	400 PIV	1 AMP	12 1 00	1N1188	400 PIV	35 AMP	3 00

Ī	SCF	AND FW	<b>BRIDGE RECTIFIERS</b>		
	C36D	15A @ 400V	SCR	51	95
	C38M	35A @ 200V	SCR	9	95
	2N2328	1.6A @ 200V	SCR		50
	MDA 980-1	12A @ 50V	FW BRIDGE REC.	1	95
	MOA 980-3	12A @ 200V	FW BRIDGE REC	1	95

MPS A05	5.51.00	TRANS	ISTORS	PN4219	4 51 00
MPS A05 MPS A05 MPS A06 MPS A0	5.51.00 5.51.00 5.51.00 4.51.00 5.51.00 5.51.00 4.51.00 4.51.00 4.51.00 5.51.00 5.51.00 5.51.00 5.51.00 5.51.00 5.51.00 5.51.00 5.51.00 5.51.00 5.51.00	PN3567 PN3568 PN3569 2M3704 2M3704 2M3706 2M3706 2M3707 2M3711 2M3725 2M3903 2M3904 2M3906 2M3906 2M3906 2M3906	3:51 00 4:51 00 5:51 00 5:51 00 5:51 00 5:51 00 5:51 00 5:51 00 4:51 00 4:51 00 4:51 00 4:51 00 3:51 00	PN4250 284401 284401 284402 284409 285086 285087 285089 285089 285138 285138 285138 C106815CR	4 \$1 00 4 \$1 00 5 \$1 00
		2N4014 2N4123	3 51 00 10:\$1 00	2N5432	\$2 00

CODNED

CAPAC	ITOF	1		T CERAMIC APACITORS		COR	NER
	1.9	10-4	9 50-10		1-9	10:49	50-100
10.01	.05	.04		.001µF			.035
22 pl		.04		.0047uF	.05		035
47 pf		04		01acF	.05	04	.035
100 pl				.022µF	.06		.04
220 pf			03		.06		.04
470 pf	.05		035		12		.075
				R FILM CAPACI			
.001mt		10			13	11	.08
.0022	.12	10	.07	.047mf	.21	17	.13
0047mt	12	10	07	1ml	.27	.23	.17
.01mf	.12	.10	.07	.22ml	.33	27	22
	+20%	DIPPED	TANTAL	UMS (SOLIO) C	APACIT	DRS	
.1/35V	.28	23	17	1.5/35V	30	.26	.21
15/35V	.28	23	17	2.2/25V	.31	.27	.22
22/35V	.28	.23	17	3.3/25V	.31	27	.22
33/35V	.28	.23	17	4.7/25V	.32	.28	.23
.47/35V	.28	23	17	6.8/25V	.36	.31	25
.68/35V	28	23	17	10/25V	.40	.35	29
1.0/35V	.28	23	.17	15/25V	.63	50	.40
	MINIATUI	ILA 3F	MUNIM	ELECTROLYTIC			
	Axial L				Radial		
.47/50V			10		15	13	.10
1 0/50V		14	11	.47/509		14	.11
3 3/50V	15	13		1.0/16V	.15	.13	.10
4 7/25V		14	12	1.0/25V	16	14	.11
10/25V	.15		10	1.0/50V	16	14	.11
10/50V	16		12	4.7/16V			.10
22/25V		.15		4.7/25V			.10
22 50V	.24	20		4.7/50V			.11
47/25V				10/16V	14		09
47/50V			19				.10
100/25V					16		.12
100 ISOV							.19
220/ <b>25</b> V				100 16V			.14
220/5 <b>0V</b>	.45	.41	.38	100/25V	.24	20	.18

### **TUBES**

RADIO & T.V. Tubes-36 cents each. Send for free Catalog, Cornell, 4213 University, San Diego, Calif. 92105 TUBES receiving, factory boxed, low prices, free price list Transleteronic, Inc., 1365-39th Street, Brooklyn, N.Y. 11218A, Telephone: 212-633-2800.

TUBES: "Oldies", Latest. Supplies, components, schematics. Catalog Free (stamp appreciated). Steinmetz, 7519 PE Maplewood, Hammond, Ind. 46324.

RECEIVING TUBES. National Brands. Up to 80% discount National Audio, 2500 Channing Road, Cleveland, Ohio

#### TAPE AND RECORDERS

RENT 4-Track open reel tapes-free brochure. Stereo-Parti, P.O. Box 7, Fulton, CA 95401


WE WILL BEAT any price sheet in America. Featuring TDK, MAXELL, and others, Tape World International, 220 Spring St., Butler, PA 16001.

BASF TAPE: We carry only BASF so our prices are the lowest! All tapes new and GUARANTEED. Enclose this ad with any order and we'll pay shipping (USA only). INTERGALACTIC ENTERPRISES, 1043 Kirts, Troy, Michigan

BLANK TAPE BOMANZA, TDK: 10 SA-C90 \$30.85, 10 SA-C60 \$21.85. MAXELL: 12 UDC-90 \$35.31, 10 UD35.90 \$49.99. 12 UDXL-C90 (I or II) \$41.43. All prices include shipping. (PA add B% sales tax). Give us a try! Tape World International. 220 Spring St., Buller, PA 16001,

#### DO-IT-YOURSELF

MODULAR TELEPHONES now available. Sets and components, compatible with Western Electric concept. Catalog 50 cents. Box 1147W, San Diego, California 92112. NEGATIVE ion generator. Construction plans \$7.50. Complete kit \$165.00. Golden Enterprises. Box 1282PE. Glen-



# ABOUT YOUR **SUBSCRIPTION**

Your subscription to Popular ELECTRONICS is maintained on one of the world's most modern, efficient computer systems, and if you're like 99% of our subscribers, you'll never have any reason to complain about your subscription service.

We have found that when complaints do arise, the majority of them occur because people have written their names or addresses differently at different times. For example, if your subscription were listed under "William Jones, Cedar Lane, Middletown, Arizona," and you were to renew it as "Bill Jones, Cedar Lane, Middletown, Arizona," our computer would think that two separate subscriptions were involved, and it would start sending you two copies of Popular Electronics each month. Other examples of combinations of names that would confuse the computer would include: John Henry Smith and Henry Smith; and Mrs. Joseph Jones and Mary Jones. Minor differences in addresses can also lead to difficulties. For example, to the computer, 100 Second St. is not the same as 100 2nd St.

So, please, when you write us about your subscription, be sure to enclose the mailing label from the cover of the magazine—or else copy your name and address exactly as they appear on the mailing label. This will greatly reduce any chance of error, and we will be able to service your request much more

# Popular Electronics

Hundreds of references to subjects, products, and technical tips that you know are in the magazine but can never find when you want them - all arranged for fast, easy reference.

Prepared in cooperation with the magazine editors, each of these handy indexes covers a full year of 12 issues and is an indispensable companion to your magazine collection.

# 1976 Edition

each plus 25 cents per copy for postage and handling (50 cents for foreign orders).

Back index editions also still available from 1972 onwards. When ordering, mention magazine title and specify volume years desired. Please be sure to include correct postage - avoid having your order returned.

POPULAR ELECTRONICS INDEX Box 2228, Falls Church, Va., 22042

# S.D. SALES CO.

# P. O. BOX 28810 - D DALLAS, TEXAS 75228

JUMBO LED CAR CLOCK

\$16.95



KIT

Alarm Option - \$1.50 AC XFMR - \$1.50

# THE HOTTEST SELLING KIT WE EVER PRODUCED!

You requested it! Our first D.C. operated clock kit, Professionally engineered from scratch. Not a makeshift kluge as sold by others. Features:

- A. Bowmar Jumbo 5 inch LED array.
- MOSTEK 50250 Super Clock Chip.
- On board precision crystal time base.
- D. 12 or 24 Hr. Real Time Format.
- Perfect for cars, boats, vans, etc.

P.C. Board and all parts (less case) included.

50,000 SATISFIED CLOCK KIT CUSTOMERS CANNOT

THIS MONTH'S SPECIALS AMD - 8080A \$14.95

Z-80 CPU 82S129 1K PROM

1702A 2K EPROM
We tell it like it is. We could have said these were factory new, but here is the straight scoop. We bought a load of new computer gear that contained a quantity of 1702 A's in sockets. We carefully removed the parts, verified their quality, and are offering them on one heck of a deal. First come, first served. Satisfaction guaranteed!
U.V. Eraseable. \$6.95 ea. 4/\$25

UP YOUR COMPUTER! 21L02-1 1K LOW POWER 500 NS STATIC RAM Time is of the essence!

And so is power. Not only are our RAM's faster than a speeding bullet but they are now very low power. We are pleased to offer prime new 21L02 1 low power and super fast RAM's. Allows you to STRETCH your power supply farther and at the same time keep the wait light off. 8 for \$12.95

**60 HZ CRYSTAL TIME BASE** S.D. SALES EXCLUSIVE! \$5.95

KIT FEATURES:

A. 60HZ output with accuracy comparable to a digital

49 95

2.50

- Directly interfaces with all MOS Clock Chips.
- Super low power consumption (1.5 ma typ.)
- Uses latest MOS 17 stage divider IC.
- F Eliminates forever the problem of AC line glitches.
- Perfect for cars, boats, campers, or even for portable clocks at ham filed days. 2/\$10.00
- Small size; can be used in existing enclosures. Kit includes Crystal, Divider IC, PC Board, Plus all necessary parts and specs. At last count · over 20,000 sold!

EN2222 NPN

**EN2907 PNP** 

2N3904 NPN

The street of th

TRANSISTOR SPECIALS

8 for \$1.00

8 for \$1.00

8 for \$1.00

1000 MFD

Slide Switch Assortment Our best sell Our best seller, Includes mini-ature and stan-dard sizes; single and multi-pos-tion units. All new, first

tion units. All new, first name brand. Try one package and you'll reorder more! Special 12/\$1.00



RESISTOR ASSORTMENT 1/4W 5% & 10% PC leads. A good mix of values. 200/\$2.

لـرس-

\$12.95 MOS 6 DIGIT UP—DOWN COUNTER \$12.95
40 PIN DIP. Everything you ever wanted in a counter chip, Features: Direct LED segment drive, single power supply (12 VDC TYPE), six decades up/down, pre-loadable counter, separate pre-loadable compare register with compare output, BCD and seven segment outputs, internal scan oscillator, CMOS compatible, leading zero blanking. IMHZ, count input frequency. Very limited quantity! WITH DATA SHEET

S.D. SALES EXCLUSIVE

7400—19c 7411—29c 7451—19c
74L500—49c 7413—50c 7453—19c
74L502—19c 7416—69c 7473—39c
74L502—49c 7420—19c 7474—35c
7404—19c 7430—19c 74L574-59c
74L04—29c 7432—34c 7475—69c
74504—44c 7437—39c 7476—69c
74L504—49c 7438—39c 7466—29c
7406—29c 7440—19c 7483—95c
7408—19c 7447—85c 7485—95c
7410—19c 7448—85c 7486—45c
TTL INTEGRATED CIRCUITS

7490-65c 74153-75c
74L590-95c 74154-1.00
7492-75c 74157-75c
7493-69c 74161-95c
7495-75c 74165-1.10
74121-38c 74174-95c
74132-1.70 74191-1.25
745138-1.95 74192-1.25
74141-75c 74193-1.00
74195-69c

P.C. LEAD DIODES 1N4148/1N914 100/\$2.00 1N4002-1A. 100 PIV 40/\$1.

HEAVY DUTY Full Wave Bridge 25 AMP 50 PIV \$1.25

DISC CAP ASSORTMENT ASSUMIMENT PC leads. At least 10 different values. Includes .001, .01, .05, plus other stan-dard value. 60/\$1.00

C&K MINI TOGGLE SWITCH No. 7101. S.P.D.T. Panel mount or P.C. mount. 79c 79c



LED's WITH CLIPS
Jumbo Red. RL-2
by Litronix, With plastic mtg.
clips which are very scarce. 2N4400 NPN 10 for \$1.00 3 for \$2. 2N4402 PNP 4 for \$1.00 8 for \$1,00

SIX DIGIT LED ALARM CLOCK KIT

We made a fantastic kit even better. Redesigned to take advantage of the latest advances in I.C. Clock technology. Features: Litronix Dual ½ inch displays, Mostek 50250 super clock chip, Single I.C. segment driver, SCR ditit drivers, Greatly simplified construction. More reliable and easier to build. Kit includes all necessary parts (except case). P.C.B. or XFMR optional, ALL NEW DESIGN!

P.C. Board — 3.00

AC XFMR — \$1.50

KIT — \$9.95

Motorola SCR 2N4443. 8 AMP 40 P.C. Leads 400 PIV.

FAIRCHILD - TBA 641 4W. Audio power Amp. Just out! In special heat sink DIP. One super audio IC. \$1.50 with data

FND-359 -Led Readout
.4 IN. Common Cathode.
High effeciency. Has FND70 PIN OUT. 59c

OUR CATALOG is chocked full of rare parts bargains, deals, RAM or CPU kits, plus much more. Yours FREE!

PRICES SHOWN SUBJECT TO CHANGE WITHOUT NOTICE.

\$15.95



COMPUTER POWER SUPPLY A very fortunate purchase. One of the best industrial quality REG-ULATED supplies we have seen. High performance, small size. Input is 120 VAC 60 HZ. Has the following regulated outputs:

-5VDC@800MA; -15VDC @ 1.25 AMP; -25VDC @ 180 MA. Sold at a fraction of original cost. Oo yourself a favor and order NOW. We expect a quick sellout.

S.D. will have music for your ears. Watch our ads.

For your Imsai or Altair 8080 Computer: Z-80 CPU Kit - \$149. 4K Low Power Ram Kit - \$89.95

Terms: Money back guarantee. No COD. Texas residents add 5% sales tax. Add 5% of order for postage & handling. Or-ders under \$10. add 75c. Foreign orders: US funds only!

Call your Bankamericard or Master Charge order in on our continental United States toll free Watts:

1-800-527-3460 Texas Residents Call Collect: 214/271-0022

Special Thanks to: Dennis, Fred, Abe, Bill, Sam, Hal, Tom, Alex, John, Ely, and Larry

S.D. SALES CO. P. O. BOX 28810 Dallas, Texas 75228

ORDERS OVER \$15.00 - CHOOSE \$1.00 FREE MERCHANDISE

CIRCLE NO. 54 ON FREE INFORMATION CARD

### INSTRUCTION

LEARN ELECTRONIC ORGAN SERVICING at home all makes including transistor. Experimental kit... shooting. Accredited NHSC, Free Booklet, NILES BRYANT SCHOOL, 3631 Stockton, Dept. A. Sacramento, Galif. 95820

SELF-STUDY CB RADIO REPAIR COURSE. THERE'S MONEY TO BE MADE REPAIRING CB RADIOS. This easyto-learn course can prepare you for a career in electronics enabling you to earn as much as \$16.00 an hour in your spare time. For more information write: CB RADIO REPAIR COURSE, Dept. PE057, 531 N. Ann Arbor, Oklahoma City. Okla. 73127.

LEARN WHILE ASLEEP! HYPNOTIZE! Asionishing details. strange catalog free! Autosuggestion, Box 24-ZD, Olympia, Washington 98507.

UNIVERSITY DEGREES BY MAIL, Bachelors, Masters, Ph.D's ... Free revealing details. Counseling, Box 317-PE5, Tustin, California 92680.

INTENSIVE 5 week course for Broadcast Engineers, FCC First Class license. Student rooms at the school, Radio Engineering Inc., 61 N. Plneapple Ave., Sarasota, FL 33577 and 2402 Tidewater Trail, Fredericksburg, VA 22401.

PRACTICAL Electronic Training, FCC license, Free home study catalog. Genn Tech., 5540 Hollywood Blvd., Los Angeles, CA 90028, Or, Ra-Tel Electronics, P.O. Box 167, Toronto, Ont., Canada, U.S. Inquirles.

LEARN BASIC Digital Troubleshooting by correspondence. Course includes text and demonstration modules. Educational Technologies. Box 224. Reynoldsburg Ohio 43068.

CB'FRS Be a "Ham" - We'll teach you! Life Membership \$4.00. American Radio Council. Box 1171-K, Garland, Texas 75040.

HIGHLY EFFECTIVE Degree Program in Electronics En; gineering. Advance rapidly! Our 31st Year. Free literature Cook's Institute, Box 20345, Jackson, Miss, 39209.

BURGLAR/FIRE EXPERTS NEEDED for cars, homes, industry. Learn high profit systems installation at home spare time. Simple, quick, complete. Free information by mail. No salesmen, Security Systems Management School (homestudy). Dept. 7373-057, Little Falls, N.J. 07424.

GET YOUR COMMERCIAL FCC License. New exams by author of successful published workbooks of FCC Practice Tests, 500 Questions Second Class, \$11.95; 200 First \$7.95; 100 Radar, \$4.95; postpaid. Save. all three \$19.95 Complete mathematical solutions. Free counselling service. Victor Veley, P.O. Box 14, La Verne, Calif. 91750

GRANTHAM'S FCC LICENSE STUDY GUIDE - 377 pages 1465 questions with answers/discussions - covering third, second, first radiotelephone examinations, \$13.45 postpaid. GSE, P.O. Box 25992. Los Angeles, California 90025



BROADCAST STATION? Operate your own FM, Cable Carrier-Current from home, school, church or as money making business. Free details. "Broadcasting", Box 5516-AE, Walnut Creek, CA 94596.

GO FIRST CLASS! Complete FCC examination questions diagrams - answers, plus "topical study" guide. \$8.95. EGW Publications, Box 5516-AE, Walnut Creek, CA 94596.

SCORE high on F.C.C. Exams... Over 300 questions and answers. Covers 3rd, 2nd, 1st and even Radar. Third and Second Test, \$14.50, First Class Test, \$15.00. All tests, \$26.50, R.E.I., Inc., Box 806, Sarasota, Fla. 33577.

### **PERSONALS**

MAKE FRIENDS WORLDWIDE through international correspondence. Illustrated brochure free. Hermes-Verlag. Box 110660/Z, D-1000 Berlin 11, Germany.

WARTS, Vergo Cream is painless, safe, easy, gentle, Buy Vergo at better pharmacies.

### INVENTIONS WANTED

INVENTORS: Manufacturers Need New Products. Free 'Recommended Procedure," by a creative fee-based invention service company. Washington Inventors Service. 422-T Washington Building, Washington, D. C. 20005



new product, or a way If you have an idea for to make an old product better, contact us. "the idea people" We'll develop your idea, introduce it to industry, negotiate for cash sale or royalty licensing. industry, negotiate for cash sale or royally licensing. Write now without cost or obligation for free information. Fees are charged only for contracted services. So send for your FREE "Inventor's Kit." It has important Marketing Information, a special "Invention Record Form" and a Directory of 1001 Corporations Seeking New Products.



RAYMOND LEE ORGANIZATION 230 Park Avenue North, New York, NY 10017

At no cost or obligation, please rush my FREE "Inventor's Kit No. A-112

Area Code

# MAGNETS

MAGNETS. All types. Specials-20 disc. or 10 bar, or 2 stick or 8 assorted magnets, \$1.00. Magnets, Box 192-H Randalistown, Maryland 21133.

# WANTED

GOLD, Silver, Platinum, Mercury wanted, Highest prices paid by refinery. Ores assayed. Free circular, Mercury Terminal, Norwood, MA 02062.



or any LED Digital project. Clear-Red Chassis serves as Bezel to increase contrast of digital displays

Black, White or Clear Cover

Digital Clock Kits or Clock-Calendar Kits to operate from 12V DC. 1"x2"PC Board Power Req: 5-15V (2.5 MA, TYP.) Easy 3 wire hookup

Accuracy: ± 2PPM #TB-1 (Adjustable) Complete Kit \$405

VARIABLE FROM 4 to 14V SHORT CIRCUIT PROOF 723 IC REGULATOR 2N3055 PASS TRANSISTOR

CURRENT LIMITING AT 1 AMP KIT IS COMPLETE INCLUDING DRILLED & SOLDER PLATED FIBERGLASS PC BOARD AND ALL PARTS ILESS TRANS-FORMER) KIT#PS-01 \$8.95

TRANSFORMER 24V CT will provide 300MA at 12V and 1 Amp at 5V with #PS-01, \$3,50 RED OR GREY PLEXIGLAS

NEW LSI TECHNOLOGY Wir & Cal \$9.95

# FREQUENCY COUNTER KIT 8 LARGE .4" RED LED DIGITS

ONLY 8 IC's! . XTAL TIME BASE A truly "State of the Art" counter using quality components throughout.

KIT INCLUDES: DETAILED INSTRUCTIONS, XTAL, TOP QUALITY FIBERGLASS DOUBLE SIDED PC BOARD, IC'S WITH SOCKETS AND ALL PARTS LESS POWER SUPPLY AND CABINET.

50 MHZ COUNTER KIT 5 VOLT REGULATED 1 AMP POWER SUPPLY KIT 350 MHZ PRESCALER KIT 650 MHZ PRESCALER KIT

CABINET (& MTG HARDWARE)

PRESCALER]

CABINET I

3"H,6%"W.5%"D

CABINET II

2½"H,5"W,4"D

#FC-50 \$69.95 #PS-02 \$9.95 #PSL-350 23.95 #PSL-650 \$29.95 #CAR III CABINET WILL HOUSE #FC-50, #PS-02, AND A \$19.95

Sockets DELIVERIES TO START IN MAY, 1977 100 for \$1.25 Reel of 1000

SET OF 6 FNU-300 WITH MULTIPLEX PC

Fairchild Super Digit FND-359

.4" Char. Ht. 7 segment LED RED Com. Cath. Direct pin replacement for popular FND-70.

100/\$79.00

PINS orm Inexpensive

95¢ ea, 10/\$8.50

25 AMP BRIOGE \$1.95 ea. B 3/\$5.00 100 PIV

NYLON WIRE TIES 8" TIE-WRAP 100/\$1.95 4" TIE-WRAP 100/\$1.75

FOR DIGITAL BEZELS

95° ea. 4/\*3

IC SOCKETS 25 \$ 22 22 .25 .28 .45 .55 .70 100 \$ 20 .20 .23 .26 .40 .50 PINS

naster charge

ORDER BY PHONE OR MAIL COD ORDERS WELCOME

Orders Under \$15 Add \$1.00 Handling Fla. Res. Please Add 4% Sales Tax. OPTOELECTRONICS. INC.

BOX 219 · HOLLYWOOD, FLA. 33022 · (305) 921-2056

WE PAY ALL SHIPPING IN CONTINENTAL USA — OTHERS ADD 5% [10% FOR AIRMAIL]

MOLEX

# DIGI-KEY CORPORATION

Quality Electronic Components

# DON'T FORGET OUR DISCOUNTS WHEN COMPARING PRICES

# PRICE BREAKTHROUGH ON 74LS

74LS00	.28		28	74LS90 74LS92	.57	74LS157 74LS158	.75	74LS248 74LS249	.79	
74LS01 74LS02	.28		33	74LS92	.57	74LS158	1.02	74LS249	.84	
741502	.28		33	7415107	.39	7415161	1.02	7415257	.75	
741504	.29		28	74L\$109	.39	74L\$162	1.02	7415258	.75	
741505	.29		67	7415112	.39	74L\$163	1.02	74LS266	.39	Π
74LS08	.29		79	74LS113	.39	74L\$164	1.02	74L\$283	.79	
741509	.29		.77	7415114	.39	74L\$168	1.14	74L5290	.65	
74LS10	.28		28	74LS125	.49	74L\$169	1.14	74LS293	.65	ı
74L\$11	.28		28	7415126	.49	74L\$170	1.73	74L5365	.67	П
74L\$12	.28		.28	7415132	.81	74L\$173	1.34	74L\$366	.67	1
74LS13	.47		39	74LS136	.39	74LS174	1.06	74L\$367	.67	1
74L\$14	1.02		39	74L\$138	.73	74LS175	.84	74L5368	.67	1
74LS15	.28		53	74LS139	.73	7415190	1.18	74L5386	.39	4
74LS20	.28		39	74LS151	.75	74LS191	1.18	7415670	2.34	1
74LS21	.28		39	74LS153	.75	74L\$196	.86	71 LS95	.77	1
74LS22	.28		79	74LS154	1.10	74LS197	.86	71 LS96	.77	ı
74LS26	.33	74LS86 .	39	74LS1 55	.75	74LS247	.79	71L\$97	.77	П
741527	.33			74LS156	.75			71LS98	.77	П

#### INTEGRATED CIRCUITS - TTL. CMOS. LINEAR & MOS

	HALL E.	UNATED	CIRCO	113 -	116,	Cilios,	LINEAR	a m03	
7400	.21	7476	.32	74181	2.15	4012	.23	4520	1,1
7401	.21	7480	.70	74182	.79	4013	.40	4527	1.6
7402	.21	7482	.70	74184	2.19	4014	.96	4528	-8
7403	.21	7483	.70	74185	2.19	4015	.96	4585	1.2
7404	.21	7485	.89	74188	3.50	4016	.40	2102-1	1.9
7405	.21	7486	.28	74189	3.50	4017		8080A	24.9
7406	.25		2.19	74190	1.23	4018	1.05	CA3046	
7407	.25	7490	44	74191	1.23	4019	.23	LM2111N	1.0
7408	.21	7491	.70	74192	.88	4020		LM309K	1 0
7409		7492	.44	74193	.88	4021		LM324A	1.0
	.21	7493	.44	74194	.88	4022	.96	LM340T-5	1.2
	.21	7494	70	74195	.88	4023	.23	LM3401-5	1.2
	.21	7495	.70	74196	.88	4024	.84	LM3401-6	1.2
7413		7496	.70	74197	.88	4025	.23	LM3401-12	1.2
	.89		.28	74198	1.49	4026	1 40	LM340T-15	1.2 1.8 1.2 1.2 1.2 1.2 1.2 1.2
7416		74107	.30	74199	1.49	4027	.40	LM340T-15	1.2
	.25	74109	.33	74251	1.09	4028	.89		1.2
7420	.21	74121	.35	74279	.55	4029	2.14	LM340T-24 LM3900N	.8
7421	25	74122	.44	74365	.67	4030	23	LM3909N	
7423	.35	74123	.61	74366	.67	4033		MC1456V	1.0
	.35	74125	.40	74367	.67	4034			1.0
7426	30	74126	.40	74368	.67	4034		MC1458V	1.1
	.33	74132	70	8093	.40	4040		MC3302P	2.0
7428		74141	.88	8094	.40	4040	.79	NE536T	3.2
	.21	74145	70	9095	.67	4042	.79	NES40L	2.0
7432			.63	8096	.67	4043	.70	NESSSV	.4
	.30		.30	8097	.67	4043	.70	NESS6A	.8
7437	.25		.16	8098	.67	4044		NES60B	3.8
	.25	74151	.70	75150	1.16	4049	.40	NE561B	3.8
7440	.21	74153	.65	75450	.88	4050	.40	NE562B	3.8
	53		.03	75451	.60		1.26	NES65A	1.2
	.63		.70	75452	.61	4052		NES66V	1.2
7445			.70	75453	.61		1.26	NE567V	1.3
	.70	74157	70	75454	.61	4060		uA709CV	.4
7447	.70	74160	.88	75491	.81	4066	.79	uA710CA	.4
	.70	74161	.88	75492	.84	4071	.23	UA711CA	.5
	.21	74162	.88	75493	1.09	4072		UA723CA	.6
7451	.21		.88	75494	1.19	4073	.23	uA733CA	.7
7453	.21			82525	2.19			uA741 CV	.4
7454	.21	74165 1	.96	4000	.23	4075 4081	.23	uA747CA	.7
7459	.21		26	4000	.23		.23	uA74BCV	.4
7460	.21	74170 2		4007	.23	4082 4502	.23	uA7805CU	1.2
7470	.30		.42	4002	1.23	4510	.79	uA7806CU	1.2
7472	.30		.42	4006	.23			uA7808€U	1.2
7473	.30		.93	4007	.79	4514	1.05	A7812CU	1.2
7474	.30		79	4009	.44	4515	2.00	UA7815CU	1.2
	.49		79	4010	.44	4516		vA7818CU	1.2
/4/3	.49		70	4011	.23			uA7824CU	1.2
		/418U	.70 1	4U11	.23	4518	1.14 1		



# WIRE WRAPPING WIRE IN BULK

		Kynar	
2.00 500	\$8.50	10001	\$15.00

100, 25.00	200, 28	.50 100	00' \$15.0
187 17	SILICON	DIODES	
1N4001	.64/10	5.50/C	\$49
1N4002 1N4003	.66/10	5.60/C 5.80/€	\$51 \$52
1N4004	.70/10	5.95/C	\$54
1N4005	.82/10	7.05/C	\$63
1N4006 1N4007	.90/10	7.75/C	\$69
1 N4148	.40/10	8.60/C 3.50/C	\$77 \$29
THE RESERVE AND ADDRESS OF THE PERSON NAMED IN			STATE OF THE PERSON NAMED IN

# Double Digit Discounts Save You Even More!

# 1/2 WATT ZENER DIODES

1N5226B 3.3v 15 \$11°C	LNS2368 7.5v .15 S11	/C
1N52278 3.6v .15 511±C	IN52378 8.2v .15 S11	/C
1N5228B 3.9v .15 \$117C	INS2388 8.7v .15 511	10
1NS229B 4.3v .15 S117C	1N52398 9,1v .15 \$11	
1N5230B 4.7v .15 S11/C	1N5240B 10v .15 511	/C
1N5231B 5.1v .15 511/C	1N5241B 11v .15 511	/C
1N5232B 5.6v .15 \$11/C	1N52428 12v .15 S11	10
1N5233B 6.0v .15 5111C	1N5243B 13v .15 \$11	/C
1N5234B 6.2v .15 511 °C	1N5244B 14v .15 S11	10
1N5235V 6.8v .15 \$11 °C	1N52458 15v .15 \$11	/C

# BUY A-P PRODUCTS & BISHO GRAPHICS FROM DIGI-KEY

SIGNETICS ANALOG MANUAL . . . \$5.95

# PLESSEY SAMPLER

	An As	Sort	mën†	01	Me	B	liz e	ď	Po	ηψ	:51	61	E	жро	ocitors	
300	Caps	18	Val	ues	-										\$26	.00

Joo cop.	1 10 401063		740.00
	LED	LAMPS	
NSL5056	T-1%	18	\$15/C

# \* LED DUAL DIGITS

PRICED PER PAIR OF 2 DIGITS NSN373 0.3" CC . S2.20/Pair NSN374 0.3" CA . S2.20/Pair NSN584 0.5" CC . \$2.60/Pair NSN584 0.5" CA . S2.60/Pair NSN584 0.5" CC . S3.00/Pair NSN783 0.7" CA . S3.00/Pair

BROUGHT OUT FOR EASE OF APPLICATION







# MA1003 CAR CLOCK

12 Hour Only 12 Volt DC Crystal Time Base Bright Green Digits Assembled and Tested

### NEW - FOR CAR OR BOAT!

The MA1003 bright green flourescendisplay offers a brilliance that cannobe achieved by LED displays, a feature that sold Detroit!



# MA1002 0.5" High Digits Actual Size: 1.375"x3.05"

MA1002A										10.50	
MA1002C	24	Hour							. \$	10.50	
SPECIAL TI	RAI	<b>ISFO</b>	RMER	8	SW	HT	CHE	5.		3.45	

# **ABOUT OUR CLOCKS**

The MA1003 clock module is a fully assembled and tested clock using a high brilliance green flourescent display and time base making it perfect for car, beat ar other portable operates directly from 12 valls 0C so no trionsformer is need price includes three push button switches far setting the time.

MA IUUZA .5" LEO 12 Hour AM-PM Clock Module	\$10.50
MA1002A SET Module with Transformer & Switches.	\$13.95
MA1002C .5" LED 24 Hour Clock Module.	\$10.50
MA1002C SET Module with Transformer & Switches	\$13.95
MA1003 12 Volt Cor Cluck with Switches	\$24.95
MA1010A .84" LEO 12 Hour AM-PM Clack Module	\$13.00
MA1010A SET Module with Transformer & Switches.	\$16.45
MA1010C .84" LED 24 Mour Clock Module .	\$13.00
MA1010C SET Module with Transformer & Switches .	\$16.45

# RADIAL ELECTROLYTICS

.47/50V08 .65/10   22/50V12 1.00/10 1/50V08 .65/10   100/6.3V09 .75/10	330°25V 23	1.86/10
2.2/59/ 0.8 65/10 100/10V .10 .77/10 133/16V .00 .77/10 100/10V .10 .77/10 14V .11 .85/10 14V .1	470/10R 21 470/16V 23 470/25V 29 1000/16V 29 1000/16V 29 1000/25V 42 2200/16V 42 2200/16V 54 2200/25V 58 3300/16V 89	1.71/10 1.81/10 2.35/10 1.96/10 2.35/10 3.33/10 4.30/10 4.67/10 7.14/10

IN COLUMN	A.	XIAL ELECT	ROLYT	CS
47/10V 11 1/30V 17 3.3/35V 12 3.3/50V 12 4.7/25V 11 4.7/35V 12 4.7/50V 12 10/25V 12 10/50V 14 22/16V 22 22/25V 13	.90/10 .90/10 .95/10 .1.00/10 .90/10 .95/10 .1.00/10 .1.15/10 .1.15/10	33/25V 14 33/50V 19 47/16V 14 47/25V 17 47/50V 21 100/16V 17 100/25V 20 100/50V 29 220/10V 18	1.15/10 1.52/10 1.15/10 1.30/10 1.17/10 1.13/10 1.30/10 1.55/10 2.30/10 1.42/10	330/16V 330/25V 470/16V 470/25V 1000/16V 1000/16V 1000/25V 2200/10V 2200/16V 2200/16V
22/50V17	1.05/10	220/16V 20 220/25V 29 220/50V 40	2.35/10	3300/16V . 4700/16V 1.

# Double Digit Discounts Save You Even More!

# MA1010 0.84" High Digits Actual size: 1.75"x3.75"

MA1010A 12 Hour AM-PM	SEND FOR OUR FREE CATALOG
MA1010C 24 Hour. \$13.00 SPECIAL TRANSFORMER & SWITCHES. \$3.45	WE STOCK A WIDE VARIETY OF PARTS NOT IN THIS AD PLUS MANY SPECIALLY PRICED BARGAINS
*************	

# DATA BOOKS DATA BO TIL IC's 595 p Lineor IC's 957 p CMOS 74C 256 p Memory IC's 592 p Interface IC's 164 p Volt Regs 128 p Lineor Appl. 1 432 p Audio 194 p MOS/151 IC's 713 p Analog Manual 637 p Analog Manual 637 p \$3.25

SLIDE S	WITCH	ES
	1.20/10 1.70/10 2.00/10	10.00/C 13.00/C 19.00/C
STRANDED I	look u	P WIRE

STRANDED HOOK	UP WIRE
20 ga PVC 2.50/100'	
22 ga PVC 2.80/1001 24 ga PVC 2.10/1001	
26 go PVC 2 10/100	
50 VOLT DI	scs

)	U	¥	U	1	ı	DISC	2
100 pf						.40/10	3.50/
220 pf						.40/10	3.50/
470 pf						.40/10	3.50/
.001 uf						.40/10	3.50/
.0022 uf							3.50/
.0047 uf						.40/10	3.50/
.01 uf							3.65/
.022 uf .							4.00/
.047 uf .							
.1 uf					1	,35/10	11.50/

# WIRE-WRAPPING TOOL \$5.95

Wraps, Unwraps & Strips 30 ga. Wire

1/4 & 1/2 WATT 5% CARBON FILM RESISTORS

Sc each in multiples of 5 per value \$1.70/100 & \$12.00/1000 of same value 1 olim thru 1.0 megohm

I.C. SOCKETS

# HARDWARE

2-56 1/4 Screw .99/C 7	.20/M
	.65/M
	.60/M
	.05/M
	.40/M
	85/M
	.85/M
8-32 5/8 Screw .99/C 7	.00/M
2-56 Hex Nut .55/C 3	.60/M
4-40 Hex Nut: .55/C 3	.75/M
6-32 Hex Nut .60/C 4	.00/M
3-32 Hex Nut .60/C 4	.15/M
No. 2 Lockwasher .85/C	5.75/M
No. 4 Lockwasher .45/C	3.00/M
No. 6 Lockwasher .45/C	3.00/M
No. 8 Lockwasher .45/C	3.00/M
TO, O EOCH HUTTEL ,43/C	3.00///1

# DOUBLE-DIGIT DISCOUNT SCHEDULE

8 Pin Solder 14 Pin Solder 16 Pin Solder

Merchandise	Discount	Merchandise	Discount
\$ 0.00-524.99	NET	\$100 00-\$499.99	Less 15%
		\$500 00-\$999.99	Less 20%
\$25,99-\$99,99	Less 10%	\$1000.00 & Up	Less 25%
Then Ad	d the Stor	ndard Charge	Balow
STANDAR	-	G/HANDLING (	HARGE
		G/HANDLING	

SHIPMENT - CALL 218-681-6674

"Only Quality Components Sold!"



DON'T FORGET TO APPLY DISCOUNT SCHEDULE

\*

SEND FOR OUR FREE CATALOG

#### **EMPLOYMENT OPPORTUNITIES**

ELECTRONICS/AVIONICS EMPLOYMENT OPPORTUN-ITIES, Report on jobs now open. Details FREE, Aviation Employment Information Service, Box 240E, Northport, New York 11768.

OVERSEAS JOBS - NOW HIRING! High Pay! All Occupa-Transportation. Computerized Reports -TRANSWORLD, International Airport, Box 90802-N, Los Angeles, Calif. 90009.

### **HYPNOTISM**

SLEEP learning Hypnotic method, 92% effective Details free, ASR Foundation, Box 23429EG, Fort Lauderdale,

FREE Hypnotism. Self-Hypnosis. Sleep Learning Catalog! Drawer H400, Ruidoso, New Mexico 88345.

AMAZING self-hypnosis record releases fantastic mental power, Instant results! Free trial, Write: Forum (AA5), 333 North Michigan, Chicago 60601.

### TREASURE FINDERS

TREASURE may lie beneath your feet! Discover gold, silver, coins, rings, artifacts and more with world-famous. deeper-detecting White's metal detectors. From \$59.95. Dealers world-wide. Free literature! White's Electronics, Dept, PD7-C, 1011 Pleasant Valley Rd., Sweet Home, OR

#### REAL ESTATE

BIG. NEW. FREE. SUMMER 1977 CATALOG! Over 2,600 top values coast to coast! UNITED FARM AGENCY, 612-EP, West 47th, Kansas City, MO 64112.

### RUBBER STAMPS

\$9.95 \$3.95

\$1.79

9 MAN 3 M

99 6

99 6

2.95

3.95

3.99

ON PC BOARD

\$2.35 \$1.50

RUBBER STAMPS, BUSINESS CARDS. Many new products. Catalog. Jackson's, Dept. K. Brownsville Rd., Mt.

# INTERNATIONAL ELECTRONICS UNLIMITED

CALC. KIT ONLY

ADAPTER -60Hz

89

64 bit ROM TTL 16 pin

MM5369 Divider mDIP Crystal 3.58 MHZ color T

CALCULATOR

mun

CALCULATOR CHIPS
(1500) 12 digit, 4 function fixed decimal battery operation — 40 pin
(1500) 12 digit, 4 function plus memory, fixed decimal — 20 pin
(MMS72) 8 digit, 4 function, floating decimal

MM5272 8 digit, a transcript MM573 6 digit, 4 lunction, 9V battery operation — 18 pin MM5738 8 digit, 5 lunction plus memory and operation — 24 pin MM5739 9 digit, 4 lunction, 9V battery operation — 22 pin

DIFFERENTIAL VIDEO \$ .59

DVM CHIP 41/2 DIGIT -

MM5330 P channel device provides all logic for 4½ digit volt meter. 16 pin DIP with data. \$6.95

DISPLAY

2 SLIDE SW

AMPLIFIER

KEYBOARD

# 10% OFF WITH \$25 ORDER 15% OFF WITH \$100 ORDER

THIS DISCOUNTS APPLY TO TOTAL

OL C	DRDER	- SPECT	ALS IN	CLUDED	
TTL					
7400	.13	7451	. 17	74153	.89
7401	. 16	7453	.17	74154	1.20
7402	.15	7454	.17	74155	.97
7403	. 15	7460	.17	74156	.97
7404	,16	7464	.35	74157	.99
7405	.19	7465	. )5	74158	1.79
7406	.20	7470	.30	74160	1.23
7407	.28	7472	.30	74161	.97
7408	. 18	7473	.35	74162	1,39
7409	.19	7474	.28	74163	1,09
7410	.16	7475	.49	74164	.99
7411	.25	7476	.30	74165	.99
7413	.43	7481	.68	74166	1.25
7414	.65	7485	.88	74170	2.10
7416	.35	7486	.40	74173	1.49
7417	.35	7489	2.25	74174	1.2
7420	.16	7490	.43	74175	.97
7422	.30	7491	.75	74176	.85
7423	.29	7492	.48	74171	.84
7425	.27	7493	.48	74180	.91
7426	.26	7494	.78	74181	2.4
7427	.29	7495	.79	74182	.71
7430	.20	7496	.79	74184	1,9
7432	.23	74100	.98	74185	2.2
7437	.25	74105	.44	74187	5.7
7438	.25	74107	.37	74190	1.1
7440	. 15	74121	. 38	74191	1.2
7441	.89	74122	. 38	74192	.9
7442	.59	74123	.65	74193	.8
7443	.73	74125	.54	74194	1.2
7444	.73	74126	.58	74195	.7
7445	.73	74112	.89	74916	1.2
7446	.81	74141	1.04	74197	.7
7447	.79	74145	1.04	74198	1,7
7448	.79	74150	.97	24199	1.6
7450	. 17	74151	.79	74200	5.4

# **GAME CHIP**

AY-3-8500-1

AY-3-0300 Six games with scoring \$24.95

# Mark I Clock Kit

Mark | Clock Nt A skidgit clock hit with une double sided P.C. board accommodates MMS114 clock chip and 6 FND159 ,35° displass, 12-24 hour, 50-60 Hz. Contains all necessars components, 3 switches and complete assemble instructions with schematics. Connectures for remote displass.

\$13.95 OPTO ISOLATORS
MCD2 Opto isolator diode
MCT2 Opto isolator transisto

SPECIAL DEVICES						
372	AF-IF Strip Detector DIP	2.93				
546	AM Radio Receiver Subsystem OIP	.75				
1310	FM Stereo Demodulator DIP	2.90				
1496	Balanced Modulator-Demodulator	.99				
1800	Stereo multiplexer DIP	2.48				
	FM Gain Block 34db (typ) mDIP	1.18				
LII N2209	M Gain Block 48db (typ) mDIP	1,35				
2513	Character Generator 64x8x5 DIP-24	10,20				
1046	Transistor Array DIP-14	.73				

8 HEX 32-bit STATIC SHIFT REGISTER

	MEGISTER	
	LED DISPLAYS	
	MAN 1 \$1.95	DL33B .45
	MAN 2 3.95	DL3335
	MAN 5 '2.25	
	MAN 7 1.49	DISCRETE LED'S
	MAN 8 2.25	ME 4 .29
1	MAN 66 2.25	MV10B .25
	MAN 72 1.25	MV50 .12
	MAN 3620 1.50	NSL100 .12
	FND 359 .95	
	FND 500 1.89	MV5020
	FND 507 .95	RED .15
١	DI 10A 2.19	CLEAR .15

# CALCULATOR KIT

CITIONIX 1602 MEMORY

FULL ACCUMULATING MEMORY —
STORIS AND RECALS SUBTOTALS

N. REY —
PERFORMS ALT PREVIOUS INCLUDING ADD-OND
DISCORRIS, MARKUPS AND VILLOS

REVY —
S. REY —

IEY —
OWS DOLLAR AND CENTS ENTRIES WITHOUT PRESSING
UMAI POINT RES
UMARE ROOT
HORMS SQUARE ROOT BY PRESSING — AND — SEQUENTOO HAS SQUARE ROOT BY PRESSING — AND — SEQUENTOO HAS SQUARE ROOT BY PRESSING — AND — SEQUENTHE STATE OF THE SERVENT — AND — SEQUENTIAL SEQUENTIAL

METIC LOGIC -

ARTHMETIC LOGIC —

ITS TOUL-THE ROBLING IN ADDING MACHINI MODE,
FLOATING DECIMAL SYSTEM —

DIGH ACCURACY,
OCERTLOW SAVE —

IN CALL OF CVISITOM TOSTINOMING FOR FULL IN
CALL OF CVISITOM TOSTINOMING FOR FULL IN
CALL OF CVISITOM TOSTINOMING TOSTINOMING
UNING MICROS CALCULATION TO CONTINUE
UNING MICROS TOSTINOMING
UNING MICROS TOSTINOMING
UNING THE CYLETOMING
UNITED THE CYLETO

CENTRAL PROCESSING UNIT

8008 \$19.95 \$19.95 8080A

1702A 2048 bit static PROM elect. prog. UV ears. 24 pin

\$6.95

2102 1024 bit static RAM 16 pin \$1.49

LINEAR CIRCUITS

100	5 .71	373	2.42	723	.6.2	
301	.29	176	.68	733	.89	
302	.53	180	1,10	739	1.07	
304	.80	380-8	1.25	741	.32	
305	.71	181	1.75	747	.71	
307	.26	382	1.75	748	. 35	
308	.89	511	295	1458	.62	
309K	1,15	540	L 95	1800	2.48	
310	1.07	550	.79	3900	.40	
311	.95	555	45	7524	.71	
319	1.13	556A	1.19	7525	.90	
1201	1, 39	560	3.39	8038	4.27	
120%	1,39	562	3,39	8864	2.2*	
122	1.70	56.5	1,18	75150	1.7%	
324	1,52	566	1.95	75451	.3%	
139	1.58	567	1,95	75452	.35	
340K	1,69	709	.26	75453	٠٤.	
340 T	1.49	710	.35	75491	.71	
17.2	2.93	711	.26	75492	.84	

CMOS					
4000 A	. 26	4018A	1.39	4066 A	.89
4001A	.25	40 20 A	1.72	4068 A	,44
4002A	.25	4021A	1.18	40694	.44
4006 A	1,35	4022A	.94	4071A	.26
40C7A	.26	4023A	. 25	4072A	.35
4008A	1.52	40 24 A	.89	407 1A	.39
4009 A	.57	4025A	.25	4075A	.39
4010A	,54	40 27 A	.59	4078A	.39
4011A	.29	4028A	.98	4082A	.35
4012A	.25	40 30 A	.44	4518A	1.56-
40 t-i A	.45	40 35 A	1.27	4528A	1,56
4014A	1.27	4040 A	1.19	4585 A	2.10
4015A	1,27	4042A	1.47		
4016A	.48	4049A	.59		
4017A	1.01	4050A	.59		

	4015A 1,27 4042A 1,47 4016A ,48 4049A .59 4017A 1,01 4050A .59	
C BREADBOARD Accommodates 5 16 pin IC's with additional necronnection holes. I/16" phenolic with silver lated copper circuits. 2 5/16" x 6 9/16" 81.80 ea.	Solder Tell - low profile	9

# FREE CATALOG AVAILABLE ON REQUEST

Satisfaction guaranteed. Shipment will be made postage prepaid within 3 days from receipt of order. Payment may be made with personal check, charge card (include number and exp. date), or money order. Phone Orders — BolA and M/C card or C.O.D.

Add \$1.00 to cover shipping and handling if order is less than \$10.00. California residents add safes tax. Include shipping expense for orders, shipped out will U.S. and Canada approx. 10% of order.

INTERNATIONAL ELECTRONICS UNLIMITED VILLAGE SQUARE, P.O. BOX 449



**CARMEL VALLEY, CA 93924 USA** PHONE (408) 659-3171

# **ELECTRONIC PARTS AND** CCESSORIE AU-580

**AUTO RADIO** Pushbutton AM

**ACTIVATED SWITCH** 

Reg.**1 98** 

Activates devices such as lights, tape recorders etc Comes with 5" leads 3 x 1" Operates on 4.5 VDC. Shpg. wt. 1/2 lb.

Colo

XM-556

Reg.	Sale
<b>60 Min. Cassette, Pkg. of 3, TA-879 1.49</b>	.87
2V. RED L.E.D., Pkg. of 5, PL-233 1.99	.59
40 Min. 8-Track Tape, TA-907	
Elect. Cap. Kit, 50 Asst., CD-407 5.00	1.70
Black Light Bulb, XM-291 1.00	.49
CB Converter for Car, CB-417 14.99	9.99
Resistors 1/2-1 watt, Pkg. 100, RR-077 . 1.79	.79
Volume Controls, 12 Asstd. VC-274 1.00	.49
Empire 999 Mag. Phono Cart. PC-188 9.99	6.99
3-6V DC Hobby Motors, 5 Asstd. MO-333 2.00	.59
Solder Terminal Strips, 40 Asstd. XM-501 1.30	.50
Double Face Foam Tape 3/4"x52", TA-903 1.00	.80
1/4 RPM Timing Motor, 117 VAC, MO-277 49	.30
8 RPM Revers. Motor 117 VAC, MO-393 . 2.50	.99
Ceramic Disc Cap., 100 Asstd. CC-210 . 1.29	
Knob Kit, 25 Pcs. Asstd., KN-030 1.00	.69
8-Track Tape Deck Chassis, RA-383 . 17.00	12.99
7 Seg. L.E.D. Display Com. K., XM-414 . 2.00	1.00
Stepping Relay, 6-12 VDC,	
10 Pos., SW-843 5.00	3.00
2SB474 TO'66 Output Trans., TR-147 3.79	1.19
Fairchild 703 Type IC, TR-293 99	.39
Fairchild 717 Type Linear AM PIC, TR-294	
IC Grab Bag, 10 Asstd. Types, TR-422 1.19	50
Calculator IC Chip, Nortec 4202, TR-424 6.00	
SCR Grab Bag, 25 Asstd. Types, TR-446 . 2.69	
Cadium Photo Cells, Pkg. of 2, TR-51290	
12 Digit Calculator IC, XM-330 6.00	
20 Key Calculator Keyboard, XM-339 6.00	1.29
Send to: Olson Electronics, Dept. IX 260 S.	Forge St.,

Ask for our Catalog when you Order

CIRCLE NO. 43 ON FREE INFORMATION CARD

Akron, Ohio 44327, Allow for Postage, C.O.D. 20% Deposit. Ohio Residents Add 4% Sales Tax.

# **GOVERNMENT SURPLUS**

MANUALS for Goyt Surplus radios, test sets, scopes. List 50 cents (coin). Books. 7218 Roanne Drive. Washington, DC. 20021

GOVERNMENT SURPLUS. Buy in your Area. How, where. Send \$2.00. Surplus, 30177-PE Headquarters Building. Washington, D.C. 20014.

JEEPS, TRUCKS, Typically from \$52.40... Automobiles, Boats, Motorcycles, Airplanes, Oscilloscopes, Tools, Clothing, Sports, Camping, Photographic, Electronics Equipment ... 200,000 Bid Bargains Nationwide Direct from Government ... Low as 2 cents on Dollar! Surplus Catalog and Sales Directory \$1.00 (refundable). National Surplus Center, 240 Eastcass-PEL, Joliet, Illinois 60432.

# MUSICAL INSTRUMENTS

LIP TO 60% DISCOUNT. Name brand instruments catalog. Freeport Music, 114 G. Mahan St., W. Babylon, N.Y. 11704.

		7400	TTL		
7400 7401 7402 7404 7405 7406 7407 7408 7409 7410	21 21 21 24 45 45 25 25 20	7442 7448 7450 7451 7453 7454 7460 7472 7473	1 08 1 15 26 27 27 41 22 39 45 45	74121 74122 74123 74125 74126 74132 74141 74150 74151 74153	60 81 3 00 1 15 1 10 1 25 1 35
7413 7416 7417 7420	30 85 43 21 1 50 43 37 33 26 31 47 40 21	7475 7482 7483 7485 7486 7489 7490 7491 7492 7493 7494 7495 7496 74100 74107	80 1 75 1 15 1 12 45 2 49 69 1 20 82 82 91 91 91 1 25 49	74154 74155 74161 74164 74165 74166 74174 74175 74180 74181 74191 74195 74197 74298	1 25 1 21 1 30 1 45 1 65 1 70 1 95 1 95 1 05 3 55 1 50 1 00 1 30

		74L SERI	ES	TTL	
74L00 74L10 74L30 74L42 1 74L86 74LS00	33 33 50 69 39	74LS04 74LS10 74LS20 74LS51 74LS74 74LS112	39 39 39 65	74LS113 74LS138 74LS174 74LS386 74S153 74S387	98 1 89 2 50 5 50 2 25 1 95

		74H00	TT		
74H00	33	74H11	33	74H53	39
74H01	33	74H20	33	74H55	39
74H04	33	74H21	33	74H73	59
74H05	35	74H30	33	74H74	59
74H10	33	74H40	33	74H76	60

# 5400 SERIES

6.000	100.516	The Talling	10000
5400	1 00	5475	1 50
5404	1 25	5486	1 90
5410	1 00	5493	2 00
5426	1 25	54 100	1 80
5473	1 50	54L S04	1 00

ALC:		С	MOS	
4001AE		29	4022AE	1 20
4002AE		29	4023AE	29
4007AE		29	4024AE	1 50
4009AE		58	4025AE	35
4010AE		58	4026AE	1 49
4011AE		29	4028AE	1 60
4012AE		29	4029AE	2 90
4013AE		52	4030AE	65
4015AE	1	25	4037AE	4 50
4016AE		65	4040AE	2 40
4018AE	٩	10	4044AE	1 50
4019AE		65	4047AE	2 75
4020AE	1	75	4049AE	75
4021AE	1	50	4050 A E	75

# MOTOROLA CIRCUITS

		MIC IT 4 ICG	20
MC725P	1 50	MC1804F	98
MC740L	1 55	MC1806F	98
MC790P	1 50	MC1810P	98
MC832P	48	MC2053L	45
MC 1004L	1 25	MC3004L	1 32
MC1008L	1 25	MC3006P	1 44
MC1010L	1 25	MC3007P	1 32
MC1011L	1 25	MC3021L	2 15
MC1036L	12 50	MC3021P	2 15
MC1037L	12 50	MC3060L	2 65
MC1352P	1 05	MC3062L	3 00
MC1406CP	3 95	MC4024P	2 20
MC1468L	2 90	MC14501CP	31
MC1469R	2 50	MC14502CP	1.18
MC1510G	8 00	MC14507CP	82
MC1514L	4 50	MC14510€P	2 40
MC1550G	1 50	MC14511CP	2 76
MC 1558	4 37	MC14512CP	1 92
MC1595L	6 25	MC14519CG	94
MC1596G	3 3 1	MC14528CP	1 74
MC1723CG	1 25	MC4044P	4 80

# JAPANESE CIRCUITS

# MISC CIRCUITS

BC184L	60	LM309K 195	SN15844N	- (
CA3001	75	LM351AN 70	SN15946	- 5
CA3005	80	LM741CP 40	SN158097N	6
CA3006	1 10	LM1458M .65	SN72560P	4.5
CA3018	1 60	MFC9020 1 15	SN727410N	8
CA3018A	1 60	MR995A 1 05	SN72741C	4
CA3026	2 15	MSC9967P1 50	SN72748P	4
CA3035	2 45	N5558 55	UA703C	9
CA3039	1 35	N8598B 5 00	UA709C	4
CA3058	1 90	NE555V 45	USF7733393	2 4
CK707P	45	PA771131 45	995879	6.5
C5134J	1 15	PL994551 45	996079	12.5
C5135J	1 20	RC14370B 35	998979	9.0
C5136	1 25	SC9962P 70	936-5D	1.1
IC3(GE)	1 50	SC9966P 1 25	9313DC	1.2
LM301AN	35	SN15830N 50	93L28DC	2.7

# POSITIVE VOLTAGE

THE STORES	OH S
LM340K-5	1 95
LM340K-6	1 95
LM340K-8	1 95
LM340K-12	1 95
LM340K-15	1 95
LM340K-18	1 95
LM340K-24	1 95
LM340T0-5	1 75
LM340*0-6	1 75
LM34070-8	1 75
LM340T0-12	1 75
LM340T0-15	1 75
LM340T0-18	1 75
LM340T0-24	1 75
NEGATIV	-

NEGATIVE REGULATORS AVAILABLE

# IC's ON THE MOVE

MM3003 9 45

# MICROPROCESSOR CHIPS

			- C - C - C - C - C - C - C - C - C - C		Control of the Contro
1404A	3 25	2102	2 50	MM5013	3 25
C1702A	1995	C2708	95 00	8008	19 95
2101	6 95	C4702A	19 95	8080A	29 95
MK4200 I		1 Bit Dyma	nic Ram		9 9 5
C5101-3	1024	Bit (256x4)	Static C-I	vios Ram	4 50
MC14514		Latch 4 to	16 Line Di	BCOder	4.25
C	ALL OR WE	RITE FOR F	URTHER I	NFORMATION.	
		SPEC'S A	VAILABLE		

# ELECTROLYTIC CAPACITORS

2 2MF50 3 3MF10 3 3MF10 10MF25 10MF50 10MF150 25MF35 30MF25 47MF25 47MF50 100MF16 100MF25	AXIAL LEADS AXIAL LEADS NO POLARITY AXIAL LEADS AXIAL LEADS AXIAL LEADS AXIAL LEADS AXIAL LEADS RADIAL LEADS RADIAL LEADS RADIAL LEADS RADIAL LEADS RADIAL LEADS	15 15 15 15 20 15 15 15 20 15 20 15
	RADIAL LEADS	20
	AXIAL LEADS AXIAL LEADS	60 65

# CARBON RESISTORS Minimum 5 Pc's Per Value

QUANTITY	<b>r</b>			
PRICING	5-25	30-95	100-49	15
1-w5%	06	05	04	
12W5%	80	07	06	
STANDAR	D RESI	STANC	E VALU	ES
OHMS				
10	270	820	4 7K	27K
22	300	910	5 1K	33K
47	330	1 0K	6 8K	47K
51	470	1 5 K	7 5 K	100K
100	510	2 2K	8 2K	330K
150	560	2 7 K	10K	1 0M
220	680	3.3K	15K	
240	750	2 01/	221	

# HOBBY SPECIALS

		JE 62 10
	YOU TEST 'EM SAVE BIG MONEY	
Power Pac	100 Asst (includes Case T03, T066 T0220, T0202)	\$2.99
Transistor/ Diode Pac	100 Asst (includes Case T05, T039, T018, D07, 0041)	\$199
I C Pac Resistor Pac Mos Fet Pac SCR Pac	100 Asst (includes 14 & 16 Pin) 50 Asst (Assorted values) 10 Asst (many top #'s Case T072) 100 Asst (similar to C103 Series) Case to 92. VR 10-100V, I 400MA IGT 200MA	\$3.50 \$1.50 \$0.99 \$4.00
		_

ZENER DIODES
1/2 & 1 Watt 10% .30 each UP TO 33V.
GREATER THAN 33V CALL FOR PRICING

# PACE/PATHCOM PART #'S

A STATE OF THE PARTY OF THE PAR			
130079	4 00	IP20-0123	2 75
1300821	65	IP20-0131	2 50
13-0122	1 75	IP 20-0141	3 00
83-0005	2 00	IP 20-0142	3.00
83-0007	2 50	1P20-0139	.43
83-0008	2.00	IP20-0154	6.00
83-0015	3.00	IP20-0155	2.50
IP20-0005	3 00	IP20-0161	4 00
IP20-0016	40	IP20-0177	2.75
IP20-0034	85	IP20-0176	2 85
IP20-0037	85	1P20-0191	72
IP20-0045	2 00		
IP20-0073	2.75		
IP20-0093	2 50		

# POPULAR JEDEC SEMICONDUCTORS

1N34	25	2N918	60	2N2218	25	2N2906A	.30	2N3646	14	2N4220A	45
1N60	25	2N930	25	2N2218A	30	2N2907	.25	2N3730	2 50	2N4234	95
1N270	40	2N956	30	2N2219	25	2N2907A	30	2N3731	3 75	2N4400	.16
1N914	10	2N960	90	2N2219A	30	2N2913	.75	2N3740	1 00	2N4401	16
		2N962	95	2N2221	.25	2N2914	1.20	2N3771	1.75	2N4402	.16
2N173	1 75	2N967	95	2N2221A	30	2N2916A	3 65	2N3772	1.90	2N4403	.20
2N174	3 50	2N1136	1 75	2N2222	.25	2N3019	.50	2N3773	3.00	2N4409	.16
2N 178	90	2N1142	2 25	2N2222A	.30	2N3053	.30	2N3819	.40	2N4410	.16
2N327A	1 15	2N1300	1 00	2N2223	1.00	2N3054	.70	2N3823	.70	2N4416	.75
2N334	1 20	2N1301	1 10	2N2270	.40	2N3055	.75	2N3858	.20	2N5061	.30
2N336	90	2N 1302	1 25	2N2323	1.00	2N3227	1.00	2N3866	.85	2N5064	.50
2N338A	1 05	2N 1303	70	2N2324	1 35	2N3247	3.40	2N3903	16	2N5130	.20
2N398B	1 50	2N1304	1 25	2N2325	2.00	2N3250	50	2N3904	.16	2N5133	.15
2N404	.75	2N1305	.75	2N2326	2.85	2N3375	6.50	2N3905	.16	2N5138	.15
2N443	2.50	2N1306	1.35	2N2327	3.80	2N3393	.20	2N3906	.16	2N5198	3.75
2N456	1 30	2N1307	.75	2N2328	4.25	2N3394	.17	2N3925	3.75	2N5294	.50
2N501A	3.00	2N 1308	1.50	2N2329	4.75	2N3414	17	2N3954	3.50	2N5296	.50
2N508A	.45	2N1309	90	2N2368	.25	2N3415	.18	2N3954A	3.75	2N5306	.20
2N555	.75	2N1552	3.25	2N2369	.25	2N3416	.19	2N3955	2.45	2N5354	.20
2N652A	1.25	2N 1554	1.25	2N2484	.32	2N3417	.20	2N3957	1.25	2N5369	.20
2N677	6.00	2N 1557	1 15	2N2712	.18	2N3442	1.85	2N4036	.75	2N5400	.40
2N706	.25	2N1580	2 80	2N2894	.40	2N3553	1.50	2N4037	.60	2N5401	.50
2N7068	75	2N1605	35	2N2903	3.30	2N3563	.20	2N4093	.85	2N5457	.35
2N711	.90	2N1613	.30	2N2904	.25	2N3565	.20	2N4124	.16	2N5458	.30
2N711B	1.10	2/1711	.30	2N2904A	.30	2N3638	.20	2N4126	.16	CIO3Y	.25
2N718	.25	2N1907	4,10	2N2905	.25	2N3642	.20	2N4141	.20	C106B1	.50
2N718A	.30	2N2060	1.85	2N2905A	.30	2N3643	.20	2N4142	.20		.50
2N720A	50	2N2102	.40	2N2906	.25	2N3645	.20	2N4143	.20		

1	18(500g			MINIS	istons		B, AUDIC	, INI	JUSTHIAL	- 311
	2SA52 2SA316 2SA473 2SA483 2SA489 2SA490 2SA505 2SA505 2SA673 2SA673 2SA673 2SA679 2SA699 2SB6	60 75 75 1 95 80 70 50 65 85 2 75 85 3.75 85	2SC206 2SC240 2SC291 2SC292 2SC320 2SC352 2SC353	1 000 1 100 1 65 3 000 75 75 75 70 70 70 70 70 70 70 70 70 70 70 70 70	28C774 22SC775 22SC775 22SC776 22SC777 22SC778 22SC781 22SC781 22SC785 22SC785 22SC785 22SC785 22SC785 22SC785 22SC803 22SC903 22SC904	1 752 2 753 3 000 4 000 4 000 1 000 1 000 2 500 7 75 7 75 7 75 7 75 7 75 7 75 7 75	28C1173 6 28C1173 6 28C1175 7 28C129 7 28C129 7 28C129 7 28C129 7 28C129 7 28C129 7 28C129 7 28C139 7 28C	999 655 557 72 4 500 4 5	2SD77  2SD81  2SD81  2SD88  2SD118  2SD118  2SD1161  2SD151  2SD161  2SD161  2SD161  2SD17  2SD17  2SD180  2SD180  2SD180  2SD218  2SD	1 00 3 25 1 1 50 3 25 2 2 2 2 2 2 2 2 2 2 2 2
Į			2SC515	80	2SC829	75	2SC 1364	1.50	2SD341	95
	2SB54	70	2SC535	75	2SC838	70	2SC1383	75	2SD352	80
	2SB77 2SB128	.70 2.25	2SC537 2SC563	70 2.50	2SC922 2SC929	55 70	2SC1409	1 25	2SD389	75
l	2SB173	55	2SC614	3.80	2SC938	.65	2SC1447 2SC1448	1.25	2SF8	3.00
	2SB178	1 00	2SC616	4 15	2SC945	.65	2SC1475	1.50	2SCF6	1.25
	2SB187	60	2SC620	.80	2SC960	2.75	2SC1509	1.25	JSP7001	75
	2SB324	1.00	2SC643	3.50 3.75	2SC996 2SC1010	4.90	2SC1674 2SC1675	1.75 1.75	MPS8000 MPS8001	1.25
					2SC 1012 2SC 1013 2SC 1014	1.50	2SC 1679	4.75	MPSU31	4.00
	2SB405 2SB407	.85	2SC687 2SC696	2.50	2SC 1017 2SC 1018	1.50 1.50 1.50	2SC1756 2SC1760 2SC1816	1.25 2.15 4.50	SK3047 SK3048 SK3049	3.75 3.25 4.75
	2SB415 2SB461 2SB463	.85 1 25	2SC699 2SC710	4.75	2SC1030 2SC1051	4.75 2.50	2SC1908 2SC1909	.70 4.75	SK3054 2SK19	1.25
	2SB471 2SB474	1.65 1.75 1.50	2SC711 2SC712 2SC713	.70 .70 .70	2SC 1060 2SC 1061 2SC 1069	.75 1.65 3.50	2SC1957 2SC1973 2SC1974	1.50 1.50 4.90	2SK30 2SK33 2SK41	1.00 1.20 1.75
	2SB476 2SB481 2SB492	1.25 2.10	2SC731 2SC732	3.00	2SC 1079 2SC 1080	3.75 3.75	2SC1975 2SC2028	4.90 1.10	3SK22Y 3SK40	2.75 2.75
	2SB495 2SB507	1.25 95 .90	2SC733 2SC735 2SC739	.70 .70	2SC1096 2SC1098 2SC1115	1.20 1.15 2.75	2SC2029 2SC2074	4.75 3.00	3SK45 3SK49 4004	2.75 2.75 3.00
		.70 3.00 3.50	2SC715 2SC756 2SC762	.70 3.00 1.90	2SC1166 2SC1167 2SC1170	.70 4.25 4.00	2SD45 2SD65 2SD68	2.00 .75 .90	4005 40080 40081	3.00 1.25 1.50
	2SB135	.95	2SC773	.85	2SC1172B	4.25	2SD72	1.00	40082	3.00

JAPANESE TRANSISTORS + CB. AUDIO, INDUSTRIAL

SILICON UNIJUNCTIONS

2N2160 .65 MU4892 2N2646 .45 MU4893 2N2647 .55 MU4894 2N4851 .75 2N6027 2N4852 .75 2N6028 2N4870 .50 D5E37 2N4871 .50 MU10 MU4891 .50 MU20

.50 .50 .50 .55 .70 .35 .35

# HARDWARE \* IC SOCKETS

	10000		
Nylon Screws, Nuts & Rivets (Complete Kit, 50 pc's) 1.99		10	100
Trans H/W Mica, Bushings & Screws		For	For
Case T03, T066 & T0220 (Specify Type, 10 Sets) 1.00	IN4001	.60	5.00
MK20 T03 Complete Mounting Kit 5/,99	IN4002	.70	6.00
MK25 T066 Complete Mounting Kit 5/,99	IN4003	.80	7.00
IC Socket 8 Pin T05 Pkg. of 2 1.00ea.	IN4004	.90	8.00
IC Socket 10 Pin T05 Pkg. of 2 1,22ea.	IN4005	1.00	9.00
	IN4006	1.10	10.00
	IN4007		

**NEW-TONE ELECTRONICS PO BOX 1738A BLOOMFIELD, N.J. 07003** PHONE: (201) 748-6171, 6172, 6173

Thank you, for your interest and response to New-Tonel

N.J. residents add 5% sales tax, minimum order \$5.00. Phone Orders Welcome
All orders add \$1.00 Postage \$1.50 Canada Dealers Write or Phone for Discount Prices

ALL PARTS GUARANTEED

PARTIAL LISTING - WRITE FOR FREE CATALOG

RECTIFIERS



For faster

# ELECTRONICS PO BOX 19442 P DALLAS TX 75819

# ULTRASONIC SENDER-RECEIVER KIT

ULTROUNTS JEBER-REBLETER ATI

A special buy on a nigh quality utrasonic transducer allows us to offer
this kit at a super price — but hurry, quantities are limited! You can
build intrusion alarms, motion detectors, remote controls, echo ranging
or liquid level measurament equipment. We supply the basic transmitter
and receiver electronics including a drilled and plated PC board. The units
work at 23KHZ with a range of 20 ft, and can be positioned opposite
each other or side-by-side and bounced off a solid surface. The output
will sink up to 300ma to drive a refery, alarm circuit, etc.

ORDER US—01 \$19.95

AUTOMATIC TIME-OUT CIRCUIT for ultrasonic or mechanical switch alarms. Provides a

sonic or mechanical switch alarms. Provides a five second entry delay. Sounds alarm for one minute, then re-arms itself, Requires 6-15VDC. \$3.95

# MK-03 AIRCRAFT CLOCK/TIMER KIT

TIN-UD AIRWART LLUWAY THERER ATT

24 hour real time and up to 24 hrs. elapsed time
are available independently on the same set of 6

4" LED readouts. Clock has presettable alarm.
Timer has reset, hold and count functions. Size
4½—LX 2½-HX 1 3/8-W. Allows mounting in standard instrument case. Because of the many options
and mounting variations the kt is sold less case
& switches. The unit has noise and over voltage
protection. For 9 to 14VDC.

QUALITY PC BOARD & COMPONENTS. \$26.95

# MINI GRANDFATHER CLOCK KIT

Would you give over one hundred dollars for a completely FLECTRONIC GRANDFATHER CLOCK KIT??
Well, what if it had large ½" LED readouts... and LED SWINGIMO PENDULUM a TICK-TOCK SOUND & a super SYMTHE SIZED OSCILLATOR with frequency a super SYNING STEE OSCITATION WITH Frequency volume and sustain adjust and it CHINED THE HOURS (like 3 times for 3 o'clock)? What if we gave you all the components, xfmr, spkr, & a set of quality plated boards; and told you it was 6.5" X 4.5"? Still not good enough??? Then how about for \$39.95? Now that's a DEAL

BUILD A COMPLETE COLIGNITION KIT AT A FRACTION OF THE COST OF OTHER UNITS. A special buy allows us to sell the complete kit at this low price! Up to 40,000 volts from your present ignition without changing the coil. Simple

connections.
INCLUDES: Special toroid transformer
Drilled and Plated board
Complete instructions
All resistors and caps
All semiconductors
(Does not include heatsink or case.) For 12V negative ground

TERMS: NO COD's \* Send check or M.O. \* Add 5% postage Tx. res. add 5% tax \* Foreign add 10% (20% airmail) \* Orders under \$10. add 60% handling \* Repair service a-vailable \* Accepting phone orders on Master Chg & BAC.



...and everything else you want to know in the ... 1977 COMMUNICATIONS **HANDBOOK** 

Here's everything you want to know—need to know—about Citizens Band Radio, Amateur Radio, Shortwave Listening, Police-Fire Monitoring, Marine Radio, Features, specifications, latest prices and photos of equipment on the market are at your fingertips in the Handbook's directory buying sections. CITIZENS BAND—The new modified FCC rules, how to get started (no test, no fee), how it's used, buying tips, the 40-channel transceivers. PUBLIC SERVICE BAND—Moneter radios for litening in on police, fire, mobile. test, no fee), now its used, ouying this, the 40-channel transceivers ... PUBLIC SERVICE BAND—
Monitor radios for listening in on police, fire, mobile telephone, airline conversations and weather reports ... AMATEUR RADIO—How to get started, license privileges and study tips, slow-scan TV, satellite communications, new Novice rules ... MARNE RADIOTELEPHONE—Rules and regulations for pleasurecraft, two-way radio equipment types ... SHORT—WAVE 1977—Latest happenings in the SW field, international stations to listen to, SW clubs, utility broadcast listening without knowing Morse Code. IN ALL, A ONE-STOP BUYING GUIDE FOR ALL CONSUMER COMMUNICATION RADIOS AND TRANS-CEIVERS! Only \$1.95!

CO CONTROL CON COMMUNICATIONS HANDBOOK, PF-577

Consumer Service Division, 595 Broadway, New York, N.Y. 10012.

Please send the 1977 Communications Handbook. I'm enclosing \$2.50 (\$1.95 plus 55c for postage and handling). Outside U.S.A. \$3.00, postpaid.

Residents of CA, CO, FL, IL, MI, MO, NY STATE, DC and TX add applicable sales tax. Postage and handling charges non-taxable.

Print name		
Address		
City		
State	Zip	
	NAME OF TAXABLE PARTY.	STREET, SQUARE,

PLANS AND KITS

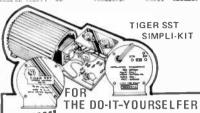
CATALOG SI

# AMAZING ELECTRONIC PRODUCTS .

LASERS SUPER POWERED, RIFLE, PISTOL, POCKET SEE IN DARK PYRO-TECHNICAL DE BUGGING - UNCRAMBLERS GIANT TESLA - STUMWAND : TV SISKUPTER - ENERGY PRODUCTING SCIENTIFIC OTECTION - ELECTRIFYING CHEMICAL ULTRASONIC, CB AERO, AUTO AND MECH DETWES, HUMDREDS WORE - ALL HEW PUSS INFO UNILTO PARTS SERVICE

INFORMATION unlimited Box 626 Lord leffery PZ . Amherst, N. H. 03031

FREE KIT Catalog contains Test and Experimenter's Equipment, Dage Scientific Instruments, Box 1054P, Livermore, CA 94550.



NOW! a high quality CD Electronic Ignition System in kit form.

Contains all components and solder to build complete Solid-State Electronic CD Ignition System for your car. Assembly requires less than 3 hours,

- Increases MPG 15%
- Increases MPG 15%
   Increases horsepower 15% Instant starting, any
   Plugs and Points last
   weather
   Dual system switch
- Plugs and Points last 50,000 miles

Fits only 12 volt mig ground Only \$21.95 postpaid

= Tri-Star Corporation =

P.O Box 1727 Grand Junction, Colorado 81501

MORSE-A-LETTER KIT Decodes displays Morse code See January Popular Electronics Complete parts kit except chassis cabine \$109.95 Etched, drilled PC board \$17.95. SELECT CIRCUITS 1411 Lonsdale Road. Columbus, Onio 43227

TAPE-SLIDE synchronizer lap-dissolve, multiprojector programmer plans, \$5.50 Free datalog Millers, 1896 Maywood, S. Euclid OH 44121

DIGITAL Circuits Timers, Clocks, combination lock, meters, testers. New and advanced. Stamp for catalog GeeBee, Box 1661, Downey, Calif. 90240.



POCKET COLOR/BAR GENERATOR kit. 16 patterns \$49.95, Plans, \$4.95, Workshop, Box 393PA, Bethpage. New York 11714

FIVE OCTAVE Touch Sensitive Electronic PIANO Kit Components \$245 airmail U.S.A., Canada, Clef Products 31 Mountfield Road, Bramhall, Cheshire, England

THE 'KING OF KITS | Artisan Organ Kits leature all new modular construction with logic-controlled stops and RAM Preset Memory System Write for brochure to A O K Manufacturing, Inc. P O Box 445 Kerimore WA 98028

AMPLIFIER KITS\* 35 watts output 0.5 % THD \$15 to Benchmark, 2149 Stupic St., Berkeley, CA 94705

TESLA COIL-40' SPARKS! Plans \$7.50 Information 75 cents Huntington Electronics Box 2009-P. Huntington. Conn 06484.

250MHZ PRESCALER for 25 Mhz counters. Protected 50 ohm input \$19.95. Free literature MLG Enterprises, P.O. Box 788, Laconia, N.H. 03246.

# **CATALOGS**

FREE! Consumer Service Division Catalog. Includes a wide variety of products associated with the special interests of readers of Ziff-Davis magazines — PSYCHOLOGY TODAY, POPULAR PHOTOGRAPHY, STEREO REVIEW, POPULAR ELECTRONICS, BOATING, FLYING, CAR & DRIVER, CYCLE, SKIING, Send for YOUR free catalog today. Consumer Service Div.: 595 Broadway, Dept. CL, N.Y., NY 10012.

# Radio Hut

Money back guarantee. NO COD'S. residents add 5% sales tax. Add 5% of order for postage and handling. Orders under \$15.00 add 75 cents. Foreign orders add 10% for postage.

For your convenience, call your BankAmericard or Master Charge orders in on our Toll Free Watts Line: 1-800-527-2304. Texas residents call collect: 1-214-271-8423.



P. O. Box 64783P Dallas, Texas 75206



Kit Includes: 12 digit display .4" Character Power supply for display

PLASMA DISPLAY KIT

above Complete specs for hookup.

Line cord Not Included

ONLY \$3.95



# UNSCRAMBLER KIT

for all Scanners

- Tunes easily
- Full instructions included
- Easy to install
- 3½" x 3½" x 1½"

**ONLY \$14.95** 

# CLOCK KIT

Kit includes • LT701 clock module

- Power Supply
- Punched case
- 12 or 24 hour operation

Complete except for line cord

LT701E 12 hour clock LT701G 24 hour clock

ONLY \$14.95

	CMOS	SALE	
CD4000	.16	CD4040	1.00
CD4001	.16	CD4041	.69
CD4002	.16	CD4042	.59
CD4007	.16	CD4043	.60
CD4009	.45	CD4044	.59
CD4010	.45	CD4047	.59
CD4011	.16	CD4049	.35
CD4012	.16	CD4050	.35
CD4013	.29	CD4051	.90
CD4014	.75	CD4053	.90
CD4015	.75	CD4056	1.00
CD4016	.29	CD4058	.90
CD4017	.80	CD4060	1.00
CD4018	.80	CD4066	.69
CD4019	.39	CD4069	.30
CD4021	.90	CD4071	.16
CD4022	.90	CD4076	.99
CD4024	.70	CD4077	.39
CD4025	.19	CD4102	.68
CD4027	.39	CD4116	.39
CD4028	.75	CD4507	.40
CD4029	.99	CD4512	.50
CD4030	.16	CD4516	.85
CD4034 CD4035	2.30	CD4518	.85
CD4035	.99	CD4520	.85

Memorex computer boards with IC's, diodes, transistor, etc. 5 Boards containing 100 - 200 IC's

**ONLY \$4.25** 

# BRIDGE RECTIFIERS

1 Amp	50V	.85
6 Amp	50V	1.10
10 Amp	50V	1.25
25 Amp	50V	1.39

# TRANSISTORS - DIODES

*MJE1103 3/1.00	
MJ3001 1.30	
2 N2 222 6/1.00	
2 N2 3 6 9 6 / 1 . 0 0	
2 N2905 4/1.00	
*2 N2 9 0 7 15 / 1.00	
2 N3 9 0 6 /1 .0 0	
2 N4 4 0 0 6 / 1 . 0 0	
2 N4 443 SCR 3/1.00	
RCA 200 V 115W NPN .95	
1 N4 0 0 4 15/1.00	
1 N4 0 0 7 1 0 / 1 . 0 0	
1 N4 148 (1 N9 14) 20/1.00	
3 N2 01 VHF Pre amp .80	
D40Cl Power Darl	5 /

0 0. 1/ 5 \*House numbered and P.C. Lead

# WATERGATE SPECIAL

Telephone Relay automatically starts and stops tape recorder. No batteries required. Kit complete with drilled P.C. Board. Parts and Case ONLY \$9.95

# TI CALCULATOR CHIPS

TMS103 w/specs. TMS107 w/specs.

# **HARDWARE**

New, includes 2-56, 4-40, 6-32 and 8-32 screws and nuts. A very usable selection. ½ pound \$1.50 1 pound \$2.60

# PROJECT CASES

SMALL \$1.50	MEDIUM \$2.00	LARGE \$2.75
D · 2-1/2"	D - 2"	D · 2·1/2"
W - 4-3/4"	W - 4-7/8"	W - 7"
H · 1·7/8"	H - 3-1/2"	H - 4"
All cases hav	e a sloped front	t, white with
black wrinkle	finish.	

# LOW POWER SHOTTY

74LS00	.25	74LS74	.49	
74LS02	.25	74LS90	.85	
74LS04	.30	74LS132	.90	
74LS08	.25	74LS138	.89	
74LS10	.25	74LS139	.89	
74LS11	.32	74LS155	.90	
74LS20	.31	74LS157	1.00	
74LS21	.33	74LS162	1.39	
74LS22	.33	74LS163	1.39	
74LS27	.30	74LS175	1.09	
74LS30	.31	74LS193	1.09	
74LS32	.33	74LS258	1.09	
74LS37	.40	74LS367	.70	
74LS38	.35	74LS368	.70	

ORDER BY PHONE. Charge your order to BankAmericard or Master Charge.

Use our Toll Free Watts 1-800-527-2304

# **READOUTS**

FND70		.59
FND800	.8" C.C.	1.69
TI 6 digit a	array C.C.	3/1.00
MAN 8	.3" CA Yellow	.89
LT767	.7" C.C. 4 digit stick	3.25

# POSITIVE VOLTAGE REGULATORS

LM340-5	LM340-15
LM340-6	LM340-18
LM340-8	LM340-24
LM340-12	

To-220 case. Your Choice .75 Each

# **NEGATIVE REGULATORS**

7915 7912

To-220 case. Your Choice .75 Each

FINNED HEATSINK for above regulators

2-3/4" High 2-1/2" Wide 1" Depth ONLY .39 Each

HEATSINK with pass transistor to increase regulator to 5 amps.

ONLY .99 Each

# BATTERY CLIPS

Standard 9V battery clip with 41/2" tinned leads. 25/\$1.00

# **LINEARS**

LM309 K	.95
LM380 (8 Pin)	.75
LM380 (14 Pin)	1.00
LM3900	-30
LM710	.25
LM711	.25
LM723	.40
LM748	.25
NE555	.35
NE556	.95
NE565	.95
NE566	.95
NE567	1.10
1458	.49
RCA 3043	.75
75491	.25
75492	.25

60Hz Crystal Time Base Kit - Kit enables a MOS clock circuit to operate from a DC power source. Ideal for car, camper, van, boat, etc.

60Hz output with an accuracy of .005% (typ.) Low power consumption 2.5 ma (typ.). Small size will fit most any enclosure. Single MOS IC oscillator/divider chip 5-15 volts DC operation.

**ONLY \$4.95** 2 for \$9.00

# RESISTORS

Over 50,000,000 in stock 330 ohm 1/8W 20K ohm 1/4W 470 ohm 1/4W 22K ohm 1/4W 680 ohm 1/2W 27K ohm 1/4W 1K ohm 1/4W 33K ohm 1/4W 1.2K ohm 1/4W 39K ohm 1/4W 2.2K ohm 1/4W 43K ohm 1/4W 3.3K ohm 1/4W 47K ohm 1/4W 4.7K ohm 1/4W 82K ohm 1/4W 6.8K ohm 1/4W 100K ohm 1/4W 10K ohm 1/4W 150K ohm 1/4W

All resistors are PC lead, but are not pull offs. 100 min. order for each value.
No Mix. 100/.99 Cents

220K

ohm

1/4W

# RADIO HUT GUARANTEE

If you are not satisfied with any of our products NO MATTER WHAT THE REASON we offer you a full money back guarantee if the product or products are returned within 14 days after you receive them.

# **World's Lowest IC Prices**

\* SPECIAL PRICES \*

		74152	.90 1	HIGH SPEEL	0 1	4007	.16
MEMORIES	5 []	74155	.60	74H00	.20	400B	.70
Rams	- 11	74157	.60	74H01	.20	4011	.16*
2102	1.50*	74157	.75	74H01	.20	4012	.16 *
2102-1 Proms	1.70	74161	.75 *	74HU4 74H10	.20	4013	.30 *
		74161	.75 **	74H10	20	4015	.80
82523/512	3 1 95*	74163	.75*		.20	4016	.35*
TTL		74165	80	74H40	.20	4019	.70
7400	.12 *	74103	1.25	74H51	20	4020	. 90
7402	.14	74174	.75	74H52 74H74	40	4021	.95
7403	.14*	74174	.75*	74H/4 74H103	.50	4023	.16 *
7404	.16*	74175	70	74H103	.50		
7407	.20	74180	80	74H106	.50	4025	.20 *
7410	.12 *	74181	1.50	LOW POWI	8	4027	.40
7420	.12*	74101	1,50	SCHOTTKY	,	4028	.60
7427	.25	74191	.85	74LS00	.29	4030	.35
		74192	.70*	74LS02	.29	4040	.95
	1	74193	.70*	74LS08	.29	4042	.60
7438	20 ×	74194	.85	74LS10	29	4043	.75
7440	.12 *	74198	1.25	74LS27	.30	4044	.70
7441	.65 *	9602	.50*	74LS73	.45	4049	.35 ∗
		9300	.75	74LS75	.65	4050	.35 *
7445	.60	9312	70	74LS151	1.10	4066	.65
7447	.75	3312	.,,	74LS153	1.10	4068	.35
7450	.14	SCHOTTK	v	74LS157	1.10		
7451	.14 *			74LS161	1.50 *	4071	.16
7473	.28	74501	.25	74LS163	1.50	4073	.16
7474	.28	74502	.25	74LS164	1.50	4075	.16
7475	.40	74537	.40	74LS174	1.10*	4516	.85
7480	.40 *	74538	2.00	74LS175	1.50	4528	.75
		74585	.80	74LS193	1.50		
7493	.50	745113 745139	1.50	74L5221	1.50 *	LINEARS	
7495	.49	745139	.50	74LS251	1.50	NE536T	2.75
74107	.29		2.50	74LS253	1.50	NE555V	.43
74109	.30	74S153 74S172	4.50	74LS257	1.50	NESSSA NESSSA	.90
74116	1.50	745172	2.05	74LS258	1,50	1456V	.75
74123	.45 ×	745174	2.05	CMOS		1458V	.52
74141	* 08.	745175	4.50			566V	1.25
74145	.75	745181	2.20	4001	.16 ⋅	567V	1.35
74150	.60 ×	745197	1.50	4002	.16	540L	2.00
74151	.60	745257	1.50	4006	.90	3401	2 00

Order Minimum \$10.00. Add \$1.00 shipping and handling charge per order. California residents add  $6^\circ$ s sales (ax. All orders shipped First Class within 24 hours.)

Order the famous lasks 6 volume Programmed Learning Course "Microcomputer Design is a Snap" for 599,50 and receive a special \$10.00 credit on any group of IC's.

C.O.D. Orders: Phone (day or night) 408 354-1448

PO BOX 2542 -A Sunnyvale, CA 94087

PRINTED CIRCUIT BOARD

\$ .45 \$ .35 \$1.00 \$ .65 \$ .24 \$ .25 \$ .30 \$ .40 \$ .60

ELLS mils \$2.00

4-1/2" x6-1/2" SINGLE SIDED EPOXY BOARD 1/16" thick, unetched 7WATTLD-65 LASER DIODE IR \$8.95

2N 3820 P FET 2N 5457 N FET TIS 43 UJT

CIRCLE NO. 23 ON FREE INFORMATION CARD

# For faster service USE CODE

1

1

ı

# on mail

.22UF 35V 5/51.00 .47UF 35V 5/51.00 .68UF 35V 5/51.00 1UF 35V 5/51.00 2.20UF 20V5/51.00 3.3UF 35V 4/51.00 4.7UF 35V 4/51.00

M7001 ALARM CLOCK CHIP.

#### BURGLAR ALARMS

DIALING UNIT automatically calls police. \$29.95. Free security equipment catalog. S&S Systems, 5619-C St. John, Kansas City, MO 64123, (816) 483-4612.

# Burglar. Smoke Fire Alarm Catalog

· Billions of dollars lost annually due to lack of protective warning alarms.

FREE CATALOG Shows you how to protect your home, business and person. Wholesale prices. Do-it-yourself. Free engineering service.

Burdex Security Co.

Box 82209 Dept. PE Lincoln, Ne. 68501

# HOME ENTERTAINMENT FILMS

HOW ARE YOU FIXED FOR 16MM SOUND FILMS? Special Event! Operation Tall Ships, 16mm color sound, special, \$57.95 (you save \$2. + shipping). limited offer. Byron Nelson Golf, 1/4 hr 16mm B&W snd film, \$25. eat While they last (+ \$2. ea shipping), W.C. Fields, If I Had A Million; Abbott & Costello, Midget Car Maniacs, \$37.95 ea (+ \$1, shipping — you save about \$2.). Home Movie Collectors — Stock Car 500, 200' Stand. 8 color, \$14.95 ea ppd; Foreman/Frazier — Murder In Venezuela, \$15.95 ea ppd, 200' Stand. 8 color, NFL Football Follies or the Moore/Maxim fight, St. 8 B&W, \$7.95 ea (+ \$0.75 shipping) Get staggied collections on the collection of the staggied collection on the staggied collection of the staggied collection ping). Get started collecting now, or select from new 54-pg Columbia catalog, \$1.00 refundable with order; Castle catalog \$0.50 incl order form; Sportlite forms \$0.35 (coins, stamps, pls). SPORTLITE, Elect-5, 20 N. Wacker, Chicago.

2708-8K EPROM	۰
2522 STATIC SHIFT RE6	
2513 CHARACTER GEN S 9 95	
2510 UE V 22 BIT SB S 3 50	
2310 HEA 32 BIT SIM \$ 1.40	
EDODAY DVNAMIC DAM C C OF	
2518 HEX 32 BIT SR \$ 3.50 2102-1 1024 BT RAM \$ 1.49 5280-4K DYNAMIC RAM \$ 6.95 5202A UV PROM \$ 6.95	
5202A UV PROM	
MM5203 UV PROM	
1702A UV PROM	
5204-4K PROM	
MINIATURE MULTI-TURN TRIM POTS	
MINIATURE MULTITURN TRIM POTS 100,500,1K,2K,5K,10K,100K,200K, 1 Meg.	
\$.75 each	
MULTITURN TRIM POTS Similar to Bourns	
3010 style 3/16"x5/8"x1-1/4"; 50, 100,	
1K, 10K, 50K ohms	
\$1.50 ea	
LIGHT ACTIVATED SCR's	
TO-18, 200V 1A	
TRANSISTOR SPECIALS	
2N3585 NPN Si TO-66 \$ .95	
2N3772 NPN Si TO-3 \$ 1.60	
2N456A PNP GE	
2N4908 PNP Si TO-3	
2N6056 NPN Si TO-3 Darlington . S 1.70	
2N5086 PNP SI TO-92 4/S 1.00	
2N4898 PNP TO-66 5 .60	
2N404 PNP GF TO-5 5/S 1.00	
2N3919 NPN Si TO-3 RF	
MPSA 13 NPN Si TO:92 3/S 1.00	
2N3767 NPN Si TO-66	
2N2222 NPN Si TO-18 5/S 1.00	
2N2222 NIN SI TO 2 S 80	
2N3055 NPN Si TO-3 S .80 2N3904 NPN SI TO-92 5/S 1.00	
2N3906 PNP Si TO 92 5/S 1.00	
2N5296 NPN Si TO-220 \$ .50	
2N6109 PNP Si TO-220	
2N3638 PNP Si TO-5 5/\$ 1.00	
2N3638 PNP St 10-5	
2N3638 PNP Si TO-5	
C/MOS (DIODE CLAMPED)	
74C0222 401595 4029-1.10	
74010- 22 4016- 40 4030- 22	
74C193-1.50 4017-1.05 4033-1.50	
400122 4018-1.00 4035-1.10	
400222 401925 404278	
4006- 1.20 4020- 1.05 4047-2.00	
400722 402295 404940	
400942 402322 405040	
401042	
401122 402522 406680	
401222 4026-1.25 407122 401340 402740 4076-1.05	
402888	
	_
MCA-81 OPTICAL LIMIT SWITCH, \$1.50	J
	-
LED READOUTS	

ER 900 1	RIGGER	DIODES	4	\$1.00
2N 6028	PROG. U	JT		\$ .65
8 PIND	IP SOCK	ETS		\$ .24
14 PIN D	IP SOCK!	ETS		\$ .25
	IP SOCK			\$ .28
	IP SOCK			
	IP SOCK			\$ .40
40 PIN D	IP SOCK			\$ .60
		X PC BO		
	d is a 1/16			
	%"'x6%"			
	II hold up			
or 8, 16				
power su				. 54.00
	YELLOV			61 75
	LAR LED HOTO TE			\$1.25 \$ .50
	LLOW, G			. 3 .50
	ER LARG			s 20
	PINS .			0/51.00
WOLLX	. 1140			0/\$7.50
10 WAT1	ZENERS	3947		
	18, 22, 10			
	ZENERS			
	3 22V		e	a. S .25
MC6860	MODEM	CHIP		\$9.95
SII	icon Po	wer Re	ctifiers	
PRV 1/	3A	12A	50A	125A
100 .0	6 .14	.30	.80	3.70
200 .0	7 .20	.35	1.15	4.25
400 .0	9 .25	.50	1.40	6.50
600 .1	1 .30	.70	1.80	8.50
800 .1	5 .35	90	2.30	10.50
1000 .2		1.10	2.75	12.50
2ILI	CON S	OLAF	CEL	LL3
	21	4" diame	eter	
.4V at 500	ma \$4	10 / 2V	t 200 r	nils \$2 C
.44 81 300	ALLUM CAN			

M7001 ALAH	IM CEOCK CHIP	
NATIONAL MM1402- 1.75 MM1403- 1.75 MM1404- 1.75 MM5013- 2.50 MM5016- 2.50 MM5015- 2.25 MM5056- 2.25	MOS DEVICI MM5057 - 2 MM5060 - 3 MM5061 - 3 MM5566 - 4 MM5566 - 4 MM5210 - 3 MM5260 - 3	2.25 SPECTRA 2.75 FLAT CABLE 10'/\$1.50 100'/\$13.50 1.75 #30 WIRE WRAP WIRE SINGLE STRAND
	TTL IC SERI	FS
7400 - 15 7401 - 15 7402 - 15 7403 - 15 7404 - 20 7405 - 25 7407 - 25 7409 - 21 7410 - 15 7411 - 20 7412 - 20 7413 - 45 7417 - 25 7417 - 25 7417 - 25 7425 - 28 7426 - 28 7427 - 30 7430 - 20 7430 - 20 7430 - 20 7430 - 20 7430 - 20 7431 - 25 7431 - 25 7431 - 25 7431 - 25 7432 - 25 7431 - 25 7431 - 25 7432 - 25 7431 - 25 7431 - 25 7431 - 25 7432 - 25 7431 - 25 7431 - 25 7432 - 25 7431 - 25 7431 - 25 7431 - 25 7431 - 25 7431 - 25 7431 - 25 7432 - 25	7445- 70 7447- 70 7447- 70 7447- 70 7450- 20 7450- 20 7472- 33 7473- 35 7476- 35 7476- 35 7480- 35 7480- 30 7488- 18 7491- 70 7498- 70	74151
in one n	Four SPST switch ninidip package.	S1.75

TANTULUM CAPACITORS

6.8UF 35V 3/\$1.00 22UF 35V \$ .40 30UF 6V \$ .40 33UF 35V \$ .40 47UF 20V 5/\$1.00 100UF 35V \$ .35 150UF 15V \$ .50

CTS-206-4 Four SPST in one minidip pact	
CTS-206-8 Eight SPST pin DIP package.	

5-8V SPST Miniature reed, relay., nor open, 330 Ohm coil resistance. \$.75,	
ALCO MINIATURE TOGGLE SWITC MTA 106 SPDT	S1.20

Full Wave Bridges									
PRV	2A	6A	25 <u>A</u>						
200	.75	1.25	2.00						
400	.95	1.50	3.00						
600	1.20	1.75	4.00						
	(EN AUDI								
Si 1010	G 10 WATTS G 20 WATTS								
	G 50 WATTS								
	LINEAR 25								
SCANNI	NG CHARGE	D COUPLE	÷D □						
DEVICE			\$65.00						
CCD 20	1 - 100 x	100 CHAR	GE						
COUPL	ED DEVICE		\$99.00						
		CIRCUIT	rs .						
LM307	-Op. Amp K 5V 1A R£	CHIATOR	S .30 S .95						
LM 309	C 5V 1A HE	GULATOR	R \$ .50						
301/748	-Hi Per. Op.	Amp	S .31						
320T 5	12,15, or 241	V NEG REC	3 §1.25						
7000	On Amn		5 21						
78MGS	Pos 5 to 30\ Neg 5 to 30\ 7 H1 Pel. Op. 6, 8, 12, 15.	/, <b>50</b> 0 mart	eg. § 1.35						
79MGS	Neg 5 to 30	V, 500 ma r	eg. \$1.35 \$.95						
340T 5	6.8 12 15	18. 24V PC	OS						
REC	741C OP A		\$1.10						
741A D	741C OP A1	MP	\$ .31						
LM 308	Oper, Amp.	, Low Powe	5 .95						
747 I	DUAL 741	2	\$1.00						
1456	Oper. Amp.		\$ .95						
LM 390	Oper. Amp. 00 – OUAD 0	OP. AMP .	\$ .49						
LM 324	HASE LOCI	11	S1.50						
560 -	PHASE LOCI	C LOOP	\$2.00 \$2.00						
565 -	PHASE LOCK	C LOOP	S1.25						
566 FL	NCTION GE TONE DECO	N	S1.65						
6038 H	CVOLTAGE	CONT OS	DD \$2.75 C \$3.90						
LM 370	- AGC SOI	JELCH AM	C. \$3.90 P. \$1.15						
55300	JAD TIMER	1001 4 705	\$ .45						
1450 F	CI-2) OPIO	ISULATUR	S .45 S .80 S .60						
LM 38	- 2W AUD	IO AMP.	\$ .95						
LM 37	7 - 2W Stere	o Audio An	np. \$2.50						
LM 38	- STEREO	PREAMP.	\$1.50						
LM 38	Z - DUAL A	COMPARA	\$ .95 np. \$2.50 \$1.50 AMP \$1.50 TOR \$ .90						
LM 31	9 – Dual Hi	Speed Comp	5 \$1.25						
LM 33	9 - Dual Hi S 9 - OUAD C	OMPARAT	OR \$1.50						
The same	TRIACS	SC	R'S						
PRV	1A 10A	25A   1.5A	6A 35A						
100	.40 .70	1.30 .40	.50 1.20						
200	.70 1.10	1.75 .60							
400	1.10 1.60	2.60 1.00							
600	1.70 2.30	3.60	1.50 3.00						



REGULATED MODULAR POWER SUPPLIES

+- 15 VDC AT 100ma 115VAC INPUT 5VDC AT 1A. 115VAC INPUT 12 VDC AT 5 AMP IN 4148 (IN914)

SOLID STATE SALES

P.O. BOX 74A SOMERVILLE, MASS. 02143 TEL. (617) 547-4005 WE SHIP OVER 95% OF OUR ORDERS THE

LWI-4

• 0.03% Accuracy • 13 ranges:
4 vdc, 4 vac & 5 ohms • Automatic zeroing & polarity with
0.03% accuracy • Overload indication • Battery powered with
batteries & charger unit included • Test leads included • 1.9 2.7"W x 4.0"D \$22 \$227.00

#### I M-3

LM—3
The Volksmeter • 1% accuracy •
13 ranges: 4 vdc, 4 vac & 5 ohms.
• Automatic zeroing & polarity •
Overload indication • Battery powered with batteries & charger unit included • Test leads included. • 1.9"H × 2.7"W × 4.0"D \$125.00

#### FM-7

FM—7

Rugged, portable & battery powered with batteries & charger unit included + High sensitivity: 30 mV -50 Hz to 30 MHz (100 mV -10 Hz to 50 Hz & 30 MHz to 60 MHz) + Input overload protection • 1.9"H x 2.7"W x 4.0"D \$195.00

# **NON-LINEAR** SYSTEMS, INC.



LM-3.5

LM-3.5 The Volksmeter + 0.5% Accuracy • 100% over-range • 19 ranges: 4 vdc, 4 vac, 5 ohms and, with the 3 current shunts which are in-cluded, 3 dc amps and 3 ac amps Automatic zeroing and polarity with 0.5% accuracy • Overload indication • Battery powered indication • Battery powered with batteries & charger unit included • Test leads included • 1.9"H×2.7"W×4.0"D \$147.00

39-439 Leather Case (used w/models LM-Series, FM-7, SC-5 \$16.00

to 60 MHz) \* Input overload protection \* 1.9"H x 2.7"W x 4.0"D S195.00

LM—40

• 0.1% Accuracy • 13 ranges: most any 50 MHz frequency Meter — and altimost any 50 MHz frequency most any 50 MHz frequency bands a 30-mV sensitivity • Accurate to 1 ppm over with 0.1% accuracy • Overload India- teries & charger unit included refress & charger unit included vi.19"H x 2.7"W x 4.0"D • Interface cable & input 2.7"W x 4.0"D • S190.00

SANKEN HYBRID

POWER AMPLIFIERS

SI-1010G (10W output) ... \$ 6.90 SI-1020G (20W output) ... \$13.95 SI-1050G (50W output) ... \$26.80

#### SGS-ATES - Audio Power Amplifier IC's

TBA800 5 watt 18A810S 7 watt 18A810S 7 watt 18A820 2 watt 18A820 2 watt 18A830S 4.2 watt 18A82002 8 watt 18A2002 8 watt 18A2001 12W Hi-FI 18A2020 20W Hi-Fi \$1.95 4.20 5.25 6.00

Our Ancrona Information Book 101 contains 92 pgs of data & application notes on using SGS-ATES Audio Amps. Get your copy now. Only \$4.95

#### INTERSIL 8038 PRECISION WAVEFORM **GENERATOR & VCO**

P/N 8038CCPD

8080A/9080A 8-RIT MICROPROCESSOR COMPONENTS

C8080A	\$19.50
AM9080ADC	21.00
P8212	4.00
P8216	3.40
AM8224PC	5.90
P8226	3.50
AM8228PC	8.20
AM8238PC	8.20
C8251	14.30
COLCE	40.50

MAY SPECIAL

PLESSEY SAMPLER

42 Different Values (68 $\Omega$  to 4.7 M $\Omega$ ) 20 Each Value

1/2 WATT KIT

42 Different Values (68 $\Omega$  to 4.7 M $\Omega$ ) 20 Each Value

COMPLETE WITH

CORDLESS. HOBBY-WRAP TOOL-BW-63

300 METALIZED CAPACITORS 18 DIFFERENT STD. VALUES \$26.00

RESISTOR KITS

5% CARBON FILM RESISTORS

AM1702A-6

ORIGINAL AMD

1.5 MSEC GUARANTEED 1 PIECE - \$ 5.90 8 PIECES - \$38.00

#### **ACE 236**



MN6040 C-MOS PLL — a single-chip phase-locked loop intended for use as a frequency synthesizer in CB transceivers and other communica-3,648 Solderless Plug-In Tie Points CAPACITY: Up to 36 14-Pin DIP's 4 5-way binding posts \$ 10-1/4" x 9-1/4" & Fully assembled - 512 separate 5-tie point termInals, 32 vertions equipment. arate 5-tie point terminals, 32 ver-tical distribution buses (each with 5 connected 5-tie-point terminals) plus 4 horizontal buses (each with 18 con-nected 4-tie-point terminals). \$79.95 DIGITAL MULTIMETER 3-1/2 digit, six-function multimeter

CLIPLITE 10 for \$1.50 New LED Mounting System



CLIPLITE mounts from the front of the Panel in a .250 hole on 3/8" centers. Panel thickness from centers. Pane 1/16" to 1/8".

17/16" to 1/8".

\*\*CLIPLITE equalizes and increases the brightness of commonly used wide beam LEDS.

\*\*CLIPLITE is to be used with .200" dia. LEDS

Specify colors—red, green, amber, or yellow when ordering.

### AUDIO POWER AMPLIFIERS 5 5 WATT ANGIS

Designed for mobile radios, tape players, etc. Easy to use, High Gain — 53 dB (Closed Circuit) \$3.90 ea 

CARBON FILM RESISTORS (5%)
Only in Multiples of
100 pcs per value (ohms)
WW...\$1,69 per 100

	¼W \$1.79 per 100								
10	100	1.0K	10K	100K	1.0M				
11	110	1.1K	11K	110K	1.1M				
.12	120	1.2K	12K	120K	1,2M				
13	130	1.3K	13K	130K	1,3M				
15	150	1,5 K	15K	150K	1.5№				
16	160	1.6K	16K	160K	1.6M				
18	180	1.8K	18K	180K	1.8M				
20	200	2.0K	20K	200K	2,0M				
22	220	2.2 K	22K	220K	2,2M				
24	240	2.4K	24K	240K	2.4M				
27	270	2.7K	27K	270K	2.7M				
30	300	3.0K	30K	300K	3.0M				
33	330	3.3K	33K	330K	3.3M				
36	360	3.6K	36K	360K	3.6M				
39	390	3,9K	39 K	390K	3.9M				
43	430	4.3K	43K	430K	4.3M				
47	470	4.7K	47K	470K	4.7M				
51	510	5.1K	51K	510K	5.1M				
56	560	5.6K	56K	560K	5.6M				
62	620	6.2K		620K	6.2M				
68	680	6.8K	68 K	68 <b>0</b> K	6.8M				
75	750	7.5K	75 K	750K	7.5M				
82		8.2K			8.2M				
91	910	9.1K	91K	910K	9.1M				

1 Plece - \$4.90 3 Pieces - \$13.00 5 Pieces - \$19.00

# MATSUO DIPPED TANTALUM

CAPACITORS MF .1 .15 MF 6.8 6.8 10.0 10.0 15.0 15.0 22.0 33.0 47.0 V \$ 16 .40 35 .45 16 .42 25 .45 35 .90 20 .45 35 1.32 16 .45 20 1.53 16 1.52

# 2900 SERIES BIPOLAR MICROPROCESSOR

CIRCUITS \$7.90 10-up 1-9 AM2901DC \$42.00 \$31.50 AM2902PC AM2905PC 10.10 8.10 Measurement functions include ac AM2906PC 11 20 8 95 wolts (true rms), dc volts, ac current (true rms), dc current, resistance, and diode test. Each function, except the AM2907PC AM2909PC 7.00 AM2911PC 5.95 4.75 diode test, is supplemented by 5 selectable ranges for a total of 26 ranges (one range for diode test).
\$250.00 AM2913PC 4 10 AM2914DC AM2918PC 45.00 5.40 4.32 AM2918PC AM2919PC AM29704PC AM29705PC AM29720PC AM29721PC AM29750DC 4.50 3.81 Temperature Probe Converts a do 15.75 12.60 4.20 4.20 3.60 5.00 voltmeter into a thermometer with a 5.00 ange of -55°C to +150°C. .\$125.00 4.50 AM29751DC 4.50 3.60 AM29760DC 6.80 5.50 2SC828 .75 2SC829 .75 2SC1226A 1.25 2SC1359 .90 5.50

7.65 5.95

4 85

3.90

#### MICROPROCESSOR KITS

AM2900K1 — Evaluation & Learning Klt 2650KT9000 — Microprocessor Klt AMD SIGNETICS 99.00 FAIRCHILD F8 Microprocessor Kit 185.00 F8 Microprocessor Kit IM6100 Microprocessor Tutorial System Includes following modules: 6950 Inter-cept Jr, 6951 Jr ANN, 6952 Jr Pro-grammable Jr MM-P/ROM & 6953 Jr Serial I/O 6957 Audio Visual Module for IM6100 INTERSIL

PLESSEY

AM29803DC AM29811DC

# 1" (26mm) GaAsP LED NUMERIC DISPLAY

555C EROM FAIRCHILD

MINI-DIPPKG 3 for \$1.00

FLUKE MODEL 8030A

FLUKE MODEL 80T-150C

JAPANESE TRANSISTORS

EP1000 (Common Anode)

# PLESSEY SL 1600 APPLICATIONS MANUAL Contains 114 pages circuit data, system design and technical data for SL1600 Series Radio Communications Integrated Circuits. \$1.95



# Data Sheet with Application Notes - \$0.50 NTINENTAL SPECIALTIES

# PROTO BOARDS & EXPERIMENTERS

Bulld & test circuits as fast as you think \$15.95 PB103 PB104 \$59.95 19.95 79.95 € 29.95 EX300 9.95 PB102 39 95 EX600 10.95

# PROTO BOARDS

With built-in regulated short-proof power supplies 5V, 1 amp regulated power supply 5V, 1 amp and ±15V, ½ amp regulated power supply

# LOGIC MONITOR 1

Simultaneously displays static and dynamic logic states of DTL, TTL, HTL or CMOS DIP ICs. Pocket size, \$74.95

Displays static and dynam states of digital ICs such as MOS, HTL, TTL, DTL & RT Selectable threshold control

Compact, circuit-powered multifunction logic probe, Multi-family compatability, DTL/TTL/HTL/CMOS. Traces logic levels and pulses through digital circuitry. \$44.95.

# SOCKETS & BUS STRIPS

No. 101

together to form PN/Description OT59S Socket OT59B Bus OT47S Socket OT47B Bus OT35S Socket OT35B Bus OT18S Socket OT12S Socket OT8S Socket OT7S Socket

BREADBOARD JUMPER WIRE KIT Each kit contains 350 wires out to 14 different longiths from 0.1 to 5.0. Each wire is stripped and loads. Each wire is solid thinad 22 gauge with PVC insulation. The wires come packed in a convenient plastic box, BK-1 . \$9.95

LOGIC MONITOR 2

# LOGIC PROBE LP-1

AUDIO FIRST

ONLY

# PROTO-CLIP SOCKETS & BUS STRIPS Plug-In, wire, test, modify or expand without patch cords or solder, Snap lads up from PC board together to form breadboard needed, surface for fast trouble-

surface 101 102. shooting. PC14 14-pln \$ 4.50 PC16 16-pin 4.75 PC24 24-pin 8.50 PC40 40-pin 13.75 needed .

Price | Shooting .

P12.50 | PC14 | 14-pln |

10.00 | PC24 | 24-pin |

2.25 | PC40 | 40-pin |

8.50 |

2.00 | 4.75 |

3.75 | .

· gianunu ·

WIRE-WRAP KIT - WK-2-W WRAP • STRIP • UNWHAF

Tool for 30 AWG Wire

Roll of 50 ft, White 30 AWG Wire

50 pcs, each 1", 2", 3" & 4"
lengths – pre-stripped white wire WRAP . STRIP . UNWRAP

\$11.95 WIRE WRAP TOOL WSU-30 WRAP . STRIP . UNWRAP - \$5.95

WIRE WRAP WIRE — 30 AWG 25 ft. min. \$1.25 50 ft. \$1.95 100 ft \$2.95 1000 ft \$15.00 SPECIFY COLOR: White, Yellow, Red, Green Blue or Black

# LOW PROFILE, SOLDE

# TIN 1-24 25-49 50 (

STANDARD, SOLDER

CORDLESS		TI	N	
HOBBY-WRAP TOOL-BW-630	8 Pin	.25	.23	
HODDI-WHAF TOOL-BW-030	14 Pin	.27	.25	
Battery Operated (Size C)	16 Pin	.30	.27	- 3
	18 Pin	.35	.32	
<ul> <li>Weighs ONLY 11 Dunces</li> </ul>	22 Pin	.70	.65	- 3
Wraps 30 AWG Wire pnto	24 Pin	.49	.45	
Standard DIP Sockets (0.025 inch)	28 Pin	,99	.90	.8
Complete with built-in bit	36 Pin	1.39	1.26	1.
and sleeve	40 Pin	1.59	1.45	1.3
and steeds	STAN	DARE	SOLO	)ER
5 (batteries not included)		GO		
J	8 Pin	.30	.27	.:

WIREWRAP GOLD (Level No. 3) 10 Pin .45 .41 14 Pin .39 .38 16 Pin .43 .42 18 Pin .75 .68 24 Pin 1.05 .95 28 Pin 1.40 1.25 36 Pin 1.59 1.45 40 Pin 1.75 1.55

FAIRCHILD TECHNOLOGY KITS

DER,		DIGITS		
	FTK0001	0.5" High Common Cathode Digit	\$	1.00
50 UP	FTK0002	0.5" High Common Anode Digit		1.00
.14	FTK0003	0.357" High Common Cathode Digit		0.75
.17	FTK0004	0.8" High Common Cathode Digit		2.00
.19	FTK0005	0,8" High Common Anode Digit		2.00
.26	l	0.8" HIGH DISPLAY ARRAYS		
.34	FTK0010	12 Hour, 3½ Digit Clock Display		7.00
.35	FTK0011	24 Hour, 4 Digit Clock Display		8.00
.42	1	LED LAMPS		
.57	FTK0020	10 Red LED Lamps		1.00
.60	FTK0021	5 Mixed Colored LED Lamps		1.00
DER,	FTK0022	10 LED Mounting Clips		1.00
22	FTK0023	5 Three Place LED Mounting Adapters		1.00
.24		PHOTO TRANSISTORS		
.25	FTK0030	5 Flat Lens Photo Transistors		1.00
.30	FTY.0031	5 Round Lens Photo Transistors		1.00
.60	FTK 0032	3 Flat Lens Photo Darlingtons		1.00
.81	FTK 0033	3 Round Lens Photo Darlingtons		1.00
1.15		PHOTOARRAYS		
1.30	FTK0040	9-Element Tape Reader Array	1	6.00
DER.	FTK0041	12-Element Card REader Array		4.00
- "	FTK0042	Reflective Opto Coupler		4.00
.24		COUPLERS		
.32	FTK0050	3 General Purpose Opto Couplers		1.00
.43	FTK 0051	Darlington Opto Coupler		1.00
.57		MOS CLOCK CIRCUITS		
.57	FTK0400	Olgital Clock/Calendar Circuit		7.00
.90 1.26		(FCM7001)		
1.45	FTK0401	Digital Clock/Calendar with BCD		7,00
LD		Outputs (FCM7002)		
	FTK0402	Direct Drive Digital Clock Circuit		5.00
.37		with AC Output (FCM3817A)		
.37	FTK0403	Olrect Drive Digital Clock Circuit		5.00
.41		with DC Output (FCM3817D)		
.62	FTK 0405	Direct Drive Digital Clock/Calendar		6.00
1.10		Circuit (FCM7015) KITS		
1.30	FTK0306			0.00
1.40		6-Digit Wall Clock/Calendar		5.00
2200		- Cia. CA 00220 C	_	0.50

MAIL ORDER ADDRESS - P.O. Box 2208P, Culver City, CA 90230. Send check or money order, COD, Master Charge and BankAmericard welcomed. Minimum Order: \$10.00. Add \$1.00 to cover postage and handling. California residents add 6% sales tax. TELEPHONE ORDERS: Call (213) 641-4064.

ANCRONA STORES DO NOT ACCEPT MAIL OR TELEPHONE ORDERS

CALIFORNIA **ANCRONA** 

11080 Jefferson Blvd. Culver City, CA 90230 (213) 390-3595

CALIFORNIA **ANCRONA** 1300 E. Edinger Ave. Santa Ana, CA 92705 (714) 547-8424

ARIZONA ANCRONA 4518 E. Broadway Tucson, AZ 8571 (602) 881-2348

OREGON **ANCRONA** 1125 N.E. 82nd Ave. Portland, OR 97220 (503) 254-5541

GEORGIA **ANCRONA** 3330 Piedmont Rd., NE Atlanta, GA 30305 (404) 261-7100

TEYAS ANCRONA 2649 Richmond Houston, TX 77098 (713) 529-3489

CANADA B.C. ANCRONA Vancouver

# **BOOKS AND MAGAZINES**

FREE book prophet Elijah coming before Christ. Wonderful bible evidence. Megiddo Mission, Dept. 64, 481 Thurston Rd. Bochester, N.Y. 14619.

BACK ISSUE MAGAZINES, 1890 to 1976, Free list, Send stamped envelope to Everybody's Bookshelf, Dept. PE, 317 West 6th, Los Angeles, CA 90014.

# **BUSINESS OPPORTUNITIES**

I MADE \$40,000.00 Year by Mailorder! Helped others make money! Free Proof. Torrey, Box 318-NN, Ypsilanti, Michigan 48197.

FREE CATALOGS. Repair air conditioning, refrigeration. Tools, supplies, full instructions. Doolin. 2016 Canton. Dallas, Texas 75201.

MAILORDER MILLIONAIRE helps beginners make \$500 weekly. Free report reveals secret plan! Executive (1K5), 333 North Michigan, Chicago 60601.

GET RICH with Secret Law that smashes debts and brings you \$500 to \$5 Million cash. Free report! Credit 4K5, 333 North Michigan, Chicago 60601.

#### HIGHLY **ONE-MAN PROFITABLE ELECTRONIC FACTORY**

Investment unnecessary, knowledge not required. sales handled by professionals. Postcard brings facts about this unusual opportunity. Write today! Barta-DR, Box 248, Walnut Creek, CA 94597.

FREE SECRET BOOK "2042 UNIQUE, Proven Enterprises" Fabulous "Little Knowns". Work home! Haylings-B. Carlsbad, Calif. 92008.

HOW TO MAKE \$2,000 WEEKLY at home using other people's money. Guaranteed. Free Details. Richlieu. Box 25357, Dept. F5, Houston 77005.

MAKE BIG MONEY in spare time selling: Tubes, Antennas, Speakers, Test Epuipment, Lite Bulbs, Hi-Fi, etc. No investment. Free information: Allied Sales, Pimento, IN 47866. (812) 495-6555.

1.25 CD4000BE

TTL LOW POWER SCHOTTKY

.23

SN74LS138N SN74LS139N

LIFETIME OPPORTUNITY for mechanically/electronically inclined individuals. Operate Successful Manufacturing Business, Mark, 92-K Brighton 11th, Brooklyn, New York

NEW LUXURY Car Without Cost. Free Details! Codex-ZZ. Box 6073, Toledo, Ohio 43614,

STUFF ENVELOPES \$250 + /Thousand, supplies. Enclose stamped, addressed envelope. Enterprises, Route One, Box 263-E5, Pauls Valley, OK 73075.

# **MISCELLANEOUS**

WINEMAKERS: Free illustrated catalog yeasts, equipment. Semplex, Box 12276P, Minneapolis, Minn. 55412.

POPULAR ELECTRONICS INDEXES For 1976 now available. Prepared in cooperation with the Editors of "P/E." this index contains hundreds of references to product tests, construction projects, circuit tips and theory and is an essential companion to your magazine collection. 1976 Edition, \$1.50 per copy. All editions from 1972 onward still available at the same price. Add \$.25 per order for postage and handling, \$.50 per copy, foreign orders, INDEX, Sox 2228, Falls Church, Va. 22042.

.52

**CMOS** 

		_	
	TTL	7400N	
SN7400N	.13	SN74125N	.40
SN7401N SN7402N	.14	SN74126N SN74128N	.40 .59
SN7403N SN7404N	1.4	SN74128N SN74132N SN74136N	.69 .59
SN7405N	.17	SN74141N	88
SN7406N SN7407N	.25	SN74142N SN74143N	3.70 3.98 3.98
SN7408N SN7409N	.17	SN74144N SN74145N	3.98 69
SN7410N SN7411N SN7412N	.14	SN74144N SN74145N SN74147N SN74148N	.69 1.58 1.19
SN7412N	.17 .17 .25 .25 .17 .17 .14 .20 .21	SN74150N	.95
SN7413N SN7414N	.64	SN74151N SN74153N	.61 .61 .95
SN7416N SN7417N SN7420N	.64 .24 .29	SN74151N SN74153N SN74154N SN74155N	
	20	SN74156N SN74157N	.70 .64 .59 2.50
SN7422N SN7423N SN7425N SN7426N	.20 .25 .25 .25	SN74155N SN74157N SN74159N SN74160N SN74161N SN74162N	2.50
SN7425N	.25	SN74161N	.06
SN7426N SN7427N	.25		.85 .85
SN7428N SN7430N	.28	SN74164N SN74165N	.98
SN7432N	.14 .23 .30	SN74166N	1.09
SN7437N	.30 .21 .21	CNIZ44ZONI	1.69
SN7438N SN7440N	.14	SN74172N SN74173N	1.09 2.75 1.69 8.75 1.24
SN7442N SN7443N	.37 .68	SN74172N SN74173N SN74174N SN74175N SN74176N	.94 .84
SN7427N SN7428N SN74230N SN7432N SN7433N SN7437N SN7443N SN7440N SN7442N SN74443N SN74445N	.14 .37 .68 .85	SN/41//N	.84 .77 76
SN7446AN SN7447AN		SN74178N SN74179N	.76 1.19 1.49
SN7448N	69	SN74180N	.67
SN7450N SN7451N SN7453N SN7454N SN7460N SN7470N SN7472N SN7473N SN7474N SN7476N SN7476N SN7480N SN7480N	.14 .14 .14 .14 .14 .26		1.94 .59 1.75 1.74 6.95 2.98
SN7453N SN7454N	.14	SN74182N SN74184N SN74185AN SN74186N SN74188N SN74190N	1.75 1.74
SN7460N SN7470N	.14	SN74186N SN74188N	6.95 2.98
SN7472N SN7473N	.25	SN74190N SN74191N	1.04
SN7474N	.29	SN74192N SN74193N	.84
SN7476N	.30	SN74194N SN74195N	
SN7480N SN7481AN	.35		.54 .87 .73 1.64
SN7483AN	.95 .55 .65 1.50	SN74197N SN74198N	.73 1.64
SN7484AN SN7485N	1.50	SN74196N SN74197N SN74198N SN74199N SN74221N SN74246N	
SN7486N SN7489N	.84	SN74246N SN74247N	1.95
I SN7490AN	1.85 .43 .59	SN74248N	1.14 1.95 1.70 1.75 1.75 1.05
SN7491AN SN7492AN	.44	SN74248N SN74249N SN74251N	1.75
SS7494N	.69	SN74265N SN74278N	1 44
SN7495AN SN7496N	.67	SN74279N SN74283N	1.39
SN7497N SN74100N	.69 .67 .65 2.50 .97	SN74284N	4.50
SN74104N	.42	SN74251N SN74265N SN74278N SN74279N SN74283N SN74284N SN74285N SN74290N SN74290N	.57 1.39 4.50 4.50 .85 .83 1.64
SN74105N SN74107N	.28	SN74298N	1.64
SN74109N SN74110N	.28 .47 .52	SN74351N SN74365N	1.92
CN1744461	1.69	SN74366N SN74367N	CE.
SN74120N SN74121N	1.40 .34 .38	SN74368N SN74390N	.65 .65 1.40
SN74111N SN74116N SN74120N SN74121N SN74122N SN74123N	.38	SN74290N SN74293N SN74298N SN74365N SN74366N SN74367N SN74368N SN74390N SN74393N SN74490N	1.40 1.90
O1174123N	.40	0117449014	1.50

We offer the largest variety of current production Texas Instruments and Fairchild Semiconductor only 74LS devices from stock. Even though the competition for current production major manufactured 74LS devices is limited, we are dedicated to provide the best prices possible. As our costs decrease, we pass the savings on to you, our customer.

SN74LS02N	N74LS139N N74LS145N N74LS1515N N74LS153N N74LS155N N74LS156N N74LS156N N74LS156N N74LS160N N74LS160N N74LS1610N N74LS162N N74LS162N N74LS163N N74LS163N N74LS168N N74LS168N N74LS168N N74LS168N N74LS168N N74LS168N N74LS169N N74LS169N N74LS1910N N74LS1910N N74LS192N N74LS192N N74LS199N N74LS199N N74LS199N N74LS199N N74LS194AN N74LS194AN N74LS194AN N74LS196N N74LS197N N74LS221N N74LS240N	1.35   1.99   9.99   1.45   1.99   1.45   1.99   1.45   1.50   1.50   1.50   1.50   1.50   1.50   1.50   1.25   1.25   1.25   1.25   1.80   1.80   1.80   1.80   1.80   1.80   1.80   1.30   1.30   1.30   1.40   1.40   1.40   1.40   1.40   1.40   1.40   1.40   1.50   1.	CD4001BE CD4002BE CD4008BE CD4008BE CD4009BE CD4010BE CD4011BE CD4013BE CD4013BE CD4015BE CD4015BE CD4016BE CD4016BE CD4017BE CD4018BE CD4019BE CD402BE CD403BE CD403BE CD403BE CD403BE CD403BE CD403BE CD403BE CD403BE CD403BE	.18 .13 .99 .17 .80 .37 .37 .18 .17 .37 .94 .99 .42 .99 .89 .18 .67 .17 1.39 .75 .79 .37	CD40408E CD4043BE CD40448E CD40448E CD40448E CD40478E CD40498E CD4058E CD4053BE CD4053BE CD4053BE CD4053BE CD4053BE CD4053BE CD4068BE CD4068BE CD4068BE CD4068BE CD4078BE CD4071BE CD4073BE CD4073BE CD4073BE CD4073BE CD4073BE CD4073BE CD4073BE CD4073BE CD4073BE CD4073BE CD4073BE CD4073BE CD4073BE CD4073BE CD4073BE CD4073BE CD4073BE CD4073BE CD4073BE CD4078BE CD4078BE CD4078BE CD4078BE CD4078BE CD4078BE CD4078BE CD4078BE CD4078BE CD4078BE CD4078BE CD4078BE CD4078BE CD4078BE CD4078BE CD4085BE CD4085BE CD4085BE	.99 .63 .45 .45 .2.45 .37 .1.15 11.19 11.29 .24 .24 .24 .29 .29 .29 .29 .24 .24 .24 .24 .25 .27 .15 .15 .15 .15 .15 .15 .15 .15 .15 .15	CD45108E CD4511BE CD4511BE CD45114BE CD45114BE CD45116BE CD4518BE CD4518BE CD4518BE CD45208E CD45208E CD4526BE CD4526BE CD4526BE CD4527BE CD4527BE CD4527BE CD4539BE CD4539BE CD4558BE CD4558BE CD4556BE CD4556BE CD4566BE CD4566BE CD4566BE CD4574C161/40161PC 74C161/40163PC 74C161/40163PC 74C163/40163PC 74C163/40163PC 74C163/40163PC 74C163/40163PC 74C163/40163PC 74C163/40163PC 74C175/40175PC 74C175/40175PC 74C193/40193PC 74C193/40193PC 74C195/40195PC	1.05 1.25 1.15 2.50 1.10 2.50 1.10 7.79 1.98 1.50 1.25 1.20 1.25 1.20 1.25 1.20 1.25 1.20 1.50 1.50 1.50 1.50 1.50 1.50 1.50 1.5
SN74LS54N	N74LS241N N74LS242N N74LS244N N74LS244N N74LS244N N74LS244N N74LS248N N74LS251N N74LS251N N74LS251N N74LS253N N74LS258N N74LS258N N74LS266N N74LS266N N74LS293N N74LS293N N74LS293N N74LS293N N74LS293N N74LS295AN N74LS295AN N74LS295AN N74LS355AN N74LS355AN N74LS355AN N74LS355AN N74LS365AN	2.40 2.40 2.40 2.50 1.30 1.30 1.50 1.40 2.95 .75 1.30 1.40 2.95 .75 1.30 1.75 1.75 1.75 1.75 1.75 1.75 1.75 1.75	LCM1001 TMS4024NC TMS4050NL TMS4060NL AY5-1013P	(1 Micros (1.5 Micros (1.5 Micros (1.5 Micros (1.5 Micros) K Static Quad 64 Quad 80 4 x 64 Micropro 64 x 9 Fl 4K Dynar 4K Dynar 4K Dynar 4K Dynar 4K Dynar 4K STAT 1K RAM 1K RAM 1K RAM 1K RAM 2 Bit Bi-f Carry Lo Quad 2 li Quad By Parity 4 Bit Cas Quad Quad Quad Quad Quad Quad Quad Quad	second) 256 x osecond) 256 x osecond) 250 pp. 260 pp.	escriptical Representation of the second of	on Don Don Don Don Don Don Don Don Don D	Price 8.95 5.95 49.00 14.95 2.50 4.50 4.50 4.50 4.50 4.50 6.95 6.95 6.95 6.95 14.95 11.00 31.50 3.18 8.10 7.00 7.15 4.32 185.00
TEXAS INSTRUMENT LCB1011 Understanding Solit LCB1891 Software Design for LCC4041 Power Data Book LCC4131 Transistor and Diod LCC4151 Linear and Interface LCC4200 Semiconductor Mer LCC4230 Optoelectronics Dat LCC4241 Linear Control Circu	d State Electronics Microprocessors  le Data Book a I.C. Data Book mories Data Book ta Book	2.95 12.95 3.95 4.95 4.95 3.95 2.95 2.95 2.95	Low Power S Interface Da Raytheon Linea	mory Data rated Circ Schottky a ta Book r Integrated entific CMOS	uit Data Book and Macrologic Circuit Data Book 'B' Series Data B	; TTL	OOKS	3.00 2.50 2.95 1.75 1.00 1.50 2.50 4.95

# "ONLY MAJOR MANUFACTURERS SUPPLIED"

"This is a partial listing. Our complete catalogue lists many more device types & series which are available." "Our quality cannot be surpassed". "How can you beat the combination — the finest quality; current production, latest date code devices from the major manufacturers as Texas Instruments & Fairchild Semiconductor — At the lowest prices — Surely an unbeatable combination. Get the most value for your Dollar".

Active Electronic provides the three essentials in Semiconductor

Distribution — 1. QUALITY 2. INVENTORY

We now offer the lowest mix pricing for major manufacturers devices only, with the targest variety of devices available from stock, from one source.

We offer Rolls Royce quality at Yolkswagen pricing.

P.O. BOX 1035 FRAMINGHAM, MASSACHUSETTS 01701
Telephone Orders & Enquiries (617) 879-0077 New Catalogue available on request

NOW IN CANADA

5647 Ferrier et.

Montreal, Quebec
Rexdale, Ontario
Tel. (514) 735-6429

MINIMUM ORDER \$10.00 ± ADD \$1.00 TO COVER
POSTAGE & HANDLING ± Canadian customers add 30%
for duty and handling. All federal and provincial taxes extra.

POSTAGE & HANDLING \* Canadian customers add 30% for duty and handling. All federal and provincial taxes extra.

# **Popular Electronics**

# **MAY 1977** ADVERTISERS INDEX

SE	ADER RVICE NO.	ADVERTISER	PAGE NO.
1 2	AVR Electro	ts, Inc pnics per Sound Systems, Inc	101
3 6	Active Elect	ronic Sales Corp	
7	Allison Auto	motive Company	
8	Ancrona Cor Audio Produ	rp	121
10	B&K Produc	t of Dynascan	60
11 12	Bullet Electi Byte Publica	ronicsations	118
	Institute .	I Radio Engineering stitute of s, Inc	
15 13 14	Cobra, Prodi	uct of Dynascan S Specialties Corporation	ECOND COVER
16 17	Delta Produc	cts, Inc	
	Digital Conc	porationepts	77
18 67	Digital Group	p, The p, The	12
19	EICO		14
20 21	Edlie Electro	entific Co	105 124
22	Electronic B	ook Club	7
64 23	Eltron	Unlimited	120
24 2 <b>5</b>	Empire Scien	ntific SCREEN Projection Syst	94
26 27	Grantham Co	cs., Bill	103
28	Heath Comp.	A. Incany	80. 81, 82, 83
30 31 32	Illinois Audio	facturing Corporation	
33		onics	
34	Leader Instru	ment Corp	
35 36 37 38	Mallory & Co Midland Inte	boratory Inc ., Inc., P.R. rnational	5 23
39 40	NRI Schools National Cam	nera	8, 9, 10, 11
41 42 43 44	OK Machine of Olson Electro	& Tool Corporation & Tool Corporation	
45 46	PAIA Electron	nics	103
47 48 49	Pearce-Simps Personal Com	son, Inc nputing Magazine co	
69	Poly Paks		109
50		onics	
51 52	Radio Shack		37
53			
54 55	S.D.Sales Co.		113
56	Scientific Res	n Corp. The	59
57 58	Sencore Shakespeare	Company	
59 60	Solid State Sa	ales	120
61	Southwest Ter	chnical Products Corpor	ation 15
62	Superscope, I	nc	16, 17
29	Triple i	ents Incorporated	
65 4	U.S. Pioneer I	Electronics	52, 53
66 68	Wahl Clipper (	Corporation	99
	SIFIED ADVE		24
		5, 106, 112, 114, 116, 1	18, 120, 122

# PLANNING TO

Let us know 8 weeks in advance so that you won't miss a single issue of POPULAR ELECTRONICS

Attach old label where indicated and print new address in space provided. Also include your mailing label whenever you write concerning your subscription. It helps us serve you promptly.

Write to: P.O. Box 2772, Boulder, CO 80323. giving the following information:

☐ Change address only ☐ Extend my subscription

# **ENTER NEW SUBSCRIPTION**

- ☐ 1 year \$9.98 Allow 30-60 days for delivery.
- □ Payment enclosed
  - (1 extra BONUS issue) ☐ Bill me later

Cfty\_\_\_

AFFIX OLD	LABEL	
If you have n	o label handy, print OLD addre	essnere.
Name	please print	
) Address-		
City	Ziy	
State-		
	NEW ADDRESS HERE	0206
Name		
	please print	
Address		

Address	
Ofty	
State Additional postage per year For countries outside U.S. and Canada. currency only.	Zip — Canada add \$3. For add \$5—cash in U.S.
currency only.	400 40 0407 11 010

Same day shipment. First line parts only. Factory tested. Guaranteed money back. Quality IC's and other components at factory prices.

# INTEGRATED CIRCUITS

7400 FT ( 7400 M 7402 M 7402 M 7403 M 7403 M 7403 M 7403 M 7410 M 7411 M 7412 M 7412 M 7412 M 7412 M 7412 M 7412 M 7413 M	.177 .177 .177 .199 .222 .422 .23 .177 .209 .209 .209 .209 .209 .209 .209 .209	74LS00 TTI 74LS00 TTI 74LS00 TTI 74LS00 TTI 74LS00 TTI 74LS00 TTI 74LS10 TTI	.28 .28 .28 .28 .28 .28 .28 .28 .28 .28	LM309K LM311H LM311H LM318T LM320K-12 LM320K-13 LM320T-1	.95 90 2 95 1 35 1 35 1 35 1 35 1 1.60 1 1.60 1 1.60 1 1.70 1 1.70 1 1.70 2 40 1 1.70 2 40 1 1.60 2 40 1 50 1 50 1 50 1 50 1 50 1 50 1 50 1 5	NF 5555V ME 5555V ME 5555V ME 5555V ME 5557V ME 5567V ME 5567V ME 5567V ME 5567V ME 5567V ME 5568 ME 5	A3 1 000 1.85 1.25 1.25 1.25 1.25 1.25 1.25 1.25 1.2	CM4026 CM4027 CD4027 CD4027 CD4027 CD4030 CD4031 CD4031 CD40414 CO4046 C04046 C	3.85:50 1.70? 2.005:11.500 2.005:21.00 2.0	9006 9097 9098 8109 8109 81720 81720 81720 81724 81724 81724 81724 81724 81724 81724 81724 81724 81724 81724 91724	.755 .757 1.257 1.257 1.257 1.257 1.257 1.257 1.277 1.
74107N 74109W 74121N	39 85 39	74L02 74L74 74L85	30 60 1 60	LM382 LM386 LM703H	1.75 40	2N3905 A to D CGNVI B700CJ	13.95	CD4553 CD4566 CD4583	5.75 2.25 4.50	MM5311 MM5312 MM5313	3 60 4 80 3.60
74123N 74125N 74132N	.45 1 25	74L89 74500 TTL	3.75	LM709H LM723H LM723N	28 50	8701CN LD130	22 00 13.75	CD4585 CD40192	2 10	MM5314 MM5315	3 90 4.00
74145M 74150N	89	74S00 74S02	29 29	LM733N LM741CH	1 00	CMOS CD34001 Fair CD4001	50	74C00 74C04 74C10	.33	MM5316 MM5316 MM5369	5.00 8.95 2.10
74151N 74154N	75	74504 74510	30	LM741N LM747H	.62	CD4002 CD4006	25	74C14	2 10	MM5371N MM5841	5 50
74155N 74157N	.95	74574	68	LM747N LM748N	62	CD4007	.25	74C20 74C30	28	CT7001	5 80
74 16 1 N	.95	LINEAR		LM1303N	.82	CD4008 CD4009	1 50	74C48 74C74	2 95	MMS375AA/R MMS375AR/R	3.90
74162N 74163N	1.35	CA3026 CA3045	1.00	LM1304 LM1305	1.10	CD4010 CD4011	.53	74C76	1.40	7205 D50026CN	18.50
74174N	1.19	CA3046	95	LM1307	2,00	CD4012	25	74C90 74C93	1.15	DS0026CN	3 75
74175N 74181N	.90 2.40	CA3049 CA3054	1.00	LM1310 LM1458	2.75	CD4013 CD4014	1.25	740105	2 10	MM53104	3.75
74190N	1.15	CA3081	1.80	LM1800	.75	CD4015	1,25	74C107 74C154	3 00	MtCROPROCISSO 8080 with data	19 OO
74192N 74193N	1 25	CA3082 CA3086	1.90	LM1812 LM1889	7.50	CD4016 CD4017	1.00	74C160 74C192	2.40	8080A with data 8212	23.50
74221N	1 55	CA3089 CA3090A0	2.95	LM2111	1.75	CD4018	2.75	740221	2 75	822-4	8.50
74285N 74298N	1.65	LM301AN	4.75	LM2902 LM3900N	1 50 55	CD4019 CD4020	2,00	740905 740906	3.00	8228 CDP1802CD	8.50
74355N	2.00	LM301AH	.35	LM3905	1.75	CD4021	1 20	740925	10.50	CDP1802D	35.00
74366N 74367N	2.00	LM305H LM307N	.87	LM3909N MC1458V	59 59	CD4022 CD4023	1.40	74C926 74C927	10.50	KEYBOARDS	
74368N	2 00	( M308N ( M309H	1,15	NE540L	3.90	CD4024	.85	INTERFACE		63 Key Keybourd S with HD01+i5	18.95
		r madem	1,13	NESSON	.00	CD4025	2.5	8095	75	eucoget 1cg	6 95

Not a Cheap Clock Kit \$17.45 Includes everything except case. 2-PC boards. 6-.50" LED Displays. 5314 clock chip, transformer, all components and full instructions. Same clock kit with

Oigital Temperature Meter Kit Indoor and outdoor. Automatically switches back and forth, Beautiful, 50° LED readouts. Nothing like it available. Needs no additional parts for complete, full operation. Will measure —100° to +200°F, air or liquid. Very accurate. Complete instructions.

# 8080A Microcomputer Kit

8080A CPU, Crystal Clock, I/O Buffers, RAM and PROM, D/A—A/D converter. PROM Programmer. Memory expandable. Complete documentation incl. assembly instruct., programming etc. \$195.00

# 1977 IC Update Master

Manual Brand new. Complete integrated circuit data selector from all manufacturers. 1264 page master ref. gulde to the latest IC's including microprocessors and consumer circuits. 17,000 cross references for easier sourcing of hard to get parts. \$30.00 with free update service thru 1977. Domestic postage add \$2.00. Foreign \$6.00

Frequency Counter Kit
Covers audio, ultrasonic and low amateur
band 10 Hz to 2.5 MHz typ. Dual-channel
high sensitivity ±25 millivolts. Crystal
controlled clock. Can be prescaled for
higher frequency. 6.50" digits. Full instructions. Less power supply. \$40.00

# Stopwatch Kit \$26.95

Full six digit battery operated. 2–5 volts. 3 2768 MHz crystal accuracy. Times to 59 minutes, 59 seconds. 99 1/100 hrs. Times standard, split and taylor, 7205 chip, all components minus case. Full instruct.

# COSMAC 'ELF'

RCA CMOS Microcomputer CDP1802 CD \$29.50 Users Manual \$7.50 Complete klt of parts to build the "ELF" including CDP1802 and users manual as listed in August '76 Pop. Elect. minus power supply and board. \$92.00

# **VOLUME SPECIALS**

MM5262	2K RAM	.90	50
MM5369	Divider	2.10	1.40
2102-1	500 NS 1K RAM	1.80	1.30
FND503	50" Display	1.00	89
18MHz	Crystal	3.90	2.50
PD#11-3	150 NS 4K RAM	8.00	5.75
MA1002E	5" Alarm Clock Mod	6.95	7.80
MA1013E	7" Alarm Clock Mod	10.95	8 95
MM5309	Clock	3.96	2 70
MN:5314	Clock	3.90	2 70
Momentary P	ushbutton Switch	.50	29
	Other parts also availa-	n I e	

P.O. Box 4430C Santa Clara, CA 95054 (408) 988-1640

ELECTRONICS

CRYSTALS
CAYSTALS 1 MHz 4.50 6.5536 MHz 4.50 2 MHz 4.50 1 8.432 MHz 4.50 1 8.432 MHz 2.93 3 MHz 2.93 3 MHz 4.50 2 PM 2.93 2 P
2 MHz 4 50 1 8432 MHz 4.50
4 MHz 4 25 2 0100 MHz 2 95
5 MHz 4 25 2 097152 MHz 7.75
10 MPZ 4,25 2 45/6 MPZ 7.50
18 MHZ 3.90 3.2758 MHz 7.50
20 MIT 3 90 3 C685 MPQ 4.50
32 MP12 J 90 5,185 MP2 4,50
32/68 Hz 4.00 5,7743 MHz 4.50
3,3793 MHZ 1,50 18 432 MHZ 4 50
22.1184 MHz 4 50
MAN1 CA .270 2 90
MANS CC 125 59 MANSEAD Dual CC 500 3.50 MANSEAD CC 500 1.50 MANSEA
MAN6640 Dual CC 500 3.50
MAN6640 Dual CC 500 3.50 MAN72 CA 300 1 50
MAN74 GC .300 1,50
DL764 CC 300 1 25 DL707 GA 300 1.50
DL707 GA 300 1.50
DL727 GA .500 2.55
DL747 CA 600 2.25 FND359 CC 35795 FND503 CC 500 1.00
FND359 QC .357 .95
FND503 GC .500 1.00
FND510 CA .500 1.00
FND800 CC 800 1.90
FND807 EA 800 1.90
DG8 Huorescent 1.75
DG10 Fluorescent 1.75
5 digit 14 pin display 2 50
NSN33M 3 digit 8 pin 39
NSN69 9 digit display 60
FIDSUT CC 800 1,90 FIDSUT CA 800 1,90 DGB Fluorescent 1,75 DGT0 Fluorescent 1,75 5 digit if pin display 2,50 NSN33M 3 digit 8 pin 39 NSN33M 3 digit 8 pin 39 NSN639 digit display 60 7520 Clairex ghotocells 25 TIL 313 Mex
TIL311 Hex 8.00
TV GAME CHIPS
MM57100 6 Games Chip \$19.95
MM53104 Clock Driver 3.75
LM1889 Modulator 3.00
MM53104 Clock Driver 3,75 LM1889 Medulator 3 00 GLAY38500-1 24 50
COMPUTER BOARD KITS
BK RAM Board Kit \$225.00 2K EPROM Kit 135.00
8K RAM Board Kri \$225 DD 2K EPROM Kri 135 DO I/O Board Kri 44 50
I/O Board Kit 44 50
Extender Board
Extender Board with connector 12.50
Video Interlace board 149.95
Data Access Arrangement
Kit, Instr. Incl. 10 00
IC Test Clips
1 10
Red 50 43 Black 50 43
Brack 50 A3
Keyer 8043 14.50
complete with spec.
and socket
SCMP Keyboard Kit \$95.00
SCPMP Kit \$99.00
All #\$3.00

60 Hz Crystal Time Base Kit \$4.75 Converts digital clocks from AC line frequency to crystal time base. Outstanding accuracy. Kit includes: PC board, MM5369, crystal, resistors. capacitors and trimmer.

# Clock Modules

Jumbo Orange 25 Clipitis LED mounting Clips 8:\$1.25 (specify red, amber, green, yelow, clear)

Complete alarm clocks ready to hook up with transformer and switches. Very comwith transformer and Switches. Very compact with 50° and 8.4° diglts.

MA1002A, C or E .50° \$ 8.95
102P3 Transformer \$ 2.25
MA1010A, C or E .84° \$11.95
102P2 Transformer \$ 2.25
Special transformer and six switches when purchased with module \$ 2.95

# Stopwatch/Timer Kit \$55.00

4 Digit, 7 function programmable stop-watch/timer. Two PC boards, components and case. Crystal controlled, this kit is excellent for rally and events as well as navigational, photography and for applicontrol

# Auto Clock Kit \$15.95

DC clock with 4-.50 displays. Uses National MA1012 module with alarm option.
Crystal time base PC boards and full Instructions. Add \$3.95 for a beautiful dark gray case ready to Install. This is the best value available anywhere!

TERMS: \$5.00 min. order U.S. Funds. Calif residents add 6% tax. BankAmericard and Master Charge accepted.

FREE: Send for your copy of our 1977 QUEST CATALOG. Include 13g stamp.

# **AMAZING & HARD-TO-FIND** SCIENCE BUYS! ALTERNATE ENERGY SPACE AGE . HOBBIES

### 3000 MI. POWER FOR AM RADIOS



Remarkably clearer reception of hemarkably clearer reception of ball games far off, your old hometown, up to 3000 mi. away "subject to local cond." deluxe Ultrasensitive indoor directional AM Antenna for hi-fi, tuner inputs.

No. 72,263AV ...(31/1x91/16x11")......\$117.50 Ppd.

#### SAVE 50%! 8 x 20 MONOCULAR



Top quality Spy Scope, a \$30 value, now \$14.95! Special purchase saves you 50%. 100% coated optics; 393 ft. field of view. Only 2 oz.—stores in pocket, purse, glove box.

No.1568AV .. \$14.95 Ppd.

# SAVE 50%-DELUXE AM/FM WALL RADIO



Surplus Philco-Ford radio chassis (141/4x13 13/16x31/2") mounts anywhere. 11 transist., AM/FM hi-sens. tuner, AFC, 2¾" dia. speaker. Orig. cost \$30 ea. in 3,000 quant. Retail over \$40.

No. 72,275AV (NEW! READY TO PLAY!) \$19.95 Ppd. SAVE \$6 MORE! BUY 3 OR MORE @ \$47.95 Ppd.

# NASA-CHOSEN FOR APOLLO/SOYUZ



The Astronauts used this super 20X60 binocular (modified) to view Earth! Big 60 mm objective lenses: 173-ft. field of view at 1000 yds. Relative brightness, 9.0. Fully coated optics, more!

No. 1556 AV ......(91/4x81/2"; 47.5 oz) \$99.95 Ppd.

#### **SOLAR ENERGY CUBE**



Demonstration of sunlight converting to kinetic energy! Clear plastic cube in sun with its 3 silicon solar cells powers motor to whirt the propeller. Actually produces 1.5v DC, 825 ma.

No. 42,287AV (4x4x4") .....\$23.95 Ppd.

# LOW COST PORT. INFRA-RED EYE



Self-cont. scope (90' nite vision) has 6032 IR converter tube. f/3.5 telephoto lens. adjust. triplet eyepiece. 1.6X Not avail. Cal. res. except spec. au-

No. 1683AV (6,12v DC) ... ..\$299.95 Ppd. No. 1685AV (SUPER 2.5X BINOC.)\$329.95 Ppd.

# PRO ELECTRONIC SOUND CATCHER



Parabolic mike w/ 184% transparent reflecting shield & 2 1. C.'s in amplifier magnifies signals 100% over omni-direction mikes. Catch sounds never bef. heard; highest signal to noise ratio ooss. 5½ lb.

No. 1649AV (REQ. 2 9V BATT.).....\$299.00 Ppd.

# 15% EFFICIENT SOLAR CELL!



Largest, most powerful ever for terrestrial use, to build solar panels where max. power per unit area is req. Output up to 12w per sq. ft. Produces. 8A @. 45 v; .38w output. 2" x 2" sq. 207.

# No. 42,514AV.\$39.95 Ppd. MEASURE WIND SPEED ANYWHERE



Hold handy (16 oz.!) low cost Anemometer into the wind, quickly read wind speed on its big diat—from 5 to 70mph. Acc. to ±3% of full scale (2.1 mph); to batts, adjustments, recali-bration req.!(7½ HIGH) No. 42,428AV..\$19.95 Ppd.

# **QUALITY DETECTOR UNDER \$40**



Our fully transistorized BFO unit can locate a quarter at 18". Powerful 6 trans.-oscillator-amplifier circuit. Comp. to others priced 50% more! Alumi-num, just 2 lb. No. 80,222 AV \$39.95 Ppd.

# EDMUND SCIENTIFIC CO.

300 Edscorp Bldg., Barrington, N.J. 08007 • (609) 547-3488 America's Greatest Science • Optics • Hobby Center



# SUPER POWER FOR ANY AM RADIO

# New Antenna Assist Turns A Tiny Transistor Into A Tiger!

This amazing antenna assist has pulled in stations up to 1000 miles away! Just set it beside your radio (no wires, clips, grounding) and fine-tune Select-A-Tenna's dial to the same frequency—"gangbusters"! Terrific for sportsmen, vacationers, shut-ins, radio & electronics buffs. Service men & women—anyone who wants to "get" home to a favorite station. Great for clearing weak signals in radio depressed areas, off-coast islands, stations in crowded frequencies, hard-to-tune stations way up on the dial. Solid state--no tubes to replace. Uses no electricity or batteries-works almost forever! Tough, break-resistant plastic case ISE \$1995 JUST 1996. STOCK NO. 72,095 N

blends with any decor. ULTRA SELECT-A-TENNA (TUNES OVER 1000 MILES AWAY)

Currently in use on Alaska's north slope where radio reception is very difficult Has jack input & jack to which you attach 50 ft. of antenna wire (not included).

wire (not included). \$24 95 STOCK NO. 72,147 AV ONLY



# The Edmund BIOSONE II

turns brainwaves into an audible or visual signal. \$149.95

# KNOW YOUR ALPHA FROM YOUR THETA!

For greater relaxation, concentration . . monitor your alpha/theta brainwaves.

# Features Normally Found Only In Units Selling For More Than \$200.00—And 3 Feedback Modes.

More Than \$200.00—And 3 Feedback Modes. The portable, professional quality Edmund Biosone II boasts 3 feedback modes—LED FM tone, threshold tone; a test mode to check overall system of operation. Easy to use, this beautiful 4-pound, simulated walnut unit (9½ x 5½ x 4½") can be operated at home, in office or clinic, it gives you outputs to allow further monitoring of logic signal, raw EEG, filter output, meter, and FM. Total brainwave monitoring capability, incl. (5-100 microvolts). Completely safe, the Edmund Biosone II is similar to an electroencephalograph (EEG), enabling you to identify the electrochemical activity that exists at all times in the human brain. In addition to letting you know when you're most relaxed. Biosone II is a great conversation piece. Included at its low price are a set of electrodes, an earphone jack for private use. Uses latest advances in linear circuitry, runs on two 9v transistor batteries (not included).

STOCK NO. 1668AV ...... Just \$149.95 ppd. LOW COST STARTERS' UNIT, No. 71,809AV ..... \$59.95 ppd.

# MUSIC IN PULSATING COLOR



ASSEMBLED \$ NO. 42,309AV

UNASSEMBLED. IN KIT FORM

No. 42,336AV ONLY 15 Ppd.

The Edmund 3-Channel Color Organ

COMPLETELY ASSEMBLED! LESS THAN HALF THE PRICE OF OTHER MODELS!

Create your own audio "light show", add a new dimension to your music listening pleasure with the bargain-priced Edmund 3-Channel Sound To

colored lamps with the intensity of your music. They flash and vary in brightness related to the music's rhythm, pitch and volume-a pulsating light performance to music! You get volume and frequency sensitivity to a peak rating of 300 watts per channel. Just plug in your favorite colored flood or spotlight, and turn on! Great price, too. This high quality, fully assembled unit in metal housing, with 3 individually controlled circuits, is priced at less than half that of others. Complete instructions are included with this terrific value.

#### COMPLETE AND MAIL COUPON NOW GIANT FREE EDMUND SCIENTIFIC CO. 300 Edscorp Bldg., Barrington, N. J. 08007 164 PG. CATALOG Send me the following: Quantity Stock No. SEND FREE 164 PG CATALOG " AV" Charge my ... American Exp RankAmericard (1) Master Cho Add handling charge \$\_ 4000 UNUSUAL BARGAINS Interbank No.\_ Enclosed is \_

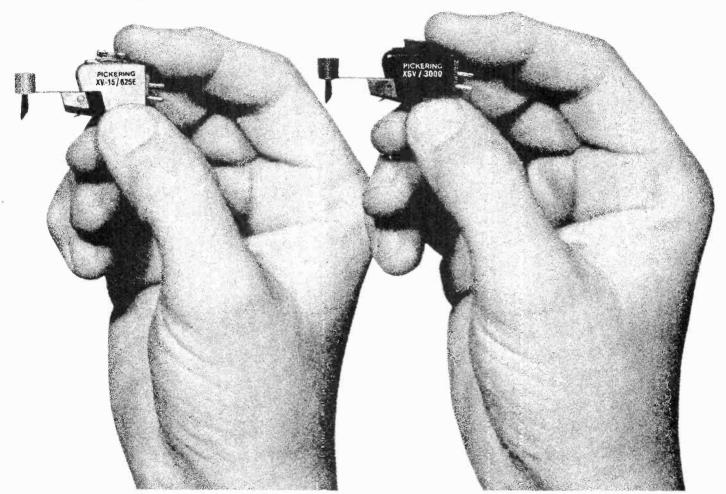
Card No.	
Expiration Date	Signature
30-DAY MONEY-BACK GUAR- ANTEE. You must be satis-	Address
fied or return any purchase in 30 days for full refund.	City, State, Zi

), in amount of	\$i
re	
<u> </u>	
ate, Zip	
	U AD ELECTRONII

Price Ea

FOR HOBBYISTS. SCHOOLS, INDUSTRY.

# Two sources of perfection in stereo sound.



# Match one to your equipment

"The right Pickering Cartridge for your equipment is the best Cartridge money can buy."

We've been saying that for years; and tens of thousands of consumers have profited by applying this principle in assembling their playback systems.

If you have a fine manual turntable, the XSV/3000 is a perfect choice.

If you have a high quality automatic turntable, then installing an XV-15/625E in its tone arm is a perfect choice.

The summary advice of **Stereo's** Lab Test, in an unusual dual product review, we think brilliantly states our position: "The XV-15/625E offers performance per dollar; the XSV/3000, the higher absolute performance level." That makes both of these cartridges **best buys!** 



FREE!

Pickering's new XSV/3000 is a remarkable development. It possesses our trademarked Stereohedron Stylus Tip, designed to assure the least record wear and the longest stylus life achievable in these times with a stereo cartridge. Its frequency response is extraordinarily smooth and flat; its channel separation is exceptional; its transient response affords superb definition. It represents a whole new concept of excellence in stereo cartridges.


Read the whole evaluation report. Send for your free copy of the **Stereo** "Lab Test" reprint; write to

Pickering & Co., Inc., 101 Sunnyside Blvd., Plainview, N.Y. 11803.

**PICKERING** 

Department PE-5 "for those who can [hear] the difference PICKERING & CO., INC., COPYRIGHT 1977

CIRCLE NO. 49 ON FREE INFORMATION CARD



# That bad language on your CB may not be bad language.

# It may be bad CB.

Every CBer knows who the enemy is.

Static.

And while nobody yet has come up with a way to kill it, Pace has hurt it. A lot.

Because every Pace CB has a minimum of six noise suppressors built into it. Some as many as nine!

So, while there's still no such thing as noise-free CB, a Pace comes as close to it as you're going to get.

Pace. We're very bluenosed about bad language. So we're doing everything we can to clean up the CB airwaves.



When you've got a Pace 40-channel CB, you've got the world by the ears.

PACE 40 CHANNEL MODEL #8015

For your convenience there are seven Pace regional warranty centers, plus more than 300 independent Pace service repair centers around the nation.