EISCAL VEAR 2021



GOVERNMENT OF THE UNITED STATES VIRGI ISLANDS

PROPOSED EXECUTIVE BUDGET







Budgeting for a Better USVI

Governor Albert Bryan Jr



UNITED STATES VIRGIN ISLANDS

Mission

To be brilliant at the basics: delivering reliable, responsive, high quality services.

Vision

The U.S. Virgin Islands is a hub of opportunity and innovation.

Purpose

Improving quality of life for all Virgin Islanders, every day.

U.S. VIRGIN ISLANDS i FISCAL YEAR 2021 BUDGET



The U.S. Virgin Islands Administration

The U.S. Virgin Islands is an organized, unincorporated Territory of the United States and a part of the United Nations list of Non-Self-Governing Territories. The Organic Act of 1936 and the Revised Organic Act of 1954 created the contemporary political system. A unicameral legislature was organized to unify the Territory after the Revised Organic Act of 1954. In 1968, the Elective Governor's Act provided for the Territory's voters to select their chief executives. In 1970, Dr. Melvin H. Evans became the first elected governor. In 1968, the position of Delegate to Congress for the Virgin Islands was approved, and in 1970 Ron de Lugo became the Virgin Islands' first Delegate to Congress. In 1982 the Judicial Branch was given more power to gradually create its own territorial court system.

The Organic Act of 1936 allowed for the creation of the Government of the Virgin Islands that was tasked with providing services and creating employment for the Territory's citizens. The Revised Organic Act of 1954 passed by the U.S. Congress and administered by the Office of Insular Affairs, U.S. Department of Interior, established the present three branches of government: Legislative, Judicial and Executive.

THE GOVERNOR'S MESSAGE



A Message from the Governor

May 29, 2020

The Honorable Novelle E. Francis, Jr.
Senate President
Thirty-Third Legislature of the Virgin Islands
Capitol Building
St. Thomas, VI 00802

RE: Proposed Executive Budget for Fiscal Year 2021 for the Government of the Virgin Islands of the United States

Dear Mr. President:

I am pleased to submit to you the proposed Executive Budget for Fiscal Year 2021 for the Government of the Virgin Islands of the United States ("Government").

After one year in office, my administration has worked to lay the foundation to effect actual, substantive changes to the Government of the Virgin Islands. Our priorities remain the same with a focus on improving the quality of life in the Territory, enhancing the public's trust in the Government through increased transparency, better customer service from all agencies and departments, building increased capacity throughout the Government, and preparing our infrastructure to be more resilient in the future.

With the advent of the COVID-19 pandemic, the issuance of a state of emergency and a stay at home order became necessary. We were forced to immediately make changes to advance our use of technology in maintaining continuity of operations and finding ways to conduct Government business remotely. Nonetheless, the functions of the Government have remained steady. In fact, the pandemic has forced the Government to focus on my Administration's mandate to utilize technology to improve the productivity, efficiency, and effectiveness of the services we render.

Despite the challenges that have been encountered, we present a balanced budget that is realistic considering the uncertainties facing us regarding the COVID-19 pandemic. With our projected revenues significantly reduced by \$126 million when compared to the fiscal year 2020 budget, we have to find ways to streamline Government operations while maintaining an acceptable level of service.

The FY 2021 general fund budget of \$742.8 Million takes into account all mandatory costs for the operation of the Government and considers the impact of COVID-19 that will be a factor well into 2021. As you are aware, although we have been allocated over \$270 Million in Federal grants from the CARES Act in response to the pandemic, the use of these funds is strictly for COVID-19 related expenses, cannot cover the Territory's general revenue shortfall, and all funds not expended must be returned at the end of the calendar year.

Because the revenue projections are significantly lower than we would like, this budget continues the theme of having only vacancies that are federally funded within this submission. While we have not instituted an official hiring freeze, we will have to be prudent and flexible in what general fund vacancies we fill during the fiscal year. As such we have budgeted \$5 million dollars for this purpose in the critical hire line item, and are keeping in mind that we still need positions to supplement the White Collar Crime Unit at the Department of Justice within this budget.

This fiscal year there will be an increased emphasis on "Leading with Technology". This requires us to modernize our approach, physical structures and operations to achieve efficiencies in providing services to the public. This leadership

THE GOVERNOR'S MESSAGE

is brought to life in educating our children, providing healthcare services, administering benefit programs, collecting revenues, and fighting crime.

We have begun the process of once again expanding the reach of broadband services from our schools to our residential and commercial areas. Incorporating telehealth and telemedicine will allow for once scarce health resources to be supplemented with world-class care available nationally. This will not only help those who are ailing physically, but also those who are suffering from mental and behavioral afflictions.

A few other highlights of this budget include our continued commitment to the People of the Virgin Islands with \$7.2 Million in funding for Mental Health Services in the Department of Health, \$1.4 Million for the Virgin Islands Police Department to meet the mandates of their consent decree, \$180,000 to the Grove Place and Bovoni Weed and Seed Programs, and \$400,000 to provide additional funds for veterans' medical expenses and death benefits. Additionally, we have once again budgeted \$5 million to be placed in the Rainy-Day Fund and removed all personnel from the Indirect Cost Fund. Further, we continue to make provisions for the final integration of EMS services into the Virgin Islands Fire Service, as has been evidenced by the hiring of the Assistant Director, EMS within the current fiscal year.

In our Capital Projects plan, we continue to reinvest in our infrastructure, street paving and maintenance, and are prepared to expend the over \$310 million approved for varying projects, including the finalization of the Paul E. Joseph Stadium. This will also be the year that we embark on the territory wide camera system that has been budgeted for over 6 years. The initial contract set to begin this summer will utilize 40 cameras and we intend to double that amount by the second quarter of FY 2021. In total, the Territory has over \$5.6 billion available in federal grant and recovery funds to expend, and my Administration is committed to ensuring that as many projects as possible are started, if not completed, within fiscal year 2021 to help to offset the projected revenue losses.

Resiliency and sustainability are the buzz-words of today, but there is no way forward without reliable and affordable power. We are committed to a path that constantly strengthens the infrastructure of our power utility and persistently lowers the rates to our residents. This is an economic fight that can only be won with time and commitment. Keeping with our plan we will continue to support WAPA in building out our renewable infrastructure and lowering the dependence on fossil fuel.

The FY 2021 budget proposes \$1.2 billion in expenditures, which includes \$69.1 million for debt service payments, \$291 million in non-disaster related federal funds, and \$822.2 million of local funds. From local funds, \$742.8 million is proposed for the Executive Branch departments and agencies, a decrease of \$126 million from the FY 2019 appropriation level. This budget also proposes \$20.7 million for the Legislative Branch and \$31.7 million for the Judicial Branch.

Of significant note, this budget once again does not reflect an increase in any taxes. In fact, this budget continues to exclude excise taxes due to the ongoing court case regarding the collection of those taxes. We remain hopeful that this case will be finalized in short order and are prepared to move forward with other revenue generating measures once they have been finalized.

The ongoing dilemma with the Government Employees Retirement System (GERS) remains a major source of concern for my Administration, and we intend to stop the collapse of the system through a number of measures including the funding to be collected from the revisions to the Virgin Islands Cannabis Use Act that was sent to the 33rd Legislature for action, as well as other measures we are currently exploring to generate the revenues necessary to fund a solution.


Budget plans are by nature optimistic. They can never fully anticipate the real-world events that will ultimately affect them. We have learned that lesson the hard way through many unexpected fiscal shocks to our economy over the past several years. As such, our Administration's approach to the budget process is cautious and realistically conservative. We would rather be pleasantly surprised by an upswing in revenues, than caught unprepared for an

THE GOVERNOR'S MESSAGE

unexpected downturn. We hope that in your deliberations, the Senate can appreciate this approach and adopt a similar stance in reviewing the proposed spending plan. As always, we are committed to a full and transparent discussion of the assumptions and decisions we have made in presenting the Fiscal Year 2021 Executive Branch Budget.

Sincerely,







A Message from the Budget Director

May 27, 2020

The Honorable Albert Bryan, Jr. Governor of the U.S. Virgin Islands Office of the Governor 5047 (21-22) Kongens Gade St. Thomas, VI 00802

Dear Governor Bryan:

It is a great honor to once again deliver the fiscal year 2021 Proposed Executive Budget to you and the residents of the Virgin Islands within the timeline established by the Virgin Islands Code. This budget is the result of a collaborative process, which included meetings with departments and

agencies and other stakeholders to address their needs and the needs of the Territory. The result provides a strong blueprint for fiscal year 2021 amid ever changing demands due to the COVID-19 pandemic.

The budget evidences the Government's commitment to the payment of mandatory costs although we are forecasting the continued reduction of revenues coming into the territory. While the budget does not require layoffs or reduction in the workforce, all agencies and departments must be mindful of their expenditures and scale back on all expenses as much as possible. The information below outlines the Territory's overall financial condition and provides an overview of the proposed FY 2021 Executive Budget, including the strategies, priorities and major initiatives that have been identified to usher the Territory through these difficult financial times.

Introduction

The advent of COVID-19 in the second quarter of FY 2020 has produced a FY 2021 budget that reflects our territory's cash shortage and the undeniable reduction of revenues for the remainder of 2020 and projected well into fiscal year 2021.

Due to our heavy reliance on the tourism industry, a responsible and comprehensive budget must account for the shortages caused by the COVID-19 pandemic. Cruise ship and air travel came to a halt, which put our economy on hold for approximately eight (8) weeks and the Centers for Disease Control and Prevention (CDC) issued a no sail order that has restricted cruise arrivals until at least July 2020. Projections would put air arrivals for the Second Quarter at approximately 186,031 persons and cruise visitors at 346,338. Due to COVID-19, we will have no cruise visitors and approximately 40% or less of projected air arrivals equating to a potential loss of approximately \$202 million in tourist expenditures in the Second Quarter of FY 2020. Based on 2019 visitation numbers, this order will eliminate approximately 150 cruise ship calls and keep more than 300,000 potential visitors from the islands.

These necessary social distancing measures enabled by your prudent decision to issue a state of emergency and stay at home order saved lives but will have lasting effects on the economy. The mandates of social distancing also trickled down to other areas such as our disaster recovery efforts.

Leisure/hospitality employment has still recovered less than half the jobs lost to Hurricanes Irma and Maria and the pandemic response will significantly set back that recovery as hotels, restaurants and attractions temporarily shutter. Even after travel restrictions are lifted, tourists may be slow to return due to their newly developed fear of travel, especially on cruise ships.

The pandemic might also delay the reopening of the Limetree Bay oil refinery that had been shut down since 2012 and is planning to open in July 2020 following a \$2 billion overhaul. Once completed, the renovated plant should provide a welcome source of economic diversification and refinery jobs once it comes on line. Its opening, however, will also signal the end of employment for a significant portion of the approximately 3,000 people involved with its construction. The facility's reliance on demand from cruise ships may also prove a near-term vulnerability if the industry is unable to quickly rebound following the pandemic. In addition to the near-term complications due to COVID-19, the USVI faces major structural issues that will impact long-term growth. One such issue is the population decreasing each year for nearly the last decade, even before factoring in hurricanes.

Prior to the pandemic, the territory's economy was recovering and had regained nearly all the jobs lost in the 2017 hurricane season with Construction and leisure/hospitality accounting for the majority of recent gains. Consequently, the territory ended 2019 with the unemployment rate below 6%, although this rate may be a bit misleading because of the declines in the labor forces.

As would be expected, there has also been an unprecedented increase in unemployment benefit applications to the Department of Labor ("VIDOL") due to COVID-19. It has been reported that in April 2020 there were 7100 applications received. The VIDOL is actively working, with limited workforce capacity, to support this increase and provide benefits to residents as quickly as possible.

Through the Coronavirus Aid, Relief, and Economic Security Act ("CARES Act") we have received assistance from the Federal government for COVID-19 only related expenses. We received approximately \$75 Million from which \$15.4 Million has been distributed to the community through the Your Energy Stimulus "YES" Program and \$400,000 to the inter-island ferry vendors. As you are keenly aware, these funds can only be used to cover items specifically due to or associated with the COVID-19 pandemic. Our general revenue shortfall that we will suffer during the remainder of FY 2020 and that is forecasted into FY 2021 therefore cannot be covered by this grant. These funds are available through the end of the calendar year and all funds not expended must be returned to the federal government.

We have also received \$7.8 Million from the Technical Assistance Program (TAP) funding available to States, Territories, and Freely Associated States through the Office of Insular Affairs (OIA) pursuant to the CARES Act. As with other TAP grants, these funds will be disbursed at the discretion of the Governor, and as with the general CARES Act funds, these funds must be spent solely on COVID-19 related expenses and cannot fill the revenue gap facing the territory. On May 5th we received \$67.8 Million of the expected \$84.7 Million in stimulus dollars for individuals and we have begun to disburse those checks. To date, we have received over \$270 million dollars in CARES Act funding to address the COVID-19 pandemic.

With reduced revenues forecasted and major cuts necessary, we present a budget for FY 2021 that has removed all vacancies in all departments, eliminated all costs that are not mandatory, and sends a clear mandate that departments must be managed as efficiently and effectively with minimal resources as possible. We can no longer continue business "as usual".

As was the case when we proposed the FY 2020 budget, there were policy issues and legal cases that are sure to affect the Government's financial position. The ongoing case relative to excise tax revenue collections continues where it has been argued before the appellate court and an opinion has not been rendered. The Government is also faced with an ongoing case with the Government Employees Retirement System (GERS) where a judge has found the

Government liable for approximately \$63 Million. With both cases continuing their way through the court system, we continue to hope for a quick resolution, which will allow us to further develop relative accurate projections.

Forecasting the General Fund

GVI continues to use ongoing financial forecasting and monitoring to estimate revenues and expenditures in the General Fund, the territory's largest source of discretionary revenues, and within this current fiscal year, Moody's Analytics was engaged to assist and train OMB staff with this effort. Forecasts are made for a five-year time horizon, are updated weekly, and helps form the basis on which GVI builds its annual budget.

The impact of government on the five-year outlook will ultimately be a net positive thanks to the stability afforded by federal disaster funding. The disbursement of the second tranche of federal funding of the territory's disaster mitigation plan will support investment in 2020, though at a diminishing rate. The \$779 million, which will use up just over half of the \$1.9 billion package awarded by the Dept. of Housing and Urban Development, will go toward approved disaster recovery projects.

OMB's May 2020 Five-Year Forecast projected ongoing revenues declining by approximately \$150 million for FY 2020. This decline is expected to continue into FY 2021 with a reduction from FY 2020's adopted budget of \$136.6 million if all revenue categories perform as expected and includes projected revenues from continuing disaster recovery projects.

As of April 2020, Total Operating Income has decreased 15% when compared to FY 2019. However, when contributions from Internal Revenue Matching Fund, Insurance Guarantee Fund, Community Facilities Trust Fund, and the CARES Act are considered, the comparison reveals an 8% reduction.

Local Revenues

Individual Income tax is the single largest discretionary source of revenue in the General Fund, accounting for 51.3% of projected revenues in FY 2021.

The FY 2021 budget assumes the following rates of change (as measured from the FY 2020 Adopted Budget) for each revenue source:

Personal Income Tax (PIT) – A decline of 16.2%

Forecast. Personal income tax collections will also be impacted by the COVID-19 recession over the next two years. The forecast calls for a relatively modest decline of 2% in fiscal year 2020 followed by a much more meaningful contraction of 8% in fiscal year 2021. Because final settlements due in fiscal year 2020 are based upon taxable income for calendar year 2019, collections for the current fiscal year will be less impacted by COVID-19. In fact, the only impacts to PIT collections in fiscal 2020 will come via lower withholding as layoffs and furloughs go into effect across the islands. Those job losses will be felt much more severely in fiscal year 2021, when final payments on income earned in calendar 2020 become due.

These are significant declines from which the USVI will not fully recover until at least fiscal 2023. This is due to the USVI's heavy reliance on tourism and visitor spending, which will result in GRT collections seeing larger COVID-19-related declines. Beyond 2022, growth in PIT does pick up significantly in line with healthier job growth and a return to normalcy in the number of visitors to the territory.

Corporate Income Tax – A decline of 18.7%

Forecast. Corporate income tax collections follow a similar overall pattern to GRT collections in that they are closely tied to the timing and overall level of USVI economic activity. The forecast calls for double-digit declines in CIT collections in the current fiscal year, followed by significant but slightly more modest declines in fiscal year 2021. This is connected to the rather immediate drop-off in economic activity resulting from the COVID-19 shutdowns as well as the structure of U.S. corporate income taxes. CIT collections are not

forecasted to regain pre-COVID peak levels until at least fiscal year 2023 despite a relatively quick rebound as tourism resumes and federal assistance money continues flowing into the territory.

Real Property Tax – A decline of 30.3%

Forecast. Property tax collections are one of the few pieces of the overall revenue forecast that see little impact from COVID-19. This owes in large part to the stability of property tax collections as a revenue category, and the lagged relationship between market valuation and assessed valuation.

Collections in fiscal year 2020 increase sharply owing to much of the rebuilding that has taken place since Hurricanes Maria and Irma in 2017. Collections then decline slightly before stabilizing through the end of the 5-year forecast period. By the end of fiscal year 2025, collections remain relatively unchanged compared with the levels seen this fiscal year.

Gross Receipts Tax (GRT) – A decline of 28.8%

Forecast. The outlook for gross receipts tax collections is grim over the very near term as the impacts of COVID-19 dramatically curtail overall economic activity in the USVI. Travel restrictions and a decline in tourism will weigh particularly heavy on GRT collections as fewer visitors spend money in the territory. Collections are projected to decline by about 12% in both fiscal years 2020 and 2021. This represents a larger overall decline than was seen during and after the Great Recession more than a decade ago.

Beyond fiscal year 2021, the pace of economic and collections growth is projected to pick up considerably as tourism normalizes and the impact of federal aid boosts investment spending. However, it is important to view this growth in context. Given that this strong growth comes on the back of such record declines, overall GRT collections end fiscal year 2025 only slightly higher than they were in fiscal year 2019.

Licenses, Fee, Permits – An increase of 3.72%

Forecast. In FY2021 Licenses and Fees & Permits were projected at FY2019 levels. This projection is informed by the understanding that a significant amount of recovery projects are still in design or going through the bidding phase, and the Office of Disaster Recovery (ODR) is projecting to expend \$787.0 million in FY2021, in addition to collections for licenses, permits and fees for private projects. Although COVID-19 disrupted all revenues streams, to include licenses, fee and permits (i.e. Night Clubs and Tavern keeper A), construction activities in the territory are expected to increase.

Cost Drivers

For FY 2021, the cost of ensuring continued government operations is expected to be \$1.22 Billion or 13.2% less than FY2020's \$1.41 Billion. The economic disruption caused by COVID-19 has forced Departments and Agencies to implement and use increased technology as well as find ways to reduce Personnel Costs by eliminating vacancies and better managing overtime.

Budget Overview - All Funds

The total budget reflects the actual resources needed by the GVI and has accounted for all mandatory costs. The budget for FY 2021 totals \$1,224,532,219. This amount includes \$742,779,823 for the General Fund, \$33,104,434 for Other Appropriated Funds and \$290,906,550 for non-disaster related Federal Funds. When adopted, the appropriated \$783,275,537 portion of the budget sets the legal appropriation for FY 2021.

Department Requirements All Funds (\$1.22 billion)

Department expenditures, excluding cash transfers, contingencies, and un-appropriated balances, for all funds total \$1.22 billion in FY 2021 vs. \$1.41 billion in FY 2020.

The General Fund

General Fund Expenditures and Reserves (\$742.8 million)

The \$742.8 million General Fund comprises operational funding for all departments and agencies in the Territory, Competitive Grants for Not-for-profit organizations, and \$5 million for the Budget Stabilization Fund. The General Fund also includes transfers from other funds and other tax sources.

General Fund Reserves

The GVI intends to maintain General Fund reserves with annual contributions to the Budget Stabilization Fund appropriated from the General Fund. In FY 2020, the proposed amount for this contribution was \$5 million and is in compliance with the Financial and Budget Policies as well as Title 33 of the VI Code. This same amount has been budgeted for FY 2021.

Other Funds

Other Appropriated Local Funds - In addition to the General Fund, a total of \$33.1 million is budgeted from Other Appropriated Local Funds. The source of funding is a collection of special purpose funds established by the Legislature. The budget uses are as follows: \$\$7.3 million to V.I. Waste Management; \$1.9 million to Office of Management and Budget; \$530,867 to the Division of Personnel; \$1 million to the Bureau of Motor Vehicles; \$1.8 million to Public Services Commission; \$830,840 to Taxicab Commission; \$1.2 million to the Department of Finance; \$500,000 to the Department of Education; \$850,000 to VIPD; \$7.4 million to the Department of Property and Procurement; \$1.8 million to the Department of Public Works, \$2.9 million to the Department of Health; \$1 million to Dept. of Agriculture; \$500,000 to SPR; and \$765,000 million to the Department of Tourism for carrying out the purposes as established; as well as \$62.7 million transfer between funds.

Other Non-Appropriated Local Funds – In addition to appropriated funds, some GVI departments, agencies, and semi-autonomous agencies are expected to have access to an estimated \$41.9 million in local government revenues that are not subject to annual appropriations. For the most part, the sources of revenues for this Non-Appropriated expenditure are primarily fees and charges for business activity services by governmental entities. Significant amounts in this category are: \$10.5 million to the Office of Lt. Governor (\$2.9 million from the Commercial Insurance Admin Fund and \$6.4 million from the Financial Services Fund) and \$1.6 million to Bureau of Motor Vehicles from the Personal License Plate Fund. Each fund is to be administered for the purposes for which it was established.

While these funds are traditionally non-appropriated, legislation is included for them in the fiscal year 2021 budget.

Federal Funds – In addition to local funds, the FY 2021 budget is supplemented by \$290.9 million in non-disaster Federal Grants funding. This amount compares to \$288.2 million in FY 2020 and \$214.6 million in FY 2019.

Budget Highlights

Within fiscal year 2021, even in light of significantly reduced revenue projections, highlights of the budget include the following:

- 1. \$5 Million contribution to the budget Stabilization Fund
- 2. \$1.5 Million in scholarships to local students pursuing secondary education
- 3. \$5 Million set aside for the filling of critical vacancies
- 4. \$2 Million in wage adjustments to address outstanding collective bargaining agreements
- 5. \$1.475 Million in General Fund Capital Projects for the Department of Education
- 6. \$7.2 Million in funding for Mental Health Services in the Department of Health for individuals with mental illness and those who are in, or at risk of entering, the justice system
- 7. \$1.4 Million for VIPD for consent decree monitoring, use of force analysis, and other related expenses
- 8. \$180,000 for Grove Place Weed & Seed Program (STX) and Bovoni Weed and Seed Program (STT) aimed at reduced gang activity in targeted communities

- \$42.7 Million in Garvee Bonds projects for the following highways: Mahogany Road, Hams Bluff Road, Melvin Evans Highway, and Veterans Drive
- 10. \$400,000 to provide relief for veterans for medical expenses and death benefits payments
- 11. \$270 Million in federal funds to battle the COVID-19 Pandemic to be expended by the end of the first quarter
- 12. No vacancies have been budgeted on the General Fund, effectively maintaining the GVI's hiring freeze for the foreseeable future
- 13. Travel and Training have been reduced by an average of 50%
- 14. All personnel have been transferred from the Indirect Cost Fund and placed on the General Fund, with other Operating Expenses now being funded on the Indirect Cost Fund for relevant departments
- 15. Reductions to departments and agencies averages 14% when compared to FY 2020 appropriation levels

Federal Funds

While the FY 2021 budget includes just over \$290 million for non-disaster related federal grants, the total grant funding available to the Territory is just over \$5.4 billion. These grants are administered by grantee agencies including the University of the Virgin Islands (UVI), Housing Finance Authority (HFA), and Public Finance Authority (PFA), with oversight by the Office of Disaster Recovery (ODR) and to some extent, OMB.

CDBG Update

Of the almost \$2 billion in grant funding from the Department of Housing and Urban Development's Community Development Block Grant – Disaster Recovery (CDBG-DR), the Territory currently has received \$1,021,901,000 to allocate to projects. There continues to be multiple active projects that addresses home ownership and increased rental options throughout the Territory. The Virgin Islands Housing Finance Authority (VIHFA) is employing new methods to expedite the process such as utilizing an electronic selection process that will allow all fifty-five contractors registered for the Envision Tomorrow Program to be assigned homes. The selection process utilizes a scheduling and selection algorithm that considers each contractor's capacity.

Other Opportunities

This Administration has called for change through innovative ideas and the increased use of available technology and the "Governor's Management Agenda" has laid the groundwork for the central government to take this mandate seriously. The Government must consider how it operates on all levels from interaction with the community to the execution of grant objectives and its interaction with employees. The Governor's Management Agenda addresses gives a realistic summary of the current state of the Government, outdated and inefficient and places the responsibility on each agency and department to make changes that will benefit their department and the community at large.

This mandate was reinforced by Executive Order No. 497-2020 which identifies the Director of the Office of Management and Budget ("OMB") as the lead cabinet member of this task. Under my direction and with the assistance of OMB analysts, each agency will take a deep dive into its organizational structure, existing programs, and workforce to provide an Agency Reform Plan (ARP) that was to be submitted with their FY 2021 proposed budgets. The Agency Reform Plan requires the agency head and his team to consider which programs work and do not work, whether their efforts are duplicative of other agencies, are the programs or positions non-essential, conduct cost-benefit analysis of programs and units of the agency, and the overall efficiency and effectiveness of the agency, component or program.

Armed with these plans, the Administration will focus on the IT infrastructure, data, and the workforce. With the assistance of the Bureau of Information Technology (BIT), each agency will consider what new hardware, software, and applications should be implemented to provide excellent customer service and streamline the low-level tasks performed by employees. This is the opportunity to consider what works and what does not and to realign each agency with its mission and core goal of excellent service to the People of the territory. Due to the pandemic, most departments and agencies were unable to fully complete their ARP's, however most, if not all, have submitted draft plans that we will continue to work with them to refine and finalize for use in next year's budget submission.

This FY 2021 budget is informed by the demands of the current times and the mandates of this Administration. Over the course of FY 2020, we have seen the implementation of the eCivis grants management platform, which will eliminate much of the red tape associated with grants management and allow more time for execution of program goals. OMB has also partnered with OpenGov, a cloud-based software company that will allow for a more efficient budget creation with direct input, online, from agencies and departments, and the Department of Finance is instituting the GSA Travel and Expense Credit Card Program that will address many of the concerns identified by the Inspector General.

Although the budget is constrained by limited resources, the Government must take this opportunity to streamline our programs and utilize all our funding responsibly. Simply cutting back on printing will no longer suffice. We must use be innovative and forward thinking.

Finally, while we have included only one enabling-legislation relative to the approval of Personnel Requisitions for the Department of Education, we continue to work on meaningful revenue generation measures while also closely following the excise tax court case.

While we were unable to budget funds to once again make a dent in the outstanding tax refunds owed to residents, or to fund direct contributions to GERS and other needs from the Internal Revenue Matching Fund, OMB is preparing to present the final analysis of all potential measures as soon as they are complete to you and to the 33rd Legislature of the Virgin Islands for final approval, on or before the scheduled date for the Budget Wrap-up hearing in early September. OMB is also prepared to update the Legislature on a quarterly basis relative to revenues and expenditures in FY 2021, and to seek additional appropriations as may be necessary.

Conclusion

In conclusion, my staff and I are pleased to present a budget that is cognizant of the changing economic times and thoughtful to the needs of the agencies, departments, and the Territory. This budget seeks to be fair in the allocation of scarce resources and provides for the efficient and effective operation of the Government.

I would like to take this opportunity to thank all departments and agencies for their cooperation during this budget process. This book would not have been possible without the tireless efforts of Team OMB who understands what it means to be and have all hands-on deck. OMB, like many other departments, operates with a reduced number of personnel but due to strong work ethic and dedication to the People of the Virgin Islands, we are able to present to you a balanced budget that addresses the needs and concerns of the community. I thank my staff for maintaining their strong relationships with each agency that allows for open communication and effective results.

Respectfully,

Jenifer C. O'Neal

Director,

Office of Management & Budget



THE GOVERNOR'S CABINET



Governor Albert Bryan Jr



Lieutenant Governor Tregenza A. Roach

Governor's Cabinet

Joss Springette

Chief Negotiator Office of Collective Bargaining

Steven G. Van Beverhoudt

Inspector General, Office of The Inspector General

Denise George

Attorney General Department of Justice

Col. Kodjo Knox-Limbacker

Adjutant General National Guard

Directors

Jenifer O'Neal

Director, Office of Management and Budget

Rupert Ross

Director, Bureau of Information Technology

Kyle Fleming

Director, Energy Office

Daryl Jaschen

Director, Virgin Islands Territorial Emergency Management Agency

Patrick Farrell

Director, Office of Veterans Affairs

Barbara McIntosh

Director, Bureau of Motor Vehicles

Wynnie Testamark

Director Bureau of Corrections

Daryl George Sr.

Director Virgin Islands Fire Department

Joel Lee

Director, Bureau of Internal Revenue

Dayna Clendinen

Director, Division of Personnel

Raymond Williams

Director, Virgin Islands Lottery

Ray Martinez

Director, Law Enforcement & Planning Commission

Commissioners

Kirk Callwood

Commissioner, Department of Finance

Anthony D. Thomas

Commissioner, Department of Property & Procurement

Joseph Boschulte

Commissioner, Department of Tourism

Gary Molloy

Commissioner, Department of Labor

Kimberly Causey-Gomez

Commissioner, Department of Human Services

Justa Encarnacion

Commissioner, Department of Health

Calvert White

Commissioner, Department of Sports, Parks & Recreation

Trevor Velinor

Commissioner, Virgin Islands Police Department

Nelson Petty, Jr.

Commissioner, Department of Public Works

Racquel Berry Benjamin

Commissioner, Department of Education

Richard Evangelista

Commissioner, Dept. Of Licensing & Consumer Affairs

Positive T.A. Nelson

Commissioner, Department of Agriculture

Jean Pierre Oriol

Commissioner, Department of Planning & Natural Resources



TABLE OF CONTENTS

Table of Contents

UNITED STATES VIRGIN ISLANDS	
Mission, Vision and Purpose	i
The U.S. Virgin Islands Administration	
A Message from the Governor	ii
A Message from the Budget Director	V
Preface	xix
How to Use this Book	XX
Introduction	2
Community Profile & Demographics	3
Governmental Structure	13
The Legislative Branch	14
The Executive Branch	15
The Judicial Branch	16
U.S. Virgin Islands Office of Management & Budget	18
Annual Budget Process Overview	20
Budget Formulation	21
Adopted Budget Execution	22
General Obligation Debt (Gross Receipt Taxes)	26
Fund Balances	29
Financial Summary	49
U.S. Virgin Islands Financial Summary	50
The Top Five Revenues	53
General Fund Expenditures by Department	55
General Fund – Budget Category	56
Summary of Appropriation	57
Federal Grants Summary	64
U.S. Virgin Islands	65
Federal Grants Summary	65
Federal Funds by Budget Category	65
Authorized Personnel for All Departments	77
Capital Projects	81
VIPFASchedule of Capital Projects (with balances) Report	85
Combined Capital Projects VIDE	89
Legislation	90

TABLE OF CONTENTS

General Fund	91
Enabling Legislation	106
Budget Components	108
General Government	109
Department of Justice	110
Office of the Governor	115
Office of Management and Budget	117
Division of Personnel	121
Office of Collective Bargaining	124
Virgin Islands Territorial Emergency Management Agency	126
Bureau of Information Technology	131
Virgin Islands Energy Office	133
Office of the Adjutant General	136
Office of Veterans Affairs	139
Office of the Lieutenant Governor	141
Bureau of Internal Revenue	146
Bureau of Motor Vehicles	149
Department of Labor	152
Department of Licensing and Consumer Affairs	159
Department of Finance	163
Department of Property and Procurement	167
Department of Agriculture	172
Public Safety	178
Bureau of Corrections	178
Virgin Islands Fire Service	182
Virgin Islands Police Department	186
Law Enforcement Planning Commission	192
Department of Planning and Natural Resources	195
Department of Education	207
Health and Human Services	217
Department of Health	218
Department of Human Services	234
Transportation, Facilities and Communication	247
Department of Public Works	248
culture and Recreation	255

TABLE OF CONTENTS

Department of Sports, Parks and Recreation	256
Department of Tourism	259
Miscellaneous	263
Semi-autonomous Agencies	269
Autonomous Agencies	282
Glossary	293
Description of Federal Grants Acronyms	294



Preface

The 2021 Executive Budget document presents an in-depth insight into the financial status of the United States Virgin Islands. The budget book reflects the intention of the Administration to provide readers with a comprehensive and transparent view into the use of resources that provide services to the residents of the territory. With a focus on financial information, budget policy, capital planning, performance management, and strategic forecasting, the budget book conveys the necessary information to gain a level of understanding of the Territory's funding capabilities and its spending priorities.

The identifying tabs organizes this book into major sections and sub-sections to easily guide readers through the information. A more detailed template on how to use the budget book follows.



How to Use this Book

Revenues and **Expenses** are presented in the context of **Funds** which is the highest grouping of financial information. The second level of information grouping is at the **Department/Agency level**. Department/Agency levels summarize to the Fund Level.



The **General Fund** is the largest fund and is used to account for the general operations and activities that provide services to the citizens. It provides the resources necessary to sustain the day- to-day activities and thus pays for all administrative and operating expenses. The primary sources of revenues are individual income taxes, gross receipt taxes, real property taxes, trade and excise taxes and corporate income tax.

A description of the major sections and sub-sections follows:

Introduction

The Introduction section includes the proposed budget, followed by historical information about the United States Virgin Islands, the Governmental Structure, and the territory's organizational chart.

Annual Budget Process

A brief description of the annual budget process from the budget formulation to the execution of the adopted budget. This section also includes a process map detailing how the process flows.

Schedule of Principal and Interest on Long term Debt

This section outlines a brief description of each bond issuance reflected in the Schedule of Principal and Interest due on Long Term Debt.

Fund Balances

This section is a listing of the territory's funds as well as a brief description of the fund. The funding source as well as the amount available for the budget is also included.

Financial Summary

This section provides the reader with the projected revenues and expenditures for the Government of the Virgin Islands for the upcoming fiscal year. The section also provides historical data to support the projections as well various breakdowns of all expenses (by fund, by budget category, by department, etc.)

Capital Projects

This is a listing of all major projects in the territory as well as their current status, project description, the obligation balance, location (STT, STJ or STX), and projected expenditure for the fiscal year.

Legislation

Legislation drafted to the 33rd Legislature to approve the proposed 2021 Executive Budget.

Budget Components

All departments/agencies included in this book have a uniform format. Each department/agency's budget provides the reader with a wealth of information, not only about their total budget, but also about its mission, goals and performance toward providing the best services possible for the people of the Virgin Islands.

HOW TO USE THIS BOOK

The information at the Department/Agency Level includes:

Organization Type – Identifies the agency's grouping based on the type of service provided.

Mission Statement – A clear, concise statement of purpose that guides the action of the department/agency and captures the essence of their goals and philosophies.

Scope and Overview – Provides a brief synopsis of services the department/agency provides

Financial Plan (by budget category) – Compares the two previous fiscal year expenditures against the current year proposed budget

Strategic Goals (KPI's) – Key performance indicators that identify the major goals and the performance metrics that support the department/agency's priorities.

Activity Centers – This summarizes the function and/or services of this subunit of the department/agency.

Miscellaneous

Recurring expenditures and the department/ agency responsible for managing those funds.

Semi-Autonomous Agencies


Government Agencies that are partially funded by the General Fund.

Autonomous Agencies

Government Agencies that do not receive funding from the General fund.



Introduction



The Territory of The Virgin Islands

The United States Virgin Islands is located in the turquoise seas of the Caribbean, approximately sixty (60) miles east of Puerto Rico and one thousand seventy-five (1,075) miles south of Miami, Florida. The Virgin Islands is an unincorporated Territory of the United States. Fifty-four (54) islands comprise the group; however, three (3) main islands, St. Thomas, St. Croix, and St. John are the most well-known. Water Island, which is geographically located within the boundaries of the St. Thomas-St. John District is commonly referred to as the fourth Virgin Island. The Territory is more than one hundred and thirty-three (133.6) square miles and is almost twice the size of Washington, D.C. with territorial waters that stretch over six hundred and three (603.9) square miles into the Atlantic Ocean. The Virgin Islands is renowned for its white sandy beaches with Magens Bay on the island of St. Thomas and Trunk Bay on the island of St. John, considered among the ten (10) most beautiful beaches in the world ("Popular Trip Ideas and Beach Guide," Travel Channel).

Demographics

Charlottle Amalie, St. Thomas



The Virgin Islands Flag



The flag of the United States Virgin Islands, adopted by Executive Order on May 17, 1921, displays on a field of white nylon a golden American eagle between the letters V and I, holding in its right talon a sprig of laurel and in its left talon a bundle of three (3) blue arrows which represent the three (3) major islands. The eagle has a shield of the United States on its breast.

The Virgin Islands Seal



The Great Seal of the Government of the United States Virgin Islands was adopted by the 18th Legislature in 1990 and became effective January 1, 1991. It was designed by Mitch Davis, a native Virgin Islander and was selected from among 33 other submissions from around the world. foreground, is the yellow breast, the official bird adopted in 1970, perched on a branch of the yellow cedar, adopted as the official flower in 1934. On the left end of the yellow cedar are three (3) flowers and three (3) seed pods; and, on the right are three (3) leaves of the plant. The three (3) major islands surround the bird and plant. The island with the sugar mill represents St. Croix; St. John is represented by the Annaberg Ruins and St. Thomas by the Capital Building (the Virgin Islands Legislature) with the US flag flying and the Danneborg flag lowering. A sailboat is in the St. Thomas harbor and the words "United in Pride and Hope" is scrolled at the bottom of the Seal below the drawing of St. Croix.

Community Profile & Demographics

The city of Charlotte Amalie on the island of St. Thomas is the capital of the U.S. Virgin Islands. St. Thomas, historically mercantile, is a cosmopolitan island; yet it retains distinctive characteristics of a European settlement manifested in the architecture of its historic district. St. Thomas is a favorite stop for cruise ship passengers who take advantage of the duty-free shopping for which the island is known. The islands of St. Thomas and St. John are mountainous and volcanic in origin and St. Thomas' Crown Mountain is the highest peak at one thousand five hundred and fifty-six (1,556) feet or four hundred and thirty-five (435.86) meters above sea level.

The largest island, St Croix, located forty-three (43.74) miles south of St. Thomas, is less mountainous. St. Croix boasts two cities: Christiansted on its eastern end and Frederiksted on the western end. This tropical island is three (3) times the size of nearby St. Thomas and possesses a uniquely diverse terrain. A lush rain forest in the western mountains and undulating hills in the interior is in stark contrast to the spiny, desert vegetation and dry, rocky, red cliffs found on the eastern end. Christiansted was once the capital of the Danish West Indies and is presently designated a National Historic Site. St. Croix's Point Udall remains the easternmost point of the United States.

St. John, just three (3) miles east of St. Thomas, is home to a National Park on seven thousand two hundred (7,200) acres of land, of which five thousand six hundred (5,600) were gifted to the National Park Service by Laurence Rockefeller in 1956. Though it is the smallest of the three (3) U.S. Virgin Islands, St. John's natural landscape is perhaps the least spoiled of all frequently visited Caribbean islands. In 1962, the United States Congress expanded the boundary of the Park to include five thousand six hundred and fifty (5,650) acres of submerged lands as a way to protect and preserve the beautiful coral gardens and seascapes. In January 2001, through Presidential Proclamation, the Virgin Islands Coral Reef National Monument was established. It is a three (3) mile belt of submerged land off the island of St. John that supports a diverse and complex system of coral reefs and other ecosystems such as shoreline mangrove forests and

TERRITORY OF THE U.S. VIRGIN ISLANDS DEMOGRAPHICS

Demographics

Limetree Bay Terminal, St. Croix



CI			

Climate 2019	Temp
Avg. Annual High Temperature	84.2° F
Avg. Annual Low Temperature	77° F
Avg. Annual Rainfall (millimeters)	83.3
Avg. Daylight Hours	12.2
Avg. Night Hours	11.8
Avg. Water Temperature (Summer)	82 F
Avg. Water Temperature (Winter)	80 F
Source: Virgin Islands Community Survey	

Queen Mary monument, St. Thomas



Education

School Enrollment 2019	20,471
Preprimary	1,708
Public Preprimary	1,307
Elementary and high school	14,007
Public Elementary and High School	12,808
Postgraduate	4,755
Public Post-Graduate	3,507

Education Attainment 2018	Totals
Persons 25 years and over	75,036
1st to 8th grade	9,110
9th to 10th grade	5,207
11th to 12 th grade	8,064
High School graduate or equivalent	29,022
Some College no degree	8,656
Associate Degree (occupational & academic)	3,890
Bachelor's Degree	8,515
Graduate or Professional Degree	2,572
Source: Virgin Islands Community Survey	

seagrass beds that adjoin the already existing 5,650 acres established in 1962. The National Park Service manages both historical and marine treasures on St. Croix's Buck Island and Hassel Island off St. Thomas. Salt River, Columbus' landing site on St. Croix, is the only co-managed park in the United States; management is shared by the Virgin Islands Territorial Government and The National Park Service.

Water Island is four hundred and ninety-one (491.5) acres or almost two (2) square miles, a half-mile south of the harbor of Charlotte Amalie. During World War II, the island served as a military installation. On December 12, 1996, the Department of Interior transferred Water Island to the Government of the USVI.

Climate

The U.S. Virgin Islands enjoys an arid climate, moderated by trade winds. Temperatures vary little throughout the year with typical temperature patterns ranging from around 91° F in the summer to 86° F in the winter. Rainfall averages about 38 inches per year, with the wettest months from September to November and the driest being February and March. Hurricane season lasts from June 1st through November 30th.

Culture

The United States Virgin Islands is among the most culturally diverse, ethnically rich, and artistically vibrant societies in the Caribbean. The islands' history fostered a culturally diverse social order where a fusion of cultures occurred and has formed a distinctive society.

Education

The Virgin Islands Board of Education was established as an independent agency of the Government of the United States Virgin Islands by Act No. 2252. Its duties are to recommend the establishment of public schools, prescribe general regulations and orders, adopt curricula and courses of study, recommend laws and amendments, and recommend appropriations required for the operation of the public schools and the Department of Education.

The Board certifies educational professionals, exercises oversight over federal dollars, and manages the Territorial Scholarship Program.

The USVI's public education system, administered by the Department of Education, is currently comprised of a State Education Agency (SEA) and two (2) Local Education Agencies (LEAs); one for the St. Thomas/St. John District and one for St. Croix District. The St. Thomas/St. John

District has two high schools, one junior high school, one middle school, one alternative school, and seven (7) elementary

TERRITORY OF THE U.S. VIRGIN ISLANDS DEMOGRAPHICS

schools. The St. Croix District has two high schools, one junior high school, one vocational school, three middle schools, and seven (7) elementary schools.

For the academic school year 2019-2020, total public-school enrollment was 10,907, a 1.7% increase over the previous academic year, and the first year-to-year increase recorded in several years. Private and parochial school enrollment figures were not available but are assumed to be a small fraction of the public-school enrollment figure. In terms of educational attainment, the territory as of 2015 had approximately 68.3% of its population over the age of 25 with a high school diploma or less and 14.7% of its population has a bachelor's degree or above education. Adult literacy rates are estimated to be high (90% range).

Health

The Virgin Islands Hospital and Health Facilities Corporation was established to ensure quality, comprehensive health care to residents and visitors. The Schneider Regional Medical Center, the Myrah Keating Smith Community Health Center and the Charlotte Kimelman Cancer Institute serve the St. Thomas/St. John District. On the island of St. Croix, the Governor Juan F. Luis Hospital and Medical Center provides both basic and critical care to a growing patient population and includes a Cardiac Center.

The V.I. Department of Health's (DOH) goal is to improve the health status of all Virgin Islands residents and to ensure they receive access to quality health care services. The DOH is responsible for helping each person live a life free from the threat of communicable diseases, tainted food, and dangerous products. To assist with its



mission, the DOH regulates health care providers, facilities, and organizations, and manages direct services to patients where appropriate.

The V.I. Department of Health consists of five (5) major divisions: Public Health Services, Health Promotion & Disease Prevention, Health Information Technology, Public Health Preparedness, and the Division of Licensure. The Division of Licensure consists of nine (9) boards that regulate all healthcare professionals in the Territory. As part of its mandate, the Department is also tasked with operating two (2) community health clinics, one (1) in each district.

Human Services

The Department of Human Services serves as the "state agency" for publicly financed programs that address the needs of the indigent, disabled, elderly, and low-income populations. The department also addresses the needs of the juvenile population through the Foster Care, Child Abuse and Neglect, Juvenile Justice, and Juvenile Delinquency Prevention Programs. The Department is also assigned oversight responsibility to end homelessness in the Territory.

The Department of Human Services, through a partnership with other government departments, agencies, and other organizations, assists in the rehabilitation of individuals to place them in competitive employment to achieve self-sufficiency.

Politics

Politics are a driving force for economic and social change in the United States Virgin Islands, which are founded on the principle of elected individuals who represent the people. Elected representatives are charged with the responsibility of acting in the people's interest, but not as their proxy.

Demographics

Downtown Charlotte Amalie



Population

Population	Survey	2018
USVI	100,768	96,211
STT	48,425	46,321
STJ	3,841	3,910
STX	48,502	45,980
Source: 2015 VI C	Community Survey and Divi	sion of Economic

Research/OMB

Place of birth

Place of Birth	Number	Percent
US Virgin Islands	50,246	49.9%
US Mainland	9,534	9.5%
Puerto Rico	4,433	4.3%
Other Caribbean Island	34,534	34.3%
Elsewhere	2,021	2.0%
TOTAL	100,768	100%
Source: 2015 Community Survey		

Language spoken at home

Language Spoken at Home	Number	% of Total Respondents
English Only	71,907	75.3%
Other than English	23,620	24.7%
French & French Creole	8,060	8.4%
Spanish	14,366	15%
Other Language	1,194	1.2%
TOTAL RESPONDENTS Source: VI Community Survey 2015	95,527	100%

Cruz Bay St. John



Virgin Islanders are U.S. citizens who cannot vote in U.S. presidential elections or exercise a representative vote in Congress but has an elected delegate in the United States House of Representatives who chairs and votes in congressional committees outside of the House itself. Nevertheless, once Virgin Islanders establish residency in any of the contiguous United States, Alaska, or Hawaii, they can vote in presidential elections. There are three (3) political parties in the U.S. Virgin Islands (USVI): The Democratic Party, the Independent Citizens Movement, and the Republican Party. Candidates for elected offices, who do not platform as a member of one of the three political parties, platform as Independents.

Demography

Demographically, the territory is facing negative population growth and aging of the population. The estimated population growth rate for 2018 was negative. As of 2015, when the last representative survey was conducted, the estimated population was 100,768. OMB's Division of Economic Research forecasted a further decline in 2018 to 96,211, a drop of 4%. The median age is 41.3 (2018) which is among the highest in the Caribbean region, second only to Puerto Rico, for jurisdictions reporting. Since the birth rate exceeds the death rate (12.5/1000 v 8/1000), the main reason for the falling population is out-migration. The territory, as of 2019 had a net migration ratio of -7.5 per 1,000, higher than many other Caribbean jurisdictions but the lowest of all five insular US territories. The 2020 Census, which is in progress, will provide a valid count of the territory's population sometime in 2022.

The age structure of the population is also becoming more barrel shaped as opposed to typical pyramid shape in most societies, implying higher dependence ratios. Fewer and fewer working-age people will be responsible for supporting the elderly and the young. According to 2018 estimates, 31% of the population is aged between 0 and 24, and 32% of the population are in the cohort of 55 years and above. In contrast, the cohort in the prime of work-life (24-54 years old) is only 36.87%.

The population of the territory is multi-ethnic and pluralistic. According to the 2015 VI Community Survey, native Virgin Islanders constitute roughly 50% of the total population while 36% of the population is foreignborn (non-US jurisdictions).

In terms of racial and ethnic self-identification, according to the 2010 Census, the territory had the following composition at that time -- black (African descent) -76%, white (Caucasian or European descent) -15.5%, Asian -1.4%, Other 4%, Mixed 2%. Latino/as constitute 17.8%. Latinos or Hispanics can be of any race.

In Relative to religious affiliation, the 59% of the population as of the 2015 VI Community Survey identify with Protestant Christian denominations

TERRITORY OF THE U.S. VIRGIN ISLANDS DEMOGRAPHICS

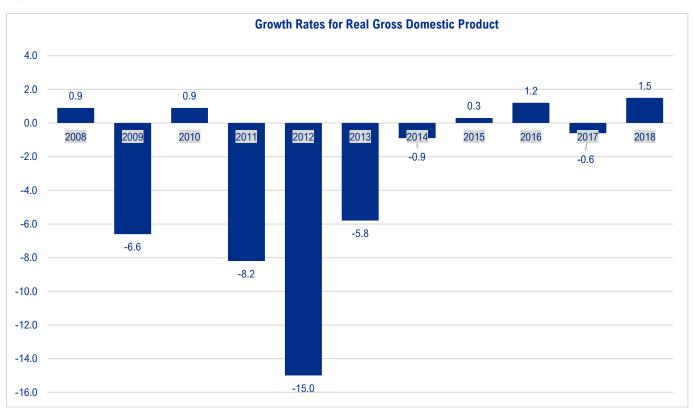
(Baptist-42% and Episcopalian 17%). The second-largest expressed religious affiliation is Roman Catholicism at 34%. Other religions constitute 7% of the population

Given the diversity in a place of origin and race/ethnicities, the territory is also polyglot, with three languages widely spoken; English, Spanish, and French Creole. A quarter of the population speaks a language other than English, as their primary language at home

Economy

The Virgin Islands is a small open economy dependent on tourism and rum exports. Gross Domestic Product (GDP) or the total value of nominal output was \$3.9 billion in 2018, the most recent official figure available from the Bureau of Economic Analysis. Approximately 2 million tourists visit annually via cruise ship and air, and their expenditures represent approximately 30% of Gross Domestic Product and directly account on average for 8,000 direct jobs.

The economy is vulnerable to external shocks and has exhibited volatility in real economic growth rates. For the period 2008-2018, real growth has been positive 5 times and negative 6 times. Over the last decade, the economy experienced 3 major shocks that resulted in economic downturns -- the 2008 Financial Recession, the 2012-13 closing of the Hovensa oil refinery, and the 2017 twin category five hurricanes that resulted in an estimated \$10.76 billion of economic damages (See Growth Rate Chart). Fiscally, the economy has had a pattern of recurrent budget deficits resulting in mounting public debt. Since 2017, some improvements have been realized in terms of budget discipline. The main challenges for the economy continue to be how to diversify the economic structure, how to create better-paying jobs, how to reduce and public debt loads, how to improve the financial position of the central government, how to improve competitiveness, and how to improve the quality of public services.



Demographics



USVI Trade Data


Trade Data			
Category/Year	2019	2018	2017
Import Values (millions)	3,643	3,707	3,217
Export Values (millions)	1,029	1,230	1,297
GDP	4,023 (projected)	3,984	3,855
Trade Openness Measure	116%	123%	117%

Tourism Related Employment

Tourism Related Employment			
Category	2019	2018	% Change
Leisure and Hospitality	4,823	4,495	+7.2%
Art and Entertainment	587	574	+2.2%
Accommodations	1,952	1,643	+18.8%
Food and Bar Services	2,284	2,278	+.26%

USVI Top Ten Employers

Top 10 USVI Employers as of 3 rd Quarter 2019			
Ranking	Firm	Nature of Business	
1.	National Industrial Services, LLC	Manufacturing (pipe fabrication)	
2.	K-Mart	Retail	
3.	PSI Tire Supply, LLC	Wholesaler	
4.	Inserv Field Services	Manufacturing (refining)	
5.	HDVI Holdings, Co., Inc.	Financial Services	
6.	Sun Constructors, Inc.	Construction	
7.	Pinnacle Service, LLC	Business Support Services	
8.	Plaza Extra Supermarket West	Grocery	
9.	Virgin Islands Telephone Corporation d/b/a VIYA	Telecommunications	
10.	World Fresh Market	Grocery	



COVID-19



From 2018 to March 2020, the economy has been in recovery but since the advent of the novel Coronavirus (COVID-19) pandemic, the declaration of a state of emergency and the adoption of a series public health mitigation measures including restrictions on international travel, stay at home orders, social distancing, closing of schools, and cancelations of public gatherings and sporting events, economy has been contracting unemployment rising. The economy in 2018 recorded a positive real growth rate of 1.5% and unemployment fell to 4.7 % as of March 2020, compared to doubledigit rates in the earlier part of the decade. Tourist arrivals increased by 7.92 % from 2018 to 2019, however, the economic outlook has changed from positive to negative after the first quarter of 2020. Tourist arrivals dropped significantly, and the number of unemployment claims has soared to approximately 8,049 in the first part of May, spelling the return to double-digit unemployment rates and making a sharp contraction in GDP likely.

The short-lived recovery is due to 3 main factors. First, the recovery is largely fueled by Federal disaster assistance spending. Official government spending increased by 38% in 2018. A similar hefty percent increase is expected to be obtained in 2019 once the data becomes available. Federal assistance was being used to rebuild infrastructure, homes, and businesses. Accordingly, the construction sector was the most dynamic, recording the highest job growth rates. As a result of the injection of funds and increased have contracting, tax revenues dramatically increased; helping to stabilize local public finances and spur consumer spending through the end of 2019. Second, tourism rebounded in 2018 and 2019. Visitor arrivals increased but had still not reached pre-hurricane levels due to reduced hotel room availability, stemming from several major hotel properties remaining closed as renovation and rehabilitation activities continue. Cruise passenger arrivals for the calendar year 2019 grew .2% compared to 2018 while Air visitor arrivals increased by 42% for the first three guarters of 2019 compared to the corresponding period in 2018. Third, new private investments increased. The Virgin Islands Port Authority and the West Indian Company continue to expand and improve docking facilities for maritime activities utilizing disaster-related Community

Demographics



USVI Labor force

Daviad	Labor	Employment	Un-	Unemployment
Period	Force		employment	Ratio
December 2019	42,833	40,614	2,219	5.2%
January 2020	45,331	43,109	2,222	5.1%
February 2020	45,699	43,621	2,078	4.7%
March 2020	45,570	43,409	2,161	4.9%
April 2020	43,586	39,922	3,664	8.4%

USVI Top Ten Employers

Labor Statistics	USVI (Entire Territory)
Median Wage (2018)	\$33,390
Overall Labor Force Participation Rate (2019)	59.13%
Female Labor Force Participation Rate (2019)	55.43%
Source: VI Dent of Labor and II O	

USVI Labor Statistics

Average Real Estate Prices				
District/Year	2017	2018	2019	
USVI Houses	491,574	455,350	491,405	
STT-STX District Houses	646,118	588,727	633,347	
STX District Houses	350,495	318,465	359,863	
USVI Condos	225,480	203,622	242,175	
STT-STJ Condos	281,708	237,057	279,159	
STX Condos	160,923	179,265	200,290	
Sources: Kurt Komives and Hamilton Real Estate Agency				

USVI Real estate Prices

Services Provided by Governmental Units		
Education	USVI Department of Education	
Health and Human Services	USVI Department of Health	
Treatur and Truman Oct vices	USVI Department of Human Services	
	USVI Department of Planning and Natural	
Library Services	Resources	
	Division of Libraries, Archives, and Museums	
Public Housing	USVI Housing Authority	
Public Transportation	USVI Department of Public Works	
Tublic Transportation	Virgin Islands Transit System (VITRAN)	
Utilities	USVI Water and Power Authority	
	USVI Waste Management Authority	

Source: Tax Assessor Office and VI BER

Development Block Grant funding, to include the dredging of the West Indian Company Dock facility. The commissioning of the Limetree Bay oil refinery also promises to add new manufacturing jobs and new fiscal revenue streams.

A major feature of the economy is its trade openness. Exports plus Imports divided by Gross Domestic Product exceed Gross Domestic Product (>100), which implies openness. The local economy has little domestic production, thereby relying heavily on the imports of goods and the export of services. This fact makes the economy very sensitive to macroeconomic developments and trade policy changes in its major trading partners and the principal source markets for tourists. Over the last three years, the degree of trade openness increased after the hurricanes but then reverted to the norm.

As of December 2019, 35,889 persons were employed in non-agricultural payroll positions. Of that number, 10,620 were in the public sector and 25,279 in the private sector. Manufacturing or goods-producing jobs numbered 3,593; far less than service jobs at 32,296. The median salary for all occupations in the territory for 2018 was approximately \$33,390 per the Virgin Islands Department of Labor (VIDOL). The two most dynamic employment sectors were leisure/hospitality and construction, showing the fastest growth rates year over year.

The largest private-sector employers are mostly service-related, two are manufacturing and none are in the primary sector (agriculture, fisheries, mining, mineral extraction, logging). Traditionally, some of the larger hotel properties would have ranked in the top ten, but due to hurricane-related closures for repairs and delayed openings, none ranked in the top ten as of the 3rd Quarter of 2019.

In summary, labor market statistics indicate a small labor market that featured falling unemployment rates through the first quarter of 2020 due to a rebuilding boom and recovery from the hurricanes of 2017. With the onset of

TERRITORY OF THE U.S. VIRGIN ISLANDS DEMOGRAPHICS

the COVID-19 crisis, unemployment claims in April 2020 surged, approaching 4,100. It is expected that for May and June, additional claims will be made.

In terms of compensation, the Territory has a relatively lower median wage at \$33,190 in 2018 compared to the US mainland where the median wage was \$47,060 and the median household income was \$63,517 according to US Census Bureau for 2018, the most recent available year. The median wage for the Territory, nonetheless, is much higher than surrounding Caribbean jurisdictions. In terms of labor force participation rates, the US mainland and most Caribbean neighbors have rates in the 60 percent range for both male and female overall, and for females, while the Territory has rates in 50% range.

Services Provided by Governmental Units			
Local Tax Rates	Rate		
Gross Receipts Tax Percentage	5% (Threshold of \$9000 per month)		
Property Taxes	Unimproved non-commercial real estate at .004946		
	The residential real property at .003770		
	The commercial real property at .007110		
	Timeshare real property at .014070		

Source: Tax Assessor Office and VI BER

A good indicator of economic vitality is whether housing prices are appreciating or depreciating. Rising prices include strong demand, rising incomes, and positive expectations, and prevailing low-interest rates. Falling prices indicate soft demand, falling or stagnant incomes, and wavering expectations or confidence. The average prices shown indicate recovery for the data available, however, it is clear that prices dipped in 2018 after the hurricanes in 2017 and rebounded for the most part in 2019. The COVID induced recession of 2020 is likely to depress average sale prices.



FY 2021 PROPOSED BUDGET

Territory of the U.S. Virgin Islands FY 2021 Proposed Budget

EVDENDITUDE TVDE	FY2021	FY2021	FY2021
EXPENDITURE TYPE	PROPOSED BUDGET	AMENDMENTS	ADOPTED BUDGET
Virgin Islands Legislature	20,725,000		
Department of Justice	17,658,312		
Superior Court	-		
Judicial Council	103,285		
Supreme Court	31,722,103		
Bureau of Corrections	29,698,755		
Office of the Governor	10,966,511		
Office of Management & Budget	24,044,307		
Division of Personnel	42,040,918		
Office of Collective Bargaining	763,395		
Virgin Islands Territorial Emergency Management Agency	4,699,049		
Virgin Islands Fire Services	23,126,380		
Public Defender's Office	4,888,368		
Bureau of Information Technology	7,833,588		
Virgin Islands Energy Office	1,181,256		
Office of the Adjutant General	1,813,127		
Office of Veteran Affairs	908,998		
Office of the Lt. Governor	6,895,517		
Virgin Islands Election System	1,568,832		
Board of Elections	127,828		
Board of Education	1,558,632		
Bureau of Internal Revenue	11,738,120		
Virgin Islands Office of the Inspector General	2,447,334		
Bureau of Motor Vehicles	2,186,216		
Department of Labor	8,069,238		
Department of Licensing & Consumer Affairs	3,398,876		
Department of Finance	18,779,059		
Virgin Islands Department of Education	167,807,284		
Career & Technical Educ. Board	358,309		
Virgin Islands Police Department	60,758,666		
Law Enforcement Planning Commission	763,736		
Department of Property & Procurement	10,101,950		
Department of Public Works	18,097,628		
Virgin Islands Waste Management Authority	21,647,561		
Department of Health	32,613,642		
Schneider Regional Medical Center	22,500,000		
Juan F. Luis Hospital	21,150,000		
Department of Human Services	55,188,212		
Department of Planning & Natural Resources	7,292,186		
Department of Agriculture	4,279,118		
Department of Agriculture Department of Sports, Parks & Recreation	6,832,390		
University of the Virgin Islands	28,776,153		
Department of Tourism	2,452,509		
Scholarships	1,545,566		
Public Employees Relations Board	1,496,909		
Labor Management Committee	175,000		
TOTAL	742,779,823		



Governmental Structure

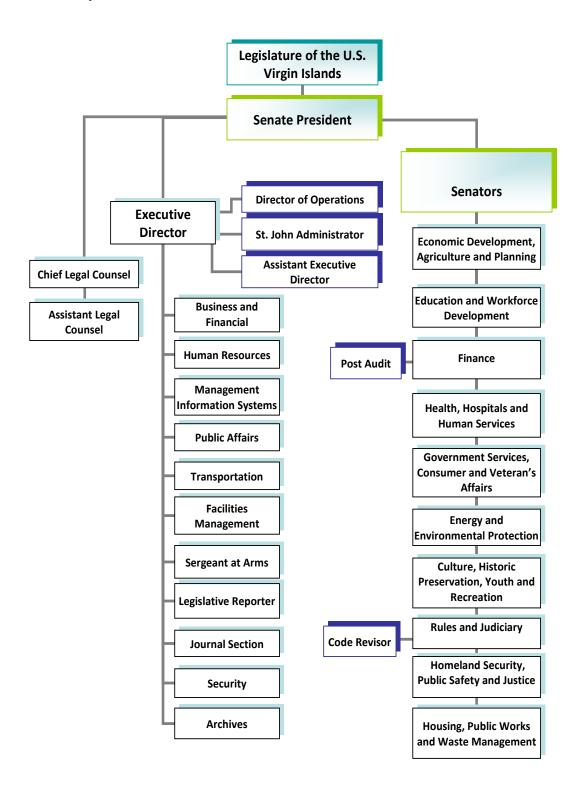
The U.S. Virgin Islands is an organized, unincorporated Territory of the United States and a part of the United Nations list of Non-Self-Governing Territories. The Organic Act of 1936 and the Revised Organic Act of 1954 created the contemporary political system. A unicameral legislature was organized to unify the Territory after the Revised Organic Act of 1954. In 1968, the Elective Governor's Act provided for the Territory's voters to select their chief executives. In 1970, Dr. Melvin H. Evans became the first elected governor. In 1968, the position of Delegate to Congress for the Virgin Islands was approved, and in 1970 Ron de Lugo became the Virgin Islands' first Delegate to Congress. In 1982 the Judicial Branch was given more power to gradually create its own territorial court system.

The Organic Act of 1936 allowed for the creation of the Government of the Virgin Islands that was tasked with providing services and creating employment for the Territory's citizens. The Revised Organic Act of 1954 passed by the U.S. Congress and administered by the Office of Insular Affairs, U.S. Department of Interior, established the present three branches of government: Legislative, Judicial and Executive.



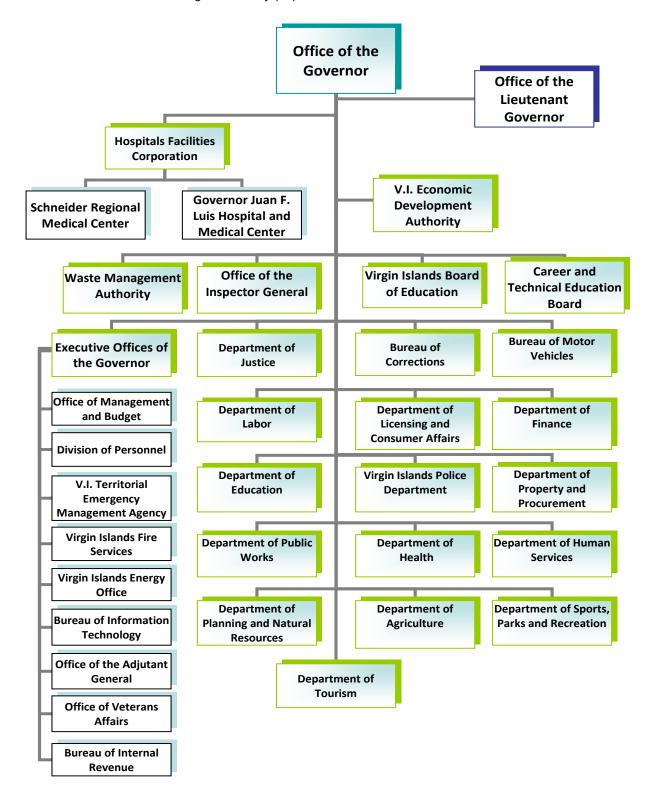
The Legislative Branch

The Legislative Branch is a 15-member unicameral body. Seven (7) Senators are elected from each island district of St. Thomas/St. John and St. Croix. The fifteenth (15th) senator, designated as "at-large," must be a resident of St. John. Senators are elected for two-year terms.



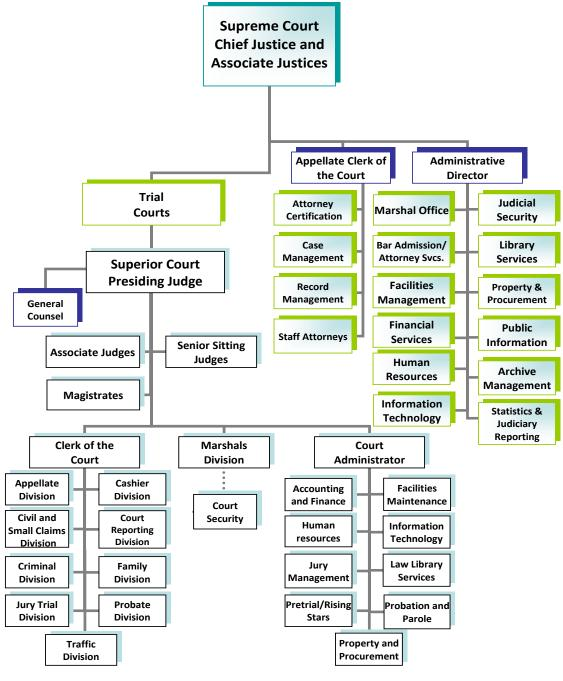
The Executive Branch

The Executive Branch is headed by the Governor and Lieutenant Governor who are elected by popular vote and serve for a period of four (4) years, with a mandated limit of two (2) consecutive terms. The Governor is responsible for the administration of government. He may grant pardons, reprieves and forfeitures against local laws as well as veto legislation. He retains the powers afforded to Governors throughout the fifty (50) states of the United States.



The Judicial Branch

The Judicial Branch is comprised of a District Court of the Virgin Islands, a Supreme Court and a Superior Court. Judges for the Federal District Court are appointed for a period of 10 years. The District Court of the Virgin Islands is technically a local court, created by Congress, and is not an Article Three Court under the U.S. Constitution. The Superior Court is a court of general jurisdiction over most civil, criminal, and family cases. The newly established Magistrate Division of the Superior Court has jurisdiction over small claims, landlord/tenant issues, traffic, probate and petty criminal matters, and other powers as prescribed by law. The newly established Supreme Court of the Virgin Islands is responsible for appeals from the Superior Court filed on or after January 29, 2007. Appeals filed prior to that date are heard by the Appellate Division of the District Court. Judges of the District Court of the Virgin Islands are appointed by the President of the United States and confirmed by the U.S. Senate while justices of the Supreme Court of the Virgin Islands and judges of the Superior Court are appointed by the Governor of the Virgin Islands and confirmed by the Virgin Islands Legislature.



USVI FY 2021 Proposed Executive Budget





U.S. Virgin Islands Office of Management & Budget

The Office of Management and Budget's (OMB) core mission is to provide budget and management recommendations for the Government of the Virgin Islands (GVI) in compliance with local and federal laws; to support policies; and to optimize the allocation and utilization of resources. A fundamental premise for carrying out this mission is formulating recommendations based on solid data and through analysis.

As public administrators, OMB staff utilizes their skills to provide quality analysis for all the various projects they undertake including

traditional budget and capital program analysis; analysis of proposed legislation; and performance measurement analysis.

On an ongoing basis, OMB provides transparent fiscal analysis, management support, and analytical research to the Governor, the Legislature, all GVI departments and agencies, and the public.

OMB's key performance goals are to increase the timelines and quality of key financial reports; to reduce recurring audit findings; to ensure compliance with federal grants; and to enhance financial management practices.

Our vision at the Office of Management and Budget is to create excellence in government by constantly striving to enhance public services to better serve residents of the United States Virgin Islands.

MISSION & VISION

With a core mission to improve public service and a vision of transforming government through performance, OMB is the Virgin Island's source of credible unbiased financial information and management assistance for departments and agencies. We strive to provide greater detail to the public on the annual budget process, information about federal grants, and continuous improvements in agency performance.

TRANSPARENCY

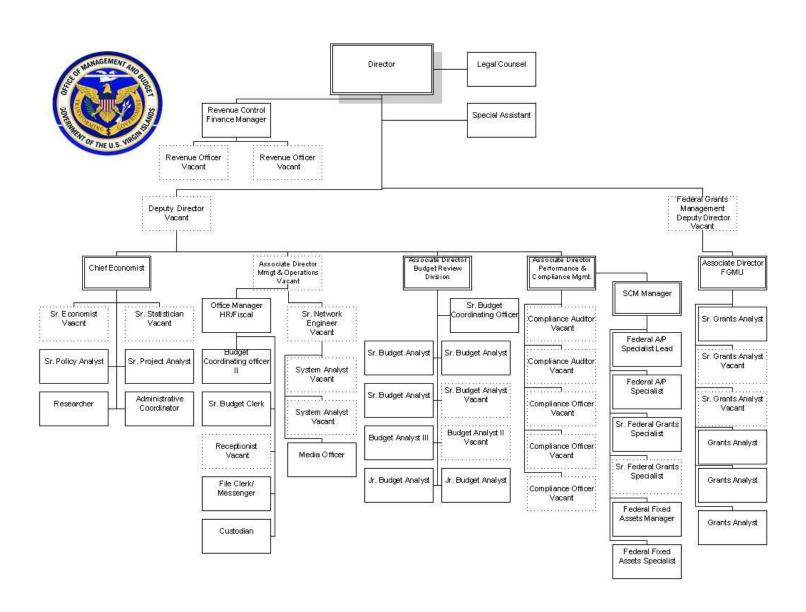
The Office of Management and Budget provides ongoing, transparent fiscal analysis, management support, and analytical research to the public, the Governor, the Legislature and departments and agencies.

PERFORMANCE

Our performance Goals are to:

- 1. Increase the timeliness and quality of key financial reports
 - 2. Reduce overall grant and recurring audit findings; and
 - 3. Enhance financial management practices

Organizational Chart



Annual Budget Process Overview

The annual budget preparation process as well as the statutory role of the Office of Management and Budget (OMB) are certified by Title 2, Chapter 2 and Title 3, Chapter 1, Section 4. The Executive Branch is responsible for developing, formulating, and compiling a comprehensive balanced budget proposal, which is modified by the Legislature and enacted into law. The Governor is required by law, pursuant to Title 2, Chapter 2, Section 24, to seek and coordinate requests from all departments and agencies of the government; to develop a complete spending plan of proposed expenditures, listing revenues available to support them; and to create a prospective, balanced budget. This budget, along with the necessary appropriation bills and enabling legislation, is mandated by law to be submitted to the Legislature by May 30th each year. The Governor is also required to execute the adopted budget through administrative actions during the fiscal year.

The Government of the Virgin Islands' fiscal year begins October 1 and ends September 30; however, the actual "budget cycle," representing the time between early budget preparation and final disbursements, extends over the entire year, commencing in the first quarter of the current fiscal year.

The budget process consists of six major activities:

- 1. Budget Formulation
- 2. Agency Budget Preparation
- 3. OMB Budget Review/Recommendation
- 4. The Governor's Proposal
- 5. Legislature's Action
- 6. Budget Execution



Budget Formulation

December: The budget formulation process begins with the development of the revenue projections. The Financial Team which is comprised of the Director of the Office of Management and Budget (hereinafter "OMB"), the Commissioner of the Department of Finance, the Director of the Bureau of Internal Revenue, the Director of the Division of Personnel, the Chief Negotiator of the Office of Collective Bargaining, two (2) liaisons from the Office of the Lieutenant Governor and a liaison from the Office of the Governor, meet periodically to analyze past economic trends and monitor revenue flow to begin developing revenue projections for the upcoming fiscal year. During the month of December, the Director and staff of OMB, begin the development of the budget ceilings for all departments and agencies, based on projected revenues sourced from areas including the Fall Revenue Estimating Conference for the upcoming fiscal year.

January: The Director of OMB issues budget guidance to all departments and agencies with the projected ceiling levels as dictated by projected revenues. During this time, OMB conducts budget orientation sessions in both the St. Thomas/St. John and St. Croix districts with the commissioners, directors, fiscal personnel, and program directors and explains all budget guidelines. Analysts assigned to each department and agency answer inquiries about the guidelines. The analysts work with the departments and agencies on a one-to-one basis to address particular budgetary concerns. Additionally, site visits are conducted during this period to familiarize the analysts with the departments and agencies' operational plans.

February: The departments and agencies develop their spending plans in agreement with the expenditure ceilings and guidelines in the Budget Call along with training and hands-on budget orientation sessions.

March – April: The departments and agencies submit their proposed budgets for the upcoming fiscal year to OMB. The Director, along with the OMB staff, analyzes the individual budgets and prepares recommendations for the departments and agencies; updates the departments and agencies' narratives; drafts the necessary appropriation bills and enabling legislation; and develops budget schedules, summaries, and revenue statements. The OMB Director and staff then presents the head of each department and agency with a copy of OMB's recommendation (justification letter, management letter, and personnel listing) for their particular Department and Agency to review and discuss with OMB's staff at scheduled internal budget hearings, if necessary. In the event of changes made during the internal budget hearings, the analysts revise a department or agency's budget along with the budget schedules, summaries, and revenue statements for submission to the Governor's financial team for review, recommendations, and approval. If necessary, analysts make changes and update the budget and supporting documents for presentation to the Governor after finalization of revenue projections at the Spring Revenue Estimating Conference.

May: In consultation with the Governor, the recommended budget for the Executive Branch is finalized and submitted to the Legislature. The Governor's submission includes his message to the Legislature, along with the OMB Director's budget message to the Governor. Pursuant to Title 2, Chapter 2, Section 24, subsection (b) and Chapter 12, Section 251 Virgin Islands Code, a balanced budget for the Government of the Virgin Islands is then submitted to the Legislature by May 30th or as otherwise authorized.

The proposed Executive Budget includes government funds subject to appropriations pursuant to law from the General Fund, Internal Revenue Matching Fund, Government Insurance Fund, and others. It also includes non-appropriated government funds, which are funds that generate revenues from fees, services, and other sources; and funds used by the revenue-generating departments and agencies (i.e. Data Processing Fund and Fire Service Emergency Fund).

ANNUAL BUDGET PROCESS | OVERVIEW

June – September: During this time, the Legislature reviews and deliberates on the proposed Executive Budget, supporting appropriation bills, enabling legislation, schedules, and summaries as submitted by the Governor. The Post-Audit Division of the Legislature analyzes the budgetary information and prepares reports for the Committee on Finance to conduct individual departments and agencies' budget hearings. During the hearings, commissioners, directors, and their key financial personnel take the opportunity to testify on their recommended budgets. At the conclusion of all hearings, the Committee on Finance acts on the Governor's proposed Executive Budget and forwards its recommendations to the Committee on Rules and Judiciary, and finally to the entire Legislative body for consideration at a legislative session.

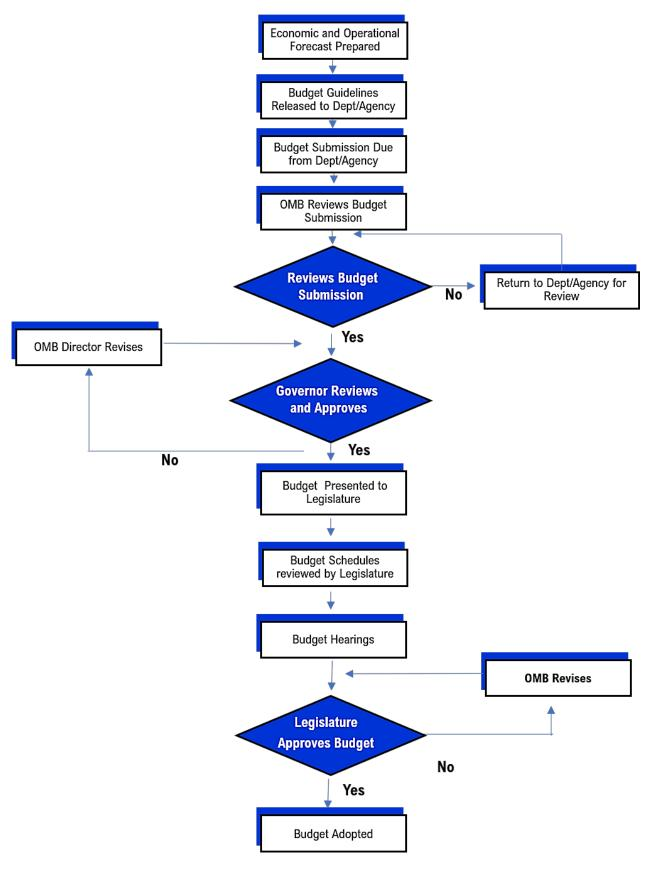
During the legislative process, the Legislature may add, change, or delete any item in the budget proposed by the Governor. The proposed Executive Budget and accompanying legislative bills must be approved by the Legislature and signed into law by the Governor on or before September 30th. If the budget is not approved before the commencement of the new fiscal year, pursuant to the 1954 Revised Organic Act, Section 9(e), the appropriations of the preceding fiscal year, as they may be deemed applicable, are automatically re-appropriated until the approval of a new budget. Once approved, this becomes the Adopted Budget as amended by the Legislature.

Adopted Budget Execution

September: Upon approval of the Adopted Budget, the Governor has another opportunity to veto the budget partially or in its entirety and return it to the Legislature with his objections. This is known as a gubernatorial veto. A gubernatorial veto can be overridden by a two-thirds majority of all members of the Legislature and thereby become law. The Governor could also allow the budget to become law without his signature.

October – September: Once the budget is enacted, fiscal control of expenditures is exercised by the Governor through the Director of OMB. If the fiscal resources available to the Government in any fiscal year are insufficient to cover the appropriations approved for that year, the Governor, through the Director of OMB, may take administrative measures (such as reducing or withholding budget allotments) to align expenditures with available resources.

OPERATING BUDGET PROCESS



USVI FY 2021 Proposed Executive Budget



ANNUAL BUDGET PROCESS | SCHEDULE OF PRINCIPAL LONG-TERM DEBT

The Virgin Islands Public Finance Authority, on behalf of the Government of the United States Virgin Islands, through authorization from the Legislature of the United States Virgin Islands, has secured funding for the following working capital and long-term projects. Outlined below is a brief description of each bond issuance reflected in the Schedule of Principal and Interest due on Long Term Debt.

GOVERNMENT OF THE UNITED STATES VIRGIN ISLANDS SCHEDULE OF PRINCIPAL AND INTEREST DUE ON LONG-TERM DEBT

	FISCAL YEAR 20	21		
ISSUE AND SOURCE OF PAYMENT	OUTSTANDING AS OF 4/30/2020	PRINCIPAL	INTEREST	TOTAL
INTERNAL REVENUE MATCHING FUND				
2009 Series A1 Bonds	69,355,000	2,090,000	3,388,025	5,478,025
2009 Series B Bonds	94,920,000	23,760,000	4,152,000	27,912,000
2009 Series C Bonds	26,530,000	8,415,000	1,116,125	9,531,125
2010 Series A Working Capital Bonds	286,145,000	2,955,000	14,233,375	17,188,375
2010 Series B Working Capital Bonds	94,050,000	1,050,000	4,811,163	5,861,163
2012 Series Working Capital Bonds	137,315,000	1,100,000	6,808,750	7,908,750
2013 Series A	13,675,000	2,460,000	645,575	3,105,575
2013 Series B	35,010,000	6,335,000	1,592,125	7,927,125
2009 Subordinated Series A (Cruzan Project) Bonds	32,530,000	865,000	1,925,850	2,790,850
2009 Subordinated Series A (Diageo Project) Bonds	215,380,000	6,405,000	14,216,134	20,621,134
Total Internal Revenue Matching Fund	1,004,910,000	55,435,000	52,889,122	108,324,122
GENERAL FUND	OUTSTANDING AS OF 4/30/2020	PRINCIPAL	INTEREST	TOTAL
2006 Series A Gross Receipts Bonds	186,130,000	15,865,000	8,667,238	24,532,238
2009, 2011, 2012, 2019 Series - (Island Crossing Tax Increment)	11,780,547	492,215	792,055	1,284,270
2012a Series Working Capital Loan Note	120,540,000	800,000	5,977,300	6,777,300
2012b Series Broadband	19,975,000	2,065,000	994,481	3,059,481
2012c Series Gross Receipts Bonds (Capital Projects)	24,845,000	1,770,000	1,198,000	2,968,000
2014a Series (Working Capital)	41,435,000	1,900,000	2,024,250	3,924,250
2014b Series (IRS Settlement Loan)	2,833,333	2,000,000	54,207	2,054,207
2014c Series (Capital Projects & Refunding)	220,960,000	6,065,000	10,837,400	16,902,400
2014d Series (Broadband)	4,820,000	225,000	283,815	508,815
2016a Series (First Responders)	3,211,395	2,053,013	70,675	2,123,688
2018A SERIES Community Disaster Loans (CDL) Below:				
2018A Government of the US Virgin Islands (CDL)	145,000,000	-	-	
2018A Gov. Juan F. Luis Hospital & Medical Center (CDL)	42,000,000	-	-	
2018A Gov. Roy Lester Schneider Hospital & Medical Center (CDL)	19,295,675	-	-	
Total General Fund	842,825,950	33,235,228	30,899,421	64,134,649
GRAND TOTAL PRINCIPAL AND INTEREST	1,847,735,950	88,670,228	83,788,543	172,458,771

*Paid from Cover Over Received | **FEMA approved the deferral of FY 2021 (CDL) debt service payments. | Source: Mr. Keith Turi, Assistant Administrator Recovery Directorate, FEMA The next (CDL) payment(s) are due on October 1, 2021.

General Obligation Debt (Gross Receipt Taxes)

- Proceeds from the <u>Series 2006A Gross Receipts Tax Bond</u> Issuance were used to refund a portion of the Authority Revenue Bonds, Series 1999A Bonds, pay the cost of a termination fee in connection with an outstanding swap option agreement, fund certain necessary public sector capital development projects of the Government of the Virgin Islands, fund the Debt Service Reserve Account in an amount necessary to meet the Debt Services Reserve Requirement, pay the premium in connection with the Series 2006 Bond Insurance Policy, fund a net payments reserve account for a new swap agreement and pay the costs of issuing the Series 2006 Bond. The repayment of this bond series is funded by the General Fund from Gross Receipts Taxes. The bonds were issued in October 2006 at a value of \$219,490,000. As of April 30, 2020, the outstanding principal balance was \$186,130,000.
- Proceeds from the <u>Series 2012A Gross Receipts Tax Bond</u> issuance were used to refund the outstanding Series 1999 Bonds, refund the Series 2010A Notes, pay the costs and expenses of issuing and delivering the Series 2012A Bonds and fund the Debt Service Reserve Account in the amount necessary to meet the Debt Service Reserve Requirement related to the Series 2012A Bonds. The repayment of this bond series is funded by the General Fund from Gross Receipts Taxes. The Bonds were issued in November 2012 at a value of \$197,065,000. As of April 30, 2020, the outstanding principal balance was \$120,540,000.
- Proceeds from the <u>Series 2012B Gross Receipts Tax Bond</u> issuance were used to refinance the Series 2011A Note, which initially financed the Broadband Project, pay the cost and expenses of issuing and delivering the Series 2012B Bonds and fund the Debt Service Reserve Account in an amount necessary to meet the Debt Service Reserve Requirement related to the Series 2012B Bonds. The Bonds were issued in November 2012 at a value of \$31,740,000. As of April 30, 2020, the principal balance was \$19,975,000.
- Proceeds from the <u>Series 2012C Gross Receipts Tax Bond</u> issuance were used to finance all or a portion of the costs of certain capital projects, fund capitalized interest on a portion of the Series 2012C Bonds and pay the costs and expenses of issuing and delivering the Series 2012C Bonds. The Bonds were issued in December 2012 at a value of \$35,115,000. As of April 30, 2020, the principal balance was \$24,845,000.
- Proceeds of the <u>Series 2014A Gross Receipts Taxes Revenue Bonds</u> were issued to finance operating expenses of the Government, to fund the amount necessary to meet the Debt Service Reserve Requirement for the Bonds, and to pay certain costs of issuing the Bonds. The Bonds were issued on September 5, 2014 in the principal amount of \$49,640,000. As of April 30, 2020, the outstanding principal balance was \$41,435,000.
- Proceeds of the <u>Series 2014B Subordinate Lien Revenue Note</u> (Gross Receipts Tax Loan Note IRS Settlement Financing) were issued to finance the costs of an IRS settlement and to pay costs of issuing the note. The Bonds were issued on September 11, 2014 in the principal amount of \$14,000,000. As of April 30, 2020, the outstanding principal balance was \$2,833,333.
- Proceeds of the <u>Series 2014C Gross Receipts Taxes Revenue Bonds</u> were used to refund the Authority's outstanding Revenue Bonds (Virgin Islands Gross Receipts Taxes Loan Note), Series 2003A, to finance all or a portion of the costs of certain capital projects, including the Paul E. Joseph Stadium Project and certain projects at the Governor Juan F. Luis Hospital & Medical Center and Schneider Regional Medical Center, and pay the costs of issuance related to the Series 2014C Bonds. The Bonds were issued on November 14, 2014 in the principal amount of \$247,050,000. As of April 30, 2020, the outstanding principal balance was \$220,960,000.
- Proceeds of the <u>Series 2014D Gross Receipts Taxes Revenue Bonds</u> were used to finance certain costs associated with the Broadband Expansion Program, finance the amount necessary to meet the Debt Service Reserve Requirement upon the issuance of the Series 2014D Bonds, and pay the costs of issuance related to the Series 2014D Bonds. The Bonds were issued on December 3, 2014 in the principal amount of \$5,765,000. As of April 30, 2020, the outstanding principal balance was \$4,820,000.
- Proceeds from the <u>Series 2016A Subordinate Lien Revenue Note, (Gross Receipts Tax Loan Note Line of Credit)</u> were used to provide \$10,000,000 of financing for the Emergency First Responder Project. The financing was completed in the first quarter of Fiscal Year 2017, with two initial drawdowns totaling \$2,470,620. A third drawdown of \$4,100,000 was completed in the third quarter of Fiscal Year 2017. The fourth and fifth drawdowns totaling \$2,915,000 were completed in the fourth quarter of Fiscal Year 2017. As of April 30, 2020, the principal balance was \$3,211,395.
- Proceeds from the <u>Series 2018A Federal Emergency Management Agency Community Disaster Loan Note</u> were used to provide a loan to the Government of the US Virgin Islands, the Government of the US Virgin Islands and Juan F. Luis Hospital and Medical Center and the Government of the US Virgin Islands and the Roy Lester

ANNUAL BUDGET PROCESS | SCHEDULE OF PRINCIPAL LONG-TERM DEBT

Schneider Hospital and Community Health Center.

- The Government of the US Virgin Islands (GUSVI) loan proceeds were used to support actual, immediate cash needs as necessary to maintain essential operations of the GVI and its component units, including but not limited to the Virgin Islands Waste Management Authority, in the wake of Hurricanes Irma and Maria. To date the GUSVI has drawn down its funds in full of \$145,000,000.
- The Juan F. Luis Hospital and Medical Center (JFLHMC) loan proceeds were used to support actual, immediate cash needs as necessary to maintain essential operation of the JFLHMC in the wake of Hurricanes Irma and Maria. To date the JFLHMC has drawn down its funds in full of \$42,000,000. As of April 1, 2019, the principal balance was \$42,000,000.
- The Roy Lester Schneider Hospital and Medical Center (RLSHMC) loan proceeds were used to support actual, immediate cash needs as necessary to maintain essential operation of the RLSHMC in the wake of Hurricanes Irma and Maria. To date the RLSHMC has drawn \$19,295,675.11 of the approved \$28,000,000. As of April 1, 2019, the principal balance was \$19,295,675.11.

Revenue Obligation Debt (Matching Fund)

- Proceeds from the <u>Series 2009A-C Revenue and Refunding Bond Issuance (Virgin Islands Matching Fund Loan Notes)</u> were used to make a loan to the Government of the Virgin Islands which will provide a grant to Diageo USVI Inc. to finance the costs of the acquisition, design, development, construction and equipping of a rum production and maturation warehouse facility to be located on St. Croix, pay capitalized interest on the Series 2009A Bonds, fund the Series 2009A Debt Service Reserve Account in an amount necessary to meet the Debt Service Reserve Requirement for the Series 2009A Bonds and pay the costs of issuing the Series 2009A Bonds. The repayment of this bond series is funded by the Internal Revenue Matching Funds from Excise Taxes collected on United States Virgin Islands Rum sold within the United States market of rum produced by Diageo USVI, Inc. The Bonds were issued in June 2009 at a value of \$250,000,000. As of April 30, 2020, the outstanding principal balance was \$218,380,000.
- Proceeds from the <u>Series 2010A&B Working Capital Revenue Bond issuance (Virgin Islands Matching Fund Loan Note)</u> were used to make a loan to the Government of the Virgin Islands which will provide a grant to Cruzan VIRIL, Ltd. to finance the costs of the development, acquisition, construction and installation of a wastewater treatment facility and to fund certain preliminary costs of the alteration, upgrade, expansion and renovation of the Cruzan distillery, fund the Series 2009A Senior Lien Debt Service Reserve Subaccount in an amount necessary to meet the Series 2009A Debt Service Reserve Requirement and pay the costs of issuing the Series 2009A Bonds. The repayment of this bond series is funded by the Internal Revenue Matching Fund from Excise Taxes collected on United States Virgin Islands Rum sold within the United States market of rum produced by Cruzan VIRIL, Ltd. The Bonds were issued in December 2009 in the principal amount of \$39,190,000. As of April 30, 2020, the outstanding principal balance was \$32,530,000.
- Proceeds from the <u>Series 2012A Matching Fund Revenue Bonds</u> issuance were used to provide Working Capital to finance certain operating expenses and other obligations of the Government, fund the Series 2012A Senior Lien Debt Service Reserve Subaccount in an amount necessary to meet the Series 2012A Debt Service Reserve Requirement, and pay the cost of issuing the Series 2012A Bonds. The repayment of this bond series is funded by the Internal Revenue Matching Fund from Excise Taxes collected on United States Virgin Islands rum sold within the United Sates market. The Bonds were issued in September 2012 at a value of \$142,640,000. As of April 1, 2019, the outstanding principal balance was \$138,315,000.
 - Proceeds of the Series 2013A Matching Fund Revenue Bonds issuance were used to provide Working Capital to finance certain operating expenses and other obligations of the Government, fund the Series 2012A Senior Lien Debt Service Reserve Subaccount in an amount necessary to meet the Series 2012A Debt Service Reserve Requirement, and pay the cost of issuing the Series 2012A Bonds. The repayment of this bond series is funded by the Internal Revenue Matching Fund from Excise Taxes collected on United States Virgin Islands rum sold within the United Sates market. The Bonds were issued in September 2012 at a value of \$142,640,000. As of April 30, 2020, the outstanding principal balance was \$137,315,000.

Proceeds of the <u>Series 2013B Matching Fund Revenue Bonds</u> Issuance were used to refund portions of the Authority's outstanding Series 2004A, Bonds, to pay the costs and expenses of issuing and delivering the Series 2013B Bonds and to fund the amount necessary to meet the Series 2013B Senior Lien Debt Service Reserve Requirement for the Series 2013B Bonds. The repayment of this bond series is funded by the Internal Revenue Matching Fund from Excise Taxes collected on United States Virgin Islands Rum sold within the United States market. The Bonds were issued in September 2013 at a value of \$51,365,000. As of April 1, 2019, the outstanding principal balance was \$41,045,000.

Revenue Obligation Debt (Matching Fund – Rum Producers)

- Proceeds from the <u>Series 2009A Subordinated Revenue Bond Issuance (Virgin Islands Matching Fund Loan Note Diageo Project)</u> were used to make a loan to the Government of the Virgin Islands which will provide a grant to Diageo USVI Inc. to finance the costs of the acquisition, design, development, construction and equipping of a rum production and maturation warehouse facility to be located on St. Croix, pay capitalized interest on the Series 2009A Bonds, fund the Series 2009A Debt Service Reserve Account in an amount necessary to meet the Debt Service Reserve Requirement for the Series 2009A Bonds and pay the costs of issuing the Series 2009A Bonds. The repayment of this bond series is funded by the Internal Revenue Matching Funds from Excise Taxes collected on United States Virgin Islands Rum sold within the United States market of rum produced by Diageo USVI, Inc. The Bonds were issued in June 2009 at a value of \$250,000,000. As of April 1, 2019, the outstanding principal balance was \$221,370,000.
- Proceeds from the <u>Series 2009A Subordinated Revenue Bond Issuance (Virgin Islands Matching Fund Loan Note Cruzan Project)</u> were used to make a loan to the Government of the Virgin Islands which will provide a grant to Cruzan VIRIL, Ltd. to finance the costs of the development, acquisition, construction and installation of a wastewater treatment facility and to fund certain preliminary costs of the alteration, upgrade, expansion and renovation of the Cruzan distillery, fund the Series 2009A Senior Lien Debt Service Reserve Subaccount in an amount necessary to meet the Series 2009A Debt Service Reserve Requirement and pay the costs of issuing the Series 2009A Bonds. The repayment of this bond series is funded by the Internal Revenue Matching Fund from Excise Taxes collected on United States Virgin Islands Rum sold within the United States market of rum produced by Cruzan VIRIL, Ltd. The Bonds were issued in December 2009 in the principal amount of \$39,190,000. As of April 1, 2019, the outstanding principal balance was \$33,350,000.

Federal Highway Grant Anticipation Revenue Debt (GARVEE)

Proceeds from the Series 2015 Grant Anticipation Revenue Bonds (Federal Highway Grant Anticipation Revenue Loan Note) were used to (i) finance all or a portion of the costs of certain capital projects, including the Veteran's Drive Phase I Project on the island of St. Thomas and the following projects on the island of St. Croix: Melvin Evans Highway-Route 66, Mahogany Road-Route 76, Hams Bluff Road-Route 63, Spring Gut Road Phase I & II, St. Croix Estate Welcome to the South Shore Road-Route 85, Sion Valley Road from Rattan Road through Peter's Rest to the intersection at Blue Mountain Water, Rattan Road Route 74, Prince Street, Queen Frederiksted-Route(s) 7029, 7027, 7025, 7023 & 702 and Improvements to Christiansted Roads-Route(s) 754, 75E, 75W; (ii) fund the amount necessary to meet the Debt Service Reserve Requirement for the Bonds; and (iii) pay the costs of issuance of the Series 2015 Bonds. The repayment of this bond series is funded by the Federal Highway Grant Revenues. The Bonds were issued in December 2015 at a value of \$89,880,000. As of April 1, 2019, the outstanding principal balance was \$78,610,000.



Adult Education Fund

The Adult Education Fund was created pursuant to Title 17, Chapter 21, Section 242, Virgin Islands Code (VIC). All tuition fees paid by students attending evening classes shall be deposited in the Adult Education Fund, Monies shall be disbursed of Finance the Commissioner exclusively for the use of the adult established education program, authorized by the Commissioner of Education.

Adult Education Fund 320000/6026	Actual FY 2018	Actual FY 2019	Budgeted FY 2020as of 3/31/2020
Beginning Balance	134,678.74	121,983.92	115,058.28
Revenues	11,497.50	4,943.75	15,500.00
	146,176.24	126,927.67	130,558.28
Obligations	(24,192.32)	(11,869.39)	(6,380.00)
Ending Balance	\$121,983.92	\$115,058.28	\$124,178.28
Budgeted Balance- Unobligated Budget			(714.00)
Requisitions in Process			-
Payment in Process			-
Encumbrances			(12,763.34)
	AVAILABLE	FOR BUDGET	\$110,700.94

Agriculture Revolving Fund

The Agriculture Revolving Fund was created pursuant to Title 33, Chapter 111, Section 3018, VIC. The fund shall consist of all revenues derived from the sale of agricultural products, livestock feeds, fruit trees, ornamentals, animals, water, and the rental of agricultural equipment, and all revenue from the rental or lease of government-owned lands for farming. All monies pertaining to the fund shall be

Agriculture Revolving Fund 6024	Actual FY 2018	Actual FY 2019	Budgeted FY 2020 as of 3/31/2020
Beginning Balance	512,867.97	238,013.41	241,257.76
Revenues	237,757.45	317,992.35	158,769.88
	750,625.42	556,005.76	400,027.64
Obligations	(512,612.01)	(314,748.00)	(89,954.14)
Close year Adj.	-	-	-
Ending Balance	\$238,013.41	\$241,257.76	\$310,073.50
Budgeted Balance- Unobligated Budget			(31,653.84)
Requisitions in Process			-
Payment in Process			-
Encumbrances			(68,514.41)
	AVA	LABLE FOR BUDGE	T \$209,905.25

disbursed by the Commissioner of Finance, exclusively for the expenditure of the Department of Agriculture for the purchase of seeds, fertilizers, insecticides, fungicides, other agricultural and farm equipment, and the production and encouragement of temporary agricultural workers for planting and reaping.

Anti-Litter and Beautification Fund

The Anti-litter and Beautification Fund were created pursuant to Title 33, Chapter 3, Section 42, VIC. It consists of advance disposal fees required to be credited to the fund, and other amounts appropriated thereto from time to time by the Legislature. No money in the fund shall be available for expenditure except as appropriated annually by the Legislature and disbursed by the Commissioner of

Anti-Litter & Beautification Fund 468 - 2042 - 2043	Actual FY 2018	Actual FY 2019	Budgeted FY 2020 as of 3/31/2020
Beginning Balance	10,150,990.75	16,066,464.67	13,197,690.02
Revenues	9,238,491.37	3,077,923.35	250.00
	19,389,482.12	19,144,388.02	13,197,940.02
Obligations	(3,323,017.45)	(5,946,698.00)	(3,311,908.00)
Close year Adj.	-	-	-
Ending Balance	\$16,066,464.67	\$13,197,690.02	\$9,886,032.02
Budgeted Balance- Unobligated Budget			(5,731,884.64)
Requisitions in Process			-
Payment in Process			-
Encumbrances			(121,280.00)
	AVA	AILABLE FOR BUDGE	T \$4,032,867.38

Finance for the following purposes: establishment of recycling programs and redemption centers; reimbursement of redemption centers, established under Title 19, Section 1557a, for sums paid in exchange for materials turned in for recycling, in an amount to be determined by the Anti-litter and Beautification Commission; roadside cleanup and beautification; removal and disposal of abandoned vehicles; increased enforcement of anti-litter laws; anti-litter educational campaigns; administration and expenses in an amount not to exceed thirteen percent of the deposits to the fund in any fiscal year; and such other purposes or activities of the Anti-litter and Beautification Commissions

as are consistent with the purposes of Title 19, Chapter 56, VIC. Act No. 6638 transferred the administration of the fund to the direction of the Waste Management Authority.

Athletic Fund

All monies collected by the Department of Education, as fees, rentals, gifts or otherwise under the provisions of chapter 1 of Title 32, relating to parks and recreation generally, shall be covered into the Treasury of the Virgin Islands in a special revolving fund to be designated the "Athletic Fund".

Athletic Fund - 518000/2184	Actual FY 2018	Actual FY 2019	Budgeted FY 2020 as of 3/31/2020
Beginning Balance	239,351.78	273,739.78	341,450.09
Revenues	34,388.00	85,760.00	11,320.00
	273,739.78	359,499.78	352,770.09
Obligations	-	(18,049.69)	-
Adjustment	-	-	-
Ending Balance	\$273,739.78	\$341,450.09	\$352,770.09
Budgeted Balance-Unobligated Budge			-
Encumbrances			-
Payment in Process			-
Requisitions			-
	AVAIL	ABLE FOR BUDGET	\$352,770.09

Bonds Proceeds

Pursuant to the authority of the Government of the Virgin Islands under section 8(b)(i) of the Revised Organic Act of the Virgin Islands, as amended, the Corporation is hereby granted the power to issue and sell bonds from time to time and have outstanding at any one time,

Bonds Proceeds Fund 252/3008-3009	Actual FY 2018	Actual FY 2019	Budgeted FY 2020 as of 3/31/2020
Beginning Balance	(24,546,704.03)	(24,546,704.03)	(24,546,704.03)
Revenues	-	-	-
	(24,546,704.03)	(24,546,704.03)	(24,546,704.03)
Obligations	-	-	-
Adjustment	-	-	
Ending Balance	\$(24,546,704.03)	\$(24,546,704.03)	\$(24,546,704.03)
Budgeted Balance-Unobligated Budge			
Encumbrances			
	AVAII	ABLE FOR BUDGET	\$(24,546,704.03)

exclusive of bonds issued solely for the purpose of exchanging or refunding the same in return for the cancellation of bonds either issued by the Corporation or assumed by it, bonds not in excess of five million (\$5,000,000) dollars, in aggregate principal amount; provided, however, that refunding of the issue, solely for the purpose of applying the proceeds thereof to the payment for, or purchase of, bonds issued by the Corporation or assumed by it, shall not be included in computing any such limitation.

Payment of the bonds of the Corporation may be secured by a pledge, lien or mortgage on all or any part of its properties, contracts, fees, revenues, other income or bond proceeds to which the rights of the Corporation then exist or may thereafter come into existence or by pledge of or lien on any loan, grant, or contribution, or parts thereof from any Federal agency, the Government of the Virgin Islands, or any other source. It is the intention hereof that any such pledge, lien or mortgage of revenues or other monies or profits, or of a revenue-producing contract or contracts made by the Corporation shall be valid and binding from the time when the pledge, lien or mortgage is made; that the revenues, or properties, or other monies or proceeds of any contract or contracts so pledged and thereafter received by the Corporation shall immediately be subject to the lien of such pledge, lien or mortgage without any physical delivery thereof or further act; and that the lien of any such pledge, lien or mortgage shall be valid and binding as against all parties having claims of any kind in tort, contract or otherwise against the Corporation irrespective of whether such parties have notice thereof. Neither the resolution nor any other instrument by which a pledge, lien or mortgage is created need be recorded.

Bureau of Motor Vehicles Fund

The Bureau of Motor Vehicles Fund was created pursuant to Act No. 6761, Section 232. The fund shall consist of all monies received as fees collected by the Bureau of Motor Vehicles under the provisions of Title 20, Chapter 39 of VIC, and any sums appropriated by the Legislature. Upon the certification of the Director of the Bureau of the Motor Vehicles, the Commissioner

Bureau of Motor Vehicles Fund - 2094	Actual FY 2018	Actual FY 2019	Budgeted FY 2020 as of 3/31/2020
Beginning Balance	437,114.07	591,681.30	815,449.30
Revenues	1,000,000.00		-
		1,000,000.00	
	1,437,114.07	,591,681.30	815,449.30
Obligations	(845,432.77)	(776,232.00)	(328,630.74)
Adjustment	-	-	-
Ending Balance	\$591,681.30	\$815,449.30	\$486,818.56
Budgeted Balance-Unobligated Budget			(171,396.29)
Encumbrances			-
Payment in Process			-
Requisitions			-
	AVAIL	ABLE FOR BUDGE	T \$315,422.27

of Finance shall disburse the greater of ten percent of the fund or one million dollars for the purchasing of supplies, equipment, and personnel services, along with the operating expenses of the Bureau of Motor Vehicles.

Business and Commercial Property Revolving Fund

The Business and Commercial Property Revolving Fund was created pursuant to Title 31, Chapter 21, Section 202, VIC, as a separate and distinct fund within the Treasury of the Virgin Islands. Its source of revenue is rentals and other income derived from the properties managed by Department of Property Procurement. There is appropriated annually from the **Business** and

Business & Commercial Property	Actual FY	Actual FY	Budgeted FY 2020
Revolving Fund - 6028	2018	2019	as of 3/31/2020
Beginning Balance	4,441,416.13	7,318,165.74	7,148,701.98
Revenues	5,206,834.74	3,509,041.59	1,453,162.86
	9,648,250.87	10,827,207.33	8,601,864.84
Obligations	(2,336,147.62)	(3,678,343.53)	(2,548,250.52)
Adjustment	6,062.49	(161.82)	-
Ending Balance	\$7,318,165.74	\$7,148,701.98	\$6,053,614.32
Budgeted Balance-Unobligated Budget			(1,058,831.85)
Encumbrances			(358,841.88)
Payments in process			(7,659.67)
Encumbrances			-
	AV	AILABLE FOR BUDGET	\$4,628,280.92

Commercial Properties Revolving Fund, funds that are necessary for the management of properties, services, materials, and other costs connected with such properties.

Caribbean Basin Initiative Fund

The Caribbean Basin Initiative Fund was created pursuant to 26 USC (Public Law 98-67). Its source of revenue is the total excise tax revenue, collected by the U.S. Excise Tax Division on all non-US rum imported into the United States, which is annually rebated to the United States Virgin Islands. This funding is appropriated

Caribbean Basin Initiative Fund - 3014/3015	Actual FY 2018	Actual FY 2019	Budgeted FY 2020 as of 3/31/2020
Beginning Balance	190,308.42	190,308.42	(409,691.58)
Revenues	8,708,054.21	8,216,428.22	3,202,966.61
	8,898,362.63	8,406,736.64	2,793,275.03
Obligations	,708,054.21)	(8,216,428.22)	-
End of Year Adjustment	-	(600,000.00)	-
Ending Balance	\$190,308.42	\$(409,691.58)	\$2,793,275.03
Budgeted Balance-Unobligated Budget			(2,578,823.40)
Encumbrances			-
Requisition			-
Payment in process			-
	AVAIL	ABLE FOR BUDGET	\$214,451.63

by the Legislature as a contribution to the General Fund.

Casino Control Revenue Fund

The Casino Control Revenue Fund was created and established in the Department of Finance pursuant to Title 32 section 515 and 516(a) (1) VIC. Monies in this fund shall be appropriated exclusively for the following purposes: 15% to hospitals and health; 18% to education; 20% to the Department of

Casino Control Revolving Fund - 529000-2092	Actual FY 2018	Actual FY 2019	Budgeted FY 2020 as of 3/31/2020
Beginning Balance	369,981.50	524,956.52	511,807.29
Revenues	1,193,883.32	1,959,085.08	1,014,692.53
	1,563,864.82	2,484,041.60	1,526,499.82
Obligations	(1,038,908.30)	(1,972,234.31)	(873,323.56)
Adjustment	-	-	
Ending Balance	\$524,956.52	\$511,807.29	\$653,176.26
Budgeted Balance-Unobligated Budget			-
Encumbrances			-
	AVAI	LABLE FOR BUDGET	\$653,176,26

Sports, Parks and Recreation; 10% to the Department of Agriculture; 5% to tourism and casino promotion; 8% to the Union Arbitration Award and Government Employees Increment Fund; 1% to VI Bureau of Internal Revenue; 5% to the University of the Virgin Islands; 10% to the Casino Control Commission; 5% to Public Safety; 1% for Gambling Addiction and Education Programs; and 2% for the reconstruction and rehabilitation of two historic district towns in St. Croix.

Central Motor Pool Fund

The Central Motor Pool Fund was created pursuant to Title 33, Chapter 111, Section 3044, VIC for the acquisition, identification, operation, maintenance, storage, supervision, control, regulation of all the territorial governmentowned motor vehicles. It consists of all sums appropriated by the Legislature and from the proceeds of all sales of

Central Motor Pool Fund 356000/6052	Actual FY 2018	Actual FY 2019	Budgeted FY 2020 as of 3/31/2020
Beginning Balance	946,888.90	1,396,927.23	980,291.31
Revenues	1,140,077.26	1,051,789.03	267,025.53
	2,086,966.16	2,448,716.26	1,247,316.84
Obligations	(690,038.93)	(1,468,424.95)	(223,781.32)
Adjustments	-	-	-
Ending Balance	\$1,396,927.23	\$980,291.31	\$1,023,535.52
Budgeted Balance-Unobligated Budget			(97,816.02)
Requisition in progress			-
Payment in process			-
Encumbrances			(163,321.72)
	AVA	ILABLE FOR BUDGE	T \$762,397.78

government-owned motor vehicles. The Fund shall be disbursed by the Commissioner of Finance at the direction of the Commissioner of Property and Procurement.

Central Warehousing and Inventory Fund

The Central Warehousing and Inventory Fund was created pursuant to Title 3, Chapter 13, Section 220, VIC. The Director of the Office of Management and Budget is authorized to transfer to the Department of Property and Procurement, in whole or in part, the amount appropriated for materials, equipment or supplies in any fiscal year for any department or agency of the executive

Central Warehouse Revolving Fund - 351000/6046	Actual FY 2018	Actual FY 2019	Budgeted FY 2020 as of 3/31/2020
Beginning Balance	985,560.00	933,455.08	1,119,232.55
Revenues	623,354.33	1,162,781.73	314,907.33
	1,608,914.33	2,096,236.81	1,434,139.88
Obligations	(669,396.76)	(977,004.26)	(235,251.71)
Adjustments	(6,062.49)	-	-
Ending Balance	\$933,455.08	\$1,119,232.55	\$1,198,888.17
Budgeted Balance-Unobligated Budget			(332,024.27)
Requisitions in process			-
Payment in process			-
Encumbrances			(173,484.40)
	AVAIL	ABLE FOR BUDGET	\$693,379.50

branch or any board or commission. The transfer shall be for the purpose of procurement of materials, supplies, equipment, parts, and other operating tools for all departments, agencies, boards, and commissions of the Government of the Virgin Islands. The purpose of the fund shall be to facilitate prompt payment of bulk purchases where such prompt payment will result in a discount of the purchase price. The Commissioner of Property and Procurement shall ensure a steady supply of materials, supplies, equipment, parts, and other operating tools of each department, agency, board, and commission within each fiscal year.

Consumer Protection Fund

The Consumer Protection Fund was created pursuant to Title 33 Chapter 111, Section 3062 VIC to protect the public from fraud, confusion, deception, misrepresentation, and other fraudulent practices within the marketplace. It consists of all sums appropriated by the Legislature and all fines and penalties imposed by courts and the Commissioner

Consumer Protection Fund -	Actual FY	Actual FY	Budgeted FY 2020
37000/6062	2018	2019	as of 3/31/2020
Beginning Balance	708,256.92	599,945.25	641,481.40
Revenues	388,949.80	603,317.29	238,247.14
	1,097,206.72	1,203,262.54	879,728.54
Obligations	(497,261.47)	(561,781.14)	(324,078.44)
	-	-	-
Ending Balance	\$599,945.25	\$641,481.40	\$555,650.10
Budgeted Balance-Unobligated Budget			(275,132.17)
Payments in process			(61,131.89)
Requisitions in process			-
Encumbrances			-
	AVAILABLE	FOR BUDGET	\$219,386.04

of Licensing and Consumer Affairs for violations of the Consumer Protection Laws of Title 12A, VIC. Monies shall be disbursed by the Commissioner of Finance, upon the authorization of the Commissioner of the Department of Licensing and Consumer Affairs.

Corporation Division Revolving Fund

The Corporation Division Revolving Fund was created pursuant to Title 33, Chapter 111, Section 3085, VIC. The fund shall consist of ten percent of the total monies collected by the Division of Corporation of the Office of the Lieutenant Governor, including ten percent of all fines, penalties, and such sums appropriated by the

Corporate Division Revolving Fund 508100/2076	Actual FY 2018	Actual FY 2019	Budgeted FY 2020 as of 3/31/2020
Beginning Balance	1,062,977.73	1,158,162.18	1,327,380.19
Revenues	379,530.07	465,075.85	-
	1,442,507.80	1,623,238.03	1,327,380.19
Obligations	(284,345.62)	(295,857.84)	(1,859.12)
Ending Balance	\$1,158,162.18	\$1,327,380.19	\$1,325,521.07
Budgeted Balance-Unobligated Budget			(394,301.35)
payment in process			-
Encumbrances			(727.93)
	AVAIL	ABLE FOR BUDGET	\$930,491.79

Legislature, all of which shall remain available until expended. Monies shall be disbursed from the fund by the Commissioner of Finance, upon the authorization and direction of the Lieutenant Governor, for the purpose of purchasing and maintaining microfilm and data processing equipment, and the purchase of related supplies and equipment, for staffing and other necessary equipment and services.

Crime Prevention/Prosecution Fund

The Crime Prevention/Prosecution Fund was created pursuant to Title 33, Chapter 111, Section 3051, VIC for the purpose of discharging the Department of Justice's responsibility for criminal law enforcement and prosecution, and for extradition of fugitives to and from other jurisdictions. It consists of sums appropriated by the Legislature, all fines imposed by courts for violations of Title 14 of the VIC, sums

Crime Prevention Prosecution Fund - 575000/2172/2173	Actual FY 2018	Actual FY 2019	Budgeted FY 2020 as of 93/31/2020
Beginning Balance	1,180,740.94	985,206.49	1,001,854.91
Revenues	54,441.00	49,825.00	18,222.25
	1,235,181.94	1,035,031.49	1,020,077.16
Obligations	(249,975.45)	(33,176.58)	-
Ending Balance	985,206.49	1,001,854.91	1,020,077.16
Budgeted Balance-Unobligated Budget			-
Encumbrances			(227.20)
Payment in Process			-
Requisitions			-
	AVAILA	BLE FOR BUDGET	\$1,019,849.96

collected from forfeited bail, proceeds from public sale of confiscated property and sale of donated properties, and grants and contributions specifically for the purposes of this Fund. Monies shall be disbursed by the Commissioner of Finance upon the authorization of the Attorney General.

Crisis Intervention Fund

The Crisis Intervention Fund was created pursuant to Title 33, Chapter 111, Section 3091. It consists of monies appropriated and deposited into the Crisis Intervention Fund each year from the Caribbean Basin-Initiative Fund and the Internal Revenue Matching Fund, as authorized by law and, other sums appropriated by the Legislature. Monies shall be disbursed from the fund by the Commissioner of

Crisis Intervention Fund - 2116 - 2117	Actual FY 2018	Actual FY 2019	Budgeted FY 2020 as of 3/31/2020
Beginning Balance	1,947,687.31	2,672,664.92	2,235,938.03
Revenues	1,000,000.00	1,000,000.00	1,000,000.00
	2,947,687.31	3,672,664.92	3,235,938.03
Obligations	(275,022.39)	(1,436,726.89)	(15,955.00)
EOY Adjustment	-	-	-
Ending Balance	\$2,672,664.92	\$2,235,938.03	\$3,219,983.03
Budgeted Balance-Unobligated Budget			(1,133,368.73)
Encumbrances			-
Payment in Process			-
Requisitions			-
	AVAI	LABLE FOR BUDGET	\$1,611,697.65

Finance, upon the authorization of the Commissioner of the Department of Human Services, for the purpose of funding programs relating to family and youth crisis intervention services and disbursement of grants to authorized youth organizations as provided by law. However, no more than twenty percent of the monies disbursed from the Crisis Intervention Fund shall be used for personnel services.

Data Processing Revolving Fund

The Data Processing Revolving Fund was created pursuant to Title 33, Chapter 111, Section 3016, VIC. It consists of all monies paid or otherwise made available to the Government of the Virgin Islands for the development of Data Processing Systems, or in payment for data processing services provided to agencies and departments or instrumentalities. The Fund shall be disbursed by the Commissioner of Finance

Data Processing Revolving Fund -	Actual FY	Actual FY	Budgeted FY 2020
355/6050	2018	2019	as of 3/31/2020
Beginning Balance	255,298.08	141,546.85	75,711.51
Revenues	102,636.20	87,460.20	19,123.20
-	357,934.28	229,007.05	94,834.71
Obligations	(216,671.83)	(153,295.54)	(41,276.30)
Adjustments	284.40	-	-
Ending Balance	\$141,546.85	\$75,711.51	\$53,558.41
Budgeted Balance-Unobligated Budget			-
Requisitions in Process			-
Encumbrances			(694.90)
	AVAIL	ABLE FOR BUDGET	\$52,863.51

exclusively for the expenditure of the Department of Finance for any supplies and equipment, contractual services, and other necessary services as may be incidental thereto, for the operation and maintenance of Data Processing Services within the Department of Finance.

Emergency Services Fund

The Emergency Services Fund was created pursuant to Title 33, Chapter 111, Section 3099, VIC and amended by Act No. 6333, Section 29. It consists of all the proceeds from the emergency surcharges added to any telephone, electrical, sewage, or other utility bill or tax schedule; grants, donations, and gifts specifically for the use set forth of this fund; and all sums appropriated by the Legislature. Monies in

Emergency Services Special Fund	Actual FY	Actual FY	Budgeted FY 2020
- 2152	2018	2019	as of 3/31/2020
Beginning Balance	1,581,608.03	1,892,727.44	1,968,456.59
Revenues	1,596,451.11	1,227,464.26	418,768.68
	3,178,059.14	3,120,191.70	2,387,225.27
Obligations	(1,285,331.70)	(1,152,882.85)	(686,816.90)
Adjustment	-	1,147.74	-
Ending Balance	\$1,892,727.44	\$1,968,456.59	\$1,700,408.37
Budgeted Balance-Unobligated Budget			(419,728.80)
Encumbrances			(665,878.96)
Payment in Process			(120,588.51)
Requisitions			(8,158.97)
	AVAILAE	BLE FOR BUDGET	\$742,233.97

the Emergency Services Fund shall be expended by the Commissioner of Health, the Director of VITEMA, or the Director of Fire Services for the purchase of equipment, professional services, or supplies necessary to provide, maintain, and improve the emergency medical services, fire services, or 911 emergency services and equipment.

Financial Services Fund

The Financial Services Fund was created pursuant to Act No. 6727, Section 15. The fund shall consist of all monies collected by the Division of Banking and Insurance of the Office of the Lieutenant Governor pursuant to Title 9, VIC, and such sums as appropriated by the Legislature, all of which remain available until expended. Monies

Financial Services Fund 564/2102/2103	Actual FY 2018	Actual FY 2019	Budgeted FY 2020 as of 3/31/2020
Beginning Balance	3,515,855.09	3,370,787.18	5,301,474.91
Revenues	4,572,400.00	5,099,525.00	3,802,100.00
	8,088,255.09	8,470,312.18	9,103,574.91
Obligations	(4,717,467.91)	(3,168,837.27)	(1,718,366.58)
Adjustment	-	-	-
Ending Balance	\$3,370,787.18	\$5,301,474.91	\$7,385,208.33
Budgeted Balance-Unobligated Budget			(2,872,751.33)
Payment in Process			-
Requisitions in Process			-
Encumbrances			(599,859.97)
	AVAILAE	BLE FOR BUDGET	\$3,912,597.03

shall be disbursed from the fund by the Commissioner of Finance, upon authorization and direction of the Lieutenant Governor, for the purpose of providing staffing and services, purchasing and maintenance of equipment, and for such other utilization as may be determined by the Banking Board of the Virgin Islands.

Fish and Game Fund

The Fish and Game Fund was created pursuant to Title 12, Chapter 1 Section 81, VIC. It consists of all the proceeds from all hunting and firearms licenses, excise taxes on firearms, parts and ammunition, and all fines imposed

Fishery & Game Fund 416-2006/2007	Actual FY 2018	Actual FY 2019	Budgeted FY 2020as of 3/31/2020
Beginning Balance	(308,861.75)	(284,637.60)	(54,735.98)
Revenues	251,812.13	334,053.21	56,558.36
	(57,049.62)	49,415.61	1,822.38
Obligations	(208,003.83)	(103,580.04)	(60,434.94)
Adjustment	(19,584.15)	(571.55)	
Ending Balance	\$(284,637.60)	\$(54,735.98)	\$(58,612.56)
Budgeted Balance-Unobligated Budget			-
Encumbrances			-
	AVAILABL	E FOR BUDGET	\$(58.612.56)

by the courts for violations of the fish, game, or conservation laws. The Commissioner of Finance is directed to maintain and disburse funds upon the request of the Commissioner of Planning and Natural Resources, only for the purpose of wildlife restoration projects and in administering and enforcing fish, game, and conservation laws.

Fire Service Emergency Fund

The Fire Service Emergency Fund was created pursuant to Title 33, Chapter 111, Section 3032, VIC. The fund shall consist of all sums appropriated thereto from time to time by the Legislature, all monies collected from inspections of buildings and premises, and all fees

Fire Services Emergency Fund 404/2158	Actual FY 2018	Actual FY 2019	Budgeted FY 2020 as of 3/31/2020
Beginning Balance	714,901.76	893,091.90	981,892.81
Revenues	528,005.16	612,477.27	353,031.25
	1,242,906.92	1,505,569.17	1,334,924.06
Obligations	(349,815.02)	(523,676.36)	(344,934.23)
End of Year Adjustment	-	-	-
Ending Balance	\$893,091.90	\$981,892.81	\$989,989.83
Budgeted Balance-Unobligated Budget			(141,607.99)
Encumbrances			(40,227.07)
Payments in Process			-
Requisitions			
	AVAILABL	E FOR BUDGET	\$808,154.77

and charges collected for fines and charges for permits, certified copies of reports, and other services provided by the Virgin Islands Fire Service. The monies in the fund shall be disbursed by the Commissioner of Finance, upon authorization by the Director of the Virgin Islands Fire Service, for payments of extraordinary expenses incurred in fighting fires and other emergencies involving the Virgin Islands Fire Service. The fund may also be utilized for the hiring of fire inspectors and for purchasing firefighting equipment and supplies.

Government Insurance Fund

The Government Insurance Fund was created pursuant to Title 24, Chapter 11, Section 265, VIC. It consists of all premiums received and paid into the fund by Virgin Islands employers, properties and securities acquired by the fund, and interest earned upon monies belonging to the fund. This fund shall be administered by the

Government Insurance Fund	Actual FY	Actual FY	Budgeted EV 2020 ee
		****	Budgeted FY 2020 as
301/6000-6001	2018	2019	of 3/31/2020
Beginning Balance	(36,557,666.13)	(40,701,876.55)	(35,029,102.16)
Revenues	7,304,182.98	7,894,904.14	6,146,079.88
	(29,253,483.15)	(32,806,972.41)	(28,883,022.28)
Obligations	(5,667,880.40)	(6,308,704.05)	(3,351,179.26)
Adjustment	(5,780,513.00)	(380,767.00)	-
Adjustment	-	4,467,341.30	-
Ending Balance	\$(40,701,876.55)	\$(35,029,102.16)	\$(32,234,201.54)
Budgeted Balance-Unobligated Budget			(930,869.62)
Encumbrances			(51,528.46)
Requisitions in Process			-
Payment in Process			-
		VAILABLE FOR BUDGE	T \$(33,216,599.62)

Commissioner of Finance and shall be used for the payment of lost wages sustained on account of injuries on the job, as well as medical expenses related thereto.

Health Revolving Fund

The Health Revolving Fund was created pursuant to Title 33, Chapter 111, Section 3017, VIC. It consists of all revenues derived from the Department of Health, medical fees which are authorized to be charged for dental and medical services, all payments by the

and all sums reimbursable to the Department of Health of the Virgin Islands from Federal Grants-in-Aid Programs, for costs of services rendered to all eligible patients receiving outpatient services from the Department. The Governor, upon the recommendation of the Director of the Office Management and Budget, and with the approval of the Legislature or the

Health Revolving Fund - 6018	Actual FY 2018	Actual FY 2019	Budgeted FY 2020 as of 3/31/2020
Beginning Balance	(90,941,741.56)	(90,941,777.44)	(90,949,119.76)
Revenues	-	-	-
	(90,941,741.56)	(90,941,777.44)	(90,949,119.76)
Obligations	(35.88)	(7,342.32)	-
Adjustment	-	-	
Ending Balance	\$(90,941,777.44)	\$(90,949,119.76)	\$(90,949,119.76)
Budgeted Balance-Unobligated Budget			-
Encumbrances			-
	AVAILA	BLE FOR BUDGET	\$(90,949,119.76)

Department of Human Services under its contract with the Department of Health covering medical care for the aged,

Health Revolving Fund - 6078/6079	Actual FY 2018	Actual FY 2019	Budgeted FY 2020 as of 3/31/2020
Beginning Balance	5,206,415.69	5,909,366.98	6,329,318.85
Revenues	2,123,983.85	2,421,883.00	895,882.39
	7,330,399.54	8,331,249.98	7,225,201.24
Obligations	(1,421,746.56)	(2,001,931.13)	(1,124,959.27)
Adjustment	714.00	-	-
Ending Balance	\$5,909,366.98	\$6,329,318.85	\$6,100,241.97
Budgeted Balance-Unobligated Budget			(569,534.07)
Payment in Process			-
Requisition in Process			-
Encumbrances			(325,803.28)
	AVAILABI	E FOR BUDGET	\$5,204,904.62

Finance Committee of the Legislature, if the Legislature is not in session, is hereby authorized to make transfers from the Health Revolving Fund to the General Fund.

Home for the Aged Revolving Fund

The Home for the Aged Revolving Fund was created pursuant to Title 34, Chapter 1, Section 18, VIC. The fund shall consist of all sums appropriated thereto from time to time by the Legislature, payments and contributions received from the

Home for the Aged	Actual FY	Actual FY	Budgeted FY 2020 as
Revolving Fund - 6064/6065	2018	2019	of 3/31/2020
Beginning Balance	846,099.64	853,138.88	614,885.72
Revenues	486,511.00	12,696.00	235,839.40
	1,332,610.64	865,834.88	850,725.12
Obligations	(416,328.82)	(250,949.16)	(232,984.75)
End of Year Adjustment	(63,142.94)	-	
Ending Balance	\$853,138.88	\$614,885.72	\$617,740.37
Budgeted Balance-Unobligated Budget			(2,460.93)
Requisitions in Process			-
Payment in Process			-
Encumbrances			-
	AVAILABL	E FOR BUDGET	\$615,279.44

residents of the homes or their relatives responsible by law for the residents support for the actual cost of maintaining residents at the homes, and any gifts or bequests. Monies shall be disbursed from the fund by the Commissioner of Finance, upon authorization from the Commissioner of Human Services, for the purposes of maintaining and operating the homes and may be utilized to purchase equipment. All monies in the fund shall remain available until expended.

Indirect Costs of Grants-in-Aid Fund

The Indirect Costs of Grants-in-Aid Fund was created pursuant to Title 33, Chapter 111, Section 3025, VIC. It consists of all eligible grants-in-aid payment of the allowable indirect cost of such grants. The Indirect Cost Fund shall be utilized for the purposes of improving federal grants administration and management in the Territory and increasing the Virgin Islands' participation in

Indirect Cost Fund New - 2096/2097/2098	Actual FY 2018	Actual FY 2019	Budgeted FY 2020 as of 3/31/2020
Beginning Balance	(7,967,111.47)	(7,789,256.49)	(4,438,026.64)
Revenues	5,008,834.07	7,522,565.61	1,745,552.43
	(2,958,277.40)	(266,690.88)	(2,692,474.21)
Obligations	(4,803,553.29)	(4,177,225.80)	(2,254,018.89)
Adjustment	(27,425.80)	5,890.04	-
Ending Balance	\$(7,789,256.49)	\$(4,438,026.64)	\$(4,946,493.10)
Budgeted Balance-Unobligated Budget			(855,746.63)
Payment in Process			-
Requisitions in Process			-
Encumbrances			(897,124.35)
	AVAIL	ABLE FOR BUDGET	\$(6,699,364.08)

Federal grant-in-aid programs, including but not limited to, grant, budget, and accounting assistance, grant proposal development, grant management training, special studies, and acquisition of equipment intended for the improvement of central administration, accounting, or reporting of Federal grant programs, and other purposes.

Funds deposited into the Indirect Cost Fund may be appropriated annually by the Legislature to support all operating expenses, including salaries, for the Office of the Federal Programs Coordinator, to support federal programs activities established within the various departments or agencies of the Government receiving Federal grants assistance, and for grant-in-aid matching purposes when other matching fund sources are not available pursuant to an office budget prepared by the Federal Programs Coordinator.

Interest Revenue Fund

The Interest Revenue Fund was created pursuant to Title 33, Chapter 111, Section 3026a, VIC, to provide the accounting mechanism for the collection and disbursement of unrestricted funds as they relate to interest earned. All revenues of

Interest Revenue Fund 474/2047	Actual FY 2018	Actual FY 2019	Budgeted FY 2020 as of 3/31/2020
Beginning Balance	(886,261.74)	(732,965.64)	(426,970.49)
Revenues	149,533.75	305,995.15	106,160.68
	(736,727.99)	(426,970.49)	(320,809.81)
Obligations	-	-	-
Adjustment	3,762.35	-	
Ending Balance	\$(732,965.64)	\$(426,970.49)	\$(320,809.81)
Budgeted Balance-Unobligated Budget			-
Encumbrances			-
	AVAILABLE FOR BUDGET		

the Government of the Virgin Islands derived from interest earned on deposits of governmental funds, except interest earned on funds which the government holds or administers as custodian or trustee, or any interest revenues which by law are paid into other special funds of the Treasury, are deposited into this fund.

Therefore, no funds are available for expenditure except as provided by the Legislature, that appropriates amounts as a contribution to the General Fund.

Internal Revenue Matching Fund

The Internal Revenue Matching Fund was created pursuant to Section 28 Revised Organic Act of 1954, which authorizes the receipt of revenues transferred and paid to the Government of the Virgin Islands as a result of excise taxes imposed by the U.S. Treasury

Internal Revenue Matching Fund 212/225 -3002/3003/3005/3006/3007	Actual FY 2018	Actual FY 2019	Budgeted FY 2020 as of 3/31/2020
Beginning Balance	13,050,617.85	10,050,617.85	21,538,039.11
Revenues	32,500,000.00	41,500,000.00	37,681,911.00
	45,550,617.85	51,550,617.85	59,219,950.11
Obligations	(33,500,000.00)	(44,500,000.00)	(38,681,911.00)
Adjustment	(2,000,000.00)	14,487,421.26	
Ending Balance	\$10,050,617.85	\$21,538,039.11	\$20,538,039.11
Budgeted Balance-Unobligated Budget			(3,614,798.80)
Encumbrances			-
	AVAI	LABLE FOR BUDGET	\$16,923,240.31

Department and collected during the fiscal year under the Internal Revenue Laws of the United States, on certain products produced in the United States Virgin Islands and exported to the United States. The current source of revenue is excise taxes collected by the United States Government on rum products produced in the Virgin Islands and exported to the United States. Amounts can be expended as may be determined by the Legislature, but subject to prior pledges to bondholders.

Junior Reserve Officers' Training Corps (JROTC) Fund

The JROTC Fund was established as a distinct fund within the Treasury of the Virgin Islands pursuant to Title 33, Chapter 111, Section 3078, VIC. The fund shall consist of all sums appropriated by the Legislature, all gifts, Requests, or contributions

Junior ROTC Fund - 527/2090	Actual FY 2018	Actual FY 2019	Budgeted FY 2020 as of 3/31/2020
Beginning Balance	668,713.01	514,784.71	393,673.08
Revenues	133,048.84	192,882.59	-
	801,761.85	707,667.30	393,673.08
Obligations	(286,977.14)	(313,994.22)	(84,282.94)
Adjustments	-	-	
Ending Balance	\$514,784.71	\$393,673.08	\$309,390.14
Budgeted Balance-Unobligated Budget			(304,598.45)
Payment in Process			-
Requisition in Process			-
Encumbrances			(4,760.00)
	AVAILA	BLE FOR BUDGET	\$ 31.69

made to the fund and all federal money returned to the local government as reimbursement of salaries for JROTC instructors. Monies shall be disbursed by the Commissioner of Finance, upon the certification of the Commissioner of Education, for JROTC activities including the cost of travel for cadets, purchase of equipment, supplies, and other related expenditures.

Natural Resources Reclamation Fund

The Natural Resources Reclamation Fund was created pursuant to Title 12, Chapter 21, Section 911, VIC. The Fund shall consist of permits and other fees and fines paid pursuant to the provision of Title 12; Chapter 21 other funds appropriated by the Legislature. However, once the Fund

Natural Resources Reclamation Fund 482/2054-2055	Actual FY 2018	Actual FY 2019	Budgeted FY 2020 as of 3/31/2020
Beginning Balance	5,870,534.34	6,668,974.71	7,842,905.13
Revenues	2,801,833.32	3,443,525.21	1,802,894.01
	8,672,367.66	10,112,499.92	9,645,799.14
Obligations	(1,897,462.29)	(2,225,822.10)	(865,212.03)
Adjustment	(105,930.66)	(43,772.69)	-
Ending Balance	\$6,668,974.71	\$7,842,905.13	\$8,780,587.11
Budgeted Balance-Unobligated Budget			(3,580,671.54)
Requisition in Process			-
Encumbrances			(486,657.13)
	AVAI	LABLE FOR BUDGET	\$4,713,258.44

balance equals two hundred seventy-five thousand dollars \$275,000, all monies more than that shall be deposited in the General Fund. The Commissioner of Finance is directed to maintain and authorize the disbursements of the Fund upon the certification of the Commissioner of Planning and Natural Resources.

Personalized License Plate Fund

The Personalized License Plate Fund was created pursuant to Title 33, Chapter 111, Section 3065, VIC. Monies collected from the sale of license plates shall be deposited into the Fund and shall be appropriated. The Commissioner of Finance shall disburse fifty percent of the Fund upon the certification of the Director of the Bureau of Motor Vehicles and

Personalized License Plate Fund - 2120	Actual F Y 2018	Actual FY 2019	Budgeted FY 2020 as of 3/31/2020
Beginning Balance	1,736,807.42	1,938,669.05	1,945,118.53
Revenues	1,254,548.19	1,374,596.33	640,666.84
	2,991,355.61	3,313,265.38	2,585,785.37
Obligations	(1,052,686.56)	(1,368,146.85)	(718,485.95)
Adjustments	-	-	-
Ending Balance	\$1,938,669.05	\$1,945,118.53	\$1,867,299.42
Budgeted Balance-Unobligated Budget			(628,260.73)
Encumbrances			(197,525.74)
Requisitions			-
Payment in Process			-
	AV	AILABLE FOR BUDGE	T \$ 381,750.76

the remaining fifty percent shall be deposited into the General Fund.

Pharmaceutical Assistance to the Aged Fund

The Pharmaceutical Assistance to the Aged Special Fund was created pursuant to Title 33, Chapter 111, Section 3073, VIC. The fund shall consist of all sums appropriated thereto from time to time by the Legislature and fifteen percent of the

Pharmaceutical Assistance to the Aged - 2146	Actual FY 2018	Actual FY 2019	Budgeted FY 2020 as of 3/31/2020
Beginning Balance	2,760,313.07	3,333,283.42	4,212,744.52
Revenues	1,827,013.56	2,041,483.77	978,277.38
	4,587,326.63	5,374,767.19	5,191,021.90
Obligations	(1,254,043.21)	(1,162,022.67)	(760,402.33)
Adjustment		-	-
Ending Balance	\$3,333,283.42	\$4,212,744.52	\$4,430,619.57
Budgeted Balance-Unobligated Budget			(650,412.02)
Requisitions			-
Encumbrances			(1,138,813.18)
		AVAILABLE FOR BUDGE	T \$2,641,394.37

total revenues collected by the Virgin Islands Lottery pursuant to Act No. 6645. The funds shall be used to provide financial assistance to certain individuals (60) years of age and over for their acquisition of prescription drugs, including refills of prescription drugs.

Public Parking Lot Fund

The Public Parking Lot Fund was established in the Treasury of the Virgin Islands as a special fund pursuant to Title 33, Subtitle 3, Chapter 111, Section 3007, VIC. The Public Parking Lot Fund consists of four separate accounts: St. Croix Public Parking Lot Fund,

Public Parking Lot Fund - 205000/3040	Actual FY	Actual FY	Budgeted FY 2020
Fublic Falking Lot Fullu - 203000/3040	2018	2019	as of 3/31/2020
Beginning Balance	1,834,267.20	1,954,911.00	1,997,841.98
Revenues	143,255.00	56,073.00	102,591.00
	1,977,522.20	2,010,984.00	2,100,432.98
Obligations	(38,819.20)	(56,511.02)	(19,735.41)
PR Warrant Reversal	16,208.00	43,369.00	-
Ending Balance	\$ 1,954,911.00	\$ 1,997,841.98	\$ 2,080,697.57
Budgeted Balance-Unobligated Budget			(63,604.60)
Requisitions in Process			(1,111.57)
Payment in Process			(2,026.53)
Encumbrances			(9,408.95)
	AVA	AILABLE FOR BUDGET	\$ 2,004,545.92

St. Thomas Public Parking Lot Fund; St. John Public Parking Lot Fund; and Water Island Public Parking Lot Fund. All fees collected for the use of public parking lots on each island shall be deposited in the respective island's Fund. The Commissioner of Finance shall make available, out of the funds in each island's Public Parking Lot Fund, disbursements to the Department of Public Works for upgrades and repairs to the respective island's public parking lot. The Commissioner of Finance shall maintain and provide for the administration of each island's fund and no funds therein shall be available for other expenditure.

Public Services Commission Revolving Fund

The Public Services Commission Revolving Fund was established in the Treasury of the Virgin Islands as a special revolving fund pursuant to Title 33, Chapter 111, Section 3077, VIC. All monies therein shall be used exclusively to pay the necessary and proper expenses of the Public Services Commission. The Fund shall consist of all sums appropriated thereto by the

Public Services Commission Fund - 6032	Actual FY 2018	Actual FY 2019	Budgeted FY 2020 as of 3/31/2020
Beginning Balance	1,888,862.36	1,975,255.55	2,236,648.56
Revenues	2,531,440.39	2,006,283.32	866,715.03
	4,420,302.75	3,981,538.87	3,103,363.59
Obligations	(2,387,915.53)	(1,744,890.31)	(827,990.48)
Adjustment	(62,626.97)	-	-
Adjustment	5,495.30	-	-
Ending Balance	\$1,975,255.55	\$2,236,648.56	\$2,275,373.11
Budgeted Balance-Unobligated Budget			(373,162.29)
Requisitions in Process			-
Payment in Process			-
Encumbrances			(56,535.81)
	AVAIL	ABLE FOR BUDGET	\$1,845,675.01

Legislature and all fees which are derived from annual assessments of utilities up to the ceiling amount established in Title 30, Section 25a, subsection (b), VIC which fees shall be deposited into the Fund. All monies contained in the Fund shall constitute the annual budget of the Commission.

Sewer Wastewater Fund

The Sewer Wastewater Fund was created pursuant to Title 33, Chapter 111, Section 3076, VIC. It consists of all sums received under the user charge system established by Titles 19 and 33, VIC, all sums appropriated thereto from time to time by the Legislature, and all

Sewage Fund- 490 ERP - 2064 2066	Actual FY 2018	Actual FY 2019	Budgeted FY 2020 as of 3/31/2020
Beginning Balance	(4,810,537.77)	(4,381,352.37)	(3,956,727.00)
Revenues	-	424,625.37	-
	(4,810,537.77)	(3,956,727.00)	(3,956,727.00)
Obligations	429,185.40	-	-
Ending Balance	\$(4,381,352.37)	\$(3,956,727.00)	\$(3,956,727.00)
Budgeted Balance-Unobligated Budget			(1,500,000.00)
Encumbrances			-
	AVAII	LABLE FOR BUDGET	\$(4,956,727.00)

sums received from departments and agencies of the United States Government for the maintenance and operation of the public sewer wastewater system. Monies deposited in the Fund shall be appropriated annually and disbursed by the Commissioner of Finance, at the direction of the Virgin Islands Waste Management Authority, for the

operation, parts, supplies, maintenance, related expenses, control, and regulation of the public sewer wastewater system.

St. Croix Capital Improvement Fund

The St. Croix Capital Improvement Fund was created pursuant to Title 33, Chapter 11, Section 3087, VIC. It consists of sums appropriated by the Legislature and all gifts, contributions, and bequests of all monies made thereto. The fund shall also consist of an annual appropriation of two million dollars from the Internal Revenue

STX Capital Improvement Fund - 273 3030-3031	Actual FY 2018	Actual FY 2019	Budgeted FY 2020 as of 3/31/2020
Beginning Balance Revenues	11,928,732.43 -	11,561,204.10 2,000,000.00	10,205,628.90
Obligations Adjustment	11,928,732.43 (2,367,528.33) 2,000,000.00	13,561,204.10 (3,355,575.20)	10,205,628.90
Ending Balance	\$11,561,204.10	\$10,205,628.90	\$10,205,628.90
Budgeted Balance-Unobligated Budget Encumbrances Payment in Process			(3,814,599.16) (4,500.00)
Requisitions	AV	AILABLE FOR BUDGET	\$6,386,529.74

Matching Fund. All monies deposited into the fund shall be appropriated by law exclusively for capital improvement projects on the island of St. Croix and shall remain available until expended.

St. John Capital Improvement Fund

The St. John Capital Improvement Fund was created as a separate and distinct fund in the Treasury of the Virgin Islands pursuant to Title 33, Chapter 111, Section 3057, VIC. All monies deposited in such fund shall be appropriated by law exclusively for capital improvement projects, road maintenance, solid waste

STJ Capital Improvement Fund - 271 3018-3019	Actual FY 2018	Actual FY 2019	Budgeted FY 2020 as of 3/31/2020
Beginning Balance	5,569,347.80	6,673,228.80	6,356,902.80
Revenues	1,537,967.00	-	-
	7,107,314.80	6,673,228.80	6,356,902.80
Obligations	(434,086.00)	(1,816,326.00)	(741,560.00)
Adjustment	-	1,500,000.00	-
Ending Balance	\$6,673,228.80	\$6,356,902.80	\$5,615,342.80
Budgeted Balance-Unobligated Budget			(2,622,986.15)
Encumbrances			(37,560.00)
Requisition			-
Payment in Process			-
	A۱	/AILABLE FOR BUDG	ET \$2,954,796.65

collection and disposal, and the maintenance and operation of the sewage system on the island of St. John. The source of revenue for this fund is all payments made by the Government of the United States to the Government of the Virgin Islands in any fiscal year as payment in lieu of taxes on property owned by the Government of the United States. Further, in each fiscal year, one million five hundred thousand dollars of the amount collected by the Government of the Virgin Islands as taxes on real property shall be deposited into this fund.

Tax Assessor's Revolving Fund

The Office of the Tax Assessor's Revolving Fund was created pursuant to Title 33, Chapter 87, Section 2456, VIC. The fund shall consist of one percent of the real property taxes collected annually by the Commissioner of Finance, or an amount not to exceed five hundred

Tax Assessor's Revolving Fund - 516100/2082	Actual FY 2018	Actual FY 2019	Budgeted FY 2020 as of 3/31/2020
Beginning Balance	817,628.07	945,464.76	881,781.90
Revenues	500,000.00	345,000.00	-
	1,317,628.07	1,290,464.76	881,781.90
Obligations	(372,163.31)	(408,682.86)	(190,572.92)
Ending Balance	\$ 945,464.76	\$ 881,781.90	\$ 691,208.98
Budgeted Balance-Unobligated Budget			(299,298.54)
Payment in Process			(170.00)
Requisitions in Process			(3,526.53)
Encumbrances			(99,670.77)
	AVAI	LABLE FOR BUDG	ET \$ 288,543.14

thousand dollars per annum, and such sums appropriated by the Legislature, all of which shall remain available until expended. Monies shall be disbursed by the Commissioner of Finance, upon the authorization of the Lieutenant Governor, for purchasing and maintaining data processing equipment, staffing and training of personnel, and the

purchase and procurement of supplies, equipment, and professional services determined by the Lieutenant Governor for maintaining and improving the Office of the Tax Assessor.

Taxi License Fund

The Taxi License Fund was created pursuant to Title 33, Chapter 111, Section 3067, VIC. It consists of all monies required to be covered into the fund in accordance with Title 20, Section 435, VIC. No money in the fund shall be available for expenditure except as appropriated from the fund for the operation of

Taxi License Fund - 590000/2114	Actual FY 2018	Actual FY 2019	Budgeted FY 2020 as of 3/31/2020
Beginning Balance	602,957.69	633,225.62	432,941.11
Revenues	770,975.40	494,248.50	290,334.00
	,373,933.09	,127,474.12	723,275.11
Obligations	(740,707.47)	(694,533.01)	(285,077.00)
Adjustment	-	-	-
Ending Balance	\$633,225.62	432,941.11	\$438,198.11
Budgeted Balance-Unobligated Budget			(498,699.46)
Encumbrances			(13,936.26)
Requisitions			(139.24)
Payment in Process			(3,048.99)
	AV	AILABLE FOR BUD	GET \$ 49,147.60

the Virgin Islands Taxicab Division of the Department of Licensing and Consumer Affairs, or for other purposes as specified by law.

Territorial Scholarship Fund

The Territorial Scholarship Fund was created pursuant to Title 17, Chapter 15, Section 171, VIC. It consists of all funds, donations, gifts, devises, bequests, and all other kinds of contributions of real or personal property from persons, corporations, partnerships, trust

Territorial Scholarship Fund - 639/8010, 8011	Actual FY 2018	Actual FY 2019	Budgeted FY 2020 as of 3/31/2020
Beginning Balance	227,975.39	247,255.59	221,166.39
Revenues	718,097.58	672,110.80	273,690.31
	946,072.97	919,366.39	494,856.70
Obligations	(696,677.38)	(698,200.00)	-
Adjustment	(3,915.00)	-	-
Ending Balance	1,775.00	-	-
Budgeted Balance-Unobligated Budget			-
Encumbrances			-
	AVA	AILABLE FOR BUDGET	\$494,856.70

funds, charitable, or other organizations, domestic, national or foreign, as may be made to the said fund from time to time and any other sums covered into the fund pursuant to law, as well as any contributions to the said fund as may be appropriated by the Legislature. The fund shall also consist of an annual appropriation of a sum of not less than fifteen thousand dollars from the budget of the Government. The Commissioner of Finance shall be the trustee of the fund and shall make such scholarship grants and loans out of the Fund as may be authorized by the Virgin Islands Board of Education.

Tourism Advertising Revolving Fund

The Tourism Advertising Revolving Fund was created pursuant to Title 33, Chapter 111, Section 3072, VIC. Monies deposited in the Fund shall be disbursed by the Commissioner of Finance, upon warrant of the Commissioner of Tourism, exclusively for utilization by the Department of Tourism for advertising of the Territory as a

Tourism Advertising Revolving Fund - 393/393100-6068-6069	Actual FY 2018	Actual FY 2019	Budgeted FY 2020 as of 3/31/2020
Beginning Balance	51,681,792.50	57,330,455.87	59,558,516.38
Revenues	16,221,004.97	21,054,987.83	11,676,441.02
	67,902,797.47	78,385,443.70	71,234,957.40
Obligations	(10,572,341.60)	(18,826,927.32)	(8,551,628.91)
Adjustment	-	-	-
Ending Balance	\$57,330,455.87	\$59,558,516.38	\$62,683,328.49
Budgeted Balance-Unobligated Budget			(27,375,052.15)
Encumbrances			(6,529,331.31)
Payment in Process			-
Requisitions			-
	AVAILA	BLE FOR BUDGET	\$28,778,945.03

tourist destination and for industrial promotion, provided however, not less than five percent of the annual receipts

shall be expended for destination promotion of the District of St. Croix and the District of St. Thomas/St. John. There are three sources of funding as follows:

Title 33, Chapter 3, Section 55, states that "Every individual, firm, corporation, or other telephone company engaged in the business of providing telecommunication service in the Virgin Islands shall pay a monthly telephonic long-distance surtax of two and one-half percent on the total charges of all telecommunication long-distance calls originating from or terminating in the Virgin Islands from such service provider facilities". Of the funds collected pursuant to this section, sixty-five percent shall be deposited into the Tourism Advertising Revolving Fund

Title 33, Chapter 3, Section 54, states that, "Every guest of a hotel as defined above shall pay to the Government of the United States Virgin Islands a tax to be collected and remitted to the Government by hotels or innkeepers at the rate of ten percent of the gross room rate or rental". The Director of Internal Revenue shall cover all payments made pursuant to this section into the Tourism Advertising Revolving Fund established pursuant to section 3072 of this Title.

Title 9, Chapter 11A, Section 133, states that "Any bank or foreign bank operating or sharing the use of a consumer fund transfer facility may impose a reasonable financial transaction fee for the use of an automated teller machine by account holders of banks, foreign banks or other financial service providers other than the local banks". One-half of such fees shall be paid not less than quarterly by such bank or foreign bank, to the Commissioner of Finance for deposit within the Tourism Revolving Fund established pursuant to Title 33, Section 3072, VIC.

Transportation Trust Fund

The Transportation Trust Fund was created pursuant to Title 33, Chapter 111, Section 3003(a), VIC. It consists of taxes collected pursuant to Title 33, Sections 91 (a) and 91 (b), VIC, all fines imposed by the courts for violation of traffic laws, all highway users' taxes collected in the Virgin Islands on

Transportation Trust Fund 627 8008/8009	Actual FY 2018	Actual FY 2019	Budgeted FY 2020 as of 3/31/2020
Beginning Balance	131,072.61	541,693.23	4,416,436.36
Revenues	11,460,259.80	14,931,937.63	7,085,338.51
	11,591,332.41	15,473,630.86	11,501,774.87
Obligations	(11,049,639.18)	(11,057,194.50)	(8,831.00)
Ending Balance	\$541,693.23	\$4,416,436.36	\$11,492,943.87
Budgeted Balance-Unobligated Budget	131,072.61	541,693.23	4,416,436.36
Encumbrances	11,460,259.80	14,931,937.63	7,085,338.51
Payment in Process			-
Requisitions			-
	AVAILA	ABLE FOR BUDGET	\$11,492,943.87

automobiles and trucks under the provisions of Title 33, Chapter 4, VIC, and all driver's license fees and motor vehicle registration fees collected in the Virgin Islands under the provisions of Title 20, Chapter 39, VIC. Monies in the Transportation Trust Fund shall be distributed as required to make all payments of principal premium, if any, and interest on the bonds of the Virgin Islands Public Finance Authority payable from the Transportation Trust Fund, in the amounts required by any resolution, indenture, or bond declaration entered into with respect to such bonds, in an amount equal to the lesser of such surplus or the amount of driver's license fees and motor vehicle registration fees collected in the Virgin Islands under the provisions of Title 20, Chapter 39, VIC, and deposited into the Transportation Trust Fund pursuant to Section 3003a, subsection (b), paragraph (4), to the General Fund; and the remaining amount of such surplus, if any, into the Road Fund.

Union Arbitration Award and Government Employees Increment Fund

The Union Arbitration Award and Government Employees Increment Fund was created pursuant to Title 33, Chapter 111, Section 3066, VIC. It consists of sums appropriated by the Legislature, all sums repaid to the Government by the Water and Power Authority pursuant to Act No. 4923, as amended by Act No. 5101, and all sums collected by the Government in

Union Arbitration Award and Government Employees Increment Fund 588/2112-2113	Actual FY 2018	Actual FY 2019	Budgeted FY 2020 as of 3/31/2020
Beginning Balance	(16,243.13)	(1,037,636.94)	(880,921.12)
Revenues	83,112.66	157,778.74	69,865.88
	66,869.53	(879,858.20)	(811,055.24)
Obligations	(1,104,506.47)	(1,062.92)	-
Adjustment	-	-	-
Ending Balance	\$(1,037,636.94)	\$(880,921.12)	\$(811,055.24)
Budgeted Balance-Unobligated Budget			-
Encumbrances			-
	AVAILAE	BLE FOR BUDGET	\$(811,055.24)

accordance with the "Tax Reform Act of 1986", Public Law No. 99-514, Section 971 et. Seq. (1986) from corporations incorporated pursuant to section 28 (a) of the Revised Organic Act of 1954, as amended. Monies appropriated to the fund shall be used to satisfy binding arbitration awards granted to unionized employees, salary increments and position reallocations of non-unionized employees, outstanding retroactive wage increases owed such employees whether or not awarded by arbitration, and for the administrative costs of the Public Employees Relations Board (PERB) and the Labor Management Committee.

VI Education Initiative Fund

Monies in the Fund shall be dispersed by the Commissioner of Finance into an Imprest Fund Checking Account for each public school in the Virgin Islands pursuant to the following formula: Each public school shall be awarded a base amount of \$50,000. Each public school shall receive an additional sum of \$15 per student for every student enrolled over an enrollment of 500. In the event that one school district receives a

VI Education Initiative Fund - 2188,	Actual FY	Actual FY	Budgeted FY 2020
2185	2018	2019	as 3/31/2020
Beginning Balance	5,988,448.42	4,768,289.27	5,938,441.74
Revenues	4,253,858.37	5,158,924.41	2,423,148.95
	10,242,306.79	9,927,213.68	8,361,590.69
Obligations	(6,023,681.97)	(3,407,249.08)	(829,861.13)
Adjustment	551,485.79	(581,522.86)	-
Adjustment	(1,821.34)	-	-
Ending Balance	\$4,768,289.27	\$5,938,441.74	\$7,531,729.56
Budgeted Balance-Unobligated Budget			-
Payment in Process			-
Requisitions in Process			-
Encumbrances			(601,157.80)
	AVAILAE	BLE FOR BUDGET	\$6,930,571.76

larger sum than the other, the district receiving the smaller sum shall be awarded an additional sum, so that each district receives an equivalent sum. The additional sum received by the district shall be divided proportionately to the number of students in each school.

Any sum remaining in the Imprest Fund Checking Account at the end of fiscal year shall be returned to the Virgin Islands Education Initiative Fund for redistribution in the next fiscal year. The Commissioner of Finance shall maintain a record of all monies deposited into and dispersed from the Fund and shall annually report to the Governor and the Legislature on the status of the Fund.

Recorder of Deeds Fund

The monies in the Fund shall remain available until expended; except that, whenever the balance of the Office of the Recorder of Deeds Fund equals or exceeds \$200,000, the Commissioner of Finance shall deposit any amounts over \$200,000 into the General Fund. The Commissioner of Finance shall disburse all monies pertaining to the Fund, upon the authorization of the

Recorder of Deeds - 524/6104	Actual FY 2018	Actual FY 2019	Budgeted FY 2020 as of 3/31/2020
Beginning Balance	299,051.96	327,041.20	364,371.52
Revenues	200,000.00	200,000.00	-
	499,051.96	527,041.20	364,371.52
Obligations	(171,710.76)	(164,669.68)	(61,264.01)
Adjustment	(300.00)	2,000.00	7,274.31
Adjustment	-		
Ending Balance	\$327,041.20	\$364,371.52	\$310,381.82
Budgeted Balance-Unobligated Budget			(149,762.99)
Payment in Process			-
Requisitions in Process			-
	AVAILA	BLE FOR BUDGET	\$142,089.19

Lieutenant Governor, exclusively for disaster recovery, data warehousing, providing public access via the internet, the purchase and maintenance of software, hardware, and licensing agreements, the hiring and training of personnel and for the procurement of such other supplies, equipment, and professional services as the Lieutenant Governor determines to be necessary for maintaining and improving the Recorder of Deeds Office.

The Commissioner of the Department of Finance shall maintain a record of all monies deposited into and disbursed from the Office of the Recorder of Deeds Fund and shall submit an annual report on the financial status of the Fund to the Governor and the Legislature.

V. I. Insurance Guaranty Fund

Monies contained in the fund shall be used exclusively for transfer, as required, from amounts then on deposit, to (1) the Hurricane Hugo Insurance Claims Fund pursuant to Title 33, chapter 111, section 3061a of this code for the purposes of the Virgin Islands Hurricane Hugo Insurance Claims Fund Program in accordance

VI Insurance Guaranty Fund 582/2108-2109	Actual FY 2018	Actual FY 2019	Budgeted FY 2020 as of 3/31/2020
Beginning Balance	13,459,910.54	18,823,006.52	19,380,258.68
Revenues	16,424,092.24	20,580,027.52	10,705,496.94
	29,884,002.78	39,403,034.04	30,085,755.62
Obligations	(3,010,582.95)	(20,051,448.14)	(3,741,342.25)
Adjustment	(8,196,182.49)	(15,939.23)	-
Adjustment	145,769.18	44,612.01	-
Ending Balance	\$18,823,006.52	\$19,380,258.68	\$26,344,413.37
Budgeted Balance-Unobligated Budget			(3,327,449.25)
Encumbrances			-
	AVAILA	BLE FOR BUDGET	\$23,016,964.12

with the provisions of the chapter; (2) the Virgin Islands Insurance Guaranty Association, established pursuant to Title 22, chapter 10 of this code, for the purpose of payment by the Association of the obligations of insolvent insurers in accordance with the provisions of Title 22, chapter 10; (3) the Commissioner of Insurance for payment of Hurricane Marilyn claims as authorized by law; and (4) the General Fund, up to the amount of franchise taxes deposited during such fiscal year into the fund pursuant to Title 33, chapter 111, section 3061a(b) of this code, upon the certification therefore of the Commissioner of Finance.

No disbursements from the fund to the Government or the Association shall be made except in accordance with the provisions of the chapter. In the event the balance in the Insurance Guaranty Fund equals or exceeds \$10,000,000, amounts in excess thereof shall be deposited, at the direction of the Commissioner of Finance, into the General Fund.

Thoroughbred Fund

A separate and distinct special fund is established in the Treasury of the Virgin Islands for promotion of horse racing in the Virgin Islands designated as the Thoroughbred Fund. Monies in the Thoroughbred Fund are administered by the Commission, through the Department of Finance.

STX Thoroughbred Fund 2029	Actual FY 2018	Actual FY 2019	Budgeted FY 2020 as of 3/31/2020
Beginning Balance	150,072.95	192,444.62	192,174.62
Revenues	47,301.61	-	-
	197,374.56	192,444.62	192,174.62
Obligations	(4,929.94)	(270.00)	-
	-	-	-
Ending Balance	\$192,444.62	\$192,174.62	\$192,174.62
Budgeted Balance-Unobligated Budget			-
Encumbrances			-
	AVAILABL	E FOR BUDGET	\$192,174.62

The Fund consists of monies disbursed from the Horse Racetrack Casino Revenue Fund pursuant to section 901(b)(3). Monies in the Fund must be used to stimulate the horse racing industry in the Virgin Islands through assistance with increased economic activity and vitality to enable the industry to improve its facilities and breeding stock and create and meet industry standards for the registration of all native thorough bred horses.

VI Lottery Fund

Requires any or all lottery sales agents to deposit to the credit of the Virgin Islands Lottery Fund in banks, designated by the Commissioner of Finance all moneys received by such agents from the sale of lottery tickets or shares, less the amount if any, retained as compensation for the sale of the

VI Lottery Fund 2238	Actual FY 2018	Actual FY 2019	Budgeted FY 2020 as of 3/31/2020
Beginning Balance	503,103.00	503,103.00	503,103.00
Revenues	-	-	-
	503,103.00	503,103.00	503,103.00
Obligations	-	-	-
Adjustment	-	-	-
Ending Balance	\$503,103.00	\$503,103.00	\$503,103.00
Budgeted Balance Unobligated Budget			-
Encumbrances			-
	AVAILABI	E FOR BUDGET	\$503,103.00

tickets or shares, and to file with the Director or his designated agents reports of their receipts and transactions in the sale of lottery tickets in such form and containing such information as he may require.

Vocational Technical Education Training Fund

All tuition fees paid by students attending career and technical programs created pursuant to this title shall be deposited in the Vocational Technical Education Training Fund. The Commissioner of Finance shall disburse monies from the Fund exclusively for the use by the career and technical educational

Vocational Technical Ed Training Fund - 559000/2266	Actual FY 2018	Actual FY 2019	Budgeted FY 2020 as of 3/31/2020
Beginning Balance	19,421.68	19,421.68	19,421.68
Revenues	-	-	-
	19,421.68	19,421.68	19,421.68
Obligations	-	-	-
Ending Balance	\$19,421.68	\$19,421.68	\$19,421.68
Budgeted Balance-Unobligated Budget			-
Encumbrances			-
	AVAILABLE	\$19,421.68	

programs established by and conducted pursuant to this title, and only upon the authorization of the Commissioner of Education.

VI Coastal Protection Fund

The Virgin Islands Coastal Protection Fund is established to be used by the Department as a revolving fund for carrying out the purposes of this chapter. The fund shall be limited to the sum of one million (\$1,000,000) dollars. To this fund shall be credited all license fees, penalties and other fees and charges related to this chapter, including administrative expenses, and costs of

VI Coastal Protection Fund 31200/6014	Actual FY 2018	Actual FY 2019	Budgeted FY 2020 as of 3/31/2020
Beginning Balance	946,298.92	842,508.61	829,198.14
Revenues	99,403.30	132,579.00	66,676.00
	1,045,702.22	975,087.61	895,874.14
Obligations	(186,976.51)	(130,121.91)	(20,524.98)
Adjustment	(16,217.10)	(15,767.56)	-
Ending Balance	\$842,508.61	\$829,198.14	\$875,349.16
Budgeted Balance-Unobligated Budget			(79,486.18)
Payment in Process			-
Requisitions in Process			-
Encumbrances			(6,919.37)
	AVAILABL	\$788,943.61	

removal of discharges of pollution. Moneys in the fund not needed currently to meet the obligations of the Department in the exercise of its responsibilities under this chapter shall be deposited with the Commissioner of Finance to the credit of the fund and may be invested in such manner as is provided for by statute. Interest received on such investment shall be credited to the Virgin Islands Coastal Protection Fund.

Each registrant shall obtain from the Department a license for each of the terminal facilities of the registrant in the territory and shall pay therefor an annual license fee, the amount of which is to be determined by the Department upon the basis of the total capacity of the terminal facility for oil and other pollutants, but in no event to exceed five hundred (\$500) dollars. License fees for a part of a year shall be prorated. Whenever the balance in the fund has reached the limit provided under this section, and as long as it remains so, license fees shall be proportionately reduced to cover only administrative expenses.

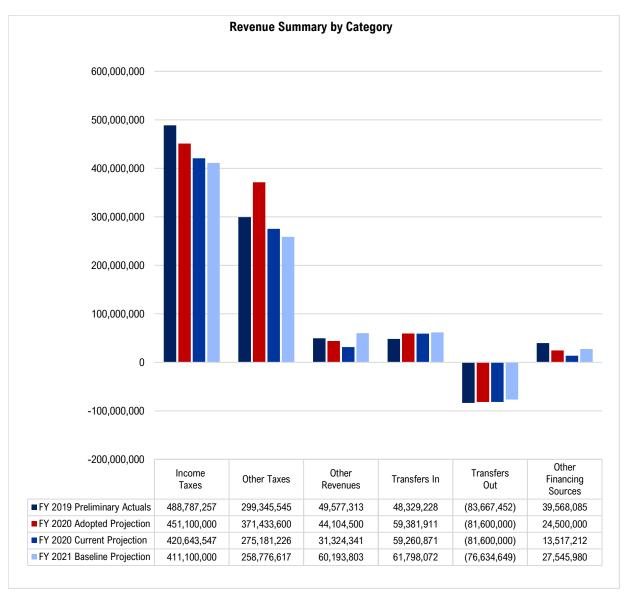




U.S. Virgin Islands Financial Summary

Forecast of Anticipated Revenues

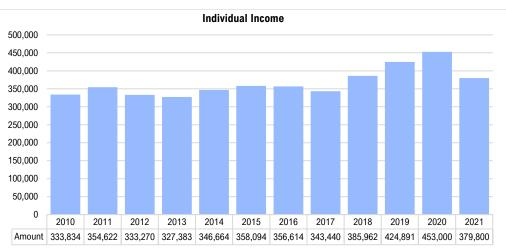
Category	FY 2019 Preliminary Actuals	FY 2020 Adopted Projection	FY 2020 Current Projection	FY 2021 Baseline Projection
REVENUE SUMMARY BY CATEGORY				
Income Taxes	488,787,257	451,100,000	420,643,547	411,100,000
Other Taxes	299,345,545	371,433,600	275,181,226	258,776,617
Other Revenues	49,577,313	44,104,500	31,324,341	60,193,803
Transfers In	48,329,228	59,381,911	59,260,871	61,798,072
Transfers Out	(83,667,452)	(81,600,000)	(81,600,000)	(76,634,649)
Other Financing Sources	39,568,085	24,500,000	13,517,212	27,545,980
Total Revenues	841,939,976	868,920,011	718,327,197	742,779,823



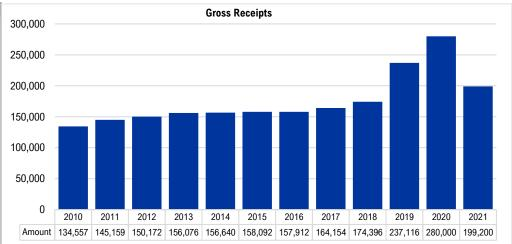
General Fund Revenue Detail	FY 2019 Preliminary Actuals	FY 2020 Adopted Projection	FY 2020 Current Projection	FY 2021 Baseline Projection
INCOME TAXES				-
Individual Income	424,891,744	453,000,000	397,902,459	379,800,000
Corporate Income	63,895,513	63,100,000	57,589,735	51,300,000
Tax Refunds	11,111,11	(65,000,000)	(34,848,647)	(20,000,000)
Total Income Taxes	488,787,257	451,100,000	420,643,547	411,100,000
OTHER TAXES				
Real Property	37,548,135	61,700,000	49,384,081	43,000,000
Payment in lieu of Taxes	-	-	40,004,001	
Trade & Excise	8,522,448	3,100,000	1,735,697	4,800,000
Gross Receipts	237,116,303	280,000,000	211,427,391	199,200,000
Inheritance Tax	851	3,600	596	596
FSC Franchise	241	´ -	169	169
Corporate Franchise	2,320,983	3,400,000	2,499,888	1,950,241
Stamp Tax	13,836,584	13,230,000	10,133,404	9,825,611
*Miscellaneous Contribution		10,000,000	-	-
Total Other Taxes	299,345,545	371,433,600	275,181,226	258,776,617
OTHER REVENUES				
Malpractice Insurance	5,732	4,500	3,208	4,013
Licenses	3,781,830	3,700,000	3,159,752	3,781,830
Fees & Permits	7,964,659	8.500.000	5,695,139	7,964,660
Lime Tree (Refinery)	- ,507,055	14,000,000	-	28,000,000
Concession Fee (LIME TREE)	24,791,591	12,000,000	8,866,731	8.866.731
Franchise Fees	674,217	-	633,638	471,952
U.S. Custom Duties	5,496,012	-	3,847,208	3,847,208
All Other	4,979,408	4,100,000	7,791,349	5,938,704
Miscellaneous Service Charge	1,883,864	1,800,000	1,327,316	1,318,705
Total Other Revenues	49,577,313	44,104,500	31,324,341	60,193,803
TRANSFERS IN Caribbean Basin Initiative - CBI	8,216,428	8,700,000	8,500,000	8,500,000
V.I Lottery	112,800	-	78,960	78,960
Internal Revenue Matching Fund - IRM Interest on Debt Service Reserves	16,500,000	31,681,911	31,681,911	43,219,112
Transportation Trust Fund - TTF	10,000,000	10,000,000	10,000,000	10,000,000
Union Arbitration Fund CBI Contribution	-	-	-	-
Tourism Advertising Revolving Fund	<u> </u>	4,000,000	4,000,000	_
Insurance Guaranty Fund	13,500,000	5.000,000	5,000,000	_
Total Transfers In	48,329,228	59,381,911	59,260,871	61,798,072
TRANSFERS OUT	(0.540.000)	(0.500.000)	(0.500.000)	(2.500.000)
WAPA - Streetlight	(2,513,693)	(2,500,000)	(2,500,000)	(2,500,000)
Moderate Income Housing Fund St. John Capital Improvement	(250,000) (1,500,000)	(250,000) (1,500,000)	(250,000) (1,500,000)	(250,000) (1,500,000)
Tax Assessor Revolving	(424,166)	(500,000)	(500,000)	(500,000)
Anti-Litter & Beautification Fund	(2,160,512)	(4,480,000)	(4,480,000)	(4,480,000)
Stamp Tax- To HFA	(7,019,644)	(2,850,000)	(2,850,000)	(2,850,000)
Corporate Division Revolving Fund	(465,076)	(220,000)	(220,000)	(220,000)
Recorder of Deeds Revol. Fund		,	` ' '	
Debt Service	(200 000)	(200 000)		
	(200,000) (69,134,361)	(200,000) (69,100,000)	(200,000) (69,100,000)	(200,000) (64 134 649)
Total Transfers Out	(200,000) (69,134,361) (83,667,452)	(200,000) (69,100,000) (81,600,000)	(69,100,000) (81,600,000)	(200,000) (64,134,649) (76,634,649)
	(69,134,361)	(69,100,000)	(69,100,000)	(64,134,649)
Total Transfers Out	(69,134,361)	(69,100,000)	(69,100,000) (81,600,000)	(64,134,649)
Total Transfers Out REVENUES FROM ANTICIPATED PROJECTS Individual Income Gross Receipts	(69,134,361)	(69,100,000) (81,600,000) 19,300,000 5,200,000	(69,100,000) (81,600,000)	(64,134,649) (76,634,649) - 27,545,980
Total Transfers Out REVENUES FROM ANTICIPATED PROJECTS Individual Income	(69,134,361)	(69,100,000) (81,600,000)	(69,100,000) (81,600,000)	(64,134,649) (76,634,649)
Total Transfers Out REVENUES FROM ANTICIPATED PROJECTS Individual Income Gross Receipts Total	(69,134,361)	(69,100,000) (81,600,000) 19,300,000 5,200,000	(69,100,000) (81,600,000)	(64,134,649) (76,634,649) - 27,545,980
Total Transfers Out REVENUES FROM ANTICIPATED PROJECTS Individual Income Gross Receipts Total OTHER FINANCING SOURCES	(69,134,361) (83,667,452)	(69,100,000) (81,600,000) 19,300,000 5,200,000	(69,100,000) (81,600,000) - 13,517,212 13,517,212	(64,134,649) (76,634,649) - 27,545,980
Total Transfers Out REVENUES FROM ANTICIPATED PROJECTS Individual Income Gross Receipts Total	(69,134,361)	(69,100,000) (81,600,000) 19,300,000 5,200,000	(69,100,000) (81,600,000)	(64,134,649) (76,634,649) - 27,545,980

The Top Five Revenues

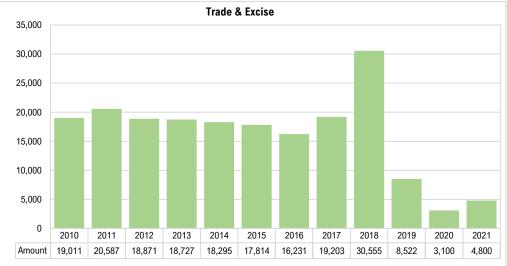




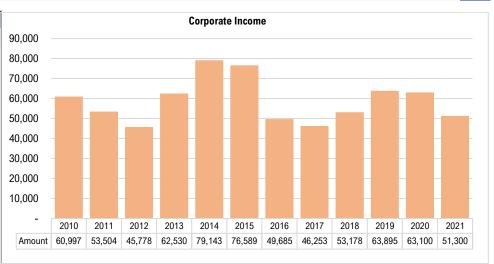
	GRT (In million	s)
Year	Amount	Inc/Dec
2010	134,557	0%
2011	145,159	8%
2012	150,172	3%
2013	156,076	4%
2014	156,640	0%
2015	158,092	1%
2016	157,912	0%
2017	164,154	4%
2018	174,396	6%
2019	237,116	36%
2020	280,000	18%
2021	199,200	-29%



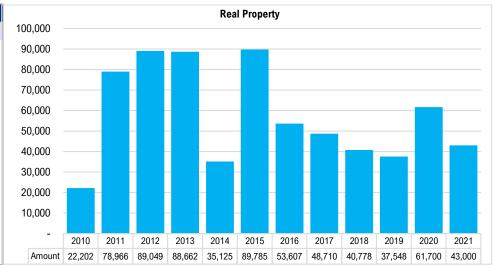
Т	Trade & Excise (In millions)							
Year	Amount	Inc/Dec						
2010	19,011	0%						
2011	20,587	8%						
2012	18,871	-8%						
2013	18,727	-1%						
2014	18,295	-2%						
2015	17,814	-3%						
2016	16,231	-9%						
2017	19,203	18%						
2018	30,555	59%						
2019	8,522	-72%						
2020	3,100	-64%						
2021	4,800	55%						



C	Corporate Income (In millions)								
Year	Amount	Inc/Dec							
2010	60,997	0%							
2011	53,504	-12%							
2012	45,778	-14%							
2013	62,530	37%							
2014	79,143	27%							
2015	76,589	-3%							
2016	49,685	-35%							
2017	46,253	-7%							
2018	53,178	15%							
2019	63,895	20%							
2020	63,100	-1%							
2021	51,300	-19%							



	Real Property (In millions	;)
Year	Amount	Inc/Dec
2010	22,202	0%
2011	78,966	256%
2012	89,049	13%
2013	88,662	0%
2014	35,125	-60%
2015	89,785	156%
2016	53,607	-40%
2017	48,710	-9%
2018	40,778	-16%
2019	37,548	-8%
2020	61,700	64%
2021	43,000	-30%



General Fund Expenditures by Department

DEPARTMENT / AGENCIES	2019	2020	2021
Virgin Islands Legislature	23,000,104	23,000,000	20,725,000
Department of Justice	12,777,786	18,920,851	17,658,312
Superior Court	10,111,976	-	-
Judicial Council	113,046	114,761	103,285
Supreme Court	25,319,724	35,246,781	31,722,103
Bureau of Corrections	30,779,522	37,730,753	29,698,755
Office of the Governor	8,647,001	10,849,103	10,966,511
Office of Management & Budget	7,839,764	24,015,801	24,044,307
Division of Personnel	41,530,928	58,548,205	42,040,918
Office of Collective Bargaining	699,834	932,153	763,395
Virgin Islands Territorial Emergency Management Agency	4,279,640	5,316,934	4,699,049
Virgin Islands Fire Services	21,583,715	23,361,352	23,126,380
Public Defender's Office	3,946,509	5,587,702	4,888,368
Bureau of Information Technology	4,916,345	12,065,764	7,833,588
Virgin Islands Energy Office	1,034,987	1,333,431	1,181,256
Office of the Adjutant General	555,096	2,316,511	1,813,127
Office of Veteran Affairs	969,357	1,106,096	908,998
Office of the Lt. Governor	6,995,196	11,883,326	6,895,517
Virgin Islands Election System	2,078,564	2,023,725	1,568,832
Board of Elections	175,903	146,079	127,828
Board of Education	1,601,388	2,439,341	1,558,632
Bureau of Internal Revenue	11,011,358	13,941,943	11,738,120
Virgin Islands Office of the Inspector General	2,063,733	3,087,424	2,447,334
Bureau of Motor Vehicles	1,777,114	2,387,262	2,186,216
Department of Labor	8,737,702	15,469,808	8,069,238
Department of Licensing & Consumer Affairs	2,985,129	4,193,913	3,398,876
Department of Finance	20,001,101	19,411,373	18,779,059
Virgin Islands Department of Education	161,456,350	180,269,491	167,807,284
Career & Technical Educ. Board	356,335	509,250	358,309
Virgin Islands Police Department	73,370,703	65,294,013	60,758,666
Law Enforcement Planning Commission	648,788	834,026	763,736
Department of Property & Procurement	10,188,969	11,624,047	10,101,950
Department of Public Works	17,130,730	21,580,701	18,097,628
Virgin Islands Waste Management Authority	28,393,750	24,052,846	21,647,561
Department of Health	27,930,915	34,069,319	32,613,642
Schneider Regional Medical Center	21,788,453	25,000,000	22,500,000
Juan F. Luis Hospital	19,930,265	23,500,000	21,150,000
Department of Human Services	47,301,686	74,416,325	55,188,212
Department of Planning & Natural Resources	5,252,628	9,852,994	7,292,186
Department of Agriculture	3,499,801	4,902,188	4,279,118
Department of Sports, Parks & Recreation	5,640,457	7,736,165	6,832,390
University of the Virgin Islands	36,780,025	33,629,059	28,776,153
Department of Tourism	2,016,720	3,082,804	2,452,509
Scholarships/ Miscellaneous		35,561,448	1,545,566
Public Employees Relations Board	1,289,691	1,475,301	1,496,909
Labor Management Committee	172,871	175,000	175,000
TOTAL GENERAL FUND	718,681,659	892,995,369	742,779,823
	, , , , , , , , , , , , , , , , , , ,		

General Fund – Budget Category

DEPARTMENT / AGENCIES	PERSONNEL SERVICES	FRINGE BENEFITS	SUPPLIES	OTHER SRVCS. CHRGS.	UTILITIES	CAPITAL OUTLAYS	MISC.	GRAND TOTAL
Virgin Islands Legislature	-	-	-	25,000	-	-	20,700,000	20,725,000
Department of Justice	8,369,344	3,014,471	442,433	5,712,064	_	120,000	-	17,658,312
Judicial Council	-	-	-	-	-	-	103,285	103,285
Supreme Court	-	-	-	-	-	-	31,722,103	31,722,103
Bureau of Corrections	10,663,623	5,016,642	1,421,000	12,547,490	-	50,000	-	29,698,755
Office of the Governor	4,656,290	1,879,671	382,000	3,201,550	450,000	397,000	-	10,966,511
Office of Management & Budget	8,158,557	3,706,330	36,500	7,167,501	_	180,000	4,795,419	24,044,307
Division of Personnel	2,395,632	1,076,956	45,000	38,483,330	-	-	40,000	42,040,918
Office of Collective Bargaining	396,246	174,057	31,000	162,092	_	-	-	763,395
VITEMA	2,817,484	1,315,415	29,468	536,682	_	-	-	4,699,049
Virgin Islands Fire Services	15,518,006	7,086,208		522,166	_	-	-	23,126,380
Public Defender's Office	-	-	-	-	_	-	4,888,368	4,888,368
Bureau of Information Technology	1,208,094	454,340	69,000	6,102,154	_	-	-	7,833,588
Virgin Islands Energy Office	647,849	304,634	24,000	200,773	_	4,000	-	1,181,256
Office of the Adjutant General	557,529	221,801	124,133	764,108	-	145,556	-	1,813,127
Office of Veteran Affairs	260,123	133,218	10,000	493,859	_	11,798	-	908,998
Office of the Lt. Governor	4,063,231	2,087,994		744,292	_	-	-	6,895,517
Virgin Islands Election System	-	-	-	-	-	-	1,568,832	1,568,832
Board of Elections	-	-	-	-	-	-	127,828	127,828
Board of Education	826,751	366,473	34,493	330,915	_	-	-	1,558,632
Bureau of Internal Revenue	6,310,184	2,993,198	167,000	2,167,738	-	100,000	-	11,738,120
VI Office of the Inspector General	-	-	-	-	-	-	2,447,334	2,447,334
Bureau of Motor Vehicles	1,430,397	755,819	-	-	_	-	-	2,186,216
Department of Labor	3,098,814	2,043,949	150,258	2,756,217	-	20,000	-	8,069,238
Department of Lic. & Consumer Affairs	2,004,703	967,493	15,500	411,180	-	-	-	3,398,876
Department of Finance	2,363,380	1,018,692	146,845	14,942,542	_	307,600	-	18,779,059
Virgin Islands Department of Education	100,665,935	50,160,115	2,576,369	10,777,754	-	-	3,627,111	167,807,284
Career & Technical Educ. Board	119,004	93,510	10,482	135,313	_	-	-	358,309
Virgin Islands Police Department	36,623,638	13,647,101	3,908,664	6,448,460	_	130,802	-	60,758,666
Law Enforcement Planning Commission	434,666	188,907	14,329	125,834	-	-	-	763,736
Department of Property & Procurement	1,854,430	879,615	20,000	7,347,905	-	-	-	10,101,950
Department of Public Works	6,718,141	3,198,034	386,906	7,581,547	_	213,000	-	18,097,628
VI Waste Management Authority					-	-	21,647,561	21,647,561
Department of Health	13,437,240	6,006,240	276,525	12,893,637	-	-	-	32,613,642
Schneider Regional Medical Center					-	-	22,500,000	22,500,000
Juan F. Luis Hospital					_	_	21,150,000	21,150,000
Department of Human Services	17,352,759	8,921,719	841,587	28,037,147	-	35,000	-	55,188,212
Department of Planning & Nat. Resources	3,421,576	1,692,963	145,541	2,032,106	_	_	_	7,292,186
Department of Agriculture	2,421,844	1,207,275		650,000	_	-	-	4,279,118
Department of Sports, Parks & Rec.	4,168,702	2,128,664	199,089	335,935	-	-	-	6,832,390
University of the Virgin Islands			_	-	-	-	28,776,153	28,776,153
Department of Tourism	1,687,658	764,851	-	-	-	_	-	2,452,509
Scholarships	-	-	-	_	-	_	1,545,566	1,545,566
Public Employees Relations Board	-	-	-	-	-	-	1,496,909	1,496,909
Labor Management Committee	-	-	-	-	_	-	175,000	175,000
TOTAL GENERAL FUND	264,651,830	123,506,355	11,508,122	173,637,291	450,000	1,714,756	167,311,469	742,779,823

Summary of Appropriation

		INTERNAL A		0451555411			TRANS		
DEPARTMENTS/AGENCIES	GENERAL FUND	INTERNAL REVENUE MATCHING FUND	GOVERNMENT INSURANCE FUND	CARIBBEAN BASIN INITIATIVE FUND	TOURISM REVOLVING	INDIRECT COST FUND	TRANS- PORTATION TRUST FUND	OTHER FUNDS	TOTALS
Virgin Islands Legislature	20,725,000	-	-	-	-	-	-	-	20,725,000
Dept Of Justice	17,658,312	-	-	-	-	-	-	-	17,658,312
Judicial Council	103,285	-	-	-	-	-	-	-	103,285
Supreme Court	31,722,103	-	-	-	-	-	-	-	31,722,103
Bureau of Correction	29,698,755	-	-	-	-	-	-	-	29,698,755
Office of The Governor	10,966,511	-	-	-	-	-	-	-	10,966,511
Office of Management & Budget	24,044,307	-	-	-	300,000	1,558,500	-	-	25,902,807
Division of Personnel	42,040,918	-	-	-	-	530,867	-	-	42,571,785
Office of Collective Bargaining	763,395								763,395
VITEMA	4,699,049	-	-	-	-	-	-	-	4,699,049
Virgin Islands Fire Services	23,126,380	-	-	-	-	-	-	-	23,126,380
Public Defender's Office	4,888,368	-	-	-	-	-	-	-	4,888,368
Bureau of Info. Tech	7,833,587	-	-	-	-	-	-	-	7,833,587
Virgin Islands Energy Office	1,181,256	-	-	-	-	-	-	-	1,181,256
Office of The Adjutant General	1,813,127	-	-	-	-	-	-	-	1,813,127
Office of Veteran Affairs	908,998	_	-	-	_	-	-	-	908,998
Office of Lt. Governor	6,895,517	_	-	-	-	-	-	-	6,895,517
Virgin Islands Election System	1,568,832	_	-	-	_	-	-	-	1,568,832
Board of Elections	127,828	-	-	-	-	-	-	-	127,828
Board of Education	1,558,632	_	-	_	_	-	_	-	1,558,632
Internal Revenue Bureau	11,738,120	_	-	_	_	-	_	-	11,738,120
Virgin Islands Inspector General	2,447,334	_	_	_	_	_	-	-	2,447,334
Bureau of Motor Vehicles	2,186,216	_	-	_	_	-	1,000,000	-	3,186,216
Department of Labor	8,069,238	-	1,790,912	-	-	-	-	-	9,860,150
Licensing & Consumer Affairs	3,398,876	-	-	-	-	-	-	1,794,456	5,193,332
Department of Finance	18,779,059	1,000,000	1,102,525	_	_	112,023	_	-	20,993,607
Virgin Islands Department of Education	167,807,284	-	-	_	500,000	-	_	-	168,307,284
Career & Technical Educ. Board	358,309	-	-	-	-	-	-	-	358,309
Virgin Islands Taxicab Commission	-		-	_	_	_	-	830,840	830,840
Virgin Islands Police Department	60,758,666	-	-	-	850,000	-	-	-	61,608,665
Law Enforcement Planning Commission	763,736		-	-	-	-	-	-	763,736
Department of Property & Proc	10,101,950	-	-	-	-	185,000	-	7,220,174	17,507,124
Department of Public Works	18,097,628	_	-	_	300,000	-	_	1,500,000	19,897,628
VI Waste Management Authority	21,647,561		-	-	300,000	-	-	7,000,000	28,947,561
Virgin Islands Department of Health	32,613,642	-	-	-	-	-	-	2,964,136	35,577,778
Schenieder Regional Medical Center	22,500,000							_,,,,,,,,,	22,500,000
Juan F. Luis Hospital	21,150,000	_	-	_	_	-	_	-	21,150,000
Department of Human Services	55,188,212	-	-	-	-	-	-	-	55,188,212
Department of Planning and Nat	7,292,186	_	_		_	-	_	-	7,292,186
Department of Agriculture	4,279,118	-	-	-	1,000,000	-	-	-	5,279,118
Dept Sports Parks & Recreation	6,832,390	-	-	_	500,000	_	-	-	7,332,390
University of The Virgin Islands	28,776,153	-	-	-	-	-	-	-	28,776,153
Department of Tourism	2,452,509	-	-	_	765,000	-	_	_	3,217,509
Scholarships	1,545,566				- 33,000				1,545,566
Public Employees Relations Board	1,496,909				_				1,496,909
Labor Management Committee	175,000				_				175,000
Other Contributions		43,219,112		8,500,000	_		10,000,000	78,960	61,798,072
GRAND TOTALS	742,779,823		2,893,437	8,500,000	4 515 000	2,386,390	11,000,000	21,388,566	837,682,326
Other Funds	172,119,023	77,213,112	2,033,437	0,300,000	7,313,000	2,300,330	11,000,000	21,300,300	001,002,020

Other Funds

Bureau of Motor Vehicles (2094) DLCA (Public Services Commission 6032) Taxicab Commission (Taxi Revolving Fund 2114) Prop & Proc (Business/Commercial 6028)

Public Works (Anti-Litter 2043)

VI Waste Management Authority (Anti-Litter 2043)
VI Waste Management Authority (STJ Capital 3019)
VI Waste Management Authority (Sewer Wastewater 2066)
Health (Health Revolving Fund 6079)
Public Works (STJ Capital 3019)

Three Year Expenditure Report

		Three Ye	ar Expenditure F	Report (2019-	2021) <u> </u>			
			Fiscal Year 2019 ACTUAL		Year 2020 D ESTIMATED	Fiscal Year 2021 RECOMMENDED PROJECTED		
Departments/ Agencies	Funding Source	Appropriated	Non-appropriated	Appropriated	Non-appropriated	Appropriated	Non-appropriate	
Legislative	General Fund	23,000,104	-	23,000,000 23,000,000	-	20,725,000		
	Sub-total Total	23,000,104	23,000,104	23,000,000	23,000,000	20,725,000	20,725,	
Superior Court	General Fund	10,111,976	-	-	-	-		
ouperior court	Sub-total Total	10,111,976	40 444 076	-	-	-		
	TOTAL		10,111,976		-			
	General Fund	113,046	_	114,761	_	103,285		
Judicial Council	Sub-total	113,046	_	114,761	-	103,285		
	Total	,	113,046	,	114,761	,	103,	
Supreme Court	General Fund	25,319,724	-	35,246,781	-	31,722,103		
	Sub-total Total	25,319,724	25,319,724	35,246,781	35,246,781	31,722,103	31,722,	
			, ,				, ,	
Public Defender's	General Fund	3,946,509	-	5,587,702	_	4,888,368		
Office	Sub-total	3,946,509	-	5,587,702	-	4,888,368		
	Total		3,946,509		5,587,702		4,888,	
	General Fund	2,078,564		2,023,725	_	1,568,832		
I Election System	Sub-total	2,078,564		2,023,725	-	1,568,832		
	Total		2,078,564		2,023,725		1,568,	
oard of Elections	General Fund Sub-total	-	-	-		127,828 127,828		
	Total	-	-	-	-	127,020	127,	
oard of Elections -	General Fund	87,952	-	73,040	-	-		
STT/STJ	Sub-total	87,952	07.053	73,040	72.040	-		
	Total		87,952		73,040			
oard of Elections -	General Fund	87,952	_	73,040	_			
STX	Sub-total	87,952	-	73,040	-	_		
	Total		87,952		73,040			
1.051 4	General Fund	1,601,388	-	2,439,341	-	1,558,632		
oard of Education	Sub-total	1,601,388	-	2,439,341	-	1,558,632		
	Total		1,601,388		2,439,341		1,558,	
ffice of Inspector	General Fund	2,063,733	_	3,087,424	_	2,447,334		
General	Sub-total	2,063,733	-	3,087,424	-	2,447,334		
	Total	,,	2,063,733	,,,,,,,	3,087,424	, , ,	2,447,	
Concrar	Total							
Ceneral	1000							
Bd. of Career & Technical Voc	General Fund Sub-total	356,335 356,335	:	509,250 509,250	<u>.</u>	358,309 358,309		

		Three Year	Expenditure Re	nort (2019-20	021)		
			ear 2019	Year 2020	Fiscal Year 2021		
		AC	TUAL	APPROVE	D ESTIMATED	RECOMMEN	DED PROJECTED
Departments/ Agencies	Funding Source	Appropriated	Non-appropriated	Appropriated	Non-appropriated	Appropriated	Non-appropriated
	General Fund	28,393,750	-	24,052,846	-	21,647,561	
V.I. Waste	STJ Cap. Improve.	1,000,000	-	2,456,250	-	1,000,000	
Management	Tourism Adv. Revol.	300,000	-	300,000	-	300,000	
Agency	Anti-Litter Beaut.	5,000,000	-	7,708,333	-	5,000,000	
Agency	Sewer Fund	-	-	1,500,000	-	1,000,000	
	Sub-Total	34,693,750	-	36,017,429	-	28,947,561	22 24 - 22
	Total		34,693,750		36,017,429		28,947,56
Schneider Regional	General Fund	21,788,453	-	25,000,000	-	22,500,000	
Medical Center	Sub-total	21,788,453	-	25,000,000	-	22,500,000	
	Total		21,788,453		25,000,000		22,500,00
Governor Juan F.	General Fund	19,930,265	-	23,500,000	-	21,150,000	
Luis Hospital	Sub-Total	19,930,265	-	23,500,000	-	21,150,000	
	Total		19,930,265		23,500,000		21,150,00
University of the	General Fund	36,780,025	-	33,629,059	-	28,776,153	
Virgin Islands	Sub-total	36,780,025	-	33,629,059	-	28,776,153	
	Total		36,780,025		33,629,059		28,776,15
	General Fund	12,777,786	-	18,920,851	-	17,658,312	
Department of	Federal Funds	-	4,837,382	-	5,597,584	-	9,121,28
Justice	Sub-total	12,777,786	4,837,382	18,920,851	5,597,584	17,658,312	9,121,28
	Total		17,615,168		24,518,435		26,779,59
	General Fund	30,779,522	- 1	37,730,753	- 1	29,698,755	
Bureau of	Federal Funds	-	_	-	882,528	-	
Corrections	Sub-total	30,779,522	_	37,730,753	882,528	29,698,755	
	Total		30,779,522	, ,	38,613,281		29,698,75
Office of the	General Fund	8,647,001	- 1	10,849,103	-	10,966,511	
Governor	Sub-total	8,647,001	-	10,849,103	-	10,966,511	
	Total		8,647,001		10,849,103		10,966,51
Office of	General Fund	7,839,764	- [24,015,801	-	24,044,307	
Management &	Tourism Revolving	-	-	-	-	300,000	
Budget	Indirect Cost Fund	1,004,562	-	1,884,798	-	1,558,500	
Duuget	Sub-total	8,844,326	-	25,900,599	-	25,902,807	
	Total		8,844,326		25,900,599		25,902,80
Office of Collective	General Fund Sub-total	699,834	-	932,153	-	763,395	
Bargaining	Total	699,834	699,834	932,153	932,153	763,395	763,39
			000,004		03£,100		100,00
	General Fund	41,530,928	_	58,548,205	_	42,040,918	
	Indirect Cost Fund	549,056		530,867	-	530,867	
Division of				000,007	-	000,007	
Division of Personnel		-	54 508	<u>.</u>	108 066	_	28 20
Division of Personnel	Training Revolving Sub-total	42,079,984	54,508 54,508	59,079,072	108,066 108,066	- 42,571,785	28,20 28,20

		Three Year Expenditure Report (2019-2021) Fiscal Year 2019 ACTUAL Fiscal Year 2020 APPROVED ESTIMATED				Fiscal Year 2021 D RECOMMENDED PROJECTED		
Departments/ Agencies	Funding Source	Appropriated	Non-appropriated	Appropriated	Non-appropriated	Appropriated	Non-appropriated	
	General Fund	4,279,640	-	5,316,934	-	4,699,049		
V. I. Territorial	Emer. Svc. Special Fund	_	965,914		681,212	· · · · -	1,168,91	
Emergency	Disaster Relief Fund (Dept	950) -	, -	-	387,825	_	, ,	
Mgt Agency	Federal Funds	-	2,051,559	_	3,072,851	_	7,995,9	
wigt Agency	Sub-total	4,279,640	3,017,473	5,316,934	4,141,888	4,699,049	9,164,8	
	Total	., 0,0 .0	7,297,113	0,0.0,00.	9,458,822	1,000,010	13,863,8	
	Total		1,291,113		5,430,022		13,003,0	
	General Fund	21,583,715	-	23,361,352	-	23,126,380		
Virgin Islands	Emer. Svc. Special	-	603,182	-	292,537	-	762,7	
Fire Service	Fire Svc. Emer.	-	523,676	-	526,769	-	696,4	
	Federal Funds	-	604,381	-	125,888	-	910,8	
	Sub-total	21,583,715	1,731,239	23,361,352	945,194	23,126,380	2,370,0	
	Total		23,314,954		24,306,546		25,496,4	
Bureau of	General Fund	4,916,345		12,065,764		7,833,588		
Information	Sub-total	4,916,345		12,065,764		7,833,588		
Technology	Total	4,910,343	4,916,345	12,003,705	12,065,764	7,055,500	7,833,5	
	General Fund	1,034,987	_	1,333,43	1 -	1,181,256		
	Federal Funds	1,034,907	376,026		1,689,108	1,101,230	522,5	
V.I. Energy Office	Sub-total	1,034,987	376,026	1,333,43		1,181,256	522,5	
	Total	1,034,967	1,411,013	1,333,43	3,022,539	1,101,230	1,703,8	
	General Fund	555,096	-	2,316,511	-	1,813,12	7	
Adjutant General	Federal Funds	-	2,296,522	-	5,220,273		- 5,316,5	
	Sub-total	555,096	2,296,522	2,316,511	5,220,273	1,813,12	7 5,316,5	
	Total		2,851,618		7,536,784		7,129,6	
Office of	General Fund	969,357	-	1,106,096	-	908,99	8	
Veterans Affairs	Sub-total	969,357	-	1,106,096	-	908,99		
	Total		969,357		1,106,096		908,9	
	General Fund	6,995,196		11,883,326		6,895,51	7	
	Comm. Ins. Admin. Fund		2,520,062	11,000,020	3,005,399	0,090,51	- 2,977,4	
	Corp. Div. Revolving Fun		2,520,062	_	396,888		- 2,977,4 - 429,4	
Office of Lt.	Financial Svc. Fund	_	3,168,837	-	2,755,171		- 429,4 - 6,362,9	
Governor	Tax Asses Revol. Fund	_	448,410	_	582,304		- 6,362,9 - 465,0	
Governor	GIS Data Access Fund	-		-	203,900			
		_	5,000	-	•		- 25,0	
	Rec. of Deed Revol. Fund		164,670	44 000 000	227,557	0.005.54	200,0	
	Sub-total Total	6,995,196	6,602,837 13,598,033	11,883,326	7,171,219 19,054,545	6,895,51	7 10,459,9 17,355,4	
	General Fund	648,788	-	834,026		763,73	6	
	General i unu	,						
LEPC	Federal Funds	-	2,128,366	_	2,477,917		- 2,710,3	
LEPC		648,788	2,128,366 2,128,366	- 834,026	2,477,917 2,477,917	763,73	- 2,710,3 6 2,710,3	

	Three Year Expenditure Report (2019-2021)										
		Fiscal Y	rear 2019 FUAL	Fiscal	Year 2020 ESTIMATED		Year 2021 DED PROJECTED				
Departmer Agencie	Funding Source	Appropriated	Non-appropriated	Appropriated	Non-appropriated	Appropriated	Non-appropriated				
Bureau of Int		11,011,358	-	13,941,943	-	11,738,120	-				
Revenue	Sub-total Total	11,011,358	11,011,358	13,941,943	13,941,943	11,738,120	- 11,738,120				
	10.01		11,011,000		10,011,010		11,100,120				
	General Fund	1,777,114	-	2,387,262	-	2,186,216	-				
Bureau of M		•	-	1,000,000	-	1,000,000	-				
Vehicles			1,368,147	-	1,544,272	-	1,619,106				
	Sub-Total	2,553,346	1,368,147	3,387,262	1,544,272 4,931,534	3,186,216	1,619,106				
	Total		3,921,493		4,931,534		4,805,322				
	General Fund	8,737,702	-	15,469,808	-	8,069,238	_				
	Govt. Insurance Fun		-	4,235,782	-	1,790,912	_				
Department of Labor	t of At-Risk Disadvtge. Y	outl -	58,625	· · ·	36,193	· · · -	31,150				
	Dept. Indirect Cost	-	475,419	-	385,147	-	448,281				
	Federal Funds	-	7,713,526	-	6,223,962	-	6,726,996				
	Sub-total Total	14,403,113	8,247,570 22,650,683	19,705,590	6,645,302 26,350,892	9,860,150	7,206,427 17,066,577				
	10111		,,,,,,,,				,000,0				
V. I. Labor N	Mgmt General Fund	172,871	_	175,000	_	175,000					
Committe		172,871	-	175,000	-	175,000					
	Total		172,871		175,000		175,000				
Public Empl		1,289,691	-	1,475,301	-	1,496,909	-				
Relations B	oard Sub-total Total	1,289,691	1,289,691	1,475,301	1,475,301	1,496,909	1,496,909				
	Total		1,200,001		1, 110,001		1,100,000				
Departmen	t of General Fund	2,985,129	-	4,193,913	-	3,398,876					
icensing & Co			561,782		660,343	-	550,000				
Affairs	Sub-total	2,985,129	561,782	4,193,913	660,343	3,398,876	550,000				
	Total		3,546,911		4,854,256		3,948,876				
	Duk Com Com Dave	4.744.000		2 000 055		4 704 457					
Public Serv	Dock Spec & Lifeline	, ,	-	3,069,955	-	1,794,457 -	-				
Commissi	Sub-total	1,744,890	-	3,069,955	-	1,794,457	-				
	Total		1,744,890		3,069,955		1,794,457				
	General Fund	-		-		-					
Taxicab Commission		694,533	-	832,718	-	830,840 830,840					
Taxicab Com		604 533									
Taxicab Com	Sub-total Total	694,533	694,533	832,718	832,718		830,840				
Taxicab Com	Sub-total	694,533	694,533	832,/18	832,718	030,040	830,840				
Taxicab Com	Sub-total Total General Fund	20,001,101	694,533	19,411,373	832,718	18,779,059	830,840				
	Sub-total Total General Fund Govt. Ins. Fund	20,001,101 643,293	-	19,411,373 1,001,244	-	18,779,059 1,102,525	830,840				
	Sub-total Total General Fund Govt. Ins. Fund Indirect Cost Fund	20,001,101		19,411,373	-	18,779,059	- - -				
Taxicab Com	Sub-total Total General Fund Govt. Ins. Fund	20,001,101 643,293	-	19,411,373 1,001,244	-	18,779,059 1,102,525	830,840 - - 79,582 79,582				

		ree Year Exp	enditure Repo	rt (2019-202	21)		
	•	Fiscal	ear 2019	Fiscal Y	ear 2020		Year 2021
Departments/Agenci	es Funding Source	Appropriated	TUAL Non-appropriated	Appropriated	ESTIMATED Non-appropriated	Appropriated	ED PROJECTED Non-appropriated
Departments/Agench	es I unumy source	Appropriated	Non-appropriated	Appropriateu	Non-appropriated	Арргорпасеи	Non-appropriateu
	Carib. Basin Initia. Fund	8,500,000		8,500,000	-	8,500,000	-
	Internal Rev. Match. Fund Interest Revenue Fund	12,300,000	_	16,500,000	-	43,219,112	_
	Trans. Trust Fund	11,500,000		11,500,000	-	10,000,000	-
	Racino Revenue Fund Union Arbitration Fund	-		100,000	_	78,960 -	-
Finance Inter-fund Transfers	St. Croix Capital Improv.	2,000,000		2,000,000		1 000 000	-
Hansiers	Crisis Intervention Tourism Ad. Rev. Fund	1,000,000		1,000,000 4,000,000		1,000,000	-
	Community Facilities Trust Intr. Earned Debt Svc. Rsv.	2,700,000 1,100,000		1,100,000	-		-
	V.I. Insurance Guar. Fund	12,500,000	-	13,500,000	-	.	-
	Sub-total Total	51,600,000	51,600,000	58,200,000	- 58,200,000	62,798,072	62,798,072
	General Fund	161,456,350	-	180,269,491	-	167,807,284	, ,
	General Fund	358,078		621,585		500,000	_
	Casino Revenue Fund JROTC Fund	-	313,994 11,869	-	393,641 19,857	-	381,000 1,945
Department of Education	Adult Edu. Fund	-	2,823,694	-	1,391,415	-	2,828,830
Education	Education Initiative Textbook Reimburse		227,276 680,909		452,506 653,771		135,000 400,550
	Departmental Indirect Cost	-	26,488,547	-	25,215,154	-	24,434,164
	Sub-total Total	161,814,428	30,546,289 192,360,717	180,891,076	28,126,344 209,017,420	168,307,284	28,181,489 196,488,773
	Total		132,300,717		203,017,420		130,400,773
		07.000.045		0.1.000.010		00.040.040	
	General Fund Health Rev. Fund	27,930,915 2,001,931	-	34,069,319 3,295,850	-	32,613,642 2,964,136	-
Department of	Emer. Serv. Special Fund	-	603,515	-	588,967	-	531,624
Health	Casino Revenue Fund Departmental Indirect Cost	-	1,170,762 529,171	-	1,426,816 98,353	-	75,000 1,100,604
	Federal Funds	-	21,233,943	-	38,878,782	-	19,253,076
	Sub-total Total	29,932,846	23,537,391 53,470,237	37,365,169	40,992,918 78,358,087	35,577,778	20,960,304 56,538,082
	General Fund	47,301,686	-	74,416,325	-	55,188,212	_
	Crisis Inter. Fund	-	1,436,727		1,232,540	· · · -	
Department of	Departmental Indirect Cost Pharma. Asst. Fund	-	195,420 1,162,023	-	3,549,628	-	2,055,346
Human Services	Home for the Aged Fund	-	250,949	-	333,834	-	288,000
	Federal Funds Sub-total	47,301,686	128,480,204 131,525,323	74,416,325	177,954,314 183,070,316	55,188,212	154,795,580 157,138,926
	Total		178,827,009		257,486,641		212,327,138
	Conoral Fund	E 050 600		0.952.004		7 202 400	
	General Fund Departl. Indirect Cost	5,252,628 -	113,740	9,852,994 -	56,739	7,292,186	35,000
Demonstrate of	Natural Resources Recla.	-	2,269,595	-	4,932,541	-	2,417,545
Department of Planning & Natural	Coastal Protection Fund Air Pollution Fund	-	145,889 209,792	-	106,931 375,788	-	109,556 373,763
Resources	Fish and Game Fund	-	104,152	-	-	-	97,191
	Legal Publication Federal Funds	-	9,823 11,328,161	-	11,762,694	-	44,382 54,038,788
	Sub-Total	5,252,628	14,181,152	9,852,994	17,234,693	7,292,186	57,116,225
	Total		19,433,780		27,087,687		64,408,411
		0.400.65		1000 (55	_		
	General Fund Tour. Adv. Revolving Fund	3,499,801 197,708		4,902,188 1,555,099	-	4,279,118 1,000,000	-
Department of Agriculture	Agri. Revol. Fund	-	314,748	-	387,455	-	87,917
Agriculture	Veterinary Medicine STX Thoroughbred Fund	-	6,091 270	-	-	-	14,663
	Federal Funds	-	170,203	-	219,910	_	87,740
	Sub-Total Total	3,697,509	491,312 4,188,821	6,457,287	607,365 7,064,652	5,279,118	190,320 5,469,438
			i, 100,021		.,00 -1 ,002		0,700,700

Three Year Expenditure Report (2019-2021)

			ear 2019 FUAL		'ear 2020 ESTIMATED		ear 2021 D PROJECTED
Departments/ Agencies	Funding Source	Appropriated	Non-appropriated	Appropriated	Non-appropriated	Appropriated	Non-appropriate
Department of	General Fund	5,640,457	-	7,736,165	-	6,832,390	-
ports, Parks & Rec.	Tour. Adv. Rev. Fund	350,456	-	867,490	-	500,000	-
	Sub-Total	5,990,913	-	8,603,655	-	7,332,390	-
	Total		5,990,913		8,603,655		7,332,390
	General Fund	2,016,720	-	3,082,804	-	2,452,509	-
Department of Tourism	Tour. Adv. Rev. Fund Federal Funds	1,465,000	(2,447,471)	4,860,000	26,000,000	765,000 -	13,000,000
	Sub-Total Total	3,481,720	(2,447,471) 1,034,249	7,942,804	26,000,000 33,942,804	3,217,509	13,000,000 16,217,509
	Total		1,034,249		33,942,004		10,217,509
	General Fund	17,130,730	-	21,580,701	-	18,097,628	-
	STJ Cap. Improve. Fund	816,326	-	637,351	-	500,000	
	Public Transport Fund	4,954,346		3,830,751		000 000	4,642,016
Department of Public Works	Tourism Revolving Fund Anti-Litter & Beau, Fund	621,498	-	1,149,273 1,456,740	-	300,000	-
Public Works	Public Parking Lot Fund	946,698	72,578	1,430,740	265,990	1,000,000	226,012
	Federal Funds	_	4,632,277	-	4,502,572	-	1,390,198
	Sub-Total	24,469,598	4,704,855	28,654,816	4,768,562	19,897,628	6,258,226
	Total	2 1, 100,000	29,174,453	20,00 .,0 .0	33,423,378	.0,00.,020	26,155,854
Miscellaneous	General Fund	-	-	35,561,448	-	1,545,566	-
Miscellaneous	Sub-total	-	-	35,561,448	-	1,545,566	-
	Total		•		35,561,448		1,545,566
	General Fund	10,188,969	_	11,624,047	_	10,101,950	_
	Bus. & Com. Prop. Revol. Fund	3,643,609	_	6,108,158	_	7,220,174	_
Department of	Indirect Cost Fund	179,149	_	185,310	_	185,000	_
Property and	Printing Production	-	602,230	-	176,378	-	453,000
Procurement	Central Warehouse Revol. Fund	-	977,004	_	740,760	_	873,000
	Central Motor pool Revol. Fund	-	1,468,425	-	484,919	-	702,780
	Sub-total	14,011,727	3,047,659	17,917,515	1,402,057	17,507,124	2,028,780
	Total		17,059,386		19,319,572		19,535,904
	General Fund	73,370,703	-	65,294,013	-	60,758,666	-
	Tour. Adv. Revolving Fund	683,907	_	(1,303,617)	_	850,000	-
VI Police	Peace Officer Training Fund	•	-	, , ,	-	ŕ	-
Department	VIPD Training Academy Fund	-	50,000	-	138,396	-	-
	Federal Funds	-	2,452,937	-	4,565,143	-	3,602,575
	Sub-Total	74,054,610	2,502,937	63,990,396	4,703,539	61,608,666	3,602,575
	Total		76,557,547		68,693,935		65,211,241
	Total		· · ·				
	Total General Fund	718,681,659		892,995,369		742,779,823	
	Total General Fund Cost Saving Initiatives	· · · · · -		· · · · · -		-	
	Total General Fund Cost Saving Initiatives Net General Fund	718,681,659		892,995,369		742,779,823	
Annronriated	Total General Fund Cost Saving Initiatives Net General Fund Total Other Appropriated Func	718,681,659 28,864,149		892,995,369 42,686,229		742,779,823 33,104,434	
Appropriated Funds	Total General Fund Cost Saving Initiatives Net General Fund Total Other Appropriated Func Sub-Total Appropriated	718,681,659 28,864,149 747,545,808		892,995,369 42,686,229 935,681,598		742,779,823 33,104,434 775,884,257	
Appropriated Funds	Total General Fund Cost Saving Initiatives Net General Fund Total Other Appropriated Func Sub-Total Appropriated Interfund Transfers	718,681,659 28,864,149 747,545,808 (40,536,727)		892,995,369 42,686,229 935,681,598 (45,932,540)		742,779,823 33,104,434 775,884,257 (62,798,072)	
	Total General Fund Cost Saving Initiatives Net General Fund Total Other Appropriated Func Sub-Total Appropriated	718,681,659 28,864,149 747,545,808		892,995,369 42,686,229 935,681,598		742,779,823 33,104,434 775,884,257	
	Total General Fund Cost Saving Initiatives Net General Fund Total Other Appropriated Func Sub-Total Appropriated Interfund Transfers Debt Service	718,681,659 28,864,149 747,545,808 (40,536,727) 98,511,790		892,995,369 42,686,229 935,681,598 (45,932,540) 63,879,630		742,779,823 33,104,434 775,884,257 (62,798,072) 69,189,352	
	Total General Fund Cost Saving Initiatives Net General Fund Total Other Appropriated Func Sub-Total Appropriated Interfund Transfers Debt Service Sub-Total Adj. Appr. Total Appropriated Funds	718,681,659 28,864,149 747,545,808 (40,536,727) 98,511,790 57,975,063		892,995,369 42,686,229 935,681,598 (45,932,540) 63,879,630 17,947,090		742,779,823 33,104,434 775,884,257 (62,798,072) 69,189,352 6,391,280	
	Total General Fund Cost Saving Initiatives Net General Fund Total Other Appropriated Func Sub-Total Appropriated Interfund Transfers Debt Service Sub-Total Adj. Appr. Total Appropriated Funds Total Federal Funds ***	718,681,659 28,864,149 747,545,808 (40,536,727) 98,511,790 57,975,063	214,794,034	892,995,369 42,686,229 935,681,598 (45,932,540) 63,879,630 17,947,090	288,388,680	742,779,823 33,104,434 775,884,257 (62,798,072) 69,189,352 6,391,280	290,906,550
Funds	Total General Fund Cost Saving Initiatives Net General Fund Total Other Appropriated Func Sub-Total Appropriated Interfund Transfers Debt Service Sub-Total Adj. Appr. Total Appropriated Funds Total Federal Funds *** Total Other Non-Appropriated	718,681,659 28,864,149 747,545,808 (40,536,727) 98,511,790 57,975,063	24,158,372	892,995,369 42,686,229 935,681,598 (45,932,540) 63,879,630 17,947,090	54,804,513	742,779,823 33,104,434 775,884,257 (62,798,072) 69,189,352 6,391,280	41,942,043
	Total General Fund Cost Saving Initiatives Net General Fund Total Other Appropriated Func Sub-Total Appropriated Interfund Transfers Debt Service Sub-Total Adj. Appr. Total Appropriated Funds Total Federal Funds *** Total Other Non-Appropriated Sub-Total Non-Appropriated	718,681,659 28,864,149 747,545,808 (40,536,727) 98,511,790 57,975,063 805,520,871	24,158,372 238,952,406	892,995,369 42,686,229 935,681,598 (45,932,540) 63,879,630 17,947,090	54,804,513 343,193,193	742,779,823 33,104,434 775,884,257 (62,798,072) 69,189,352 6,391,280	41,942,043 332,848,593
Funds Non-	Total General Fund Cost Saving Initiatives Net General Fund Total Other Appropriated Func Sub-Total Appropriated Interfund Transfers Debt Service Sub-Total Adj. Appr. Total Appropriated Funds Total Federal Funds *** Total Other Non-Appropriated	718,681,659 28,864,149 747,545,808 (40,536,727) 98,511,790 57,975,063 805,520,871	24,158,372	892,995,369 42,686,229 935,681,598 (45,932,540) 63,879,630 17,947,090	54,804,513	742,779,823 33,104,434 775,884,257 (62,798,072) 69,189,352 6,391,280	290,906,550 41,942,043 332,848,593 108,408,089 441,256,682



U.S. Virgin Islands Federal Grants Summary

FEDERAL GRANTS	FY 2021
Total Federal Funds Received by OMB	\$290,906,550
Total Department of Interior Grants	\$24,548,912
Total Office of Disaster Recovery Grants	\$4,750,134,059
COVID-19 Funds	\$270,264,639
University of the Virgin Islands	\$78,969,320
Total Federal Grants	\$5,414,823,480

Federal Funds by Budget Category

DEPARTMENTS	PERSONNEL SERVICES	FRINGE BENEFITS	SUPPLIES	OTHER SRVCS. CHRGS.	UTILITIES	INDIRECT COST	CAPITAL OUTLAYS	GRAND TOTAL
Department of Justice	1,765,652	855,004	279,813	4,141,825	85,800	1,993,192	-	9,121,286
VITEMA	4,571,745	2,132,934	24,575	1,245,688	-	20,968	-	7,995,910
V.I. Fire Services	544,500	366,366	-	-	-	-	-	910,866
Vi Energy Office	85,490	48,217	52,190	336,647	-	-	-	522,544
Office of The Adjutant General	1,408,965	693,252	334,065	909,564	722,191	-	1,248,475	5,316,512
Department of Labor	3,152,864	1,432,767	302,307	1,363,816	2,000	473,242	-	6,726,996
Department of Education	6,475,856	3,116,226	4,365,082	9,407,055	-	944,224	125,721	24,434,164
V.I. Police Department	798,158	388,105	63,627	1,653,764	-	388,438	310,483	3,602,575
Law Enforcement Planning Commission	50,000	28,094	75,334	2,556,887	-	-	-	2,710,315
Department of Public Works	941,349	448,849	-	-	-	-	-	1,390,198
Department of Health	5,331,023	2,433,340	4,595,116	5,154,562	11,000	1,690,035	38,000	19,253,076
Department of Human Services	13,362,898	6,762,491	922,539	132,437,080	-	989,074	321,498	154,795,580
Dept. of Planning & Natural Resources	4,561,663	2,145,960	460,885	46,441,289	91,000	210,252	127,739	54,038,788
Department of Agriculture	-	-	12,550	75,190	-	-	-	87,740
GRAND TOTAL	43,050,163	20,851,605	11,488,083	205,723,367	911,991	6,709,425	2,171,916	290,906,550

				FY 2021	PROJECTED	
CFDA NO	TYPE OF ASSISTANCE	GRANT DESCRIPTION	MATCH RATIO FEDERAL/ LOCAL OR 100% FEDERAL	TOTAL AWARD	LOCAL MATCH AND/OR MOE FUNDS	GRANT PERIOD
ORG 110	DEPARTMENT	OF JUSTICE				
16.742	Formula	Paul Coverdell Forensic Science Improvement Grant Program	100%	272,275	-	01/01/21-12/31/2
16.750	Project	Support for Adam Walsh Act Implementation Grant Prog.	100%	400,000	-	10/01/20- 09/30/2
93.563	Formula	Child Support Enforcement	66/34%	7,849,011	4,043,430	10/01/20 - 09/30/2
93.597	Project	Grants to States for Access & Visitation Programs	100%	100,000	-	10/01/20 - 09/30/2
93.775	Formula	State Medicaid Fraud Control Unit TMENT OF JUSTICE	90/10%	500,000 9,121,286	4,043,430	10/01/20-09/30/2
TOTAL	NO TIO DEI AIN	THE CONTROL		3,121,200	4,040,400	
ORG 230	VI TERRITORIA	AL EMERGENCY MANAGEMENT AGENCY				
11.467	Project	Meteorological & Hydrologic Modernization Dev.	100%	151,117	-	09/01/20-08/31/2
97.008	Formula	Non-Profit Security Program	100%	100,000	-	09/01/20-8/31/2
97.036	Project	Disaster Grants-Public Assistance Grant Program	100%	2,915,384	-	09/20/17-09/20/2
97.039	Project	Hazard Mitigation Grant	75/25%	2,306,029	-	09/07/17-09/07/2
97.042	Formula	Emergency Management Performance Grants	100%	943,380	-	10/01/20-09/30/2
97.047	Project	Pre-Disaster Mitigation	75/25%	150,000	50,000	10/01/20-09/30/2
97.067	Formula	Homeland Security Grant Program	100%	1,400,000	-	09/01/20-08/31/2
97.082	Agreement	Earthquake Consortium	100%	30,000	-	08/01/20-07/31/2
TOTAL O	RG 230 VI TER	RITORIAL EMERGENCY MANAGEMENT AGENCY		7,995,910	50,000	
ORG 240	VIRGIN ISLAN	DS FIRE SERVICE				
97.083	Project	Staffing for Adequate Fire and Emergency Response (Safer)	75/25%	910,866	303,622	03/11/20-03/10
TOTAL 0	RG 240 VIRGIN	ISLANDS FIRE SERVICES		910,866	303,622	
ORG 270	VIRGIN ISLAN	DS ENERGY OFFICE				
81.041	Formula	State Energy Program	100%	282,470	-	10/01/20-09/30/2
81.042	Formula	Weatherization Assistance for Low-Income Persons	100%	240,074	-	10/01/20-09/30/2
TOTAL O	RG 270 VIRGIN	ISLANDS ENERGY OFFICE		522,544	-	
				0,011		
		E ADJUTANT GENERAL		,		
12.401	Project	National Guard Military Operations and Maintenance (O&M)	84/16%	5,316,512	584,084	10/01/20-09/30/2
12.401	Project		84/16%	,	584,084 584,084	10/01/20-09/30/2
12.401 TOTAL 0	Project RG 280 OFFICE	National Guard Military Operations and Maintenance (O&M) OF THE ADJUTANT GENERAL	84/16%	5,316,512		10/01/20-09/30/2
12.401 TOTAL 0 ORG 370	Project RG 280 OFFICE DEPARTMENT	National Guard Military Operations and Maintenance (0&M) OF THE ADJUTANT GENERAL OF LABOR		5,316,512 5,316,512	584,084	
12.401 TOTAL 0 ORG 370 17.002	Project RG 280 OFFICE DEPARTMENT Project	National Guard Military Operations and Maintenance (0&M) OF THE ADJUTANT GENERAL OF LABOR Labor Force Statistics	100%	5,316,512 5,316,512 380,000	584,084	10/01/20-09/30/2
12.401 TOTAL 0 ORG 370 17.002 17.005	Project RG 280 OFFICE DEPARTMENT Project Project	National Guard Military Operations and Maintenance (0&M) OF THE ADJUTANT GENERAL OF LABOR Labor Force Statistics Compensation and Working Conditions	100% 100%	5,316,512 5,316,512 380,000 75,502	584,084	10/01/20-09/30/2
12.401 TOTAL 0 ORG 370 17.002 17.005 17.207	Project RG 280 OFFICE DEPARTMENT Project Project Project Formula/Proj.	National Guard Military Operations and Maintenance (0&M) OF THE ADJUTANT GENERAL OF LABOR Labor Force Statistics Compensation and Working Conditions Employment Service/Wagner-Peyser Funded Activities	100% 100% 100%	5,316,512 5,316,512 380,000 75,502 1,266,046	- - -	10/01/20-09/30/2 10/01/20-09/30/2 07/01/20-06/30/2
12.401 TOTAL 0 ORG 370 17.002 17.005 17.207 17.225	Project RG 280 OFFICE DEPARTMENT Project Project Formula/Proj. Formula	National Guard Military Operations and Maintenance (0&M) OF THE ADJUTANT GENERAL OF LABOR Labor Force Statistics Compensation and Working Conditions Employment Service/Wagner-Peyser Funded Activities Unemployment Insurance	100% 100% 100% 100%	5,316,512 5,316,512 380,000 75,502 1,266,046 2,535,392	- - - -	10/01/20-09/30/2 10/01/20-09/30/2 07/01/20-06/30/2 10/01/20-12/31/2
12.401 TOTAL 0 ORG 370 17.002 17.005 17.207 17.225 17.258	Project RG 280 OFFICE DEPARTMENT Project Project Formula/Proj. Formula Formula	National Guard Military Operations and Maintenance (0&M) OF THE ADJUTANT GENERAL OF LABOR Labor Force Statistics Compensation and Working Conditions Employment Service/Wagner-Peyser Funded Activities Unemployment Insurance WIOA Adult Program	100% 100% 100% 100% 100%	5,316,512 5,316,512 380,000 75,502 1,266,046 2,535,392 722,908	- - - - - -	10/01/20-09/30/2 10/01/20-09/30/2 07/01/20-06/30/2 10/01/20-12/31/2 07/01/20-06/30/2
12.401 TOTAL 0 ORG 370 17.002 17.005 17.207 17.225 17.258 17.259	Project RG 280 OFFICE DEPARTMENT Project Project Formula/Proj. Formula Formula Formula	National Guard Military Operations and Maintenance (0&M) OF THE ADJUTANT GENERAL OF LABOR Labor Force Statistics Compensation and Working Conditions Employment Service/Wagner-Peyser Funded Activities Unemployment Insurance WIOA Adult Program WIOA Youth Activities	100% 100% 100% 100% 100% 100%	5,316,512 5,316,512 380,000 75,502 1,266,046 2,535,392 722,908 563,437	- - - - - - -	10/01/20-09/30/2 10/01/20-09/30/2 07/01/20-06/30/2 10/01/20-12/31/2 07/01/20-06/30/2 07/01/20-06/30/2
12.401 TOTAL 0 ORG 370 17.002 17.005 17.207 17.225 17.258 17.259 17.278	Project RG 280 OFFICE DEPARTMENT Project Project Formula/Proj. Formula Formula Formula Formula Formula/Proj.	National Guard Military Operations and Maintenance (0&M) OF THE ADJUTANT GENERAL OF LABOR Labor Force Statistics Compensation and Working Conditions Employment Service/Wagner-Peyser Funded Activities Unemployment Insurance WIOA Adult Program WIOA Youth Activities WIOA Dislocated Workers	100% 100% 100% 100% 100% 100%	5,316,512 5,316,512 380,000 75,502 1,266,046 2,535,392 722,908 563,437 833,628		10/01/20-09/30/2 10/01/20-09/30/2 07/01/20-06/30/2 10/01/20-12/31/2 07/01/20-06/30/2 07/01/20-06/30/2 07/01/20-06/30/2
12.401 TOTAL 0 ORG 370 17.002 17.005 17.207 17.225 17.258 17.259 17.278 17.503	Project RG 280 OFFICE DEPARTMENT Project Project Formula/Proj. Formula Formula Formula Formula/Proj. Project	National Guard Military Operations and Maintenance (O&M) OF THE ADJUTANT GENERAL OF LABOR Labor Force Statistics Compensation and Working Conditions Employment Service/Wagner-Peyser Funded Activities Unemployment Insurance WIOA Adult Program WIOA Youth Activities WIOA Dislocated Workers Occupational Safety and Health State Program	100% 100% 100% 100% 100% 100% 100% 28%/72%	5,316,512 5,316,512 380,000 75,502 1,266,046 2,535,392 722,908 563,437 833,628 199,600	- - - - - - - - - - - - - - - - - -	10/01/20-09/30/2 10/01/20-09/30/2 07/01/20-06/30/2 10/01/20-12/31/2 07/01/20-06/30/2 07/01/20-06/30/2 07/01/20-06/30/2 10/01/20-09/30/2
12.401 TOTAL 0 ORG 370 17.002 17.005 17.207 17.225 17.258 17.259 17.278	Project RG 280 OFFICE DEPARTMENT Project Project Formula/Proj. Formula Formula Formula Formula Formula/Proj.	National Guard Military Operations and Maintenance (0&M) OF THE ADJUTANT GENERAL OF LABOR Labor Force Statistics Compensation and Working Conditions Employment Service/Wagner-Peyser Funded Activities Unemployment Insurance WIOA Adult Program WIOA Youth Activities WIOA Dislocated Workers	100% 100% 100% 100% 100% 100%	5,316,512 5,316,512 380,000 75,502 1,266,046 2,535,392 722,908 563,437 833,628		10/01/20-09/30/, 10/01/20-09/30/, 07/01/20-06/30/, 10/01/20-12/31/, 07/01/20-06/30/, 07/01/20-06/30/, 07/01/20-06/30/,

		FY 2021 PROJECTED			
PE OF SSISTANCE	GRANT DESCRIPTION	MATCH RATIO FEDERAL/ LOCAL OR 100% FEDERAL	TOTAL AWARD	LOCAL MATCH AND/OR MOE FUNDS	GRANT PERIOD
EPARTMEN	T OF EDUCATION				
		100%	1.056.440		10/01/20 00/20/21
	· ·				10/01/20-09/30/21 10/01/20-09/30/21
	· · · · · · · · · · · · · · · · · · ·		,	-	10/01/20-09/30/21
	•	100%		_	10/01/20-09/30/21
ormula	Emergency Food Assistance Program (Admin. Costs)	100%		_	10/01/20-09/30/21
Project	Fresh Fruit and Vegetable Program	100%	30,519	_	10/01/20-09/30/21
ormula	Adult Education - Basic Grants to States	100%	546,657	-	07/01/20-06/30/21
ormula	Special Education Grants to States	100%	5,641,660	-	07/01/20-06/30/21
Project	Impact Aid	100%	102,471	-	07/01/20-UNTIL EX
ormula	Comprehensive Literacy Development	100%	154,412	-	10/01/20-09/30/21
ormula	Consolidated Grant to The Outlying Areas	100%	13,679,889	-	10/01/20-09/30/21
3 400 DEPA	RTMENT OF EDUCATION		24,434,164	-	
IRGIN ISLA	NDS POLICE DEPARTMENT				
Project	Public Safety Partnership and Community Policing Grants	92%/8%	508,725	-	10/01/20-09/30/21
•	, ,		· ·		10/01/20-09/30/21
	•		· ·	-	10/01/20-09/30/21
ormula	State and Community Highway Safety	100%	2,443,850	-	10/01/19-09/30/20
3 500 VIRGI	N ISLANDS POLICE DEPARTMENT		3,602,575	44,237	
AW ENFOR	CEMENT PLANNING COMMISSION				
ormula	Juvenile Justice and Delinquency Prevention	100%	74,106	-	10/01/19-09/30/23
ormula	Crime Victim Assistance	100%	1,219,851	-	10/01/18-09/30/22
ormula	Violence Against Women Formula Grants	100%	638,830	-	07/01/19-06/30/21
			· ·	-	10/01/19-09/30/23
•				-	10/01/19-09/30/21
	<u> </u>	100%		-	10/01/17-09/30/20
G 520 LAW	ENFORCEMENT PLANNING COMMISSION		2,710,315	-	
EPARTMEN	T OF PUBLIC WORKS				
ormula	Federal Transit-Formula Grants	100%	1,390,198	-	08/20/19-03/30/26
				1	00/20/13-03/30/20
	ormula ormula ormula ormula ormula ormula ormula roject ormula	ormula Child and Adult Care Food Program ormula Summer Food Service Program for Children ormula State Administrative Expenses for Child Nutrition ormula Emergency Food Assistance Program (Admin. Costs) Project Fresh Fruit and Vegetable Program ormula Adult Education - Basic Grants to States ormula Special Education Grants to States Project Impact Aid Ormula Comprehensive Literacy Development Ormula Consolidated Grant to The Outlying Areas October Public Safety Partnership and Community Policing Grants Ormula National Motor Carrier Safety Ormula State and Community Highway Safety October State and Community Highway Safety October State and Community Highway Prevention Ormula Juvenile Justice and Delinquency Prevention Ormula Crime Victim Assistance Ormula Residential Substance Abuse Treatment for State Prisoners Ornula Residential Substance Abuse Treatment for PREA Implementation	ormula National School Lunch Program 100% ormula Child and Adult Care Food Program 100% ormula Summer Food Service Program for Children 100% ormula State Administrative Expenses for Child Nutrition 100% ormula Emergency Food Assistance Program (Admin. Costs) 100% ormula Emergency Food Assistance Program (Admin. Costs) 100% ormula Adult Education - Basic Grants to States 100% ormula Adult Education - Basic Grants to States 100% ormula Special Education Grants to States 100% ormula Comprehensive Literacy Development 100% ormula Comprehensive Literacy Development 100% ormula Consolidated Grant to The Outlying Areas 100% ormula Consolidated Grant to The Outlying Areas 100% ormula State and Community Policing Grants 92%/8% original State Add Community Highway Safety 100% ormula State and Community Highway Safety 100% ormula State and Community Highway Safety 100% ormula State and Community Highway Safety 100% ormula Juvenile Justice and Delinquency Prevention 100% ormula Juvenile Justice and Delinquency Prevention 100% ormula Violence Against Women Formula Grants 100% ormula Residential Substance Abuse Treatment for State Prisoners 100% ormula Residential Substance Abuse Treatment for State Prisoners 100% ormula Edward Byrne Memorial Justice Assistance Grant Program 100% ormula Edward Byrne Memorial Justice Assistance Grant Program 100% ormula Edward Byrne Memorial Justice Assistance Grant Program 100% ormula Edward Byrne Memorial Justice Assistance Grant Program 100% ormula Edward Byrne Memorial Justice Assistance Grant Program 100% ormula Edward Byrne Memorial Justice Assistance Grant Program 100% ormula Edward Byrne Memorial Justice Assistance Grant Program 100% ormula Edward Byrne Memorial Justice Assistance Grant Program 100% ormula Edward Byrne Memorial Justice Assistance Grant Program 100% ormula	ormula National School Lunch Program 100% 1,956,443 ormula Child and Adult Care Food Program 100% 921,643 ormula Summer Food Service Program for Children 100% 357,725 ormula State Administrative Expenses for Child Nutrition 100% 357,725 ormula Emergency Food Assistance Program (Admin. Costs) 100% 1,031,689 ormula Emergency Food Assistance Program (Admin. Costs) 100% 30,519 ormula Adult Education - Basic Grants to States 100% 546,657 ormula Special Education Grants to States 100% 5,641,660 troject Impact Aid 100% 5,641,660 project Impact Aid 100% 15,41,660 promula Comprehensive Literacy Development 100% 13,679,889 project Public Safety Partnership and Community Policing Grants 92%8% 508,725 project Public Safety Partnership and Community Policing Grants 92%8% 508,725 project Public Safety Partnership and Community Policing Grants 92%8%	ormula National School Lunch Program 100% 1,956,443 - ormula Child and Adult Care Food Program 100% 921,643 - ormula Summer Food Service Program for Children 100% 357,725 - ormula Emergency Food Assistance Program (Admin. Costs) 100% 1,031,689 - ormula Emergency Food Assistance Program (Admin. Costs) 100% 10,31,689 - roject Fresh Fruit and Vegetable Program 100% 30,519 - ormula Adult Education Grants to States 100% 546,667 - ormula Special Education Grants to States 100% 564,1660 - roject Impact Aid 100% 564,660 - roject Impact Aid 100% 154,412 - ormula Consolidated Grant to The Outlying Areas 100% 13,679,889 - RGIN ISLANDS POLICE DEPARTMENT 24,434,164 - - roject Public Safety Partnership and Community Policing Grants 92%/8% 508,72

				FY 2021 PROJECTED		
CFDA NO.	TYPE OF ASSISTANCE	GRANT DESCRIPTION	MATCH RATIO FEDERAL/ LOCAL OR 100% FEDERAL	TOTAL AWARD	LOCAL MATCH AND/OR MOE FUNDS	GRANT PERIOD
ORG 70	00 DEPARTMEN	IT OF HEALTH continued				
93.130	Coop. Agree	Cooperative Agreements to States/Territories for The Coordination	100%	150,464	-	04/01/21-03/31/2
		and Development of Primary Care Offices		,		
93.136	Coop. Agree	Injury Prevention and Control Research and State and Community Based Programs	100%	40,000	-	02/01/21-01/31/2
93.150	Formula	Projects for Assistance in Transition from Homelessness	100%	50,000	-	09/01/21-08/31/2
93.217	Project	Family Planning-Services	100%	850,000	-	04/01/21-03/31/2
93.243	Project	Substance Abuse & Mental Health Services - Projects of Regional & National Significance	100%	550,000	-	09/30/21-09/29/22
93.251	Project	Universal Newborn Hearing Screening	100%	250,000	-	04/01/21-03/31/2
93.268	Coop. Agree	Immunization Cooperative Agreements	100%	2,017,764	-	07/01/21-06/30/2
93.323	Coop. Agree	Epidemiology & Lab. Capacity for Infectious Diseases (ELC)	100%	1,100,868	-	08/01/21-07/31/2
93.336	Coop. Agree	Behavioral Risk Factor Surveillance System	100%	66,000	-	03/29/21 - 03/28/
93.377	Coop. Agree	Prevention and Control Chronic Disease and Associated Risk Factors in The U.S. Affiliated Pacific Islands, USVI, And P.R.	100%	362,301	-	03/29/21-03/28/2
93.788	Formula	Opioid Str	100%	250,000	-	09/30/21-09/29/2
93.870	Formula/Proj.	Maternal, Infant and Early Childhood Home Visiting Grant	100%	1,000,000	-	09/30/21-09/29/2
93.889	Formula	National Bioterrorism Hospital Preparedness Program	100%	303,699	-	07/01/21-06/30/2
93.898	Coop. Agree	Cancer Prevention and Control Programs for State, Territorial and Tribal Organizations	100%	221,811	-	06/30/21-06/29/2
93.917	Formula	HIV Care Formula Grants	100%	720,189	-	04/01/21-03/31/2
93.940	Coop. Agree	HIV Prevention Activities - Health Department Based	100%	1,029,802	-	01/01/21-12/31/2
93.958	Formula	Block Grants for Community Mental Health Services	100%	276,820	-	10/01/20-09/30/2
93.959	Formula	Block Grants for Prevention and Treatment of Substance Abuse	100%	711,554	-	10/01/20-09/30/2
93.977	Coop. Agree	Preventive Health Services-Sexually Transmitted Diseases Control Grants	100%	300,000	-	01/01/21-12/31/2
93.991	Formula	Preventive Health and Health Services Block Grant	100%	273,680	-	10/01/20-09/30/2
93.994	Formula	Maternal and Child Health Services Block Grant to The States	57/43%	1,483,199	1,118,905	10/01/20-09/30/2
TOTAL	ORG 700 DEPA	RTMENT OF HEALTH		19,253,076	1,118,905	
			1		ı	
ORG 72	20 DEPARTMEN	IT OF HUMAN SERVICES				
10.561	Formula	State Administrative Matching Grants for The Supplemental Nutrition Assistance Program	100%	5,464,733	5,464,733	10/01/20-09/30/2
16 576	Form./ Proj.	Senior Community Service Employment Program	90/10%	897,385	99,709	07/01/21-06/30/2
	Formula	Rehabilitation Services Vocational Rehabilitation Grants to States	78.7/21.3%	2,143,322	580,086	10/01/20-09/30/2
		Affordable Care Act (ACA) Personal Responsibility Education			•	
93.092	Form. / Proj.	Prog	100%	250,000	-	10/01/20-09/30/2

ORG 72	20 DEPARTMEN	T OF HUMAN SERVICES				
10.561	Formula	State Administrative Matching Grants for The Supplemental Nutrition Assistance Program	100%	5,464,733	5,464,733	10/01/20-09/30/22
16.576	Form./ Proj.	Senior Community Service Employment Program	90/10%	897,385	99,709	07/01/21-06/30/22
17.235	Formula	Rehabilitation Services Vocational Rehabilitation Grants to States	78.7/21.3%	2,143,322	580,086	10/01/20-09/30/21
93.092	Form. / Proj.	Affordable Care Act (ACA) Personal Responsibility Education Prog.	100%	250,000	-	10/01/20-09/30/23
93.558	Formula	Temporary Assistance for Needy Families	75/25%	3,554,000	1,184,667	10/01/20- Until Expended
93.575	Formula	Child Care and Development Block Grant	100%	5,134,813	-	10/01/20-09/30/23
93.600	Project / Direct Payments for Specified Use	Head Start	80/20%	8,608,337	2,152,084	07/01/21-06/30/22
93.667	Formula	Social Services Block Grant	100%	6,939,507	-	10/01/20-09/30/22
93.767	Formula	Children Health Insurance Program	91.5/8.5%	11,562,000	1,074,065	10/01/20-09/30/21
93.770	Insurance	Medicare-Prescription Drug Coverage	91.5/8.5%	1,572,120	146,044	10/01/20-09/30/21
93.778	Formula	Medical Assistance Program	50/50%	108,364,369	13,192,823	10/01/20-09/30/21
94.002	Formula	Retired and Senior Volunteer Program	80/20%	75,000	18,750	07/01/21-06/30/23
94.011	Project	Foster Grandparent Program	90/10%	229,994	25,555	07/01/21-06/30/23
TOTAL	ORG 720 DEPA	RTMENT OF HUMAN SERVICES		154,795,580	23,938,516	

				FY 202		
CFDA NO.	TYPE OF ASSISTANCE	GRANT DESCRIPTION	MATCH RATIO FEDERAL/ LOCAL OR 100% FEDERAL	TOTAL AWARD	LOCAL MATCH AND/OR MOE FUNDS	GRANT PERIOD
ORG 80	0 DEPT. OF PLA	NNING & NATURAL RESOURCES	l			
11.022	Coop. Agree	Bipartisan Budget Act Of 2018	100%	19,242	-	08/01/19-07/31/23
11.407	Formula	Inter-jurisdictional Fisheries Act Of 1986	100%	18,331	-	10/01/20-09/30/2
11.419	Coop. Agree	Coastal Zone Management Administration Awards	100%	1,032,539	-	10/01/20-09/30/2
11.434	Coop. Agree	Cooperative Fishery Statistics	100%	150,874	-	10/01/20-09/30/2
11.435	Project	Southeast Area Monitoring and Assessment Program	100%	206,408	-	10/01/20-09/30/2
11.482	Coop. Agree	Coral Reef Conservation Program	100%	505,535	-	10/01/20-09/30/2
15.605	Formula	Sport Fish Restoration Program	100%	1,389,233	-	10/01/20-09/30/2
15.611	Formula	Wildlife Restoration and Basic Hunter Education	100%	2,024,283	-	10/01/20-09/30/2
15.615	Project	Cooperative Endangered Species Conservation Fund	100%	54,176	-	10/01/20-09/30/2
15.634	Form. / Proj. Project / Direct	State Wildlife Grants	100%	173,686	-	10/01/20-09/30/2
15.875	Payments with Unrestricted Use	Economic, Social, & Political Development of The Territories	100%	118,026	-	10/01/20-09/30/2
15.904	Form. / Proj.	Historic Preservation Fund Grants-In-Aid	100%	435,458	-	10/01/20-09/30/2
45.310	Formula	Grants to States	100%	136,537	-	10/01/20-09/30/2
66.034	Project	Surveys, Studies, Research, Investigations, Demonstrations, And Special Purpose Activities Relating to The Clean Air Act	100%	53,080	-	10/01/20-09/30/2
66.418	Project	Construction Grants for Wastewater Treatment Works	100%	701,691	-	10/01/20-09/30/2
66.454	Project	Water Quality Management Planning	100%	200,001	-	10/01/20-09/30/2
66.468	Formula	Conitalization Counts for Drinking Water State Bouching Funds	100%		-	10/01/20-09/30/2
	rominia	Capitalization Grants for Drinking Water State Revolving Funds		43,298,573		
66.472	Formula	Beach Monitoring and Notification Program	100%	275,443	-	10/01/20-09/30/2
66.605	Formula	Performance Partnership Grants	100%	2,142,942	-	10/01/20-09/30/2
66.804	Formula	Underground Storage Tank Prevention, Detection and Compliance Program	100%	89,072	-	10/01/20-09/30/2
66.805	Formula	Leaking Underground Storage Tank Trust Fund Corrective Action Program	100%	34,760	-	10/01/20-09/30/2
66.817	Formula	State and Tribal Response Program Grant	100%	268,463	-	10/01/20-09/30/2
	Formula	Boating Safety Financial Assistance	50/50%	710,435	-	10/01/20-01/16/2
TOTAL	UKG 800 DEPAK	TMENT OF PLANNING AND NATURAL RESOURCES		54,038,788	-	
ORG 83	0 DEPARTMENT	OF AGRICULTURE	I			
10.025	Project	Plant and Animal Disease, Pest Control, And Animal Care	100%	73,240	-	08/01/21-03/31/2
10.572	Formula	WIC Farmer's Market Nutrition Program	100%	14,500	-	10/01/20-09/30/2
TOTAL (ORG 830 DEPAR	TMENT OF AGRICULTURE		87,740	-	

U.S. Department of the Interior Grants

	Office of Insular Affairs (DOI-OIA) Energizing Insular Communities (EIC) Grants								
GRANT NO.	PROJECT DESCRIPTION/PURPOSE	AWARD DATE	CLOSING DATE	AWARD AMOUNT	AWARD BALANCE	SUBGRANTEE			
D16AP00087	SRMC Chillers Replacement Grant	8/8/2016	6/30/2021	\$380,752	\$23,502	Schneider Regional Medical Center (SRMC)			
	TOTAL			\$380,752	\$23,502				

	Office of Insular Affairs (DOI-OIA) Maintenance Assistance Program (MAP) Grants									
GRANT NO.	PROJECT DESCRIPTION/PURPOSE	AWARD DATE	CLOSING Date	AWARD Amount	AWARD BALANCE	SUBGRANTEE				
D19AP00003	To Provide funding for the USVI Department of Education Office of Instruction Technology - Technology Maintenance, Repair and Upgrade Infrastructure Project	8/8/2018	9/30/2021	\$750,000	\$243,673	Department of Education (DOE				
D19AP00156	To fund the Ivanna Eudora Kean High School's Junior Reserve Officers' Training Corps (JROTC) Department for the JROTC Drill Pad Covering project.	5/28/2019	9/22/2022	\$202,580	\$202,580	Department of Education (DOE)				
	TOTAL			\$952,580	\$446,253					

U.S. Department of the Interior - Office of Insular Affairs (DOI-OIA) Technical Assistance Program (TAP) Grant							
GRANT NO.	PROJECT DESCRIPTION/PURPOSE	AWARD Date	CLOSING Date	AWARD AMOUNT	AWARD Balance	SUBGRANTEE	
D20AP00050	U.S. Virgin Islands preparation, prevention, and response to COVID-19	4/22/2020	9/30/2021	\$7,863,776	\$7,863,776	Office of the Governor (OOG)	
D19AP00009	USVI Office of Management and Budget - SEFA Reconciliation	5/30/2019	9/30/2022	\$500,000	\$500,000	Office of Management and Budget (OMB)	
	TOTAL			\$8,363,776	\$8,363,776		

	Office of Insular Affairs (DO	I-OIA) Co	ral Reef Initia	tive (CRI) G	rants	
GRANT NO.	PROJECT DESCRIPTION/PURPOSE	AWARD DATE	CLOSING DATE	AWARD AMOUNT	AWARD BALANCE	SUBGRANTEE
D18AP00179	Invasive Species Action Plan Website and Outreach	8/1/2018	9/30/2020	\$43,557	\$ 38,423	Department of Planning & Natura Resources (DPNR)
D18AP00173	(a) Funds in the amount of \$118,791.00 to determine nursery grown coral out plant success between genotype (b) \$4,000.00 for continuing USVI participation & engagement in US Coral Reef Task Force Meeting	8/1/2018	9/30/2021	\$122,791	\$70,700	DPNR
D17AP00070	Funding is to support the implementation of the USVI's Coral Reef Initiative Local Action Strategies (LAS)	7/6/2017	09/30/2019 No-cost extension until 09/30/2020	\$103,000	\$41,222	DPNR
D16AP00101	Funding to is to support implementation of the USVI's Coral Reef Initiative Local Action Strategies (LAS).	12/1/2016	09/30/2019 No-cost extension until 09/30/2020	\$131,000	\$11,381	DPNR

		AWARD		AWARD	AWARD	
RANT NO.	PROJECT DESCRIPTION/PURPOSE	DATE	CLOSING DATE	AMOUNT	BALANCE	SUBGRANTEE
20AP00027	Humbug I Pump Station Upgrade, St. Croix and the Cancryn Pump Station Force Main Sewer Repairs., St. Thomas	2/3/2020	1/31/2025	\$402,739	\$402,739	Virgin Islands Waste Management Authority (VIWM)
20AP00026	Architectural and engineering services for STEEMCC new building	2/3/2020	1/31/2025	\$372,879	\$372,879	St. Thomas Eas End Medical Center Corporation (STEEMCC)
)20AP00025	Renovations and maintenance of the Territory's public parks and open spaces	2/3/2020	1/31/2025	\$738,000	\$738,000	Department of Sports, Parks an Recreation (DSPF
020AP00028	Installation of Security Cameras on the Islands of St. Thomas, St. Croix and St. John	2/3/2020	1/31/2025	\$1,500,000	\$1,500,000	Virgin Islands Police Departmer (VIPD)
019AP00119 019AP00118 019AP00117 018AP00117 018AP00057	Cruz Bay and Coral Bay Road Rehabilitation Project Charlotte Amalie Road Rehabilitation Project Frederiksted Road Rehabilitation Project Territorial Road Rehabilitation (Frederiksted Road Rehabilitation Project) Christiansted Road Rehabilitation	6/3/2019 6/3/2019 6/3/2019 8/1/2018 1/1/2018	9/30/2024 9/30/2024 9/30/2024 7/31/2023 12/31/2022	\$544,485 \$323,250 \$996,265 \$1,500,000 \$1,155,000	\$544,485 \$323,250 \$996,265 \$1,500,000 \$1,155,000	Department of Public Works (DPW)
017AP00104 017AP00105 016AP00029	Insular ABCs Initiative STX Schools' Water Infrastructure Project Insular ABCs Initiative	7/24/2017 7/24/2017 3/28/2016	9/30/2022 9/30/2022 3/30/2021	\$1,947,000 \$500,000 \$1,939,000	\$1,947,000 \$500,000 \$1,919,482	DOE
016AP00030-0001	Renovation of the Public Libraries (Enid M. Baa)	3/28/2016	3/30/2021	\$480,000	\$480,000	Department of Planning and Natural Resource (DPNR)
016AP00030-0002	Renovation of the Public Libraries (Blind and Physically Handicapped)	3/28/2016	3/30/2021	\$105,000	\$105,000	
16AP00030-0003	Renovation of the Public Libraries (Elaine Ione	3/28/2016	3/30/2021	\$100,000	\$100,000	
16AP00030-0004	Sprauve) Renovation of the Public Libraries Athalie	3/28/2016	3/30/2021	\$190,000	\$ 190,000	DPNR
16AP00030-0005	McFarlane Petersen) Renovation of the Public Libraries (Florence	3/28/2016	3/30/2021	\$125,000	\$ 125,000	
16AP00030-0006	Williams) Renovation of the Public Libraries (Redirected from FY 2015)	3/28/2016	3/30/2021	\$292,774	\$292,774	
15AP00127-0001	Insular ABCs Initiative	8/6/2015	9/30/2021	\$2,148,000	\$451,091	
15AP00127-0002	Insular ABCs Initiative (Purchase of Two (2) Pickup Trucks)	8/6/2015	9/30/2021	\$79,746	\$ 6,856	DOE
14AP00105-0001 14AP00105-0002	Renovation and repairs of the kitchen and cafeteria areas at the Golden Grove Adult Correctional Facility	9/15/2014 9/15/2014	9/30/2019 No Cost Extension until 09/30/2020	\$465,000 \$3,960	\$191,631 \$3,960	Bureau of Corrections (BO BOC
13AP00085	Fort Christian Renovation Project	6/27/2013	6/30/2019 No- cost extension until 09/30/2020	\$536,000	\$22,409	DPW/DPNR
13AP00084-0001 13AP00084-0002 13AP00084-0003	Main Street Enhancement Project, St. Thomas	6/27/2013 6/27/2013 6/27/2013	9/30/2020 9/30/2020 9/30/2020	\$1,480,000 \$571,300 \$31,000	\$1,083,533 \$571,300 \$31,000	DPW

GRANTOR AGENCY/DEPARTMENT	AWARD / PROJECT NAME	AWARD AMOUNT	DEPARTMENT ADMINISTERED BY	PURPOSE
AGENOT/BEL ARTIMERT			51	
	AES-Mcintire/Stennis	\$46,179		
	AES-Hatch Funds	\$1,541,191		
	AES-Multi-State Research Funds	\$172,489	Research & Public Service	Research
	AES-Engaging PR baccalaureate Students In Educational Agricultural Research	\$168,786		
US DEPT OF	UVI AES Rainwater Harvesting	\$144,750		
AGRICULTURE	CES- Smith Lever	\$1,640,961		
	CES-EFNEP	\$102,930		
	CES-CYFAR	\$150,000		Community
	Distance Education Grants	\$119,998		Service
	Renewable Resources Extension Act Program	\$13,500		
	Stem Ambassadors Program	\$111,998		
US GEOLOGICAL Survey	WRRI Programs	\$92,335	Research & Public Service	Resear
US SMALL BUSINESS ADMIN.	Small Business Development Center	\$561,111	UVI SBDC Office	Commun Servic
US HEALTH & HUMAN	Marc Natl Research A Holistic Approach	\$283,361	Science & Mathematics	
SERVICES	MBRS-Rise UVI Building Students Identities as Scientists	\$272,927		Research
0	Vi Institute for Disability Studies	\$547,000	Social Sciences	
	Title Ii-Vi Technology Related Assistance for Individuals with			
	Disabilities	\$125,000	Education Division	Financial Aid
	Title Iii -SAFRA/HBCU FY 2017	\$742,404	Title 111	Academic
	Title Iii-HBCU	\$2,015,511	Title 111	Suppor
US DEPT OF EDUCATION	Title Iv - CWS Title Iv - Pell	\$85,594	Financial Aid	Financial Aid
EDUCATION	Title Iv - SEOG	\$4,187,099 \$76,574	Financial Aid	Financiai Aid
		\$10,514		Hurricane
	Emergency Assistance to Institutions Of Higher Education	\$11,174,451	Administration and Finance	Education
	Program (10/22/18-12/31/20)			Recover
	Mare Nostrum Caribbean: Stewardship Through Strategic	*		
	Research** (No Cost Extension Requested)	\$1,164,220	Science & Mathematics	Research
	Targeted Infusion Project	\$54,431	Science & Mathematics	Research
	S-Stem Stewardship Training	\$40,360	CMES	Research
	In the Face Of Multiple Stressors	\$23,063	CMES	Research
	Ace Implementation Grant	\$2,255,072	Science & Mathematics	Academic Su
	VIERS: The Next 50 Years; Rebuilding	\$226,255	Science & Mathematics	Researc
	RII Track-4: Building Knowledge Excellence In Research Time Domain	\$132,687 \$464,163	Science & Mathematics Science & Mathematics	Researc Researc
NATIONAL SCIENCE	Broadening Participation Research	\$404,103 \$849,558	Provost Office	Research
FOUNDATION	Collaborative Research: Rui Photo stellar Jets	\$109,528	Science & Mathematics	Research
	Collaborative Research: Florida Caribbean	\$305,366	Provost Office	Researc
	Collaborative Research: NRT=INFEWS	\$486,853	CMES	Research
	The Face of Stem in the U.S.V.I.	\$54,906	CMES	Research
	HBCU-Up Collab. for the Advancement of Stem Leadership	\$215,195	Provost Office	Researc
	NSF Including Supporting Emerging Aquatic Scientists	\$1,130,518	CMES	Research
	The First Four Year Physics and Astronomy Degree At UVI	\$656,666	Science & Mathematics	Curriculum Dev.
	UVI Burst Cube	\$725,799	Science & Mathematics	Research

GRANTOR AGENCY/DEPARTMENT	AWARD / PROJECT NAME	AWARD AMOUNT	DEPARTMENT ADMINISTERED BY	PURPOSE
NATIONAL Aeronautics and Space admin.	NASA EPSCOR In the Virgin Islands	\$116,011	Science & Mathematics	Curriculum Development
US DEPARTMENT OF LABOR	Consultation Program FY 2019 21(D)	\$363,800	Personal & Community Development	Community Services
	Community Archeology Exhibit & Education Legacy of Slave Trade	\$30,000	College of Liberal Arts & Sciences	Research
US DEPT OF THE INTERIOR	UVI Smart Meter Upgrade	\$483,000	Administration and Finance	Major Repairs & Renovation Major
	UVI HVAC Upgrade Project	\$111,680	Administration and Finance	Repairs & Renovation
US ENVIRONMENTAL PROTECTION AGENCY	Supporting Emerging Aquatics	\$100,000	CMES	Research
	2020 Census of The U.S. Virgin Islands	\$15,454,102	ECC Research Center	Community Services
	Medical Research & Training Center	\$14,500,000	Office of The President	Curriculum Development
	Medical Simulation Center	\$14,100,000	Office of The President	Curriculum Development
US DEPT OF COMMERCE	Evaluate Invasive Seagrass	\$80,000	CMES	Research
CUIVINIERCE	Removing Hurricane Deposited Debris	\$100,000	CMES	Research
	Testing Approaches Coral Disease	\$79,938	CMES	Research
	Understanding & Preventing Land-Based Sources of Pollution	\$5,000	Center for Marine & Environmental Studies	Research
	U.S. V.I. Storm Strong Program	\$175,000	Center for Marine & Environmental Studies	Research

V.I. Office of Disaster Recovery



	All Funds Summary					
AGENCIES	ALLOCATED	OBLIGATED	EXPENDED			
ALL FUNDING SOURCES	\$4,750,134,059	\$3,475,356,680	\$1,445,810,341			
	. , , ,		, , ,			
FEMA	\$2,699,988,680	\$2,303,818,146	\$1,389,983,641			
Public Assistance	\$2,238,109,931	\$2,238,109,931	\$1,386,837,972			
Irma (4335)	\$66,297,335	\$66,297,335	\$15,472,777			
Maria (4340)	\$2,171,812,597	\$2,171,812,597	\$1,371,365,196			
HMGP	\$461,878,749	\$65,708,215	\$3,145,668			
Irma (4335)	\$32,951,711	\$18,563,867	\$380,389			
Maria (4340)	\$428,927,038	\$47,144,348	\$2,765,280			
HUD	\$1,863,742,000	\$1,021,901,000	\$8,977,362			
Infrastructure	-	\$608,805,950	\$0			
Housing	-	\$297,000,000	\$1,214,064			
Economic Revitalization	-	\$60,000,000	\$0			
Administration	-	\$51,095,050	\$5,822,859			
Planning	-	\$5,000,000	\$1,940,438			
DOT	\$68,042,910	\$38,370,327	\$20,630,557			
Federal Highway - Emergency Relief	\$68,042,910	\$38,370,327	\$20,630,557			
OTHER FUNDS	\$118,360,469	\$111,267,207	\$26,218,781			
Other Funds	\$118,360,469	\$111,267,207	\$26,218,781			

CO	COVID - 19 Funding Matrix						
Federal Agency	Amount Allocated	Federal Agency Amount Allocated					
Department of Interior - Office of Insular Affairs (DOI-OIA)	\$7,863,776	US Department of Health & Human Services (HHS) \$9,045,889					
FEMA Public Assistance	\$75,000,000	US Department of Labor (DOL) \$1,822,007					
FEMA DFA	\$0	US Department of Education (USDOE) \$28,868,750					
US Treasury	\$74,809,978	US Department of Homeland Security \$275,913					
Donations	\$1,100,000	US Department of Agriculture (USDA) \$1,017,660					
US Department of Homeland Security	\$269,282	US Department of Transportation (DOT) \$43,018,681					
US Department of Health & Human Services (HHS)	\$15,997,929	Independent Agencies \$971,599					
US Department of Justice	\$2,932,867	Housing and Urban Development (HUD) \$3,958,937					
Housing and Urban Development (HUD)	\$2,265,370	US Department of Commerce \$1,000,000					
Health Related Funding	\$180,239,201	Non-Related Funding \$90,025,438					
TOTAL COV	/ID - 19 FUNDING	MATRIX \$270,264,639					

dministration	Admin-VIHFA		OBLIGATION (PF&PI)	DISBURSED (PF)	DISBURSED (PF+PI)	PERCENT DISBURSED	AVAILABLE (P + P
	Autilii-vii i A	\$12,134,200	\$9,874,068	\$4,174,246	\$4,174,246	34%	\$7,959,95
	Homeowner Rehab. & Reconstruction Program	\$8,000,000	\$3,314,578	\$390,839	\$390,839	5%	\$7,609,16
	Homeowner Rehab. & Reconstruction Program - UN	\$2,000,000	\$828,644	\$97,709	\$97,709	5%	\$1,902,29
	New Construction & First Time Homeownership	\$9,000,000	-	-	-	0%	\$9,000,00
	New Construction & First Time Homeownership - UN	\$1,000,000	-	-	-	0%	\$1,000,00
lousing	Public & Affordable Housing Development	\$32,000,000	-	-	-	0%	\$32,000,00
	Rental Rehab. & Reconstruction	\$4,000,000	\$1,657,289	-	-	0%	\$4,000,00
	Rental Rehab. & Reconstruction - UN	\$1,000,000	\$414,322	-	-	0%	\$1,000,00
	Supportive Housing	\$15,000,000	-	-	-	0%	\$15,000,00
	Elec. Power Systems Enhancement & Improvement - LMI Elec. Power Systems	\$36,000,000	-	-	-	0%	\$36,000,00
	Enhancement & Improvement - UN	\$9,000,000	-	-	-	0%	\$9,000,00
ıfrastructure	Local Match for Federal Disaster Recovery - LMI	\$36,439,840	-	-	-	0%	\$36,439,84
	Local Match for Federal Disaster Recovery - UN	\$9,109,960	-	-	-	0%	\$9,109,9
	Infrastructure Repair & Resilience	\$19,500,000	-	=	-	0%	\$19,500,0
	Infrastructure Repair & Resilience - UN	\$10,500,000	-	-	-	0%	\$10,500,00
	Ports and Airports Enhancement - LMI	\$4,600,000	-	-	-	0%	\$4,600,0
	Ports and Airports Enhancement	\$18,400,000	-	-	-	0%	\$18,400,0
Economic Revitalization	Tourism Industry Support Program- Business Support	\$1,000,000	-	-	-	0%	\$1,000,00
	Tourism Industry Support Program - Marketing	\$4,000,000	-	-	-	0%	\$4,000,0
	Workforce Development	\$5,000,000	-	-	-	0%	\$5,000,00
anning	Planning	\$5,000,000	\$5,000,000	\$1,940,438	\$1,940,438	39%	\$3,059,5



Authorized Personnel for All Departments

Departments/Agencies	Filled	Vacant	Total
Department of Justice	134	-	134
Bureau of Corrections	135	-	135
Office of the Governor	79	-	79
Office of Management and Budget	39	-	39
Division of Personnel	41	-	41
Office of Collective Bargaining	7	-	7
VITEMA	72	5	77
Virgin Islands Fire Service	288	-	288
Bureau of Information Tech	18	-	18
Virgin Islands Energy Office	14	-	14
Office of the Adjutant General	32	11	43
Office of Veterans Affairs	5	-	5
Office of the Lt. Governor	126	10	136
Bureau of Internal Revenue	127	-	127
Bureau of Motor Vehicles	53	3	56
Department of Labor	99	25	124
Department of Licensing and Consumer Affairs	51	2	53
Department of Finance	48	3	51
Department of Education	2279	1	2280
Virgin Islands Police Department	520	2	522
Law Enforcement Planning Commission	8	-	8
Department of Property and Procurement	72	23	95
Department of Public Works	213	12	225
Department of Health	350	8	358
Department of Human Services	639	41	680
Department of Planning and Natural Resources	153	48	201
Department of Sports, Parks and Recreation	113	-	113
Department of Agriculture	51	11	62
Department of Tourism	27	-	27

PERSONNEL

Departments/Agencies Department of Justice General Fund Federal Grants All Except DOE Total	Filled	Vacant	Total
General Fund Federal Grants All Except DOE	104		
General Fund Federal Grants All Except DOE	104		
			104
lotal	30		30
	134		134
Bureau of Corrections			
General Fund	135	-	135
Total	135	-	135
Office of the Governor			
General Fund	79	-	79
Total	79	-	79
Office of Management and Budget			
General Fund	39	-	39
Total	39	-	39
Di Min of Danson			
Division of Personnel General Fund	41	_ 1	_
Total	41	-	41
Office of Collective Bargaining	7.1		
General Fund Total	7 7	-	7
Virgin Islands Fire Service			
General Fund	273	-	273
Federal Grants Total	15 288	-	15 288
VITEMA	e= 1		
General Fund Federal Grants All Except DOE	57 15	- 5	57 20
Total	72	5	77
Bureau of Information Technology	17	1	17
General Fund Federal Grants	17	-	17 1
Total	18	0	18
Virgin Islands Energy Office			
General Fund	12	-	12
Federal Grants All Except DOE	2	-	2
Total	14	0	14
Office of the Adjutant General			
General Fund	9		9
Federal Grants All Except DOE	23	11	34
Total	32	11	43
Office of Veterans Affairs			
General Fund	5	-	5
Total	5	-	5
Office of the Lt. Governor	85	-	85
General Fund	Xn I	- 1	ช.5

PERSONNEL

Comm Insurance Administration Fund	8	5	13
Financial Services Fund Total	33 126	10	38 136
Departments/Agencies	Filled	Vacant	Total
Bureau of Internal Revenue			
General Fund	127	-	127
Total	127	-	127
Bureau of Motor Vehicles			
General Fund	35	-	35
Bureau of Motor Vehicles Fund Personalized License Plate	15 3	3	15 6
Total	53	3	56
Department of Licensing and Consumer Affairs General Fund	39	-	39
Consumer Protection	12	2	14
Total	51	2	53
Department of Finance			
General Fund	40		40
Government Insurance Fund Data Processing Fund	7 1	3	10 1
Total	48	3	51
Department of Education General Fund	2118		2118
VI Education Initiative	14		14
DOE Federal Grants Except ARRA Total	147 2279	1	148 2280
Virgin Islands Police Department General Fund Peace Officer Training Fund Federal Grants All Except DOE	502 4 13	1 2	502 5 15
Total	519	3	522
Department of Labor			
General Fund	40	-	40
Government Insurance Fund Federal Grants All Except DOE	48 10	15 9	63 19
Total	99	25	124
Department of Property and Procurement			
General Fund	36		36
Business and Commercial Property Fund	36	23	59
Total	72	23	95
Department of Public Works	_	_	
General Fund	144	-	144
Public Transportation Fund Federal Grants All Except DOE	60 10	11	60 21
Total	214	11	225
Department of Health			
General Fund Federal Grants All Except DOE	244	- 8	244 114
Total	106 350	8	358
Law Enforcement & Planning Commission General Fund	7	-	7

PERSONNEL

Federal Grants	1	-	
otal	8	0	
epartments/Agencies	Filled	Vacant	Tota
Department of Human Services			
General Fund	372		37
Federal Grants	267	41	30
Total	639	41	68
Department of Planning and Natural Resources	1	. 1	
General Fund	70	3	
Fish and Game	1		
Natural Resource Reclamation	21	12	;
Air Pollution Fund	4	2	
VI Coastal Protection	1		
Federal Grants All Except DOE	56	31	1
Total	153	48	20
Department of Sports, Parks and Recreation			
General Fund	113	-	11
Total	113	0	11
Department of Agriculture			
General Fund	51	8	
Federal Grants All Except DOE	-	1	
Agriculture Revolving Fund	-	2	
Total	51	11	
Department of Tourism			
General Fund	27	-	
Total Control of the	27	0	



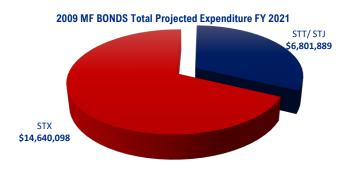


Capital Projects Summary

CAPITAL PROJECTS	FY 2021
MF BONDS	\$10,110,929
GARVEE Projects	91,000,000
GRT Bonds	11,925,00
Community Facility Trust Fund	1,192,500
VIPFASchedule of Capital Projects	\$185,405,356
Combined Capital Projects VIDE	\$22,661,721
Total Capital Projects	\$310,370,506

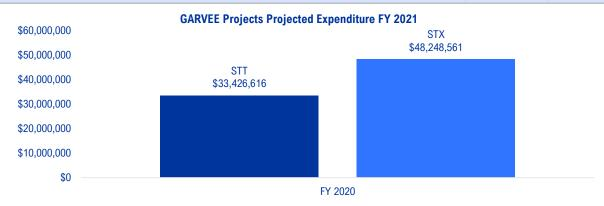
CAPITAL PROJECTS

MF	BONDS				
ISLAND	STATUS	PROJECT DESCRIPTION	PROJECT	FUNDS	BUDGET
STT / STJ	Contract phase	Agnes Fancy - Catherineberg Road Route 379	250,000	95,482	154,517
STT / STJ	Project Complete	Route 38 - Emile Francis Drive - From Sapphire East	1,028,631	1,027,265	1,365
STT / STJ	Project Complete	Bordeaux Mountain Road - Route 108	1,950,000	1,946,839	3,160
STT / STJ	-	Local Road and Drainage Improvements	2,900,000	2,871,041	28,958
STT / STJ	Project Complete	Bethany Road	275,000	274,062	937
STT / STJ	-	Estate Thomas - Resurface Road, Retaining Walls and Sidewalk	2,000,000	202,852	1,797,147
STT / STJ	Project Complete	Sidewalk Construction - Bovoni Entrance to Nadir Intersection	500,000	384,345	115,654
STX	_	Route 63 - Hams Bluff	784.526	662.719	121,806
STX	_	Frederiksted Cemetery	176.167	135,068	41,098
STX	_	Christiansted Cemetery	116,996	111,064	5,931
STX	-	Kingshill Cemetery	129,609	127,466	2,142
		2009 MF BONDS Regular Allocation Sub Total	\$10,110,929	\$7,838,208	\$2,272,720



GARVEE Projects

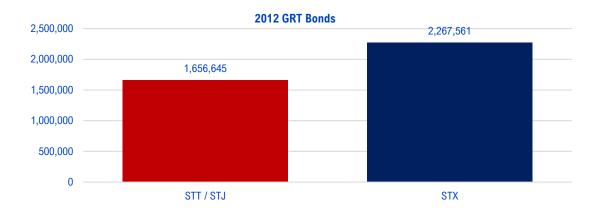
0.1.1.1	,				
ISLAND	STATUS	PROJECT DESCRIPTION	PROJECT	FUNDS	BUDGET
STT	In Construction	Veterans Drive Improvements	40,000,000	33,426,616	6,573,383
STX	In Construction	Melvin Evans Highway - Route 66	15,000,000	11,072,399	3,927,600
STX	In Design	Mahogany Road - Route 75	8,000,000	-	8,000,000
STX	In Design	Hams Bluff Road - Route 63	7,000,000	-	7,000,000
STX	In Design	Spring Gut Rd. Phase I & II - St. Croix Est.	5,000,000	10,200	4,989,800
STX	-	Sion Valley Rd. from Rattan Rd. \ Mountain Water	7,000,000	3,288,344	3,711,655
STX	In Design	Rattan Road Route 74	3,000,000	-	3,000,000
STX	In Construction	Prince Street, Queen Frederiksted,	3,000,000	-	3,000,000
STX	In Design	Improvements to Christiansted Roads,	3,000,000	451,000	2,549,000
		GARVEE Sub Total	91,000,000	\$48,248,560	\$42,751,439



CAPITAL PROJECTS

2012 GRT Bonds


ISLAND	STATUS	PROJECT DESCRIPTION	PROJECT	FUNDS	BUDGET
STT / STJ	-	Road Paving	1,000,000	919,127	80,872
STT / STJ	-	Maintenance of Public Cemeteries	157,500	-	157,500
STT / STJ	-	Smith Bay Cemetery & Hurricane Earl Debris Removal	268,555	27,717	240,838
	-				
STX	-	Road Paving	1,000,000.00	988,357	11,642
STX	-	Maintenance of Public Cemeteries	192,500.00	-	192,500
		Total Community Facility Trust Fund	\$11,925,00	\$988,357	\$479,210



Community Facilities Trust Fund

ISLAND	STATUS	PROJECT DESCRIPTION	PROJECT	FUNDS	BUDGET
STT / STJ	-	Road Paving	1,000,000	919,127	80,872
STT / STJ	-	Maintenance of Public Cemeteries	157,500	-	157,500
STT / STJ	-	Smith Bay Cemetery & Hurricane Earl Debris Removal	268,555	27,717	240,838
	-				
STX	-	Road Paving	1,000,000	988,357	11,642
STX	-	Maintenance of Public Cemeteries	192,500	-	192,500
		Total Community Facilities Trust Fund	\$1,192,500	\$988,357	\$204,142

General Capital Total Projected Expenditure FY 2021



VIPFA--Schedule of Capital Projects (with balances) Report

Funding sources, budgets, and remaining balances

AGENCY	LOCATION	PROJECT	FUNDING	PROJECT	FUNDS	BUDGET
			SOURCE	BUDGET	EXPENDED	BALANCE
BOC		BOC - Repairs of Exhaust Fans - Golden Grove Adult Facility	2003 GRT Bonds	275,000.00	\$10,800.00	\$264,200.00
BOC		BOC - New Offices at Industrial Park	2003 GRT Bonds	563,000.00	\$341,004.49	\$221,995.51
BOC	317	BOC - Golden Grove Correctional Facility - Generator Purchase & Installation	MF DSR Overfunding	810,809.00	\$.00	\$810,809.00
	STX		2016A-1 GRT			
BOC	JIX	BOC - 2016A - Golden Grove Security Fencing	EFRLC	1,100,000.00	\$895,536.20	\$204,463.80
B00	OTT/OT I	200 41 4 0 4	MF DSR	0.40.000.00		0040.000.00
BOC	811/813	BOC - Alva A. Swan Annex	Overfunding	346,000.00	\$.00	\$346,000.00
				\$3,094,809.00	\$1,247,340.69	\$1,847,468.31
		L	1			
BIT		BIT - Recovery Hill Tower	2003 GRT Bonds	330,863.85	\$95,585.85	\$235,278.00
BIT	USVI	BIT - Completion and Certification of 911 System	VIPFA Project Fund	400,000.00	\$335,989.67	\$64,010.33
BIT	USVI	BIT - Territory Wide Camera Installation (VIPD)	Community Facility Trust Account	1,000,000.00	\$.00	\$1,000,000.00
D.T	1101/	DIT IN LO III FOLLO II II	GRT DSR	400 000 00	********	450,000,00
BIT	USVI	BIT - Next Generation E-911 System Upgrade	Overfunding	400,000.00	\$350,000.00	\$50,000.00
				\$2,130,863.85	\$781,575.52	\$1,349,288.33
DOE		DOE - Ricardo Richards Playground	2012C GRT Bonds	60,000.00	\$.00	\$60,000.00
DOE	STX	DOE - Ricardo Richards Restroom repairs	2012C GRT Bonds	40,000.00	\$.00	\$40,000.00
DOE		DOE - Arthur A. Richards - Restroom Modular Installation	2012C GRT Bonds	50,000.00	\$.00	\$50,000.00
DOE	STX	DOE - Central High School Roof Leak Repair	2012C GRT Bonds	80,000.00	\$.00	\$80,000.00
DOE		DOE - Central High School Modular Library Installation	2012C GRT Bonds	95,658.26	\$.00	\$95,658.26
DOE	STX	DOE - St. Croix Educational Complex Band Room	2012C GRT Bonds	55,100.10	\$.00	\$55,100.10
DOE		DOE - St. Croix School Lunch Warehouse	2012C GRT Bonds	70,000.00	\$.00	\$70,000.00
DOE	STX	DOE - STX Procurement Warehouse Repairs	2012C GRT Bonds	160,000.00	\$.00	\$160,000.00
DOE		DOE - STX Procurement Warehouse Fixed Assets Modular	2012C GRT Bonds	90,000.00	\$.00	\$90,000.00
DOE	STX	DOE - STX Modular School Covered Walkways	2012C GRT Bonds	400,000.00	\$.00	\$400,000.00
DOE		DOE - STX Curriculum Center Modular Office	2012C GRT Bonds	120,000.00	\$.00	\$120,000.00
DOE	STX	DOE - STX Intercom and PA System	2012C GRT Bonds	300,000.00	\$.00	\$300,000.00
DOE		DOE - STX (2009) Major Maintenance	2009 MF Bonds	80,024.03	\$.00	\$80,024.03
DOE	STX	DOE - STX (2012) Major Maintenance	2012C GRT Bonds	218,648.43	\$.00	\$218,648.43
DOE	STX	DOE - STX (CFTA) Major Maintenance	Comm. Facility Trust Account	2,586.00	\$.00	\$2,586.00
DOE	STX	DOE - Alfredo Andrews ES - Electrical renovations	2009 MF Bonds	25,000.00	\$.00	\$25,000.00
DOE	STX	DOE - Alfredo Andrews ES - Plumbing and restroom repairs	2009 MF Bonds	50,000.00	\$.00	\$50,000.00
DOE	STX	DOE - John Woodson JHS Tennis court renovation	2009 MF Bonds	12,000.00	\$.00	\$12,000.00
DOE	STX	DOE - John Woodson JHS Parking Lot renovation and lighting	2009 MF Bonds	7,000.00	\$.00	\$7,000.00
DOE	STX	DOE - John Woodson JHS Restroom and changing room modular	2009 MF Bonds	60,000.00	\$.00	\$60,000.00
	OTV	installation				
DOE		DOE - St. Croix Educational Complex Library A/C repair	2009 MF Bonds	45,000.00	\$.00	\$45,000.00
DOE		DOE - St. Croix Educational Complex Library ceiling renovations	2009 MF Bonds	20,000.00 50,000.00	\$.00	\$20,000.00 \$50,000.00
DOE DOE		DOE - St. Croix Educational Complex Cistern cleaning and sealing	2009 MF Bonds		\$.00	
DOE		DOE - St. Croix Educational Complex Remove and replace lockers DOE - Richard Ricardo ES - Kitchen floor tile replacement	2009 MF Bonds 2009 MF Bonds	20,000.00	\$.00	\$20,000.00
DOE		DOE - Ricardo Richardo ES - Richeri noor the replacement	2009 MF Bonds	8,000.00 45,000.00	\$.00 \$.00	\$8,000.00 \$45,000.00
DOE	STX	DOE - Ricardo Ricifards ES - Galeteria A/O repairs	2009 MF Bonds	85,000.00	\$.00	\$85,000.00
DOE	STX	DOE - Claude O. Markoe ES - Recreational Equipment	DOE Funding	25,000.00	\$.00	\$25,000.00
DOE	STX	DOE - Claude O. Markoe - Replacement of concrete grease trap cover	DOE Funding	2,000.00	\$.00	\$2,000.00
DOE		DOE - STX Ed. Complex (C-Tex) Roof repairs	2009 MF Bonds	28,000.00	\$.00	\$28,000.00
DOE		DOE - St. Croix Educational Complex (C-Tex) Roll up doors repairs	2009 MF Bonds	30,000.00	\$.00	\$30,000.00
DOE		DOE - St. Croix Educational Complex (C-Tex) Library A/C repair	2009 MF Bonds	45,000.00	\$.00	\$45,000.00
DOE	STX	DOE - Eulalie Rivera Elementary School - Cafeteria roof leak repair	2009 MF Bonds	8,000.00	\$.00	\$8,000.00
DOE		DOE - Eulalie Rivera Elementary School - Restroom modular installation	2009 MF Bonds	50,000.00	\$.00	\$50,000.00
	STX	DOE - Eulalie Rivera Elementary School - Grade and prepare baseball				
DOE		field	2009 MF Bonds	20,000.00	\$.00	\$20,000.00
DOE	STX	DOE - Eulalie Rivera Elementary School - New bus shed, walkway and drop off	2009 MF Bonds	60,000.00	\$.00	\$60,000.00

CAPITAL PROJECTS

			FUNDING	PROJECT	FUNDS	BUDGET
AGENCY	LOCATION	PROJECT	SOURCE	BUDGET	EXPENDED	BALANCE
DOE	STX	DOE - Pearl B. Larsen Elementary School - Restroom modular	2009 MF Bonds	50,000.00	\$.00	\$50,000.00
	STX	installation DOE - Arthur A. Richards & Alexander Henderson - Cistern cleaning and			_	
DOE	OIX	pump room reconstruction	2009 MF Bonds	130,000.00	\$.00	\$130,000.00
DOE	STX	DOE - Juanita Gardine Elementary School - Auditorium A/C	2009 MF Bonds	60,000.00	\$.00	\$60,000.00
DOE	STX	DOE - Juanita Gardine Elementary School - Roof leak repair	2009 MF Bonds	20,000.00	\$.00	\$20,000.00
DOE		DOE - St. Croix Alternative Ed. Program - Roof Repair Bldg. 1 Alt. Ed.	2009 MF Bonds	80,000.00	\$.00	\$80,000.00
DOE		DOE - St. Croix School Lunch Warehouse Electrical repair	2009 MF Bonds	9,000.00	\$.00	\$9,000.00
DOE		DOE - St. Croix School Lunch Warehouse A/C installation	2009 MF Bonds	12,000.00	\$.00	\$12,000.00
DOE		DOE - St. Croix Alternative Ed. Program Roof Repair / student services building	2009 MF Bonds	50,000.00	\$.00	\$50,000.00
DOE		DOE - STX Ed. Complex Track and Field (2012 GRT)	2012C GRT Bonds	1,763,179.21	\$1,662,346.34	\$100,832.87
DOE		DOE - Lockhart Elementary School Grease trap repair & relocation	2009 MF Bonds	30,000.00	\$.00	\$30,000.00
DOE	STT/STJ	DOE - Lockhart Elementary School Roof leak repair and cleaning	2009 MF Bonds	50,000.00	\$.00	\$50,000.00
DOE	STT/STJ	DOE - STT/STJ Modular School Covered Walkways	2009 MF Bonds	348,318.43	\$.00	\$348,318.43
DOE		DOE - IEKHS Walkway resurfacing	2012C GRT Bonds	35,000.00	\$.00	\$35,000.00
DOE		DOE - Ulla Muller Elementary School Structural concrete repairs	2012C GRT Bonds	25,000.00	\$.00	\$25,000.00
DOE	STT/STJ	DOE - Ulla Muller Elementary School Plumbing Waste line repairs /	2012C GRT Bonds	50,000.00	\$.00	\$50,000.00
	077/07/	replacement		00,000.00	ψ.00	400,000.00
DOE	STI/STJ	DOE - Ulla Mueller Elementary School Playground & basketball court	2012C GRT Bonds	75,000.00	\$.00	\$75,000.00
DOE	ett/et i	renovations DOE - Jane E. Tuitt Elementary School Roof repairs	2012C GRT Bonds	50,000.00	\$.00	\$50,000.00
DOE		DOE - Jane E. Tuitt Elementary School Roof repairs DOE - Leonard Dober Elementary School Roof repair	2012C GRT Bonds	40,000.00	\$.00	\$40,000.00
DOE		DOE - Joseph Sibilly Elementary School Restroom renovations	2012C GRT Bonds	20,000.00	\$.00	\$20,000.00
DOE		DOE - Joseph Sibilly Elementary School Playground renovations	2012C GRT Bonds	100,000.00	\$.00	\$100,000.00
DOE		DOE - Joseph Gomez ES Restroom renovations - Bldg. #4 & #5	2012C GRT Bonds	30,000.00	\$.00	\$30,000.00
DOE		DOE - Joseph Gomez ES Plumbing upgrades	2012C GRT Bonds	25,000.00	\$.00	\$25,000.00
DOE		DOE - Joseph Gomez ES Basketball court renovations and covering	2012C GRT Bonds	100,000.00	\$.00	\$100,000.00
DOE		DOE - Joseph Gomez ES Replace kitchen grease trap	2012C GRT Bonds	15,000.00	\$.00	\$15,000.00
DOE		DOE - Joseph Gomez ES Electrical Upgrades	2012C GRT Bonds	40,000.00	\$.00	\$40,000.00
DOE	STT/STJ	DOE - Yvonne Milliner-Bowsky ES Sewage treatment plant	2012C GRT Bonds	150,000.00	\$.00	\$150,000.00
DOE		DOE - STT/STJ Intercom and PA system repairs and expansion	2012C GRT Bonds	400,000.00	\$.00	\$400,000.00
DOE	STT/STJ	DOE - STT/STJ (DOE Funding) Major Maintenance	DOE Funding	82.65	\$.00	\$82.65
DOE	STT/STJ	DOE - STT/STJ (2009) Major Maintenance	2009 MF Bonds	203,301.04	\$.00	\$203,301.04
DOE	STT/STJ	DOE - STT/STJ (2012) Major Maintenance	2012C GRT Bonds	356,051.86	\$.00	\$356,051.86
				\$6,833,950.01	\$1,662,346.34	\$5,171,603.67
DOF	STX	DOF - DOF St. Croix Office Building Renovations	2003 GRT Bonds	70,000.00	\$61,371.00	\$8,629.00
D01	OIX	DOT OIL OTOIX OTHER BUILDING TOTALIONS	2000 CITT BOILES	\$70,000.00	\$61,371.00	\$8,629.00
DOH	STX	DOH - Pilot Breast & Cervical Cancer Screening Program	2001 Tobacco	500,000.00	\$499,378.74	\$621.26
5011	STX		Bonds 2006 Tobacco		400.054.00	4700 405 00
DOH		DOH - Charles Harwood Medical Center & DOH Capital Projects	Bonds	825,446.62	\$88,951.00	\$736,495.62
DOH	STT/STJ	DOH - Knud Hansen Complex & Morris De Castro Clinic (Admin. &	2001 Tobacco	1,221,696.00	\$581,213.45	\$640,482.55
	0117010	Clinical Centers)	Bonds	1,221,000.00	4001,210110	ψο 10, 102100
DOH	STT/STJ	DOH - Long Term Mental Health Facility (2001)	2001 Tobacco Bonds	2,250,000.00	\$1,749,515.97	\$500,484.03
			Donus	\$4,797,142.62	\$2,919,059.16	\$1,878,083.46
				φτ,/3/,1τ2.02	φ2,919,039.10	\$1,070,003.40
DHS	STX	DHS - Herbert Grigg Home (2009 MF)	2009 MF Bonds	799,405.00	\$682,106.81	\$117,298.19
DHS		DHS - Youth Rehabilitation Center	VIPFA Project Fund		\$133,600.00	\$166,400.00
				\$1,099,405.00	\$815,706.81	\$283,698.19
DOJ	STX	DOJ - Build out of Paternity & Child Support Office	VIPFA Project Fund	245,000.00	\$233,187.30	\$11,812.70
				\$245,000.00	\$233,187.30	\$11,812.70
DPNR		DPNR - LaReine Fish Market	2009 MF Bonds	825,000.00	\$372,240.04	\$452,759.96
DPNR		DPNR - Frenchtown Fish Market	2009 MF Bonds	125,000.00	\$103,440.10	\$21,559.90
DPNR		DPNR - VISHPO Lab Office Building	DPNR Funding	814,183.62	\$.00	\$814,183.62
DPNR		DPNR - Projects	2009 MF Bonds	100,000.00	\$96,110.32	\$3,889.68
	STF/STJ	DPNR - Fort Christian (2009 MF)	2009 MF Bonds	200,000.00	\$122,609.32	\$77,390.68
DPNR	OTT/OT			2 100 1000 000	\$1,971,440.47	\$28,559.53
DPNR DPNR	STT/STJ	DPNR - Charles W. Turnbull Regional Library (2012 GRT)	2012C GRT Bonds	2,000,000.00		
	STT/STJ	DPNR - Charles W. Turnbull Regional Library (2012 GRT)	2012C GRT Bollus	\$4,064,183.62	\$2,665,840.25	\$1,398,343.37
		DPNR - Charles W. Turnbull Regional Library (2012 GRT) DPP - Purchase of Real Property (PEJ Stadium)	Community Facility			

CAPITAL PROJECTS

AGENCY	LOCATION	PROJECT	FUNDING Source	PROJECT BUDGET	FUNDS Expended	BUDGET Balance
DPP	USVI	DPP - 2016A - VIPD - Drivable Mobile Command	2016A-1 GRT EFRLC	225,000.00	\$144,384.25	\$80,615.75
DPP	USVI	DPP - 2016A - FIRE - Vehicles & Equipment	2016A-1 GRT EFRLC	1,700,000.00	\$1,674,450.00	\$25,550.00
DPP	USVI	DPP - 2016A - DPP - General Vehicles & Equipment	2016A-1 GRT EFRLC	750,000.00	\$749,714.48	\$285.52
			ZITZ	\$3,155,000.00	\$3,039,798.73	\$115,201.27
DPW	STX	DPW - St. Croix Office Building Repairs 2003	2003 GRT Bonds	300,000.00	\$298,118.15	\$1,881.85
DPW	STX	DPW - Hams Bluff Road - Route 63	2015 Garvee Bonds	7,000,000.00	\$.00	\$7,000,000.00
DPW	STX	DPW - Spring Gut Road Phase I & II	2015 Garvee Bonds	5,000,000.00	\$10,200.00	\$4,989,800.00
DPW	STX	DPW - Sion Valley Road	2015 Garvee Bonds	7,000,000.00	\$3,288,344.49	\$3,711,655.51
DPW	STX	DPW - Rattan Road Route 74	2015 Garvee	3,000,000.00	\$.00	\$3,000,000.00
DPW	STX	DPW - Prince St. Queen F'sted	Bonds 2015 Garvee	3,000,000.00	\$.00	\$3,000,000.00
DPW	STX	DPW - Improv. C'sted. Roads	Bonds 2015 Garvee	3,000,000.00	\$451,000.00	\$2,549,000.00
DPW	STX	DPW - Route 63 (Hamms Bluff)	Bonds 2009 MF Bonds	784,526.00	\$662,719.34	\$121.806.66
DPW	STX	DPW - Frederiksted Cemetery	2009 MF Bonds	176,167.00	\$135,068.91	\$41,098.09
DPW	STX	DPW - Christiansted Cemetery	2009 MF Bonds	116,996.00	\$111,064.19	\$5,931.81
DPW	STX	DPW - Kingshill Cemetery	2009 MF Bonds	129,609.00	\$127,466.76	\$2,142.24
DPW	STX	DPW - Anguilla Force Main	1998 MF Bonds	600,000.00	\$542,701.00	\$57,299.00
DPW	STX	DPW - St. Croix Road Work and Enhancement	2012C GRT Bonds	2,090,000.00	\$1,817,134.30	\$272,865.70
DPW	STX	DPW - St. Croix Maintenance of Public Cemeteries	Community Facility Trust Account	192,500.00	\$.00	\$192,500.00
DPW	STX	DPW - Melvin Evans Highway - Route 66	2015 Garvee Bonds	15,000,000.00	\$8,811,961.73	\$6,188,038.27
DPW	STX	DPW - Mahogany Road - Route 76	2015 Garvee Bonds	8,000,000.00	\$.00	\$8,000,000.00
DPW	STX	DPW - St. Croix Road Paving	Community Facility Trust Account	1,000,000.00	\$988,357.84	\$11,642.16
DPW	STX	DPW - Road Repairs in downtown C'sted, St. Croix	2012C GRT Bonds	489,290.00	\$450,427.18	\$38,862.82
DPW	STT/STJ	DPW - Smith Bay Cemetery & Hurricane Earl Debris	Community Facility Trust Account	268,555.74	\$27,717.50	\$240,838.24
DPW	STT/STJ	DPW - STT/STJ Road Paving	Community Facility Trust Account	1,000,000.00	\$919,127.47	\$80,872.53
DPW	STT/STJ	DPW - Garage Facility on St. Thomas	2012C GRT Bonds	1,500,000.00	\$667,602.00	\$832,398.00
DPW	STT/STJ	DPW - Veteran's Drive, Phase 1	2015 Garvee Bonds	40,000,000.00	\$28,987,393.48	\$11,012,606.52
DPW		DPW - STT/STJ Maintenance of Public Cemeteries	Community Facility Trust Account	157,500.00	\$.00	\$157,500.00
DPW		DPW - Estate Thomas Road Work	2009 MF Bonds	2,000,000.00	\$202,852.02	\$1,797,147.98
DPW		DPW - Agnes Fancy (Catherineberg Road Route 379)	2009 MF Bonds	250,000.00	\$95,482.87	\$154,517.13
DPW		DPW - Route 38 (Emile Francis Dr. from Sapphire East)	2009 MF Bonds	1,028,631.00	\$1,027,265.20	\$1,365.80
DPW		DPW - Bordeaux Mountain Road Route 108	2009 MF Bonds	1,950,000.00	\$1,946,839.60	\$3,160.40
DPW		DPW - Bethany Road	2009 MF Bonds	275,000.00	\$274,062.80	\$937.20
DPW		DPW - STT/STJ Local Road & Drainage Improvement	2009 MF Bonds	2,900,000.00	\$2,871,041.67	\$28,958.33
DPW		DPW - Bovoni to Nadir Sidewalk Construction	2009 MF Bonds	500,000.00	\$384,345.04	\$115,654.96
DPW	311/313	DPW - Leonardo Trotman Drive (2012 GRT)	2012C GRT Bonds	1,000,000.00 \$109,708,774.74	\$989,042.68 \$56,087,336.22	\$10,957.32 \$53,621,438.52
DSPR	STX	DSPR - Paul E. Joseph Stadium (2014C)	2014C GRT Bonds	17,500,000.00	\$11,609,362.32	\$5,890,637.68
DSPR	STX	DSPR - Frederiksted Parks (VIPFA Project Fund)	VIPFA Project Fund	60,000.00	\$.00	\$60,000.00
DSPR	STX	DSPR - Estate Calquohoun Recreational Facility	2012C GRT Bonds	200,000.00	\$.00	\$200,000.00
DSPR	STX	DSPR - Estate Profit Concession Center	2009 MF Bonds	25,000.00	\$.00	\$25,000.00
DSPR	STX	DSPR - Frederiksted Repairs - Multiple Projects	2003 GRT Bonds	175,000.00	\$156,693.00	\$18,307.00
DSPR	STT/STJ	DSPR - Joseph Aubain Ballpark (CFTA)	Community Facility Trust Account	25,100.46	\$24,875.00	\$225.46
DSPR		DSPR - Emile Griffith Ballpark Electrical (CFTA)	Community Facility Trust Account	18,072.00	\$17,132.00	\$940.00
DSPR		DSPR - Honeymoon Beach Facility (2009 MF)	2009 MF Bonds	17,446.60	\$.00	\$17,446.60
DSPR		DSPR - Alvin McBean Complex	2009 MF Bonds	25,000.00	\$10,000.00	\$15,000.00
DSPR	STT/STJ	DSPR - Cruz Bay Recreational Center (2009 MF)	2009 MF Bonds	117,403.67	\$.00	\$117,403.67
DSPR	STT/STJ	DSPR - Cruz Bay Recreational Center (CFTA)	Community Facility Trust Account	332,596.33	\$.00	\$332,596.33

CAPITAL PROJECTS

AGENCY	LOCATION	PROJECT	FUNDING SOURCE	PROJECT BUDGET	FUNDS Expended	BUDGET BALANCE
DSPR	STT/STJ	DSPR - Oppenheimer Beach Facility (VIPFA Project Fund)	VIPFA Project Fund		\$.00	\$24,805.20
DSPR	USVI	DSPR - Passenger Vans	GRT DSR	200,000.00	\$183,500.00	\$16,500.00
DSPR	USVI	DSPR - Parks & Recreation Facilities	Overfunding 2003 GRT Bonds	350.000.00	\$349,918.96	\$81.04
DOLIK	0011	SOLIT TURNS & REGISTRATION TO STREET	2000 GIVI Bollas	\$19,070,424.26	. ,	\$6,718,942.98
DSP&R	STT/STJ	DSPR - Honeymoon Beach Pavilion and Related Facilities (CFTA)	Community Facility Trust Account	100,000.00	\$.00	\$100,000.00
			Trust Account	\$100,000.00	\$.00	\$100,000.00
JFLH	STX	JFLH - Upgrade Electronic Medical Records	2014A GRT Bonds	1,000,000.00	\$891,793.50	\$108,206.50
JFLH	STX	JFLH - General Improvements, Deferred Maintenance and Equipment	2014C GRT Bonds	3,000,000.00	\$2,754,803.27	\$245,196.73
JFLH	STX	JFLH - Capital Improvements CMS	Community Facility Trust Account		\$479,567.00	\$4,520,433.00
				\$9,000,000.00	\$4,126,163.77	\$4,873,836.23
1 5010	OTV	LEGIO 2000 ME Durchass & Duild Out of Damass and Duilding	0000 MF D I	4 000 004 00	\$000 777 CO	\$200 407 00
LEGIS LEGIS	STX	LEGIS - 2009 MF Purchase & Build Out of Permanent Building LEGIS - 2014C GRT Purchase & Build Out of permanent building	2009 MF Bonds 2014C GRT Bonds	1,289,964.92 1,000,000.00	\$980,777.63 \$.00	\$309,187.29 \$1,000,000.00
LLUIO	JIX	ELOIS - 20140 OKT Turchase & Build Out of permanent building	20140 GIVI Bolius	\$2,289,964.92	\$980,777.63	\$1,309,187.29
				. , ,	, , ,	,,,,,,,,,,,,,,,,,,,,,,,,,,,,,,,,,,,,,,,
OMB	STT/STJ	OMB - A&E Services at No. 2314 Kron. Gade	2003 GRT Bonds	500,000.00	\$201,846.97	\$298,153.03
00G	STT/ST.I	OOG - St. Thomas Govt. House & Annex (VIPFA Project Fund)	VIPFA Project Fund	1,705,000.00	\$1,682,358.27	\$22,641.73
00G		OOG - 19A & 20 Kongens Gade (VIPFA Project Fund)	VIPFA Project Fund		\$322,606.90	\$393.10
				\$2,028,000.00	\$2,004,965.17	\$23,034.83
100	CTT/CT I	LCO Decement Accordance Facility	VIPFA Project Fund	150,000,00	\$.00	¢150,000,00
LG0	311/313	LGO - Passport Acceptance Facility	VIPFA Project Fund	150,000.00 \$150,000.00	\$.00 \$.00	\$150,000.00 \$150,000.00
				7100,000	7.55	,
VIPD	USVI	VIPD - 2016A - Police Assessment Study	2016A-1 GRT EFRLC	995,000.00	\$880,047.79	\$114,952.21
VIPD	USVI	VIPD - T&M Protection Resources, LLC	VIPFA Project Fund		\$273,348.82	\$26,651.18
				\$1,295,000.00	\$1,153,396.61	\$141,603.39
SRMC	STT/STJ	SRMC - Capital Improvements (2014A)	2014A GRT Bonds	3,500,000.00	\$1,820,703.86	\$1,679,296.14
SRMC	STT/STJ	SRMC - 2014C General Improvements, Deferred Maintenance & Equipment	2014C GRT Bonds	4,000,000.00	\$3,957,790.93	\$42,209.07
SRMC	STT/STJ	SRMC - Emergency Infrastructure (2012)	2012C GRT Bonds	300,000.00	\$120,000.00	\$180,000.00
SRMC	STT/STJ	SRMC - Emergency Infrastructure (2009)	2009 MF Bonds	95,634.52	\$.00	\$95,634.52
SRMC	STT/STJ	SRMC - Emergency Infrastructure Repairs & Replacement (CFTA)	Community Facility Trust Account	150,000.00	\$11,474.17	\$138,525.83
			Trust Account	\$8,045,634.52	\$5,909,968.96	\$2,135,665.56
			Community Facility			
VIPA	STX	VIPA - St. Croix Molasses Pier Enhancement	Trust Account Community Facility	3,800,000.00	\$.00	\$3,800,000.00
VIPA	STX	VIPA - Schooner Bay Channel Dredging	Trust Account	500,000.00	\$.00	\$500,000.00
				\$4,300,000.00	\$.00	\$4,300,000.00
VIWMA	USVI	VIWMA - Landfill / Solid Waste Remediation	MF DSR Overfunding	3,103,909.00	\$2,639,089.31	\$464,819.69
			a a g	\$3,103,909.00	\$2,639,089.31	\$464,819.69
14/4 D 4	OTV	WADA Doplocoment of water lines in England to the same	2000 ME D	222 224 22	¢47.757.70	#07E F07 00
WAPA	STX	WAPA - Replacement of water lines in Frederiksted town area	2009 MF Bonds	323,294.96 \$323,294.96	\$47,757.70 \$47,757.70	\$275,537.26 \$275,537.26
				ψJ2J,234.30	φτι,ισι./0	φει 3,331.20
Totals				\$185 <i>4</i> 05 356 50	\$98,929,009.42	\$86,476,347.08
ividis				ψ 100, 4 00,300.50	φ30,323,003.4Z	φου, 47 0, 347 .00

Combined Capital Projects VIDE

OIA**-..... GF** GENERAL FUND NS** NEW SCHOOL

Туре	Project Name	School	Island	Status	Cost
OIA	St. Croix Educational Complex- A/C Repairs and Replacement	Complex	STX	Active	-
OIA	Central High- Repair and Replacement of Covered Walkways	Central	STX	Active	-
OIA	Juanita Gardine ES- Emergent Additions	Gardine	STX	Active	\$170,663
OIA	Pearl B. Larsen ES- Emergent Additions	Larsen	STX	Active	\$177,637
OIA	Claude O. Markoe ES- Roof, Wall and Restroom Repair	Markoe	STX	Active	\$982,078
OIA	Eulalie Rivera ES- Emergent Additions	Rivera	STX	Active	\$188,746
OIA	Charlotte Amalie High School- Roof and Wall Repairs (Buildings 29 and 30)	Charlotte	STT	Active	-
OIA	IEKHS- JROTC Drill Pad	Kean	STT	Active	\$150,000
OIA	Edith L. Williams Alternative Academy- General Repairs	Williams	STT	Active	-
GF	Kitchen A/C Installation STX	STX District	STX	Active	\$200,000
GF	Central High School Fence Repair	STX District	STX	Active	\$50,000
GF	Central High School & SCEC Restroom Repairs	STX District	STX	Active	\$50,000
GF	A/C Repairs STX Main Complex - Fiscal and Administration Building	STX State	STX	Active	\$300,000
GF	Roof Repairs STX Main Complex	STX State	STX	Active	\$50,000
GF	Sewer Main Repairs STX Main Complex	STX State	STX	Active	\$ 50,000
GF	Kitchen Hood Repair STT/STJ	STT/STJ District	STT	Active	\$45,000
GF	School Lunch Freezer Replacement, STT/STJ	STT/STJ District	STT	Active	\$270,000
GF	Breakroom Renovations STT/STJ Main Complex	STT/STJ State	STT	Active	\$30,000
GF	Renovation of Schools - Pre K Initiative	Territorial		Active	\$30,000
GF	Restroom Renovations STT-STJ Main Complex	STT/STJ State	STT	Active	\$100,000
GF	Fiscal Admin Building A/C Installation STT/STJ	STT/STJ State	STT	Active	\$300,000
NS	Arthur Richards Demolition	A Richards	STX	Active	\$ 2,767,330
NS	Evelyn Williams Demolition	Evelyn	STX	Active	\$5,000,000
NS	Charlotte Amalie High School Demolition	Charlotte	STT	Active	\$4,939,480
NS	Abraham Modernization for New Skills Center (UVI Adjacent)	Abraham	STT	Active	\$4,908,955
NS	Abraham Site Clearing and Debris Removal	Abraham	STT	Active	\$20,500
NS	Abraham Contents Removal	Abraham	STT	Active	\$20,700
NS	Abraham Plumbing Removal	Abraham	STT	Active	\$10,200
NS	Wheatley Modernization for C.A.H.S. 9th Grade Center	Wheatley	STT	Active	\$1,815,429
NS	Wheatley Selective Interior Demolition	Wheatley	STT	Active	\$25,000
NS	Wheatley Shed Demolition	Wheatley	STT	Active	\$10,000
	Total				\$22,661,72



BILL NO. 33THIRTY-THIRD LEGISLATURE OF THE VIRGIN ISLANDS OF THE UNITED STATES REGULAR SESSION 2020

An Act appropriating money for the operation of the Government of the Virgin Islands during the fiscal year October 1, 2020 to September 30, 2021.

PROPOSED BY THE GOVERNOR

Be it enacted by the Legislature of the Virgin Islands:

110 DEPARTMENT OF JUSTICE

Section 1. The sums listed herein, or so much thereof as shall be sufficient to accomplish the purposes specified are set forth and are appropriated and authorized to be paid from any funds in the General Fund of the Treasury of the Virgin Islands, which shall be available for Fiscal Year October 1, 2020 to September 30, 2021.

0100 GENERAL FUND

A.

	PERSONNEL & FRINGE BENEFITS	\$	11,383,815
	OPERATING EXPENSES	\$	5,424,497
	CONTRIBUTION TO LEGAL DEFENSE FUND	\$	150,000
	JUDGEMENTS \$6,000 AND LESS	\$	100,000
	JUDGEMENTS \$6,001 TO \$25,000	\$	150,000
	JUDGEMENTS GREATER THAN \$25,000	\$	350,000
	WITNESS PROTECTION PROGRAM	\$	100,000
	TOTAL 110 DEPARTMENT OF JUSTICE	\$	17,658,312
B.	150 BUREAU OF CORRECTION		
	PERSONNEL & FRINGE BENEFITS	\$	15,680,265
	OPERATING EXPENSES	\$	14,018,490
	TOTAL 150 BUREAU OF CORRECTIONS	\$	29,698,755
C.	200 OFFICE OF THE GOVERNOR		
	OPERATING EXPENSES	\$	9,154,461
	BVI/VI FRIENDSHIP DAY	\$	75,000
	PR/VI FRIENDSHIP DAY STX	\$	50,000
	PR/VI FRIENDSHIP DAY STT	\$	25,000
	EXPENSES FOR ANNUAL ACTIVITIES	\$	75,000
	EMANCIPATION DAY ACTIVITIES	\$	10,000
	VI COMMISSION ON STATUS	\$	150,000
	GOVT ACCESS CHANNEL	\$	150,000
	LEGAL SERVICES	\$	1,277,050
	TOTAL 200 OFFICE OF THE GOVERNOR	\$	10,966,511
		-	-,,

D.	210 OFFICE OF MANAGEMENT & BUDGET	
	PERSONNEL & FRINGE BENEFITS	\$ 3,437,563
	OPERATING EXPENSES	\$ 6,459,420
	DHS BETHLEHEM HOUSE 5855-STT	\$ 100,000
	DHS BETHLEHEM HOUSE 5855-STX	\$ 100,000
	DHS WOMEN'S RESOURCE CENTER	\$ 150,000
	DHS STX WOMEN'S COALITION	\$ 150,000
	DHS MY BROTHERS TABLE	\$ 40,000
	DHS MY BROTHER'S WORKSHOP	\$ 100,000
	DHS MY BROTHER'S WORKSHOP ST	\$ 100,000
	DHS 10,000 HELPERS	\$ 30,000
	DHS THE VILLAGE PARTNERS IN	\$ 750,000
	OMB FUNDING FOR ADD CRITICAL	\$ 8,427,324
	OMB THIRD PARTY FIDUCIARY	\$ 2,700,000
	COMPETITIVE GRANT PROJ	\$ 1,500,000
	TOTAL 210 OFFICE OF MANAGEMENT AND BUDGET	\$ 24,044,307
E.	220 DIVISION OF PERSONNEL	
	PERSONNEL & FRINGE BENEFITS	\$ 3,472,588
	OPERATING EXPENSES	\$ -
	DOP CERTIFIED PIBLIC MANAGER PROGRAM	\$ 75,000
	DOP CONTRIBUTION TO HEALTH INS. BOARD	\$ 275,000
	DOP CAREER INCENTIVE PROGRAM	\$ 125,000
	DOP CUSTOMERS SERVICE STANDARDS & MARKETING	\$ 82,000
	DOP WORK FORCE AUDIT	\$ 100,000
	DOP HEALTH INSURANCE CONSULTANTS	\$ 285,000
	DOP HEALTH INSURANCE RETIREES	\$ 37,440,000
	DOP MUNICIPAL COUNCIL PENSION	\$ 40,000
	DOP GVI EMPLOYEES RECOGNITION ACTIVITIES	\$ 30,000
	DOP RECORDS SCANNING	\$ 116,330
	TOTAL 220 DIVISION OF PERSONNEL	\$ 42,040,918
F.	230 VITEMA	
	PERSONNEL & FRINGE BENEFITS	\$ 4,132,899
	OPERATING EXPENSES	\$ 566,150
	TOTAL 230 VITEMA	\$ 4,699,049
G.	240 VI FIRE SERVICES	
	PERSONNEL & FRINGE BENEFITS	\$, ,
	OPERATING EXPENSES	\$ 422,166
	JUNIOR FIRE FIGHTERS	\$ •
	TOTAL 240 VI FIRE SERVICES	\$ 23,126,380

H.	260 BUREAU OF INFORMATION TECHNOLOGY PERSONNEL & FRINGE BENEFITS	¢	4 662 424
	OPERATING EXPENSES	\$ \$	1,662,434
	BIT LICENSES GWAN	φ \$	573,000 318,210
	BIT MAINTENANCE OF IT INFRASTRUCTURE	Ф \$	•
	BIT MICROSOFT AGREEMENT & SUPPORT CONTRACT RENEWAL	э \$	1,983,994 3,295,950
	TOTAL 260 BUREAU OF INFORMATION TECHNOLOGY	\$	7,833,588
		•	1,000,000
l.	270 VIRGIN ISLANDS ENERGY OFFICE PERSONNEL & FRINGE BENEFITS		
	OPERATING EXPENSES	\$	952,483
		\$	228,773
	TOTAL 270 VIRGIN ISLANDS ENERGY OFFICE	\$	1,181,256
J.	280 OFFICE OF THE ADJUTANT GENERAL		
	PERSONNEL & FRINGE BENEFITS	\$	779,330
	OPERATING EXPENSES	\$	841,906
	ABOUT FACE AND FORWARD MARCH PROGRAM	\$	111,891
	OTAG NATIONAL GUARD PENSION FUND	\$	80,000
	TOTAL 280 OFFICE OF THE ADJUTANT GENERAL	\$	1,813,127
K.	290 OFFICE OF VETERANS AFFAIRS		
	PERSONNEL & FRINGE BENEFITS	\$	393,341
	OPERATING EXPENSES	\$	90,657
	OVA VETERANS MEDICAL AND BURIAL EXPENSES	\$	400,000
	UPKEEP OF FRANKLIN D. ROOSEVELT PARK	\$	25,000
	TOTAL 290 OFFICE OF VETERANS AFFAIRS	\$	908,998
L.	300 OFFICE OF THE LIEUTENANT GOVERNOR		
	PERSONNEL & FRINGE BENEFITS	\$	6,151,225
	OPERATING EXPENSES	\$	744,292
	TOTAL 300 OFFICE OF THE LIEUTENANT GOVERNOR	\$	6,895,517
M.	340 BUREAU OF INTERNAL REVENUE		
	PERSONNEL & FRINGE BENEFITS	\$	9,303,382
	OPERATING EXPENSES	\$	2,434,738
	TOTAL 340 BUREAU OF INTERNAL REVENUE	\$	11,738,120
N.	360 BUREAU OF MOTOR VEHICLES		
	PERSONNEL & FRINGE BENEFITS	\$	2,186,216
	TOTAL 360 BUREAU OF MOTOR VEHICLES	\$	2,186,216
Ο.	370 DEPARTMENT OF LABOR		
	PERSONNEL & FRINGE BENEFITS	\$	5,142,763
	OPERATING EXPENSES	\$	147,054

	COMPLIANCE AND REPRTING	\$	79,421
	DOL INTEREST PAYMENT-UNEMPLYMENT TRUST FUND	\$	1,700,000
	DOL UNEMPLOYMENT INSURANCE CONTRIBUTION - GOVT	\$	1,000,000
	TOTAL 370 DEPARTMENT OF LABOR	\$	8,069,238
		•	0,000,200
P.	380 DEPARTMENT OF LICENSING AND CONSUMER AFFAIRS		
	PERSONNEL & FRINGE BENEFITS	\$	2,972,196
	OPERATING EXPENSES	\$	426,680
	TOTAL 380 DEPARTMENT OF LICENSING AND CONSUMER AFFAIRS	\$	3,398,876
		•	3,000,010
Q.	390 DEPARTMENT OF FINANCE		
	PERSONNEL & FRINGE BENEFITS	\$	3,382,072
	OPERATING EXPENSES	\$	2,091,757
	DOF DATA ARCHIVING, WAREHOUSE, AND OTHER SERVICES	\$	34,000
	DOF CASINO CONTROL COMMISSION	\$	600,000
	DOF CLAIM FUNDS	\$	100,000
	DOF UNEMPLOYMENT INSURANCE	\$	315,000
	DOF PENSION FUND	\$	45,000
	DOF INTEREST AND PENALTIES	\$	25,000
	DOF GASB45	\$	75,000
	DOF CONTRIBUTION BUDGET STABILIZATION FUND	\$	5,000,000
	DOF FINANCE AUDIT ACCOUNTING ASSISTANCE	\$	2,700,000
	DOF FINANCE AUDIT SERVICE	\$	375,000
	DOF ERP SYSTEM SOFTWARE	\$	890,000
	DOF ELECTED GOV'S RETIREMENT FUND	\$	603,000
	DOF JUDGES PENSION FUND	\$	721,723
	DOF BONDING GOV'T EMPLOYEES	\$	112,500
	DOF ANNUAL MAINTENANCE - IDC	\$	8,000
	DOF ANNUAL MAINTENANCE - IBM	\$	60,000
	DOF TIME AND ATTENDANCE SOFTWARE/HARDWARE	\$	90,000
	DOF TELEPHONE AND COMMUNICATION SERVICES	\$	46,000
	DOF TELECHECK LOSS PREVENTION FEES	\$	430,000
	DOF HURRICANE RELATED PROCEDURES AND IMPLEMENTATION OF NEW GASB STD	\$	825,000
	DOF UPGRADES, TRAINING, AND MAINTENANCE	\$	250,007
	UTILITIES		
	TOTAL 390 DEPARTMENT OF FINANCE	\$	18,779,059
R.	400 DEPARTMENT OF EDUCATION		
	PERSONNEL & FRINGE BENEFITS	\$ 1	50,826,050
	OPERATING EXPENSES	\$	16,814,865
	DOE SCHOOL MAINTENANCE	\$	78,869
	DOE ALBERT RAGSTER SCHOLARSHIP	\$	35,000
	DOE FBLA GRANT	\$	10,000

	DOE JAMES A. PETERSEN SCHOLARSHIP	\$	20,000
	DOE TSWANE AFTERSCHOOL PROGRAM-CANCRYN	\$	15,000
	DOE CONTINUING ADULT ED. SCHLARS	\$	7,500
	TOTAL 400 DEPARTMENT OF EDUCATION	\$ 1	167,807,284
S.	500 VI POLICE DEPARTMENT		
	PERSONNEL & FRINGE BENEFITS	\$	50,270,739
	OPERATING EXPENSES	\$	8,719,658
	VIPD CRIME STOPPERS	\$	50,000
	VJIPD GROVE PLACE WEED AND SEED PROGRAM	\$	90,000
	VIPD ATHLETIC LEAGUE STT	\$	40,000
	VIPD ATHLETIC LEAGUE STX	\$	40,000
	VIPD STT BOVONI WEED AND SEED PROGRAM	\$	90,000
	VIPD EXCESSIVE FORCE CONSENT DECREE	\$	1,458,269
	TOTAL 500 VI POLICE DEPARTMENT	\$	60,758,666
T.	520 LAW ENFORCEMENT PLANNING COMMISSION		
	PERSONNEL & FRINGE BENEFITS	\$	623,573
	OPERATING EXPENSES	\$	140,163
	TOTAL 520 LAW ENFORCEMENT PLANNING COMMISSION	\$	763,736
U.	600 DEPARTMENT OF PROPERTY AND PROCUREMENT		
	PERSONNEL & FRINGE BENEFITS	\$	2,734,045
	OPERATING EXPENSES	\$	110,605
	P & P APPRAISALS	\$	100,000
	P & P RENEWAL FED. FLOOD INSURANCE	\$	157,300
	P & P INSURANCE GOV'T BLDG/PROPERTIES	\$	7,000,000
	TOTAL 600 DEPARTMENT OF PROPERTY AND PROCUREMENT	\$	10,101,950
V.	610 DEPARTMENT OF PUBLIC WORKS		
	PERSONNEL & FRINGE BENEFITS	\$	9,916,175
	OPERATING EXPENSES	\$	7,931,453
	DPW STT/STJ INTERISLAND FERRY	\$	200,000
	DPW ABANDONED VEHICLES STX	\$	25,000
	DPW ABANDONED VEHICLES STT	\$	25,000
	TOTAL 610 DEPARTMENT OF PUBLIC WORKS	\$	18,097,628
W.	700 DEPARTMENT OF HEALTH		
	PERSONNEL & FRINGE BENEFITS	\$	19,443,480
	OPERATING EXPENSES	\$	11,344,709
	DOH VIRGIN ISLANDS CENTRAL CANCER RESISTRY	\$	47,000
	DOH HIV RYAN WHITE TITLE IV PROGRAM	\$	195,000
	DOH VITAL RECORDS, INFORMATION MGMT. SYS	\$	318,427
	DOH NURSE LICENSURE BOARD	\$	391,026

	DOH SICKLE CELL	\$	100,000
	DOH HIV MEDICATION	\$	180,000
	DOH PERINATAL INC.	\$	528,000
	DOH CONTRACT - AMBLU	\$	66,000
	TOTAL 700 DEPARTMENT OF HEALTH	\$	32,613,642
X.	720 DEPARTMENT OF HUMAN SERVICES		
	PERSONNEL & FRINGE BENEFITS	\$	26,274,477
	OPERATING EXPENSES	\$	28,913,734
	TOTAL 720 DEPARTMETNT OF HUMAN SERVICES	\$	55,188,211
Υ.	800 DEPARTMENT OF PLANNING & NATURAL RESOURCES		
••	PERSONNEL & FRINGE BENEFITS	\$	5,114,539
	OPERATING EXPENSES	\$	1,431,608
	DPNR VI COUNCIL ON THE ARTS	φ \$	
			372,039
	DPNR TUTU WELL LITIGATION TOTAL 800 DEPARTMENT OF PLANNING & NATURAL	\$	374,000
	RESOURCES	\$	7,292,186
Z.	830 DEPARTMENT OF AGRICULTURE		
	PERSONNEL & FRINGE BENEFITS	\$	3,629,118
	INDUSTRIAL HEMP COMMISSION	\$	250,000
	DOA HUMANE SOCIETY STT	\$	175,000
	DOA STJ ANIMAL CARE CENTER	\$	50,000
	DOA STX ANIMAL WELFARE CENTER	φ \$	-
	TOTAL 830 DEPARTMENT OF AGRICULTURE	\$ \$	175,000
	TOTAL 830 DEPARTMENT OF AGRICULTURE	Þ	4,279,118
AA.	840 DEPARTMENT OF SPORTS, PARKS & RECREATION		
	PERSONNEL & FRINGE BENEFITS	\$	6,297,366
	OPERATING EXPENSES	\$	425,024
	HPR BOXING PROGRAM	\$	25,000
	SPR LA LECHE LITTLE LEAGUE	\$	15,000
	SPR YOUTH PROGRAMS STT	\$	35,000
	SPR YOUTH PROGRAMS STX	\$	35,000
	TOTAL 840 DEPARTMENTS OF SPORTS, PARKS & RECREATION	\$	6,832,390
		•	0,002,000
AB.	920 DEPARTMENT TOURISM		
	PERSONNEL & FRINGE BENEFITS	\$	2,452,509
	TOTAL 920 DEPARTMENT OF TOURISM	\$	2,452,509
^ C	220A OFFICE OF COLLECTIVE PARCAINING		
AC.	220A OFFICE OF COLLECTIVE BARGAINING	•	E70 202
	PERSONNEL & FRINGE BENEFITS	\$	570,303
	OPERATING EXPENSES	\$	193,092
	TOTAL OFFICE OF COLLECTIVE BARGAINING	\$	763,395

AD. **GENERAL FUND -NL**

M1212 EDWARD W. BLYDEN SCHOLARSHIP	\$ 10,000
M1213 LEWMUCKLE SCHOLARSHIP	\$ 12,000
M1214 VALEDICTORIAN SCHOLARSHIP	\$ 25,500
M1215 SALUTATORIAN SCHOLARSHIP	\$ 17,000
M1216 EXCEPTIONAL CHILDREN SCHOLARSHIP	\$ 4,000
M1217 ANN SCHARDER SCHOLARSHIP	\$ 2,400
M1218 D. HAMILTON JACKSON SCHOLARSHIP	\$ 8,000
M1221 RICHARD CALLWOOD SCHOLARSHIP	\$ 6,250
M1222 CLAUDE O. MARKOE SCHOLARSHIP	\$ 8,000
M1223 EVADNEY PETERSEN SCHOLARSHIP	\$ 10,000
M1224 AMEDEA FRANCIS SCHOLARSHIP	\$ 10,000
M1235 WIM HODGE SCHOLARSHIP	\$ 10,000
M1236 HILDA BASTIAN SCHOLARSHIP	\$ 10,000
M1237 MURIEL NEWTON SCHOLARSHIP	\$ 3,000
M1390 TREVOR NICHOLAS "NICK' FRIDAY SCHOLARSHIP	\$ 10,000
M1238 GENE CERGE SCHOLARSHIP	\$ 1,000
M1239 VI NATIONAL GUARD SCHOLARSHIP	\$ 2,000
M1240 MORRIS F. DECASTRO SCHOLASHIP	\$ 90,000
M1241 WILBURN SMITH SCHOLARSHIP	\$ 4,000
M1242 CAROLINE ADAMS SCHOLARSHIP	\$ 16,000
M1243 KENNETH HARRIGAN SCHOLARSHIP	\$ 28,000
M1244 TERRITORIAL SCHOLARSHIP (\$200,000 TO BE USED	
EXCLUSIVELY FOR TERRITORY WIDE NURSING	\$ 1,192,416
M1245 RUTH THOMAS SCHOLARSHIP	\$ 10,000
M1246 TERRENCE TODMAN SCHOLARSHIP	\$ 10,000
M1247 EARLY ADMISSION SCHOLARSHIP	\$ 30,000
M1248 MUSIC SCHOLARSHIP (STT)	\$ 8,000
M1219 MUSIC SCHOLARSHIP (STX)	\$ 8,000
TOTAL GENERAL FUND-NL	\$ 1,545,566

BILL NO. 33THIRTY-THIRD LEGISLATURE OF THE VIRGIN ISLANDS OF THE UNITED STATES REGULAR SESSION 2020

To appropriate monies for the operation of the judicial branch of the Government of the Virgin Islands, the Judicial Council and the Office of the Territorial Public Defender during the fiscal year October 1, 2020 to September 30, 2021.

Proposed By: The Governor

Be it enacted by the Legislature of the Virgin Islands:

Section 1. There is appropriated from the General Fund the sum of \$36,713,756 to the following entities for operating expenses for the Fiscal Year October 1, 2020 to September 30, 2021.

Judicial Council \$103,285

Supreme Court \$31,722,103

Office of the Territorial Public Defender \$4,888,368

BILL NO. 33THIRTY-THIRD LEGISLATURE OF THE VIRGIN ISLANDS OF THE UNITED STATES REGULAR SESSION 2020

To appropriate monies for the operation of the Legislature of the Virgin Islands during the fiscal year October 1, 2020 to September 30, 2021.

Proposed By: The Governor

Be it enacted by the Legislature of the Virgin Islands:

Section 1. There is appropriated from the General Fund the sum of \$20,725,000 to the Legislature of the Virgin Islands for operating expenses for the Fiscal Year October 1, 2020 to September 30, 2021.

Legislature of the Virgin Islands \$20,700,000

Comm Uniform State Laws \$25,000

BILL NO. 33THIRTY-THIRD LEGISLATURE OF THE VIRGIN ISLANDS OF THE UNITED STATES REGULAR SESSION 2020

To appropriate monies for the operation of the Government of the Virgin Islands during the fiscal year October 1, 2020 to September 30, 2021.

Proposed By: The Governor

Be it enacted by the Legislature of the Virgin Islands:

Section 1. There is appropriated from the General Fund the sum of \$71,358,496 to the following agencies for operating expenses and any other related costs of the during the Fiscal Year October 1, 2020 to September 30, 2021.

VI Election System	\$1,568,832
Board of Elections	\$127,828
Board of Education	\$1,558,632
Career and Tech. Educational Board	\$358,309
VI Inspector General	\$2,447,334
VI Waste Management	\$21,647,561
Schneider Regional Medical Center	\$22,500,000
Juan F. Luis Hospital	\$21,150,000

THIRTY-THIRD LEGISLATURE OF THE VIRGIN ISLANDS OF THE UNITED STATES REGULAR SESSION 2020

To appropriate monies for the operation of the Government of the Virgin Islands during the fiscal year October 1, 2020 to September 30, 2021.

Proposed By: The Governor

Be it enacted by the Legislature of the Virgin Islands:

Section 1. There is appropriated from the Anti-Litter and Beautification Fund the sum of \$6,000,000 to the following departments for operating expenses.

Department of Public Works	\$1,000,000
V.I. Waste Management Authority	\$5,000,000

Section 2. There is appropriated from the Business and Commercial Property Revolving Fund \$7,220,174 to the Department of Property and Procurement for the administration of business and commercial properties.

Department of Property and Procurement \$7,220,174

Section 3. There is appropriated from the Government Insurance Fund \$2,893,437 to the following departments for the Office of the Custodian, the Division of Occupational Safety and Health and the Division of Worker's Compensation.

Department of Labor	\$1,790,912
Department of Finance	\$1,102,525

Section 4. There is appropriated from the Tourism Advertising Revolving Fund \$4,515,000 to the following departments for festival clean-up activities, economic studies, interscholastic competitions, agricultural expenses, sports and tourism promotions. Such sums remain available until expended.

V.I. Waste Management Authority	\$300,000
Office of Management and Budget	\$300,000
Department of Education	\$500,000
V.I. Police Department	\$850,000
Department of Public Works	\$300,000
Department of Agriculture	\$1,000,000
Department of Sports, Parks and Recreation	\$500,000
Department of Tourism	\$765,000

Section 5. There is appropriated \$2,386,390 from the Indirect Cost Fund to the following departments.

Office of Management and Budget	\$1,558,500
Division of Personnel	\$530,867
Department of Finance	\$112,023
Department of Property and Procurement	\$185,000

Section 6. Notwithstanding Title 33, Virgin Islands Code, Section 200a(e), there is appropriated \$11,000,000 from the Transportation Trust Fund to the Bureau of Motor Vehicles Fund for the operating expenses of the Bureau of Motor Vehicles and the General Fund.

Bureau of Motor Vehicles \$1,000,000 Contribution to the General Fund \$10,000,000

Section 7. There is appropriated \$1,794,456 from the Public Services Commission Revolving Fund to the Public Services Commission for operating expenses.

Public Services Commission

\$1,794,456

Section 8. There is appropriated \$830,840 from the Taxi License Fund to the V.I. Taxicab Commission for operating expenses.

V.I. Taxicab Commission

\$830,840

Section 9. There is appropriated \$1,500,000 from the St. John Capital Improvement Fund to the following departments.

V.I. Waste Management Authority \$1,000,000

Department of Public Works \$500,000

Section 10. There is appropriated \$1,000,000 from the Sewer System Fund to the V.I. Waste Management Authority for operating expenses.

V.I. Waste Management Authority

\$1,000,000

Section 11. There is appropriated \$2,964,136 from the Health Revolving Fund to the Department of Health for operating expenses. Such sum shall remain available until expended.

Department of Health

\$2,964,136

Section 12. There is appropriated \$53,218,112 from the Internal Revenue Matching Fund created by 26 U.S.C. §7652(c), section 28(b), (c), and (i) of the Revised Organic Act of the Virgin Islands, Public Law 517, 83rd Congress, for contributions to the General Fund, Public Finance Authority, Crisis Intervention Fund, the University of the Virgin Islands Medical School Debt Service and Scholarship Fund.

Contribution to General Fund	\$43,218,112
Public Finance Authority	\$5,000,000
Crisis Intervention Fund	\$1,000,000
UVI Medical School Debt Service	\$1,000,000
UVI Scholarship Fund	\$3,000,000

Section 12. There is appropriated \$78,960 from the V.I. Lottery to the to the General Fund.

Contribution to the General Fund

\$78,960

Section 13. There is appropriated \$8,500,000 from the Caribbean Basin Initiative Fund to the General Fund.

Contribution to the General Fund

\$8,500,000

BILL NO. 33THIRTY-SECOND LEGISLATURE OF THE VIRGIN ISLANDS OF THE UNITED STATES REGULAR SESSION 2021

TO APPROPRIATE MONIES FOR SALARIES AND EXPENSES OF THE UNIVERSITY OF THE VIRGIN ISLANDS FOR THE FISCAL YEAR ENDING SEPTEMBER 30, 2021 AND FOR OTHER PURPOSES.

PROPOSED BY: THE GOVERNOR

BE IT ENACTED BY THE LEGISLATURE OF THE VIRGIN ISLANDS:

SECTION 1. THE SUM OF \$19,641,586 OR AS MUCH AS MAY BE NECESSARY, IS HEREBY APPROPRIATED OUT OF ANY AVAILABLE FUNDS IN THE TREASURY OF THE VIRGIN ISLANDS, TO BE TRANSFERRED TO THE UNIVERSITY OF THE VIRGIN ISLANDS FUND FOR EXPENDITURE BY THE UNIVERSITY OF THE VIRGIN ISLANDS DURING THE FISCAL YEAR ENDING SEPTEMBER 30, 2021, FOR THE PURPOSES HEREINAFTER NAMED IN THIS SECTION IN ACCORDANCE WITH THE PROVISIONS OF TITLE 17, CHAPTERS 33 AND 35, VIRGIN ISLANDS CODE.

- (A) FOR SALARIES, INCLUDING PAY FOR REGULAR AND TEMPORARY EMPLOYEES; SALARY INCREASES; EMPLOYER'S FICA AND RETIREMENT CONTRIBUTIONS; OVERTIME COMPENSATION OF HOURLY RATED EMPLOYEES; BOOKS, MAGAZINES, TEACHING MATERIALS AND AUDIO-VISUAL SUPPLIES; EQUIPMENT AND SUPPLIES FOR OFFICES, CLASSROOMS, LABORATORIES, LIBRARY, STUDENT AND FACULTY LODGINGS; RECREATIONAL AND COMMON ROOMS; VEHICLES AND THEIR MAINTENANCE AND REPAIR; FOOD AND RELATED SERVICES FOR STUDENT DORMITORIES; REPAIR, IMPROVEMENT AND MAINTENANCE OF THE UNIVERSITY CAMPUS AND ITS BUILDINGS AND OTHER APPURTENANCES; CONTRACTED, OUTSIDE SERVICES, SUCH AS LEGAL, ARCHITECTURAL, AUDITING AND PRINTING SERVICES; AND PAYMENT OF OTHER LEGITIMATE EXPENSES OF THE UNIVERSITY, INCLUDING PRINCIPAL AND INTEREST OF BONDS AND NOTES IN ACCORDANCE WITH THE PROVISIONS OF TITLE 17, CHAPTER 33 AND 35, VIRGIN ISLANDS CODE.
- **(B)** FOR INCIDENTAL EXPENSES INCLUDING TRAVEL EXPENSE AND PER DIEM OF UNIVERSITY FACULTY, ADMINISTRATIVE AND OTHER EMPLOYEES, AND MEMBERS OF ADVISORY COUNCILS, BOARDS AND OVERSEERS; FAMILY TRAVEL AND MOVING EXPENSES FROM OTHER POINTS OF THE VIRGIN ISLANDS FOR NEW STAFF MEMBERS; AND FOR THE EXPENSES OF SUCH CONFERENCE AND WORKSHOPS AS MAY BE APPROVED BY THE BOARD OF TRUSTEES.

SECTION 2. IN ORDER TO SUPPLEMENT THE SUMS APPROPRIATED BY THIS ACT, THE BOARD OF TRUSTEES IS HEREBY AUTHORIZED TO LEVY SUCH FEES FOR TUITION, HOUSING, FOOD SERVICES, AND THE USE OF UNIVERSITY-OWNED BUILDINGS AS MAY BE REASONABLE AND PROPER, DEVOTING SUCH FEE INCOME SOLELY TO THE PURPOSES SPECIFIED IN SUB-SECTIONS (A) AND (B) OF SECTION 1 OF THIS ACT. THE BOARD OF TRUSTEES IS FURTHER AUTHORIZED AND DIRECTED TO CONTINUE TO MAKE EVERY EFFORT TO SECURE GIFTS, GRANTS AND LOANS TO THE UNIVERSITY OF THE VIRGIN ISLANDS FUND FROM PRIVATE INDIVIDUALS, FOUNDATIONS AND FEDERAL GOVERNMENT AGENCIES AND TO UTILIZE SUCH GIFTS, GRANTS AND LOANS FOR THE PURPOSES SPECIFIED BY THE DONOR OR LENDER.

SECTION 3. APPROPRIATED FROM THE GENERAL FUND OF THE TREASURY OF THE VIRGIN ISLANDS FOR THE FISCAL YEAR ENDING SEPTEMBER 30, 2021 THE SUM OF \$3,992,205 TO THE UNIVERSITY OF THE VIRGIN ISLANDS FOR THE PAYMENT OF DEBT SERVICE COSTS OF THE UNIVERSITY OF THE VIRGIN ISLANDS.

SECTION 4. APPROPRIATED FROM THE GENERAL FUND OF THE TREASURY OF THE VIRGIN ISLANDS FOR THE FISCAL YEAR ENDING SEPTEMBER 30, 2021, THE SUM OF \$300,000 TO THE UNIVERSITY OF THE VIRGIN ISLANDS TO PROVIDE MATCHING GRANTS FOR SMALL BUSINESS DEVELOPMENT CENTER PURSUANT TO TITLE 17, CHAPTER 33, SECTION 474, VIRGIN ISLANDS CODE.

SECTION 5. APPROPRIATED FROM THE GENERAL FUND OF THE TREASURY OF THE VIRGIN ISLANDS FOR THE FISCAL YEAR ENDING SEPTEMBER 30, 2021, THE SUM OF \$240,000 TO THE UNIVERSITY OF THE VIRGIN ISLANDS FOR SENIOR CITIZENS' TUITION, PURSUANT TO TITLE 17, CHAPTER 33, SECTION 475, VIRGIN ISLANDS CODE.

SECTION 6. APPROPRIATED FROM THE GENERAL FUND OF THE TREASURY OF THE VIRGIN ISLANDS FOR THE FISCAL YEAR ENDING SEPTEMBER 30, 2021, THE SUM OF \$400,966 TO THE UNIVERSITY OF THE VIRGIN ISLANDS FOR VALEDICTORIAN AND SALUTATORIAN SCHOLARSHIPS PURSUANT TO TITLE 17, CHAPTER 33, SECTION 476, VIRGIN ISLANDS CODE.

SECTION 7. APPROPRIATED FROM THE GENERAL FUND OF THE TREASURY OF THE VIRGIN ISLANDS FOR THE FISCAL YEAR ENDING SEPTEMBER 30, 2021, THE SUM OF \$100,000 TO THE COMMUNITY ENGAGEMENT AND LIFELONG LEARNING (CELL) PROGRAM FOR USE FOR VOCATIONAL EDUCATION PROGRAMS.

SECTION 8. APPROPRIATED FROM THE GENERAL FUND OF THE TREASURY OF THE VIRGIN ISLANDS FOR THE FISCAL YEAR ENDING SEPTEMBER 30, 2021, THE SUM OF \$200,000 TO THE UNIVERSITY OF THE VIRGIN ISLANDS FOR GREEN TECHNOLOGY PROGRAM PURSUANT TO ACT NO. 7222.

SECTION 9. APPROPRIATED FROM THE GENERAL FUND OF THE TREASURY OF THE VIRGIN ISLANDS FOR THE FISCAL YEAR ENDING SEPTEMBER 30, 2021, THE SUM OF \$100,000 TO THE UNIVERSITY OF THE HOTEL MANAGEMENT PROGRAM.

SECTION 10. APPROPRIATED FROM THE GENERAL FUND OF THE TREASURY OF THE VIRGIN ISLANDS FOR THE FISCAL YEAR ENDING SEPTEMBER 30, 2021, THE SUM OF \$15,000 TO THE UNIVERSITY OF THE VIRGIN ISLANDS FOR JOHN BREWERS BEACH BATHHOUSE MAINTENANCE.

SECTION 11. APPROPRIATED FROM THE GENERAL FUND OF THE TREASURY OF THE VIRGIN ISLANDS FOR THE FISCAL YEAR ENDING SEPTEMBER 30, 2021, THE SUM OF \$355,901 TO THE UNIVERSITY OF THE VIRGIN ISLANDS FOR THE UNIVERSITY BOUND PROGRAM, FORMERLY THE UPWARD BOUND PROGRAM.

SECTION 12. APPROPRIATED FROM THE GENERAL FUND OF THE TREASURY OF THE VIRGIN ISLANDS FOR THE FISCAL YEAR ENDING SEPTEMBER 30, 2021, THE SUM OF \$100,000 TO THE UNIVERSITY OF THE VIRGIN ISLANDS FOR THE SENIOR RESERVE OFFICERS' TRAINING CORPS (SROTC) PROGRAM.

SECTION 13. APPROPRIATED FROM THE GENERAL FUND OF THE TREASURY OF THE VIRGIN ISLANDS FOR THE FISCAL YEAR ENDING SEPTEMBER 30, 2021, THE SUM OF \$300,000 TO THE UNIVERSITY OF THE VIRGIN ISLANDS FOR VIRGIN ISLANDS ACADEMIC AND CULTURAL AWARDS ENDOWMENT.

SECTION 14. APPROPRIATED FROM THE GENERAL FUND OF THE TREASURY OF THE VIRGIN ISLANDS FOR THE FISCAL YEAR ENDING SEPTEMBER 30, 2021, THE SUM OF \$80,000 TO THE UNIVERSITY OF THE VIRGIN ISLANDS FOR THE SOCIAL WORK PROGRAM ACCREDITATION.

SECTION 15. APPROPRIATED FROM THE GENERAL FUND OF THE TREASURY OF THE VIRGIN ISLANDS FOR THE FISCAL YEAR ENDING SEPTEMBER 30, 2021, THE SUM OF \$100,000 TO THE UNIVERSITY OF THE VIRGIN ISLANDS FOR THE JOHN BREWERS BEACH MAINTENANCE AND SECURITY.

SECTION 16. APPROPRIATION FROM THE GENERAL FUND OF THE TREASURY OF THE VIRGIN ISLANDS FOR THE FISCAL YEAR ENDING SEPTEMBER 30, 2021, THE SUM OF \$400,000 TO THE UNIVERSITY OF THE VIRGIN ISLANDS FOR THE BACHELOR OF SCIENCE IN NURSING – ST. CROIX CAMPUS.

SECTION 17. APPROPRIATED FROM THE GENERAL FUND OF THE TREASURY OF THE VIRGIN ISLANDS FOR THE FISCAL YEAR ENDING SEPTEMBER 30, 2021, THE SUM OF \$10,000 TO THE UNIVERSITY OF THE VIRGIN ISLANDS FOR THE FOSTER CARE TUITION SUBSIDY.

SECTION 18. APPROPRIATED FROM THE GENERAL FUND OF THE TREASURY OF THE VIRGIN ISLANDS FOR THE FISCAL YEAR ENDING SEPTEMBER 30, 2021, THE SUM OF \$150,470 TO THE UNIVERSITY OF THE VIRGIN ISLANDS FOR THE VIRGIN ISLANDS CARIBBEAN CULTURAL CENTER.

SECTION 19. APPROPRIATED FROM THE GENERAL FUND OF THE TREASURY OF THE VIRGIN ISLANDS FOR THE FISCAL YEAR ENDING SEPTEMBER 30, 2021, THE SUM OF \$409,345 TO THE UNIVERSITY OF THE VIRGIN ISLANDS FOR THE HOSPITALITY AND TOURISM PROGRAM.

SECTION 20. APPROPRIATED FROM THE GENERAL FUND OF THE TREASURY OF THE VIRGIN ISLANDS FOR THE FISCAL YEAR ENDING SEPTEMBER 30, 2021, THE SUM OF \$989,912 TO THE UNIVERSITY OF THE VIRGIN ISLANDS FOR THE AGRICULTURAL SCIENCE AND AQUACULTURE PROGRAM.

SECTION 21. APPROPRIATED FROM THE GENERAL FUND OF THE TREASURY OF THE VIRGIN ISLANDS FOR THE FISCAL YEAR ENDING SEPTEMBER 30, 2021, THE SUM OF \$265,768 TO THE UNIVERSITY OF THE VIRGIN ISLANDS FOR THE MASTER'S PROGRAM IN SOCIAL WORK ON AAS CAMPUS.

SECTION 22. APPROPRIATED FROM THE GENERAL FUND OF THE TREASURY OF THE VIRGIN ISLANDS FOR THE FISCAL YEAR ENDING SEPTEMBER 30, 2021, THE SUM OF \$115,000 TO THE UNIVERSITY OF THE VIRGIN ISLANDS FOR THE SUMMER BRIDGE PROGRAM.

SECTION 23. APPROPRIATED FROM THE GENERAL FUND OF THE TREASURY OF THE VIRGIN ISLANDS FOR THE FISCAL YEAR ENDING SEPTEMBER 30, 2021, THE SUM OF \$110,000 TO THE UNIVERSITY OF THE VIRGIN ISLANDS FOR LABOR FORCE SCHOLARSHIP.

SECTION 24. APPROPRIATED FROM THE GENERAL FUND OF THE TREASURY OF THE VIRGIN ISLANDS FOR THE FISCAL YEAR ENDING SEPTEMBER 30, 2021, THE SUM OF \$150,000 TO THE UNIVERSITY OF THE VIRGIN ISLANDS FOR CONGRESSIONAL SCHOLARSHIP PROGRAM.

SECTION 25. APPROPRIATED FROM THE GENERAL FUND OF THE TREASURY OF THE VIRGIN ISLANDS FOR THE FISCAL YEAR ENDING SEPTEMBER 30, 2021, THE SUM OF \$250,000 TO THE UNIVERSITY OF THE VIRGIN ISLANDS FOR THE EPSCOR.

FISCAL YEAR 2021

0100 GENERAL FUND

UNIVERSITY OF THE VIRGIN ISLANDS

28,776,153

TOTAL GENERAL FUND

28,776,153



BILL NO. 33THIRTY-THIRD LEGISLATURE OF THE VIRGIN ISLANDS OF THE UNITED STATES REGULAR SESSION 2020

An Act repealing the Department of Education's authority to hire employees independently of the Division of Personnel and the Office of Management & Budget.

PROPOSED BY: THE GOVERNOR

Be it enacted by the Legislature of the Virgin Islands:

SECTION 1. Title 3, Virgin Islands Code, Chapter 7, Section 96, Subsection (a) (15) is repealed in its entirety.

BILL SUMMARY

The measure aligns the personnel administration of the Department of Education with the overarching directives and responsibilities of the Division of Personnel. Title 3, Chapter 25, Section 452 delineates the duties of the Director of Personnel, namely to-

- Establish and maintain a system of personnel administration based on merit principles and scientific methods governing the appointment, promotion, transfer, layoff, removal and discipline of the officers and employees of the Government, and other incidents of government employment.
- 2. Prescribe such rules and regulations for the admission of persons into the civil service of the government of the United States Virgin Islands as will best promote the efficiency thereof, and ascertain the fitness of each candidate in respect to age, health, character, knowledge, and ability for the branch of service into which he seeks entrance, and
- 3. Establish and maintain a roster of all employees in the Government Service, in which there shall be set forth, as to each employee, the class title of the position held; the compensation; any change in class title, pay or status; and any other necessary data, including the enrollment of employees in the Group Health Insurance Program.



General Government



Department of Justice Office of the Governor Office of Management and Budget **Division of Personnel Virgin Islands Territorial Emergency Management Agency Bureau of Information Technology** Office of the Adjutant General **Office of Veterans Affairs** Office of the Lieutenant Governor **Virgin Islands Elections System Bureau of Internal Revenue Virgin Islands Inspector General Bureau of Motor Vehicles Department of Labor Department of Licensing and Consumer Affairs Department of Finance Department of Property and Procurement**

Department of Agriculture

Department of Justice



Office of the Attorney General
Deputy Attorney General
Inspectional Services
Civil Rights Commission
General Litigation Services
White Collar Crime
Paternity and Child Support
Solicitor General
Gaming Enforcement

Organizational Type: Policy, Regulatory/Enforcement and Service

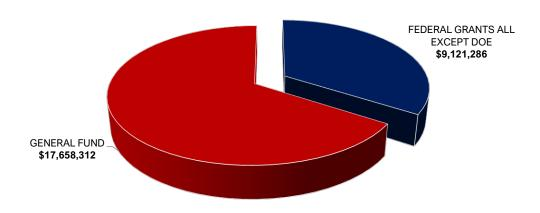
Mission Statement

To prosecute all violations of the Virgin Islands Code and the representation of the Government in all civil actions brought against it or on behalf of the Government; and provide efficient and effective financial and access support services to children and custodial parents.

Scope and Overview

The Department of Justice serves as the chief law enforcement office in the territory. The three-fold mission handles litigation activities, prosecutes crimes, provides general advice, reviews contracts and legal documents and collects and distributes child support payments and facilitates access and visitation for children who do not reside with both parents.

FY 2021 Budgeted Resources



Budget Category	2019 Actuals	2020 Budget	2021 Recommendation
Appropriated Funds	riotatio	Duagot	recommendation
Lapsing Funds			
General Fund			
Personnel Services	7,701,532	9,137,328	8,369,344
Fringe Benefits	2,451,952	3,021,592	3,013,298
Supplies	124,679	195,919	442,433
Other Services	2,123,605	4,601,292	5,728,577
Utility Services	376,018	536,720	
Capital Projects	-	1,428,000	120,000
Total - General Fund	12,777,786	18,920,851	17,658,312
Total - Lapsing Funds	12,777,786	18,920,851	17,658,312
Total Appropriated Funds	12,777,786	18,920,851	17,658,312
Non- Appropriated Funds			
Multi-Year Funds			
Federal Grants All Except Doe			
Personnel Services	1,341,034	1,778,377	1,765,652
Fringe Benefits	522,057	680,155	855,004
Supplies	373,098	100,636	279,813
Other Services	580,925	1,310,316	4,141,825
Utility Services	93,815	36,720	85,800
Indirect Cost	1,733,371	-	1,993,192
Capital Projects	193,082	1,691,380	-
Total - Federal Grants All Except Doe	4,837,382	5,597,584	9,121,286
Total - Multi-Year Funds	4,837,382	5,597,584	9,121,286
Total Non- Appropriated Funds	4,837,382	5,597,584	9,121,286
Budget Category Total	17,615,168	24,518,435	26,779,598

Department Activities: Department of Justice (DOJ)

Activity 11000 Office of the Attorney General

Functional Statement

The Office of the Attorney General oversees the prosecution of all criminal cases in the Territory, represents the Government of the U. S. Virgin Islands in all civil litigation, manages the Division of Paternity and Child Support and provides advice and opinions to all commissioners, agencies, and instrumentalities.

BUDGET COMPONENTS

Activity 11010 Deputy Attorney General

Functional Statement

The Chief Deputy Attorney General supervises all divisions except the Office of the Attorney General. The activity formulates and implements policies of the Attorney General.

Activity 11020 Inspectional Services

Functional Statement

The Inspectional Services investigates civil and criminal matters in the areas of tort claims, civil litigation, pre-employment background investigations and misconduct by government employees, whitecollar crimes, fugitive investigations and extradition of fugitives, witness protection, undercover operations, and electronic

Key Performance Indicator	Target	Estimate
To increase the percentage of cases closed annually	10%	15%

surveillance. It serves subpoenas for the Attorney General and assists Assistant Attorneys General with the presentation of criminal and civil matters before the court.

Activity 11300 Legal Services (Civil and Criminal Divisions)

Functional Statement

The Civil Division zealously advocates on behalf of the Government of the Virgin Islands by defending its position in lawsuits, mitigating exposure with prompt settlement where liability is apparent and to prosecute debt collection of outstanding obligations to the GVI before the local and federal courts. The division is the Government's lawyer in all litigation, and it represents not only the executive branch and its agencies, but also members and employees of government boards and commissions. It defends the GVI interests in areas including but not limited to negligence, civil rights violations, constitutional challenges, condemnation proceedings, breach of contract, and tax challenges. The Civil Division also represents semi-autonomous agencies, including the Virgin Islands Government Hospital and Health Facilities Corporation.

Activity General Litigation Services

Functional Statement

General Litigation Services prosecutes all criminal cases for the Government and reviews all criminal issues.

Key Performance Indicators	Target	Estimate
Number of new cases opened	75	100
Percent of cases resolved by plea	0-5%	3
Percent of cases resolved by trial	0-5%	4

Activity 11310 White Collar Crime

Functional Statement

The White-Collar Crime Unit investigates crimes including embezzlement, consumer fraud, insurance fraud and all other types of fraud, money laundering, bribery, misappropriation of public funds, worthless checks and other complex litigation.

Activity 11320 Paternity and Child Support

Functional Statement

The Paternity and Child Support Unit establishes paternity and child support services, and enforces, collects and disburses child support obligations.

Key Performance Indicators	Target	Estimate
To increase percentage of total collections distributed annually	2%	4%

Activity 11400 Solicitor General

Functional Statement

The Office of the Solicitor General provides legal representation in all criminal and civil appeals, administrative matters and writs of review, prepares, revises or reviews all

Key Performance Indicators	Target	Estimate
Turnaround days to answer requested opinions	30 days	20 days

documents in which the Government has an interest, provides formal and informal opinions and advice on official Attorney General opinions, enforces ethics and conflicts of interest laws and provides administrative services to the Board of Land Use Appeals, provides legal counsel for all Executive Branch Boards and Commissions, the Parole Board, and the Civil Rights Commission and revises and establishes contract procedures for all Government contracts, including construction contracts.

Activity 11600 Gaming Enforcement

Functional Statement

The Gaming Enforcement implements the gaming laws in conjunction with the Casino Commission. In addition to enforcing the activities of the land-based casinos, the activity center regulates internet gaming. Department of Justice – Federal CFDA.

Key Performance Indicators	Target	Estimate
Percent compliance tests completed within 24 hours of request	90	70%

Department Federal Grants: Department of Justice (DOJ)

Department of Justice – Federal CFDA

Paul Coverdell Forensic Sciences Improvement Grant Program (CFDA No. 16.742) aims to improve the quality and timeliness of forensic science and medical examiner services and/or to eliminate backlogs in the analysis of forensic evidence, including controlled substances, firearms examination, forensic pathology, latent prints, questioned documents, toxicology, and trace evidence for criminal justice purposes.

Support for Adam Walsh Act Implementation Grant Program (CFDA No. 16.750) provides assistance with developing and/or enhancing programs designed to implement requirements of the Sex Offender Registration and Notification Act (SORNA), Title I of the Adam Walsh Child Protection and Safety Act of 2006; support to other grant programs authorized by the AWA, and maintenance and operation of the Dru Sjodin National Sex Offender Public Website (NSOPW).

Child Support Enforcement Program (CFDA No. 93.563) enforces the support obligations owed by absent parents to their children, locates absent parents, establishes paternity, and obtains child, spousal and medical support.

Grants to States for Access and Visitation Programs (CFDA No. 93.597) creates programs which support and facilitate access and visitation by non-custodial parents with their children. Activities include mediation, counseling, education, development of parenting plans, visitation enforcement and development of guidelines for visitation and alternative custody arrangements.

State Medicaid Fraud Control Units grants (CFDA No. 93.775) eliminates fraud and patient abuse in the State Medicaid Programs. Medicaid Fraud Control Units (MFCUs) investigate and prosecute Medicaid provider fraud as well as patient abuse or neglect in health care facilities and board and care facilities. The MFCUs, usually a

BUDGET COMPONENTS

part of the State Attorney General's office, employ teams of investigators, attorneys, and auditors and constitute a single, identifiable entity. It must be separate and distinct from the State Medicaid agency. The Office of the Inspector General (OIG), in exercising oversight for the MFCUs, annually recertifies each MFCU, assesses each MFCU's performance and compliance with Federal requirements, and administers a Federal grant award to fund a portion of each MFCU's operational costs.

Department Personnel: Department of Justice (DOJ)

POSITION TITLE	FTE	POSITION TITLE	FTE
Attorney General Office		Legal Services	
Executive Officer AG	1.00	Administrative Specialist	1.00
Special Counsel to AG	1.00	Asst Attorney General	26.00
Attorney General	1.00	Asst. Atty General MMRU Dir	1.00
Assist Attorney General -Labor	1.00	Assoc Dir of Major Crimes Unit	1.00
Media Relations Director	1.00	Chief Criminal Division	2.00
Executive Assistant			1.00
	1.00	Records Manager/Office Mgr	
Asst Atty Gen/Director MFCU	1.00	Risk Manager	1.00
Analyst/Auditor MFCU	1.00	Medical Risk Specialist II	1.00
Activity - Attorney General Office	8.00	Asst Attny Gen-MMRU Asst Dir	1.00
		Chief Civil Division	1.00
Deputy Attorney General		Clerical Assistant	2.00
Operations Manager	1.00	Asst Dir Of Domestic Violence	1.00
Deputy Attorney General	1.00	Victims Services Coordinator	1.00
Confidential Secretary	1.00	Supervisor Clerical Assistant	1.00
MIS System Director	1.00	Sr Crim Complaint Intake Off	1.00
Clerical Assistant	1.00	Amicus Attorney Coordinator	2.00
Chief Deputy Attorney General	1.00	Activity - Legal Services	44.00
Senior Attendant	1.00	,,	
Activity - Deputy Attorney General	7.00	White Collar Crime	
notivity Dopaty Attornoy Conoral	7.00	Dir White Collar Crimes	1.00
Inspection Services		Paralegal Officer	1.00
Dir Inspectional Services	1.00	Activity - White Collar Crime	2.00
	1.00	Activity - White Conar Crime	2.00
Asst Director of Investigation		Datamite 9 Child Compant	
Special Agent	4.00	Paternity & Child Support	4.00
Activity - Inspection Services	6.00	Administrative Specialist	1.00
		Process Server	1.00
Budget and Accounting		Asst Attorney General	5.00
Territorial Support Staff Sup	1.00	Dir Operations	1.00
Forensic Accountant	1.00	Dir Paternity & Child Support	1.00
Chief Financial Officer	1.00	Spec Prgm/Human Resource Asst	1.00
Financial Control Officer	1.00	Exec Asst To the Asst Director	1.00
Human Resource Director	1.00	Child Support Cust Serv Rep	2.00
Human Resource Manager	1.00	Child Support Specialist	2.00
Payroll Manager	1.00	Child Support Trr Disb Special	2.00
Federal Grants & Program Monitor	1.00	Child Suppt Ter Dist Unit Spvr	1.00
PBX Operator/Receptionist	1.00	Clerk I	1.00
Activity - Budget and Accounting	9.00	Sr Central Registrar	1.00
Activity - Dauget and Accounting	3.00	Executive Assistant	1.00
Civil Rights Commission		Executive Assistant Executive Secretary	1.00
Director-Civil Rights	1.00	Financial Control Officer	1.00
Case Worker Investigator	1.00	LAN/WAN Technician	1.00
Activity - Civil Rights Commission	2.00	Legal Secretary	2.00
		Public Media Officer	1.00
Medical Examiner		Receptionist	1.00
Assistant Director of Forensic	1.00	System Analyst II	1.00
Deputy Director of Forensic	1.00	Program Specialist	1.00
Medical Examiner	1.00	Special Assistant	1.00
Forensic Technician	5.00	MIS Manager	1.00
		Administrative Hearing Officer	2.00
Territorial Medical Examiner	1.00	Clerical Assistant	1.00
Activity - Medical Examiner	9.00	Field Investigator	1.00
		Supervising Collection Agent	1.00
Assistant Director of Forensic	1.00	Federal Grants Coordinator	1.00
Deputy Director of Forensic	1.00	Activity – Paternity & Child Support	38.00
Medical Examiner	1.00	ratorinty a onina ouppoint	55.50
Forensic Technician	5.00	Solicitor General Office	
Territorial Medical Examiner	1.00	Legal Secretary	1.00
Activity - Medical Examiner	9.00	Messenger/Mailroom Clerk	1.00
Activity - Weuldar Examiner	9.00	Solicitor General	
Institutional			1.00
Institutional	4.00	Activity - Solicitor General Office	3.00
Terr Sex Offender Reg Prg Mgr	1.00		
Sexual Registry Coordinator	1.00	Gaming Enforcement	
Terr Sex Offender Registry Inv	1.00	Dir Gaming Enforcement	1.00
Activity - Institutional	3.00	Gaming Technician	1.00
		Gaming Research Specialist	1.00
	TOTALS - DEPT OF	JUSTICE 134.00	

Office of the Governor



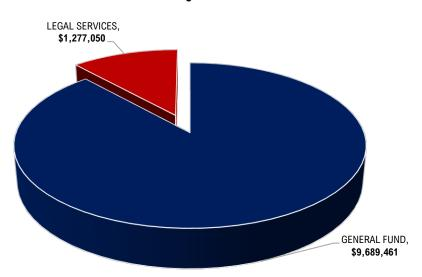
Organizational Type: Administrative and Policy

Scope and Overview

The office of the Governor functions pursuant to the mandated as authorized by Title 2 and 3 of the Virgin Islands Code, the Revised Organic Act of 1954, the Elective Governor's Act (US Public Law 90-490) approved August 23, 1968 and Acts No. 5250 and 4440 of March 9, 1977 and August 31, 1980 respectively. The Office of the governor exercises authority over the departments, agencies and instrumentalities of the U.S. Virgin Islands Government.

The Units within the Office of the Governor are Administration, Policy (namely, Economic and Fiscal Issues; Legal Counsel; Health and Human Services), Protocol, Public Relations and the Executive Secretariat.

The Office of the Governor is committed to a mission of a sound, stable, financial and economic environment that will enhance the welfare of all the people of the U.S. Virgin Islands.



FY 2021 Budget Resources

BUDGET COMPONENTS

Bu Budant Octobro	2019	2020	2021
By Budget Category	Actuals	Budget	Recommendation
Appropriated Funds			
Lapsing Funds			
General Fund			
Personnel Services	4,853,037	4,937,830	4,656,290
Fringe Benefits	1,596,956	1,892,674	1,879,671
Supplies	455,414	604,027	382,000
Other Services	1,662,353	2,158,711	1,924,500
Legal Services		-	1,277,050
Utility Services	-	450,000	450,000
Capital Projects	79,241	805,862	397,000
Total - General Fund	8,647,001	10,849,104	10,966,511
Total - Lapsing Funds	8,647,001	10,849,104	10,966,511
Total - Multi-Year Funds	-	-	-
Total Appropriated Funds	8,647,001	10,849,104	10,966,511
Budget Category Total	8,647,001	10,849,104	10,966,511

Department Personnel: Office of the Governor (OOG)

POSITION TITLE	FTE	POSITION TITLE	FT
Office of The Governor			,
Policy Advisor	5.00	Special Assistant to Governor	2.00
Deputy Chief of Staff	1.00	Governor	1.00
Dir Business & Administration	1.00	Facility Engineer	1.00
Communications Operator	2.00	Executive Security Officer	14.00
Chief of Staff	1.00	Executive Photographer	1.00
Communication Specialist	1.00	Administrator STJ	1.00
Com Spec/Liaison Faith Based P	1.00	Administrator STT	1.00
Deputy Dir Of Communications	1.00	Administrator STX	1.00
Deputy Legal Counsel	1.00	Protocol Coordinator	1.00
Dir Communications	1.00	Protocol Officer	1.00
Executive Assistant	3.00	Asst Legal Counsel	1.00
Executive Chauffeur	2.00	ADA Coordinator	1.00
Financial Control Officer	3.00	Administrative Coordinator	8.00
Housekeeper II	1.00	Chief Legal Counsel	1.00
Maintenance Technician	4.00	Special Assistant to Governor	2.00
Receptionist	1.00	Governor	1.00
Housekeeper/Attendant	3.00	Facility Engineer	1.00
Special Assistant	1.00	Executive Security Officer	14.00
Special Proj/Facilities Coord	2.00	Executive Photographer	1.00
Administrator STX	1.00	Boards & Commissions Coord	1.00
Protocol Coordinator	1.00	Community Liaison	3.00
Protocol Officer	1.00	Executive Housekeeper	3.00
Asst Legal Counsel	1.00	Lead Executive Chauffer	1.00
ADA Coordinator	1.00	Lead Maintenance Technician	1.00
Administrative Coordinator	8.00		
Chief Legal Counsel	1.00		

Office of Management and Budget



Director's Office
Budget Review
Compliance & Performance Management
Economic Policy
Federal Grants Management
Management & Operations

Organization Type: Policy

Mission Statement

To improve public services.

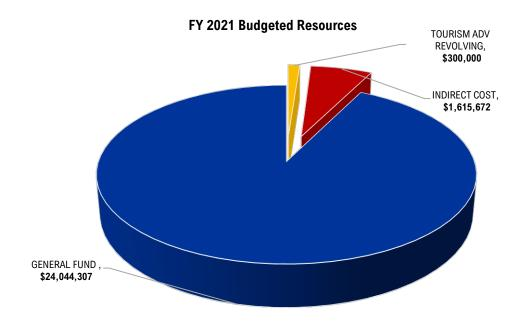
Scope and Overview

The Office of Management and Budget (OMB), through the budget preparation and execution process, instills planning, review and evaluation techniques in the government agencies and departments. The office also places emphasis on policy development and performance management.

OMB is responsible for the overall management of the Government's finances and carrying out the Governor's policy-driven agenda. Through its many divisions, OMB oversees the Federal Grants Management process, is the Single Point of Contact (SPOC) for the federal government, formulates weekly cash flow reports, and is responsible for revenue estimates, the semi-annual revenue estimating conference, internal audit/program compliance, and performance management. OMB also spearheads the annual SEFA, Single Audit, and Indirect Cost Calculation.

The Office of Management and Budget is comprised of 6 Divisions:

- 1. Director's Office
- 2. Budget Review
- Compliance & Performance Management
- 4. Economic Policy
- 5. Federal Grants Management
- 6. Management & Operations



By Budget Category	2019	2020	2021
	Actuals	Budget	Recommendation
Appropriated Funds			
Lapsing Funds			
General Fund			
Personnel Services	2,032,731	8,275,319	8,158,557
Fringe Benefits	799,886	2,012,163	3,706,330
Supplies	29,410	100,525	36,500
Other Services	4,872,125	13,521,217	7,167,501
Utility Services			-
Capital Projects	105,613	106,578	180,000
Miscellaneous			4,795,419
Total - General Fund	7,839,765	24,015,802	24,044,307
Indirect Cost			
Personnel Services	526,854	746,441	-
Fringe Benefits	185,299	264,231	-
Supplies	34,891	35,648	52,200
Other Services	251,952	762,478	1,361,300
Utility Services	5,566	35,000	35,000
Capital Projects		41,000	110,000
Total - Indirect Cost	1,004,562	1,884,798	1,558,500
Total - Lapsing Funds	8,844,327	25,900,600	25,602,807
Multi-Year Funds			
Tourism Ad Revolving	-	-	-
Other Services	0.00	0.00	300,000
Total - Tourism Ad Revolving	0.00	0.00	300,000
Total - Multi-Year Funds	0.00	0.00	300,000
Total Appropriated Funds	8,844,327	25,900,600	25,902,807
Budget Category Total	8,844,327	25,900,600	25,902,807

Department Activities: OFFICE OF MANAGEMENT & BUDGET (OMB)

Activity 20030 Division of Economic Research

Functional Statement

The Division of Economic Research provides timely information on the state of the economy in support of both public and private sector decision making.

Key Performance Indicator	Target	Estimate
Number of surveys conducted per year	2-3	

Activity 21100 Budget Administration Unit

Functional Statement

The Budget Administration Unit manages the appropriations approved by the Legislature. It ensures the release of annual and multi-year appropriations on a monthly or quarterly basis, reviews and adjusts spending plans, prepares projections, and verifies personnel funding levels.

Key Performance Indicators	Baseline
Turnaround days to process requests	3 days
Percentage of quarterly allotments released within three (3) working days of the quarter or upon request	100%
Number of departmental analyses conducted quarterly	3

Activity 21120 Federal Grants Management Unit

Functional Statement

The Federal Grants Management Unit enters and revises federal budget awards, monitors grant recipient's compliance with program objectives, assists with grant administration, and implements the Government-wide Cost Allocation Plan Indirect Cost and Corrective Action Plan.

Key Performance Indicators	Baseline
Turnaround days to enter a	
federal budget on the system	3 days
once submission is complete	
Percentage of departments	
monitored monthly for timely	100%
submission	
Percentage of auditees contacted	
quarterly for resolution of	100%
findings	
Number of site visits conducted	2
per quarter	3

Activity 21210 Policy Management Unit

Functional Statement

The Policy Management Unit formulates the Governor's Executive Budget; conducts assessments, evaluations, and reporting of Government's departments and agencies' performance; develops fiscal policies; analyzes and reviews projected revenues; drafts budget-related legislation; and analyzes Legislative bills.

BUDGET COMPONENTS

Department Personnel: OFFICE OF MANAGEMENT & BUDGET (OMB)

POSITION TITLE	FTE	POSITION TITLE	FTE
Budget Administration		Federal Programs	
Director	1.00	Sr Federal Grants Specialist Lead	1.00
Budget Analyst III	1.00	Administrative Coordinator	1.00
Budget Coordinating Officer III	1.00	Economic Research Specialist	2.00
Junior Analyst	1.00	Chief Economist	1.00
Custodial Worker	1.00	Federal Fixed Assets Spec	1.00
Executive Assistant	1.00	Fed Grants Spec Pro Unit Mgr	1.00
PBX Operator/Receptionist	1.00	Federal Fixed Asset Manager	1.00
Senior Budget Clerk	1.00	FedI Accts Payable Spec-Lead	1.00
Legal Counsel	1.00	Fed Acct Payable Specialist	1.00
Special Asst to the Director	1.00	Assoc Dir of Fed Grants Mngt	2.00
Assoc Dir of Budget Admin	1.00	Disaster Budget Analyst	3.00
Management Program Analyst	2.00	Senior Grants Analyst	1.00
Revenue Control Officer	1.00	Senior Project Analyst	1.00
HR & Fiscal Administrator	1.00	Activity - Federal Programs	17.00
Systems Analyst I	1.00		
Messenger/Mailroom Clerk	1.00	Policy Formula Prog Eval	
Activity - Budget Administration	17.00	Assoc Dir of Policy Mngt Unit	1.00
		Senior Budget Analyst	3.00
		Junior Analyst	1.00
		Activity - Policy Formula Prog Eval	5.00
тотл	ALS - OFFICE OF MANAG	GEMENT & BUDGET 39.00	

Division of Personnel



Administration Recruitment and Classification Records Administration Training

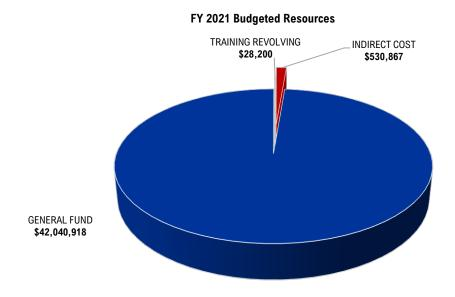
Organizational Type: Administrative and Service

Mission Statement

Through strategic partnerships and collaboration, the Division of Personnel (DOP) assists Departments/Agencies in the recruitment, development, and retention of a high performing workforce. DOP fosters a healthy and productive work environment that lends itself to employee empowerment, engagement, and the organizational growth. We will provide leadership and guidance in the development, application, and equitable administration of policies and procedures.

Scope and Overview

Title 3 Chapter 25, Virgin Islands Code, Sections 451 through 667, as well as the Personnel Rules & Regulations, Subchapter 472, Sections 91 through 103 sets forth the Division of Personnel's mandate.



BUDGET COMPONENTS

By Budget Category	2019	2020 Budana	2021
Appropriated Funds	Actuals	Budget	Recommendation
Lapsing Funds			
General Fund			
Personnel Services	1,854,398	2,082,508	2,395,632
Fringe Benefits	746,532	17,242,682	1,076,956
Supplies	55,919	161,992	45,000
Other Services	38,537,199	39,285,957	38,483,330
Utility Services	157,585	115,593	-
Capital Projects	139,295	169,181	-
Miscellaneous	40,000	40,000	40,000
Total - General Fund	41,530,928	59,097,913	42,040,918
Indirect Cost			
Personnel Services	380,331	355,141	_
Fringe Benefits	144,910	139,826	-
Supplies	2,396	3,000	15,000
Other Services	21,419	27,900	344,867
Utility Services	· -	· -	171,000
Capital Projects		5,000	,
Total - Indirect Cost	549,056	530,867	530,867
Total - Lapsing Funds	42,079,984	59,628,780	42,571,785
Total Appropriated Funds	42,079,984	59,628,780	42,571,785
Non-Appropriated Funds			
Lapsing Funds			
Training Revolving			
Supplies			18,200
Other Services			10,000
Capital Projects			
Total - Training Revolving	-	-	28,200
Total - Lapsing Funds	-	-	28,200
Total Non-Appropriated Funds	-	-	28,200
Budget Category Total	42,079,984	59,628,780	42,599,985

Department Activities: DIVISION OF PERSONNEL (DOP)

Activity 22000/22030 Administration

Functional Statement

The Administration Unit, which includes the Human Resource Information Systems, Group Health Insurance and Records Management, ensures that the mandates of the Division of Personnel are carried out. The Unit strives to provide a fair, consistent, and timely human resource service to Executive Branch workforce and the public.

Key Performance Indicators	Target	Estimate
Percent of participants in sponsored Wellness and Work-Life Programs	45%	25%
Percent of health Risk Assessments completed of active Employees	95%	75%
Increase the number of NOPAs processed internally within 3 business days	50%	50%

The orchestrated effort of the unit ensures the continued progression of the Division.

Activity 22010 Recruitment and Classification

Functional Statement

The Recruitment and Classification Unit recruits the most qualified candidates for approximately one thousand three hundred (1,300) position classes within Government service. This Unit processes applications, conducts interviews and

Key Performance Indicators	Target	Estimate
Increase the percentage of Job Fairs conducted	50%	15%

qualification evaluations, administers examinations, and conducts job evaluations to determine proper grade levels. The unit also determines the proper classification of positions, establishes, or deletes position classes, and reallocates positions to the proper classification within the Personnel Merit System.

Activity 22040 Training

Functional Statement

The Training and Development Unit provides quality training and development to enhance the knowledge and skills of the Executive Branch workforce. The unit provides training and development activities in various soft-skills topics such as customer service, interpersonal communication, conflict management, teamwork, and time-management and hard skills in relevant software programs as required by the clients. Further, the unit orients employees to workplace policies, such as sexual harassment, and job-specific skills, such as management and human resources.

Key Performance Indicators	Target	Estimate
Increase participant attendance of		
Customized Training	40%	35%
Certified Public Managers Program	10%	5%
Human Resources Professional Development	75%	75%

Department Personnel: DIVISION OF PERSONNEL (DOP)

POSITION TITLE	FTE	POSITION TITLE	FTE
Administration		Classification	
Deputy Director-STT	1.00	Personnel Analyst I (CPO)	1.00
Asst Chief Group Health Insurance	1.00	Personnel Analyst II (CPO)	1.00
Employee Relations Specialist	1.00	Personnel Analyst III (CPO)	1.00
Chief Group Health Insurance	1.00	Territorial Admin Rec & Class	1.00
Clerk III	1.00	Activity - Classification	4.00
Custodial Worker/Messenger	1.00		
Director of Personnel	1.00	Records Administration	
Admin Client Serv. Assistant	1.00	Human Resource Assistant	1.00
Executive Assistant	1.00	Insurance Officer (CPO)	2.00
Help Desk Specialist	2.00	Personnel Analyst II (CPO)	1.00
Manager of Information Technol	1.00	Personnel Analyst III (CPO)	1.00
Human Resource Technician	1.00	Personnel Rep I (CPO)	1.00
Insurance Clerk (CPO)	1.00	Supervisor of Recruitment	1.00
Insurance Officer (CPO)	4.00	Activity - Records Administration	7.00
Network Sys Support Specialist	1.00		
Manager Administrative Service	1.00	Training	
Payroll/Purchasing Officer	1.00	Training Coord	1.00
Personnel Audit Tech I (CPO)	1.00	Activity - Training	1.00
Personnel Audit Tech II (CPO)	1.00		
Personnel Record MNG Sper (CPO)	1.00	Office of Collective Bargaining	
Receptionist/Collector	1.00	Administrative Secretary I	2.00
Asst Dir of Personnel	1.00	Financial Management Öfficer	1.00
Junior HR Technician	3.00	Labor Relations Specialist	1.00
Activity - Administration	29.00	Labor Relation Specialist II	1.00
		Chief Negotiator	1.00
DOP Non-Operational MISC		Exec Asst to Chief Negotiator	1.00
Administrative Officer II	2.00	Activity - Office of Collective Bargaining	7.00
Activity - Non-Operational MISC	2.00		
TOTALS - DIVISION OF PERSONNEL 48.00			

Office of Collective Bargaining



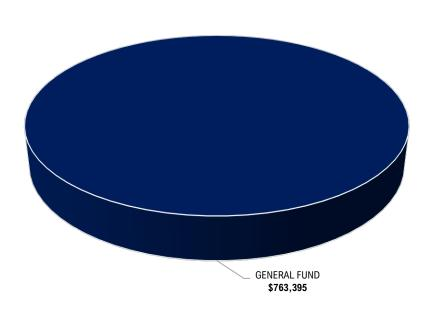
Organization Type: Administrative and Services

Mission Statement

To fulfill our legal mandate to fairly engage in the collective bargaining process and enhance the relationship between labor and management. This mission is pursued while being cognizant of the adverse economic condition of the government and its projected deficit.

Scope and Overview

Pursuant to Title 24 V.I.C. Section 377(b), the Office of Collective Bargaining (OCB) has the power and duty to represent the executive branch of government and its departments, agencies and divisions in all collective bargaining proceedings and labor disputes. This includes mediation, arbitration, civil court proceedings, appeal proceedings and administrative proceedings before the PERB. Consequently, OCB also functions as would a small law office, coordinating and defending the government's legal position and defense in a variety of matters. This requires the close supervision and direction of a legal staff, including Attorneys, a Paralegal and Labor Relations Specialists by the Chief Negotiator.



FY 2021 Budget Resources

.

Budget Category	2019 Actuals	2020 Budget	2021 Recommendation
Appropriated Funds		g	
Lapsing Funds			
General Fund			
Personnel Services	401,730	536,570	396,246
Fringe Benefits	135,461	206,031	174,057
Supplies	25,068	31,000	31,000
Other Services	92,937	149,052	162,092
Utility Services	485	9,500	-
Capital Projects	44,153	-	-
Total - General Fund	699,834	932,153	763,395
Total - Lapsing Funds	699,834	932,153	763,395
Total Appropriated Funds	699,834	932,153	763,395
BUDGET CATEGORY TOTAL	699,834	932,153	763,395

Department Activities: Office of Collective Bargaining (OCB)

Functional Statement

The Office of Collective Bargaining negotiates all collective bargaining agreements on behalf of the Executive

Branch; conducts all labor relation proceedings including mediation, arbitration, and other administrative matters before the Public Employees Relations Board; represents the Government in civil cases pertaining to labor matters; assists the Governor in formulating labor policies for collective bargaining; and plan strategies for such bargaining.

Key Performance Indicators	Target	Estimate
Decrease the current caseload	10%	10%
Ensure that Collective Bargaining agreements are current	80%	80%
Number of Labor Relations training in the territory	2	2

Department Personnel: Office of Collective Bargaining (OCB)

POSITION TITLE	FTE	POSITION TITLE	FTE
OFFICE OF COLLECTIVE BARGAINING		Chief Negotiator	1.00
Administrative Secretary I	2.00	Exec Asst To Chief Negotiator	1.00
Financial Management Officer	1.00	Labor Relations Officer	1.00
Labor Relations Specialist	1.00	Paralegal Officer	2.00
Labor Relation Specialist II	1.00		10.00
TOTAL – OFFICE OF COLLECTIVE BARGAINING 10.00			

Virgin Islands Territorial Emergency Management Agency



Administrative & Financial Services
Operations
Grants Management
Preparedness
Logistics

Organization Type: Enforcement and Regulatory

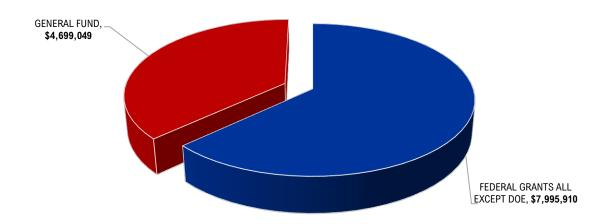
Mission Statement

The Virgin Islands Territorial Emergency Management Agency prepares for, coordinates the response to and recovery from all hazards and threats that impact the Virgin Islands.

Scope and Overview

The Virgin Islands Territiorial Emergency Agency (VITEMA) establishes procedures to address threats to homeland security and to coordinate with other agencies for the protection of life, public health, property and infrastructure in the event of terrorist attacks, natural disasters and man-made incidents. It provides clear direction for response readiness regarding the distribution of federal assets and training personnel in all aspects of emergency management.

FY 2021 Budgeted Resources



By Budget Category	2019	2020	2021
	Actuals	Budget	Recommendation
Appropriated Funds			
Lapsing Funds			
General Fund Personnel Services	2 640 604	2 006 207	0.047.404
Fringe Benefits	2,619,691 1,086,681	3,006,287 1,396,478	2,817,484 1,315,415
•	128,722	1,390,476	29,468
Supplies Other Services	409,432	756,328	536,682
Utility Services	409,432	750,520	330,002
Capital Projects	- 35.113	- 57.155	-
Total - General Fund	4,279,639	5,316,935	4,699,049
rotar - General Fund	4,279,039	5,510,955	4,099,049
Total - Lapsing Funds	4,279,639	5,316,935	4,699,049
Total Appropriated Funds	4,279,639	5,316,935	4,699,049
Non-Appropriated Funds			
Lapsing Funds			
Emergency Services	14,891	117,000	65,058
Supplies	451,023	564,212	559,854
Other Services	500,000	-	544,000
Capital Projects	965,914	681,212	1,168,912
Total - Emergency Services	,	,	, ,
Total - Lapsing Funds	965,914	681,212	1,168,912
Multi-Year Funds			
Federal Grants All Except Doe	602,560	996,185	4,571,745
Personnel Services	257,038	487,655	2,132,934
Fringe Benefits	494,581	8,500	24,575
Supplies	495,083	801,219	1,245,688
Other Services	-	-	-
Indirect Cost	(1,640)	-	20,968
Capital Projects	203,937	779,292	·
Total - Federal Grants All Except Doe	2,051,559	3,072,851	7,995,910
Total - Multi-Year Funds	2,051,559	3,072,851	7,995,910
Total Non-Appropriated Funds	3,017,473	3,754,063	9,164,822
Budget Category Total	7,297,112	9,070,998	13,863,871

Department Activities: Virgin Islands Territorial Emergency Management Agency (VITEMA)

Activity 23000 Administration and Finance

Functional Statement

The Administration and Finance Division manages the human and financial resources of the agency to enhance the capabilities of the various divisions' activities.

Activity 23010 Operations

Functional Statement

The Operations Division coordinates response and recovery activities while maintaining a manageable span of control of the territory's available resources. It directs operations that reduce risks to lives and property during emergency incidents, disseminate

Key Performance Indicators	Baseline
Reduce number of operational deficiencies identified in After-Action Reports or Hot Washes by 10% annually.	10 deficiencies
Reduce number of hours to issue curfew passes	40 hours average
during all hazard events by 25%	(5 days)

intelligence data that assists with surveillance of major crimes and maintains communicative equipment to police, fire, emergency medical services, rescue and other agencies.

Activity 23020 Grants Management

Functional Statement

The Grants Management Division reviews grant applications and monitors awards to ensure that the obligation and expenditure of federal funds are in compliance with the administrative requirements, OMB cost principles, grant terms and conditions, and grant agreement in general.

Key Performance Indicators	Baseline
Increase number of site visits quarterly by 10%	10 site visits
Close 25% of all obligated project worksheets of old disasters each year for 4 years.	286 Project Worksheets as May 2019
Reduce number of audit and performance	10 grants 10 findings as
review findings by grant by 40%	of 9/30/2018

Activity 23030 Preparedness

Functional Statement

The Preparedness prepares the territory's private, public, and non-governmental organizations to protect lives and property from all hazards through planning, training, exercising, and educating.

Key Performance Indicators	Baseline
Increase in the number of public, private, or Non-Governmental Organization education events per island (St. Croix, St. Thomas, St. John, Water Island) by 10%	STT - 6; STX - 6; STJ - 2 & WI - 1
Train Emergency Management Personnel on 30% of core competencies within 90 days of designation	5%
Increase the number of tabletop and functional exercises by increments of two annually over 5 yrs.	1 in FY 2019.

Activity 23040 Logistics

Functional Statement

The Logistics provides essential information technology communication services and tools critical to maintaining public safety in the territory. Logistics supports needs relative to the inventory of resources, facilities management, transportation, supplies, food, fuel, and maintenance.

Key Performance Indicators	Baseline
Reduce the number of potential data breaches and denial of service attacks by 80% within 24 months period.	Unknown
Increase the documentation of donated commodities by 20% for each event.	0% in FY 2018
Restore functional capabilities of VITEMA's damaged facilities by 25% each year for the next 5 years	0% restored as of FY 2018

Department Federal Grants: Virgin Islands Territorial Emergency Management Agency (VITEMA)

Virgin Islands Territorial Emergency Management Agency (VITEMA) - Federal CFDA

Meteorological and Hydrologic Modernization Development (CFDA No. 11.467) maintains a cooperative university and federal partnerships to conduct meteorological training, education, professional development, and research and development on issues common to the hydro-meteorological community.

Disaster Grants - Public Assistance (Presidentially Declared Disasters) (CFDA No. 97.036) assist State, Tribal and local governments and eligible private non-profits in responding to and recovering from the devastating effects of disasters by providing assistance for debris removal, emergency protective measures and the repair, restoration, reconstruction or replacement of public facilities or infrastructure damaged or destroyed as the result of federally declared disaster or emergencies.

Hazard Mitigation Grant (CFDA No. 97.039) provides funding support to states, Indian tribal governments, territories, communities, and other eligible applicants to reduce the risk of future damage, loss of life and property in any area affected by a major disaster. This program promotes implementation of activities designed to reduce injuries, loss of life, and damage and destruction to property from natural hazards which is consistent with DHS QHSR Goal 5.1, "Mitigate Hazards" and links to Presidential Policy Directive (PPD-8) - National Preparedness, Security, Resilience, Prevention, Mitigation, Response, Protection, and Recovery.

Emergency Management Performance Grants (CFDA No. 97.042) provides resources to assist state, local, tribal and territorial governments in preparing for all hazards, as authorized by Section 662 of the Post Katrina Emergency Management Reform Act (6 U.S.C § 762) and the Robert T. Stafford Disaster Relief and Emergency Assistance Act, as amended (42 U.S.C. §§ 5121 et seq.). Title VI of the Stafford Act authorizes FEMA to make grants to provide a system of emergency preparedness for the protection of life and property in the United States from hazards and vests responsibility for emergency preparedness jointly in the federal government and the states and their political subdivisions.

Pre-Disaster Mitigation (CFDA No. 97.047) provides funding support to states, Indian tribal governments, territories, and communities for pre-disaster mitigation planning and projects primarily addressing natural hazards. This program promotes implementation of activities designed to reduce injuries, loss of life, and damage and destruction to property from natural hazards which is consistent with DHS QHSR Goal 5.1, "Mitigate Hazards" and links to Presidential Policy Directive (PPD-8) - National Preparedness, Security, Resilience, Prevention, Mitigation, Response, Protection, and Recovery.

Homeland Security Grant Program (CFDA No. 97.067) provides grant funding to assist state and local governments in obtaining the resources required to support the National Preparedness Goal's (NPG's) associated mission areas and core capabilities. HSGP provides funding directly to eligible tribes to help strengthen the nation against risks associated with potential terrorist attacks.

Department Personnel: Virgin Islands Territorial Emergency Management Agency (VITEMA)

POSITION TITLE	FTE	POSITION TITLE	FTE
Administration & Finance		Grants Management Office	'
Human Resource Officer	1.00	Federal Grants & Prog Monitor	1.00
Dir VITEMA	1.00	Federal Grants Manager	1.00
Messenger/Receptionist	1.00	Dep Director Grants Management	1.00
Executive Administrative Asst	1.00	Activity - Grants Management Office	3.00
Human Resource Administrator	1.00		
Financial Officer	1.00	Preparedness	
Public Information Officer	1.00	Administrative Officer II	1.00
Dis. Program Asst/ Rec Mg	1.00	Content & Media Writer	1.00
Special Assistant to State Dir	1.00	Emergency Mgmt Outreach Coord	2.00
Deputy Dir Admin & Finance	1.00	Program Administrator	1.00
Activity - Administration & Finance	10.00	Emergency Planning Coordinator	2.00
-		TRAINING COORD	1.00
Operations		Dep. Dir. Plann & Preparedness	1.00
Operations Coordinator	1.00	Activity - Preparedness	9.00
Administrative Officer II	2.00		
Emergency Call Ctr Operator	31.00	Logistics	
Emergency Call Str Squad Leader	6.00	Chief Systems Manager	1.00
Emergency Call Center Manager	1.00	Deputy Dir Of Communications	1.00
Emergency Call Center Dist Mgr	1.00	General Maintenance Worker I	2.00
EOC Supervisor	3.00	It Specialist	1.00
Fusion Center Analyst	1.00	Emergency Management Proj Coor	1.00
Fusion Center Manager	1.00	Emer Man Rec & Prop Man Spec	1.00
Deputy Director Operations	1.00	Activity - Logistics	7.00
Activity - Operations	48.00		
	TOTALS - V	TEMA 77.00	

Bureau of Information Technology



Organization Type: Policy, Regulatory, Administrative, and Service

Mission Statement

The Bureau of Information Technology (BIT) provides reliable, contemporary, and integrated technology to support and facilitate government actions and activities utilizing industry best practices and state of the art products through an IT service and delivery framework consistent with evolving industry standards. In addition, the Bureau coordinates communications, interoperability actions, activities, and programs to facilitate and support emergency management operations. BIT also facilitates and manages other essential communication services, equipment, and devices to support 911 and other emergency service-oriented operations throughout the territory.

Scope and Overview

Act No. 6634 requires the development of a comprehensive technology strategy that includes data management services, training of information management personnel, enhanced office automation, improved data communication systems and faciliation of cybersecurity initiatives that prevent compromise throughout the enterprise.

GENERAL FUND \$7,833,588

FY 2021 Budgeted Resources

USVI FY 2021 Proposed Executive Budget

By Budget Category	2019 Actuals	2020 Budget	2021 Recommendation
Appropriated Funds		Zunger	
Lapsing Funds			
General Fund			
Personnel Services	999,762	1,656,329	1,208,094
Fringe Benefits	376,289	651,607	454,340
Supplies	2,309,854	114,255	69,000
Other Services	1,022,822	9,603,573	6,102,154
Utility Services	-	-	-
Capital Projects	207,618	40,000	-
Total - General Fund	4,916,345	12,065,764	7,833,588
Total - Lapsing Funds	4,916,345	12,065,764	7,833,588
Total Appropriated Funds	4,916,345	12,065,764	7,833,588
Non- Appropriated Funds			
Mutli-Year Funds	-		
Federal Grant All Except DOE			
Personnel Services	67,038	-	-
Fringe Benefits	29,173	-	-
Supplies	3,358	-	_
Other Services	28,383	-	_
Total - Federal Grants All Except DOE	127,953	-	-
Total - Multi-Year Funds	127,953	-	-
Total Appropriated Funds	127,953	-	-
Budget Category Total	5,044,298	12,065,764	7,833,588

Department Activities: Bureau of Information Technology (BIT)

Activity 26000 Bureau of Information Technology

Functional Statement

The Bureau of Information Technology strategy includes network management services of equipment/hardware installation and software application implementation, customer service/help desk, and technology project planning, auditing, and reporting. In addition, the activity supports emergency communications and interoperability.

Key Performance Indicators	Baseline
Number of days to resolve help desk tickets	5
Number of days to resolve network service interruptions and outages	2
Percentage of security Improvements implemented for the network and data centers	10%

Department Personnel: Bureau of Information Technology (BIT)

POSITION TITLE	FTE
Bureau of Info Tech	
Deputy Director	1.00
Director	1.00
Project Manager	1.00
Confidential Secretary	1.00
Finance Manager	1.00
Secretary	1.00
Administrative Officer I	1.00
Help Desk Specialist	4.00
Network Systems Manager	1.00
Web Technician	1.00
Radio Frequency Technician	4.00
Program Manager	1.00
ACTIVITY - BUREAU OF INFO TECH 18	3.00

Virgin Islands Energy Office



Organizational Type: Policy/Service

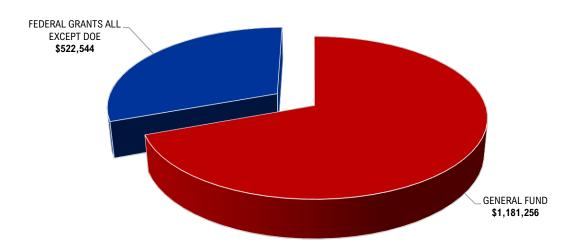
Mission Statement

The mission of the Virgin Islands Energy Office is to promote sustainable energy policies throughout the Virgin Islands which encompasses energy production, distribution, efficiency and consumption through training, outreach, financial incentives, and technical assistance.

Scope and Overview

The Virgin Islands Energy Office (VIEO) was established by Executive Order 182-1974 to devise and execute energy policy. The VIEO establishes, monitors, and coordinates the integration of policies relating to energy conservation, use, control, distribution, and allocation with respect to all energy matters. The VIEO is also the state-designated agency for the planning, implementation, oversight, and administration of federal funds to include the State Energy Program (SEP), the Weatherization Assistance Program (WAP), and the energy programs of the 2016 Energizing Insular Communities (EIC) Program.

FY 2021 Budgeted Resources



By Budget Category	2019	2020	2021
by budget category	Actuals	Budget	Recommendation
Appropriated Funds			
Lapsing Funds			
General Fund			
Personnel Services	529,490	716,859	647,849
Fringe Benefits	226,322	342,477	304,634
Supplies	22,495	24,056	24,000
Other Services	256,680	218,039	200,773
Utility Services	-	-	
Capital Project	-	32,000	4,000
Total - General Fund	1,034,987	1,333,431	1,181,256
Total - Lapsing Funds	1,034,987	1,333,431	1,181,256
Total Appropriated Funds	1,034,987	1,333,431	1,181,256
Non-Appropriated Funds			
Multi-Year Funds			
Federal Grants All Except Doe			
Personnel Services	84,823	85,490	85,490
Fringe Benefits	38,768	45,490	48,217
Supplies	23,612	52,191	52,190
Other Services	228,823	1,505,937	336,647
Utility Services			
Capital Projects			
Total - Federal Grants All Except Doe	376,026	1,689,108	522,544
Total - Multi-Year Funds	376,026	1,689,108	522,544
Total Non-Appropriated Funds	376,026	1,689,108	522,544
Budget Category Total	1,411,013	3,022,539	1,703,800

Department Activities: Virgin Islands Energy Office (VIEO)

Activity 27500 Energy Office

Functional Statement

The Energy Office oversees the development, planning, and implementation of all applicable U.S. Department of Energy (USDOE) and U.S. Department of Interior (USDOI) grant programs, thereby ensuring efficiency and accountability of all energy conservation/renewable energy programs. The Office is also responsible for the implementation, monitoring, and evaluation of the State Energy Program (SEP) and Weatherization Assistance Program (WAP).

Key Performance Indicators	Baseline
To increase the number of weatherize low income homes	80 Units
To increase the number of outreach events: Inter-department	10
General Public	5
Schools	8

Department Federal Grants: Virgin Islands Energy Office (VIEO)

Virgin Islands Energy Office – Federal CFDA

State Energy Program (CFDA No. 81.041) seeks to increase market transformation of energy efficiency and renewable energy technologies through policies, strategies, and public-private partnerships that facilitate their adoption and implementation. It promotes sustainable energy policies in the Virgin Islands encompassing energy production, distribution, and consumption through training, outreach, financial incentives, and technical assistance.

Weatherization Assistance Program for Low-Income Persons (WAP) (CFDA No. 81.042) provides an improvement of thermal efficiency and cooling of dwellings by the installation of weatherization materials such as the replacement of boilers and air-conditioners. The program improves home energy efficiency through the most cost-effective measures possible to low-income families with children under the age of five, the elderly, people with disabilities, and families with high energy burdens.

Department Personnel: Virgin Islands Energy Office (VIEO)

POSITION TITLE	FTE
Bureau of Info Tech	
Deputy Director	1.00
Director	1.00
Project Manager	1.00
Confidential Secretary	1.00
Finance Manager	1.00
Secretary	1.00
Administrative Officer I	1.00
Help Desk Specialist	4.00
Network Systems Manager	1.00
Web Technician	1.00
Radio Frequency Technician	4.00
Program Manager	1.00
Activity - Bureau of Info Tech	18.00
TOTALS - VI ENERGY OFFICE 18.00	

Office of the Adjutant General



Administrative Services
Maintenance
Security

Organizational Type: Service

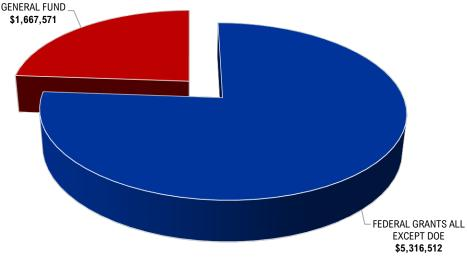
Mission Statement

The Office of the Adjutant General plans, coordinates and implements support of territorial responders to natural and man-made disasters, civil disturbances, foreign and domestic threats, and Weapons of Mass Destruction.

Scope and Overview

The Office of the Adjutant General (OTAG) develops and implements policies and procedures that support the key strategic objectives of the Virgin Islands National Guard (VING). The three collective performance goals follow: (1) to promote operational effectiveness; (2) to have a safe and secure territory through effective and efficient preparedness; and (3) to build a comprehensive territorial support capability for responding to all threats.

FY 2021 Budgeted Resources



Du Budnet Catanani	2019	2020	2021
By Budget Category	Actuals	Budget	Recommendation
Appropriated Funds			
Lapsing Funds			
General Fund			
Personnel Services	262,910	502,690	557,529
Fringe Benefits	80,224	192,297	221,801
Supplies	36,512	167,302	124,133
Other Services	174,451	1,012,545	764,108
Utility Services			
Capital Projects		441,676	145,556
Total - General Fund	554,097	1,874,834	145,556
Total - Lapsing Funds	554,097	2,316,510	1,813,127
Total Appropriated Funds	554,097	2,316,510	1,813,127
Non-Appropriated Funds			
Multi-Year Funds			
Federal Grants All Except Doe			
Personnel Services	623,207	1,405,401	1,408,965
Fringe Benefits	255,035	643,265	693,252
Supplies	25,609	193,565	334,065
Other Services	470,064	1,007,376	909,564
Utility Services	886,351	722,191	722,191
Capital Projects	36,256	1,248,475	1,248,475
Total - Federal Grants All Except Doe	2,296,522	5,220,273	5,316,512
Total - Multi-Year Funds	2,296,522	5,220,273	5,316,512
Total Non-Appropriated Funds	2,296,522	5,220,273	5,316,512
Budget Category Total	2,296,522	5,220,273	5,316,512

Department Activities: Office of the Adjutant General (OTAG)

Activity 28000 Administrative Services

Functional Statement

The Administrative Services supervises the operations of the OTAG through fiscal control, personnel, and administrative management.

Activity 28010 Maintenance Division

Functional Statement

The Maintenance Division provides supplies for building repairs and maintenance, custodial services, groundskeeping, and environmental protection services for the VING facilities.

Activity 28020 Security

Functional Statement

The Security protects all VING personnel, facilities, and property.

Key Performance Indicators	Target	Estimate
Impose streamlined process to create a ready and responsive joint force	14%	20%
Identify and develop innovative solutions to fill critical gaps to achieving current and future requirements	12%	20%
Rebrand, recruit, retain and provide professional workforce that exceeds the standards	25%	60%

Department Federal Grants: Office of the Adjutant General (OTAG)

The Office of Adjutant General – Federal CFDA

National Guard Military Operations and Maintenance (0&M) Projects (CFDA No. 12.401) provide funding for the States through cooperative agreements that support the operations and maintenance of Army National Guard (ARNG) and Air National Guard (ANG) facilities and provide authorized service support activities to National Guard units and personnel.

Department Personnel: Office of the Adjutant General (OTAG)

POSITION TITLE	FTE	POSITION TITLE	FTE
Administrative Services		Maintenance	
Adjutant General	1.00	Custodial Worker II	0.50
Dir Admin/Business Mgmt.	1.00	Activity - Maintenance	0.50
Chief of Staff	1.00		
Executive Aide	1.00		
Financial Control Officer	1.00		
Chief Program Coordinator	1.00		
Employee Relations Coordinator	1.00		
Chauffeur	1.00		
Anti-Terrorism Program Manager	1.00		
Dist. Learning Administrator	1.00		
Environmental Tech Supt Spec	1.00		
Environmental Program Manager	1.00		
Election System Manager	1.00		
Resource Specialist	1.00		
Contract Specialist	1.00		
Custodial Worker II	1.50		
General Maintenance Worker II	1.00		
Director of Maintenance	1.00		
Data Transcriber/OFF Auto Asst	1.00		
Master Planner	1.00		
Base Security Guard	21.00		
Supervisor Security Guard	1.00		
Activity - Administrative Services	42.50		
TOTALS - OFFI	CE OF THE AD.	JUTANT GENERAL 43.00	

Office of Veterans Affairs

SERVING THOSE WHO SERVED



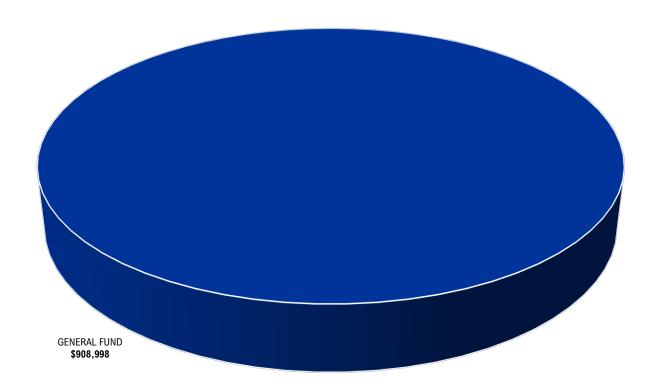
Organization Type: Service

Mission Statement

The Office of Veterans Affairs provides information and services to all Veterans, regarding benefits and entitlements, in collaboration with the United States and the Virgin Islands Government.

Scope and Overview

The First Legislature of the Virgin Islands, with the enactment of Act No. 8, created the Division of Veterans Affairs within the Department of Labor. Act No. 5265 renamed the division the Office of Veterans Affairs and transferred it to the Office of the Governor.



FY 2021 Budgeted Resources

By Budget Category	2019	2020	2021
	Actuals	Budget	Recommendation
Appropriated Funds			
Lapsing Funds			
General Fund			
Personnel Services	259,236	316,520	260,123
Fringe Benefits	109,943	144,422	133,218
Supplies	59,996	33,835	10,000
Other Services	489,304	514,672	493,859
Utility Services	11,038		
Capital Projects	39,840	96,647	11,798
Total - General Fund	969,357	1,106,096	908,998
Total - Lapsing Funds	969,357	1,106,096	908,998
Total Appropriated Funds	969,357	1,106,096	908,998
Budget Category Total	969,357	1,106,096	908,998

Department Activities: Office of Veterans Affairs (OVA)

Activity 29000 Office of Veterans Affairs

Functional Statement

The Office of Veterans Affairs compiles data concerning veterans, informs veterans of available benefits regarding employment, health, education, homeownership, and burial, and assists with processing and filing related claims. The office coordinates with local and federal agencies regarding matters of interest to veterans and recommends legislation affecting veterans and their families.

Key Performance Goals	Target	Estimate
Average customer satisfaction rating for courtesy (based on 1 to 5 rating scale)	5	5
Average customer satisfaction rating for knowledge (based on 1 to 5 rating scale)	5	5
Average customer satisfaction rating for promptness (based on 1 to 5 rating scale)	4	4

Department Personnel: Office of Veterans Affairs (OVA)

POSITION TITLE	FTE	
Veterans Affairs		
Administrative Officer II	1.00	
Director	1.00	
Coord of Veterans Program	2.00	
Program Administrator	1.00	
TOTALS - OFFICE OF VETERAN AFFAIRS 5.00		

Office of the Lieutenant Governor



Administration
Recorder of Deeds
Corporation and Trademarks

Real Property Tax Division Banking and Insurance

Organization Type: Administrative and Regulatory

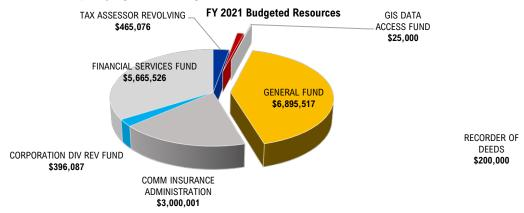
Mission Statement

The Office of the Lieutenant Governor regulates financial institutions, assesses and collects taxes, and processes documents.

Scope and Overview

The Office of the Lieutenant Governor fulfills its regulatory responsibility of monitoring banks, insurance companies, and other financial institutions; processing requests for articles of incorporation, insurance licenses; and recording of deeds and assessing all real property taxes in a professional manner that increases the collection of taxes and fees for the Government of the Virgin Islands.

The Lieutenant Governor is the Secretary of State, the Chairman of the Banking Board, and the Commissioner of Insurance. The Chairman of the Banking Board regulates domestic and foreign banking institutions and small loan companies operating in the territory and ensures compliance with banking practices. The Commissioner of Insurance enforces the statutory provisions, promulgates rules and regulations, and conducts investigations where violations may exist, holds hearings, and brings actions against violators in a court of law. Additionally, the Commissioner licenses insurance companies, agents, and brokers; examines records of companies and agents; and revokes licenses for cause. Finally, the Commissioner reviews products offered by companies and administers qualifying exams to agents and brokers.



By Budget Category	2019	2020 Budaya	2021
Appropriated Funds	Actuals	Budget	Recommendation
Lapsing Funds			
General Fund			
Personnel Services	4,151,246	5,608,142	4,063,231
Fringe Benefits	1,758,954	2,272,655	2,087,994
Supplies Other Services	1,033,098	3,952,529	744,292
Other Services Miscellaneous	51,898	50,000	
Total - General Fund	6,995,196	11,883,326	6,895,517
Total - Lapsing Funds	6,995,196	11,883,326	6,895,517 -
Total - Multi-Year Funds	6,995,196	11,883,326	6,895,517
Total Appropriated Funds	5,005,100	11,000,020	3,000,011
Non-Appropriated Funds Lapsing Funds			
Corporation Div Rev Fund			
Supplies	6,370	34,187	19,965
Other Services	255,000	333,000	375,500
Utility Services	34,488	29,701	34,000
Total - Corporation Div Rev Fund	295,858	396,888	429,465
Tax Assessor's Revolving			
Supplies	41,946	155,579	31,800
Other Services	360,876	265,313	350,100
Utility Services	45,588	40,412	28,176
Capital Projects		121,000	55,000
Total - Tax Assessor's Revolving	448,410	582,304	465,076
Comm Insurance Administration			
Personnel Services	1,814,806	2,308,000	2,047,861
Fringe Benefits	705,256	697,399	929,571
Supplies			
Other Services			
Total - Comm Insurance Administration	2,520,062	3,005,399	2,977,432
GIS Data Access Fund			
Supplies	5,000	3,900	16,000
Other Services	,	200,000	4,000
Capital Projects			5,000
Total - GIS Data Access Fund	5,000	203,900	25,000
Recorder of Deeds Revolving			
Supplies	11,208	63,149	11,500
Other Services	134,061	145,407	169,000
Utility Services	19,400	19,000	19,500
Total - Recorder of Deeds Revolving	164,669	227,556	200,000
Total - Lapsing Funds	3,433,999	4,416,047	4,096,973
Multi-Year Funds			
Financial Services Fund			
Personnel Services	583,970	1,286,324	861,363
Fringe Benefits	200,715	109,979	347,597
Supplies	315,518	71,038	281,380
Other Services	1,784,442	710,345	1,910,606
Utility Services	280,595	81,916	292,000
Capital Projects	3,598	93,049	2,670,000
Miscellaneous	-	402,520	-
Total - Financial Services Fund	3,168,838	2,755,171	6,362,946
Total - Multi-Year Funds	3,168,838	2,755,171	6,362,946
Total Non-Appropriated Funds	6,602,837	7,171,218	10,459,919
Budget Category Total	13,598,033	19,054,545	17,355,436

Department Activities: Office of the Lieutenant Governor (LGO)

Activity 30000 Administration

Functional Statement

Administration oversees the daily operations of the Office of the Lieutenant Governor. It facilitates the procurement of goods and services, centralizes all personnel activities and financial records, and administers the regulation of the passport and notary process.

Activity 30100 Real Property Tax Assessment

Functional Statement

Real Property Tax Assessment assesses all real property, updates tax maps to levels of acceptance for locating real property, maintains an updated tax assessment roll for federally and locally owned property and issues bills.

Key Performance Indicators	Target	Estimate
Percent increase of the number of commercial properties reevaluated annually	25%	15%*
Percent assessment of new residential properties annually	90%	80*

Activity 30120 Real Property Tax Collection Functional Statement

Real Property Tax Collection collects all real property taxes for the territory, issues property tax clearance letters, enforces payments, and updates all records.

Key Performance Indicators	Target	Estimate
To increase an average collection of annual property taxes from delinquencies	10%	5%*
Percentage of issuance of tax clearance letters with 5 -7 business days of receipt of the request	75%	100%*

Activity 30200 Recorder of Deeds

Functional Statement

Recorder of Deeds records and files federal and local deeds, mortgages, contracts, liens, mortgage releases, and all other legal instruments relating to the transfer of title and encumbrances on all real and personal property. It also oversees the sale of all revenue stamps.

Key Performance Indicator	Target	Estimate
Percentage of processed document related to real property transactions within 3 business days of receipt	85%	90%*

Activity 30300 Banking, Insurance and Financial Regulation

Functional Statement

The Division of Banking, Insurance and Financial Regulation has a dual legislative mandate: 1) to license and regulate the Territory's banking, insurance, financial services, and securities sectors; and 2) to protect the consumer interests.

Key Performance Indicators	Target	Estimate
Percentage of processed financial examinations, financial analyses and premium tax reconciliations conducted on regulated entities and persons, within the year	60%	65%*
Percentage of new and renewal license applications and related documents, within the year	85%	90%*
Percentage of securities registrations, registrations of individuals and entities selling securities, federally and locally required securities notice filing and securities enforcement actions, within the year	80%	85%*
Percentage of processed consumer requests for assistance, within the year	70%	85%*

The V.I. Ship Program, a subdivision of the Division provides health insurance counseling and services applicable to Medicare, Medicaid, Medigap, Long Term Care and other health insurance benefits.

Activity 30400 Corporation and Trademarks Functional Statement

Corporation and Trademarks processes registrations and applications of all business entities and maintains their status in the territory. It also maintains the territory's Uniform Commercial Code (UCC) registry. Business registrations include profit and nonprofit corporations, domestic and foreign partnerships, domestic and foreign limited liability companies, tradenames, and federally registered trademarks.

Key Performance Indicators	Target	Estimate
Percentage of processed business entity registrations within 7 business days of receipt	80%	100%*
Percentage of UCC Filings within 2-3 business days of receipt	90%	100%*

Department Federal Grants: Office of the Lieutenant Governor (LGO)

Office of the Lieutenant Governor - Federal CFDA

State Health Insurance Assistance Program (SHIP) (CFDA No. 93.324) provides information, counseling, and assistance relating to obtaining adequate and appropriate health insurance coverage to individuals eligible to receive benefits under the Medicare program.

Department Personnel: Office of the Lieutenant Governor (LGO)

Position Title	FTE	Position Title	FTE	Position Title	FTE
Administration		Banks and Insurance		Property Tax Collection	
Passport Technician	1.00	Administrative Aide	4.00	Real Property Tax Collector	1.00
Administrative Aide	1.00	Administrative Assistant	1.00	Tax Collector	1.00
Administrative Officer I	1.00	Dir Banks & Insurance	1.00	Teller I	4.00
Dir Business & Finan Mgmt	1.00	Dir Mgmt Info Systems	1.00	Teller II	2.00
Dir Sup Passport Services	1.00	Chief of Staff	1.00	Real Property Tax Collector I	3.00
Cashier II	3.00	Consumer Protection Officer	1.00	Activity - Property Tax Collection	11.00
Chief Revenue Collection	2.00	Chief Insurance Licens Examine	1.00	Activity - 1 toperty Tax confection	11.00
Custodial Worker	1.00	Chief Financial Sys Examiner	1.00	Recorder of Deeds	
Executive Secretary	1.00	Executive Chauffeur	2.00	District Recorder of Deeds	2.00
Financial Manage Supervisor	1.00	Financial Services Examiner	10.00	Chief Real Property Record Off	1.00
Passport Examiner	2.00	Insurance License Examiner	4.00	Real Property Records Officer	2.00
Supervisor Passport	1.00	Internal Auditor	1.00	Activity - Recorder of Deeds	5.00
Supervisor General Maintenance	1.00	Vi Medicare Coordinator	1.00	Activity - Recorder of Deeds	3.00
Teller I	2.00	Securities Registrat Examiner	1.00	Corporations and Trademarks	
Security Aide	4.00	Systems Analyst I	2.00	Dir Corp & Trademark	1.00
	1.00	'	2.00	' '	2.00
Special Asst To Lt. Governor Lieutenant Governor	1.00	System Analyst II Legal Counsel	1.00	Corporate Examiner Franchise Tax Auditor	1.00
Special Assistant Public Affairs	1.00	Spec Asst to Banks & Insur.	2.00	Junior Corporate Examiner	2.00
Facility Engineer	1.00	Special Asst to Lt. Governor	1.00	Asst Dir Corporation & Trade	1.00
HR & Fiscal Administrator	1.00 28.00	Special Assistant	2.00	Data Entry Clerk	1.00 8.00
Activity - Administration	28.00	Special Advisor	1.00	Activity - Corporations and Tradema	8.00
De al Due e Tau DIV		Chief Other Fin	1.00	Corporations and Trademarks	4.00
Real Prop Tax DIV	4.00	Asst Dir Of Banks & Insurance	1.00	Dir Corp & Trademark	1.00
Administrative Assistant	1.00	Medicare Services Technician	2.00	Corporate Examiner	2.00
Admin Asst-Supervisor	1.00	Chief Security Registration	1.00	Franchise Tax Auditor	1.00
Administrative Officer III	1.00	Chief Policy Adviser	1.00	Junior Corporate Examiner	2.00
Deputy Tax Assessor	2.00	Facility Engineer	1.00	Asst Dir Corporation & Trade	1.00
Asst Appraiser	5.00	Special Assistant Legal	1.00	Data Entry Clerk	1.00
Building Appraiser	5.00	Executive Assistant to Lt. Gov	1.00	Activity - Corporations & Trademarks	8.00
Coord Administrative Services	1.00	Banks & Ins Reg Anal	1.00		
Data Entry Operator II	3.00	Activity - Banks and Insurance	51.00		
Engineering Aide I	1.00				
Land Appraiser	2.00				
GIS Administrator	1.00				
Real Property Records Officer	4.00				
Super of Appraiser	1.00				
Surveyor	1.00				
Tax Assessor	1.00				
Special Asst to Tax Assessor	1.00				
Asst Tax Assessor	1.00				
Computer Estimated Eval Special	1.00				
Activity - Real Prop Tax DIV	33.00				
		TOTALS - OFFICE OF LT. GOVERNO	R 136.00		

Bureau of Internal Revenue



Director's Office
Audit Enforcement
Processing
Delinquent Records
Computer Operations

Organization Type: Administrative

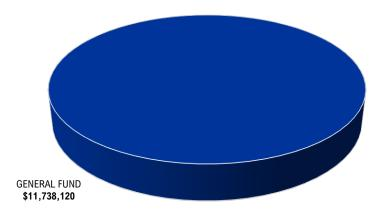
Mission Statement

To administer and enforce the internal revenue tax laws of the Virgin Islands.

Scope and Overview

Title 33 Section 680 of the Virgin Islands Code creates the Bureau of Internal Revenue (BIR) as a separate independent agency of the Government of the United States Virgin Islands. The BIR promulgates and enforces the tax laws and regulations of the territory that includes corporate and individual income taxes, gross receipts, trade and excise, production taxes, gift taxes, highway users' taxes, hotel occupancy taxes, inheritance taxes, fuel taxes, environmental impact infrastructure fee, and miscellaneous excise taxes. In addition, it provides revenue reports and reports to the Department of Licensing and Consumer Affairs any instance in which a person, corporation, or association licensed to do business in the Virgin Islands willfully claims an exemption from any excise tax, gross receipts tax, or customs.

FY 2021 Budgeted Resources



D. D. duct October	2019	2020	2021
By Budget Category	Actuals	Budget	Recommendation
Appropriated Funds			
Lapsing Funds			
General Fund			
Personnel Services	6,130,024	6,874,211	6,310,184
Fringe Benefits	2,612,601	3,131,417	2,993,198
Supplies	193,071	540,373	167,000
Other Services	2,056,619	2,855,728	2,167,738
Utility Services	8,789	14,246	
Capital Projects	10,254	525,969	100,000
Total - General Fund	11,011,358	13,961,944	11,738,120
Total - Lapsing Funds	11,011,358	13,961,944	11,738,120
Total Appropriated Funds	11,011,358	13,961,944	11,738,120
Budget Category Total	11,011,358	13,961,944	11,738,120

Department Activities: Bureau of Internal Revenue (BIR)

Activity 34000 Director's Office

Functional Statement

The Director's Office oversees the operation and administers and enforces Internal Revenue tax laws of the Virgin Islands. It makes policy decisions, rulings, and interprets Internal Revenue tax laws. The Office of Chief Counsel, the Criminal Investigation Division, the Reviewer/Conferee, and the Federal Disclosure Units are part of the Director's Office. This branch achieves taxpayer compliance through the issuance of press releases to the public, and enforcement through the Criminal Investigation Division.

Key Performance Indicators	Baseline
Increase percentage of office audits conducted annually	10%
Increase percentage of field audits conducted annually	10%

Activity 34010 Audit Enforcement

Functional Statement

Audit Enforcement ensures the highest degree of voluntary compliance through field and office audit examinations. The branch also assists with the preparation of income tax returns.

Activity 34020 Processing

Functional Statement

Processing and Accounts processes all tax returns; collects and deposits all tax revenues, maintains accurate taxpayer information, and provides tax collection services at ports of entry and taxpayer assistance. This branch facilitates processing returns in a timely manner by providing the highest level of customer service to taxpayers.

Key Performance Indicators	Baseline
Percent of returns corrected within 90 days of receipt of tax information	20%
Percent of income tax returns processed within 45 days of receipt	40%

Activity 34030 Delinquent Accounts and Returns

Functional Statement

Delinquent Accounts and Returns collects all delinquent taxes and tax returns, utilizing various collection tools. This Branch facilitates voluntary compliance by assisting taxpayers in satisfying their delinquent obligations.

Key Performance Indicators	Baseline
Increase percentage of collections from delinquent accounts annually	5%
Amount of delinquent returns secured	3,000 units

Activity 34050 Computer Operations

Functional Statement

The Computer Operations Branch supports the automated tax administration system, including the creation of an Individual and Business Master Tax File. The system provides data processing support services, generates tax bills, processes tax refunds, and maintains the historical database.

Department Personnel: Bureau of Internal Revenue (BIR)

Directors Office Deputy Director		Processing Branch	
. ,			
A dissipate A At O ! - !! - 4	1.00	Special Assistant	1.00
Administrative Specialist	1.00	Tax Support Specialist	1.00
Dir Internal Revenue Bureau	1.00	Assessment Officer	1.00
Special Assistant	2.00	Data Entry Repair Operator	5.00
Chief Tax Policy Analyst	1.00	Special Projects Administrator	1.00
Task Force Financial Analyst	1.00	Excise Tax Officer	3.00
Facility Officer	1.00	Local Tax Examiner	2.00
Storeroom Motor Vehicle Officer	1.00	PBX Operator/Receptionist	2.00
Senior Us Claims Officer	1.00	Senior Assessment Officer	1.00
Mail Clerk/Messenger	2.00	Sr Excise Tax Officer	5.00
Chief Counsel	1.00	Senior Local Tax Examiner	1.00
Human Resource Manager	1.00	Senior Tax Registrar	6.00
Federal Disclosure Officer	1.00	Sr Withholding Tax Examiner	1.00
Chief of Reviewing	1.00	Super Assessment Officers	1.00
Activity - Directors Office	16.00	Super Collection & Deposit	2.00
-		Supvr Tax Correction Examiners	1.00
Audit Enforcement		Supervisor Excise tax Officer	1.00
Territorial Revenue Auditor	1.00	Tax Error Correction Examiner	3.00
Revenue Agent	6.00	Tax Management Assistant	1.00
Revenue Agent Trainee	5.00	Tax Registration Deposit Clerk	6.00
Senior Tax Technician	3.00	Tax Registration Teller	6.00
Tax Management Assistant	2.00	Tax Return Controller	2.00
Chief Audits	1.00	Tax Revenue Clerk	2.00
Asst Chief of Audit	1.00	Withholding Tax Examiner	3.00
Activity - Audit Enforcement	19.00	Asst Chief of Processing	1.00
-		Deputy Dir of Technology & Pro	1.00
Delinquent Accounts		Activity - Processing Branch	60.00
Asst Chief Del Accts& Rtn Brch	1.00		
Revenue Officer	7.00	COMPUTER OPERATIONS	
Revenue Representative	1.00	Help Desk Specialist	3.00
Senior Revenue Officer	2.00	Senior Application Developer	1.00
Senior Revenue Representative	6.00	Network Systems Manager	1.00
Tax Management Assistant	2.00	Telecom/Data Administrator	1.00
Tax Revenue Clerk	3.00	Tax Computer Programmer	1.00
Chief of DAR Branch	1.00	Tax Systems Program Analyst	1.00
Activity - Delinquent Accounts	23.00	Tax Systems Analyst	1.00
- ·		Activity - Computer Operations	9.00

Bureau of Motor Vehicles



Office of the Director
Administration
Drivers Licensing and Identification
Registration and Inspection
Records Management and Information Systems

Organizational Type: Service

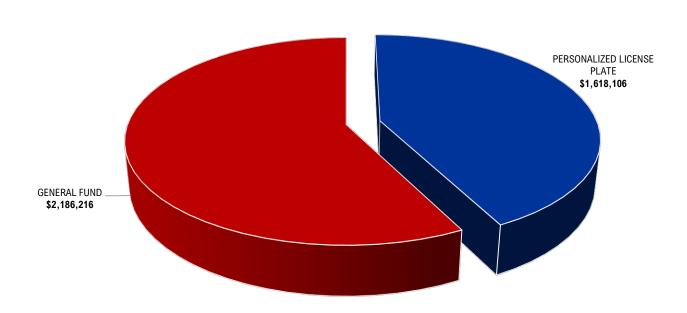
Mission Statement

To provide the public with drivers licensing, vehicle titling, vehicle registration services and other business transactions as required by law.

Scope and Overview

The Bureau of Motor Vehicle (BMV) administers laws and collects fees from the public that request drivers licensing, vehicle titling, vehicle registration services and other business transactions as required by law.

FY 2021 Budgeted Resources



By Budget Category	2019	2020	2021 Recommendation
Appropriated Funds	Actuals	Budget	Recommendation
Lapsing Funds			
General Fund			
Personnel Services	1,224,524	1,610,927	1,430,397
Fringe Benefits	552,590	776,335	755,819
Supplies	-	-	-
Other Services	-	_	_
Utility Services	-	-	-
Capital Projects	-	-	-
Total - General Fund	1,777,114	2,387,262	2,186,216
Bureau of Motor Vehicles Fund			
Personnel Services	587,606	720,233	645,028
Fringe Benefits	188,626	272,671	354,972
Supplies	· -	7,096	· -
Other Services	-	-	-
Utility Services	-	-	-
Capital Projects	-	-	-
Total - Bureau of Motor Vehicles Fund	776,232	1,000,000	1,000,000
Total - Lapsing Funds	2,553,346	3,387,262	3,186,216
Total Appropriated Funds	2,553,346	3,387,262	3,186,216
Non- Appropriated Funds			
Lapsing Funds			
Personalized License Plate			
Personnel Services	56,729	-	206,613
Fringe Benefits	640	-	157,135
Supplies	453,282	510,600	115,000
Other Services	857,495	868,672	930,358
Utility Services	-	100,000	90,000
Capital Projects		65,000	120,000
Total - Personalized License Plate	1,368,146	1,544,272	1,619,106
Total - Lapsing Funds	1,368,146	1,544,272	1,619,106
Total - Federal Grants All Except Doe	-	-	-
Total - Multi-Year Funds	-	-	-
Total Non- Appropriated Funds	-	-	-
Budget Category Total	3,921,492	4,931,534	4,805,322

Department Activities: Bureau of Motor Vehicles (BMV)

Activity 36000 Office of the Director

Functional Statement

The Office of the Director executes and support all functions of the Virgin Islands Bureau of Motor Vehicles, through executive management, technology resources, accounting, communications, purchasing support, facilities management and human resources.

Activity 36100 Drivers' Licensing and Identification Functional Statement

The Drivers Licensing and Identification section administers written and driving tests and issues driver's licenses and issues ID Cards to qualified applicants.

Key Performance Indicators	Target	Estimate
Increase accessibility of applications both online and in public areas	100%	95%
Reduction of wait time	45 mins	1:30 mins

Activity 36110 Registration and Inspection

Functional Statement

The registration and inspection section verify the validity of the certificate of title and registration data and ensures that vehicles are roadworthy and insured.

Key Performance Indicators	Target	Estimate
Percentage increase the number of vehicles registered annually	100%	10%
Percent reduction of vehicles are required to be inspected based on anecdotal data	25%	10%

Activity 36120 Records Management and Information Systems

Functional Statement

The Records Management and Information Systems section secure updated automation and communication technology through system upgrades, training and coordination with appropriate agencies to resolve information technology issues.

Department Personnel: Bureau of Motor Vehicles (BMV)

POSITION TITLE	FTE	POSITION TITLE	FTE
Office of The Director		Registration and Inspection	
Director	1.00	Cashier II	1.00
Asst Director	1.00	Collection Agent	1.00
Activity - Office of The Director	2.00	Data Entry Operator II	4.00
		Motor Vehicle Inspector	4.00
Administration		Supervisor of Cashiers	1.00
Accountant I	2.00	Customer Service Representative	2.00
Deputy Director-STX	1.00	Special Assistant	1.00
Executive Assistant	1.00	Clerk III	1.00
Customer Service Representative	4.00	Custodial Worker	1.00
Administrative Officer I	1.00	System Analyst	1.00
Spvr of Commercial Inspection	1.00	Activity - Registration and Inspection	17.00
Motor Vehicle Inspector	2.00		
Office Manager	3.00	Records Manage Info Sys	
PBX Operator/Receptionist	2.00	Fiscal Officer	1.00
Custodial Worker	1.00	Systems Manager	1.00
Personnel Relations Admin	1.00	Activity - Records Manage Info Sys	2.00
Activity - Administration	19.00		
Driver Licensing and ID			
Customer Service Representative	10.00		
Collection Agent	1.00		
Data Entry Operator II	4.00		
Receptionist/Collector	1.00		
Activity - Drivers Licensing and ID	16.00		
TOTAL	.S - BUREAU OF I	MOTOR VEHICLES 56.00	

Department of Labor



Hearings and Appeals
Apprenticeship and Training
Workforce Investment Act Administration
Worker's Compensation
Business and Administration

Labor Relations
Youth Employment
Occupational Safety and Health
Labor Statistics
Planning, Research and Monitoring

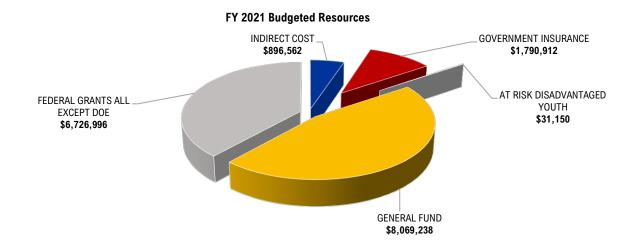
Organization Type: Service, Regulatory, and Social

Mission Statement

To administer a system of effective programs and services designed to develop, protect and maintain a viable workforce.

Scope and Overview

The Virgin Islands Department of Labor (VIDOL) receives its authority pursuant to Titles 3, 24, 27 and 29 of the Virgin Islands Code, the Workforce Investment Act of 1998, the Occupational Safety and Health Administration Act of 1970, and other federal laws which require development of administrative structures that govern and enforce fair labor standards and protect the territory from any threat to health, morals, and general welfare. Executive Order No. 309-1989 defines the organizational structure of VIDOL and requires the following units: Occupational Safety and Health, Workers' Compensation, Labor Relations, Hearing and Appeals, Job Service, Training, Unemployment Insurance, Bureau of Labor Statistics, Planning, Research and Monitoring, and Administration.



By Budget Category	2019	2020	2021
Appropriated Funds	Actuals	Budget	Recommendation
Lapsing Funds			
General Fund			
Personnel Services	3,033,238	7,180,546	3,098,814
Fringe Benefits	3,856,732	4,241,257	2,043,949
Supplies	64,138	342,865	150,258
Other Services	1,772,669	3,705,141	2,756,217
		3,703,141	2,730,217
Utility Services	10,925	-	20,000
Capital Project Total - General Fund	8,737,70 2	15,469,809	20,000 8,069,238
Total - General i unu	0,737,702	13,403,009	0,003,230
Government Insurance Fund			
Personnel Services	239,169	460,356	814,639
Fringe Benefits	86,800	221,120	388,577
Supplies	41,285	62,956	68,500
Other Services	5,231,757	3,461,372	469,196
Utility Services	21,772	-,,	50,000
Miscellaneous	44,628	29,979	00,000
Total - Government Insurance Fund	5,665,411	4,235,783	1,790,912
Total - Government insurance i unu	3,003,411	4,233,703	1,730,312
Total - Lapsing Funds	14,403,113	19,705,592	9,860,150
Total Appropriated Funds		40	
Non-Appropriated Funds	14,403,113	19,705,592	9,860,150
• • •			
Lapsing Funds			
Indirect Cost	101.010		
Personnel Services	181,349		
Fringe Benefits	91,333	457.040	40.000
Supplies	8,540	157,046	10,000
Other Services	32,780	95,833	378,281
Utility Services			
Capital Projects	161,418	132,268	60,000
Total - Indirect Cost	475,420	385,147	448,281
At Risk Disadvantage Youth			
Personnel Services			
Fringe Benefits	19,748	19,097	
Supplies	1,511	1,461	
Other Services	37,366	15,635	31,150
Total - At Risk Disadvantage Youth	58,625	36,193	31,150
Total - At Kisk Disauvantage Touth	30,023	30,133	31,130
Total - Lapsing Funds	534,045	421,340	479,431
Multi-Year Funds			
Federal Grants All Except Doe			
Personnel Services	3,362,670	2,706,056	3,152,864
Fringe Benefits	1,105,150	1,309,785	1,432,767
Supplies	134,309	80,458	302,307
Other Services	2,372,145	1,439,755	1,363,816
Utility Services	12,072	56,000	2,000
	12,012	30,000	۷,000
Indirect Cost	707.400	004.000	470.040
Capital Projects Total - Federal Grants All Except Doe	727,180 7,713,526	631,908 6,223,962	473,242 6,726,996
Total - Multi-Year Funds	7,713,526	6,223,962	6,726,996
	, ,		, ,
Total Non-Appropriated Funds	7,713,526	6,223,962	6,726,996
Budget Category Total	22,116,639	25,929,554	16,587,146

Department Activities: Department of Labor (VIDOL)

Activity 37000 Administration

Functional Statement

The Administration Unit oversees the daily fiscal and human resources needs of VIDOL though the implementation of its policies and procedures.

Activity 37020 Hearings & Appeals

Functional Statement

The Hearings and Appeal Unit adjudicates labor disputes and benefits appeals filed in the areas of Unemployment Insurance, Employment Discrimination charges, Wage Claim findings, and Wrongful Discharge (WD).

Key Performance Indicators	Target	Estimate
Percent of pre-hearing formal cases closed within 90 days	89%	89%
Percentage of formal wrongful discharge cases decided in 30 days based on total number filed	74%	74%
Percentage of formal wrongful discharge cases overruled based on total number adjudicated	0%	0%
Percent of unemployed insurance (UI) cases resolved within 30/45 days of appeal	90%	99%

Activity 37030 Labor Statistics

Functional Statement

The Bureau of Labor Statistics (BLS) unit collects, processes, analyzes, and disseminates essential statistical data to the Governor. BLS serves as a

Key Performance Indicator	Target	Estimate
Percent of total cases closed within 40days	70%	70%
Number of compliance visits conducted annually	12	10
Number of outreach activities conducted annually	4	4

statistical resource to VIDOL, and researches how much families need to earn to enjoy a decent standard of living. The data satisfies criteria that are relevant to current social and economic issues, timely in reflecting today's rapidly changing economic conditions, accurate, impartial in both subject matter and presentation and accessible to all.

Activity 37200 Labor Relations

Functional Statement

Labor Relations renders service to the general public in the following areas of compliance: wrongful discharge intake, wage and hour complaints, fair labor standards, discrimination laws, the Equal Employment Opportunity Commission (EEOC), and plant closings.

Activity 37210 Apprenticeship and Training

Functional Statement

The Apprenticeship and Training activity center, pursuant to Chapter 10, Title 24, Virgin Islands Code, develops, implements, certifies, and monitors apprenticeships and on-the-job training programs throughout the territory. This legislative mandate

Key Performance Indicators	Target	Estimate
Number of apprenticeship programs	5	5

requires cooperation with private sector employers, the VIDOL in the development of cooperative training opportunities for residents in the trades and technical fields.

Activity 37220 Youth Employment

Functional Statement

Youth Employment programs prepare youth for careers. The programs assesses academic and skill levels, identifies employment goals and employment barriers, trains clients for life and vocational readiness, provides work experience, and enhances computer literacy.

Key Performance Indicators	Target	Estimate
Percent increase in total number youth obtaining measurable skill gains as a result of training	5%	2%

Activity 37230 Workforce Innovation and Opportunity Act (WIOA) Administration

Functional Statement:

The WIOA guides the workforce system on delivering services under the Adult and Dislocated Worker programs under WIOA Title I, and individuals served by the ES program, as amended by WIOA Title III, under the WIOA Final Rule.

Activity 37250 Workforce Investment Act Administration (WIA)

Functional Statement:

The WIA provides support staff and services necessary to complement federal dollars and ensures compliance with the limitation of Administrative Cost Regulations – 667-210.

Activity 37400 Occupational Safety and Health Functional Statement

The Occupational Safety and Health executes all mandated activities by the Occupational Safety and Health Act of 1970 and Title 24 of the Virgin Islands Code, Chapter 2, Occupational Safety and Health.

Key Performance Indicators	Target	Estimate
Number of government inspections conducted based on annual requirements	55	55
Number of consultations visits based on annual requirements	2	2
Number of outreach events/seminars conducted	4	4
Percent of follow-up inspections conducted where the employer failed to provide abatement within 45 days	100%	100%

Activity 37500 Worker's Compensation

Functional Statement

Worker's Compensation protects workers in the in the event of work-related injuries and illnesses by providing medical and vocational rehabilitation, disability income, and death benefits to heirs.

Key Performance Indicator	Target	Estimate
Average number of days from claim submission to payment	30	30
Percent of total cases referred to Disability Determination/Independent Medical Evaluations (cases open for 120 weeks or longer)	100%	100%
Average number of days from determination to provider referral	10	10
Number of community Outreach sessions conducted	4	4

Activity 37510 Workers Compensation Claims

Functional Statement

Worker's Compensation provides medical and vocational rehabilitation, disability income and death benefits to heirs Territory in the event of work-related injuries and illnesses caused by injuries on the job.

Activity 37700 Labor Statistics

Functional Statement

The Labor Statistics Unit is responsible for the collection, analysis, and publication of statistics on wages, working hours, labor conditions, and cost of living increases. It is also responsible for developing and implementing technical systems and procedures to provide a comprehensive labor market information.

Key Performance Indicators	Target	Estimate
Percent distribution of BLS surveys to VI business for workforce data collection achieving USDOL established timelines and schedules	80%	80%
Percent data quality and completeness of standard BLS survey forms based on USDOL established timelines and schedules	85%	85%
Percent in compliance with USDOL time schedules for timely entries of data into BLS database systems (filing)	95%	95%

Activity 37800 Business & Administration

Functional Statement

The Business and Administration Unit provides financial and human resources support services to all activities.

Activity 37810 Planning, Research & Monitoring

Functional Statement

The Planning, Research and Monitoring (PRM) Unit safeguards federal and local funding, and ensures that programs adhere to federal and local guidelines. The PRM teams with the Economic Development Commission (EDC) to monitor EDC beneficiaries. It closely monitors training providers and programs to ensure that clients receive the workforce training they deserve.

Department Federal Grants: Department of Labor (VIDOL)

Department of Labor – Federal CFDA

Labor Force Statistics grant (CFDA No. 17.002) provides, analyzes, and publishes statistical data on payroll employment and the civilian labor force, employment and unemployment, persons not in the labor force, labor demand and turnover, wages, hours, earnings, occupational employment, time use, and employment projections. Data are for the nation, states, metropolitan areas, and counties. Data can be monthly, quarterly, or annual.

The Compensation and Working Conditions grant (CFDA No. 17.005) provides, analyzes, and publishes a diverse set of measures of employee compensation, including cost, wages, benefits, work-related injuries, illnesses, fatalities, work stoppages.

Employment Service/Wagner-Peyser Funded Activities grant (CFDA No. 17.207) brings together individuals looking for employment and employers looking for job seekers. It provides job seekers with career services, including labor exchange services, job search assistance, workforce information, referrals to employment, and other assistance.

Unemployment Insurance (CFDA No. 17.225) oversees unemployment insurance programs for eligible workers through federal and state cooperation, including unemployment compensation for federal employees or ex-

service members, Disaster Unemployment Assistance, Trade Adjustment Assistance, Alternative Trade Adjustment Assistance, and Reemployment Trade Adjustment Assistance programs.

Workforce Innovation and Opportunity Act WIOA (CFDA No. 17.258) serves individuals and helps employers meet their workforce needs. It enables workers to obtain good jobs by providing them with job search assistance and training opportunities. Title I, of the Workforce Innovation and Opportunity Act (WIOA), authorizes the Adult Program, one of the six core programs.

WIA/WIOA Youth Activities (CFDA No. 17.259) helps low-income youth, between the ages of 14 and 24, acquire the educational and occupational skills, training, and support needed to achieve academic and employment success and successfully transition into careers and productive adulthood.

Work Opportunity Tax Credit Program (WOTC) (CFDA No. 17.271), a federal tax credit designed to help individuals from certain target groups who consistently face significant barriers to employment move from economic dependency to self-sufficiency by encouraging businesses to hire target group members and be eligible to claim tax credits against the wages paid to the new hires during the first year of employment.

Temporary Labor Certification for Foreign Workers (CFDA No. 17.273) ensures that the admission of foreign labor does not adversely affect the wages, working conditions, and employment opportunities of U.S. workers. These grants ensure that adequate working and living conditions are provided for foreign and domestic workers. Additionally, they assist U.S. employers seeking to hire temporary foreign workers when no able, willing, and qualified U.S. workers are available.

WIOA Dislocated Worker Formula Grants (CFDA No. 17.278) helps dislocated workers become reemployed. It provides them with job search assistance, career services, and training that builds their skills to meet labor market needs. Dislocated Worker services target workers who are unemployed and have lost a job through no fault of their own, or who have exhausted their Unemployment Compensation.

Occupational Safety and Health State Program grant (CFDA No. 17.503) funds federally approved comprehensive state occupational safety and health programs that are "at least as effective" as the Federal program.

Disabled Veterans' Outreach Program (CFDA No. 17.801) provides individualized career services to meet the employment needs of disabled and other eligible veterans identified by the Secretary of Labor with a maximum emphasis in meeting the employment needs of those who are economically or educationally disadvantaged, particularly for veterans with significant barriers to employment.

Department Personnel: Department of Labor (VIDOL)

POSITION TITLE	FTE	POSITION TITLE	FTE	POSITION TITLE	FTE
Appeals and Hearings		Business and Administrative		Workers Compensation	
Administrative Law Judge	1.00	Dir Human Resources	1.00	Workers Comp Director	1.00
Chief Admin. Law Judge	1.00	Dir Business & Administration	1.00	Asst Director	1.00
Adjudicator Manager	1.00	Dir Federal Grants	1.00	Asst Dir Workers Compensation	1.00
Activity - Appeals and Hearings	3.00	Dir Information Technology	1.00	Adjudicator	2.00
,		Commissioner	1.00	Administrative Officer I	1.00
Labor Relations		Executive Assistant	1.00	Administrative Officer II	1.00
Director Labor Relations	1.00	Executive Secretary	1.00	Claims Adjuster I	4.00
Administrative Officer II	1.00	Help Desk Specialist	1.00	Claims Adjuster II	4.00
Labor Relations Specialist	1.00	Director Maintenance	1.00	Claims Auditor	1.00
Activity - Labor Relations	3.00	Personnel Relations Admin	1.00	Activity - Workers Compensation	16.00
		Legal Counsel	1.00		
Apprenticeship Training		Human Resource Director	1.00	Unemployment Insurance	
Director of Youth & Apprenticeship	1.00	Accountant I	1.00	Asst Dir Unemployment Insurance	1.00
Activity - Apprenticeship Training	1.00	Accountant II	1.00	Administrator	2.00
		Accountant III	2.00	U.I. Interviewer	8.00
Youth Employment		Administrative Assistant	1.00	Benefit Payment Technician II	1.00
Terr Project Coordinator	0.50	Workforce Development Specialist	1.00	Chief Benefit Unemployment Ins	1.00
Employment Serv Interviewer I	1.00	Custodial Worker/Messenger	2.00	Data Entry Operator II	2.00
Job Developer	1.00	Data Entry Operator II	1.00	Document Image Operator	1.00
Activity - Youth Employment	2.50	Payroll Audit Clerk III	1.00	Financial Analyst	1.00
		Receptionist	1.00	Unemployment Insurance Director	1.00
Appeals and Hearings		Systems Analyst I	1.00	Supervisor Data Entry	1.00
Administrative Law Judge	1.00	Activity - Business and Administrative	24.00	Unemployment Insurance Examiner	1.00
Chief Admin. Law Judge	1.00			Revenue Collection Coordinator	1.00
Adjudicator Manager	1.00	Planning, Research and Monitoring		UI Quality Control Officer	2.00
Activity - Appeals and Hearings	3.00	Chief Planner	1.00	U.I. Claims Manager	1.00
		Activity - Planning, Research & Monitor	1.00	U.I. Interstate Claims Manager	1.00
JPTA Administration				Senior Program Analyst	1.00
Executive Director	1.00	Workforce Development		Activity - Unemployment Insurance	26.00
Activity - JPTA Administration	1.00	Asst Dir Workforce Development	1.00		
		Admin Asst Supervisor	1.00	DOL Non-Operational Misc	
Labor OSHA		Administrative Officer Ii	1.00	Chief Tax Unemployment Ins	1.00
Director of OSHA	1.00	Administrator	3.00	Activity - DOL Non-Operational Misc	1.00
Administrative Assistant	1.00	Workforce Development Specialist	0.50		
Occ Safe & HIth Ind Hyg Tech	2.00	E. S. Interviewer Aid	2.00	WIOA DOL Formula Grant	
Activity - Labor OSHA	4.00	Employment Counselor	2.00	Executive Director	0.31
		Help Desk Specialist	0.60	Terr Project Coordinator	0.50
Labor Statistics		Research Analyst II	1.00	Administrative Officer II	1.00
Dir BLS	1.00	Director Workforce Development	1.00	Workforce Development Specialist	4.50
Appeals and Hearings		U.I. Interviewer	3.00	Community Service Worker	1.00
Administrative Law Judge	1.00	System Analyst	1.00	Employment Serv Interviewer II	1.00
Chief Admin. Law Judge	1.00	Activity - Workforce Development	17.10	Program Administrator	1.00
Adjudicator Manager	1.00			Rapid Response Coordinator	1.00
Activity - Appeals and Hearings	3.00			Systems Manager	1.00
				Disable Vetrn Outr Pro Special	2.00
				Activity - WIOA DOL Formula Grant	13.31
TOTALS - DEPARTMENT OF LABO 124.00					

Department of Licensing and Consumer Affairs



Boards and Commissions
Legal Unit
Administrative and Business Management

Office of the Commissioner Licensing Consumer Weights and Measures

Organizational Type: Policy/Service

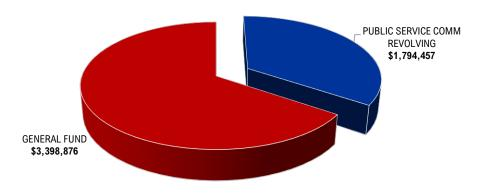
Mission Statement

The mission of the Department of Licensing and Consumer Affairs (DLCA) is to review applications and issue business licenses in a timely manner, assist and protect consumers, and ensure that all persons comply with the licensing and consumer protection laws of the Virgin Islands.

Scope and Overview

The Department of Licensing and Consumer Affairs (DLCA) provides and administers consumer services and programs pursuant to Title 3, Chapter 13 and the Consumer Protection Law of 1973, as set forth in Title 12A of the Virgin Islands Code. DLCA is charged with establishing, administering, coordinating and supervising the regulation and licensing of private business and professions. The Department also ensures that no person shall engage in any deceptive or unconscionable trade practice involving any consumer goods or services, or in the collection of consumer debts. The department also coordinates with other agencies and boards and commissions in the licensing of professions and occupations as provided for the Consumer Protection Law and Title 27 of the V.I. Code.

FY 2021 Budgeted Resources



By Budget Category	2019	2020	2021
By Budget Category	Actuals	Budget	Recommendation
Appropriated Funds			
Lapsing Funds			
General Fund			
Personnel Services	1,949,187	2,331,750	2,004,703
Fringe Benefits	824,011	1,044,298	967,493
Supplies	10,744	17,334	15,50
Other Services	201,187	800,531	411,18
Total - General Fund	2,985,129	4,193,913	3,398,87
Public Service Comm Revolving			
Personnel Services	862,355	1,305,219	903,78
Fringe Benefits	317,120	498,287	369,21
Supplies	66,368	112,533	54,70
Other Services	527,488	1,057,216	366,56
Utility Services	18,217	69,400	60,20
Capital Projects	(46,658)	27,300	40,00
Total - Public Service Comm Revolving	1,744,890	3,079,955	1,794,45
Total - Lapsing Funds	4,730,019	7,263,868	5,193,333
Total Appropriated Funds	4,730,019	7,263,868	5,193,333
Non-Appropriated Funds			
Lapsing Funds			
Consumer Protection			
Personnel Services	25,513		
Fringe Benefits	12,288	4,000	4,00
Supplies	112,004	100,914	92,00
Other Services	416,338	555,429	454,00
Capital Projects	(4,361)	, ,	, , , ,
Total - Consumer Protection	561,782	660,343	550,00
Total - Lapsing Funds	561,782	660,343	550,000
Total Non-Appropriated Funds	561,782	660,343	550,00
Budget Category Total	5,291,801	7,924,211	5,743,333

Department Activities: Department of Licensing and Consumer Affairs (DLCA)

Activity 38000 Boards and Commissions Functional Statement

The Boards and Commissions office provides administrative, budgetary, and clerical assistance to nine (9) professional boards under the jurisdiction of the Department of Licensing and Consumer Affairs.

Key Performance Indicators	Target	Estimate
Percent of new professional licenses issued within 45 days	55%	55%
Percent of renewal of professional business licenses issued within 30 days	75%	80%

Activity 38010 Office of the Commissioner

Functional Statement

The Office of the Commissioner is responsible for the overall leadership, management, planning, supervision and direction of the department so that it may effectively carry out its statutory mandate.

Activity 38020 General Counsel

Functional Statement

The General Counsel heads the Legal Division and with the assistance of District Counsel, is responsible for providing in house legal advice to the Commissioner and the department, promulgating and implementing rules & regulations, assisting with the development of policies and procedures, prosecuting violations and representing the Department and consumers on legal matters.

Activity 38100 Licensing

Functional Statement

The Division of Licensing is responsible for issuing business licenses in the Virgin Islands, collection of license fees, educating the public, and enforcement of all laws relating to such businesses, except when these powers are conferred on another agency or person by law.

Key Performance Indicators	Target	Estimate
Percent of new business licenses issued within 7 days	25%	85%
Percent of renewal of business licenses issued within 7 days	75%	85%

Activity 38400 Administration and Business Management

Functional Statement

This Division is responsible for all budgetary, accounting, payroll, procurement and personnel operations of the Department.

Activity 38500 Consumer Protection

Functional Statement

The Consumer Protection Unit is responsible for development and implementation of community

activities to inform the public, address consumer complaints and monitor businesses for compliance with consumer protection laws.

Key Performance Indicators	Target	Estimate
To decrease the number of inspections with price discrepancies	12	10
Percent of consumer complaints resolved within 60 days	80%	75%
Number of consumer/business education initiatives conducted	8	12

Activity 38510 Weights and Measures

Functional Statement

The Weights and Measures unit is responsible for establishing measurement standards and for ensuring that all commercial weighing and measuring devices used in the Territory are accurate. It also enforces all laws and regulations pertaining to weights and measures such as food freshness, net contents of packaged goods, advertising practices, and unit pricing.

Key Performance Indicators	Target	Estimate
To decrease the number of inspections with outdated products	12	12
To increase the inspections performed on retail meters	48	48

Department Personnel: Department of Licensing and Consumer Affairs (DLCA)

POSITION TITLE	FTE	POSITION TITLE	FTE
Boards and Commissions		General Counsel	
Administrative Officer I	1.00	District Counsel	1.00
Asst Executive Director	1.00	Paralegal Researcher	1.00
Asst Accounts Maintenance Offr	1.00	General Counsel	1.00
Complaint Officer	1.00	Activity - General Counsel	3.00
Executive Director	1.00		
Industrial Engineer III	1.00	Licensing	
Legal Support Specialist	1.00	Dir Enforcement	1.00
Office Manager	1.00	Cashier I	2.00
Public Communications Coord	1.00	Chief Enforcement Officer	1.00
Public Utility Auditor	1.00	Enforcement Aide	1.00
Account Maintenance Officer	1.00	Enforcement Officer	7.00
Utility Staff Assistant	1.00	Licensing Officer	8.00
Secretary	1.00	Asst Director of Licensing	1.00
Secretary of Boards & Comm	1.00	Director of Licensing	1.00
Special Assistant	2.00	Activity - Licensing	22.00
General Counsel	1.00		
HR Personnel & It Manager	1.00	Admin and Bus Management	
Asst To the Executive Director	1.00	Dir Admin/Business Mgmt.	1.00
Activity - Boards and Commissions	19.00	Manager Administrative Service	1.00
		Activity - Admin and Bus Management	2.00
Adm And Bus Management			
Asst Commissioner	1.00	Consumer Affairs	
Commissioner	1.00	Dir Consumer Affairs	1.00
Public Information Officer	1.00	Chief Complaint Officer	1.00
Receptionist	2.00	Consumer & Protect Officer I	1.00
St. John Coordinator	1.00	Con Comp & Protection Offr I	2.00
Special Assist to Commissioner	1.00	Activity - Consumer Affairs	5.00
Activity - Adm And Bus Management	7.00		
		Weights and Measures	
		Chief Weights & Measures	1.00
		Weight & Measures Inspector I	3.00
		Weight & Measures Inspector II	1.00
		Activity - Weights and Measures	5.00

Department of Finance



Office of the Commissioner
Departmental Business Office
Accounts Payable

Treasury Director's Office

Enforcement

Reconcilement and Audit Activity Center

Management Information System (Administration)

Computer Operations

Payroll

Financial Reporting

Board of Tax Review

Accounting Administration

General Ledger and Federal Programs Unit

Revenue Collections

Disbursement

Government Insurance Fund

System Administration

Help Desk

Reporting and Audit Assurance (Administration)

Internal Audit

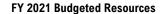
Organization Type: Service and Administrative

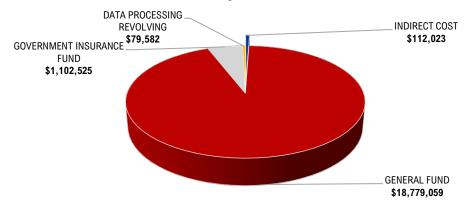
Mission Statement

To provide efficient government financial services to all stakeholders

Scope and Overview

Title 3, Section 177 of the Virgin Islands Code established the Department of Finance. The Office of the Commissioner supervises seven (7) divisions located on St. Thomas and St. Croix as follows: (1) Financial Reporting and Audit Assurance; (2) Accounting Operations; (3) Treasury Division; (4) Government Insurance; (5) Payroll; (6) Management Information System; and (7) Board of Tax Review.





By Budget Category	2019	2020	2021
<u> </u>	Actuals	Budget	Recommendation
Appropriated Funds Lapsing Funds			
General Fund			
	0.000.000	0.540.400	0.000.000
Personnel Services	2,338,980	2,516,188	2,363,380
Fringe Benefits	807,474	1,033,763	1,018,692
Supplies	104,325	160,266	146,845
Other Services	7,471,811	15,326,155	14,942,54
Utility Services		365,000	
Capital Projects	31,805		307,600
Miscellaneous	9,246,706	10,000	
Total - General Fund	20,001,101	19,411,372	18,779,059
Indirect Cost			
Personnel Services	164,038	164,446	
Fringe Benefits	57,774	57,097	
Other Services		11,500	112,023
Capital Projects		,	•
Total - Indirect Cost	221,812	233,043	112,023
Government Insurance Fund			
Personnel Services	416,191	497,481	474,56
Fringe Benefits	169,413	194,078	211,360
Supplies	9,942	35,367	17,000
Other Services	47,747	274,318	239,600
Capital Projects	77,171	214,510	160,00
Total - Government Insurance Fund	643,293	1,001,244	1,102,52
Total - Government misurance Fund	043,293	1,001,244	1,102,32
Total - Lapsing Funds	20,866,206	20,645,659	19,993,607
Total Appropriated Funds	20,866,206	20,645,659	19,993,607
Non-Appropriated Funds			
Lapsing Funds			
Data Processing Revolving			
Personnel Services	50,011		51,45
Fringe Benefits	24,475		28,12
Supplies	63,908		20,121
Other Services	14,902	44,036	
Total - Data Processing Revolving	153,296	44,036	79,582
Total - Lapsing Funds	153,296	44,036	79,582
Total Non-Appropriated Funds	153,296	44,036	79,582
Budget Category Total	21,019,502	20,689,695	20,073,189

Department Activities: Department of Finance (DOF)

Activity 39110 Accounts Payable/ Accounting Operations Functional Statement

The Accounts Payable Unit pre-audits and approves data entry of all vendor payment documents and transactions, files paid documents and researches vendor inquiries.

Key Performance Indicator	Target	Estimate
Percentage of invoices processed within 10 days at final approval level (90)	95%	95%
Percentage of request to cancel and/or reissue check within 5 days	95%	95%

Activity 39120 General Ledger/ Financial Reporting Functional Statement

The General Ledger/Financial Reporting Unit administers appropriations and fund accounts, reports financial transactions from the appropriate general ledgers, prepares vendor payment documents for instrumentalities and inter-fund transfers; establishes petty cash and imprest funds, and maintains records for bonded and long-term indebtedness. The unit also assists with preparing the unaudited financial statements, performs pre-

Key Performance Indicators	Target	Estimate
Percentage of federal grants set up within three (3) days of receipt with all support	100%	100%
Percentage of expired Federal grants closed within five (5) days of liquidation period	100%	100%
Number of days to process small fund balance requests	5	5

audit functions and data entry of all vendor payments disbursed from federal funds, establishes grant codes, and monitors activities of all federal grants.

Activity 39200 Treasury Director's Office Functional Statement

The Treasury Director's Office implements the

Key Performance Indicator	Target	Estimate
Number of days for batches and journals to be out posted	2	2

Government's cash management policies, manages the day-to-day operations and provides administrative support for all activities within the Treasury Division.

Activity 39250 Disbursement

Functional Statement

The Disbursement Unit disseminates all vendor payment checks.

Key Performance Indicator	Target	Estimate
Number of business days to disburse vendor checks	1	1

Activity 39260 Reconcilements and Audit

Functional Statement

The Reconcilement and Audit Unit reconciles and audits all revenue collection and banking transactions. The unit compiles and issues revenue report, certifies, trains and audits collectors, processes dishonored checks, provides affidavits for

Key Performance Indicators	Target	Estimate
Number of days to post returned checks and forward to agencies for collection	3	3
Number of days to process affidavits to lost checks	5	5

lost checks and affidavits for checks for deceased employees, maintains files of cancelled checks, and posts revenues to the Enterprise Resource Planning system.

Activity 39000 Government Insurance Fund Functional Statement

The Government Insurance Fund division provides Workman's Compensation insurance coverage to employees with liabilities and ensures compensation for job accidents when employees are entitled to medical and vocational care, as well as restoring appropriate wages. The unit also administers an Uninsured Claims Fund to compensate for uninsured employer's expenses.

Key Performance Indicator	Target	Estimate
Percentage of insurance premiums receivable over 90 days	85%	85%

Activity 39400 Administration- Management Information System

Functional Statement

The Administration-Management Information Systems (MIS) Unit supervises the functions of the MIS activity centers.

Key Performance Indicator	Target	Estimate
Percent of MIS staff receiving 40 hours of training per year	14%	14%
Percent of incidents (per 1000 calls per quarter) resolved within agreed response time (2hrs)	90%	90%
Percent of customers satisfied (per quarter)	90%	90%

Department Personnel: Department of Finance (DOF)

POSITION TITLE	FTE	POSITION TITLE	FTE	POSITION TITLE	FTE	
Office of Commissioner		Pre-audit Control Research		Payroll Division		
Administrative Assistant	2.00	Federal Grants Manager	1.00	Payroll Director	1.00	
Claims Examiner I	1.00	Accounting Analyst	4.00	Payroll Audit Analyst	3.00	
Claims Examiner II	1.00	Activity – Pre-audit Control Research	5.00	Activity - Payroll Division	4.00	
Gov't Insurance Clerk	4.00					
Commissioner	1.00	General Ledger		Casino Control Commission		
Dir Government Insurance	1.00	Financial Report Analyst	1.00	Executive Specialist	1.00	
Executive Secretary	1.00	Financial Reporting Analyst	2.00	Activity - Casino Ctrl. Commis.	1.00	
GIF Compliance Officer	1.00	Accounting Operations Manager	1.00			
Special Proj/Facilities Coord	1.00	Activity - General Ledger	4.00	Reconcilement		
HR & Fiscal Administrator	1.00			Asst Dir Treasury	1.00	
Administrative Secretary II	1.00	Directors Office		Reconcilement & Audit Manager	1.00	
Executive Asst Commissioner	1.00	Federal Grants Specialist	1.00	Reconcilement & Audit Analyst	2.00	
Activity - Office of Commissioner	16.00	Reconcilement & Audit Analyst	1.00	Sen Recon & Audit Analyst	1.00	
		Treasury Analyst	1.00	Activity - Reconcilement	5.00	
Office of Tax Appeals		Activity - Directors Office	3.00			
Administrative Assistant	1.00			Systems Programming		
Administrative Specialist	1.00	Disbursement		I.T. Specialist	1.00	
Account Specialist	1.00	Disbursement Analyst	1.00	Info Technology Specialist	2.00	
Activity - Office of Tax Appeals	3.00	Activity - Disbursement	1.00	Activity - Systems Prog.	3.00	
Dept Business Office						
Administrative Assistant	1.00	Computer Operations				
Activity - Dept Business Office	1.00	Data Processing Analyst	1.00			
		Senior Data Processing Analyst	1.00			
Accounting Administration		Computer Support Specialist	1.00			
Administrative Officer I	1.00	Activity - Computer Operations	3.00			
Dir Accounting	1.00					
Activity - Accounting Administration	1 2.00					
	TOTALS - DEPARTMENT FINANCE 52.00					

Department of Property and Procurement



Administration/Commissioner's Office Purchasing Division Inventory Control and Sales Transportation-Administration Printing Production Fiscal and Personnel Services
Contract Administration
Warehousing and Distribution
Central Motor Pool
Property Management

Organization Type: Service

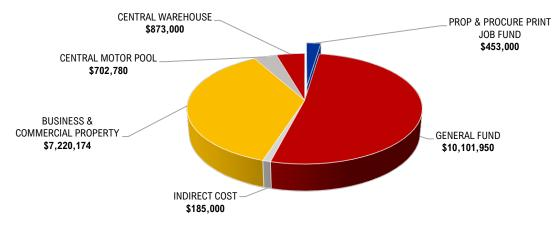
Mission Statement

To administer a procurement system that is conducted efficiently, accurately, and fairly. This manner and quality of conduct extend to the Department's responsibilities in the areas of property management, transportation services, warehousing and supply distribution, and printing production.

Scope and Overview

The Department of Property and Procurement (DPP) exercises general control and enforcement of the laws and regulations governing the procurement and acquisition of government property, disposition of real and personal property, review of construction and professional services contracts, purchase and maintenance of the vehicle fleet, sale of supplies and gasoline coupons to departments, inventory and warehousing activities, and operation of the Printing Office. In addition to its procurement functions, under the Virgin Islands Federal Emergency Response Plan, it manages two primary emergency services: transportation and resource management.





By Budget Category	2019	2020	2021
Appropriated Funds	Actuals	Budget	Recommendation
Lapsing Funds			
General Fund			
	4 707 000	0.000.700	4.054.400
Personnel Services	1,737,329	2,230,703	1,854,430
Fringe Benefits	719,515	896,390	879,615
Supplies	16,207	50,646	20,000
Other Services	7,712,159	8,446,308	7,347,905
Utility Services Total - General Fund	3,759 10,188,969	11,624,047	10,101,950
	10,100,000	11,024,047	10,101,300
Indirect Cost			
Personnel Services	130,864	130,718	-
Fringe Benefits	48,285	54,592	
Other Services	-	-	185,000
Total - Indirect Cost	179,149	185,310	185,000
Business & Commercial Property			
Personnel Services	1,372,148	1,992,837	3,031,764
Fringe Benefits	560,502	836,312	2,268,410
Other Services	150,931	247,905	200,000
Utility Services	899,093	1,363,052	1,720,000
Capital Projects	660,935	1,668,052	• • •
Total - Business & Commercial Property	3,643,609	6,108,158	7,220,174
Total - Lapsing Funds	14,011,727	17,917,515	17,507,124
, -	,- ,	,, ,, ,, ,,	,,
Multi-Year Funds			
General Fund Non-Lapsing	-	-	-
Utility Services			
Total - General Fund Non-Lapsing	14,011,727	17,917,515	17,507,124
Total - Multi-Year Funds			
Total Appropriated Funds			
Non-Appropriated Funds Lapsing Funds			
Proce O Decours Driet leb Found			
Prop & Procure Print Job Fund	20.445	00.070	F0 000
Supplies	38,415	26,378	50,000
Other Services	542,446	150,000	403,000
Capital Projects	21,369		
Total - Prop & Procure Print Job Fund	602,230	176,378	453,000
Central Warehouse			
Supplies	965,031	723,098	850,000
Other Services	5,373	11,162	15,000
Capital Projects	6,600	6,500	8,000
Total - Central Warehouse	977,004	740,760	873,000
Central Motor Pool			
Supplies	386,014	307,552	521,000
Other Services	58,610	177,367	181,780
Capital Projects	1,023,801	111,001	101,700
Total - Central Motor Pool	1,468,425	484,919	702,780
Gasoline Coupon Program			
Supplies			
Other Services			
Total - Gasoline Coupon Program	-	-	-
Total – Non-Lapsing Funds	3,047,659	1,402,057	2,028,780
Total Non-Appropriated Funds	3,047,659	1,402,057	2,028,780

Department Activities: Department of Property & Procurement (DPP)

Activity 60000 Administration/Commissioner's Office

Functional Statement

The Administration/Commissioner's Office supervises all programs and ensures performance according to the department's mandates.

Activity 60010 Fiscal & Personnel Services Functional Statement

The Division of Fiscal and Personnel Services serves as the guide in finance and personnel management to all activity centers.

Key Performance Indicator	Target	Estimate
Average number of turnaround days for processing of payment invoices	3 days	3 days

Activity 60100 Purchasing Division Functional Statement

The Purchasing Division contracts for the acquisition of materials, supplies, equipment, and services through the most economical methods.

Key Performance Indicators	Target	Estimate
Cycle time for processing professional service contracts	3 days	10- 20 days
Cycle time for processing construction contracts	80 days	15-60 days
Percent of deficient professional services contracts received from user agencies	60%	60%

Activity 60120 Contract Administration Functional Statement

The Contract Administration Unit oversees the contracting process, from the formation of a properly negotiated and executed contract, to project completion. It also

Key Performance Indicators	Target	Estimate
Percentage of bidders accessing on-line information	95%	95%
Percentage of contracts received through competitive bidding	98%	98%

resolves all discrepancies, claims and contractual disputes.

Activity 60220 Inventory Control and Sales Functional Statement

The Inventory Control and Sales oversees all warehousing operations with purchases at a bulk rate and storage of equipment and supplies for resale to departments and agencies.

Key Performance Indicators	Target	Estimate
Percent increase in revenues due to increase in sales volume	44%	50%
Percent of inventory purchased on-line by government agencies	90%	90%

Activity 60230 Warehousing Distribution

Functional Statement

The Warehouse and Distribution Unit safeguards supplies, materials and equipment.

Key Performance Indicator	Target	Estimate
Stock rate	1.42%	1.5%

Activity 60300 Transportation-Administration

Functional Statement

The Transportation-Administration Unit supervises the operations of the motor pool facilities which includes the acquisition, assignment, disposal, identification, maintenance, repair, and storage of all vehicles.

Key Performance Indicator	Target	Estimate
Percent of spare parts inventory on hand at all times	95%	87%

Activity 60310 Central Motor Pool

Functional Statement

The Central Motor Pool oversees the automotive functions of the motor pool, which includes repairing, maintaining, storing, and refueling all motor vehicles.

Key Performance Indicators	Target	Estimate
Percent of fleet out of maintenance cycle	10%	8%
Percent of fleet in preventative maintenance cycle	90%	87%

Activity 60410 Printing Production

Functional Statement

The Printing Production Unit provides the central printing and duplicating services of designing prescribed forms, stationary and other materials.

Key Performance Indicators	Target	Estimate
Percentage increase in revenues	60%	50%
Average turnaround days for printing jobs	5 days	5 days

Activity 60540 Property Management

Functional Statement

The Property Management Unit manages all property leased by the Government of the Virgin Islands to non-government tenants and administers the Comprehensive Risk Management Program.

Key Performance Indicators	Target	Estimate
Percent of revenues from the collection of total lease rentals	75%	85%
Number of inspections for fixed assets	0	0
Number of inspections of real property	170	170
Reduction in delinquent notices	10%	15%
Percent of tenant files reviewed and updated	100%	99%

Department Personnel: Department of Property & Procurement (DPP)

POSITION TITLE	FTE	POSITION TITLE	FTE	POSITION TITLE	FTE
Administration		Contract Administration		Property Management	
Deputy Comm Of Procurement	1.00	Property & Procure Officer I	1.00	Per Prop Inv Asst	1.00
Asst Commissioner	1.00	Contract Specialist	1.00	Contract Administrator	2.00
Legal Analyst	1.00	Contract Payment Facilitator	1.00	Creative Director	1.00
Commissioner	1.00	Activity - Contract Administration	3.00	Contract Technician	1.00
Dir Transportation	1.00	7. Curry Contract / Currinistration	0.00	Custodial Worker	1.00
Executive Secretary	2.00	Warehousing & Distribution		Deputy Commissioner	1.00
Chief Coordinator Specialist	1.00	Chief Central Stores	2.00	Financial Control Officer	1.00
Evaluation Supervisor	1.00	Laborer II	1.00	Paralegal	1.00
Activity - Administration	9.00	Storekeeper II	2.00	Program Manager	1.00
Activity - Administration	3.00	PBX Operator/Receptionist	1.00	Property Inspector	5.00
Deputy Comm Of Property	1.00	1 BX Operator/Neceptionist	1.00	Records & Prop Manage Officer	2.00
Asst Commissioner	1.00	Administration		Asset & Risk Loss Manager	1.00
Manager of Main Ser	1.00	Deputy Commissioner	1.00	Special Assistant	1.00
Deputy Commissioner	1.00	Executive Chauffeur	1.00	Asset & Risk Loss Accounts	1.00
Legal Policy Director	1.00	Activity - Administration	2.00	Engineer	1.00
Storekeeper III	1.00	Activity - Administration	2.00	Evaluation Supervisor	4.00
		Control Motor Dool		·	
Special Assistant	1.00 2.00	Central Motor Pool Administrative Assistant	1.00	Information Technology Spec	1.00
Legal Advisor			1.00	Facilities Maintenance Manager	2.00
Chief Legal Counsel	1.00	Auto Mechanic	3.00	Supervisor of Warehouse	1.00
Administrative Officer I	2.00	Coord Of Transportation	1.00	Assets & Risk Loss Technician	1.00
Auto Mechanic	1.00	Activity - Central Motor Pool	5.00	Contract Specialist	8.00
Custodial Worker II	1.00			Contract Payment Facilitator	3.00
Laborer II	1.00	Central Mail Services	4.00	Administrative Officer I	1.00
PBX Operator/Receptionist	1.00	Administrative Assistant	1.00	Real Property Asst	1.00
Activity - 60000	16.00	Chauffeur	1.00	Activity - Property Management	43.00
		Activity - Central Mail Services	2.00		
Fiscal/Personnel					
Administrative Assistant	2.00	Printing Production			
Admistr Fiscal & Personnel	1.00	Offset Technician II	1.00		
Activity - Fiscal/Personnel	3.00	Dir Printing	1.00		
		Computer Prod and Graphic Desi	1.00		
		Asst Production Manager	1.00		
		Evaluation Supervisor	1.00		
		Activity - Printing	5.00		
	TOTA	LC DEDARTMENT OF PROPERTY S D	DOCUDER	THE OF OO	
	IUIA	LS - DEPARTMENT OF PROPERTY & PI	KUCUKEMI	UU.CE INI	

Department of Agriculture



Administration
Agriculture Development
Heavy Equipment
Building and Grounds Maintenance
Horticulture

Forestry Water and Soil Conservation Abattoir Veterinary Health Marketing

Organization Type: Service, Regulatory and Enforcement

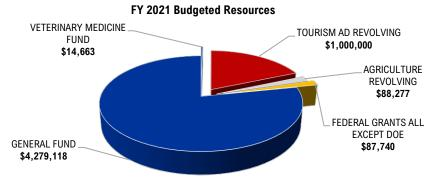
Mission Statement

The Virgin Islands Department of Agriculture develops, supports, and promotes an economically lucrative agriculture industry in the U.S. Virgin Islands while protecting consumers and the environment.

Scope and Overview

The Virgin Islands Department of Agriculture (DOA) created by Act No. 5265, then amended by Act No. 6070 abolished the Department of Economic Development and Agriculture by creating two separate entities; the Department of Agriculture and the Department of Tourism.

The VIDA is structured to provide basic agricultural services and technical support to the Territory's farming community. The Department's primary responsibilities are expanding agricultural activities for the production and marketing of agricultural commodities, processing agricultural products throughout the U.S. Virgin Islands, enforcing environmental protection laws as they pertain to land, water, and soil as well as enforcing regulatory practices as they relate to veterinary services.



By Budget Category	2019	2020	2021
	Actuals	Budget	Recommendation
Appropriated Funds			
Lapsing Funds			
General Fund			
Personnel Services	2,052,559	3,031,215	2,421,844
Fringe Benefits	910,610	1,250,090	1,207,274
Supplies	224,623	107,920	_
Other Services	174,039	512,963	650,000
Utility Services	17 1,000	012,000	-
	127 070		
Capital Projects	137,970	4 000 400	4 070 440
Total - General Fund	3,499,801	4,902,188	4,279,118
Total - Lapsing Funds	3,499,801	4,902,188	4,279,118
Total Appropriated Funds	3,499,801	4,902,188	4,279,118
Non-Appropriated Funds			
Lapsing Funds			
STX Thoroughbred Fund			
<u> </u>			
Supplies			
Other Services	270		
Total - STX Thoroughbred Fund	270	-	-
Veterinary Medicine Fund			
Supplies	6,091		14,663
Total - Veterinary Medicine Fund	6,091	_	14,663
,			,,,,,,,,,,,,,,,,,,,,,,,,,,,,,,,,,,,,,,,
Agriculture Revolving			
Personnel Services	22,461	_	56.320
Fringe Benefits	9,906	_	31,957
Supplies	156,239	231,687	01,007
	1		_
Other Services	126,143	155,768	-
Capital Projects			
Total - Agriculture Revolving	314,749	387,455	87,917
Tourism Ad Revolving			
Supplies		100,000	909,069
• •	407 700		1
Other Services	197,708	1,293,987	90,931
Capital Projects		161,112	
Total - Tourism Ad Revolving	197,708	1,555,099	1,000,000
Total - Lapsing Funds	518,818	1,942,554	1,102,580
Multi-Year Funds			
Federal Grants All Except Doe			
Personnel Services	74,985	35,309	
Fringe Benefits	28,722		
		10,908	40.550
Supplies	3,508	35,906	12,550
Other Services	62,988	58,737	75,190
Indirect Cost		-	
Capital Projects		79,050	
Total - Federal Grants All Except Doe	170,203	219,910	87,740
Total - Multi-Year Funds	170,203	219,910	87,740
Total Non-Appropriated Funds	689,021	2,162,464	1,190,320
· · ·	·		
Budget Category Total	4,188,822	7,064,652	5,469,438

Department Activities: Department of Agriculture (DOA)

Activity 83000 Administration

Functional Statement

Administration provides a wide range of support services, including fiscal and general administrative, employee and management, and information services. It assists managers in delivering essential programs and services to the agricultural industry.

Activity 83010 Agriculture Development

Functional Statement

The Agriculture Development unit provides land preparation services such as plowing, harrowing, banking, bulldozing, grass and brush cutting, and hay production to farmers.

Key Performance Indicators	Target	Estimate
Increase the number of acres cleared and prepared	25%	35%

Activity 83020 Horticulture

Functional Statement

The Horticulture division provides technical advice, seedlings, seeds, saplings, fruit trees and agricultural chemicals to the farming public.

Key Performance Indicators	Target	Estimate
Increase the number of planting		
materials (seeds, seedlings, trees)	25%	35%
sold to clients		

Activity 83030 Heavy Equipment Maintenance

Functional Statement

The Heavy Equipment Unit maintains automotive and heavy equipment used in the preparation of land for farmers.

Key Performance Indicators	Target	Estimate
	60%	60%
Reduce the amount of heavy equipment outsourced for service	Private /	Private /
	30%	30%
	Governme	Governm
	ntal	ental

Activity 83040 Building and Grounds Maintenance

Functional Statement

Building and Grounds Maintenance provides general maintenance to all buildings, physical plants, and grounds occupied by the Department. It maintains the Farmers' Markets in Estate La Reine, Frederiksted, and Christiansted.

Activity 83200 Abattoir Services Division

Functional Statement

The Abattoir Division protects consumers' right to wholesome meat products through slaughtering activities under the supervision of the United States Department of Agriculture (USDA) Food Safety Inspection Service (FSIS).

Key Performance Indicators	Target	Estimate
Reduce the number of USDA/FSIS violations resulting in plant closure	100%	100%

Activity 83210 Veterinary Services

Functional Statement

The Veterinary Services unit was established to safeguard the Virgin Islands from animal disease outbreaks by providing animal health care to livestock farmers at a minimum cost.

Key Performance Indicators	Target	Estimate
Increase the number of animals efficiently examined, tagged and inspected	15%	15%

Activity 83100 Forestry Water and Soil Conservation – Administration EDA

Functional Statement

The Forestry Water and Soil Conservation unit constructs and renovates terraces, earthen dams and spillways, and clears land. Additionally, this unit coordinates forest resources. The Urban and Community Forestry Assistance Project assists in managing forest reserves in conjunction with the Forest Stewardship Program.

Key Performance Indicators	Target	Estimate
Increase the number of contacts receiving forestry assistance (educational, technical, and/or financial)	30%	35%

Activity 60248034 Marketing

Functional Statement

The Marketing Division links farmers to markets by assisting in identifying market outlets, negotiating prices and helping with the grading, storing and transporting of produce.

Key Performance Indicators	Target	Estimate
Increase the quantity of locally grown produce sold to various outlets through the Marketing Program	15%	25%

Department Federal Grants: Department of Agriculture (DOA)

Department of Agriculture – Federal CFDA

Urban and Community Forestry Program (CFDA No. 10.675) plans for, establishes, manages and protects trees, forests, green spaces and related natural resources in and adjacent to cities and towns. The urban forestry program provides ecosystem services, social and economic benefits. It links these benefits to governmental, private and grassroots organizations and resources to improve the quality of life in these cities and towns.

Forest Stewardship Program (CFDA No. 10.678) promotes and enables the long-term active management of non-industrial private and other non-federal forest land to sustain the multiple values and uses that depend on such lands.

Forest Legacy Program (CFDA No. 16.676) effectively protects and conserves environmentally important forest areas threatened by conversion to non-forest uses, through conservation easements or fee simple purchase. The Forest Legacy Program (FLP) is a voluntary private land conservation partnership between the Forest Service, participating States, land trusts, private landowners, and others. The Program works with State partners and operates on a willing-seller and willing-buyer basis and is completely nonregulatory in its approach.

Department Personnel: Department of Agriculture (DOA)

POSITION TITLE	FTE	POSITION TITLE	FTE
Administration		Administration EDA	
Dir Administration & Mgmt.	1.00	Heavy Equipment Mechanic	1.00
Dir Agricultural Development	1.00	Heavy Equipment Operator II	1.0
Dir Marketing Services	1.00	Activity - Administration EDA	2.00
Asst Commissioner	1.00		
Commissioner	1.00	Abattoir	
Deputy Commissioner	1.00	Proc/Quality Control Officer	1.00
Special Assistant	2.00	Dir Abattoir	1.0
Property Manager	1.00	Industrial Engineer	1.0
Asst Property Manager	1.00	Asst Dir Abattoir	1.00
Accountant I	1.00	Sanitation Manger-STT	1.00
Administrative Officer I	1.00	Sanitation Manager-STX	1.00
Collection Agent	1.00	Butcher	6.00
Custodial Worker II	1.00	Chief Butcher	1.0
Financial Manage Supervisor	1.00	Laborer	2.00
Supervisor of Accounts	1.00	Maintenance Engineer	1.00
Activity - Administration	16.00	Activity - Abattoir	16.0
Agriculture Development		Veterinary Health	
Dir Food Production	1.00	Dir Veteran Services	1.0
Super Agricultural Develop	1.00	Maintenance Engineer I	1.0
Satellite and School Farm Cord	1.00	Office Manager	1.0
Heavy Equipment Operator II	4.00	Sup Agriculture & Pest Control	1.0
Laborer	1.00	Veterinary Technician	1.0
Activity - Agriculture Development	8.00	Activity - Veterinary Health	5.0
Horticulture		Administration	
Agricultural Technician	1.00	Laborer	2.0
Heavy Equipment Operator II	3.00	Activity - Administration	2.0
_aborer	5.00		
Activity - Horticulture	9.00		
Heavy Equipment			
Heavy Equipment Mechanic	2.00		
Activity - Heavy Equipment	2.00		
Building & Ground Maint			
Maintenance Mechanic	1.00		
Activity - Building & Ground Maint	1.00		



Public Safety

Bureau of Corrections
Virgin Islands Fire Services
Virgin Islands Police Department
Department of Planning and Natural Resources



Bureau of Corrections

Administration
Administrative Services
Institutional Facilities STT/STX
Health Services STT/STX
Program & Treatment STT/STX

Organization Type: Service, Enforcement and Social

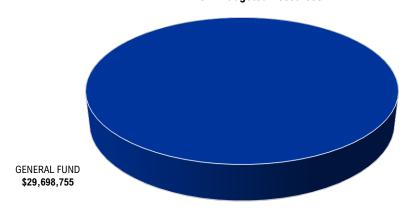
Mission Statement

The Bureau of Corrections (BOC) provides proper care and supervision of all offenders under its jurisdiction while assisting as appropriate their re-entry into society, protects the public and ensures the safety of the Bureau's personnel.

Scope and Overview

Under the supervision of the Director, the Bureau provides security, custody and rehabilitation to correctional inmates.

FY 2021 Budgeted Resources



D D 1 (0)	2019	2020	2021
By Budget Category	Actuals	Budget	Recommendation
Appropriated Funds			
Lapsing Funds			
General Fund			
Personnel Services	13,407,396	14,635,940	10,663,623
Fringe Benefits	4,007,978	6,215,918	5,016,642
Supplies	813,084	1,453,953	1,421,000
Other Services	12,551,063	15,052,926	12,547,490
Utility Services		372,016	
Capital Projects			50,000
Total - General Fund	30,779,522	37,730,753	29,698,755
Total - Lapsing Funds	30,779,522	37,730,753	29,698,755
Total Appropriated Funds	30,779,522	37,730,753	29,698,755
Non-Appropriated Funds			
Multi-Year Funds			
Federal Grants All Except Doe			
Personnel Services			
Fringe Benefits			
Supplies		370,579	
Other Services		511,949	
Utility Services			
Total - Federal Grants All Except Doe	-	882,528	
Total - Multi-Year Funds	-	882,528	
Total Non-Appropriated Funds	-	882,528	
Budget Category Total	30,779,522	38,613,281	29,698,755

Department Activities: Bureau of Corrections (BOC)

Activity 15000 Administration

Functional Statement

The Administration administers the policies, rules and regulations of the Bureau and obtains the necessary personnel, equipment, training, and other resources necessary that promotes efficient operations.

Activity 15100 Administrative Services

Functional Statement

The Administrative Services provides administrative support of human resources, payroll, property and fiscal function to the overall operations.

Activity 15200 Institutional Facilities

Functional Statement

The Institutional Facilities protects society by providing a controlled, secure, safe, humane, productive and rehabilitative environment for those inmates and detainees assigned to our custody.

Key Performance Indicators	Target	Estimate
Percent reduction in the number of inmate assaults	3	4
Percent reduction in the number of attempted escapes	0	0
Percent reduction in the number of institutional rules violations	35	40

Activity 15210 Health Services

Functional Statement

The Health Services provides limited medical, dental and mental health services to inmates and detainees assigned to our custody.

Key Performance Indicators	Target	Estimate
Percent increase in medical contact rate	200	240
Percent increase in dental contact rate	150	20
Percent increase in mental health contact rate	50	80

Activity 15220 Program and Treatment

Functional Statement

The Program and Treatment oversees rehabilitative programs that enhance the successful re-entry into society.

Key Performance Indicators	Target	Estimate
Percent increase of offenders completing academic program	25	9
Percent increase of offenders completing vocational program	20	0
Percent increase of offenders completing life skills program	50	30

Department Personnel: Bureau of Corrections (BOC)

POSITION TITLE Administration	FTE	POSIT Healt
	4.00	
Administrative Assistant	1.00	Case Denta
Administrative Specialist Assistant Dir of Adm /Compliance Ser	1.00 1.00	Dentis
•		
Dir Bureau of Corrections	1.00 1.00	Foren Qualif
Disaster Recovery Specialist	1.00	Certifi
Chief Inspector Chief of Staff	1.00	
Correction Class Officer	1.00	Emerç Head
Investigator	1.00	Soc V
Public Information Officer	1.00	Licens
Quality Assurance Manager	1.00	Menta
Human Resource Manager	1.00	Menta
Executive Asst to the Director	1.00	Regis
Assistant Director BOC	1.00	Medic
Activity - Administration	13.00	Activi
Activity - Administration	13.00	ACTIVI
Administrative Services		Progr
Administrative Officer I	2.00	Case
Fiscal and Budget Manager	1.00	Corre
MIS Administrator	1.00	Corre
Personnel Assistant II	1.00	Librar
Property & Procure Officer I	1.00	Projec
Systems Analyst I	1.00	Recor
Systems Programmer	1.00	Corre
Programs & Grants Manager	1.00	Activi
Activity - Administrative Services	9.00	
Institutional Facilities		
Administrative Specialist	1.00	
Prison Chaplin	2.00	
Administrative Specialist	3.00	
Prison Compliance Officer	1.00	
Training Administrator	1.00	
Chief Correction Officer	3.00	
Construction Superintendent	1.00	
Correction Lieutenant	1.00	
Correction Lieutenant	3.00	
Correction Officer	98.00	
Correction Sergeant	8.00	
Facilities Manager	1.00	
Financial Specialist	1.00	
General Maintenance Worker I	1.00	
Laundry Manager	1.00	
Maintenance Engineer II	1.00	
Supervisor General Maintenance	3.00	
Training Coord	1.00	
Legal Counsel	1.00	
Asst Terr Maintenance Admin	1.00	
Locksmith	1.00	
PREA Coordinator		
Activity - Institutional Facilities	1.00 135.00	
	. 30.00	
	Tatala Duwaan a	f Camaatiana 10

POSITION TITLE	FTE
Health Service	
Case Management Planner	1.00
Dental Asst II	1.00
Dentist (P/T)	1.00
Forensic Psychiatrist	1.00
Qualified Mental Health Pro	1.00
Certified Nursing Assistant	1.00
Emergency Room Physician	1.00
Head Nurse	2.00
Soc Worker/Ment HIth Corr Coun	1.00
Licensed Practical Nurse	2.00
Mental Health Coordinator	2.00
Mental Health Counselor	2.00
Registered Nurse	6.00
Medical Director	1.00
ctivity - Health Service	22.00
Program & Treatment	
Case Management Planner	1.00
Correction Class Officer	3.00
Correction Class Supervisor	1.00
ibrarian II	1.00
Project Coord	1.00
Record Clerk	1.00
Correctional Instructor	1.00
Activity - Program & Treatment	9.00

Totals - Bureau of Corrections 188.00

Virgin Islands Fire Service



Fire Service STT/STJ/STX
Administration
Arson Prevention
Emergency Medical Service

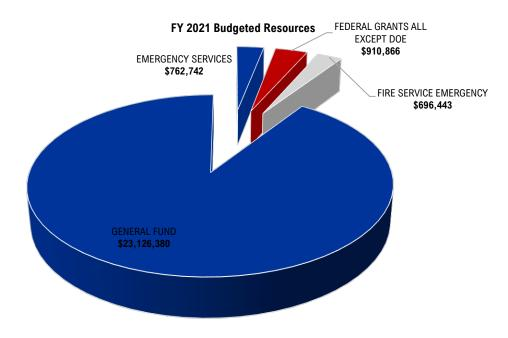
Organization Types: Service, Administrative and Regulatory

Mission Statement

The Virgin Islands Fire Service provided the highest level of service and protection to the people of the Virgin Islands, through public education, rapid response, inspection and the elimination of fire hazards.

Scope and Overview

Established under the Office of the Governor by Act 4206, the Virgin Islands Fire Service (VIFS) safeguard life and Property of the residents through the operational efficiency of three key areas: Emergency Operation (Suppression), Arson Investigation and Prevention (Prevention), And Administration.



By Budget Category	2018 Actuals	2019 Budget	2020 Recommendation
Appropriated Funds	Hotaalo	Daagot	rtooonmondation
Lapsing Funds			
General Fund			
Personnel Services	15,595,562	15,359,471	15,518,006
Fringe Benefits	5,918,519	7,536,312	7,086,208
Supplies	69,633	465,569	522,166
Other Services	-	-	
Utility Services	04 500 744	00 004 050	00 400 000
Total - General Fund	21,583,714	23,361,352	23,126,380
Total - Lapsing Funds	21,583,714	23,361,352	23,126,380
Total Appropriated Funds	21,583,714	23,361,352	23,126,380
Non-Appropriated Funds			
Lapsing Funds			
Emergency Services			
Supplies	153,361	152,362	187,640
Other Services	189,548	108,175	281,459
Capital Projects	260,273	32,000	293,643
Total - Emergency Services	603,182	292,537	762,742
Fire Service Emergency	330,977	350,521	173,018
Supplies	192,699	121,249	229,791
Other Services	-	55,000	293,634
Total - Fire Service Emergency	523,676	526,770	696,443
Total - Lapsing Funds	1,126,858	819,307	1,459,185
Multi-Year Funds			
Federal Grants All Except Doe			
Personnel Services	353,687		544,500
Fringe Benefits	127,590		366,366
Supplies	80,000	80,888	
Other Services	43,104	45,000	
Capital Projects			
Total - Federal Grants All Except Doe	604,381	125,888	910,866
Total - Multi-Year Funds	604,381	125,888	910,866
Total Non-Appropriated Funds	1,731,239	945,195	2,370,051
Budget Category Total	23,314,953	24,306,547	25,496,431

Department Activities: Virgin Islands Fire Service (VIFS)

Activity 24000 Fire Service: STT/STJ/STX

Functional Statement

Fire Service provides emergency response and life safety education programs that help minimize property from fires and other emergencies. The suppression Unit is charged with responding to fire emergencies, basic medical emergencies, extrication, rescue and hazardous situations (provided by the Hazmat Team).

Key Performance Indicators	Target	Estimate
Percentage of medical emergencies responded to in less than 8 minutes	50%	50%
Increase the number of EMTs on shift	3	2
To train current force to become EMR/EMT-B	50%	50%

Activity 24010 Administration

Functional Statement

Administration oversees the agency's financial

Key Performance Indicators	Target	Estimate
Process timely vendor payments	21 days	21 days

resource support services. In efforts to be fiscally proactive responsible, it explores revenue –enhancing, opportunities, such as grant applications, and examines all departmental operations to ensure cost-efficiencies.

Activity 24020 Arson Prevention

Functional Statement

Arson Prevention conducts fire safety inspections and arson investigations and provides public education and training on fire prevention throughout the communities.

Key Performance Indicators	Target	Estimate
Increase the number of community education activities	75	65
To increase the number of businesses inspected and in compliance with the fire code annually	50%	40%

Activity Emergency Medical Services

Functional Statement

The Emergency Medical Services Division plays a vital role in the Emergency first responder network as it manages the ambulance system, sets standards for the delivery of emergency medical services

Key Performance Indicator	Baseline
Maintain/reduce standard Territorial requirements for Trauma on scene	15 mins
Maintain/reduce standard Territorial requirements for Medical on scene	25 mins

territory wide, provides timely and appropriate treatment, care and transport to the next point of care and conducts trainings for all first responders in both the public and private sectors.

Department Federal Grants: Virgin Islands Fire Service (VIFS)

Virgin Islands Fire Service – Federal CFDA

Staffing for Adequate Fire and Response (SAFER) (CFDA No. 97.083) The goal of the SAFER Grant Program is to assist local fire departments with staffing and deployment capabilities in order to respond to emergencies and assure that communities have adequate protection from fire and fire-related hazards. The Virgin Islands Fire Service is projected to receive **\$910,866.00** for FY 2021.

Department Personnel: Virgin Islands Fire Service (VIFS)

POSITION TITLE	FTE	POSITION TITLE	FTE
Fire Services		Arson Prevention Unit	
Fire Captain	8.00	Deputy Fire Inspector I	1.00
Fire Corporal	31.00	Deputy Fire Inspector II	4.00
Fire Lieutenant	12.00	Deputy Fire Inspector III	4.00
Fire Sergeant	8.00	Fire Lieutenant	1.00
Firefighter	176.00	Fire Marshall	2.00
Activity - Fire Services	235.00	Activity - Arson Prevention Unit	12.00
Fire Services Administration			
Administrative Coordinator	1.00		
Administrative Officer I	1.00		
Administrative Officer II	1.00		
Asst Director	1.00		
Assistant Director of Ems	1.00		
Chief Financial Officer	1.00		
Deputy Chief of St. John	1.00		
Deputy Fire Chief	2.00		
Director	1.00		
Payroll Audit Analyst	2.00		
Receptionist/Collector	2.00		
Fire Chief	2.00		
Human Resources Generalist	1.00		
Human Resource Director	1.00		
Executive Asst to the Director	1.00		
Emergency Vehicle Technician	2.00		
Main Emergency Tech Helper	2.00		
Activity - Fire Services Administration	23.00		

Virgin Islands Police Department



Management
Intelligence Bureau
Division of Police Operations STX/STT/STJ
Special Operations Bureau STX/STT/STJ
School Security STX/STT/STJ
Administrative Services
Communications
Management Information System Bureau
Highway Safety Administration
Training
Motor Pool STX/STT/STJ

Organization Type: Service, Regulatory/Enforcement and Social

Mission Statement

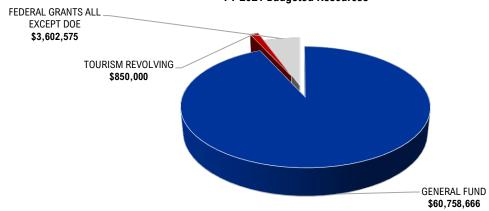
To protect the life and property of all citizens of the Virgin Islands and to ensure a safe and secure environment.

Scope and Overview

As the Virgin Islands Police Department (VIPD) was established in accordance with Title 3, Chapter 15, of the Virgin Islands Code. The Department is primarily charged with the enforcement of laws. Pursuant to Executive Order No. 312-1989, the Department is now organized into seven (7) divisions which are: Office of the Commissioner, Division of Police Operations – St. Thomas/Water Island, Division of Administration Support and Logistics, Division of Police Operations – St. Croix, Division of Highway Safety, Division of Training and Division of Police Operations – St. John.

The Department's primary emphasis is the provision of basic police services, specifically to maintain and increase police control, rapid response to incidents, calls for service, effective investigation, and solution of criminal acts and timely apprehension of criminal perpetrators.

FY 2021 Budgeted Resources



		, , ,	
By Budget Category	2019 Actuals	2020 Budget	2021 Recommendation
Appropriated Funds	Actuals	Duuget	Recommendation
Lapsing Funds			
General Fund			
Personnel Services	F2 042 284	27 641 042	26 622 620
	52,043,384	37,641,843	36,623,638
Fringe Benefits	13,140,329	14,904,987	13,647,101
Supplies Other Services	3,264,547	4,531,074	3,908,664
Other Services	4,764,732	8,111,719	6,448,461
Utility Services	157.711	104 200	120.000
Capital Projects	157,711	104,390	130,802
Total - General Fund	73,370,703	65,294,013	60,758,666
Total - Lapsing Funds	73,370,703	65,294,013	60,758,666
Multi-Year Funds			
Tourism Ad Revolving			
Personnel Services	3,251	(1,797,233)	557,172
Fringe Benefits	910	(823,874)	42,624
Supplies	4,665	722,672	203,204
Other Services	37,600	214,780	47,000
Capital Projects	637,481	380,040	, <u>-</u>
Total - Tourism Ad Revolving	683,907	(1,303,617)	850,000
Total - Multi-Year Funds	683,907	(1,303,617)	850,000
Total Appropriated Funds	74,054,610	63,990,396	61,608,666
Non -Appropriated Funds			
Lapsing Funds			
Vi Police Training Academy			
Capital Projects	50,000	138,396	
Total - Vi Police Training Academy	50,000	138,396	_
Total - VII once Training Adducing	30,000	100,000	
Total - Lapsing Funds	50,000	138,396	-
Multi-Year Funds			
Federal Grants All Except Doe			
Personnel Services	1,208,679	1,164,477	798,158
Fringe Benefits	334,279	403,284	388,105
Supplies	460,091	110,614	63,627
Other Services	343,512	1,459,479	1,653,764
Indirect Cost	74,391	306,724	388,438
Capital Projects	31,984	1,120,565	310,483
Total - Federal Grants All Except Doe	2,452,937	4,565,143	3,602,575
. от	The state of the s		
Total - Multi-Year Funds	2,452,937	4,565,143	3,602,575

Budget Category Total	76,557,547	68,693,937	65,211,241
Department Activities: Virgin Islands Police Department (VIPD)))

Activity 50000 Management

Functional Statement

Office of the Police Commissioner ensures the proper administration of the department and obtains the necessary personnel, equipment, training, funding, and other resources for police operations.

Activity 50010 Intelligence Bureau

Functional Statement

Intelligence Bureau collects, processes and disseminates intelligence data; investigates major crimes to include white collar crime, organized crime, terrorism, subversive activity and all other cases as assigned by the Police Commissioner.

Key Performance Indicator	Baseline
To perform timely and effective investigations	364

Activity 50100/50110 Division of Police Operation STX/STT/STJ

Functional Statement

The Division of Police Operations ensures the protection of life and property; prevents and deters crime; prevents and diminishes the fear of crime; defends public peace and tranquility; and aggressively pursues and apprehends those who violate the law.

Key Performance Indicator	Baseline
To perform safety and crime prevention initiatives annually	50-80

Activity 50250/50300 Special Operations Bureau STX/STT/STJ Functional Statement

The Special Operations Bureau is responsible for patrolling, surveillance,

١	Key Performance Indicator	Baseline	
	To perform special drug and	60	
	weapons interdictions annually	00	

and interdiction operations to include those focused on the fight against drug trafficking and weapons smuggling in the Territory.

Activity 50120 School Security STX/STT

Functional Statement

The School Security Bureau secures and protects schools by providing crime prevention activities for the Territory's youth.

Key Performance Indicator	Baseline
To perform community outreach	20
initiatives with the schools	20

Activity 50200 Administrative Services

Functional Statement

Administrative Services maintains personnel, fiscal and property records, and payroll. It provides administrative services and logistical support to the overall operations.

Activity 50210 Communications

Functional Statement

Communications operates the equipment necessary to communicate with headquarters, zones, officers, and units.

Activity 50220 Management Information Systems Bureau

Functional Statement

Management Information Systems Bureau provides a variety of information technology services to assist in the ongoing war against crime and violence.

Activity 50320 Highway Safety Administration

Functional Statement

Highway Safety Administration administers the Highway Safety Program for compliance with federal requirements necessary to qualify for Federal Highway Safety funds.

Activity 50330 Highway Safety Res/Stat

Functional Statement

Highway Safety Res/Stat reduces fatalities, injuries and economic losses resulting from motor vehicle crashes through the administration of the Virgin Islands Highway Safety Plan

Activity 50400 Training

Functional Statement

Training Unit develops and conducts programs consistent with modern methods and practices to increase the efficiency and productivity of both sworn and civilian personnel. It also assists with training personnel of other enforcement agencies.

Activity 50500 Motor Pool STX/STT/STJ

Functional Statement

Motor Pool maintains and stores all vehicles.

Department Federal Grants: Virgin Islands Police Department (VIPD)

Virgin Islands Police Department – Federal CFDA

The Public Safety Partnership and Community Policing Grants (CFDA No. 16.710) advance the practice of community policing as an effective strategy in communities' efforts to improve public safety

The Motor Carrier Safety Assistance (CFDA No. 20.218) is a formula grant program that provides financial assistance to States to reduce the number and severity of accidents and hazardous materials incidents involving commercial motor vehicles (CMV).

Motor Carrier Safety Assistance High Priority Activities Grants and Cooperative Agreements' (CFDA No. 20.237) objectives are to support, enrich, and augment Commercial Motor Vehicle (CMV) safety programs through partnerships with States, local governments, federally recognized Indian tribes, other political jurisdictions, and other persons to carry out high priority activities and projects.

State and Community Highway Safety (CFDA No. 20.600) provides a coordinated national highway safety program to reduce traffic crashes, deaths, injuries, and property damage.

Department Personnel: Virgin Islands Police Department (VIPD)

POSITION TITLE	FTE
Management	
Administrative Aide	1.00
Administrative Alde Administrative Specialist	1.00
Admin Service Coordinator	1.00
Police Psychologist	1.00
Executive Director	1.00
Lead Investigator	1.00
Dignitary Security Officer	6.00
Curriculum Program Coordinator	1.00
Dir Executive Security	1.00
Asst Commissioner	1.00
Compliance Specialist	1.00
Uniform Security Supervisor	2.00
Chief Of Staff	1.00
Chief Financial Officer	1.00
Deputy Commissioner	2.00
Executive Assistant	2.00
Lead Dignitary Security Office	4.00
Public Information Officer Victims Witness Advocate	1.00
	1.00
Secretary Account Monitor Special Proj/Facilities Coordinator	1.00 1.00
Attorney	1.00
Compliance Coordinator	1.00
Executive Security Officer	6.00
Chief Strategy Officer	1.00
Dist Supvr Dignitary Security Off	2.00
Police Officer	7.61
Activity - Management	50.61
Intelligence Bureau	
Non-Union Admin Staff	1.00
Police Officer Aide	1.00
EIP Research Analyst	1.00
Data Entry Operator I	2.00
Internal Affairs Agent I	1.00
Internal Affairs Agent II	1.00
Background Investigator	1.00
Activity - Intelligence Bureau	8.00
Communications	
Record Clerk Iii (D.P.S.)	1.00
Activity - Communications	1.00
Highway Safety Administration	
Director of Highway Safety	0.20
Activity - Highway Safety Administration	0.20
Training	
Administrative Officer I	1.00
Activity - Training	1.00

POSITION TITLE	FTE
D. U. O OTT/OT:	
Police Operations STT/STJ NSF	0.00
Deputy Chief Of Police	2.00
Chief of Police Administrative Officer I	1.00
Police Recruit	1.00 13.00
Crime Scene Technician	3.00
NCIC Data Entry Operator	4.00
Police Captain	3.00
Police Corporal	1.00
Police Crime Analyst	2.00
Police Lieutenant	18.00
Police Officer	96.08
Police Sergeant	29.00
School Crossing Guard	18.00
Supervisor Crossing	1.00
Victims Witness Advocate	1.00
Police Detective	2.00
Auxiliary Officer	6.00
Activity - Police Ops. STT/STJ NSF	201.08
Police OPR STX	
Deputy Chief Of Police	1.00
Chief of Police	1.00
Administrative Officer III	1.00
Administrative Secretary I	1.00
Crime Scene Technician	3.00
NCIC Data Entry Operator	4.00
Police Auxiliary	2.00
Police Captain	6.00
Police Crime Analyst Police Corporal	1.00 2.00
Police Evidence Custodian	1.00
Police Lieutenant	8.00
Police Officer	93.31
Police Sergeant	32.00
School Crossing Guard	10.00
Super School Crossing Guard	1.00
Police Recruit	11.00
Police Detective	1.00
Firearms Cert Clerk (DPS)	1.00
Firearms Examiner	1.00
Activity - Police OPR STX	181.31
Management Info Sys	
Director Of Information System	1.00
Systems Analyst I	1.00
System Analyst II	1.00
Activity - Management Info Sys	3.00
PD Motor Pool Division	
Administrative Secretary I	1.00
Auto Mechanic	1.00
Automotive Tech	1.00
Police Fleet Manager	1.00
Automobile Body Repairman	1.00
Certified Automotive Tech	2.00
Clerk III	1.00
Activity - PD Motor Pool Division	8.00

POSITION TITLE	FTE
School Security Police Officer Activity - School Security	10.00 10.00
Special Operations Police Officer Activity - Special Operations	2.00 2.00
Support Service Dir Human Resources Accountant II Administrative Officer III Administrative Officer III Facility Maintenance Supervisor Facility Maintenance Tech Chief OG Records Mgmt DPS Clerk Typist III Custodial Worker Data Entry Operator I Data Entry Operator II Human Resource Generalist Human Resource Assistant Labor Relations Specialist NCIC Data Entry Operator Office Manager Payroll Audit Clerk Iii Personnel Administrative Asst Police Performance Auditor Firearms Clerk (DPS) Grants Program Assistant Facility Engineer Human Resources Coordinator Terr Payroll/Audit Director HR Assistant Records Specialist VIOHS Traffic Analyst Chief Planner VIOHS Computer Support Specialist Compliance Officer Director of Highway Safety Fiscal Officer Alcohol Safety Coordinator Coordinator Motor Carriers Activity - Support Service	1.00 1.00 1.00 1.00 1.00 1.00 1.00 1.00
Highway Safety Res/Stat Assistant Director P & R Dir Planning & Research Activity - Highway Safety Res/Stat	1.00 1.00 2.00

TOTALS - VI POLICE DEPARTMENT 524.00

Law Enforcement Planning Commission

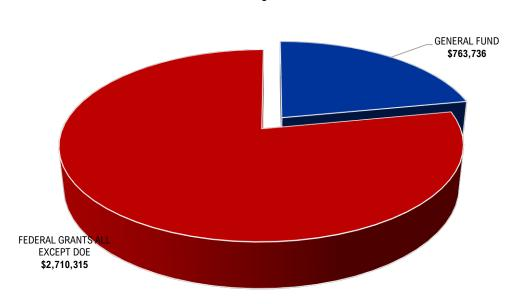


Organizational Type: Regulatory

Scope and Overview

The Virgin Islands Law Enforcement Planning Commission (LEPC) was established as an agency of the Government of the United States Virgin Islands, within the Virgin Islands Police Department for budgetary purposes only and subject to the jurisdiction of the Governor. LEPC adheres to the provisions of the Omnibus Crime Control and Safe Streets Act of 1968, the Juvenile Justice and Delinquency Prevention Act of 1974 and all acts amendatory and supplementary.

LEPC confronts criminal and delinquent activities before they escalate. The head of the agency advises and assists the Governor in developing policies and programs for improving the coordination, administration, and effectiveness of the Criminal Justice System in the Virgin Islands. LEPC accomplishes its objectives by working in conjunction with Government agencies, non-profit organizations, and faith-based entities.



FY 2021 Budgeted Resources

Dr. Bridget Category	2019	2020	2021
By Budget Category	Actuals	Budget	Recommendation
Appropriated Funds			
Lapsing Funds			
General Fund			
Personnel Services	383,291	489,257	434,666
Fringe Benefits	142,357	219,132	188,907
Supplies	17,340	12,194	14,329
Other Services	87,772	95,076	125,834
Utility Services	18,028	18,366	
Total - General Fund	648,788	834,026	763,736
Total - Lapsing Funds	648,788	834,026	763,736
Total Appropriated Funds	648,788	834,026	763,736
Non-Appropriated Funds			
Multi-Year Funds			
Federal Grants All Except Doe			
Personnel Services	309,749	316,440	50,000
Fringe Benefits	110,468	135,868	28,094
Supplies	104,916	-	75,334
Other Services	1,519,727	2,025,609	2,556,887
Capital Projects	83,505	-	
Total - Federal Grants All Except Doe	2,128,366	2,477,917	2,710,315
Total - Multi-Year Funds	2,128,366	2,477,917	2,710,315
Total Non-Appropriated Funds	2,128,366	2,477,917	2,710,315
Budget Category Total	2,777,154	3,311,943	3,474,051

Department Activities: Law Enforcement Planning Commission (LEPC)

Activity 52100 Administration

Functional Statement

The Administration Services Unit maintains personnel, fiscal, payroll, and property records. The Unit also provides administrative services and logistical support to the overall operation of the agency.

Activity 52110 Management Information Systems

Functional Statement

The Management Information Systems Unit provides a variety of information technology services to assist in the ongoing war against crime and violence in the territory.

Activity 52120 Victim/Witness

Functional Statement

The Victim/Witness Unit coordinates and enhances victim service and criminal justice providers by providing the necessary training in sexual

Key Performance Indicators	Baseline
Increase efficiency or productivity in the financial process (reimbursements, invoices, requisitions)	20%
Percent compliance with application and reporting processes	85%
Percent of the retention of sub-grantees applying/re-applying based upon receiving requested information or obtaining resolution of reporting issues	95%
Percent improvement of issues per grant project, determining challenges, and improving the process of reducing friction during new grant awards	22%
Percent reduction of grant awards significantly impacting crime (juvenile delinquency; domestic violence; property crimes; illegal firearm possession)	6%

assault, domestic violence, and other violent crimes.

Department Federal Grants: Law Enforcement Planning Commission (LEPC)

Law Enforcement Planning Commission (LEPC) – Federal CFDA

Residential Substance Abuse Treatment for State Prisoners (RSAT) (CFDA No. 16.593) helps states and local governments to develop and implement substance abuse treatment programs in correctional and detention facilities and create and maintain community-based aftercare services for offenders.

Violence Against Women Formula Grant (CFDA No. 16.588) assist states, Indian tribal governments, local government, tribal courts, and state and local courts with strengthening law enforcement and prosecution strategies. The strategies combat violent crimes against women, develop victim services and encourage victim-centered law enforcement.

Edward Byrne Memorial Justice Assistance Grant Program (JAG) (CFDA No. 16.738) supports all components of the criminal justice system from multi-jurisdictional drug and gang task forces to crime prevention and domestic violence programs, courts, corrections, treatment, and justice information sharing initiatives. JAG funded projects may address crime through the provision of services directly to individuals and communities and improving the effectiveness and efficiency of criminal justice systems, processes, and procedures.

Crime Victims Assistance (CFDA No. 16.575) provides an annual grant from the Crime Victims Fund to each State and eligible territory for the financial support of services to crime victims.

Prison Rape Elimination Act (PREA) (CFDA No. 16.735) program provides funding to states, local governments, and federally recognized Indian tribes for demonstration projects within confinement settings, including adult prisons and jails, juvenile facilities, community corrections facilities, law enforcement lockups and other temporary holding facilities, and tribal detention facilities. The program assists correctional with comprehensive prevention, identification, and response mechanisms that reduce the incidence of sexual abuse in confinement facilities; promote a culture of "zero tolerance" toward sexual abuse; and support facilities' efforts to achieve compliance with the PREA standards.

Juvenile Justice & Delinquency Prevention (CFDA No. 16.540) Provides (1) grants to states to assist them in planning, establishing, operating, coordinating, and evaluating projects for the development of more effective juvenile delinquency prevention (i.e., education, training, research, prevention, diversion, treatment, and rehabilitation); (2) support technical assistance grants to facilitate state compliance with the core requirements under the JJDP Act (42 USC 5633(a)(11), (12), (13),and (22); (3) support training and technical assistance to benefit the formula grant program; and (4) support research, evaluation, and statistics activities designed to benefit the formula grant program. For FY 2019, the program anticipates receiving \$118,666 in federal awards.

Department Personnel: Law Enforcement Planning Commission (LEPC)

POSITION TITLE	FTE
Administration	
Director	1.00
Federal Programs Coordinator	1.00
Grants Manager	3.00
Executive Asst To the Director	1.00
Director Financial Mgmt. Services	1.00
Financial Specialist	1.00

Activity - Administration

8.00

Department of Planning and Natural Resources



Business and Administration Services
Permits Administration STT/STJ/STX & Permits
Inspection
Comprehensive and Coastal Zone Planning
Museums
Division of Fish and Wildlife
Virgin Islands Cultural Heritage Institute

Enforcement

Coastal Zone Management

Division of Archaeology and Historic Preservation
Libraries and Administration & LSCA/LSTA
Environmental Protection

Organization Type: Regulatory

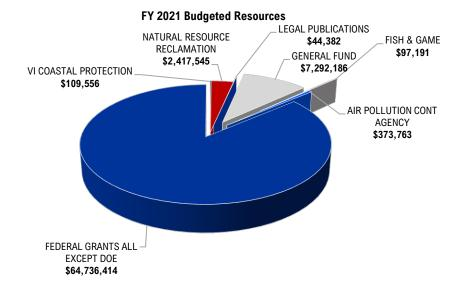
Mission Statement

To protect, maintain, and manage the natural and cultural resources of the Virgin Islands through proper coordination of economic and structural development with local, federal, and non-governmental organizations, for the benefit of present and future generations that they live safer, fuller lives in harmony with their environment and cultural heritage.

Scope and Overview

The Department of Planning and Natural Resources (DPNR), established by Act No. 5265, enforces all laws pertaining to the preservation of fish and wildlife, trees and vegetation, and water resources, including the protection of safe drinking water, air, water pollution, oil pollution, flood control, sewers and sewage disposal. The department monitors compliance for mineral and other natural resources and preserves archaeological, architectural, cultural, and historical resources. It requires adherence to laws pertaining to growth and development in the coastal zone, coastal lands, and offshore islands and cays. It oversees the compliance of boat registration; mooring and anchoring of vessels within the territorial waters; land survey and land subdivision; development and building permits and code enforcement; earth change permits in the first and second tiers; and zoning administration.

The department formulates long-range comprehensive and functional development plans for the human, economic and physical resources of the Territory. It promotes and coordinates library information services and museums on a territory-wide basis and preserves the archives in conjunction with the Archive Council.



	2019	2020	2021
By Budget Category	Actuals	Budget	Recommendation
Appropriated Funds			
Lapsing Funds			
General Fund			
Personnel Services	3,077,502	4,143,930	3,421,576
Fringe Benefits	1,325,077	1,803,200	1,692,963
Supplies	183,473	314,872	145,541
Other Services	642,499	3,018,971	2,032,106
Utility Services	5 12, 105	2,500	_,002,.00
Capital Projects	24.077	569.520	_
Total - General Fund	5,252,628	9,852,993	7,292,186
Total - Lapsing Funds	5,252,628	9,852,993	7,292,186
Total - Lapsing Funus	3,232,020	9,032,993	7,232,100
Total Appropriated Funds	5,252,628	9,852,993	7,292,186
Non-Appropriated Funds			
Lapsing Funds			
Fish and Game			
Personnel Services	71,779	-	64,375
Fringe Benefits	32,373	-	32,816
Total - Fish and Game	104,152	-	97,191
Natural Resource Reclamation			
Personnel Services	1,207,729	1.949.519	1,667,938
Fringe Benefits	464,271	921,459	728,561
Supplies	68,135	323,647	21,046
Other Services	453,606	1,443,684	· -
Utility Services	49,037	294,231	-
Capital Projects	26,816	· -	-
Total - Natural Resource Reclamation	2,269,594	4,932,540	2,417,545
Air Pollution Cont Agency			
Personnel Services	127,345	239,635	263,030
Fringe Benefits	49,813	103,185	110,733
Supplies	13,057	5,042	· -
Other Services	19,577	27,926	-
Total - Air Pollution Cont Agency	209,792	375,788	373,763
Indirect Cost			
Personnel Services	46,474	30,000	
Fringe Benefits	10,178	2,295	
Supplies	187	7,141	20,000
Other Services	28,900	17,303	15,000
Utility Services			
Capital Projects	28,000		
Total - Indirect Cost	113,739	56,739	35,000
VI Coastal Protection			

19,433,779	27,087,685	64,408,41
14,181,151	17,234,692	57,116,225
14,181,151	17,234,692	57,116,225
11,328,161	11,762,694	54,038,788
198,355	129,000	127,739
1,108,247		210,25
45,514	84,000	91,00
5,793,045	7,905,212	46,441,28
337,422	261,510	460,88
1,153,900	1,038,574	2,145,96
2,691,679	2,344,398	4,561,66
2,852,990	5,471,998	3,077,43
9,823	-	44,38
1,877	-	,
7.946	-	44,38
_	_	
145,890	106,931	109,55
38,029	7,778	
15,677	ŕ	,
22,023	28,565	33,87
	38,029 145,890 7,946 1,877 9,823 2,852,990 2,691,679 1,153,900 337,422 5,793,045 45,514 1,108,247 198,355 11,328,161 14,181,151 14,181,151	15,677 38,029 7,778 145,890 106,931

Department Activities: Department of Planning and Natural Resources (DPNR)

Activity 80051/80053/80054/80110/80120/ Business and Administrative Services

Functional Statement

Business and Administrative Services administers financial matters pertaining to budgeting, personnel, payroll, revenue collection, and relating to the General, federal, and other special funds.

Activity 80130 Enforcement

Functional Statement

Enforcement serves as obligatory arm of the Department. Its primary function is to enforce all environmental, boating safety and permitting laws of the United States Virgin Islands and to protect, conserve and preserve the natural resources of the Territory. Its secondary functions are to support: the

Key Performance Indicators	Target	Estimate
Numbering of vessel Registration per fiscal year	4,500	4,500
Number of at Safety inspection per fiscal year	2,000	1,500
Number of at Sea Patrol hours per fiscal year	1,500	1,500
Number of dockside fisheries inspection per fiscal year	1,400	1,400

philosophy of "zero tolerance" to illegal drugs by assisting when called upon by federal and local enforcement agencies to participate in joint initiatives aimed at eradicating illegal drugs within the USVI borders; enforcement of Homeland Security duties through land and marine patrols focused at preventing terrorist attacks aimed at crippling the Territory's economy; and finally, enforcement of federal fisheries laws as stipulated in the "Joint Enforcement Agreement".

Activity 80200/80210/80220 Permits Administration STT/STJ/STX and Permits Inspection Functional Statement

The Division of Permits Inspection Unit reviews and issues various types of permits: building, plumbing, electrical, demolition, mechanical and occupancy for the construction of new or existing residential, commercial or any other type of structure that will be occupied or used by an individual, family or group. It also inspects all construction activity throughout the Territory to ensure minimum local and national building code compliance.

Key Performance Indicators	Target	Estimate
Percentage of construction inspection conducted that meet code compliance per fiscal year	90%	90%
Turnaround days to review and issue a building permit for construction	10 days	10 days
Turnaround days to review and issue an electrical/plumbing permit for construction	5 days	5 days

Activity 80400 Coastal Zone Management Functional Statement

The Coastal Zone Management (CZM) Program, pursuant to Act No. 4248, protects, maintains, preserves the quality of the environment in the coastal zone (including the trust lands and other submerged and filled lands of the Virgin Islands), and the natural and manmade resources therein; and promote economic development and growth in the coastal zone.

Key Performance Indicators	Target	Estimate
Number of permits reviewed and approved within statutory timeframe per fiscal year	38	45
Number of field inspections performed and monitored for compliance per fiscal year	46	50
Number of outreach activities per fiscal year	24	30
Percentage of violation resolved per fiscal year	90%	90%
Percentage of delinquent lease accounts that are brought into compliance per fiscal year	41%	41%

Activity 80410 Comprehensive and Coastal Zone Planning Functional Statement

Comprehensive and Coastal Zone Planning (CCZP) formulates long-range plans and policies, including the development of a comprehensive plan to properly guide and manage physical, economic, and social growth and development trends in the territory. It administers the zoning map amendment, subdivision, planned area development and group dwelling processes for effectiveness and appropriateness. It serves as a resources center for government agencies and the public and coordinates territorial planning activities and capital projects between the public and private sector.

Key Performance Indicators	Target	Estimate
Turnaround days to process zoning certification/compliance applications	3	3
Turnaround days to review land development application for completeness	3	3
Turnaround days to process land development applications	30	30
Turnaround days to complete zoning reports with recommendations	30	30

Activity 80500 Libraries and Administration Functional Statement

Libraries and Administration is charged with providing invaluable services, offering efficient information and other resources to the residence and visitors of the United States Virgin Islands (USVI). It supports the development of an informed citizenry with access to the unique

Key Performance Indicators	Target	Estimate
Number of available print reading material and online database per fiscal year	10,000	10,000
Number of available relevance resources to all, including persons with disabilities per fiscal year	100	200
Number of patrons' visitation and library card applicants per fiscal year	500	600
Number of outreach activities per fiscal year	200	10

historical and cultural records of the USVI. It serves as a despository, and as a catalyst to the world of ideas and information and providing support to all residents and visitors of the its territory in their pursuit of learning.

Activity 80520 Museums

Functional Statement

Fort Christian and Fort Frederik Museums National Historic Landmark are under the auspices of the department. Both are Danish fortresses and are located in the historic towns. The museums seek to interpret the history, arts, and material culture of the United States Virgin Islands through exhibitions, displays, lectures, and workshops, that are relevant, informative, and available to its residence and visitors.

Key Performance Indicators	Target	Estimate
Number of visitors' attendance per fiscal year	3,000	3500
Number of cultural and historical presentations per fiscal year	2	2
Number of Installed signage	5	2

Activity 80540 Archives

Functional Statement

The Archives is tasked with being the custodian of the invaluable territorial archival materials and special collections, which is located at all facilities. These invaluable resources are preserved and secured in a conducive environment, available for usage by its residence, especially the children, and visitors.

Key Performance Indicators	Target	Estimate
Number of archival materials made available to the community per fiscal year	250	300
Number of cultural and historical presentations and lectures per fiscal year	2	2

Activity 80600/80610/80650 Division of Fish and Wildlife

Functional Statement

The Division of Fish and Wildlife (DFW) is charged with monitoring, assessing, and implementing activities to enhance and preserve fish and wildlife resources of the Virgin Islands. The Bureau of Environmental Education provides access and knowledge to the public, the Bureau of Fisheries aids recreational and commercial fishers, and the Bureau of Wildlife coordinates wildlife issues and populations. The DFW is a reliable source of information on how to preserve, protect, restore, and manage the natural and ecological environments of fish and wildlife.

A. Bureau of Fisheries

Key Performance Indicators	Target	Estimate		
Fisheries- dependent data outreach per fiscal year	1,200	1,200		
Fisheries- independent data collection per fiscal year	60	60		
Number of dollars spent on providing boating access per fiscal year	\$40,000	\$40,000		

B. Bureau of Wildlife

Key Performance Indicators	Target	Estimate
Technical guidance outreach per fiscal year	145	145
Percent of threatened and endangered species receiving programmatic funds per fiscal year	25%	25%

C. Bureau of Environmental Education

Key Performance Indicators	Target	Estimate
Number of presentations per fiscal year	20	20
Number of individuals reached per fiscal year	1,200	1,200

Activity 80700 Environmental Protection

Functional Statement

The United States Environmental Protection Agency delegated oversight of protecting the territories environment to the Virgin Islands Department of Planning and Natural Resources, Division of Environmental Protection. The Division of Environmental Protection is at the front line of protecting and policing the United States Virgin Islands environment affording residents and visitors alike a superior quality of life. The division consists of 15 environmental programs responsible for protecting and enforcing environmental laws and regulations in the United States Virgin Islands. It also monitors changes in environmental trends to detect early warning signs of neglect or deterioration. The division works with some public and

Key Performance Indicators	Target	Estimate
Number of actions taken to reduce pollutants per fiscal year	1,439	843
Percentage/Number of actual pollutants emitted by sources during the fiscal year	72%	62%
Number of citations given per fiscal year	1,008	722
Number of detections of chemical or biological changes from contaminants per fiscal year	43,563	32,904
Number of legal actions taken due to violation of environmental laws per fiscal year	390	128

deterioration. The division works with some public and private organizations that carry out specific environmental functions.

Activity 80800 Virgin Islands State Historic Preservation Office-Division of Archaeology and Historic Preservation

Functional Statement

The Virgin Islands State Historic Preservation Office-Division of Archaeology and Historic Preservation preserves the cultural, archaeological and historical heritage of the Virgin Islands of the United States by protecting and fostering a meaningful awareness and appreciation of the unique history of the territory. This history manifests through prehistoric and historic archaeological deposits, both terrestrial and marine, of sites of cultural and spiritual meaning, and reflected in the

Key Performance Indicators	Target	Estimate
Number of consultations with local and federal entities per fiscal year	300	250
Number of historic sites added to National Register and Virgin Islands Registry per fiscal year	2	1
Number of consultations for private sector entities per fiscal year	200	100

outstanding architecture and beauty of aboveground historic buildings and structures.

Activity 99040 Virgin Islands Council on the Arts

Functional Statement

Virgin Islands Council on the Arts' (VICA) enriches the cultural life of the Virgin Islands through focused leadership that supports and makes accessible, excellence in the arts to all Virgin Islanders. VICA works to develop and strengthen individual artists, crafts persons, art organizations and art resources to make the arts available to Virgin Islands residents as well as to preserve the cultural heritage of

Key Performance Indicators	Target	Estimate
Number of sub-awards granted per fiscal year	110	125
Number of community outreach projects per fiscal year	10	10
Number of special projects coordinated per fiscal year	25	25

present and future generations. VICA, through a competitive grant award process, provides technical and financial assistance to schools, arts organizations, individual artists, non-profit organizations, and other entities that meet the Council's funding criteria. VICA receives federal funding from the National Endowment for the Arts, which is matched with local appropriations and re-granted territory wide.

Department Federal Grants: Department of Planning and Natural Resources (DPNR)

Department of Planning and Natural Resources - Federal CFDA

Inter-jurisdictional Fisheries Act of 1986 (CFDA No. 11.407) assists states in managing inter-jurisdictional fisheries resources.

Coastal Zone Management Administration Awards (CFDA No. 11.419) assist states in implementing and enhancing Coastal Zone Management and related programs that have been approved by the Secretary of Commerce.

Cooperative Fishery Statistics (CFDA No. 11.434) maintains a cooperative state and federal partnership to provide a continuing source of fisheries dependent statistics that support fishery management in the States' Territorial Sea and the U.S. Exclusive Economic Zone.

Southeast Area Monitoring and Assessment Program – SEAMAP (CFDA No. 11.435) maintains a cooperative program which engages state and federal agencies in the coordinated collection, management, and dissemination of fishery-independent information on marine fisheries in support of State Territorial Sea and U.S. Exclusive Economic Zone fisheries management programs.

Coral Reef Conservation Program (CFDA No. 11.482) provides matching grants of financial assistance in support of coral reef conservation programs and projects that preserve, sustain, and restore U.S. and international coral reef ecosystems.

Sports Fish Restoration - Dingell-Johnson Sports Fish Restoration Program (CFDA No. 15.605) funds activities designed to restore, conserve, manage, or enhance sport fish populations, provide boat access to public waters and educate regarding resource activities of lake and hatchery constructions and land acquisition.

Wildlife Restoration and Basic Hunter Education - Pittman-Robertson Wildlife Restoration Program (CFDA No. 15.611) provides grants to State, Commonwealth, and territorial fish and wildlife agencies for projects to restore, conserve, manage, and enhance wild birds and mammals and their habitat. Projects also include providing public use and access to wildlife resources; hunter education and safety; and the development and management of shooting ranges.

Cooperative Endangered Species Conservation Fund (CFDA No. 15.615) provides federal financial assistance to any State or Territory, through its appropriate agency, to develop programs for the conservation of endangered and threatened species.

State Wildlife Grants – (CFDA No. 15.634) funds the development and implementation of projects for the benefit of fish and wildlife and their habitats, including species that are not hunted or fished. Priority projects benefit species of greatest conservation concern.

Economic, Social, and Political Development of the Territories (CFDA No. 15.875) empowers insular communities by creating economic opportunity and promoting efficient and effective governance in the U. S. territories of Guam, American Samoa, the U.S. Virgin Islands, and the Commonwealth of the Northern Mariana Islands as well as the three Freely Associated States: The Federated States of Micronesia, the Republic of the Marshall Islands, and the Republic of Palau.

Historic Preservation Fund Grants-In-Aid (CFDA No. 15.904) provides matching grants to States for the identification, evaluation, and protection of historic properties by such means as survey, planning technical assistance, acquisition, development, and certain Federal tax incentives available for historic properties.

Interagency Hazardous Materials Public Sector Training and Planning Grants (CFDA No. 20.703) increase State, local, territorial and Native American tribal effectiveness to safely and efficiently handle hazardous materials accidents and incidents, enhance implementation of the Emergency Planning and Community Right-to-Know Act of 1986 (EPCRA), and encourage a comprehensive approach to emergency planning and training by incorporating response to transportation standards.

Grants to States (CFDA No. 45.310), the largest grant program run by IMLS, provides funds to State Library Administrative Agencies using a population-based formula. The program distributes funds through the subgrant competitions or cooperative agreements to public, academic, research, school, and special libraries in their state.

Surveys, Studies, Research, Investigations, Demonstrations, and Special Purpose Activities Relating to the Clean Air Act (CFDA No. 66.034) provide assistance relating to the causes, effects (including health and welfare effects), extent, prevention, and control of air pollution. The topics include air quality, acid deposition, climate change, global programs, indoor environments, radiation, mobile source technology and community-driven approaches to transportation and emissions reduction.

Construction Grants for Wastewater Treatment Works (CFDA No. 66.418) assist and serve as an incentive in the construction of municipal wastewater treatment works which are required to meet state and federal water quality standards and improve the water quality in the waters of the United States. From Fiscal Year 2004 onwards, American Samoa, Commonwealth of Northern Mariana Islands, Guam, Virgin Islands, and the District of Columbia may use up to four percent of the funds appropriated under Title VI for administration and closeout of their construction grant program.

Water Quality Management Planning (CFDA No. 66.454) assists states (including territories and the District of Columbia), Regional Public Comprehensive Planning Organizations (RPCPOs), and Interstate Organizations (IOs) in carrying out water quality management (WQM) planning.

Nonpoint Source Implementation Grants (CFDA No. 66.460) assist States, the District of Columbia, American Samoa, Guam, Northern Marianas, Puerto Rico, Virgin Islands (hereinafter referred to as States), and qualified Indian Tribes and intertribal consortia in implementing EPA-approved Section 319 nonpoint source management programs.

Capitalization Grants for Drinking Water State Revolving Funds (CFDA No. 66.468) capitalize the states and Puerto Rico Drinking Water State Revolving Funds (DWSRFs) which provide a long-term source of financing for the costs of drinking water infrastructure. Grants are given to the District of Columbia, U.S. Territories (the Virgin Islands, Mariana Islands American Samoa, and Guam), and Indian Tribes.

Beach Monitoring and Notification Program Implementation Grants (CFDA No. 66.472) assist coastal and Great Lakes States and tribes eligible under Section 518(e) of the Clean Water Act, as amended, in developing and implementing programs for monitoring and notification for coastal recreation waters adjacent to beaches or similar points of access that are used by the public.

Performance Partnership Grants (CFDA No. 66.605) improves EPA's partnership with the states and tribes to accelerate environmental outcomes. Performance Partnership Grants (PPGs) are the cornerstone of the National Environmental Performance Partnership System (NEPPS) -- EPA's strategy to strengthen partnerships and build a results-based management system. PPGs are innovative grant delivery tools that combine up to twenty eligible State, and Tribal Assistance Grants (STAG) grants into a single grant with a single budget. PPGs can reduce administrative transaction costs, provide the flexibility to direct resources toward the highest priority environmental problems, and support crossmedia approaches and initiatives. EPA's overarching goal is to optimize the leveraging power of PPGs to focus strategically on the joint priorities of EPA, states, and tribes. PPGs do not include any funding in addition to the state and tribal assistance grants provided under other statutory authorities.

Underground Storage Tank Prevention, Detection and Compliance Program (CFDA No. 66.804) assists states, territories, tribes and Intertribal Consortia (LUST Prevention only for Tribes and/or Intertribal Consortia) that meet the requirements at 40 CFR 35.504 in the development and implementation of underground storage tank (UST) programs. The efforts focus on leak prevention, compliance and other activities authorized by the Energy Policy Act (EPA Act) of 2005, Public Law 105-276, and EPA's annual appropriations acts.

Leaking Underground Storage Tank Trust Fund Corrective Action Program (CFDA No. 66.805) support state (including territories that are included in the definition of "State" in the Solid Waste Disposal Act) and tribal corrective action programs that address releases from underground storage tanks.

State and Tribal Response Program Grants (CFDA No. 66.817) - EPA's CERCLA Section 128(a) grant funds activities that establish or enhance state and tribal response program capacity, capitalize revolving loan funds (RLFs), support insurance mechanisms, and maintain a public record of sites included in their programs.

Boating Safety Financial Assistance (CFDA No. 97.012) encourages greater participation and uniformity in boating safety, permits the states to assume the greater share of boating safety education, assistance, and enforcement activities, and develops, and finances recreational boating safety programs. Awards are made available to national non-profit public service organizations to support national recreational boating safety activities.

Department Personnel: Department of Planning and Natural Resources (DPNR)

POSITION TITLE	FTE	POSITION TITLE	FTE		
Executive Office		Enforcement		Libraries & Administration	
Assistant Commissioner	1.00	Conservation Enforcement Off	2.00	Administrative Specialist	1.00
Commissioner	1.00	Activity - Enforcement	2.00	Book Mobile Bus Driver	1.00
Deputy Commissioner	1.00	riouvity Emoroomone	2.00	Administrative Officer I	1.00
Special Assistant	1.00	Administration STT/STJ		Book Mobile Bus Driver	1.00
Admin Asst - Supervisor	2.00	Administrative Specialist	1.00	Custodial Worker	2.00
Activity-Executive Office	6.00	Activity - Administration STT/STJ	1.00	General Maintenance Worker I	1.00
Activity-Executive Office	6.00	Activity - Administration 311/313	1.00		
Off: 1 TI D: 1		A 1		General Maintenance Worker II	1.00
Office of The Director	4.00	Administration STX	4.00	Librarian II	1.00
Administrative Specialist	1.00	Administrative Officer II	1.00	Librarian III	1.00
Accountant I	1.00	Administrative Secretary II	1.00	Librarian IV	1.00
Administrative Officer II	1.00	Terr Director of Permits	1.00	Library Aide	2.00
Custodial Worker	1.50	Activity - Administration STX	3.00	Library Technician I	1.00
PBX Operator/Receptionist	1.00			Library Technician II	1.00
Receptionist	1.00	Administration STT/STJ		Library Technician III	2.00
Activity - Office of The Director	6.50	Administrative Specialist	1.00	Office Assistant	1.00
_		Activity - Administration STT/STJ	1.00	Office Manager	1.00
Revenue & Contract Management				PBX Operator/Receptionist	1.00
Collection Clerk	1.00	Inspection		Systems & Program Librarian	1.00
Supervisor of Cashiers	1.00	Electrical Inspector	1.00	Asst To the Terr Archivist	1.00
Teller II	1.00	Plan Reviewer II	1.00	Clerical & Maintenance Worker	1.00
Activity - Revenue & Contract Mgmt.		Unit Chief	1.00	Activity - Libraries & Admin.	23.00
Activity - Revenue & Contract Mynic.	3.00	Trades Inspector	5.00	Activity - Libraries & Admin.	23.00
Programs		Activity - Inspection	8.00	Museums	
Personnel Relations Admin	1.00	Activity - Inspection	0.00	Curator	1.00
		Fisharias			
Activity - Programs	1.00	Fisheries	0.00	Office Manager	1.00
		Accountant II	0.98	PBX Operator/Receptionist	1.00
Accounting and Payroll	4.00	Administrative Officer III	0.98	Activity - Museums	3.00
Accountant I	1.00	Dir Fish & Wildlife	0.68		
Payroll Supervisor	1.00	Fish Wildlife Maint Specialist	0.87	Environmental Protection	
Activity - Accounting and Payroll	2.00	Database Analyst	0.94	Administrative Officer I	0.23
	Į	Chief Bureau Environment Ed	0.15	Administrative Specialist	0.09
Enforcement		Chief Bureau Fisheries Program	0.92	Legal Counsel	1.00
Conservation Enforcement Off	2.00	Chief Bureau of Wildlife Prog	0.78	Assistant Director of Training	0.42
Activity - Enforcement	2.00	Environmental Specialist I	1.84	Accountant II	0.74
		Environmental Specialist li	1.56	Administrator	0.06
Wildlife		Environment Specialist Trainee	1.13	Employment Counselor	1.00
Dir Fish & Wildlife	0.07	Fisheries Biologist I	0.54	Environmental Engineer I	0.15
Chief Bureau Environment Ed	0.01	Fisheries Biologist II	0.43	Environmental Engineer II	0.16
Chief Bureau of Wildlife Prog	0.02	Fisheries Biologist III	1.12	Environmental Engineer III	1.20
Environmental Specialist I	0.04	Office Manager	1.96	Environmental Program Manager	1.73
Environmental Specialist II	0.04	Wildlife Biologist II	1.96	Environmental Specialist I	0.27
Environment Specialist Trainee	0.02	Wildlife Biologist III	1.47	Environmental Specialist II	0.63
Activity - Wildlife	0.20	Grants Manager	0.98	Environmental Specialist III	0.71
Additity - Wilding	0.20	Custodial Worker	0.50	Executive Assistant	0.09
DPNR Non-Operational Misc		Financial Manager	0.50	Legal Technician	0.09
Executive Director	1.00	Activity - Fisheries	20.77	Network Manager	0.23
Office Assistant	1.00	Activity - Fisheries	20.11	Program Administrator	0.14
1		Historia Brassmatian 9 Austria		Environmental Assessor	
Spec Proj/Facilities Coord	1.00	Historic Preservation & Archive	2.00		0.12
Coordinator Special Projects	1.00	Historic Preservation Tech		Ed Outreach Coordinator	0.18
Activity - Historic Preserv & Archive	4.00	Activity - Historic Preserv & Archive	2.00	Environmental Program Mngr.	0.28
				Activity – Environ. Protection	9.52
				Accounting and Payroll-Fund 2006	
				Acting Director of Enforcement	1.00
				Activity - Accounting and Payroll	1.00

1.00 **1.00**

POSITION TITLE	FTE	POSITION TITLE	FTE	
Executive Office Fund 2054		Wildlife Restoration-Cays		Administration
Planning Technician	2.00	Dir Environmental Protection	0.64	Environmental Planner III
Internal Auditor	1.00	Terr Program Coord	1.00	Activity - Administration
Office Assistant	3.00	Administrator	0.09	7.0 y 7
Education Outreach Coord CZM	1.00	Environmental Engineer II	0.65	Activity 80400
Dir Business Admin Services	1.00	Environmental Engineer III	0.54	Asst Dir Of Central Zone Mngmt
General Counsel	1.00	Environmental Program Manager	0.49	Legal Counsel
Flood Plain Manager	1.00	Environmental Specialist I	0.52	Paralegal Officer
Territorial Planner	1.00	Environmental Specialist III	0.60	Administrative Assistant
Executive Legal Assistant	1.00	Activity - Wildlife Restoration-Cays	4.53	Administrative Secretary I
Administrative Secretary II	1.00	Trouting Trimumo Hooder and House		Environmental Planner II
Asst Dir Business Mgmt	1.00	Fund-3100		Environmental Planner III
Environment Specialist Trainee	0.16	Conservation Enforcement Off	3.00	Environmental Planner III
Library Technician I	1.00	Administrator	0.02	Education Outreach Coord CZM
Activity-Executive Office	15.16	Financial Manager	0.05	Park Ranger Interpreter
nouvily Excounts onles	.00	Environmental Specialist III	0.03	Fisheries Biologist II
Comprehensive Planning		Environmental Prog Administration	1.00	Activity 80400
Dir Coastal Zone Management	1.00	Accountant I	0.22	
Conservation Enforcement Off	1.00	Administrative Secretary I	0.50	Activity 80600
Environmental Planner II	1.00	Administrator	0.02	Chief Bureau Environment Ed
Office Manager	1.00	Fund-3100- Activity 80000	4.84	Chief Bureau Fisheries Program
Education Outreach Coord CZM	1.00	. and order rearry doods		Environmental Specialist I
Park Ranger Supervisor	1.00	Activity 80800		Environmental Specialist II
Project Coord	1.00	Administrative Specialist	1.00	Environment Specialist Trainee
Real Property Records Officer	1.00	Dir Archives & Historic Pre	1.00	Fisheries Biologist I
Special Projects Administrator	1.00	Sr Archaeologist	1.00	Fisheries Biologist III
Permits Coordinator	1.00	Historian	1.00	Fisheries Biologist II
Grants Manager	1.00	Activity 80800	4.00	Dir Fish & Wildl
Special Fund Accountant	1.00	richting coocc		Grants Manager
Activity - Comprehensive Planning	12.00	Activity 80900		Financial Manager
Activity - comprehensive riamming	12.00	Dir Enforcement	0.60	Accountant II
Activity 80700		Finance Manager	1.00	Administrative Officer III
Title V Engineer	0.22	Administrative Secretary I	0.50	Chief Bureau Fisheries Program
Administrative Specialist	0.91	Activity 80900	2.10	Office Manager
Dir Environmental Protection	1.36	Activity 00000	20	Chief Bureau Of Wildlife Prog
Executive Assistant	0.91	Activity 80200		Wildlife Biologist III
Network Manager	0.86	Title V Engineer	0.78	Fish & Wildlife Maint Specialist
Environmental Assessor	0.88	Environmental Program Manager	0.17	Database Analyst
Assistant Director of Training	0.58	Environmental Specialist II	0.49	Wildlife Biologist II
Financial Manager	0.95	Activity 80200	1.44	Activity 80600
Accountant II	0.26			,
Administrative Officer I	0.77			
Administrator	0.79	Wildlife Restoration-Cays		
Environmental Engineer I	0.85	Dir Environmental Protection	0.64	
Environmental Engineer II	0.19	Terr Program Coord	1.00	
Environmental Engineer III	1.26	Administrator	0.09	
Environmental Program Manager	6.33	Environmental Engineer II	0.65	
Environmental Specialist I	3.55	Environmental Engineer III	0.54	
Environmental Specialist II	6.88	Environmental Program Manager	0.49	
Environmental Specialist III	7.64	Environmental Specialist I	0.52	
Legal Technician	0.75	Environmental Specialist III	0.60	
Program Administrator	0.93	Activity - Wildlife Restoration-Cays	4.53	
Ed Outreach Coordinator	0.82	and the second s		
Accountant I	0.82			
Spec Proj/Facilities Coord	1.00			
Activity 80700	39.51			
		- DEPARTMENT OF PLANNING AND NAT	RUAL RESC	DURCES 199.94



Department of Education



Administration

Special Nutrition Programs
Fiscal and administrative Services
Federal Grants and Audit
Payroll Operations
Auxiliary Service Prop/Proc STT/STJ/STX
Curriculum and Instruction

Bilingual Services

Administration – Insular Superintendent STT/STJ Student Services STT/STJ Vocational Education STT/STJ/STX Secondary Programs STT/STJ School Lunch STT/STJ/STX

Human Resources STT/STJ/STX

Public Relations & Communications Office Computer Operations Budget Control Office Business Offices STT/STJ/STX Operations Planning, Research and Evaluation

Instructional Technology

Curriculum Ctr. Media/Library Ser. STT
Adult Education STT/STJ/STX
Elementary Programs STT/STJ
Plant Operations/Maintenance STT/STJ/STX

Curriculum Ctr. Media/Library Services STT/STJ/STX

Adult Education STX

Secondary Programs STT/STJ/STX

School Lunch STT/STJ/STX

Administration - Insular Superintendent STX

Student Services STT/STJ.STX

Elementary Programs STX

Curriculum, Assessment & Instruction

STT/STJ/STX

Curriculum and Instruction STT/STJ

Administration-Engineering

Administration

Special Education STT/STJ/STX

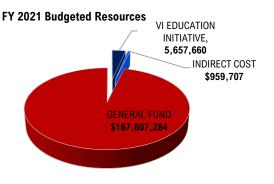
Organizational Type: Social and Service

Mission Statement

The Virgin Islands Department of Education (VIDE) commits to the superior preparation and performance of every student for continuing education, rewarding employment, and responsible citizenship.

Scope and Overview

The VIDE exercises general control over the enforcement of laws relating to free public education by implementing and monitoring instructional programs for all k-12 students and adult learners, as well as, providing support services such as child nutrition, pupil transportation, library services, and the maintenance of educational facilities and offices. The department functions as both Local Education Agency (LEA) and State-level Education Agency (SEA). The Commissioner heads the SEA level and the District Superintendent the two LEAs.



Total Appropriated Funds Lapsing Funds Lapsing Funds Lapsing Funds Theserve Off Train Corp Personnel Services Tring Benefits Total - Jr. Reserve Off Train Corp Personnel Services Total - Jr. Reserve Off Train Corp Tering Benefits Total - Jr. Reserve Off Train Corp Total - Victorial Initiative Total - Victorial	By Budget Category	2019	2020 Budget	2021
General Fund	Appropriated Funds	Actuals	Budget	Kecommendation
Personnel Services				
Fringe Benefits		400 000 404	405.000.000	400 005 005
Supplies 3,904,741 6,567,887 2,576,369 1,404,366 Misc. MISTS 2,045,262 1,404,366 Misc. MISTS 2,045,262 1,404,366 Misc. MISTS 2,244,346 Misc. MISTS 2,244,345 Misc. MISTS Miss. Miss. MISTS Miss. Miss. MISTS Miss.				
Other Services				
Misc. MiS15 Utility Services Capital Projects Capital Projects Total - General Fund 161,456,349 180,269,492 167,807,284 Total - Lapsing Funds 161,456,349 180,269,492 167,807,284 Total - Lapsing Funds 161,456,349 180,269,492 167,807,284 Total Appropriated Funds Lapsing Funds Non-Appropriated Funds Lapsing Funds Air Reserve Off Train Corp Train Corp Tringe Benefits 161,124 Supplies 162,124 Supplies 163,774 Supplies 164,264 Supplies 165,777 Supplies 166,809,99 165,777 Supplies 176,807,804 Supplies 176,807,8	Other Services			, ,
Utility Services		12,010,911	20,403,620	
Capital Projects 283,680 15,807,24 Total - Lapsing Funds 161,456,349 180,269,492 167,807,284 Total - Lapsing Funds 161,456,349 180,269,492 167,807,284 Von-Appropriated Funds Lapsing Funds 180,269,492 167,807,284 Non-Appropriated Funds Lapsing Funds 180,269,492 167,807,284 Von-Propropriated Funds Lapsing Funds 333,994 393,641 381,000 Personnel Services 313,994 393,641 381,000 Indirect Cost 862 16,123 120,000 Personnel Services 180,2124 - - Prosporel Services 186,62 16,123 120,000 Supplies 8,462 126,123 120,000 Other Services 116,793 377,648 280,550 Supplies 8,462 12,133 130,401 381,002 Jr. Reserve Off Train Corp 313,794 333,641 381,002 381,000 131,000 140,550 381,000 140,550 140,550 140,550		_	_	3,027,111
Total - Lapsing Funds 161,456,349 180,269,492 167,807,284 Total - Lapsing Funds 161,456,349 180,269,492 167,807,284 Total Appropriated Funds 161,456,349 180,269,492 167,807,284 Non-Appropriated Funds Lapsing Funds Lapsing Funds Lapsing Funds Lapsing Funds Lapsing Funds Lapsing Funds Total - Personnel Services 313,994 393,641 381,000 Firinga Benefits 70tal - J. Reserve Off Train Corp 313,994 393,641 381,000 Indirect Cost 70tal - Lapsing Funds 162,124 126,123 120,000 Cher Services 184,62 126,123 120,000 Cher Service Off Train Corp. 313,794 393,641 381,002 Total - Indirect Cost 880,909 653,771 40,505 Total - Indirect Cost 184,000 Total - Jr. Reserve Off Train Corp. 313,794 393,641 381,002 Total - Jr. Reserve Off Train Corp. 313,794 393,641 381,002 Total - Jr. Reserve Off Train Corp. 313,794 393,641 381,002 Total - Jr. Reserve Off Train Corp. 313,794 393,641 381,002 Total - Total - Services 542,189 - 592,853 Funge Benefits 204,853 7,229 199,277 Collegia Projects 2,076,149 1,321,185 1,942,704 Total - Total - Services 2,076,149 1,321,185 1,942,704 Total - Total - Total Control Indirect Cost 184,894 Textbook Reimburse Revolving 227,276 452,507 135,000 Total - Total - Fundamental Revolving 350,000 12,763 12,763 12,764 Total - Total - Total Control Indirect Cost 18,895 19,857 1,945 Total - Total - Total Control Indirect Cost 18,895 19,857 1,945 Total - Total - Total Control Indirect Cost 18,895 19,857 1,945 Total - Total - Total Control Indirect Cost 18,895 19,857 1,945 Total - Total - Total Control Indirect Cost 18,895 19,897 1,945 Total - Total - Total Control Indirect Cost 18,895 19,897 19,897 Total - Total - Total Control Indirect Cost 18,895 19,897 19,897 Total - Total - Total Control Indirect Cost 18,895 19,897 19,897 19,897 19,897 19,897 19,897 19,897 19,897 19,897 19,897 19,897 19,897 19,897 19,897 19,897 19,897 19,897 19,897 19,8		_	283,680	_
Total Appropriated Funds Non-Appropriated Funds Laysing Funds Laysing Funds A Reserve Off Train Corp Personnel Services 131,994 333,641 381,000 Total - Ir Reserve Off Train Corp 1313,994 333,641 381,000 Total - Ir Reserve Off Train Corp 101 - Ir Reserve Off Train Corp 102		161,456,349	,	167,807,284
Non-Appropriated Funds Lapsing Funds Lapsing Funds Lapsing Funds Train Corp Personnel Services 313,994 393,641 381,000 Train Corp 313,994 393,641 381,000 Train Grop 313,994 393,641 381,000 Indirect Cost	Total - Lapsing Funds	161,456,349	180,269,492	167,807,284
Lapsing Funds Jerkeserve Off Train Corp 313,994 393,641 381,000 Train Corp 313,994 393,641 381,000 Train Corp 313,994 393,641 381,000 Indirect Cost Supplies 393,530 -	Total Appropriated Funds	161,456,349	180,269,492	167,807,284
Jr Reserve Off Train Corp 313,994 393,641 381,000 Personnel Services 313,994 393,641 381,000 Indirect Cost 393,530 -	Non-Appropriated Funds			
Personnel Services Fringe Benefits Total - 7 Reserve Off Train Corp Indirect Cost Personnel Services Fringe Benefits 162,124 1 Supplies 18,462 126,123 120,000 Other Services 116,793 377,648 280,550 Capital Projects 10tal - 1 Reserve Off Train Corp 1313,794 393,641 381,002 VI Education Initiative Personnel Services 10tal - 1 Reserve Off Train Corp 1313,794 393,641 381,002 VI Education Initiative Personnel Services 10tal - 1 Reserve Off Train Corp 1313,794 393,641 381,002 VI Education Initiative Personnel Services 10tal - 1 Reserve Off Train Corp 10ther Services 10tal - 1 Reserve Off Train Corp 10tal - 1 Reserve Off Train	Lapsing Funds			
Tringa Benefits	Jr Reserve Off Train Corp			
Indirect Cost	Personnel Services	313,994	393,641	381,000
Indirect Cost	Fringe Benefits			
Personnel Services 333,530 - - -	Total - Jr Reserve Off Train Corp	313,994	393,641	381,000
Fringe Benefits 162,124 126,023 120,000 Other Services 116,793 377,648 280,550 Capital Projects 150,000 170 Capital Projects 150	Indirect Cost			
Supplies 8,442 126,123 120,000 116,793 377,648 280,550 280,5			-	-
Other Services 116,793 377,648 280,550 Capital Projects - 150,000 150,000 150,000 Total - Indirect Cost 680,909 653,771 400,550 Jr. Reserve Off Train Corp. 313,794 393,641 381,002 VI Education Initiative VI Education Initiative - 592,853 Personnel Services 542,189 592,853 Fringe Benefits 204,653 - 293,273 Supplies 703 70,229 293,273 Other Services 2,076,149 1,321,185 1,942,704 Capital Projects - 2,268 1,391,414 2,828,830 Textbook Reimburse Revolving 22,898 100,300 135,000 Other Services 204,378 329,445 1,945 Other Services 204,378 329,445 1,945 Other Services 6,305 12,762 - Total - Textbook Reimburse Revolving 227,276 452,507 135,000 Adult Education 11,869 19,857 1,945				
Capital Projects 150,000 - 150,000 Total - Indirect Cost 680,909 653,771 400,550 Jr. Reserve Off Train Corp. 313,794 393,641 381,002 VI Education Initiative - 592,853 - 592,853 - 592,853 Personnel Services 542,189 - 592,853 - 293,273 Supplies 703 70,229 293,273 Supplies 703 70,229 293,273 Capital Projects - 703 70,229 20,272 Capital Projects - 13,31,414 2,828,830 Textbook Reimburse Revolving 2,823,694 1,391,414 2,828,830 Textbook Reimburse Revolving 22,898 100,300 135,000 Other Services 204,378 329,445 329,445 Capital Projects - 22,762 - 22,762 1-2,762 Total - Textbook Reimburse Revolving 227,276 452,507 135,000 Adult Education 1,945 1,945 1,945 Other Services 6,305 12,763 22,				
Total - Indirect Cost		116,793		280,550
Jr. Reserve Off Train Corp. 313,794 393,641 381,002 Total - Jr. Reserve Off Train Corp 313,794 393,641 381,002 VI Education Initiative		680.909		400.550
VI Education Initiative				·
Personnel Services 542,189 - 592,853 Fringe Benefits 204,653 - 293,273 Supplies 703 70,229 - Other Services 2,076,149 1,321,185 1,942,704 Capital Projects - - - Total - Vi Education Initiative 2,823,694 10,300 135,000 Textbook Reimburse Revolving Supplies 204,378 329,445 22,762 - Capital Projects - 22,762 - - 135,000 Adult Education 227,276 452,507 135,000 135,000 135,000 135,000 140,000 135,000 13				
Personnel Services 542,189 - 592,853 Fringe Benefits 204,653 - 293,273 Supplies 703 70,229 - Other Services 2,076,149 1,321,185 1,942,704 Capital Projects - - - Total - Vi Education Initiative 2,823,694 10,300 135,000 Textbook Reimburse Revolving Supplies 204,378 329,445 22,762 - Capital Projects - 22,762 - - 135,000 Adult Education 227,276 452,507 135,000 135,000 135,000 135,000 140,000 135,000 13	VI Education Initiative			
Fringe Benefits 204,663 - 293,273 Supplies 703 70,229 - Other Services 2,076,149 1,321,185 1,942,704 Capital Projects - - - - Total - Vit Education Initiative 2,823,694 1,391,414 2,828,830 Textbook Reimburse Revolving Supplies 22,898 100,300 135,000 Other Services 204,378 329,445 - Capital Projects - 22,762 - - - Capital Projects - 22,762 -		542.189	-	592.853
Supplies			-	
Capital Projects	Supplies	703		· -
Total - Vi Éducation Initiative 2,823,694 1,391,414 2,828,830 Textbook Reimburse Revolving Supplies 22,898 100,300 135,000 Other Services 204,378 329,445 22,762 -		2,076,149	1,321,185	1,942,704
Textbook Reimburse Revolving Supplies 22,898 100,300 135,000		.	.	.
Supplies	Total - Vi Education Initiative	2,823,694	1,391,414	2,828,830
Other Services Capital Projects 204,378 - 22,762 - 22	Textbook Reimburse Revolving	00.000	400.000	405.000
Capital Projects 22,766 452,507 135,000 Adult Education Supplies 5,564 7,094 1,945 Other Services 6,305 12,763 1,945 Total - Adult Education 11,869 19,857 1,945 Tourism Ad Revolving 358,078 621,585 500,000 Other Services 358,078 621,585 500,000 Total - Tourism Ad Revolving 358,078 621,585 500,000 Total - Lapsing Funds 4,415,820 3,532,775 4,247,325 DOE FED Grants Except ARRA Personnel Services 7,587,860 10,105,870 6,475,856 Fringe Benefits 2,949,363 3,917,719 3,116,226 Supplies 7,717,695 2,029,861 4,365,082 Other Services 6,851,458 7,581,784 9,407,055 Indirect Cost 1,093,393 1,470,949 944,224 Capital Projects 288,778 108,971 125,721 Total - DOE FED Grants except ARRA 26,488,547 25,215,154 24,434,164 <td></td> <td></td> <td></td> <td>135,000</td>				135,000
Total - Textbook Reimburse Revolving 227,276 452,507 135,000 Adult Education Supplies 5,564 7,094 1,945 Other Services 6,305 12,763 - Total - Adult Education 11,869 19,857 1,945 Tourism Ad Revolving Other Services 358,078 621,585 500,000 Total - Tourism Ad Revolving 358,078 621,585 500,000 Total - Lapsing Funds 4,415,820 3,532,775 4,247,325 DOE FED Grants Except ARRA Personnel Services 7,587,860 10,105,870 6,475,856 Fringe Benefits 2,949,363 3,917,719 3,116,226 Supplies 7,717,695 2,029,861 4,365,082 Other Services 6,851,458 7,581,784 9,407,055 Indirect Cost 1,093,393 1,470,949 944,224 Capital Projects 288,778 108,971 125,721 Total - DOE FED Grants except ARRA 26,488,547 25,215,154 24,434,164 Total Non- Appropriate		204,378		
Adult Education Supplies 5,564 7,094 1,945 Other Services 6,305 12,763 - Total - Adult Education 11,869 19,857 1,945 Tourism Ad Revolving 358,078 621,585 500,000 Other Services 358,078 621,585 500,000 Total - Tourism Ad Revolving 358,078 621,585 500,000 Total - Lapsing Funds 4,415,820 3,532,775 4,247,325 DOE FED Grants Except ARRA 2 5,587,860 10,105,870 6,475,856 Fringe Benefits 2,949,363 3,917,719 3,116,226 Fringe Benefits 2,949,363 3,917,719 3,116,226 Other Services 6,851,458 7,581,784 9,407,055 Indirect Cost 1,093,393 1,470,949 944,224 Capital Projects 288,778 108,971 125,721 Total - DOE FED Grants except ARRA 26,488,547 25,215,154 24,434,164 Total - Multi-Year Funds 26,488,547 25,215,154 24,434,164		227 276		135 000
Supplies Other Services Other Services 5,564 Other Services 7,094 Other Services 1,945 Other Services 12,763 Other Services 19,857 Other Services 19,857 Other Services 358,078 Other Services 621,585 Other Services Other Services Other Services 500,000 Other Services Other Services Other Services Other Services 358,078 Other Services Oth	_	221,270	102,007	100,000
Other Services 6,305 12,763 19,857 1,945 Tourism Ad Revolving Other Services 358,078 621,585 500,000 Total - Tourism Ad Revolving 358,078 621,585 500,000 Total - Lapsing Funds 4,415,820 3,532,775 4,247,325 DOE FED Grants Except ARRA Personnel Services 7,587,860 10,105,870 6,475,856 Fringe Benefits 2,949,363 3,917,719 3,116,226 Supplies 7,717,695 2,029,861 4,365,082 Other Services 6,851,488 7,581,784 9,407,055 Indirect Cost 1,093,393 1,470,949 944,224 Capital Projects 288,778 108,971 125,721 Total - DOE FED Grants except ARRA 26,488,547 25,215,154 24,434,164 Total Non- Appropriated Funds 30,904,367 28,747,929 28,681,489		5 504	7.004	4.045
Total - Adult Education 11,869 19,857 1,945 Tourism Ad Revolving Other Services Total - Tourism Ad Revolving 358,078 621,585 500,000 Total - Lapsing Funds 4,415,820 3,532,775 4,247,325 DOE FED Grants Except ARRA Personnel Services 7,587,860 10,105,870 6,475,856 Fringe Benefits 2,949,363 3,917,719 3,116,226 Supplies 7,717,695 2,029,861 4,365,082 Other Services 6,851,458 7,581,784 9,407,055 Indirect Cost 1,093,393 1,470,949 944,224 Capital Projects 288,778 108,971 125,721 Total - DOE FED Grants except ARRA 26,488,547 25,215,154 24,434,164 Total Non- Appropriated Funds 30,904,367 28,747,929 28,681,489				1,945
Tourism Ad Revolving Other Services 358,078 621,585 500,000 Total - Tourism Ad Revolving 358,078 621,585 500,000 Total - Lapsing Funds 4,415,820 3,532,775 4,247,325 DOE FED Grants Except ARRA Personnel Services 7,587,860 10,105,870 6,475,856 Fringe Benefits 2,949,363 3,917,719 3,116,226 Supplies 7,717,695 2,029,861 4,365,082 Other Services 6,851,458 7,581,784 9,407,055 Indirect Cost 1,093,393 1,470,949 944,224 Capital Projects 288,778 108,971 125,721 Total - DOE FED Grants except ARRA 26,488,547 25,215,154 24,434,164 Total - Multi-Year Funds 26,488,547 25,215,154 24,434,164 Total Non- Appropriated Funds 30,904,367 28,747,929 28,681,489		0,305		1 0/15
Other Services 358,078 621,585 500,000 Total - Tourism Ad Revolving 358,078 621,585 500,000 Total - Lapsing Funds 4,415,820 3,532,775 4,247,325 DOE FED Grants Except ARRA Personnel Services 7,587,860 10,105,870 6,475,856 Fringe Benefits 2,949,363 3,917,719 3,116,226 Supplies 7,717,695 2,029,861 4,365,082 Other Services 6,851,458 7,581,784 9,407,055 Indirect Cost 1,093,393 1,470,949 944,224 Capital Projects 288,778 108,971 125,721 Total - DOE FED Grants except ARRA 26,488,547 25,215,154 24,434,164 Total - Multi-Year Funds 26,488,547 25,215,154 24,434,164 Total Non- Appropriated Funds 30,904,367 28,747,929 28,681,489		11,009	13,037	1,543
Total - Tourism Ad Revolving 358,078 621,585 500,000 Total - Lapsing Funds 4,415,820 3,532,775 4,247,325 DOE FED Grants Except ARRA Personnel Services 7,587,860 10,105,870 6,475,856 Fringe Benefits 2,949,363 3,917,719 3,116,226 Supplies 7,717,695 2,029,861 4,365,082 Other Services 6,851,458 7,581,784 9,407,055 Indirect Cost 1,993,393 1,470,949 944,224 Capital Projects 288,778 108,971 125,721 Total - DOE FED Grants except ARRA 26,488,547 25,215,154 24,434,164 Total - Multi-Year Funds 30,904,367 28,747,929 28,681,489		050.070	004 505	500.000
DOE FED Grants Except ARRA Personnel Services 7,587,860 10,105,870 6,475,856 Fringe Benefits 2,949,363 3,917,719 3,116,226 Supplies 7,717,695 2,029,861 4,365,082 Other Services 6,851,458 7,581,784 9,407,055 Indirect Cost 1,093,393 1,470,949 944,224 Capital Projects 288,778 108,971 125,721 Total - DOE FED Grants except ARRA 26,488,547 25,215,154 24,434,164 Total - Multi-Year Funds 26,488,547 25,215,154 24,434,164 Total Non- Appropriated Funds 30,904,367 28,747,929 28,681,489				
DOE FED Grants Except ARRA Personnel Services 7,587,860 10,105,870 6,475,856 Fringe Benefits 2,949,363 3,917,719 3,116,226 Supplies 7,717,695 2,029,861 4,365,082 Other Services 6,851,458 7,581,784 9,407,055 Indirect Cost 1,093,393 1,470,949 944,224 Capital Projects 288,778 108,971 125,721 Total - DOE FED Grants except ARRA 26,488,547 25,215,154 24,434,164 Total - Multi-Year Funds 26,488,547 25,215,154 24,434,164 Total Non- Appropriated Funds 30,904,367 28,747,929 28,681,489	Total - Lapsing Funds			
Personnel Services 7,587,860 10,105,870 6,475,856 Fringe Benefits 2,949,363 3,917,719 3,116,226 Supplies 7,717,695 2,029,861 4,365,082 Other Services 6,851,458 7,581,784 9,407,055 Indirect Cost 1,903,393 1,470,949 944,224 Capital Projects 288,778 108,971 125,721 Total - DOE FED Grants except ARRA 26,488,547 25,215,154 24,434,164 Total - Multi-Year Funds 26,488,547 25,215,154 24,434,164 Total Non- Appropriated Funds 30,904,367 28,747,929 28,681,489				
Fringe Benefits 2,949,363 3,917,719 3,116,226 Supplies 7,717,695 2,029,861 4,365,082 Other Services 6,851,458 7,581,784 9,407,055 Indirect Cost 1,093,393 1,470,949 944,224 Capital Projects 288,778 108,971 125,721 Total - DOE FED Grants except ARRA 26,488,547 25,215,154 24,434,164 Total - Multi-Year Funds 26,488,547 25,215,154 24,434,164 Total Non- Appropriated Funds 30,904,367 28,747,929 28,681,489		7 587 860	10 105 870	6 <i>1</i> 75 956
Supplies 7,717,695 2,029,861 4,365,082 Other Services 6,851,458 7,581,784 9,407,055 Indirect Cost 1,093,393 1,470,949 944,224 Capital Projects 288,778 108,971 125,721 Total - DOE FED Grants except ARRA 26,488,547 25,215,154 24,434,164 Total - Multi-Year Funds 26,488,547 25,215,154 24,434,164 Total Non- Appropriated Funds 30,904,367 28,747,929 28,681,489				, ,
Other Services 6,851,458 7,581,784 9,407,055 Indirect Cost 1,093,393 1,470,949 944,224 Capital Projects 288,778 108,971 125,721 Total - DOE FED Grants except ARRA 26,488,547 25,215,154 24,434,164 Total - Multi-Year Funds 26,488,547 25,215,154 24,434,164 Total Non- Appropriated Funds 30,904,367 28,747,929 28,681,489				
Indirect Cost 1,093,393 1,470,949 944,224 Capital Projects 288,778 108,971 125,721 Total - DOE FED Grants except ARRA 26,488,547 25,215,154 24,434,164 Total - Multi-Year Funds 26,488,547 25,215,154 24,434,164 Total Non- Appropriated Funds 30,904,367 28,747,929 28,681,489				
Total - DOÉ FED Grants except ARRA 26,488,547 25,215,154 24,434,164 Total - Multi-Year Funds 26,488,547 25,215,154 24,434,164 Total Non- Appropriated Funds 30,904,367 28,747,929 28,681,489			1,470,949	944,224
Total - Multi-Year Funds 26,488,547 25,215,154 24,434,164 Total Non- Appropriated Funds 30,904,367 28,747,929 28,681,489				
Total Non- Appropriated Funds 30,904,367 28,747,929 28,681,489	Total - DOE FED Grants except ARRA	26,488,547	25,215,154	24,434,164
	Total - Multi-Year Funds	26,488,547	25,215,154	24,434,164
Budget Category Total 192,360,716 209,017,421 196,488,773	Total Non- Appropriated Funds	30,904,367	28,747,929	28,681,489
	Budget Category Total	192,360,716	209,017,421	196,488,773

Department Activities: Virgin Islands Department of Education (VIDE)

Activity 0040000 Administration/Commissioner's Office

Functional Statement

The Admnistration/Commissioner's Office formulates and oversees the execution of departmental policies, programs, and practices; cooperates and coordinates with the Board of Education, the federal government, the Legislature of the U.S. Virgin Islands, the University of the Virgin Islands and other governmental entities in designing educational programs for grades K-12 and the adult population.

Key Performance Indicators	Baseline	
Number of schools visited per district monthly	5	
Number of Leadership Team group meetings held quarterly	2	

Activity 0040354 Public Relations Office

Functional Statement

The Public Relations Office manages the execution of public relations activities for the public schools.

Key Performance Indicator	Baseline	
Number of public presentations coordinated and conducted (tv, radio, conferences, community agencies, open house, etc.) monthly	20	

Activity 0045000 Special Education Administration – State Office Functional Statement

The Special Education Adminitration-State Office of Special Education maximizes the educational potential of children with special needs, age three through twenty-one, by means of an integrated and cohesive set of support programs, services and activities that will result in the acquisition of lifelong skills and independence. The office ensures students have available to

Key Performance Indicators	Baseline
Number of special education targeted professional development visits conducted quarterly	15
Number of Leadership Team group meetings held quarterly	4

them a full continuum of placement options including access to the general curriculum, accessible facilities, and programs and services that are implemented in the Least Restrictive Environment (LRE), preferably in the general education setting. The office monitors the services provided to children and youth in public, private and residential settings to ensure local and federal regulations are met.

Activity 0042200 Planning, Research and Evaluation

Functional Statement

The Planning, Research and Evaluation Unit serves as the clearinghouse for student data. It provides research, student data collection and reporting for the local, federal and intradepartmental responses.

Key Performance Indicator	Baseline
Percent of students graduating from public schools who are required to take remedial courses at UVI	76%

Activity 0042600 Instructional Technology

Functional Statement

The Instructional Technology Unit administers critical technology functions that support instruction, technology integration, standards, and infrastructure. It maintains voice, data and video network infrastructure that provides communication and access from schools and programs to the internet and other learning systems.

Key Performance Indicators	Baseline
Annual improvement in 8th graders' score on technology literacy (21st Century Assessment) annually	5%
Annual increase in visits and use of VIDE web-based resources	85%

Activity 0140100/0240100 Human Resources

Functional Statement

The Division of Human Resources recruits, develops, and retains a high-quality, diverse workforce that effectively meets changing requirements and program priorities. It facilitates the resolution of issues in labor-management.

Key Performance Indicators	Baseline
Percent of Teachers receiving above average or satisfactory rating on performance evaluations	90%
Percent of Administrators receiving above average or satisfactory rating on performance evaluations	98%

Activity 0042000/42100 Curriculum and Instruction

Functional Statement

The Curriculum and Instruction Unit supervises state educational programs: Curriculum and Instruction, Career, Technical and Adult Education, Fine Arts, English Language

ı	Key Performance Indicators	Baseline
	Percent of Common Core Standards implemented (nationally accepted education standards	100%
	Percent of English Language proficiency standards implemented for ESL students	100%

Acquisition, Advanced Placement/Gifted and Talented, Cultural Education, Science, Technology, Engineering, and Math (STEM), Assessment, Languages and Literacy.

Activity 0040300 Cultural Education

Functional Statement

The Cultural Education Unit facilitates transmission of clear and

Key Performance Indicators	Baseline
Number of curricular content areas for grades K-12 with VI history or culture	90%
integrated	

concise knowledge of the history and culture of the Virgin Islands to the diverse students and adults of the Territory's schools and neighborhoods, regardless of ethnicity. Enculturation and acculturation lead to greater respect for the Virgin Islands way of life, by advancing the culture to achieve a more heterogeneous society.

Activity 0042400: Career, Technical and Adult Education – State Functional Statement

The State Office of Career, Technical and Adult Education provides guidelines and maximizes the district vocational and adult education programs.

Key Performance Indicators	Baseline
Number of new curricula revised and implemented for CTE programs and academies	3
Number of CTE curricula aligned with Common Core Standards	8

Activity 0041000 Fiscal and Administrative Services

Functional Statement

The Fiscal and Administrative Services executes fiscal policies relating to program audits and expendiures, procurement and warehouse operations and the Special Nutrition Program.

Key Performance Indicators	Baseline
Number of program-monitoring visits conducted in each district	14
Percentage of federal programs in compliance with federal regulations (based on audit findings and monitoring visits	65%

Activity 0041300 Federal Grants

Functional Statement

The Office of Federal Grants ensures that grant management activities follow the regulations to prevent adverse audit-findings or lapsed funds. The office ensures that federal funds increase student achievement.

Key Performance Indicators	Baseline
Number of monitoring visits to School Food Authorities monthly	12
Percentage reduction in the number of findings with program guidelines	50%

Activity 0041700/0241700 Property Proc. & Aux. Services STT-STJ/STX

Functional Statement

The Division of Property and Procurement Auxiliary Services procures equipment and supplies. It adheres to the applicable procurement local and federal regulations.

Key Performance Indicator	Baseline
Annual reduction of inventory loss	

Activity 0040200 Special Nutrition Programs State Office

Functional Statement

The Office of Special Nutrition Program (SNP) administers the following Child Nutrition (CN) and Food Distribution Programs within the Virgin Islands: National School Lunch Program, School Breakfast Program, Special Milk Program, At- Risk After-School Snacks Program, Child and Adult Care Food Program, Summer Food Service Program (SFSP), Emergency Food Assistance Program, Charitable Institutions, Soup Kitchen and Shelters. The SNP provides technical assistance to School Food Authorities, assists with interpreting federal regulations, monitors program compliance, and distributes disaster meals during hurricanes or other disasters.

Activity 0143000 Administration – Insular Superintendent – STT/STJ /Activity 0246000 Administration – Insular Superintendent – STX

Functional Statement

The Administration-Insular Superintendent assures implementation of an appropriate instructional program aimed at increasing levels of student success.

Key Performance Indicator	Baseline	
Percentage of schools in the Districts with attendance rates above 95%		
STTJ	0%	
STX	31%	

Activity 0143400Elementary Programs – STT/STJ/ Activity 0246400Elementary Programs STX

Functional Statement

The Elementary Programs provides a comprehensive program for public school students in Grades K-6 to develop mentally, physically, emotionally, and socially to realize their potential. The program provides a basic foundation for enhancing the students' early life experiences and skills and helping to reach the next level of schooling.

Key Performance Indicator	Baseline
Annual percentage of students act on the Smarter Balanced in:	lieving proficiency
English/Language Arts STJ	45%
STX	30.7%
Mathematics STTJ	0%
STX	8.6%

Activity 0143500 Secondary Programs – STT/STJ/ Activity 0246500 Secondary Programs STX

Functional Statement

The Secondary Programs provides a program designed for the development of academic, social and career competencies to students in grades 7-12. Students pursue programs that build postsecondary and or career readiness skills.

Key Performance Indicators	Baseline
Annual increase in the cohort graduation rate STJ STX	55.3% 70%
To decrease the percentage of incidents or disciplinary reports leading to suspension or expulsion annually	17%
STTJ STX	23%

Activity 0143600 Curriculum, Assessment and Technology – STT/STJ/ Activity 0246600 Curriculum and Instruction - STX Key Performance Indicators

Functional Statement

The Curriculum, Assessment and Technology provides leadership in curriculum implementation and monitors the use of effective teaching practices and instructional programs.

Key Performance Indicators	Baseline
To increase the percentage of teachers receiving professional development in one of the content areas.	
STX	15%

Activity 0143300 Career and Technical Education – STT/STJ/ Activity 0246300 Career and Technical Education – STX

Functional Statement

The Career and Technical Education program helps youth and adults prepare for the future by building their academic and technical skills. The program enhances learning opportunities for students in the areas of Culinary Arts, Allied Health-Phlebotomy, Medical Administrative Assistance, Cosmetology, Emergency Medical Technician (EMT), Heating Ventilation Air Condition/Refrigeration (HVAC/R,), Licensing Practical Nursing and Computer Applications. It endeavors to equip students with the

Key Performance Indicator	Baseline
Percentage of graduates obtaining national certification in career and technical program of study:	
CUL	0%
PHL	93%
MAA	100%
cos	82%
EMT	70%
HVAC	50%
LPN	-

knowledge to proceed with post-secondary education or pursue other post-secondary opportunities.

Activity 0145100 Special Education - STT/STJ/ Activity 0245100 Special Education STX Functional Statement

The Special Education provides free, appropriate public education in the least restrictive environment for children with disabilities within the ages 3-21. It provides child-find activities, diagnostic services, instruction, counseling, transportation and other related services such as speech-language, physical, occupational, and vision therapy, as well as homebound/hospital services. It trains the staff and assists parents in better understanding their rights and the procedural safeguards that help secure those rights.

Key Performance Indicator	Baseline
To increase the percentage of special education students graduating with a regular high school diploma	
STTJ	46.5%
STX	19%

Activity 0143700 School Lunch – STT/STJ/ Activity 0246700 School Lunch – STX

Functional Statement

The School Lunch Program provides to all students, in public, non-public, and child-care institutions, the following School Nutrition Programs: Special Milk Program, National School Lunch Program, National School Breakfast Program, After-School-At-Risk Snack Component and Summer Food Service Program. The program

Key Performance Indicator	Baseline
Reduced percentage of disallowed meals	
STTJ	0%
STX	0%

serves nutritious meals and promotes healthy choices to improve overall nutrition and enhance the educational performance of students.

Activity 0144100 Plant Operation/Maintenance STT-STJ/ Activity 0244100 Plant Operation/Maintenance – STX

Functional Statement

The Plant Operation and Maintenance plans a preventative maintenance program for all educational buildings, utilities, and grounds and performs emergency repairs, general repairs, and minor renovations to support the facilities.

Key Performance Indicator	Baseline		
Percentage of maintenance requests received and completed within 30 days			
STTJ	75%		
STX	80%		

Department Federal Grants: Virgin Islands Department of Education (VIDE)

Department of Education – Federal CFDA

The National School Lunch Program (CFDA No. 10.555) assists States, through cash grants and food donations, in providing a nutritious nonprofit lunch service for school children and to encourage the domestic consumption of nutritious agricultural commodities.

The Child and Adult Care Food Program (CFDA No. 10.558) assists States, through grants-in-aid and other means, to initiate and maintain nonprofit food service programs for children and elderly or impaired adults enrolled in nonresidential day care facilities, children attending afterschool care programs in low-income areas, and children residing in emergency shelters.

The State Administrative Expenses for Child Nutrition (CFDA No. 10.560) provides each State agency with funds for its administrative expenses in supervising and giving technical assistance to local schools, school districts and institutions in their conduct of Child Nutrition Programs. State agencies that administer the distribution of USDA

Foods to schools and child or adult care institutions, are also provided with State Administrative Expense (SAE) funds.

The Emergency Food Assistance Program (Administrative Costs) (CFDA No. 10.568) helps supplement the diets of low-income persons by making funds available to States for processing, storage and distribution costs incurred by State agencies and local organizations, such as soup kitchens, food banks, and food pantries, including faith-based organizations, that provide food assistance to needy persons.

The Child Nutrition Discretionary Grants Limited Availability (CFDA No. 10.579) - Administrative Review and Training (ART) grants are available to State agencies to conduct additional administrative reviews of selected local educational agencies, and to provide funding for state agencies to be used for oversight and training of administrative personnel on application, certification, verification, meal counting, and meal claiming procedures. Equipment Assistance grants are available to States agencies for providing equipment to improve school food services.

The Fresh Fruit and Vegetable Program (CFDA No. 10.582) assists States, through cash grants, in providing free fresh fruits and vegetables to elementary schools with high percentages of children that receive free or reduced-price meals through the National School Lunch Program.

The Economic, Social, and Political Development of the Territories Grant (CFDA No. 15.875) empowers insular communities by improving the quality of life, creating economic opportunity and promoting efficient and effective governance in the U. S. territories of Guam, American Samoa, the U.S. Virgin Islands, and the Commonwealth of the Northern Mariana Islands as well as the three Freely Associated States: The Federated States of Micronesia, the Republic of the Marshall Islands, and the Republic of Palau.

The Adult Education – Basic Grants to States (CFDA No. 84.002) funds local programs of adult education and literacy services, including workplace literacy services, family literacy services, and English literacy and integrated English literacy-civics education programs. Participation in these programs is limited to adults and out-of-school youths aged 16 and older who do not have a high school diploma or equivalent and who are not enrolled or required to be enrolled in a secondary school under State law.

The Special Education – Grants to States (CFDA No. 84.027) provides grants to assist States in providing special education and related services to all children with disabilities

The Impact Aid Program (CFDA No. 84.041) provides financial assistance to local educational agencies (LEAs) where affected by Federal activities, i.e., where the tax base of a district is reduced through the Federal acquisition of real property (Section 7002, ESEA), and where the presence of certain children living on Federal property places a financial burden on the LEAs that educate them (Sections 7003 and 7007, ESEA).

The School Safety National Activities (CFDA No. 84.184) (formerly, Safe and Drug-Free Schools and Communities-National Programs) improves students' safety and well-being during and after the school day.

The Consolidated Grant to the Outlying Areas (CFDA No. 84.403) makes an annual consolidated grant to assist an Insular Area in carrying out one or more State-administered formula grant programs of the Department. (i.e., -ESEA,Title I, Part A-Grants to LEAs; ESEA,Title I, Section 1003(g), - School Improvement Grants; ESEA,Title II, Part A-Teacher Quality Grants; ESEA,Title III, English Language Acquisition Grants; ESEA, Title IV, Part B-21st Century Community Learning Centers Grants; ESEA,Title V, Part A-State Grants for Innovative Programs; Adult Education and Family Literacy Act (AEFLA)-Section 243-Adult Education State Administered Program grants; Perkins Act, Title I-Career and Technical Education Basic State Grants; ESEA,Title VI, Part A-State Assessments; McKinney-Vento Homeless Assistance Act-Title VII-B Grants; ESEA, Title II, Part, B-Mathematics and Science Partnerships grants; ESEA, Title VI, Part B, Rural and Low-Income School Program.

Department Personnel: Virgin Islands Department of Education (VIDE)

POSITION TITLE	FTE
Administrative Staff	
Chief of Staff	1.00
Commissioner	1.00
Confidential Asst to the Comm Executive Assistant	1.00 1.00
Executive Secretary	1.00
Administrative Secretary	1.00
Chauffeur Custodial Worker I	1.00 1.00
Custodial Worker II	1.00
Executive Asst to Commissioner	1.00
Activity - Administrative Staff	10.00
Human Resource	
Director of Personnel	1.00
Human Resources Generalist Labor Relations Specialist	6.00 1.00
Personnel Relations Admin	4.00
System Analyst II	2.00
Human Resource Assistant II	1.00
Activity - Human Resource	15.00
Special Nutrition	1.00
Administrative Secretary I Financial Control Officer	1.00 1.00
State Dire Special Nutrition	1.00
Federal Commodities Officer	2.00
Nutrition Program Asst	3.00
Activity - Special Nutrition	8.00
Cultural Education Dir Cultural Education	1.00
Community Outreach Specialist	1.00 1.00
Activity - Cultural Education	2.00
Public Information Office	
Dir Public Relations	1.00
Public Information Officer	1.00
Activity - Public Info. Office	2.00
Administration	
Attorney Legal Counsel Paralegal	2.00 1.00
Activity - Administration	3.00
Budget Control	
Financial Control Officer	1.00
Financial Analyst	2.00
Activity - Administration	3.00
Payroll Operations	,
Accountant II Accountant III	1.00
Accountant III Administrative Officer III	1.00 1.00
Dir Payroll Operations	1.00
Payroll Audit Clerk I	3.00
Payroll Audit Clerk II Payroll Audit Clerk III	1.00
Activity - Payroll Operations	2.00 10.00
Madia 9 Tashualawa 0 awai	
Media & Technology Services Executive Assistant	1.00
Sports/Athletics Dev Director	1.00
Activity - Media & Tech. Svc.	2.00

I: Virgin Islands Departr	nent
POSITION TITLE	FTE
Administration	
Chief Internal Auditor	1.00
Compliance Monitor	1.00
Program Manager	1.00
State Director Special Ed Director Internal Audit	1.00
Activity - Administration	5.00
Activity 40601	
Accountant II	1.00
Administrative Officer I	2.00
Administrative Officer II	2.00
Administrative Officer III Driver/Messenger	1.00
Custodial Worker II	2.00
Education Diagnostic Coord	1.00
Paraprofessional	37.00
School Bus Operator	2.00
School Bus Oper Spec Ed (Pscp) School Social Worker	11.00 6.00
Special Education Supervisor	1.00
Special Education Spvr Transit	2.00
Special Education Teacher	7.00
Speech Therapist	3.00
Supervisor Spec Ed Elementary District Dir Special Education	1.00
Administrative Assistant	1.00
Administrative Secretary I	1.00
Administrative Secretary II	1.00
Speech Pathologist	2.00
Sign Language Interpreter Super Pupil Transportation	1.00 1.00
Activity 40601	88.00
Administration	
Deputy Comm Of Fiscal & Admin	1.00
Federal Grants Manager	2.40
State Ombudsman Officer Program Manager	1.00
Contract Specialist	2.85
Purchase Order Analyst	1.00
Executive Assistant	1.00
Financial Control Officer	1.00
Dir Fin Reporting/Prog Qual Ass Activity - Administration	1.00 12.25
Activity - Administration	12.23
Federal Grants and Audit	1.00
Dir Federal Grants& Audit Federal Grants Manager	1.00 0.60
Program Manager	0.00
Activity - Federal Grants and Audit	1.75
Business Office	
Dir Business & Budget Affairs	2.00
Accountant III	1.00
Administrative Officer III Accounts Payable Specialist	1.00 6.00
Financial Analyst	3.00
Activity - Business Office	13.00
Raphael O. Wheatley Skill Ctr	
Custodial Worker II	1.00
Vocational Education Teacher	4.00
Activity -Raph. O. Wheatley Skill	5.00

, ,	
POSITION TITLE	FTE
Aux Serv Property & Procure	
Director of Procurement	1.00
Contract Administrator	1.00
Warehouse Manager	1.00
Procurement Assistant	1.00
Contract Specialist	3.00
Administrative Officer III	1.00
Laborer	3.00
Laborer II	3.00
Purchase Order Analyst	1.00
Receiving Officer	2.00
Stock Clerk	1.00
Truckdriver I	1.00
Truckdriver II	1.00 20.00
Activity - Aux Serv Property & Pro	20.00
Fixed Asset Activity Center	
Director of Asset Management	1.00
Fixed Assets Manager	1.00
Administrative Officer III	1.00
Fixed Asset Analyst	7.00
Activity - Fixed Asset Activity Cent	10.00
Curriculum &Technology	
Asst Commissioner	1.00
Executive Assistant	1.00
Program Manager	1.00
State Director of Assessment	1.00
Activity - Curriculum & Tech.	4.00
Operations Administration	
Program Manager	1.00
Stem Director	1.00
Activity - Operations Admin.	2.00
Took Dien Decemb 9 Fuel	
Test, Plan, Research & Eval Administrative Officer III	1.00
Dir Plan & Research & Eval	1.00
Research Analyst III	1.00
System Maintenance Admin.	1.00
Program Evaluation Specialist	1.00
Bi-Lingual Services	1.00
Bilingual Ed Eval Resource	1.00
Activity - Bi-Lingual Services	1.00
Instructional Technology	4.00
Technology Operations Manager	1.00
Network Systems Manager	4.00
Program Manager Network Technician	1.00 2.40
Technology Network Tech	1.20
Administrative Officer II	1.00
Systems Analysts I	1.60
Systems Analysts II	1.00
Help Desk Specialist	1.00
Activity - Instructional Tech.	14.20
Stoff Davolanmont 9 Training	
Staff Development & Training Program Manager	0.5
Director of Music	1.00
Activity -Staff Dev. & Training	1.50

POSITION TITLE	FTE	POSITION TITLE	FTE	POSITION TITLE	FTE
Adult Education		Secondary Program		Elementary Programs	
Administrative Officer I	1.00	Accountant	3.00	Elementary School Teacher	156.00
Administrative Officer III	2.00	Administrative Secretary I	5.00	School Monitor	15.00
Principal Principal	1.00	Asst Principal	12.00	Acting Principal	1.00
Registrar	1.00	Administrative Officer I	5.00	Custodial Worker I	9.00
School Monitor	1.00	Administrative Officer II	1.00	Custodial Worker II	16.00
Vocational Education Teacher	3.00	Administrative Officer III	2.00	Guidance Counselor	8.00
Activity - Adult Education	9.00	Computer Operator II	1.00	Paraprofessional	48.00
Activity - Addit Education	5.00	Computer Operator III	1.00	School Nurse	3.00
Raphael O. Wheatley Skill Ctr		Computer Technician	1.00	Librarian	5.00
Custodial Worker II	1.00	Custodial Worker I	3.00	Administrative Officer I	3.00
Vocational Education Teacher	4.00	Custodial Worker II	12.00	Administrative Officer II	9.00
Activity –Raph. O. Wheatley Skill	5.00		27.00		10.00
Activity - Kapii. O. Wileatiey Skill	5.00	Elementary School Teacher Guidance Counselor	12.00	Asst Principal	14.00
Curriculum 9 Instruction		Food Service Worker	2.00	Physical Education Teacher	
Curriculum & Instruction	1.00			Principal	6.00
Coordinator Elementary Prog.	1.00	JROTC Instructor	7.00	Administrative Secretary I	5.00
Coord Mathematics	1.00	Paraprofessional	21.00	Secondary School Teacher	8.00
Coordinator Sciences	1.00	PBX Operator/Receptionist	1.00	Vocational Education Teacher	3.00
Coordinator Social Studies	1.00	Physical Education Teacher	15.00	Kitchen Manager I	1.00
District Coord Bilingual Educ.	1.00	Principal	3.00	Special Education Teacher	3.00
Language Arts Coordinator	1.00	Registrar	6.00	District Director Interven Svs	2.00
Activity - Curriculum & Instruc.	6.00	Resource Specialist	1.00	Program Manager	1.00
		School Attendance Counselor	4.00	Career Specialist	2.00
Administration		School Monitor	28.00	Drug Free Schools Prev Assy	1.00
Deputy Insular Superintendent	1.00	School Nurse	2.00	School Attendance Counselor	2.00
Executive Assistant	1.00	Secondary School Teacher	75.00	Data Quality Manager	1.00
Insular Superintendent	1.00	Vocational Counselor	1.00	Administrative Officer III	0.50
Program Assistant	1.00	Vocational Education Teacher	46.00	Systems Analyst I	0.50
Program Manager	1.50	Librarian	1.00	Systems Analyst II	0.50
Dist. Dir. Curr. Instruction	1.00	Activity - Secondary Programs	98.00	Dir School Community Relations	1.00
Deputy Superintendent	1.00			Activity - Elementary Program	334.50
District Operations Manager	1.00				
Accountant I	2.00				
Administrative Assistant	1.00				
Administrative Officer II	1.00				
Administrative Officer III	4.50				
Driver/Messenger	1.00				
Audio-Visual Aide	2.00				
Computer Operator I	1.00				
Custodial Worker II	1.00				
District Coord Educational Tec	1.00				
Paraprofessional	2.00				
School Bus Safety Field Inspec	1.00				
Super Pupil Transportation	1.00				
Local Edu Agency Program Mgr	1.00				
Program Assistant	1.00				
Program Monitor	1.00				
Technology Network Tech	0.80				
System Analyst I	0.90				
System Analyst II	1.00				
Data Quality Manager	0.50				
Dir School Community Relations	1.00				
Activity – Admin.	34.20				
		TOTALS DEDARTMENT OF FOLICE	TION 2 202		
TOTALS - DEPARTMENT OF EDUCATION 2,283					



Department of Health



Administration

Emergency Medical Services

St. John Clinic

Operations

Financial Services Territory-Wide

Federal Programs Office

Administration – Administrative Services

Office of Human Resources

Preventive Health Administration

Alcohol, Drug Abuse and Mental Health Admin.

Long-Term Care Unit STT

Family Planning Services

Nutrition Services

Health Insurance and Medical Assistance

General Clinic

Venereal Disease Control

Health Planning, Research and Statistics

Computer and Communication

Health Professions Institute

Administration - Financial Services

Budget Control

Health Revenue Services

Transportation Services

Maintenance

Environmental Health Admin. STT/STX

Alcohol, Drug Abuse & Mental Health Services

Maternal Child Health & Children with Special Health Care Needs

Dental Health Services

Health Education

Community Health Administration

Supportive Services

Immunization

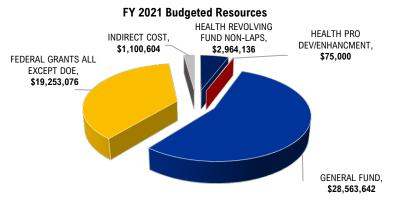
Organizational Type: Service and Social

Mission Statement

The Department of Health (DOH) reduces health risks, ensures access to quality health care and enforces health standards.

Scope and Overview

The Virgin Islands Department of Health conducts programs of preventative medicine to protect the health of residents and enforces public health statutes to prevent and suppress disease and injury.



Syllanger Langer Recommendation		2019	2020	2021
Agaropriated Funds	By Budget Category			Recommendation
General Fund	Appropriated Funds			
Personnel Services	Lapsing Funds			
Personnel Services	General Fund			
Supplies		14,116,629	15,340,531	13,437,240
Other Services 8,351,940 11,251,458 8,843,65 Capital Projects 83,944 322,903 17,700,915 28,563,64 Total - General Fund 27,930,915 2,653,64 322,903 1,018,152 2,653,64 Health Revolving Fund Non-Laps 364,252 1,118,152 1,115,00 1,115,00 1,028,152 1,115,00 1,033,33 1,034,41 1,033,33 1,033,33 1,034,41 1,033,33 1,034,41 1,034,41 1,034,41	Fringe Benefits		6,166,374	6,006,240
Utility Services	Supplies	513,713	988,049	276,525
Capital Projects 83,944 322,903 32,968,315 28,563,64 102,903 15,862,663,64 34,069,315 28,563,64 22,903,915 28,563,64 36,252 1,101,852 1,103,853 1,103,833 1,103,833 1,103,933 1,202,777 7,701,452 1,102,777 7,701,452 1,102,777 7,701,452 1,102,777 7,701,452 1,102,777 7,701,452 3,102,777 7,701,452 3,102,777 7,701,452 3,102,777 7,701,452 3,102,777 7,701,452 1,102,777 7,701,452 1,102,777 1,102,777 1,102,701 1,102,777 1,102,777 1,102,777 1,102,702 1,102,777 1,102,777 1,102,702 1,102,702 1,102,702 1,102,702 1,102,702 1,102,702 1,102,702 1,102,702 1,102,702 1,102,702		8,351,940	11,251,458	8,843,637
Total - General Fund		-		-
Habith Revolving Fund Non-Laps Supplies 364,252 1,018,152 1,115,000 1,150,000			· ·	20 500 240
Supplies	Total - General Fund	27,930,915	34,069,315	28,563,642
Supplies	Health Revolving Fund Non-Laps			
Utility Services		364,252	1,018,152	1,115,009
Capital Projects		1,582,146	2,039,838	1,633,377
Total - Health Revolving Fund Non-Laps 2,001,932 3,296,850 2,964,13	Utility Services	55,534	· ·	63,000
Total - Lapsing Funds 29,932,847 37,366,165 31,527,77 Total Appropriated Funds 29,932,847 37,366,165 31,527,77 Total Appropriated Funds Lapsing Funds La		-		152,750
Total Appropriated Funds 29,932,847 37,366,165 31,527,77 Non-Appropriated Funds Lapsing Funds Indirect Cost 4,87,73 (140,000) 4,87,73 1,000	Total - Health Revolving Fund Non-Laps	2,001,932	3,296,850	2,964,136
Non-Appropriated Funds Lapsing Funds	Total - Lapsing Funds	29,932,847	37,366,165	31,527,778
Non-Appropriated Funds Lapsing Funds	Total Appropriated Funds	29 932 847	37 366 165	31 527 778
Lapsing Funds		20,002,047	01,000,100	01,021,110
Personnel Services				
Personnel Services	Indivat Cost			
Fringe Benefits 129,447 (51,189) Supplies 32,628 (1,785) 10,00 (1,785) Supplies 32,628 (1,785) 10,00 (1,785) Utility Services 1 1,055,60 (1,785) Total - Indirect Cost 529,171 98,354 1,100,60 Emergency Services Supplies 271,907 329,770 297,07 (1,797) Supplies 271,907 329,770 297,07 (1,797) Supplies 271,907 329,770 297,07 (1,797) Cher Services 129,909 214,461 190,81 (1,798) Utility Service 1		3/18 713	(140,000)	
Supplies 32,628 11,785 10,00 Other Services 18,383 181,568 35,00 Utility Services - 109,760 Total - Indirect Cost 529,171 98,354 1,100,60 Emergency Services 271,907 329,770 297,07 Other Services 129,909 214,461 190,81 Utility Service - 1 Capital Projects 201,699 44,739 43,73 Total - Emergency Services Funds 603,515 588,970 531,62 Total - Lapsing 1,132,686 687,324 1,632,23 Multi-Year Funds				
Other Services 18,383 181,568 3,5,00 Utility Services - 1,055,60 2,055,60 Capital Projects 109,760 10,9760 1,005,60 Total - Indirect Cost 529,171 98,354 1,100,60 Emergency Services 271,907 329,770 297,07 Other Services 129,909 214,461 190,81 Utility Services 201,699 44,739 43,72 Total - Emergency Services Funds 603,515 588,970 531,62 Total - Lapsing 1,132,686 687,324 1,632,22 Multi-Year Funds 667,324 1,632,22 Multi-Year Funds 7 9,222,845 5,31,62 Federal Grants All Except Doe 8 7,322,332 2,433,33 Supplies 1,890,737 3,732,332 2,433,34 Supplies 1,150,752 10,556,248 5,154,55 Other Services 1,157,518 59,572 11,00 Utility Services 1,496,725 3,291,218 1,690,05 <tr< td=""><td></td><td></td><td></td><td>10.000</td></tr<>				10.000
Utility Services - 1,055,60 Capital Projects 109,760 1,100,60 Emergency Services 29,711 98,354 1,100,60 Supplies 271,907 329,770 297,07 Other Services 129,909 214,461 190,81 Utility Service - - Capital Projects 201,699 44,739 43,73 Total - Lapsing 1,132,686 687,324 1,632,22 Multi-Year Funds 8 4,810,771 9,222,845 5,331,02 Fringe Benefits 1,850,737 3,732,332 2,433,34 Supplies 1,850,737 3,732,332 2,433,34 Other Services 2,156,752 10,566,248 5,164,56 Utility Services 1,57,618 59,572 11,06 Utility Services 9,069,359 6,052,710 </td <td>• •</td> <td></td> <td>· · · /</td> <td>35,000</td>	• •		· · · /	35,000
Capital Projects Total - Indirect Cost 109,760 Total - Indirect Cost 1,100,60 Total - Indirect Cost Emergency Services 271,907 329,770 297,00 329,770 329,770 297,00 329,770 329		-	-	1,055,604
Emergency Services Supplies 271,907 329,770 297,07 297	•		109,760	,,
Supplies 271,907 329,770 297,07 0ther Services 129,909 214,461 190,8	Total - Indirect Cost	529,171	98,354	1,100,604
Supplies 271,907 329,770 297,07 0ther Services 129,909 214,461 190,8	Fmarnancy Sarvicas			
Other Services 129,909 214,461 190,81 Utility Service 2 - - Capital Projects 201,699 44,739 43,73 Total - Emergency Services Funds 603,515 588,970 531,62 Total - Lapsing 1,132,686 687,324 1,632,22 Multi-Year Funds Federal Grants All Except Doe Personnel Services 4,810,771 9,222,845 5,331,02 Fringe Benefits 1,850,737 3,732,332 2,433,34 Supplies 1,692,081 5,963,857 4,595,11 Other Services 2,156,752 10,556,248 5,154,56 Utility Services 157,518 59,572 11,00 Indirect Cost 1,496,725 3,291,218 1,690,03 Total - Federal Grants All Except Doe 21,233,943 38,878,782 19,253,07 Health Pro Dev/Enhancement - - - - - - - - - - - - - - - -		271 907	329 770	297 076
Utility Service Capital Projects 201,699 44,739 43,735 Total - Emergency Services Funds 603,515 588,970 531,62	• •	·	,	190,812
Total - Emergency Services Funds 603,515 588,970 531,62 Total - Lapsing 1,132,686 687,324 1,632,22 Multi-Year Funds Federal Grants All Except Doe Personnel Services 4,810,771 9,222,845 5,331,02 Fringe Benefits 1,850,737 3,732,332 2,433,34 Supplies 1,692,081 5,963,857 4,595,11 Other Services 2,156,752 10,556,248 5,154,56 Utility Services 157,518 59,572 11,00 Indirect Cost 1,496,725 3,291,218 1,690,03 Capital Projects 9,089,359 6,082,710 38,00 Total - Federal Grants All Except Doe 21,233,943 38,878,782 19,253,07 Health Pro Dev/Enhancement Fringe Benefits - - - Supplies 65,364 694,937 694,937 Other Services 1,999,498 632,158 75,00 Utility Services - 18,556 - Capital Projects	Utility Service	· -	, <u> </u>	
Total - Lapsing 1,132,686 687,324 1,632,22 Multi-Year Funds 4,810,771 9,222,845 5,331,02 Personnel Services 4,810,771 9,222,845 5,331,02 Fringe Benefits 1,850,737 3,732,332 2,433,34 Supplies 1,692,081 5,963,857 4,595,11 Other Services 2,156,752 10,556,248 5,154,56 Utility Services 157,518 59,572 11,00 Indirect Cost 1,496,725 3,291,218 1,690,05 Capital Projects 9,069,359 6,052,710 38,00 Total - Federal Grants All Except Doe 21,233,943 38,878,782 19,253,07 Health Pro Dev/Enhancement Fringe Benefits - - 18,556 Capital Projects 5,944 694,937 Other Services 1,994,948 632,158 75,00 Utility Services - 18,556 18,556 18,556 Capital Projects 5,900 81,164 75,00 75,00	Capital Projects	201,699	44,739	43,736
Multi-Year Funds Federal Grants All Except Doe Personnel Services 4,810,771 9,222,845 5,331,02 Fringe Benefits 1,850,737 3,732,332 2,433,34 Supplies 1,692,081 5,963,867 4,595,11 Other Services 2,156,752 10,556,248 5,154,56 Utility Services 157,518 59,572 11,00 Indirect Cost 1,496,725 3,291,218 1,690,03 Capital Projects 9,069,359 6,052,710 38,00 Total - Federal Grants All Except Doe 21,233,943 38,878,782 19,253,07 Health Pro Dev/Enhancement Fringe Benefits - - - Supplies 65,364 694,937 - Other Services 1,099,498 632,158 75,00 Utility Services - 18,556 - Capital Projects 5,900 81,164 - Total - Health Pro Dev/Enhancement 1,170,762 1,426,815 75,00 Total - Multi-Year Funds 22,404,705 40,305,597 19,328,07	Total - Emergency Services Funds	603,515	588,970	531,624
Federal Grants All Except Doe 4,810,771 9,222,845 5,331,02 Personnel Services 1,850,737 3,732,332 2,433,34 Supplies 1,692,081 5,963,857 4,595,11 Other Services 2,156,752 10,556,248 5,154,56 Utility Services 157,518 59,572 11,00 Indirect Cost 1,496,725 3,291,218 1,690,03 Capital Projects 9,069,359 6,052,710 38,00 Total - Federal Grants All Except Doe 21,233,943 38,878,782 19,253,07 Health Pro Dev/Enhancement Fringe Benefits - - 5,364 694,937 <td< td=""><td>Total - Lapsing</td><td>1,132,686</td><td>687,324</td><td>1,632,228</td></td<>	Total - Lapsing	1,132,686	687,324	1,632,228
Federal Grants All Except Doe 4,810,771 9,222,845 5,331,02 Personnel Services 1,850,737 3,732,332 2,433,34 Supplies 1,692,081 5,963,857 4,595,11 Other Services 2,156,752 10,556,248 5,154,56 Utility Services 157,518 59,572 11,00 Indirect Cost 1,496,725 3,291,218 1,690,03 Capital Projects 9,069,359 6,052,710 38,00 Total - Federal Grants All Except Doe 21,233,943 38,878,782 19,253,07 Health Pro Dev/Enhancement Fringe Benefits - - 5,364 694,937 <td< td=""><td>Multi-Year Funds</td><td></td><td></td><td></td></td<>	Multi-Year Funds			
Personnel Services 4,810,771 9,222,845 5,331,02 Fringe Benefits 1,850,737 3,732,332 2,433,33 Supplies 1,692,081 5,963,857 4,595,11 Other Services 2,156,752 10,556,248 5,154,56 Utility Services 157,518 59,572 11,00 Indirect Cost 1,496,725 3,291,218 1,690,03 Capital Projects 9,069,359 6,052,710 38,00 Total - Federal Grants All Except Doe 21,233,943 38,878,782 19,253,07 Health Pro Dev/Enhancement -				
Fringe Benefits 1,850,737 3,732,332 2,433,34 Supplies 1,692,081 5,963,857 4,595,11 Other Services 2,156,752 10,556,248 5,154,56 Utility Services 157,518 59,572 11,00 Indirect Cost 1,496,725 3,291,218 1,690,03 Capital Projects 9,069,359 6,052,710 38,00 Total - Federal Grants All Except Doe 21,233,943 38,878,782 19,253,07 Health Pro Dev/Enhancement Fringe Benefits - Supplies 65,364 694,937 Other Services 1,099,498 632,158 75,00 Utility Services 5,900 81,164 Total - Health Pro Dev/Enhancement 1,170,762 1,426,815 75,00 Total - Health Pro Dev/Enhancement 2,2404,705 40,305,597 19,328,07 Total Non- Appropriated Funds 23,537,391 40,992,921 20,960,30 decays and supplies of the services	•	4.810.771	9.222.845	5.331.023
Supplies 1,692,081 5,963,857 4,595,11 Other Services 2,156,752 10,556,248 5,154,56 Utility Services 157,518 59,572 11,00 Indirect Cost 1,496,725 3,291,218 1,690,03 Capital Projects 9,069,359 6,052,710 38,00 Total - Federal Grants All Except Doe 21,233,943 38,878,782 19,253,07 Health Pro Dev/Enhancement Fringe Benefits - - - Supplies 65,364 694,937 - Other Services 1,099,498 632,158 75,00 Utility Services - 18,556 - Capital Projects 5,900 81,164 - Total - Health Pro Dev/Enhancement 1,170,762 1,426,815 75,00 Total - Multi-Year Funds 22,404,705 40,305,597 19,328,07 Total Non- Appropriated Funds 23,537,391 40,992,921 20,960,30				2,433,340
Utility Services 157,518 59,572 11,00 Indirect Cost 1,496,725 3,291,218 1,690,03 Capital Projects 9,069,359 6,052,710 38,00 Total - Federal Grants All Except Doe 21,233,943 38,878,782 19,253,07 Health Pro Dev/Enhancement Fringe Benefits - - Supplies 65,364 694,937 Other Services 1,099,498 632,158 75,00 Utility Services - 18,556 Capital Projects 5,900 81,164 Total - Health Pro Dev/Enhancement 1,170,762 1,426,815 75,00 Total - Multi-Year Funds 22,404,705 40,305,597 19,328,07 Total Non- Appropriated Funds 23,537,391 40,992,921 20,960,30				4,595,116
Indirect Cost	• •			5,154,562
Capital Projects 9,069,359 6,052,710 38,00 Total - Federal Grants All Except Doe 21,233,943 38,878,782 19,253,07 Health Pro Dev/Enhancement Fringe Benefits - - Supplies 65,364 694,937 Other Services 1,099,498 632,158 75,00 Utility Services - 18,556 - Capital Projects 5,900 81,164 - Total - Health Pro Dev/Enhancement 1,170,762 1,426,815 75,00 Total - Multi-Year Funds 22,404,705 40,305,597 19,328,07 Total Non- Appropriated Funds 23,537,391 40,992,921 20,960,30	•	·	, ,	11,000
Total - Federal Grants All Except Doe 21,233,943 38,878,782 19,253,07 Health Pro Dev/Enhancement Fringe Benefits - Supplies 65,364 694,937 694,937 694,937 694,937 694,937 694,937 694,937 694,937 694,937 694,937 694,937 694,937 694,937 694,937 694,937 694,937 694,937 694,937 794,000 79				1,690,035
Health Pro Dev/Enhancement Fringe Benefits - Supplies 65,364 694,937 Other Services 1,099,498 632,158 75,00 Utility Services - 18,556 Capital Projects 5,900 81,164 Total - Health Pro Dev/Enhancement 1,170,762 1,426,815 75,00 Total - Multi-Year Funds 22,404,705 40,305,597 19,328,07 Total Non- Appropriated Funds 23,537,391 40,992,921 20,960,30	·		, ,	38,000 19,253,07 6
Fringe Benefits - - Supplies 65,364 694,937 694,937 694,937 75,00 75,00 6032,158 75,00 </td <td>·</td> <td>,200,010</td> <td>22,210,102</td> <td>. 3,200,010</td>	·	,200,010	22,210,102	. 3,200,010
Supplies 65,364 694,937 Other Services 1,099,498 632,158 75,00 Utility Services - 18,556 18,556 Capital Projects 5,900 81,164 1,170,762 1,426,815 75,00 Total - Health Pro Dev/Enhancement 1,170,762 1,426,815 75,00 19,328,07 Total - Multi-Year Funds 22,404,705 40,305,597 19,328,07 19,328,07 Total Non- Appropriated Funds 23,537,391 40,992,921 20,960,30				
Other Services 1,099,498 632,158 75,00 Utility Services - 18,556 18,556 Capital Projects 5,900 81,164 1,170,762 1,426,815 75,00 Total - Health Pro Dev/Enhancement 1,170,762 1,426,815 75,00 19,328,07 Total - Multi-Year Funds 22,404,705 40,305,597 19,328,07 Total Non- Appropriated Funds 23,537,391 40,992,921 20,960,30	9	- 264	604 027	
Utility Services - 18,556 Capital Projects 5,900 81,164 Total - Health Pro Dev/Enhancement 1,170,762 1,426,815 75,00 Total - Multi-Year Funds 22,404,705 40,305,597 19,328,07 Total Non- Appropriated Funds 23,537,391 40,992,921 20,960,30	• •		· ·	75 NN
Capital Projects 5,900 81,164 Total - Health Pro Dev/Enhancement 1,170,762 1,426,815 75,00 Total - Multi-Year Funds 22,404,705 40,305,597 19,328,07 Total Non- Appropriated Funds 23,537,391 40,992,921 20,960,30		1,033,430	· ·	7 5,000
Total - Health Pro Dev/Enhancement 1,170,762 1,426,815 75,00 Total - Multi-Year Funds 22,404,705 40,305,597 19,328,07 Total Non- Appropriated Funds 23,537,391 40,992,921 20,960,30	•	5.900	· ·	
Total Non- Appropriated Funds 23,537,391 40,992,921 20,960,30	·			75,000
	Total - Multi-Year Funds	22,404,705	40,305,597	19,328,076
Rudget Category Total 52 470 220 70 220 220 52 400 00	Total Non- Appropriated Funds	23,537,391	40,992,921	20,960,304
DUUUEI MAIEUUIV 1914 10 703 030 57 488 112	Budget Category Total	53,470,238	78,283,830	52,488,082

Department Activities: Department of Health (DOH)

Activity 7000 Administration/Org 70080 Operations/Org 70100 Financial Services/Org 70130 Budget Control/Administrative Services/Org 70400 Preventive Health Administration

Functional Statement

The Administrative Services Unit provides support in the areas of human resources, budget preparation and expenditure oversight, contract administration and facilities management.

Activity 70010 Health Planning, Research and Statistics Functional Statement

The Health Planning, Research and Statistics, Bureau of Vital Statistics and Research Unit, records and preserves the territory's birth and death events and incidences of cancer. The Office of Licensure and Health Planning promotes the delivery of essential health care services and the containment of healthcare costs. The office cultivates an understanding that the health care system through the Certificate of Need Process and ascertains competency of care via the licensure of health care professionals, the enforcement of standards of practice

Key Performance Indicator	Target	Estimate
Registration of births within 5 working days	90%	90%
Registration of deaths within 5 working days	90%	90%
Issuance of death certificates	50%	50%
Issuance of birth certificates	50%	50%
Percent of registered deaths report	100%	100%
Percentage of cancer mortality reported as primary or secondary cause of deaths	15%	15%

and the dissemination of information to practitioners and the public.

Activity 70020 Emergency Medical Services

Functional Statement

The Emergency Medical Services Division plays a vital role in the Emergency first responder network as it manages the ambulance system, sets standards for the delivery of emergency medical services territory wide, provides timely and appropriate treatment, care and transport to the next point of care, and conducts trainings for all first responders in both the public and private sectors.

Key Performance Indicator	Target	Estimate
Maintain/reduce standard Territorial requirement for Trauma on scene	10 mins	10 mins
Maintain/reduce standard Territorial requirement for medical on scene	20 mins	20 mins

Activity 70030 Computer and Communication Functional Statement

The Computer and Communication, Health Information Technology Unit, provides information technology support with maintaining the network and servers,

Key Performance Indicator	Target	Estimate
Increase implementation of Electronic Health Records management system throughout Department by 15% annually to full implementation	7	7

ensuring off-site accessibility, and enabling rapid and secure exchange of information among and between healthcare providers.

Activity 70050 St. John Clinic

Functional Statement

The St. John Clinic, also known as Morris DeCastro

Ensure clinic services are provided a minimum of 5 days a week for eight hours a day 40/hrs. 40hrs

Clinic, houses the Emergency Medical Services Division and the Community Health Services program, including Mental Health, Women's Health, Immunization, Women Infant and Children, Maternal and Child Health, Medical Assistance Program and Sexually Transmitted Diseases/Human Immunodeficiency Virus Clinics.

Activity 70060 Risk Management

Functional Statement

The Risk Management Unit processes medical malpractice claims against healthcare providers in the territory. It distinguishes itself as a comprehensive healthcare protection fund committed to loss prevention, risk management, and litigation management. It assists hospitals, healthcare facilities, and insured healthcare professionals improve the quality of patient care by minimizing exposure to risk.

Activity 70100 Financial Services

Functional Statement

The Division of Financial Services (DFS) Unit manages the Department of Health's expenditures and conducts financial activities. DFS, under the direction of the Department of Health's Chief Financial Officer (CFO) provides support pertinent to human resources planning, budget preparation, expenditure control, payroll preparation, contract administration, facilities management and oversight of financial records.

Activity 70110 Financial Services Territory-wide

Functional Statement

The Financial Services Unit manages departmental expenditures including payroll and maintains all financial records and coordinates and monitors financial activities. This Division is also under the umbrella of the Chief Financial Officer with the responsibility to coordinate territorial financial services. In efforts to improve accountability and to create a culture that encourages the exercise of fair judgment and initiative in pursuit of organizational goals, the Unit hopes to place all fiscal officers under its direct supervision. This will encourage a culture of teamwork and active collaboration in problem-solving, decision-making and achievement of common goals.

Activity 70130 Budget Control

Functional Statement

The Budget Control Office main function is to prepare the department's annual budget by reviewing and consolidating budget proposals from different programs and activities. Analyze information and Prepare necessary documents for budget hearing. Review legislative ACTs authorizing the level of spending appropriated. Maintain records of monthly and quarterly allotments release to the programs. Verify Personnel Requisitions for funding and certify Notice of Personnel Actions. Monitor the level of spending to determine if an appropriation transfer is necessary.

Activity 70140 Federal Programs Office

Functional Statement

The Federal Programs Office ensures that each program operates within prescribed laws. OFG determines which projects are appropriate to pursue through submission of new grant applications. The office oversees federally funded projects portfolios, processes financial reimbursement draw-downs for goods and services procured, manages the indirect cost administrative budget and formulates monthly and quarterly cash management reports.

Activity 70150 Health Revenue Services

Functional Statement

The Health Revenue Services Unit bills and collects revenues. Revenue results from contributions to malpractice insurance by healthcare providers, issuance of birth and death certificates, income from clinical services, payments for food handlers and business permits, and fines associated with non-compliance to regulatory statutes.

Activity 70300 Administration – Administrative Services

Functional Statement

The Administrative Services Unit provides oversight for the operations, maintenance, security and transportation units.

Activity 70310 Transportation Services

Functional Statement

Transportation Services Unit is a part of the Division of Support Services. The Unit provides transportation and mail delivery services for the DOH. The Unit maintains a fleet of

Key Performance Indicator	Target	Estimate
Increase/maintain vehicular in-house fixes verse outsourced	50%	50%

vehicles used in the delivery of packages and equipment and provides shuttle services for Department of Health staff.

Activity 70320 Office of Human Resources

Functional Statement

The Office of Human Resources provides quality human resource services to attract, develop, motivate and retain a diverse workforce within a supportive work environment. This is accomplished with an emphasis on customer service.

Activity70330 Maintenance

Functional Statement

The Maintenance Unit provides housekeeping and facilities maintenance including the overall security and protection of visitors and employees.

Activity 70420 Environmental Health Services Functional Statement

The Division of Environmental Health performs inspections of food service establishments, issues health permits, conducts general sanitation inspections of private homes and businesses, and responds to a variety of public health complaints. The Division is also responsible for vector control activities.

Key Performance Indicator	Target	Estimate
Inspect and regulate environmental health permitted facilities annually	40%	40%
Increase education and communication to health permitted facilities owners and operators.	20%	20%
Decrease response time to environmental health related complaints.	30%	30%

Activity70430/70430 Alcohol, Drug Abuse & Mental Health Administration

Functional Statement

The Division of Mental Health, Alcoholism and Drug Dependency provide mental health and substance abuse services territory-wide. These services include substance abuse treatment and prevention, crisis intervention, outreach, case management, rehabilitation and counseling.

Key Performance Indicators	Target	Estimate
Percent of homeless and re- institutionalization measures utilized	70%	70%
Percent of diverted individuals from homelessness to other more expensive systems of care.	100%	100%

Activity 70450 Long-Term Care Unit – STT Functional Statement

The Long-Term Care Unit, also known as the Eldra Shulterbrandt Residential Facility (ESF), provides 24-hour

Key Performance Indicator	larget	Estimate
Percent of individuals successfully rehabilitated and reintroduced into society	100%	100%

comprehensive treatment in a secure setting to severely mentally ill adults on a voluntary and involuntary basis.

Activity 70460 Maternal Child Health and Children with Special Health Care Needs Services Functional Statement

The MCH and CSHCN Services program promotes quality healthcare for women, children and families, including children with special health care needs.

Key Performance Indicator	Target	Estimate
Ensure each newborn receives a hearing screen within the first thirty (30) days	80%	80%
Ensure newborn genetic screening is performed prior to hospital discharge.	85%	85%
Increase quality, availability and effectiveness of early childhood home visiting programs designed to strengthen families in the Virgin Islands utilizing evidence-based home visiting models by expanding services territory wide in addition to the formerly identified targeted at-risk communities outlined in the self-study by September 30, 2019 – September 29, 2020.	60/100	60/100
Provide quality, availability and effective clinical care service programs designed to meet the special needs of the Zika Child population by November 29, 2019.	150/242	150/242
Reduce the percent of infants who are lost to follow-up after not passing a physiologic newborn hearing screening examination prior to discharge from the newborn nursery by utilizing targeted and measurable interventions annually.	900/1000	900/1000
To increase access to screening, assessment and referral to appropriate services to children birth to eight years of age to ensure that children enter school with appropriate social, emotional, cognitive, and physical skills they need to be successful in their academic environment by September 30, 2023	0 to 10,000 (Population of Zero to age 8)	0 to 10,000 (Population of Zero to age 8)
To provide screening, assessment, clinical care and referral to appropriate services to children birth to 21 years of age to ensure that children enter school with appropriate social, emotional, cognitive, and physical skills they need to be successful in management of their health care and daily life.	4,000/10,000	4,000/10,000

Activity 70470 Family Planning Services Functional Statement

The Family Planning Program provides affordable reproductive health to individuals and families services to women, men and adolescents with priority for services granted

Key Performance Indicator	Target	Estimate
Efficiently track the number of women ages 15-44 at risk of unintended pregnancy utilizing the most effective method of contraception verses the long-acting reversible contraceptive (LARC) methods	85%	85%

to individuals from low-income families. These services include, contraceptive services, pregnancy testing and counseling, services to help clients achieve pregnancy, basic infertility services, STD services, preconception health services, and breast and cervical cancer screening. The Family Planning Program also prioritizes identifying and serving individuals, families, and communities in need of, but not currently receiving family planning services, through outreach.

Activity 70500 Health Education Functional Statement

The Health Education Unit provides public health education and conducts disease prevention activities Territory- wide.

Key Performance Indicator	Target	Estimate
Increase the number of community outreach events to 4 per annum	2	2
Increase the number of chronic disease self- management classes offered in the territory to 7 per annum	5	5
Increase public awareness surrounding chronic disease prevention by increasing the number of media campaigns to 4 per annum	2	2

Activity 70530 General Clinic Functional Statement

The DOH Community Health Clinics provide general preventive health services, as well as primary health care to individuals with limited access to such care.

Key Performance Indicator	Target	Estimate
Increase percentage of clients treated for diabetes, hypertension and cardiovascular disease by 20% annum	75%	75%

Activity 70540 Supportive Services Functional Statement

The Supportive Services focuses on specific risk factors and associated interventions to address chronic diseases.

Key Performance Indicator	Target	Estimate
Participate in a minimum of five (5) community outreach activities aimed chronic disease prevention	2	2
Implement at least two (2) interventions aimed at diabetes, hypertension and cardiovascular disease risk factors	2	2

Activity 70560 Venereal Disease Control Functional Statement

The STD/HIV/TB Division is responsible for preventing and controlling the spread of sexually transmitted infections (STI). The focus of the unit is to ensure screenings are performed territory-wide, diagnoses of positive STI test results are reported, and persons with positive STI test results receive treatment; additionally, educating the community and facilitating prevention outreach activities.

Key Performance Indicator	Target	Estimate
Increase outreach and treatment to partners of persons diagnosed with positive STI test results	50%	50%
Access to STI services: percentage of people offered an appointment, or walk-in, within 48 hours of contacting an STI provider	90%	90%
Increase training of HIV/STD Disease Investigators to report STD/HIV cases via STD/HIV data portals by 50%	90%	90%
Competence to deliver services: percentage of staff delivering STI services who have successfully completed competency-based training, according to their scope of practice, and fulfilled relevant update requirements	50%	50%
Sexual history: percentage of individuals accessing services with STI concerns who have a sexual history and STI/HIV risk assessment made by the STI service provider	90%	90%
STI testing: percentage offer and uptake of HIV testing for people having a first STI check (screen)	70%	70%

Activity 70570 Immunization Functional Statement

The Immunization Unit immunizes infants, children, adolescents, adults and persons traveling to other countries and increases access to affordable vaccination services through federal and local funding. The Unit also participates in educating healthcare providers and the general population about vaccine-preventable diseases.

Key Performance Indicator	Target	Estimate
Percent of immunizations given in outreach/total number of immunizations given during the month	75%	75%
Outreach sessions completed during the month in the territory/outreach sessions planned	2	2
Number of vaccine stock-out during the month	0	0
Percent of vials of vaccine discarded because they were frozen or expired	20%	20%
Percent of all vaccine utilized for immunization procured of assured quality annually	85%	85%

Activity 70630 Surveillance Infectious Disease

Functional Statement:

The Surveillance Infectious Disease Unit builds capacity in five key areas: 1) investigation response and reporting; 2) surveillance to drive public health action; 3) laboratory services; 4) health information systems; and 5) coordination and collaboration. Key public health disease priorities include Zika and Arboviruses, Influenza, and vaccine preventable diseases and all reportable diseases.

Department Federal Grants: Department of Health (DOH)

Department of Health – Federal CFDA

Special Supplemental Nutrition Program for Women, Infants, and Children (CFDA No. 10.557) provides low-income pregnant, breastfeeding and postpartum women, infants, and children to age five who have been determined to be at nutritional risk, supplemental nutritious foods, nutrition education, and referrals to health and social services at no cost. WIC also promotes breastfeeding as the feeding method of choice for infants, provides substance abuse education and promotes immunization and other aspects of healthy living. The Food and Nutrition Service (FNS) pays the cost of specified supplemental foods provided to WIC participants, and the specified nutrition services and administration (NSA) costs, including nutrition assessments, blood tests for anemia, nutrition education, breastfeeding promotion, and health care referrals.

Special Education-Grants for Infants and Families (CFDA No. 84.181) provide grants that assist with the implementation and maintenance of a comprehensive, multidisciplinary, interagency system for early intervention services to infants and toddlers with disabilities and their families.

Hospital Preparedness Program (HPP) and Public Health Emergency Preparedness (PHEP) Aligned Cooperative Agreements (CFDA No. 93.074) provide resources that support public health departments and healthcare systems/organizations in demonstrating measurable and sustainable progress toward achieving public health and healthcare emergency preparedness capabilities that promote prepared and resilient communities.

Maternal and Child Health Federal Consolidated Programs (CFDA No. 93.110) carry out maternal and child health (MCH) projects of regional and national significance; conduct training and research; conduct genetic disease testing, counseling, and information development and dissemination programs; screen newborns for sickle cell anemia, and other genetic disorders; and support comprehensive hemophilia diagnostic and treatment centers.

Project Grants and Cooperative Agreements for Tuberculosis Control Programs (CFDA No. 93.116) assist State and local health agencies with carrying out tuberculosis (TB) control activities designed to prevent transmission of infection and disease. That includes finding all cases of active tuberculosis and ensuring completion of therapy; finding and screening persons who have had contact with TB patients and ensuring completion of appropriate treatment, and conducting surveillance and public health laboratory activities.

Emergency Medical Services for Children (CFDA No. 93.127) supports demonstration projects for the expansion and improvement of emergency medical services, for children who need treatment for trauma or critical care.

Cooperative Agreements to States/Territories for the Coordination and Development of Primary Care Offices (CFDA No. 93.130) coordinates resources contributing to primary care service delivery and recruitment and retention workforce issues that meet the needs of medically-underserved populations through health centers and other community-based providers.

Injury Prevention and Control Research and State and Community Based Programs (CFDA No. 93.136) support injury control research, integrate aspects of engineering, public health, behavioral sciences, medicine, engineering, health policy, economics, to prevent and control injuries more effectively, apply and evaluate rigorously current and new interventions that focus on the prevention and control of injuries and bring the expertise of Injury Control Research Centers o bear on the development of effective public health programs for injury control.

Projects for Assistance in Transition from Homelessness (PATH) (CFDA No. 93.150) provide financial assistance to states for individuals who are suffering from mental illness, substance abuse and homelessness. The services are outreach screening and diagnostic, rehabilitation, alcohol and drug treatment, staff training, case management, residential settings and referrals for primary health services, job training, educational services, and housing services.

Family Planning Services (CFDA No. 93.217) provides educational, counseling, comprehensive medical and social services necessary to enable individuals to determine freely the number and spacing of their children. This reduces maternal and infant mortality and promotes the health of mothers and families.

Substance Abuse and Mental Health Services Projects of Regional and National Significance (CFDA No. 93.243) prioritizes substance abuse treatment. Grants and cooperative agreements develop projects for treatment, training and technical assistance; foster the health and development of children; and integrate primary care services into publicly funded community mental health centers and behavioral health settings.

Universal Newborn Hearing Screening (CFDA No. 93.251) supports programs in developing a comprehensive and coordinated system of care targeted at ensuring that newborns and infants receive appropriate, timely services of continuous screening, evaluation, diagnosis and early intervention.

Immunization Cooperative Agreements (CFDA No. 93.268) assist communities in establishing and maintaining preventive health service programs to immunize individuals against vaccine-preventable diseases (including measles, rubella, poliomyelitis, diphtheria, pertussis, tetanus, hepatitis B, hepatitis A, varicella, mumps, Hemophilus influenza type b, influenza, and pneumococcal pneumonia).

Epidemiology and Laboratory Capacity for Infectious Diseases (ELC) (CFDA No. 93.323) protects the public health and safety by enhancing the capacity to detect effectively, respond, prevent and control known and emerging (or re-emerging) infectious diseases. The program provides financial and technical resources to (1) strengthen epidemiologic capacity; (2) enhance laboratory capacity; (3) improve information systems; and (4) enhance collaboration among epidemiology, laboratory, and information systems components of public health departments.

Behavioral Risk Factor Surveillance System (CFDA No. 93.336) provides assistance to maintain and expand health surveillance on the behaviors of the general adult population that contribute to the occurrences and prevention of chronic diseases, injuries, and other public health threats through the Behavioral Risk Factor Surveillance System (BRFSS). In addition, it collects, analyzes and disseminates data to assess trends, plan, evaluate program priorities and target relevant population groups.

Affordable Care Act (ACA) Maternal, Infant, and Early Childhood Home Visiting Program (CFDA No. 93.505) strengthens activities carried out under Title V, improves coordination of services for at-risk communities, and provides comprehensive services to improve outcomes for families who reside in at-risk communities. The primary strategy for the delivery of services remains voluntary evidence-based home visiting is the primary strategy to deliver services. A nurse, social worker, parent educator, or other paraprofessional regularly visits an expectant mother or father, new parent, or primary caregiver of a young child from birth to kindergarten entry to support and strengthen the parent-child relationship and well-being of the family.

Preventive Health and Health Services Block Grant funded solely with Prevention and Public Health Funds (PPHF) (CFDA No. 93.758) provides resources that improve the health status of the population by conducting activities of the nation's Healthy People objectives, rapidly responding to emerging health threats, providing emergency

medical services, excluding most equipment purchases, providing services for sex offense victims including prevention activities, and coordinating related administration, education, monitoring and evaluation activities.

Cancer Prevention and Control Programs for State, Territorial and Tribal Organizations' (CFDA No. 93.898), seek efficiencies across the management and operations of cancer prevention and control programs, focus on high-burden cancers with evidence-based, scalable interventions that already exist and can be broadly implemented, develop organized screening programs that are more effective and efficient than current opportunistic approaches, and maintain high-quality cancer registries and expand their application in prevention and screening.

HIV Care Formula Grants (CFDA No. 93.917) enables the territory to improve the quality, availability, and organization of a comprehensive continuum of HIV/AIDS health care, treatment, and support services for eligible individuals living with Human Immunodeficiency Virus (HIV) disease.

HIV Prevention Activities - Health Department Based (CFDA No. 93.940), assists in meeting the cost of establishing and maintaining Human Immunodeficiency Virus (HIV) prevention programs.

Assistance Programs for Chronic Disease Prevention and Control (CFDA No. 93.945) works with health agencies and other public and private nonprofit organizations in planning, developing, integrating, coordinating, or evaluating programs to prevent and control chronic diseases, monitors the major behavioral risks associated with the ten leading causes of premature death and disability in the United States including cardiovascular diseases, and establishes new chronic disease prevention programs like Racial and Ethnic Approaches to Community Health (REACH), State Nutrition, Physical Activity and Obesity Programs (NPAO).

Block Grants for Community Mental Health Services (CFDA No. 93.958) provide financial assistance to States and Territories to carry out the plan for providing comprehensive community mental health services to adults with a serious mental illness and to children with a serious emotional disturbance.

Block Grants for Prevention and Treatment of Substance Abuse (CFDA No. 93.959) provide financial assistance to states and territories to support projects for the development and implementation of prevention, treatment and rehabilitation activities directed to the diseases of alcohol and drug abuse.

Preventive Health Services -Sexually Transmitted Diseases Control Grants (CFDA No. 93.977) emphasize the development and implementation of nationally uniform prevention and control programs which focus on the core public health functions of assessment, assurance and policy development. The program includes surveillance activities, including the reporting, screening, and follow up persons diagnosed with STDs, and disease intervention activities to find cases and notify and refer exposed partners to STD into care.

Maternal and Child Health Services Block Grant to the States (CFDA No. 93.994) enables states to plan, promote, coordinate and evaluate health care for pregnant women, mothers, infants, and children who do not have access to adequate health care. Special Supplemental Nutrition Program for Women, Infants, and Children (CFDA No. 10.557) provides low-income pregnant, breastfeeding and postpartum women, infants, and children to age five who have been determined to be at nutritional risk, supplemental nutritious foods, nutrition education, and referrals to health and social services at no cost. WIC also promotes breastfeeding as the feeding method of choice for infants, provides substance abuse education and promotes immunization and other aspects of healthy living. The Food and Nutrition Service (FNS) pays the cost of specified supplemental foods provided to WIC participants, and the specified nutrition services and administration (NSA) costs,

including nutrition assessments, blood tests for anemia, nutrition education, breastfeeding promotion, and health care referrals.

Special Education-Grants for Infants and Families (CFDA No. 84.181) provide grants that assist with the implementation and maintenance of a comprehensive, multidisciplinary, interagency system for early intervention services to infants and toddlers with disabilities and their families.

Hospital Preparedness Program (HPP) and Public Health Emergency Preparedness (PHEP) Aligned Cooperative Agreements (CFDA No. 93.074) provide resources that support public health departments and healthcare systems/organizations in demonstrating measurable and sustainable progress toward achieving public health and healthcare emergency preparedness capabilities that promote prepared and resilient communities.

Maternal and Child Health Federal Consolidated Programs (CFDA No. 93.110) carry out maternal and child health (MCH) projects of regional and national significance; conduct training and research; conduct genetic disease testing, counseling, and information development and dissemination programs; screen newborns for sickle cell anemia, and other genetic disorders; and support comprehensive hemophilia diagnostic and treatment centers.

Project Grants and Cooperative Agreements for Tuberculosis Control Programs (CFDA No. 93.116) assist State and local health agencies with carrying out tuberculosis (TB) control activities designed to prevent transmission of infection and disease. That includes finding all cases of active tuberculosis and ensuring completion of therapy; finding and screening persons who have had contact with TB patients and ensuring completion of appropriate treatment and conducting surveillance and public health laboratory activities.

Emergency Medical Services for Children (CFDA No. 93.127) supports demonstration projects for the expansion and improvement of emergency medical services, for children who need treatment for trauma or critical care.

Cooperative Agreements to States/Territories for the Coordination and Development of Primary Care Offices (CFDA No. 93.130) coordinates resources contributing to primary care service delivery and recruitment and retention workforce issues that meet the needs of medically-underserved populations through health centers and other community-based providers.

Injury Prevention and Control Research and State and Community Based Programs (CFDA No. 93.136) support injury control research, integrate aspects of engineering, public health, behavioral sciences, medicine, engineering, health policy, economics, to prevent and control injuries more effectively, apply and evaluate rigorously current and new interventions that focus on the prevention and control of injuries and bring the expertise of Injury Control Research Centers o bear on the development of effective public health programs for injury control.

Projects for Assistance in Transition from Homelessness (PATH) (CFDA No. 93.150) provide financial assistance to states for individuals who are suffering from mental illness, substance abuse and homelessness. The services are outreach screening and diagnostic, rehabilitation, alcohol and drug treatment, staff training, case management, residential settings and referrals for primary health services, job training, educational services, and housing services.

Family Planning Services (CFDA No. 93.217) provides educational, counseling, comprehensive medical and social services necessary to enable individuals to determine freely the number and spacing of their children. This reduces maternal and infant mortality and promotes the health of mothers and families.

Substance Abuse and Mental Health Services Projects of Regional and National Significance (CFDA No. 93.243) prioritizes substance abuse treatment. Grants and cooperative agreements develop projects for treatment, training, and technical assistance; foster the health and development of children; and integrate primary care services into publicly funded community mental health centers and behavioral health settings.

Universal Newborn Hearing Screening (CFDA No. 93.251) supports programs in developing a comprehensive and coordinated system of care targeted at ensuring that newborns and infants receive appropriate, timely services of continuous screening, evaluation, diagnosis, and early intervention.

Immunization Cooperative Agreements (CFDA No. 93.268) assist communities in establishing and maintaining preventive health service programs to immunize individuals against vaccine-preventable diseases (including measles, rubella, poliomyelitis, diphtheria, pertussis, tetanus, hepatitis B, hepatitis A, varicella, mumps, Hemophilus influenza type b, influenza, and pneumococcal pneumonia).

Epidemiology and Laboratory Capacity for Infectious Diseases (ELC) (CFDA No. 93.323) protects the public health and safety by enhancing the capacity to detect effectively, respond, prevent and control known and emerging (or re-emerging) infectious diseases. The program provides financial and technical resources to (1) strengthen epidemiologic capacity; (2) enhance laboratory capacity; (3) improve information systems; and (4) enhance collaboration among epidemiology, laboratory, and information systems components of public health departments.

Behavioral Risk Factor Surveillance System (CFDA No. 93.336) provides assistance to maintain and expand health surveillance on the behaviors of the general adult population that contribute to the occurrences and prevention of chronic diseases, injuries, and other public health threats through the Behavioral Risk Factor Surveillance System (BRFSS). In addition, it collects, analyzes and disseminates data to assess trends, plan, evaluate program priorities and target relevant population groups.

Affordable Care Act (ACA) Maternal, Infant, and Early Childhood Home Visiting Program (CFDA No. 93.505) strengthens activities carried out under Title V, improves coordination of services for at-risk communities, and provides comprehensive services to improve outcomes for families who reside in at-risk communities. The primary strategy for the delivery of services remains voluntary evidence-based home visiting is the primary strategy to deliver services. A nurse, social worker, parent educator, or other paraprofessional regularly visits an expectant mother or father, new parent, or primary caregiver of a young child from birth to kindergarten entry to support and strengthen the parent-child relationship and well-being of the family.

Preventive Health and Health Services Block Grant funded solely with Prevention and Public Health Funds (PPHF) (CFDA No. 93.758) provides resources that improve the health status of the population by conducting activities of the nation's Healthy People objectives, rapidly responding to emerging health threats, providing emergency medical services, excluding most equipment purchases, providing services for sex offense victims including prevention activities, and coordinating related administration, education, monitoring and evaluation activities.

Cancer Prevention and Control Programs for State, Territorial and Tribal Organizations' (CFDA No. 93.898), seek efficiencies across the management and operations of cancer prevention and control programs, focus on high-burden cancers with evidence-based, scalable interventions that already exist and can be broadly implemented, develop organized screening programs that are more effective and efficient than current opportunistic approaches, and maintain high-quality cancer registries and expand their application in prevention and screening.

HIV Care Formula Grants (CFDA No. 93.917) enables the territory to improve the quality, availability, and organization of a comprehensive continuum of HIV/AIDS health care, treatment, and support services for eligible individuals living with Human Immunodeficiency Virus (HIV) disease.

HIV Prevention Activities - Health Department Based (CFDA No. 93.940), assists in meeting the cost of establishing and maintaining Human Immunodeficiency Virus (HIV) prevention programs.

Assistance Programs for Chronic Disease Prevention and Control (CFDA No. 93.945) works with health agencies and other public and private nonprofit organizations in planning, developing, integrating, coordinating, or evaluating programs to prevent and control chronic diseases, monitors the major behavioral risks associated with the ten leading causes of premature death and disability in the United States including cardiovascular diseases, and establishes new chronic disease prevention programs like Racial and Ethnic Approaches to Community Health (REACH), State Nutrition, Physical Activity and Obesity Programs (NPAO).

Block Grants for Community Mental Health Services (CFDA No. 93.958) provide financial assistance to States and Territories to carry out the plan for providing comprehensive community mental health services to adults with a serious mental illness and to children with a serious emotional disturbance.

Block Grants for Prevention and Treatment of Substance Abuse (CFDA No. 93.959) provide financial assistance to states and territories to support projects for the development and implementation of prevention, treatment and rehabilitation activities directed to the diseases of alcohol and drug abuse.

Preventive Health Services -Sexually Transmitted Diseases Control Grants (CFDA No. 93.977) emphasize the development and implementation of nationally uniform prevention and control programs which focus on the core public health functions of assessment, assurance and policy development. The program includes surveillance activities, including the reporting, screening, and follow up persons diagnosed with STDs, and disease intervention activities to find cases and notify and refer exposed partners to STD into care.

Maternal and Child Health Services Block Grant to the States (CFDA No. 93.994) enables states to plan, promote, coordinate and evaluate health care for pregnant women, mothers, infants, and children who do not have access to adequate health care.

Department Personnel: Department of Health (DOH)

POSITION TITLE	FTE	POSITION TITLE	FTE	POSITION TITLE	FTE
Administration		Emergency Medical Services		Health Revenue Services	
Administrative Specialist	1.00	Administrative Assistant	1.00	Data Entry Operator II	1.00
Commissioner	1.00	Boatman	1.00	Hsptl Account Billing Special	5.00
Confidential Aide to the Comm	1.00	Emergency Medical Tech - Basic	20.00	Hospital Cashier	6.00
Contract Administrator	1.00	Emergency Med Tech - Inter	12.00	Service Representative Coord	2.00
Deputy Commissioner	2.00	Emergency Med Tech - Paramedic	11.00	Activity - Health Revenue Svc	14.00
Deputy Commissioner HR&LR	1.00	Emergency Med Tech - Supervisor	2.00		
Dir Public Relations	0.80	Ems Coordinator	2.00	Administration - Adm Svc	
Deputy Commissioner, H.P.P.E.	1.00	EMT Training Officer	2.00	Administrative Specialist	1.00
Executive Assistant	2.00	Activity - Emergency Medical Svc.	51.00	Dir Facility Management	1.00
Executive Chauffeur	1.00			Deputy Commissioner	1.00
Terr Asst Commission	1.00	Computer and Communications		Asst Dir Hospital Plant Maint	1.00
Chief Legal Counsel	1.00	Dir Information Technology	1.00	Activity - Administration Adm Svc	4.00
Special Assistant to The Comm.	1.00	Executive Admin Specialist	1.00		
Executive Admin Specialist	1.00	Systems Analyst II	1.00	Transportation Services	

f Procurement Officer	1.00	Systems Programmer	1.00	Chauffeur	2.00
sor	1.00	Activity - Computer and Comm.	4.00	Activity - Transportation Svc.	2.00
icensure & Prof Boards	1.00				
ninistrative Officer I	1.00	St. John Clinic		Administrative Aide	1.00
vity - Administration	19.80	Administrative Aide	1.00	Dir Human Resources	1.00
		Chauffeur	1.00	Human Resource Coordinator	1.00
I Non-Operational MISC		Security Guard	2.00	Human Resources Assistant	1.00
ninistrative Officer I	1.00	Activity - St. John Clinic	4.00	Activity - District Personnel Office	4.00
cutive Director	1.00				
cutive Management Officer	1.00	Transportation Services		Maintenance	
pliance Administrative Off	1.00	Chauffeur	2.00	Carpenter	1.00
vity - DOH Non-Operational Misc	4.00	Activity - Transportation Services	2.00	Custodial Worker	11.00
				Custodial Worker I	1.00
PIn R & Stats		Financial Svcs Ter		Electrician	1.00
ninistrative Specialist	1.00	Accountant I	1.00	General Maintenance Foreman	2.00
/ital Statistics	1.00	Administrative Assistant	2.00	Hp General Maintenance Worker	2.00
stant Dir Vital Statistics	1.00	Administrative Officer III	1.00	Hospital Telephone Operator	1.00
ninistrative Officer III	1.00	Director	1.00	Housekeeping Attendant I	1.00
istrar	1.00	Asst Dir Of Financial Services	1.00	PBX Operator/Receptionist	1.00
stical Clerk II	1.00	Chief Financial Officer	1.00	Plumber	1.00
Statistic Prog Asst	1.00	Clerk II	1.00	Security Guard Refrigeration Mechanic	10.00
vity - HIth PIn R & Stats	7.00	Federal Grants & Prog Monitor Federal Grants Manager	1.00	Activity - Maintenance	1.00 33.00
I Non-Operational Misc		Payroll Supervisor	2.00	Activity - Maintenance	33.00
ninistrative Officer I	1.00	Payroll/Purchasing Officer	1.00	Central Stores	
cutive Director	1.00	Activity - Financial Svcs Ter	13.00	Hospital Plant Gen Mnt Foreman	2.00
cutive Management Officer	1.00	Activity - I mancial Svcs Tel	13.00	Hospital Plant Maint Mechanic	1.00
apliance Administrative Off	1.00	Budget Control		Activity - Central Stores	3.00
vity - DOH Non-Operational MISC	4.00	Dept Budget Control Officer	1.00	7. String Contract Stores	0.00
nty Bon non operational info		Financial Management Officer	1.00		
rgency Medical Services		Activity - Budget Control	2.00	Administration - PHS	
ninistrative Assistant	1.00			Public Health Physician IV	0.25
man	1.00	Federal Programs Office		Dir Public Health Prep	0.50
rgency Medical Tech - Basic	20.00	Dir Federal Grants	1.00	Activity - Administration - PHS	0.75
rgency Med Tech - Inter	12.00	Federal Grants Coord Specialist	1.00	_	
rgency Med Tech - Paramedic	11.00	Program Manager	1.00	Environmental Health	
rgency Med Tech - Supervisor	2.00	Senior Health Program Analyst	1.00	Environmental Health Director	1.00
Coordinator	2.00	Activity - Federal Programs Office	4.00	Asst Director of Environ. Health	1.00
Training Officer	2.00			Administrator	1.00
vity - Emergency Medical Services	51.00	Long Term Care Unit		Terr Clinical Psychiatrist	1.00
		Asst Dir M H Residential Fac	1.00	Child & Adolescent Psychiatrist	1.00
hol Drug Abuse Prog Adm		Certified Nursing Assistant	3.00	Medical Director	1.00
ninistrator	1.00	Head Nurse	1.00	Activity - Environmental Health	6.00
ctor Mental Health	1.00	Licensed Practical Nurse	3.00		
Clinical Psychiatrist	1.00	Mental Health Worker lii	1.00	MCH - CC Services	
d & Adolescent Psychiatrist	1.00	Staff Nurse	5.00	Certified Nursing Assistant	2.00
gram Manager	1.00	Activity - Long Term Care Unit	14.00	Head Nurse	3.00
Director	1.00			Staff Nurse	2.00
vity - Alcohol Drug Abuse Prog Adn	6.00	Undefined		Public Health Nurse	1.00
		Terr Lnkage To Care Coordinator	0.50	P H Physician/Pediatrician	1.00
port Services	4.00	Case Management Planner	0.50	Activity - MCH - Cc Services	9.00
		'		F 11 PL	
		•		-	4.00
_				· ·	1.00
					0.84
•					1.00
		·		Activity - ramily Planning	2.84
•		_		A Davin Ale Mantal II Co	
		Activity - Underined	1.40		1.00
		Administration			1.00
			1.00		1.00 1.00
					1.00
Dir Of Comm Disease lical Director rd Fam Planng & Inferl Prev bunt Clerk III lic Health Physician IV Head Nurse iffied Nursing Assistant d Nurse Insed Practical Nurse lical Records Clerk II se Practitioner gram Administrator	1.00 1.00 0.53 1.00 1.00 1.00 3.00 1.00 3.00 1.00 2.00	Disease Interv Specialist I Disease Interv Specialist II Health Outreach Worker Nurse Practitioner Coordinator Administrative Services Disease Intervention Spec HIV Surveillance Prog Assist Activity - Undefined Administration Territorial Cancer Registrar Dir Primary Health Care	1.00 1.00 0.50 0.20 0.70 2.00 1.00 7.40	Family Planning Services Certified Nursing Assistant Health Outreach Worker Licensed Practical Nurse Activity - Family Planning A, Drug Ab, Mental H Sv Alcoholism & Narc Counselor II Mental Health Worker III Unit Leader Registered Nurse	

Staff Nurse	4.00	Administration Officer III	1.00	Substance Abuse Outreach Wrkr	2.00
Staff Nurse Midwife	1.00	Dir Public Health Prep	0.75	Records Management Officer	1.00
Ph Physician II	2.00	Preparedness Officer Assistant	1.00	Activity - A, Drug Ab, Mental H	7.00
Public Health Physician	2.00	Dir Public Relations	0.20		
Activity - Support Services	25.53	Dep Dir Plann & Preparedness	1.00	MCH CC Services	
		Emergency Planner	1.00	Program Manager	2.00
Venereal Disease Control		Activity - Administration	6.95	Community Outreach Worker	1.00
Terr Dir Of Comm Disease	0.28			Territory Assistant Dir MCH	1.00
Public Health Physician III	0.12	WIC Administration		Executive Admin Specialist	2.00
Disease Interv Specialist II	2.00	Dir WIC Program	1.00	Family Care Coordinator	2.00
Activity - Venereal Disease Control	2.40	Asst Director	1.00	Director of MCH & CSHCN	1.00
		Help Desk Specialist	1.00	Administrative Assistant	1.00
Family Planning Services		Nutrition Aide	10.00	Case Management Planner	2.00
Coord Fam Planning & Inferl Prev	0.47	Nutrition Edu & Training Coord	1.00	Data Entry Operator II	1.00
Family Plan Srv Rep & Data Spc	2.00	Nutrition Program Assistant	1.00	Financial Management Officer	1.00
Licensed Practical Nurse	1.00	Office Manager	1.00	Licensed Practical Nurse	1.00
Nurse Practitioner	1.00	Vendor Monitor	1.00	License Prac Nurse I	1.00
Program Administrator	1.00	Nutrition Program Specialist	1.00	Medical Social Worker	1.00
Activity - Family Planning Services	5.47	Accountant I	1.00	Nurse Practitioner	0.60
		Nutritionist III	1.00	Office Manager	1.00
Supportive Services		Breast Feeding Counselor	5.00	Physical Therapy Assistant	1.00
Special Asst To Comm/Homeless	1.00	Activity - WIC Administration	25.00	Program Administrator	1.00
Administrative Officer II	1.00			Data Quality Registration Clerk	2.00
Terr Linkage to Care Coordinator	0.50	Support Services		Staff Nurse	2.00
Terr Dir Of Comm Disease	0.12	Administrative Specialist	1.00	Public Health Nurse	3.00
Case Management Planner	0.50	Influenza Surveillance Officer	1.00	Project Director	1.00
Nurse Practitioner	0.20	Surveillance Officer	1.00	P H Physician/Pediatrician	1.00
Activity - Supportive Services	3.32	Entomologist	1.00	Public Health Nurse Supervisor	2.00
		Epidemiologist	4.00	Newborn Hearing Screening Tec	1.00
Tuberculosis		Territorial Laboratory Dir	1.00	Dir Admin/Business Mgmt	1.00
Terr TB DC & P Coordinator	1.00	Administrative Officer III	0.80	Territorial Fiscal Coordinator	1.00
Activity - Tuberculosis	1.00	Health Outreach Officer	0.50	Adolescent Coordinator	1.00
		Coordinator Administrative Services	0.30	Adult Coordinator	1.00
Collaborative Chronic Disease		Program Manager	1.50	Data Entry Operator IV	1.00
Administrative Officer III	0.10	Vector Control Technician	1.00	Activity - MCH CC Services	37.60
Program Manager	0.30	Activity - Support Services	13.10		
Terr Director Chronic Disease	0.50			Tobacco Use Prevention Ctrl	
Activity - Collab. Chronic Disease	0.90			Administrative Officer III	0.10
				Program Manager	0.70
				Terr Director Chronic Disease	0.50
				Activity - Tobacco Use Prev. Ctrl	1.30

Department of Human Services



Maintenance & Transportation-Commissioner Office Personnel & Labor Relations Office of the Legal Counsel Homes & Nutrition (Home of the Aged & Nutrition for the Elderly) Adult Protective Services Vocational Rehabilitation Services

Pre-School Services

Youth Rehabilitation Center Food Stamp

JOBS

Office of Intake and Emergency

Executive Office

Fiscal & Administrative Operations
Research and Resource Development

Socio-Recreation

Lucinda Millin and Whim Gardens Special Services

Intervention Services

Administration – Financial Programs Energy Assistance Administration Office of Child Care & Regulatory Services **Planning and Development**

Management Evaluation
Administration Senior Citizens' Affairs

Elderly Social Services

Admin. Disabilities and Rehabilitation Services Administration Children, Youth and Families Youth Promotion & Delinquency Prevention Program

Income Maintenance General Social Services

Bureau of Licensing

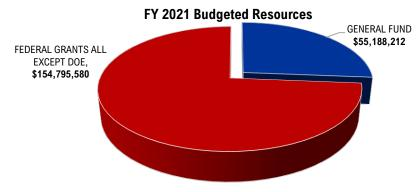
Organizational Type: Service

Mission Statement

The Department of Human Services (DHS) provides social services that enhances the quality of life for individuals and families with diverse needs.

Scope and Overview

The Department of Human Services serves as the State Agency for all publicly financed, social service programs, except those of public health and housing programs, and provides services to the poor, the disabled, the juvenile delinquent, the elderly, and the low-income family. Moreover, it serves as the authorized agency for protection and care of abused and neglected children and coordinates activities of the Inter-Agency Council on Homelessness.



By Budget Category	2019	2020	2021
	ACTUALS	BUDGET	RECOMMENDATION
Appropriated Funds Lapsing Funds			
General Fund	40.004.470	00.447.004	47.050.750
Personnel Services	18,261,178	22,147,934	17,352,759
Fringe Benefits	7,099,509	10,183,272	8,921,718
Supplies Other Services	1,583,382	2,088,309	841,587
Centennial (M2029)	19,827,625	38,102,283	28,012,148 25,000
Capital Projects	529,991	1,894,528	35.000
Total - General Fund	47,301,685	74,416,326	55,188,212
	,001,000	, ,	33,133,212
Internal Revenue Matching			
Total - Internal Revenue Matching			
Total - Lapsing Funds	47,301,685	74,416,326	55,188,212
Total Appropriated Funds	47,301,685	74,416,326	55,188,212
Non-Appropriated Funds			
Lapsing Funds			
Indirect Cost			
Personnel Services	129,882	-	-
Fringe Benefits	64,327	-	-
Supplies	962	-	-
Other Services	250	-	-
Total - Indirect Cost	195,421	-	-
Pharmacy Assist to Aged			
Supplies	19,849	_	-
Other Services	1,142,174	3,549,628	2,055,346
Total - Pharmacy Assist To Aged	1,162,023	3,549,628	2,055,346
Home/Aged Revolving			
Supplies	_	_	_
Other Services	250,949	333,834	238,000
Total - Home/Aged Revolving	250,949	333,834	238,000
Total - Lapsing Funds	1,608,393	3,883,462	2,293,346
Multi-Year Funds			
Crisis Intervention Fund	1,436,209	1,232,540	_
Other Services	1,436,209	1,232,540	_
Total - Crisis Intervention Fund	1,400,200	1,202,040	
Federal Grants All Except Doe			
Personnel Services	13,520,494	2,043,420	13,362,898
Fringe Benefits	5,749,648	971,581	6,762,491
Supplies	923,643	235,002	922,539
Other Services	107,319,997	167,902,835	132,437,080
Utility Services	113,194	-	- 102, 107,000
Indirect Cost	556,833	264,068	989,074
Capital Projects	296,396	6,537,408	321,498
Total - Federal Grants All Except Doe	128,480,204	177,954,314	154,795,580
Total - Multi-Year Funds	129,916,413	179,186,854	154,795,580
Total Non-Appropriated Funds	131,524,806	183,070,316	157,088,926
Budget Category Total	178,826,491	257,486,642	212,277,138
Duuget vategory rotal	170,020,451	237,400,042	212,211,130

Department Activities: Department of Human Services (DHS)

Activity 72000 Maintenance and Transportation-Commissioner's Office

Functional Statement

The Maintenance and Transportation Unit delivers services to consumers through the coordination of a comprehensive system of physical plant upkeep. This component maintains a comprehensive fleet management system that supports all departmental programs.

Activity 72001 Legal Counsel

Functional Statement

The Office of Legal Counsel provides advice and identifies legal issues.

Activity 72010 Executive Office

Functional Statement

The Executive Office ensures the effective and efficient operation of four divisions, three offices, three 24-hour residential facilities and all administrative service activities.

Activity 72020 Planning and Operations

Functional Statement

The Planning and Operations Unit provides technical support to the Division of Family Assistance programs – Supplemental Nutritional Assistance Program and the Temporary Assistance for Needy Families program, to ensure federal compliance with governing regulations.

Activity 72020 Management Information Systems (MIS) and Operations

Functional Statement

The MIS Unit supports the delivery of services to consumers with communication and technology planning.

Activity 72030 Human Resources, Labor Relations and Payroll Operations Functional Statement

The Human Resources and Labor Relations Office provides overall administration for all areas of personnel human resources and labor relations, including managing vacancies and staffing levels, maintaining an effective performance management system, ensuring compliance with collective bargaining agreements, handling dispute and grievance resolutions, providing training and development, and promoting good employee relations. The Office of Human Resources and Labor Relations also provides overall administration for the payroll operations of the agency.

Key Performance Indicators	Baseline
Improve upon recruitment and retention measures	10%
Turnover of employees; total time served verses staff recruited	10%

Activity 72040 Fiscal and Budgetary Affairs

Functional Statement

The Office of Fiscal and Budget Affairs oversees account and budget controls for all activities. It submits all financial reports, draws federal funds and audits records.

Key Performance Indicators	Baseline
Timely reporting filings	90%
Timely invoice processing	90%
Timely responses to audit	90%

Activity 72050 Management Evaluation

Functional Statement

The Management Evaluation Unit reviews the implementation of the Supplemental Nutritional Assistance Program to ensure compliance with federal regulations.

Activity 72060 Office of the Legal Counsel

Functional Statement

The Office of the Legal Counsel oversees fair hearings for households and individuals aggrieved by any action of the department and administers the Interstate Compact on the Placement of Children which serves as clearing point for all interstate home study requests and requests for interstate placement. The office also administers the Criminal Victims Compensation Program.

Activity 72070 Research and Resource Development

Functional Statement

Research and Resource Development provides statistical grant information and program management support that enables the department to remain responsive to its client population and community stakeholders.

Activity 72100 Administration – Senior Citizens' Affairs

Functional Statement

The Administration-Senior Citizens' Affairs Unit provides administrative oversight, planning, coordination and direction of all Programs for disabled adults and the elderly. These Programs include protective services, nutrition, information and referral, in-home services, family care giver services, employment services, socio-recreational, support and volunteer programs.

Increase the number of clients served over the prior year	10%

Activity 72110 Home and Nutrition (Homes of the Aged and Nutrition Program for the Elderly)

Functional Statement

The Homes of the Aged unit provides twenty-four (24)-hours, year-round residential care, including nursing and support

Key Performance Indicator	Baseline
Number of applications requested for	SEE BELOW
service verses number of recipients (see	FOR REVISED
below revision of KPI)	KPI
Complete assessments of new	
applications for the nutrition program	90%
within 30-days (revised)	

services for frail elderly individuals. The Nutrition unit provides year-round meals for the home bound and at congregate sites via the Nutrition Program for the Elderly.

Activity 72120 Socio-Recreation

Functional Statement

The Socio-Recreation Unit operates Senior Citizens Centers for persons over sixty (60) years old who meet daily during the week for recreational, health, supportive, social, spiritual, and educational activities. It prevents social isolation and increases the well-being of the elderly.

Key Performance Indicator	Baseline
Increase recruitment and retention activities from prior year	15%

Activity 72130 Elderly Social Services

Functional Statement

The Elderly Social Services Unit is a combination of three (3) Programs that provide a variety of services to senior citizens. The Homemaker Services Program provides light housekeeping and chore services to disabled adults and frail, at-risk elderly persons; Information and Referral Services

Key Performance Indicators	Baseline
Increase volunteer participation within the program	20%
Increase the number of successful placements	15%

provides valuable information to senior citizens, seniors ID cards, and makes referrals to other internal and external services. SPAP serves persons sixty (60) years and older and provides assistance to procure prescription medication.

The Office provides oversight of two (2) federally funded Programs:

- 1. Foster Grandparents (Foster Grandparent volunteers provide one-on-one emotional support, mentoring and tutoring children with exceptional needs);
- 2. Retired and Senior Volunteer Program (RSVP strengthen public and nonprofit agencies by matching skilled volunteers with vital programs and services)

Activity 72131 Foster Grandparent Program

Functional Statement

The Foster Grandparent Program provides the opportunity for seniors age fifty-five and older to work on a oneon-one basis with children with special needs, providing each child with love and attention. Foster Grandparents assigned to various childcare agencies, institutions and schools work a minimum of twenty hours per week. Participants receive a stipend for their service.

Activity 72132 Retired Senior Volunteer Program (RSVP)

Functional Statement

The Retired Senior Volunteer Program seeks retired or semi- retired volunteers to provide services at senior centers, hospitals, schools and various government and private offices. The program provides reimbursement for meals and ground transportation to the volunteers.

Activity 72140 Adult Protective Services

Functional Statement

The Adult Protective Services Unit provides case management and protective services to disabled adults and elderly persons. All suspected cases of disabled adult and elder abuse,

Key Performance Indicator	Baseline
Address each referral of disabled adults/	
elderly abuse/neglect by population within	90%
48-hours	

exploitation and/or neglect, are referred to this Program. The Unit also processes applications for the Homes for the Aged.

Activity 72150 Senior Service Employment

Functional Statement

The Senior Community Service Employment Program (SCSEP) responds to the needs of older job seekers with barriers to employment. Authorized by the Older Americans Act, SCSEP provides unemployed, low-income adults fifity-five years and older with part-time employment at nonprofit, government and faith-based agencies. Working in their community service assignments, SCSEP participants earn income while they build their self-confidence and learn skills valued by local employers.

Activity 72160 Lucinda Millin and Whim Gardens

Functional Statement

The Lucinda Millin and Whim Gardens Homes provides supportive nursing care and assisted living for elderly persons who are semi-independent or need total care.

Activity 72300 Administration – Disabilities and Rehabilitation Services

Functional Statement

The Administration-Disabilities and Rehabilitation Services Unit provides territorial administrative oversight of the Vocational Rehabilitation, Independent Living and Supported Employment programs.

Activity 72310 Vocational Rehabilitation Services

Functional Statement

The Vocational Rehabilitation Services Unit provides local matching funds to the Federal Vocational Rehabilitation Program which assesses plans, provides transitional services to students with disabilities, and develops and offers vocational rehabilitation services to eligible individuals with disabilities to enable them to prepare for, and engage in, gainful employment.

Key Performance Indicator	Baseline
Increase number of participants gainfully employed (DELETE – rehabilitation services to eligible individuals with disabilities to enable them to prepare for, and engage in, gainful employment.)	20

Activity 72320 DRS Special Services

Functional Statement

The Division of Rehabilitation Services is an adult vocational rehabilitation agency that helps individuals with disabilities obtain and maintain competitive employment.

Activity 72400 Administration – Children and Family Services Functional Statement

The Division of Children and Family Services ensures that children of the U.S. Virgin Islands are safe, in permanent homes, and their well-being is enhanced by supporting and strengthening their families as well as providing necessary services to the children.

Key Performance Indicator	Baseline
Increase frequency of home and school visits made by the protective unit	10%

Activity 72410 Pre-School Services

Functional Statement

The Pre-school Services Unit administers the Head Start Program, which provides a comprehensive Early Childhood Program for eligible low-income families. The Program utilizes the Childhood Observation Record (COR) assessment which measures children's progress in the following areas: Initiative,

Key Performance Indicator	Baseline
Increase number of children meeting pre/post assessment requirements	10%

Social Relations, Creative Representation, Movement and Music, Language and Literacy and Mathematics & Science.

Activity 72420 Evaluations & Diagnosis

Functional Statement

Evaluation and Diagnosis Unit interviews and observations children of the Children and Family Services activity. This ensures that diagnosis of psychiatric conditions and comprehensive treatment planning is complete and accurate.

Activity 72430 Juvenile Justice Services

Functional Statement

The Juvenile Justice Services Unit provides case management services to minors and their families in the Territory in accordance with appropriate federal and local statues. Services include juvenile justice, Persons in Need of

Key Performance Indicator	Baseline
Increase number of juveniles demonstrating successful compliance with probationary	10%
terms	

Supervision (PINS), pre-delinquents and pre-trial and post-trial services for juvenile offenders.

Activity 72440 Youth Rehabilitation Center

Functional Statement

The Youth Rehabilitation Center provides a twenty-four (24)-hour safe, secure detention facility for pre-trial male and female adjudicated youth, and youth transferred as adults for committing serious felonies.

Key Performance Indicator	Baseline
Maintain required number of TANF cases mandatory in the Work Participation Rate	50% 10%

Activity 72500 Administration – Division of Family Assistance

Functional Statement

Administration – The DFA administration implements federally and locally funded assistance programs in accordance with program regulations to meet established goal and objectives and provide assistance to the maximum number of citizens who meet the eligibility criteria.

Key Performance Indicator	Baseline
Reduce number of referrals for fraud cases per household	20%

Activity 72510 Public Financial Assistance

Functional Statement

The Public Financial Assistance Unit provides monthly cash assistance to all eligible individuals and families following federal and local regulations.

Key Performance Indicator	Baseline
Reduce federal Quality Control violations	20%

Activity 72520 Supplemental Nutrition Assistance Program (SNAP)

Functional Statement

The Supplemental Nutrition Assistance Program (SNAP) provides food benefits to the maximum number of eligible recipients in the territory, in accordance with Federal regulations.

Activity 72530 Energy Assistance

Functional Statement

The Energy Assistance Unit assists eligible low-income households in the territory with paying electricity bills and purchasing propane (cooking) gas.

Key Performance Indicator	Baseline
Percent completion of infrastructure developed to increase the accessibility of energy assistance	70%

Activity 72540 General Social Services

Functional Statement

General Social Services provides monthly cash assistance for the General Disability Programs following local regulations.

Activity 72550 J.O.B.S.

Functional Statement

The Jobs Unit enables TANF recipients to improve their employability and increase their self-sufficiency.

Activity 72600 Administration – Office of Child Care and Regulatory Services

Functional Statement

The Administration–Office of Child Care and Regulatory Services Unit is responsible for the administrative oversight of the Child Care Development Program.

Activity 72610 Bureau of Licensing

Functional Statement

The Office of Child Care is responsible for licensing and monitoring public and private Early Learning Programs and Youth Enhancement Programs in accordance with local and Federal health and safety regulations.

Key Performance Indicator	Baseline
Number of monitoring visits to licensed childcare facilities per year	4

Activity 72700 Office of Intake and Emergency Services

Functional Statement

The Office of Intake and Emergency Services accepts, screens, and investigates referrals, inquiries and reports of alleged abuse and neglect. The Office provides Emergency Welfare Services and Family Preservation Assistance to individuals and families who are at-risk or who need emergency services. The Office also assists with services for indigent burial requests. We also complete mainland as well as local child abuse/neglect background checks. The Office also offers presentations on child abuse/neglect reporting and issues of interest regarding child welfare to the community and our stakeholders.

Key Performance Indicator	Baseline
Increase classification of alleged child abuse and neglect cases reported and efficient investigations launched	95%

Activity 72800 Residential Services

Functional Statement

The Office of Residential Services coordinates residential placements of adults, adolescents and children with disabling

Key Performance Indicator	Baseline
Resourcefully accommodate all participants seeking placement(s)	90%

conditions or behaviors that require specialized residential treatment at facilities within the Virgin Islands as well as on the US mainland.

Activity 72901 Medical Assistance

Functional Statement

The Medical Assistance Program (MAP) provides health insurance coverage for the indigent population of the Virgin Islands through coverage of healthcare costs. The program provides timely payments to vendors rendering healthcare services to Medicaid recipients and maintains trend information on health status of enrolled recipients.

Key Performance Indicator	Baseline
Resourcefully accommodate all participants seeking placement(s) (revise to state "seeing eligibility & enrollment pending availability of funds")	28,000

Activity 72902 Medicaid Management Information System

Functional Statement

The Medicated Management Information System processes health claims through its centers for Medicare and Medicaid certified Medicaid Management Information System.

Activity 72912 Medical Assistance Program - Administrative

Functional Statement

The Medicaid Assistance Program-Administrative operates the daily functions of the program, including hiring and processing vendor contracts.

Activity 72180 Medical Assistance Program – Health Information Technology

Functional Statement

The Medical Assistance Program-Health Information Technology oversees the Electronic Health Records (HER) incentive. The HER offers financial support for eligible providers to adopt, implement or upgrade certified technology and meaningfully use the system.

Activity 72910 Medical Assistance Program - Prescription Drugs - Part D

Functional Statement

The Medical Assistance Program-Prescription Drugs-Part D, an optional benefit, provides drug coverage to eligible individuals of the Medicaid program.

Activity 72170 Medical Assistance Program – Eligibility and Enrollment

Functional Statement

The Medical Assistance Program-Eligibility and Enrollment assists state Medicaid agencies with streamlining and upgrading the eligibility systems for a seamless enrollment experience.

Department Federal Grants: Department of Human Services (DHS)

Department of Human Services – Federal CFDA

Supplemental Nutrition Assistance Program State Administrative Match (SNAP) (CFDA No. 10.561) provides federal financial participation to State agencies to operate the Supplemental Nutrition Assistance Program (SNAP). The program assists with finding employment through independent job searches and self-employment, training and support.

Crime Victim Compensation (CFDA No. 16.576) support state crime victim compensation programs. These programs help pay for some of the expenses resulting from crimes involving violence or abuse.

Senior Community Service Employment Program (SCSEP) (CFDA No. 17.235) fosters individual economic self-sufficiency, provides training in meaningful part-time opportunities for unemployed low-income persons who are age 55 years of age or older and increases the number of older persons who may enjoy the benefits of unsubsidized employment in both the public and private sectors.

Personal Responsibility Education Program (CFDA No. 93.092) educates adolescents and young adults on both abstinence and contraception for the prevention of pregnancy and sexually transmitted infections, including HIV/AIDS.

Temporary Assistance for Needy Families (CFDA No. 93.558) provides grants to States, Territories, the District of Columbia, and Federally recognized Indian Tribes operating that reduce dependency by promoting job preparation, work, and marriage.

Child Care and Development Block Grant (CFDA No. 93.575) allocates funding to states, territories, and tribes to provide childcare subsidies through grants and contracts with providers, as well as vouchers or certificates to low-income families. Access to childcare allows families to work, attend school, or enroll in training to improve the well-being of their families.

Head Start (CFDA No. 93.600) promotes school readiness by enhancing the social and cognitive development of low-income children through the provision of comprehensive health, educational, nutritional, social and other services and involves parents in their children's learning to make progress toward their educational, literacy and employment goals.

Social Services Block Grant (CFDA No. 93.667) enables each state to furnish social services best suited to the needs of the individuals and provide services directed toward one of the following five goals specified in the law. The goals are (1) To prevent, reduce, or eliminate dependency, (2) to achieve or maintain self-sufficiency, (3) to prevent neglect, abuse, or exploitation of children and adults, (4) to prevent or reduce inappropriate institutional care, and (5) to secure admission or referral for institutional care when other forms of care are not appropriate.

Children's Health Insurance Program (CFDA No. 93.767) provides funds to maintain and expand child health assistance to uninsured, low-income children, and at a state option, low-income pregnant women and legal immigrants. Three primary methods are coverage that defines the amount, duration, and scope of benefits, eligibility expansion children under the State's Medicaid program and reduction in the number of children eligible for Medicaid, CHIP and insurance affordability programs under the ACA.

Medicare Prescription Drug Program (CFDA No. 93.770) provides prescription drugs to Medicare beneficiaries through their voluntary participation in prescription drug plans, with an additional subsidy provided to lower-income beneficiaries.

Medical Assistance Program (MAP) (CFDA No. 93.778) provides financial assistance to States for payments of medical assistance of premiums, copayments and deductibles on behalf of qualified beneficiaries of cash assistance recipients, children, pregnant women, and the aged who meet income and resource requirements, and other categorically eligible groups.

The Retired and Senior Volunteer Program (RSVP) (CFDA No. 94.002) provides grants that support volunteers 55 years and older serving in a diverse range of activities that meet specific community needs and respond to the National Performance Measures.

The Foster Grandparent Program (FGP) (CFDA No. 94.011) provides grants to qualified agencies and organizations for the dual purpose of engaging persons 55 years of age or older, with limited incomes, in volunteer service to meet critical community needs; and to provide a high-quality volunteer experience that will enrich the lives of the volunteers. Program funds are used to support Foster Grandparents in providing supportive, person to person service to children with exceptional or special needs or in circumstances identified as limiting their academic, social, or emotional development.

Department Personnel: Department of Human Services (DHS)

POSITION TITLE	FTE	POSITION TITLE	FTE	POSITION TITLE	FTE
Fleet Manager	1.00	Chief Financial Officer	1.00	Program Director Socio Rec	1.00
Administrative Officer II	2.00	Executive Assistant	1.00	Dir Therapy Services	1.00
Asst Dir Of Maintenance	1.00	Office Assistant	1.00	Community Nutrition Aide I	1.00
Custodial Worker	4.00	Grants Administrator	1.00	Community Service Worker	1.00
Dir Maintenance	1.00	Asset & Inventory Manager	1.00	Project Coord	1.00
Dir Transportation	1.00	Accountant III	1.00	Social Service Aide I	2.00
General Maintenance Worker	1.00	Dir Financial Services	1.00	Social Service Aide III	1.00
Maintenance Engineer I	1.00	Financial Management Officer	1.00	SCA Socio Recreational Program	8.00
Senior Aide Chauffeur General Mechanic	19.00 1.00	Financial Manage Supervisor	1.00 9.00	Coordinator Special Services	1.00 0.30
Director of Maintenance	1.00	Activity - Fiscal & Budgetary Affairs	9.00	Director-Senior Volunteer Prog. Community Services Worker I/R	1.00
Activity - Maintenance & Trans.	33.00	Management Analyst	0.50	Homemaker Aide	10.00
7.00.01cg maintenance a riane.	00.00	Activity - FP Perform. Rep & Support	0.50	Super Social Services Asst	1.00
Legal Counsel	1.00	The state of the s		Field Office Manager	1.00
Executive Legal Assistant	1.00	Fair Hearings & Appeals Off	0.50	Activity - Elderly Social Services	14.30
Activity - Legal Counsel	2.00	Fraud Investigator	1.00		
		Activity - Fraud Admin. & Appeal	1.50	Dir Aging and Adult Svs	1.00
Deputy Comm Of Operations	1.00			Executive Administrative Asst	1.00
Asst Commissioner	2.00	Administrator Senior Citizen	1.00	Social Service Aide III	2.00
Commissioner	1.00	Dept'l Nutritionist	1.00 1.00	Social Worker I	1.00 1.00
Community Affairs Coord Contract Administrator	1.00 1.00	Nutrition Program Professional Senior Service Assistant	1.00	Social Worker II Social Worker III	2.00
Executive Assistant	2.00	Program Activities Director	1.00	Registered Nurse	3.00
Executive Assistant Executive Assistant	1.00	Outreach Expansion Service Dir	1.00	Activity - Elderly Protective Svc.	11.00
Executive Chauffeur	4.00	Special Asst Nurse Director	1.00	Activity - Liderly I folective ovc.	11.00
Assistant Fleet Manager	1.00	Administrative Coordinator	1.00	Asst Director SCSEP	1.00
Spec Aid to the Commissioner	1.00	Assistant Administrator	1.00	Activity - Sen. Comm Serv Employ.	1.00
Sp Asst to Comm/Dir Non-Profit	1.00	Activity - Office of Administration	9.00		
Admin Div of Juvenile Justice	1.00			Certified Nursing Assistant	8.00
Dir of Legis & Comm Affairs	1.00	Exec. Assistant to Deputy Commis.		Activity – Lucin. Millin/Whim Gard.	8.00
Dir of Strategic Ops & Plannin	1.00	Certified Nursing Assistant	28.00	A. L. D. O.V. D. L.	4.00
Office Manager	1.00	Cook II	3.00	Admin Dis & Voc Rehab	1.00
Receptionist	1.00	Dir Residential Service Food Service Worker	2.00 8.00	Activity - Drs Office Of Admin.	1.00
Activity - Executive Office	21.00	Institution Attendant	3.00	Rehabilitation Aide	1.00
Occu Health & Safety Specialist	1.00	Inst Food Service Worker	1.00	Rehabilitation Support Wrkr I	1.00
Computer Support Specialist	1.00	Kitchen Manager II	1.00	Activity - Vocational Rehab Svc.	2.00
Net Work Analyst	1.00	Laundry Worker	5.00	riotivity roottional itolias ever	2.00
Help Desk Specialist	3.00	Licensed Practical Nurse	3.00	Administrative Specialist	1.00
Systems Manager	1.00	Nursing Assistant I	1.00	District Manager	1.00
Administrative Assistant	0.50	Nursing Assistant II	1.00	Social Worker I	1.00
Chief Quality Control	0.50	Office Manager	1.00	Social Worker II	1.00
Claims Payment Reviewer	0.50	Support Services Supervisor	1.00	Social Worker III	2.00
Electronic Ben Trans Tech EBT	1.00	Custodial Worker II	2.00	Case Worker	5.00
Elect Ben Transfer Tech Super	0.50 0.50	General Maintenance Worker II	1.00 2.00	Residential Counselor	1.00
Electronic Technician Fraud Investigator	0.50	Kitchen Manager I Laundry Worker I	1.00	Activity - CYF Office Of Admin.	13.00
Quality Control Reviewer I	1.50	Senior Chauffeur	1.00	Education Outreach Coord CZM	1.00
Quality Control Reviewer II	0.50	Support Service Contract	1.00	Youth Promo & Deling (YPDP)	1.00
Quality Control Reviewer III	0.50	Activity - SCA Homes	67.00		1.00
Quality Control Supervisor	0.50	, J		Administrative Officer	1.00
Activity - Planning & Operations	14.00	Administrator Child & Family Svs	1.00	Cook II	4.00
		District Manager	2.00	Coord Health Outreach Prog	1.00
Deputy Commissioner HR & LR	1.00	Residential Counselor	1.00	Correction Officer	21.00
Special Assistant	1.00	Residential Senior Counselor	1.00	Dir Treatment Programs	1.00
Human Resource Generalist	2.00	Social Worker I	1.00 1.00	Food Service Worker	1.00 1.00
Payroll Audit Clerk III Payroll Supervisor	2.00 1.00	Social Worker II Social Worker III	2.00	Maintenance Worker Program Monitor II	1.00
Personnel Administrative Asst	1.00	Activity - Evalua & Diagnosis Inter	9.00	Receptionist	1.00
Human Resource Assistant II	1.00	Autivity - Evalua & Diagnosis lillel	3.00	Residential Counselor	1.00
Activity - Human Resour. & Labor	9.00	District Manager	1.00	Sr Correction Officer	2.00
Land Hoodel & Labor	3.33	Activity - General Social Services	1.00	Corrections Officer Supervisor	2.00
Director of Operations	0.50			Activity - Youth Rehabili. Center	37.00
Admin of Family Assistance	0.50	Licensing Specialist	1.00		

	0.50	1 4 4 4 4 9 9 11 10 11 10 1	4.00	A	0.05
Asst Admin Family Assistance	0.50 1.00	Activity - Child Care Lic. & Reg Serv	1.00	Administrative Officer I	0.25 0.25
Human Resource Generalist Activity - FP Office Of Admin.	2.50	Administrator Intake Services	1.00	Administrative Officer Iii Case Worker	0.25
Activity - 17 Office of Autilin.	2.30	Social Worker III	3.00	Supervisor Special Services	0.30
Executive Assistant	0.50	Activity - Intake & Emergency Serv	4.00	Asst Dir Hlth Insur & Med Asst	0.50
Administrative Officer	0.50			Eligibility Info Clerk I	0.75
Administrative Secretary I	1.50	Administrator Residential Care	1.00	Eligibility Specialist I	2.10
Computer Support Specialist	0.50	Social Worker III	1.00	Eligibility Supervisor	0.25
Eligibility Info Clerk II	1.00	Activity - Office of Residential Serv	2.00	Quality Control Reviewer I	0.25
Eligibility Specialist I	3.50	Danfarrana Danastina Disastan	4.00	System Analyst II	0.75
Eligibility Specialist II	6.00	Performance Reporting Director	1.00	Director Of Operations	0.25
Eligibility Specialist III	1.50 2.50	Administrative Secretary Management Analyst	0.50 0.50	Eligibility Specialist II Claims Supervisor Map	0.25 0.25
Eligibility Supervisor Front End Investigator I	1.00	Quality Control Supervisor	1.00	Outstation Eligibility Wkr II	0.25
Front End Investigator II	1.50	System Analyst II	2.50	Program Integrity Analyst	0.05
Intake Counselor	0.50	Director of Operations	0.50	Executive Project Manager	0.50
Office Manager	0.50	Executive Assistant	0.50	Executive Assistant	0.50
System Analyst II	0.50	Admin of Family Assistance	0.50	Dir Hlth Insur & Med Asst	0.50
Training Coord	0.50	Asst Admin Family Assistance	0.50	Accountant III	0.50
Activity - Food Stamp	22.00	Administrative Officer II	0.50	Administrative Assistant	0.50
A	0.50	Administrative Secretary I	1.00	Activity - Bureau Health Insur.& Map	10.20
Admin of Family Assistance	0.50	Computer Support Specialist	0.50		
Asst Admin Family Assistance	0.50	Custodial Worker	1.00 1.00	Administrative Assistant	0.50
Human Resource Generalist	1.00 2.50	Electronic Ben Trans Tech EBT Elect Ben Transfer Tech Super	1.00	Administrative Assistant	0.50 0.50
Activity - Fp Office Of Admin.	2.30	Eligibility Info Clerk II	1.00	Chief Quality Control	0.50
Fair Hearings & Appeals Off	0.50	Eligibility Specialist I	3.50	Claims Payment Reviewer Electronic Ben Trans Tech EBT	1.00
Fraud Investigator	2.00	Eligibility Specialist II	10.00	Electronic Technician	0.50
Activity - Fraud Admin Appeal.	2.50	Eligibility Specialist III	2.50	Fraud Investigator	0.50
	50	Eligibility Supervisor	3.50	Quality Control Reviewer I	1.50
Community Nutrition Aide I	11.00	Front End Investigator I	1.00	Quality Control Reviewer II	0.50
Office Manager	1.00	Front Investigator II	1.50	Quality Control Reviewer III	1.00
Program Supervisor	1.00	Intake Counselor	0.50	Quality Control Supervisor	0.50
Activity - SCA Homes	13.00	Office Manager	0.50	Activity - Planning & Operations	7.00
		Quality Control Reviewer I	2.00		
Housekeeper I	1.00	Quality Control Reviewer II	2.00	Director Senior Volunteer Prog	0.70
Social Service Aide I	2.00	Quality Control Reviewer III	1.00	Homemaker Aide	10.00
Project Director Socio Rec	1.00	Training Coord	0.50	Supervisor Social Serv Asst	1.00
Activity - SCA Socio Rec. Prog.	4.00	Claims Payment Review Officer	1.00	Community Service Worker I/R	1.00
Dir SCSEP	1.00	Activity - Fp Perform. Rep & Support	43.00	Activity - Elderly Social Services	12.70
Program Assistant	1.00	Administrative Officer I	1.00	Dir SCSEP	1.00
Employment Training Officer	1.00	Case Worker	1.00	Program Assistant	1.00
Activity - Senior Comm Serv Emplo		Asst Project Director	1.00	Employment Training Officer	1.00
Activity - demoi commit derv Emplo	3.00	Project Direct	1.00	Activity - Senior Comm Serv Employ.	3.00
District Manager	1.00	Activity - Elderly Protective Svc.	4.00	rictivity comer commit corv employ:	0.00
Social Worker I	1.00	Additity Liustry Frotostivo Over		Voc Rehab Trans Prog Asst	1.00
Social Worker III	2.00	Accountant I	1.00	Administrative Officer II	1.00
Activity - CYF Office Of Admin.	4.00	Administrative Assistant	1.00	Computer Support Specialist	1.00
_		Preschool Custodial Worker	1.00	District Manager	2.00
Administrator Child Care & Reg	1.00	Bus Driver Aide	3.00	Voc Rehab Counselor I	3.00
Executive Assistant	1.00	Custodial Worker	1.00	Voc Rehab Counselor II	2.00
Office Assistant	2.00	Disabilities Coord (DHS-PSP)	2.00	Voc Rehab Counselor III	1.00
Clerk Typist I	1.00	Education Supervisor (DHS-PSP)	2.00	Activity - Vocational Rehab Svc.	11.00
District Manager	1.00	Family Services Coord	2.00 29.00	Dir Johe Program	1 00
Office Manager	1.00 3.00	Food Service Worker	29.00	Dir Jobs Program	1.00 2.00
Social Worker I Social Worker II	4.00	Health Aide Maintenance Worker	3.00	Prep Coordinator District Manager	2.00 1.00
Social Worker II	2.00	Nutrition Program Asst	1.00	Employment Training Officer	5.00
Activity - Evalua & Diagnosis Inter		Parent Involvement Aid (DHS-PSP)	1.00	Office Manager	1.00
	10.00	Pre-School Teacher	24.00	Activity - J.O.B.S.	10.00
Executive Project Manager	0.50	Pre-School Teacher Asst	46.00		
Executive Assistant	0.50	Social Service Aide I	3.00	Quality Improvement Worker	1.00
Dir Hlth Insur & Med Asst	0.50	Bus Driver	5.00	Quality Improvement Specialist	1.00
Accountant Iii	0.50	Activity - Preschool Services	127.00	Licensing Specialist	1.00
Administrative Assistant	0.50			Child Care Specialist	3.00
Outstation Eligibility Wrkr II	1.25	Administrative Assistant	2.00	Process Coordinator	2.00
Coord Health Outreach Prog	1.00	District Manager	2.00	Assistant Administrator	1.00
Expansion Services Coordinator	1.00	Intake Case Manager	1.00	Activity - Child Care Services	9.00
Administrative Officer I	0.75	Intake Counselor	2.00		
Administrative Officer III	1 75	Social Worker I	1.00		
	1.75	Social Worker III	6 00		
Case Worker Supervisor Special Services	1.50	Social Worker III Activity - Intake & Emergency Serv	6.00 14 00		
Supervisor Special Services	1.50 0.75	Social Worker III Activity - Intake & Emergency Serv	6.00 14.00		
Supervisor Special Services Asst Dir Hlth Insur & Med Asst	1.50 0.75 1.50				
Supervisor Special Services Asst Dir Hlth Insur & Med Asst Eligibilty Info Clerk I	1.50 0.75				
Supervisor Special Services Asst Dir Hth Insur & Med Asst Eligibilty Info Clerk I Eligibility Specialist I Eligibility Specialist Ii	1.50 0.75 1.50 2.25				
Supervisor Special Services Asst Dir Hlth Insur & Med Asst Eligibility Info Clerk I Eligibility Specialist I Eligibility Specialist Ii Eligibility Supervisor	1.50 0.75 1.50 2.25 7.00 0.75 0.75				
Supervisor Special Services Asst Dir Hlth Insur & Med Asst Eligibilty Info Clerk I Eligibility Specialist I Eligibility Specialist Ii Eligibility Supervisor Quality Control Reviewer	1.50 0.75 1.50 2.25 7.00 0.75 0.75				
Supervisor Special Services Asst Dir Hith Insur & Med Asst Eligibility Info Clerk I Eligibility Specialist I Eligibility Specialist Ii Eligibility Supervisor Quality Control Reviewer System Analyst Ii	1.50 0.75 1.50 2.25 7.00 0.75 0.75 0.75 2.25				
Supervisor Special Services Asst Dir Hith Insur & Med Asst Eligibility Info Clerk I Eligibility Specialist I Eligibility Specialist Ii Eligibility Supervisor Quality Control Reviewer System Analyst Ii	1.50 0.75 1.50 2.25 7.00 0.75 0.75 0.75 2.25 0.75				
Supervisor Special Services Asst Dir Hlth Insur & Med Asst Eligibilty Info Clerk I Eligibility Specialist I Eligibility Specialist Ii Eligibility Supervisor Quality Control Reviewer System Analyst Ii Claims Supervisor Map Director Of Operations	1.50 0.75 1.50 2.25 7.00 0.75 0.75 0.75 2.25 0.75 0.75				
Supervisor Special Services Asst Dir HIth Insur & Med Asst Eligibilty Info Clerk I Eligibility Specialist I Eligibility Specialist II Eligibility Supervisor Quality Control Reviewer System Analyst II Claims Supervisor Map Director Of Operations Program Integrity Analyst	1.50 0.75 1.50 2.25 7.00 0.75 0.75 0.75 0.75 0.75 0.75				
Supervisor Special Services Asst Dir Hlth Insur & Med Asst Eligibilty Info Clerk I Eligibility Specialist I Eligibility Specialist I Eligibility Supervisor Quality Control Reviewer System Analyst Ii Claims Supervisor Map Director Of Operations	1.50 0.75 1.50 2.25 7.00 0.75 0.75 0.75 0.75 0.75 0.75		14.00		



Department of Public Works



Commissioner's Office Planning and Design

Transportation

Director's Office STT/STX – Construction Director's Office STT/STX – Roads Highways Office of Chief Engineer
Equipment Maintenance STT

Personnel and Labor Relations STT/STX

Construction and Maintenance STT/STJ

Construction STX/Maintenance STX

Engineering STT/STX

Management Information System
Financial Management STT/STX
Director's Office STX
Repairs and Maintenance STX
Air Conditioning and Electrical STT/STJ/STX

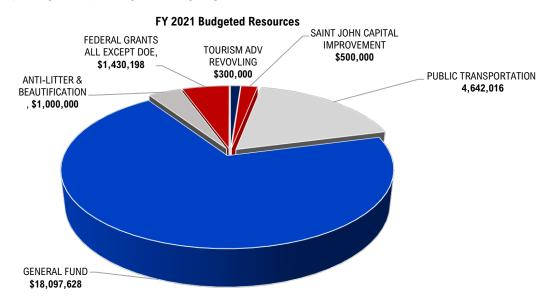
Organizational Type: Service

Mission Statement

The Department of Public Works (DPW) provides timely, efficient and responsive facility maintenance, infrastructure management and transportation services to the Virgin Islands community.

Scope and Overview

As authorized by Title 31 of the Virgin Islands Code, as amended by Acts No. 5265 and 6638 is to: design, construct, and maintain government buildings, public roads and highways, to provide for the management and maintenance of public burial sites, including veterans' cemeteries; to provide convenient and well-organized transportation services; assist in the protection and preservation of private and government property in natural disasters or mass transportation systems and in the planning, construction, operation, maintenance and administration of parking areas, parking lots and garages.



By Budget Category	2019	2020	2021
Appropriated Funds Lapsing Funds	Actuals	Budget	Recommendation
General Fund Personnel Services Fringe Benefits Supplies Other Services	5,407,652 2,367,098 624,292 8,699,735	7,407,584 3,517,884 1,171,834 9,144,773	6,718,141 3,198,034 386,906 7,581,547
Utility Services Capital Projects Total - General Fund	31,954 17,130,731	338,625 21,580,700	213,000 18,097,628
Total - Lapsing Funds	17,130,731	21,580,700	18,097,628
Multi-Year Funds Anti-Litter and Beautification Other Services Total - Anti-Litter and Beautification	946,698 946,698	1,456,740 1,456,740	1,000,000 1,000,000
Saint John Capital Improvement Personnel Services Fringe Benefits			
Supplies Other Services	666,326	27,568 588,080	500,000
Utility Services Capital Projects Total - Saint John Capital Improvement	150,000 816,326	6,209 15,493 637,350	500,000
Tourism Ad Revolving Supplies Other Services Tourism Ad Revolving	- 621,498 621,498	50,281 1,098,992 1,149,273	50,000 250,000 300,000
Total - Multi-Year Funds	2,384,522	3,243,363	1,800,000
Total Appropriated Funds	19,515,253	24,824,063	19,897,628
Non-Appropriated Funds			
Lapsing Funds			
PWD Fed Contributions Capital			
Capital Projects Total - PWD Fed Contributions Capital	-	-	-
Public Cemetery Revolving Fund Other Services	_	<u>-</u>	_
Public Parking Lot Fund Supplies Other Services Capital Projects Total - Public Parking Lot Fund	31,697 40,882 72,579	14,822 121,168 130,000 265,990	226,012 - - 226,012
Public Transportation Personnel Services Fringe Benefits Supplies Other Services Capital Projects Total - Public Transportation	2,836,349 1,191,423 633,393 257,564 35,617 4,954,346	1,698,000 781,000 859,075 377,090 115,586 3,830,751	2,455,684 1,319,964 550,000 316,368 - 4,642,016
Total - Lapsing Funds	5,026,925	4,096,741	4,868,028
Multi-Year Funds Federal Grants All Except Doe Personnel Services Fringe Benefits Supplies Other Services Indirect Cost Capital Projects Total - Federal Grants All Except Doe	539,556 220,484 296,648 222,475 - 3,353,115 4,632,277	899,558 416,118 102,395 128,527 - 2,955,974 4,502,572	941,349 488,849 - - - - 1,390,198
Total - Multi-Year Funds	4,632,277	4,502,572	1,390,198
Total Non- Appropriated Funds	9,659,202	8,599,313	6,258,226
Budget Category Total	29,174,455	33,423,376	26,155,854

Department Activities: Department of Public Works (DPW)

Activity 61000 Commissioner's Office

Functional Statement

The Commissioner's Office manages and supervises the Department of Public Works (DPW) and its Division Heads. It plans and coordinates initial applications for federal grants and ensures departmental compliance with guidelines and agreements with federal agencies.

One of the components of the Commissioner's Office is the Disadvantaged Business Enterprise (DBE) Program which is responsible for managing the subcontracting opportunities available to small businesses performing work on the Department of Transportation's assisted projects. The program annually assesses DBE participation on these Federal Highway Administration /Federal Transit Administration contracts.

Activity 61030 Management Information System

Functional Statement

The Management Information System Unit assesses, maintains, and upgrades the Department's communications network and computer units, and standardizes and automates the Department's software and hardware.

The Unit keeps up, maintains, and secures the networks. It analyzes the computer and information needs of the Department from an operational and strategic perspective and determines immediate and long-range personnel and equipment requirements. The Unit also stays abreast of the latest technology to ensure the effectiveness of the Department.

Activity 61100 Office of Chief Engineer

Functional Statement

The Office of the Chief Engineer compiles and maintains all reports and records of the Division and secures the prices of materials needed for the Division's operations. The Office provides architectural and engineering services for the public infrastructure throughout the

Key Performance Indicator

Percentage of projects completed within budget annually

Territory and manages projects, including requests for proposals, design reviews, project inspections and contract administration for the DPW and other agencies. Finally, this Office administers the general contractor and drafting exams, in addition to the review, examination, and approval of all requests for payments to contractors on inspected projects.

Activity 61110 Engineering (STT/STX)

Functional Statement

The Engineering Unit provides architectural, engineering, design, and inspection services including planning, designing, cost estimating and constructing public infrastructures throughout the Territory for the DPW and other Government agencies. It also reviews plans and specifications prepared by independent firms for Government projects and manages all hazard mitigation and flood control projects.

Activity 61120 Planning and Design

Functional Statement

The Unit (Office of Highway Engineering/Federal-Aid Highway Program) provides preliminary engineering services, design, inspection and project management in the administration of Federal-Aid Highway projects. The Office of Highway Engineering ensures that the projects programmed on the Territory-wide Transportation Improvement Program, TTIP are prepared and delivered to construction, in accordance with Federal-Aid established requirements and that the Territory fulfills its commitment as per the Stewardship Agreement between the United States Virgin Islands and the Federal Highway Administration. These projects play a vital role in CIP to improve and maintain infrastructure.

Key Performance Indicator	Baseline
Number of Transportation Improvement Program initiatives: Identified Completed	

Activity 61200 Transportation

Functional Statement

The Office of Public Transportation plans, coordinates and assesses the needs for public transit services within the US Virgin Islands. This includes but not limited to Fix Route and Paratransit services to certified persons with disabilities, in accordance with the Americans with Disabilities Act (ADA).

Key Performance Indicator	Baseline
Percent increase of time performance ADA Paratransit Services annually	

Activity 61300 Personnel/ Relations and Payroll

Functional Statement

The Personnel/Labor Relations and Payroll Unit manages the personnel, labor relations and payroll activities of the Department; provides technical and advisory services on the recruitment and selection of personnel; coordinates in-house orientation and training of new employees; processes Notices of Personnel Action and related personnel documents; processes Health Insurance and Workmen's Compensation claims; processes Occupational Safety and Health Administration reports, reviews pay grade and step classifications of all employees, coordinates accident reports; and acts as the liaison to the Office of Collective Bargaining and the Division of Personnel.

The Unit is essential to DPW as it prepares and verifies bi-weekly time and attendance records for the Department, sorts and distributes payroll checks, prepares miscellaneous payroll records, verifies and keeps records of the Department's leave balances (annual and sick) responds to all payroll inquiries, and reconciles earning and deduction detailed proofs.

Activity 61330 Financial Management

Functional Statement

The Financial Management Unit assesses all local and federal funds; prepares and processes purchase orders, requisitions, miscellaneous disbursement vouchers, government transportation requests, and related travel documents for the Department; reconciles ledgers with the Department of Finance's records, coordinates and compiles the Department's budget, maintains equipment inventory and provides custodial services to all divisions.

Activity 61500 Director's Office/Org 61510 - Construction and Maintenance/Activity 61520 Air Conditioning and Electrical

Functional Statement

The Construction Unit repairs and maintains all Government Buildings Territory-wide and accepts work-order requests from all Government agencies. The Unit maintains and repairs plumbing, refrigeration, air-conditioning and electrical systems and constructs government facilities, bridges, headwalls and fences.

Key Performance Indicator	Baseline
Total completion of projects requested within framework	

Activity 61600 Director's Office - Roads and Highways

Functional Statement

The Director's Office administers and procures supplies and material for the DPW divisions, receives work-order requests from other government agencies and schedules roadwork assignments.

Activity 61610 Construction / Maintenance

Functional Statement

The Construction and Maintenance Units are responsible for constructing roads and highway infrastructures, to include retaining walls, bridges, culverts and guardrail installations; in addition to repairs and maintenance to all public road infrastructures, to include potholes. Moreover, the division is responsible for clearing and pruning road shoulders and guts Territory-wide.

Key Performance Indicator	Baseline
Total completion of projects requested within framework	

Activity 61611 Capital Improvement Program

Functional Statement

The Territorial Division of Capital Improvements coordinates within the Governor's priorities, the administration and management of all Capital Improvement Program (CIP) Projects within the various departments and agencies of the Executive Branch of Government. The Division of Capital Improvements provides the Executive Branch of Government with critical administrative and professional engineering support services as they relate to planning, construction, renovation, and development of all government facilities.

Activity 61800 Director's Office

Functional Statement

The Director's Office assesses the maintenance and facilitates repairs of the Department's vehicles and equipment.

Activity 61810 Repairs and Equipment Maintenance / Org 61820 Equipment Maintenance

Functional Statement

The Repairs and Maintenance Units are responsible for repairs of all vehicles and equipment, including purchasing of parts, oil and lubricants.

Key Performance Indicator	Baseline
Increase department vehicles	
receiving assessments annually for:	
Maintenance	
Reduce unusable parts	

Department Federal Grants: Department of Public Works (DPW)

Department of Public Works - Federal CFDA

Highway Planning and Construction Grants (CFDA No. 20.205) helps to plan, construct, and preserve highway systems; to provide for the improvement of roads; to foster safe highway design; to replace or rehabilitate deficient or obsolete bridges and to preserve bridges that are still in good condition; and to provide for other special purposes. This program also provides transportation engineering services and funding for planning, design, construction and rehabilitation of the highways and bridges. This program provides funding to invest in infrastructure and operational improvements that reduce congestion, improve safety and productivity.

Federal Transit Formula Grants (CFDA No. 20.507) support public transportation services in urbanized areas. Funds are used for capital projects to finance the planning, acquisition, construction, cost-effective lease, improvement, and maintenance of equipment and facilities for use in transit.

Department Personnel: Department of Public Works (DPW)

OSITION TITLE	FTE	POSITION TITLE	FTE		
WD Commissioners Office		Electronic Data Process		Planning and Design	
Deputy Comm Of Operations	1.00	Director of Roads	1.00	Program Management Asst.	1
rogram Aide	1.00	Custodial Worker	1.00	Program Monitor	1
				Federal Acquisition Specialist	
ir Roads & Highways	2.00	General Maintenance Worker II	3.00		1
sst Commissioner	1.00	Heavy Equipment Mechanic	1.00	Activity - Planning and Design	3
ommunity Relations Officer	1.00	Heavy Equipment Operator II	2.00		
onstruction Project Admin.	1.00	Laborer II	1.00	Transportation	
err Confidential Secretary	1.00	Litter Officer	1.00	Parking Lot Manager	1
BE Program Director	1.00	Activity - Electronic Data Process	10.00	Traffic Signal Specialist	1
nief of Staff	1.00			Maintenance Technician	1
ommissioner	1.00	Custodial Worker	1.00	Administrative Officer II	2
					4
ommunications Specialist	1.00	General Maintenance Worker II	3.00	Cashier II	
eputy Commissioner Admin Serv	1.00	Heavy Equipment Mechanic	1.00	Traffic Signal Maintnc. Tech II	1
rector of Cemetery	1.00	Heavy Equipment Operator II	2.00	Super Traffic Signal Maint	1
enior Network Systems Specialist	1.00	Laborer II	1.00	Trades helper	2
perations Administrative Spec	1.00	Litter Officer	1.00	Truckdriver III	1
pecial Proj/Facilities Coordinator	1.00	Activity - Electronic Data Process	10.00	Activity - Transportation	14
oject Administrator	1.00	nouvity Libertonio Buta i recoce	10.00	nouvity manoportation	• •
		Damanual Labar Dalations		Financial Managament	
oject Engineer	1.00	Personnel - Labor Relations	4.00	Financial Management	_
oject Inspector	1.00	Human Resource Generalist	1.00	Accountant III	2
sst DBE Program Director	1.00	HR & Payroll Analyst	1.00	Custodial Worker	1
is System Director	1.00	Human Resource Technician	1.00	Dir Admin Services	1
eld Åide	1.00	Payroll Audit Clerk I	1.00	Accounts Payable Specialist	1
vil Rights Program Manager	1.00	Activity - Personnel - Labor Relation	4.00	Receptionist/Collector	1
nief Procurement Officer	1.00	nouvity releasing Easer Relation		Accounting Officer	1
	1.00	Cunar Equipment Maintenance	1.00	Asst Dir Admin Services	1
etwork Sys Support Specialist		Super Equipment Maintenance	1.00		
ctivity - PWD Commissioners Office	26.00	Welder	1.00	Clerk Typist	1
		Asst Dir Of Equipment Maint	1.00	Activity - Financial Management	9
onstruction Maintenance		Activity - Repairs & Maintenance	3.00		
sst Dir Construction	1.00			Capital Improvement Program	
ir Construction	1.00	Transportation		CIP Project Coordinator	1
arpenter	2.00	Operation Manager	2.00	CIP Engineering Administrator	1
	1.00	VITRAN Operations Manager	1.00		
eneral Maintenance Worker				Activity - Capital Improvement Prog	2
aborer II	1.00	Executive Administrative Asst	1.00		
ason	5.00	Senior Transportation Data Mgt	1.00	Maintenance	
ainter	1.00	Bus Driver Operator	19.00	Asst Dir Roads & Highways	1
umber	1.00	Custodial Worker	1.00	Carpenter	1
efrigeration Engineer I	1.00	Utility Worker	2.00	Coordinator of Cemetery Servs	1
rades helper	3.00	Secretary to ADA Clerk	1.00	Director of Roads	1
	1.00		2.00	Executive Secretary	1
oject Supervisor II		Bus Driver/ Dispatch			
ctivity - Construction Maintenance	18.00	Bus Driver	8.00	General Maintenance Worker I	4
		Mechanic I	2.00	General Maintenance Worker II	5
ffice of Director - DPW		Mechanic II	4.00	Heavy Equipment Operator I	3
eneral Maintenance Worker I	6.00	Mechanic III	4.00	Heavy Equipment Operator II	1
eneral Maintenance Worker II	8.00	Maintenance Cleaner	1.00	Laborer II	1
eavy Equipment Operator I	2.00	Supvr Mass Transit Bus Opr	1.00	Project Supervisor III	1
		Supervisor Mass Transit Opr			1
eavy Equipment Operator II	2.00		2.00	Superintendent Of Roads	
borer II	2.00	Mass Transit Bus Operator	8.00	Trades helper	1
oject Supervisor	1.00	Activity - Transportation	60.00	Activity - Maintenance	22
perintendent of Roads	1.00	-			
ruckdriver II	1.00			Equipment Maintenance	
ctivity - Office of Director - DPW	23.00			Auto Mechanic	1
,	_0.00			Heavy Equipment Mechanic	3
anima a vina					
ngineering	4.00			Asst Dir Of Equipment Maint	1
chitect	1.00			Activity - Equipment Maintenance	5
istrict Engineer - STT	1.00			Super Equip. Maintenance	1
strict Engineer - STX	1.00			Welder	1
kecutive Secretary	1.00			Asst Dir Of Equipment Maint	1
roject Engineer	1.00			Activity - Repairs & Maintenance	3
					J
ctivity - Engineering	5.00				



Department of Sports, Parks and Recreation



Administration
Office of Business and Finance
Maintenance STT/STJ/STX
Parks, Open Spaces and Beautification STT/STJ/STX
Bureau of Sports and Recreation STT/STJ/STX

Organization Type: Service

Mission Statement

To promote diverse sports and recreation, maintain facilities and promote physical fitness.

Scope and Overview

The Department of Sports, Parks and Recreation (DSPR), pursuant to Title 3, Chapter 18, Title 21 of the Virgin Islands Code Chapter 1 and Title 32 Virgin Islands Code Chapters 1, 2, 9 and 11 administers, coordinates and serves as the "State Agency" for the purpose of participating in federal programs. The DSPR has direct responsibility for all programs of sports, parks, and recreation with oversight of parks and open spaces.

GENERAL FUND, \$6,832,390

FY 2021 Budgeted Resources

By Budget Category	2019	2020	2021
	Actuals	Budget	Recommendation
Appropriated Funds			
Lapsing Funds			
General Fund			
Personnel Services	3,516,551	4,534,907	4,168,702
Fringe Benefits	1,589,790	2,062,257	2,128,664
Supplies	277,068	345,221	199,089
Other Services	257,049	425,450	335,935
Utility Services			
Capital Projects	-	368,330	-
Total - General Fund	5,640,458	7,736,165	6,832,390
Total - Lapsing Funds	5,640,458	7,736,165	6,832,390
Multi-Year Funds			
Tourism Ad Revolving			
Supplies	22,516	(22,516)	-
Other Services	327,939	(428,885)	500,000
Miscellaneous	-	1,318,891	-
Total - Tourism Ad Revolving	350,455	867,490	500,000
Total Appropriated Funds	5,990,913	8,603,655	7,332,390
Budget Category Total	5,990,913	8,603,655	7,332,390

Department Activities: Department of Sports Parks & Recreation (DSPR)

Activity 84000 Administration

Functional Statement

The Administration unit coordinates and compiles monthly reports, manages human resources and payroll, and plans and develops capital projects.

Activity 84010 Office of Business and Finance

Functional Statement

The Office of Business and Finance oversees the Department's business and financial operations and provides support services to all activity centers.

Activity 84100 Parks, Open Space and Beautification—STT/STJSTX

Functional Statement

The Parks, Open Space and Beautification unit maintains public parks, beaches, open spaces, and recreational areas.

Activity 84110 Maintenance—STT/STJ/STX

Functional Statement

The Maintenance unit maintains all parks and recreational facilities.

Key Performance Indicators	Baseline
Number of facilities maintained for recreational use	26

Activity 84200 Bureau of Sports and Recreation—STT/STJSTX Functional Statement

The Bureau of Sports and Recreation coordinates, conducts and promotes sporting and recreational programs throughout the Territory.

Key Performance Indicators	Baseline
Implement) Adult Recreational Activities	3
Percent increase the T-Ball program participants	50%

Department Personnel: Department of Sports Parks & Recreation (DSPR)

POSITION TITLE	FTE	POSITION TITLE	FTE
Administration Sports Parks & Recreation		Maintenance Parks, Open Spaces	
Administrative Specialist	1.00	Custodial Worker II	1.00
Asst Commissioner	2.00	General Maintenance Worker I	1.00
Commissioner	1.00	General Maintenance Worker II	2.00
Administrative Assistant	1.00	Maintenance Mechanic	2.00
Custodial Worker II	2.00	Plumber	1.00
Personnel Administrative Asst	1.00	Facility Maintenance Director	1.0
Receptionist/Collector	1.00	Heavy Equipment Operator II	1.00
Activity - Administration Sports/Parks	9.00	Laborer II	1.00
		Super Building & Ground Maint	1.00
Office of Business & Finance		Facility Admin Officer	1.00
Dir Business Financial Mgmt.	1.00	Maintenance Field Supervisor	1.0
Executive Administrative Asst	1.00	Activity - Maintenance Parks, Open Spaces	13.0
General Office Secretary	2.00		
Human Resource Manager	1.00	Deputy Director	1.0
Administrative Officer III	1.00	District Sport Manager	1.0
Payroll Audit Clerk I	1.00	District Admin Sports &Rec	2.0
Receptionist/Collector	1.00	Grnds/Maintenance Coordinator	1.0
Facility Admin Officer	1.00	Recreation Coordinator	1.0
Activity - Office of Business & Finance	9.00	Renovation Specialist	1.0
-		Administrative Officer I	1.0
Parks and Open Spaces		Lifeguard/Instructor	7.0
Beautification Officer	1.00	Dir Comm Recreation Center	1.0
Carpenter	3.00	Recreation Leader I	15.0
Custodial Worker	2.00	Recreation Leader II	1.0
Custodial Worker I	1.00	Recreation Officer	1.0
Custodial Worker II	2.00	Recreation Specialist	3.0
General Maintenance Worker I	1.00	Sports Specialist	1.0
Groundskeeper	22.00	Supervisor of Recreation	1.0
Laborer II	2.00	Youth Community Coord	3.0
Sanitation Worker	1.00	Sports Coordinator	1.0
Supervisor of Parks	1.00	District Sport Manager	1.0
Trades helper	1.00	Marine Sport Coordinator	1.0
Track Superintendent	1.00	Activity - Bureau of Sports & Recreation	44.0
Activity - Parks and Open Spaces	38.00		
TOTALS – DEPA	ARTMENT OF SPO	RTS, PARKS & RECREATION 113.00	

Department of Tourism



Administration and Management Public Relations Film Promotion Administration Convention and Visitor's Bureau STT/STJ/STX Offshore Activities

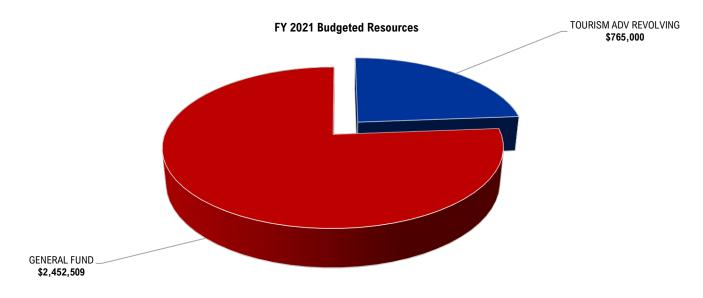
Organizational Type: Other

Mission Statement

The Department of Tourism increases visitor expenditures, to aid in the economic development of the territory.

Scope and Overview

The Department of Tourism (DOT) supports economic development through the formulation and coordination of program and policies pertaining to all aspects of tourism. Activities include devising strategies that make the territory competitive and desirable as a destination, communicating with tourist related business to determine how best to improve the industry and promoting an understanding that Virgin Islands culture as a part of the experience and identifying unique advertising features of St. Croix, St. John, St. Thomas and Water Island.



By Budget Category	2019	2020	2021
	Actuals	Budget	Recommendation
Appropriated Funds			
Lapsing Funds			
General Fund			
Personnel Services	1,379,790	2,156,256	1,687,658
Fringe Benefits	556,007	907,173	764,851
Supplies	7,420		
Other Services	73,502	19,375	
Total - General Fund	2,016,719	3,082,804	2,452,509
Total - Lapsing Funds	2,016,719	3,082,804	2,452,509
Multi-Year Funds			
Tourism Ad Revolving			
Supplies		80,000	40,000
Other Services	1,465,000	4,780,000	725,000
Total - Tourism Ad Revolving	1,465,000	4,860,000	765,000
Total - Multi-Year Funds	1,465,000	4,860,000	765,000
Total Appropriated Funds	3,481,719	7,942,804	3,217,509
Non-Appropriated Funds			
Tourism Ad Revolving			
Supplies	147,649	453,000	587,500
Other Services Utilities	(2,588,496)	24,653,500	12,272,500
Capital Projects	(6,623)	143,500 750,000	140,000
Total Non-Appropriated Funds	(2,447,470)	26,000,000	13,000,000
Total Iton Appropriated Lands	(۱۳۰۰ ،۳۳۰ ع	20,000,000	10,000,000
Total - Tourism Ad Revolving	(982,470)	30,860,000	13,765,000
Budget Category Total	1,034,249	33,942,804	16,217,509

Department Activities: Department of Tourism (DOT)

Activity 92000 Administration and Management

Functional Statement

The Administration and Management Unit ensures the department operates by local and federal rules through financial leadership.

Activity 92010 Marketing

Functional Statement

Tourism revenues provide significant economic benefits for the U.S. Virgin Islands economy. As such, the Department of Tourism efforts are focused on enhancing local economic development by marketing our islands as a tourist destination both domestically and internationally in hopes of generating revenue and jobs. Our marketing strategy enables us to increase revenue to the territory by focusing our efforts on areas with the highest potential for return on investment.

Key Performance Indicator	Target	Estimate
Percentage increase overnight guests and cruise line passengers to the Territory by 20% annually	20%	15%

Activity 92020 Film Promotion

Functional Statement

The Office of Film Promotion is an intricate part of the destination's tourism mix, contributing millions to the local economy. The division markets and advertise the

Key Performance Indicator	Target	Estimate
Obtain productions by end	5	2
of calendar year	, J	

United States Virgin Islands as a location to produce audio-visual commodities to include feature films, television programs, commercials, still shoots, and music videos using the Territory as backdrop. Overall, the film marketing strategy is designed to spur on-island spend that benefits the local economy, as well as projects that favorably depict the destination to potential visitors.

Activity 92100 Tourism Administration

Functional Statement

The Tourism Administration Unit coordinates the premier tourism programs: Greeters, Stranded Passengers, Visitor's Bureau and Welcome Centers. The direct service of Greeters at airports, cruise ports, and downtown ensures a hassle-free experience with the dissemination of guidance and information. The Stranded Passengers' Assistance Program provides support during unforeseen events, such as lost luggage, or rescheduled flights, and procures transportation and meal and hotel vouchers during long delays. By offering emotional support as an "island friend," trained team members transform travel setbacks into positive experiences for guests

Activity 92110 Convention and Visitors' Bureau - STT/STJ/STX

Functional Statement

The Convention and Visitors' Bureau provides information about onisland direct support services, activities, and accommodations to current and prospective visitors through the disbursement of informational brochures, maps, pamphlets, and other promotional

Key Performance Indicator	Target	Estimate
Percentage increase of adequate, up- to-date information about the United States Virgin Islands as a travel destination based on annual passenger arrivals	15%	10%

materials. Additionally, at the Territory's ports we meet and greet our daily visitors, assist in compiling relevant statistics concerning passengers, secure and sponsor cultural entertainment, provide local treats, assist passengers with an unanticipated crisis and participate in inaugural activities for a maiden voyage or new airline route to the Virgin Islands.

Activity 92120 Offshore Activities

Functional Statement

The Offshore Activities promotes the United States Virgin Islands as a year-round upscale destination by engaging in activities designed to influence travel agents, wholesalers,

tour operators, group and incentive planners, airlines, consumers, and other travel related entities on the United States mainland.

Department Personnel: Department of Tourism (DOT)

POSITION TITLE	FTE	POSITION TITLE	FTE
Admin & Management		Visitors Bureau	
Dir Administration & Mgmt	1.00	Director Visitor's Experience	2.00
Commissioner	1.00	Senior Information Officer	2.00
Deputy Commissioner	1.00	Activity - Visitors Bureau	4.00
Asst Dir Adm & Management	1.00		
Film Director	1.00	Off-Shore Activities	
Maintenance Technician	1.00	Executive Assistant	1.00
Marketing Coordinator	2.00	Acting Director of Sales	1.00
Operations Administrative Spec	1.00	Activity - Off-Shore Activities	2.00
Special Assist to Commissioner	1.00		
Executive Admin Specialist	1.00		
Director Office Operations	1.00		
Asst Dir Div of Festivals	2.00		
Accountant II	1.00		
Activity - Admin & Management	15.00		
Public Relations			
Assistant Commissioner-Market	1.00		
Asst Dir Of Communications	1.00		
Manager Media & Travel Industry	1.00		
Activity - Public Relations	3.00		
Administration			
Executive Assistant	1.00		
Asst Commissioner	1.00		
Customer Care Coordinator	1.00		
Activity - Administration	3.00		



MISCELLANEOUS

	2019	2020	2021
DEPT OF JUSTICE	ACTUAL	APPROPRIATED	BUDGETED
M1143 CONTRIBUT. TO LEGAL DEFE	39,425	100,000	150,000
M1275 CONTRIB TO HOSP - MORGUE	0	180,000	0
M1366 JUDGEMENTS-LESS \$6,000.	47,886	100,000	100,000
M1911 DEPT OF JUSTICE MISCELLA	0	0	0
M8022 WITNESS PROTECTION PROG	39,956	75,000	100,000
MIS06 JUDGEMENTS-LESS \$25,000	105,070	15,000	150,000
MIS07 JUDGEMENTS-EXCESS \$25,00	222,277	370,000	350,000
TOTAL - DEPT OF JUSTICE	454,614	840,000	850,000

OFFICE OF THE GOVERNOR	2019 ACTUAL	2020 APPROPRIATED	2021 BUDGETED
M1006 OOG - EXP FOR ANNUAL ACT	2,246	75,000	75,000
M1111 OOG-TRANSITIONAL ACTIVIT	0	0	0
M1113 OOG-EMANCIPATION DAY ACT	10,000	10,000	10,000
M1913 PR/VI FRIENDSHIP DAY - S	15,000	25,000	25,000
M1914 PR/VI FRIENDSHIP DAY - S	50,000	50,000	50,000
M7029 GOVT. ACCESS CHANNEL	41	150,000	150,000
M8004 BVI FRIENDSHIP DAY ACTIV	0	55,000	75,000
M2004 VI COMMISSION	0	0	150,000
MIS10 OFF OF GOVLEG	0	0	1,277,050
TOTAL - OFFICE OF THE GOVERNOR	77,287	365,000	1,812,050

M0025 BETHLEHEM HOUSE 5855-STX 44,500 100,000 1 M0032 WOMEN'S RESOURCE CENTER 75,000 150,000 1 M0035 STX WOMEN'S COALITION '9 75,000 150,000 1 M0048 HPR CAMP ARAWAK GRANT 0 0 0 M0561 POLICE ATHLETIC LEAGUE S 0 0 0 M1029 UNITED WAY 0 25,000 0 M1030 MY BROTHERS TABLE 17,500 40,000 0 M1103 BOYS SCOUTS OF STTHOMAS 0 50,000 0 M1104 VIPD STT BOVONI WEED & S 0 0 0 M1204 MY BROTHER'S WORKSHOP 50,000 100,000 1 M1208 MEN'S COALITION COUNSELI 12,500 25,000 M1225 AMERICAN LEGION POST 90 0 0 0 M1226 AMERICAN LEGION POST 133 0 0 0 M1227 AMERICAN LEGION POST 85 0 0 0 M1228 AMERICAN LEGION POST 85 0 0 0 M1229 AMERICAN LEGION POST 102 0 0 0 M1280 FUNDING FOR ADD CRITICAL 117,769 3,000,000 5,0 M1	0,000 0,000 0,000 0,000 0 0 0 0,000 0 0,000 0
M0025 BETHLEHEM HOUSE 5855-STX 44,500 100,000 1 M0032 WOMEN'S RESOURCE CENTER 75,000 150,000 1 M0035 STX WOMEN'S COALITION '9 75,000 150,000 1 M0048 HPR CAMP ARAWAK GRANT 0 0 0 M0561 POLICE ATHLETIC LEAGUE S 0 0 0 M1029 UNITED WAY 0 25,000 0 M1030 MY BROTHERS TABLE 17,500 40,000 0 M1103 BOYS SCOUTS OF STTHOMAS 0 50,000 0 M1104 WY BROTHER'S WORKSHOP 50,000 100,000 1 M1204 MY BROTHER'S WORKSHOP 50,000 100,000 1 M1228 MEN'S COALITION COUNSELI 12,500 25,000 M1225 AMERICAN LEGION POST 90 0 0 0 M1226 AMERICAN LEGION POST 133 0 0 0 M1227 AMERICAN LEGION POST 85 0 0 0 M1228 AMERICAN LEGION POST 85 0 0 0 M1229 AMERICAN LEGION POST 102 0 0 0 M1280 FUNDING FOR ADD CRITICAL 117,769 3,000,000 5,0	0,000 0,000 0,000 0 0 0 0,000 0 0,000 0 0
M0032 WOMEN'S RESOURCE CENTER 75,000 150,000 1 M0035 STX WOMEN'S COALITION '9 75,000 150,000 1 M0048 HPR CAMP ARAWAK GRANT 0 0 0 M0561 POLICE ATHLETIC LEAGUE S 0 0 0 M1029 UNITED WAY 0 25,000 0 M1030 MY BROTHERS TABLE 17,500 40,000 0 M1103 BOYS SCOUTS OF STTHOMAS 0 50,000 0 M1151 VIPD STT BOVONI WEED & S 0 0 0 M1204 MY BROTHER'S WORKSHOP 50,000 100,000 1 M1208 MEN'S COALITION COUNSELI 12,500 25,000 M1225 AMERICAN LEGION POST 90 0 0 M1225 AMERICAN LEGION POST 133 0 0 M1227 AMERICAN LEGION POST 85 0 0 M1228 AMERICAN LEGION POST 85 0 0 M1229 AMERICAN LEGION POST 102 0 0 M1280 FUNDING FOR ADD CRITICAL 117,769 3,000,000 5,0 M1301 ST. PATRICKS AFTERSCHOOL 4,000 8,000 M1305 ST JOHN ANIMAL CARE CENT 0 0 0	0,000 0,000 0 0 0 0,000 0 0,000 0 0
M0048 HPR CAMP ARAWAK GRANT 0 0 M0561 POLICE ATHLETIC LEAGUE S 0 0 M1029 UNITED WAY 0 25,000 M1030 MY BROTHERS TABLE 17,500 40,000 M1103 BOYS SCOUTS OF STTHOMAS 0 50,000 M1151 VIPD STT BOVONI WEED & S 0 0 M1204 MY BROTHER'S WORKSHOP 50,000 100,000 1 M1208 MEN'S COALITION COUNSELI 12,500 25,000 M1225 AMERICAN LEGION POST 90 0 0 M1226 AMERICAN LEGION POST 133 0 0 M1227 AMERICAN LEGION POST 85 0 0 M1228 AMERICAN LEGION POST 85 0 0 M1229 AMERICAN LEGION POST 102 0 0 M1280 FUNDING FOR ADD CRITICAL 117,769 3,000,000 5,0 M1301 ST. PATRICKS AFTERSCHOOL 4,000 8,000 M1305 ST JOHN ANIMAL CARE CENT 0 0	0 0 0,000 0 0,000 0 0,000 0
M0048 HPR CAMP ARAWAK GRANT 0 0 M0561 POLICE ATHLETIC LEAGUE S 0 0 M1029 UNITED WAY 0 25,000 M1030 MY BROTHERS TABLE 17,500 40,000 M1103 BOYS SCOUTS OF STTHOMAS 0 50,000 M1151 VIPD STT BOVONI WEED & S 0 0 M1204 MY BROTHER'S WORKSHOP 50,000 100,000 1 M1208 MEN'S COALITION COUNSELI 12,500 25,000 M1225 AMERICAN LEGION POST 90 0 0 M1226 AMERICAN LEGION POST 133 0 0 M1227 AMERICAN LEGION POST 85 0 0 M1228 AMERICAN LEGION POST 85 0 0 M1229 AMERICAN LEGION POST 102 0 0 M1280 FUNDING FOR ADD CRITICAL 117,769 3,000,000 5,0 M1301 ST. PATRICKS AFTERSCHOOL 4,000 8,000 M1305 ST JOHN ANIMAL CARE CENT 0 0	0 0 0,000 0 0,000 0 0,000 0
M1029 UNITED WAY 0 25,000 M1030 MY BROTHERS TABLE 17,500 40,000 M1103 BOYS SCOUTS OF STTHOMAS 0 50,000 M1151 VIPD STT BOVONI WEED & S 0 0 M1204 MY BROTHER'S WORKSHOP 50,000 100,000 1 M1208 MEN'S COALITION COUNSELI 12,500 25,000 M1225 AMERICAN LEGION POST 90 0 0 M1226 AMERICAN LEGION POST 133 0 0 M1227 AMERICAN LEGION POST 85 0 0 M1228 AMERICAN LEGION POST 85 0 0 M1229 AMERICAN LEGION POST 102 0 0 M1280 FUNDING FOR ADD CRITICAL 117,769 3,000,000 5,0 M1301 ST. PATRICKS AFTERSCHOOL 4,000 8,000 M1305 ST JOHN ANIMAL CARE CENT 0 0	0 0,000 0 0 0,000 0 0
M1030 MY BROTHERS TABLE 17,500 40,000 M1103 BOYS SCOUTS OF STTHOMAS 0 50,000 M1151 VIPD STT BOVONI WEED & S 0 0 M1204 MY BROTHER'S WORKSHOP 50,000 100,000 1 M1208 MEN'S COALITION COUNSELI 12,500 25,000 M1225 AMERICAN LEGION POST 90 0 0 M1226 AMERICAN LEGION POST 133 0 0 M1227 AMERICAN LEGION POST 85 0 0 M1228 AMERICAN LEGION POST 85 0 0 M1229 AMERICAN LEGION POST 102 0 0 M1229 AMERICAN LEGION POST 102 0 0 M1280 FUNDING FOR ADD CRITICAL 117,769 3,000,000 5,0 M1301 ST. PATRICKS AFTERSCHOOL 4,000 8,000 M1305 ST JOHN ANIMAL CARE CENT 0 0	0,000 0 0 0,000 0 0
M1030 MY BROTHERS TABLE 17,500 40,000 M1103 BOYS SCOUTS OF STTHOMAS 0 50,000 M1151 VIPD STT BOVONI WEED & S 0 0 M1204 MY BROTHER'S WORKSHOP 50,000 100,000 1 M1208 MEN'S COALITION COUNSELI 12,500 25,000 M1225 AMERICAN LEGION POST 90 0 0 M1226 AMERICAN LEGION POST 133 0 0 M1227 AMERICAN LEGION POST 85 0 0 M1228 AMERICAN LEGION POST 85 0 0 M1229 AMERICAN LEGION POST 102 0 0 M1229 AMERICAN LEGION POST 102 0 0 M1280 FUNDING FOR ADD CRITICAL 117,769 3,000,000 5,0 M1301 ST. PATRICKS AFTERSCHOOL 4,000 8,000 M1305 ST JOHN ANIMAL CARE CENT 0 0	0 0 0,000 0 0 0
M1103 BOYS SCOUTS OF STTHOMAS 0 50,000 M1151 VIPD STT BOVONI WEED & S 0 0 M1204 MY BROTHER'S WORKSHOP 50,000 100,000 1 M1208 MEN'S COALITION COUNSELI 12,500 25,000 M1225 AMERICAN LEGION POST 90 0 0 M1226 AMERICAN LEGION POST 133 0 0 M1227 AMERICAN LEGION POST 85 0 0 M1228 AMERICAN LEGION POST 85 0 0 M1229 AMERICAN LEGION POST 102 0 0 M1280 FUNDING FOR ADD CRITICAL 117,769 3,000,000 5,0 M1301 ST. PATRICKS AFTERSCHOOL 4,000 8,000 M1305 ST JOHN ANIMAL CARE CENT 0 0	0 0,000 0 0 0
M1204 MY BROTHER'S WORKSHOP 50,000 100,000 1 M1208 MEN'S COALITION COUNSELI 12,500 25,000 M1225 AMERICAN LEGION POST 90 0 0 M1226 AMERICAN LEGION POST 133 0 0 M1227 AMERICAN LEGION POST 85 0 0 M1228 AMERICAN LEGION POST 85 0 0 M1229 AMERICAN LEGION POST 102 0 0 M1280 FUNDING FOR ADD CRITICAL 117,769 3,000,000 5,0 M1301 ST. PATRICKS AFTERSCHOOL 4,000 8,000 M1305 ST JOHN ANIMAL CARE CENT 0 0	0,000 0 0 0 0
M1208 MEN'S COALITION COUNSELI 12,500 25,000 M1225 AMERICAN LEGION POST 90 0 0 M1226 AMERICAN LEGION POST 133 0 0 M1227 AMERICAN LEGION POST 85 0 0 M1228 AMERICAN LEGION POST 85 0 0 M1229 AMERICAN LEGION POST 102 0 0 M1280 FUNDING FOR ADD CRITICAL 117,769 3,000,000 5,0 M1301 ST. PATRICKS AFTERSCHOOL 4,000 8,000 M1305 ST JOHN ANIMAL CARE CENT 0 0	0 0 0
M1225 AMERICAN LEGION POST 90 0 0 M1226 AMERICAN LEGION POST 133 0 0 M1227 AMERICAN LEGION POST 85 0 0 M1228 AMERICAN LEGION POST 85 0 0 M1229 AMERICAN LEGION POST 102 0 0 M1280 FUNDING FOR ADD CRITICAL 117,769 3,000,000 5,0 M1301 ST. PATRICKS AFTERSCHOOL 4,000 8,000 M1305 ST JOHN ANIMAL CARE CENT 0 0	0 0 0
M1226 AMERICAN LEGION POST 133 0 0 M1227 AMERICAN LEGION POST 85 0 0 M1228 AMERICAN LEGION POST 85 0 0 M1229 AMERICAN LEGION POST 102 0 0 M1280 FUNDING FOR ADD CRITICAL 117,769 3,000,000 5,0 M1301 ST. PATRICKS AFTERSCHOOL 4,000 8,000 M1305 ST JOHN ANIMAL CARE CENT 0 0	0
M1227 AMERICAN LEGION POST 85 0 0 M1228 AMERICAN LEGION POST 85 0 0 M1229 AMERICAN LEGION POST 102 0 0 M1280 FUNDING FOR ADD CRITICAL 117,769 3,000,000 5,0 M1301 ST. PATRICKS AFTERSCHOOL 4,000 8,000 M1305 ST JOHN ANIMAL CARE CENT 0 0	0
M1228 AMERICAN LEGION POST 85 0 0 M1229 AMERICAN LEGION POST 102 0 0 M1280 FUNDING FOR ADD CRITICAL 117,769 3,000,000 5,0 M1301 ST. PATRICKS AFTERSCHOOL 4,000 8,000 M1305 ST JOHN ANIMAL CARE CENT 0 0	
M1229 AMERICAN LEGION POST 102 0 0 M1280 FUNDING FOR ADD CRITICAL 117,769 3,000,000 5,0 M1301 ST. PATRICKS AFTERSCHOOL 4,000 8,000 M1305 ST JOHN ANIMAL CARE CENT 0 0	
M1280 FUNDING FOR ADD CRITICAL 117,769 3,000,000 5,0 M1301 ST. PATRICKS AFTERSCHOOL 4,000 8,000 M1305 ST JOHN ANIMAL CARE CENT 0 0	0
M1301 ST. PATRICKS AFTERSCHOOL M1305 ST JOHN ANIMAL CARE CENT 0 8,000 0	0
M1305 ST JOHN ANIMAL CARE CENT 0 0	0,000
	0
MACOC DOA CTV ANIMAL WELFADE	0
M1306 DOA- STX ANIMAL WELFARE 0 0	0
M1313 ST. JOHN COM FOUND- STJ 30,000 60,000	0
M1368 STT HERITAGE DANCERS 0 3,500	0
M1369 CHESS TOURNAMENT STT 6,000 6,000	0
M1370 S.P.A.R.K.S. 20,000 10,000	0
M1371 TRACK & FIELD FEDERATION 70,000 70,000	0
M1373 MONGO NILE 0 3,500	0
M1374 SMITH BAY CARNIVAL 0 10,000	0
M1376 MON BIJOU HOAAS - BRIGHT 0 10,000	0
M1377 VI BOWLING FEDERATION 0 15,000	0
M1500 MY BROTHER'S WORKSHOP ST 50,000 100,000 1	0,000
M1524 BOTANICAL GARDENS 0 10,000	0
M1602 STX LANDMARK SOCIETY - W 0 35,000	0
M1603 AMERICAN LEGION - POST 1 0 0	0
M1604 CRIME STOPPERS 0 0	0
M1618 USVI BOXING PROGRAM 10,000 10,000	0
M1623 YOUTH PROGRAM - STT 0 0	0
M1624 YOUTH PROGRAMS - STX 0 0	0
M1702 CAREGIVERS SUPPORT PROG- 0 0	0
M1703 WESLEY METHODIST AFTERSC 0 8,000	0
M1708 STX JUNIOR BOWLERS 15,000 15,000	0
M1709 BOY SCOUTS OF THE VI STX 0 50,000	0
M1710 GIRL SCOUTS OF THE VI ST 0 50,000	0
M1711 GIRL SCOUTS OF THE VI ST 0 50,000	0
M1714 CIVIL AIR PATROL STT/STJ 0 50,000	0
M1908 AMERICAN CANCER SOCIETY 25,000 50,000	0

MISCELLANEOUS

MAAOOO OMB WAGE AD HIGTMENTO		4 000 000	0.000.000
M1909 OMB WAGE ADJUSTMENTS	0	4,000,000	2,600,000
M1910 SPR - WE DEH YAH M2030 VI RES CENTER-DISABLE IN	25,000	5,000 50,000	0
M2188 AL MCBEAN LITTLE LEAGUE	25,000	0,000	0
M3005 STT ZERO TOLERANCE B'BAL	25,000	25,000	0
M3012 USVI BASKETBALL FEDERATI	60,000	60,000	0
M3034 JUNIOR FIRE FIGHTERS,INC	45,874	50,000	0
M3035 KIDSCOPE PROGRAM	45,674	0	0
M3056 HUMANE SOCIETY STT	0	0	0
M3061 STJ RESCUE-ADJUT. GEN.	60,000	65,000	0
M3062 POLICE ATHLETIC LEAGUE S	00,000	05,000	0
M3101 HERITAGE DANCERS	0	3,500	0
M3110 LEGAL SERVICES CASA PROG	22,500	45,000	0
M4012 V.I. OLYMPIC COMMITTEE	225,000	300,000	0
M4060 ALBERT RAGSTER SCHOLARSH	225,000	0	0
M4001 JAMES A PETERSEN SCHOLARSH	0	0	0
M5017 HPR BOXING PROGRAM	0	0	0
M5023 CATHOLIC CHARITIES-# 669	44,500	90,000	0
M5034 ADJ. GEN-WATER IS RESCUE	44,500	20,000	0
M6040 LA LECHE LITTLE LEAGUE	0	20,000	0
M6092 TSWAME AFTERSCHOOL PROGR	0	0	0
M6134 E HENDRICKS L LEAGUE WES	0	0	0
M6135 PISTARKLE THEATRE PRODUC	0	12,000	0
M6140 10,000 HELPERS	33,750	50,000	30,000
· ·	· · · · · · · · · · · · · · · · · · ·	2,700,000	· ·
M6153 THIRD PARTY FIDUCIARY	2,148,091 0		2,700,000
M6207 AMERICAN RED CROSS STT/S M6220 DHS AMERICAN RED CROSS	0	45,000 45,000	0
M6259 COMM BETTERMENT CARENAGE	7,000	10,000	0
M7014 HPR - STT/J SWIMMING ASS	-	•	0
M7014 HPR - ST17J SWIMINING ASS	55,000 0	55,000	0
	0	20,000	0
M7019 ELMO PLASKETT LEAGUE EAS M7020 ELMO PLASKETT LEAGUE WES	0	15,000 15,000	0
M7027 ENERGY CRISIS ELDER/OTHE	0	15,000	0
M7039 LUTHERAN SOCIAL SERVICES	12,500	50,000	0
M7046 GROVE PLACE WEED AND SEE	12,300	0,000	0
M7097 THE VILLAGE PARTNERS IN	300,000	750,000	750,000
M7108 VI SPECIAL OLYMPICS	0	50,000	7 30,000
M7128 BOYS & GIRLS CLUB VI	150,000	150,000	0
M7134 FRENCHTOWN CIVIC ORGANIZ	15,000	15,000	0
M7136 WEST STAR STEEL ORCHESTR	0	8,000	0
M8010 CENTER FOR INDEPENDENT L	50,000	100,000	0
M9067 ESTATE PROFIT-THREE KING	0	5,000	0
M9068 EL FESTIVAL DEL LECHON	0	5,000	0
M9220 ST. CROIX SWIMMING ASSOC	80,000	55,000	0
MI111 CONT ADULT-ED SCHOLARSHI	00,000	00,000	0
MI541 FBLA GRANT	0	0	0
MIS23 STT RESCUE-ADJUTANT GEN.	175,000	175,000	0
MIS24 STX RESCUE-ADJUTANT GEN.	0	175,000	0
MIS53 VI COALITION CITIZEN DIS	0	100,000	0
MM002 HOMEMAKER'S PROGRAM	0	00,000	0
MM003 MY SISTAH/S KEEPERS	0	0	0
MM004 PROJECT PROMISE	0	15,000	0
MM018 MAKEIL'S FOUNDATION INC.	0	15,000	0
M2005 OMB PRIOR YEAR OBLIGATIO	0	3,000,000	0
M2006 OMB TAX STUDY COMMISSION	0	150,000	0
M2008 TRAVEL FOR LITTLE LEAGUE	0	100,000	0
M2009 ALLIANCE YOUTH GROUP	0	10,000	0
MM026 COMPETITIVE GRANT	0	0	1,500,000
SPR MCBEAN/ELROD HENDRICKS LITTLE LEAGUE WEST	0	35,000	1,500,000
			-
TOTAL - OFFICE OF MANAGEMENT & BUDGET	4,200,984	16,992,500	13,320,000

MISCELLANEOUS

DIVISION OF PERSONNEL	2019 ACTUAL	2020 APPROPRIATED	2021 BUDGETED
M0081 HEALTH INSURANCE RETIREE	37,440,000	37,440,000	37,440,000
M1106 DOP-GVI EMPLOYEE RECOGNI	10,000	30,000	30,000
M1434 DOP-CERTIFIED PUBLIC MAN	0	75,000	75,000
M1435 DOP-CAREER INCENTIVE PRO	6,531	125,000	125,000
M1608 DOP - HEALTH INSURANCE C	166,250	285,000	285,000
M1610 DOP - WORK FORCE AUDIT	49,950	100,000	100,000
M1915 DOP CUSTOMERS SERVICE ST	53,297	92,000	82,000
M1916 DOP RECORDS SCANNING PRO	0	225,000	116,330
M9017 CONTR HEALTH INS. BOARD	275,000	275,000	275,000
MIS17 MUNICIPAL COUNCIL PENSIO	40,000	40,000	40,000
M2010 GENERATOR MAIN AGREEMENT	0	250,000	0
TOTAL - DIVISION OF PERSONNEL	38,041,028	38,937,000	38,568,330

VITEMA	2019 ACTUAL	2020 APPROPRIATED	2021 BUDGETED
M0011 DISASTER RECOVERY CONTIN	0	0	175,000
M2010 GENERATOR MAIN AGREEMENT	0	250,000	75,000
TOTAL - VITEMA	0	250,000	250,000

BUREAU OF INFO. TECH	2019 ACTUAL	2020 APPROPRIATED	2021 BUDGETED
M1162 BIT -MAINTENANCE IT INFR	0	2,655,166	1,983,994
M3103 BIT-LICENSE FEES GOV WID	0	2,290,000	318,210
M2012 BIT MICROSOFT AGREEMENT	0	810,000	3,295,950
TOTAL - BUREAU OF INFO. TECH	0	5,755,166	5,598,154

OFFICE OF THE ADJUTANT GENERAL	2019 ACTUAL	2020 APPROPRIATED	2021 BUDGETED
M1917 ABOUT FACE & FORWARD MAR	9,765	200,000	197,609
M2121 NAT'L GUARD PENSION FUND	61,000	76,880	80,000
TOTAL - OFFICE OF THE ADJUTANT GENERAL	70,765	276,880	277,609

OFFICE OF VETERAN AFFAIRS	2019 ACTUAL	2020 APPROPRIATED	2021 BUDGETED
M1281 VETERANS MEDICAL & BURIAL EXPENSES	189,868	300,000	300,000
TOTAL - OFFICE OF VETERAN AFFAIRS	189,868	300,000	300,000

OFFICE OF LT. GOVERNOR	2019 ACTUAL	2020 APPROPRIATED	2021 BUDGETED
BENCHMARKING PROJECT	0	325,000	0
STREET ADDRESSING PROJECT	0	325,000	0
TOTAL - OFFICE OF LT. GOVERNOR	0	650,000	0

DEPARTMENT OF LABOR	2019 ACTUAL	2020 APPROPRIATED	2021 BUDGETED
M1467 UNEMPLOY INSUR CONTRIB F	3,000,000	2,900,000	1,000,000
M1472 INTEREST PAYMENT UNEMPLO	1,448,711	1,700,000	1,700,000
M1920 DOL COMPLIANCE AND REPOR	0	437,381	79,421
TOTAL - DEPARTMENT OF LABOR	4,448,711	5,037,381	2,779,421

MISCELLANEOUS

DEPARTMENT OF FINANCE	2019 ACTUAL	2020 APPROPRIATED	2021 BUDGETED
M0401 DEPT FINAN AUDIT SERVICE	227,094	375,000	375,000
M1002 DOF-ERP SYSTEM SOFTWARE	890,000	890,000	890,000
M1003 DOF-GASB 45	7,203	75,000	75,000
M1004 DOF-ANNUAL MAINTENENANCE	10,000	8,000	8,000
M1005 DOF-ANNUAL MAINTENENCE (40,698	60,000	60,000
M1107 DOF-INTEREST & PENALTIES	0	25,000	25,000
M1108 DOF-DATA ARCHIVING,WAREH	125,590	34,000	34,000
M1300 DOF TIME ATTENDANCE SOFT	88,000	90,000	90,000
M1337 TELEPHONE & COMM SERV CO	42,482	46,000	46,000
M1338 TELECHECK LOSS PREVENTIO	300,906	430,000	430,000
M1605 DOF - UNEMPLOYMENT INSUR	27,481	315,000	315,000
M1801 ENVIRON/INFRASTRUC IMPAC	0	0	0
M1921 DOF FINANCIAL MANAGEMENT	500,000	0	0
M1934 SRMC ENVIR INFASTRUCTURE	0	0	0
M1935 JFLH ENVIR INFASTRUCTURE	0	0	0
M2101 PENSION FUND	45,000	45,000	45,000
M2102 ELECTED GOV'S RETIRE FUN	603,000	603,000	603,000
M2103 JUDGES PENSION FUND	721,723	721,723	721,723
M7150 CASINO CONTROL COMMISSIO	0	600,000	600,000
M8008 DOF - AUDIT SERVICES	2,660,000	2,700,000	2,700,000
MIS08 DEPT. FINANCE-CLAIM FUND	100,000	100,000	100,000
MIS09 BONDING GOV'T EMPLOYEES	83,124	112,500	112,500
MM025 CONTR. BUDGET STABILIZAT	0	5,000,000	5,000,000
M2000 DOF HURRICANE RELAT PROC	0	300,000	825,000
M2002 DOF COURT MANDATE GERS O	0	825,000	0
M2003 DOF UPGRADES,TRAINING &	0	250,007	250,007
TOTAL - DEPARTMENT OF FINANCE	6,472,300	13,605,230	13,305,230

DEPARTMENT OF EDUCATION	2019 ACTUAL	2020 APPROPRIATED	2021 BUDGETED
M1922 DOE-IAA ATHLETIC PROG-EQ	14,652	125,000	0
M1923 DOE INTERSCHOLASTICS SPO	19,469	125,000	0
M2015 GOVERNMENT ACCESS CHANNE	0	150,000	0
M2016 VI HISTORY TEXT BOOKS	0	500,000	0
M4060 ALBERT RAGSTER SCHOLARSH	0	35,000	35,000
M4061 JAMES A PETERSEN SCHOLAR	0	20,000	20,000
M6092 TSWAME AFTERSCHOOL PROGR	0	15,000	15,000
M8232 DOE SCHOOL MAINTENANCE -	0	2,000,000	78,869
MI111 CONT ADULT-ED SCHOLARSHI	0	7,500	7,500
MM021 FLBA GRANT	0	10,000	10,000
TOTAL – DEPARTMENT OF EDUCATION	34,121	2,987,500	166,369

VI POLICE DEPARTMENT	2019 ACTUAL	2020 APPROPRIATED	2021 BUDGETED
M1282 EXCESSIVE FORCE CONSENT	0	1,465,806	1,458,268
M0561 POLICE ATHLETIC LEAGUE S	0	40,000	40,000
M1151 VIPD STT BOVONI WEED & S	0	90,000	90,000
M1604 CRIME STOPPERS	0	50,000	50,000
M2017 VIPD PROF SERV CONTRACT	0	100,000	0
M3062 POLICE ATHLETIC LEAGUE S	0	40,000	40,000
M7046 GROVE PLACE WEED AND SEE	0	90,000	90,000
TOTAL – VI POLICE DEPARTMENT	0	1,875,806	1,768,268

DEPARTMENT OF PROPERTY & PROC	2019 ACTUAL	2020 APPROPRIATED	2021 BUDGETED
M0004 INS GOV'T BLDG/PROPERTIE	7,616,929	8,000,000	7,000,000
M5041 PROP & PROC APPRAISALS	17,960	100,000	100,000
MIS12 REN. FEDERAL FLOOD INSUR	0	157,300	157,300
TOTAL- DEPT. OF PROPERTY & PROCURMENT	7,634,889	8,257,300	7,257,300

DEPARTMENT OF PUBLIC WORKS	2019 ACTUAL	2020 APPROPRIATED	2021 BUDGETED
ABANDONED VEHICLE STT/STJ	24,181	45,000	25,000
ABANDONED VEHICLES STX	2,850	45,000	25,000
STT/STJ INTER ISLAND FERRY SUBSIDY	0.00	200,000	200,000
TOTAL – DEPARTMENT OF PUBLIC WORKS	27,031	290,000	250,000

MISCELLANEOUS

DEPARTMENT OF HEALTH	2019 ACTUAL	2020 APPROPRIATED	2021 BUDGETED
M1064 HIV MEDICATION	62,887	180,000	180,000
M1202 MAINT CONTRACT - AMBULAN	131	30,000	66,000
M1309 HIV RYAN WHITE TITLE IV	154,432	225,000	195,000
M1310 OUTSTANDING MENTAL HEALT	0	0	0
M1924 DOH VI CENTRAL CANCER RE	0	15,000	47,000
M1925 DOH VITAL RECORDS INFOR	318,427	318,427	318,427
M1926 DOH-ROY L. SCHNEIDER-WAP	0	0	0
M1927 DOH SICKLE CELL	97,203	132,000	100,000
M5035 V.I. PERINATAL, INC.	0	0	528,000
MIS18 NURSE LICENSURE BOARD	175,347	357,435	391,026
TOTAL – HEALTH	808,427	1,257,862	1,825,453

DEPARTMENT OF HUMAN SERVICES	2019 ACTUAL	2020 APPROPRIATED	2021 BUDGETED
M1302 QRIS	0	0	0
M2021 MISSION OUTREACH	0	20,000	20,000
M7027 ENERGY CRISIS ELDER/OTHE	0	1,100,000	1,100,000
MM002 HOMEMAKER'S PROGRAM	0	125,000	125,000
TOTAL - DEPARTMENT OF HUMAN SERVICES	0	1,245,000	1,245,000

MISCELLANEOUS	2019 ACTUAL	2020 APPROPRIATED	2021 BUDGETED
M1341 UVI OUSTANDING	100,000	100,000	0
M1342 UVI CONGRESSIONAL	150,000	150,000	150,000
M1343 UVI EPSCOR	250,000	250,000	250,000
M1436 GER-OUST CONTR.	4,288,093	3,000,000	0
M1438 VI PRIMARY ELECTION	0	125,000	0
M1600 COMM. UNIFORM ST.	25,000	25,000	25,000
M1700 CONTRIBUTION TO	0	305,312	305,312
M1715 EDA-SUPPLEMENTAL	300,000	1,000,000	0
M1716 OPERATIONAL FUND	100,000	100,000	0
M1718 VI GENERAL ELECT	171,374	250,000	0
M1731 YOUTH SUMMER EMP	204	0	1,625
M1901 TRACK AND FIELD	0	25,000	0
M1902 WE FROM UP STREET	10,000	10,000	0
M1903 V I VOLLEYBALL	0	40,000	0
M1905 POSITIVE GUIDANCE	10,000	25,000	0
M1906 FOR THE YOUTH	0	5,000	0
M1907 CHOICES BASKETBALL	0	10,000	0
M1928 CONTRIBUT TO AGR.	0	500,000	0
M1929 LEGIS SUMMER PROJECT	0	175,000	0
M1930 STEM SUMMER PROJECT	50,000	50,000	0
M2024 LEGVI GASLINE	0	150,000	0
M2025 DOE CLAUDE O MAR	0	25,000	0
M2026 SPR SPORTS COMM.	0	100,000	0
M2027 SPR FOX & HOUNDS	0	7,000	0
M2028 DHS - YOUTH ARIS	0	15,000	0
M2029 DHS - CENTENNIAL	0	25,000	25,000
M2031 DOT CRUCIAN HERI	0	15,000	0
M2032 UVI MARINE ADVIS	0	10,400	0
M2033 OMB RETRO PAYMENTS	0	10,000,000	0
M2034 TCC-PURCHASE VEH	0	250,000	0
M2035 UVI ENPLOYER INS	0	425,254	0
M2118 VI ECONOMIC DEV	5,482,865	5,328,243	5,013,344
M3053 EAST END HEALTH	1,425,000	1,900,000	1,900,000
M3054 FREDERICKSTED HE	2,150,000	2,150,000	2,150,000
M7150 CASINO CONTROL	821,594	0	1,202,385
M9080 TERR BD VI HOSPITAL	3,600	52,500	52,500
MI670 GRANT VI HOUSING	1,800,000	2,000,000	0
MI953 UVI LABOR FORCE	110,000	110,000	110,000
MIS15 V I PUBLIC BROAD	3,703,293	4,030,123	3,627,111
TOTAL MISCELLANEOUS	20,951,023	32,738,832	14,812,277



Virgin Islands Housing Finance Authority



The Virgin Islands Housing Finance Authority (VIHFA) was created in 1981 by the Legislature of the United States Virgin Islands (USVI) through the enactment of Act No. 4636, the Virgin Islands Homeowners Construction and Mortgage Assistance Act. The Authority was created to address the existing shortage of low-and moderate-income housing in the Territory. The Authority is composed of six (6) service providing Units: Homeownership, Planning and Construction, Federal Programs, Collections and Servicing, Accounting, and Rental Properties.

The members of the VIHFA Board of Directors are as follows:

- 1. Jenifer C. O'Neal, Chairperson
- 2. Carmen Wesselhoft- Hedrington, Vice-Chairperson,
- 3. Jean-Pierre Oriol, Secretary

The Executive Director is Mr. Daryl Griffith.

	2019	2020	2021
BY BUDGET CATEGORY	ACTUALS	BUDGET	RECOMMENDATION
Appropriated Funds			
General Fund			
Personnel Services	-	-	-
Fringe Benefits	-	-	-
Supplies	-	-	-
Other Services	-	-	-
Utility Services	-	-	-
Capital Projects	-	-	-
Miscellaneous	1,800,000	2,000,000	-
TOTAL APPROPRIATED FUNDS	1,750,000	2,000,000	-

Virgin Islands Economic Development Authority



The Virgin Islands Economic Development Authority ("USVIEDA" or "Authority") is a semi-autonomous instrumentality of the Government of the Virgin Islands responsible for the development, promotion and enhancement of the economy of the U.S. Virgin Islands.

USVIEDA is the umbrella organization, which assumes, integrates and unifies the functions of the following subsidiary entities: The Economic Development Bank ("EDB"), the Economic Development Commission ("EDC"), the Economic Development Park Corporation ("EDPC"), and the Enterprise Zone Commission ("EZC").

USVIEDA operates under one Governing Board ("Board") in order to achieve maximum efficiency of operations; avoid duplication of services, positions, and responsibilities; reduce expenses of personnel, physical plant and operations; and develop comprehensive programs for the economic development of the U.S. Virgin Islands. The Authority is governed by a seven (7) member board. Of the seven (7) members, three (3) shall not be employees of the Government of the Virgin Islands or the Government of the United States and shall be appointed by the Governor, with the advice and consent of the Legislature, for a term of three (3) years. Of the three (3) non-governmental employees, one must be a resident of St. Thomas, one must be a resident of St. John, and one must be a resident of St. Croix. Three (3) members shall be cabinet-level appointees. One (1) member shall be appointed from either the Board or executive staff of the Employees Retirement System of the Government of the Virgin Islands, Virgin Islands Port Authority, or the University of the Virgin Islands. Government members shall serve during the term of their government position, at the pleasure of the Governor, and may not receive compensation for their service on the Board. Non-government members are compensated at a rate of \$150.00 a day, or any fraction thereof. All members are entitled to per diem or reimbursement for necessary travel expenses.

Members of the Board of Directors are as follows:

- 1. Kevin Rodriquez, Chairman
- 2. Gary Molloy, Vice Chairman
- 3. Haldane Davies, Ph.D., Secretary

- 4. Jose A. Penn, Member
- 5. Philip Payne, Member
- 6. Positive Nelson, Member

The Chief Executive Officer ("CEO") of the USVIEDA is Mr. Kamal I. Latham.

DV DUDOST GATEGODY	2019	2020	2021
BY BUDGET CATEGORY	ACTUALS	BUDGET	RECOMMENDATION
Appropriated Funds			
General Fund			
Personnel Services	-	_	_
Fringe Benefits	0	0	0
Supplies	-	-	-
Other Services	-	-	-
Utility Services	-	-	-
Capital Projects	-	-	-
Miscellaneous	5,482,865	5,328,243	4,795,419
TOTAL APPROPRIATED FUNDS	5,482,865	5,328,243	4,795,419

Virgin Islands Public Broadcasting System - WTJX



The Virgin Islands Public Broadcasting System with the FCC-granted call letters, WTJX-TV, was created on November 13, 1968, as an independent, autonomous instrumentality. Governor Ralph M. Paiewonsky created the Virgin Islands Public Television Commission in the 60s and requested a feasibility study to recommend the best structure for Public Television in the Virgin Islands. Subsequently, the Virgin Islands Public Broadcasting System, otherwise known as WTJX, was established by Act 2364, by the Seventh Legislature of the Virgin Islands.

For 45 years, WTJX-TV has provided quality television to the people of the Virgin Islands and enriched lives, stimulated thinking, and increased public understanding of our complex world. WTJX ensures that our culturally and socially diverse audience has access to free, locally-based, enriching programs and education services. Additionally, five years ago, the Virgin Islands Public Broadcasting System acquired a non-commercial radio station: WTJX-FM, 93.1. WTJX-FM went on the air in January 2015 and is now the territory's only NPR (National Public Radio) station, providing quality news and information to the Virgin Islands community.

WTJX-TV is eligible for funds from the Corporation for Public Broadcasting (CPB), which is a private corporation created by the Federal government. It is the largest single source of funding for television and radio programming; and is regulated by the Federal Communications Commission (FCC). WTJX-TV is a member of PBS (Public Broadcasting Service) a private, non-profit media enterprise, owned and operated by member stations. PBS produces and distributes rich, high-quality, television programs. The Government of the Virgin Islands' Executive and Legislative Branches, which appropriates and allots approximately 85% of funds for WTJX's operation, exercise some oversight.

The Chief Executive Officer is Tanya-Marie Singh who is responsible for the day-to-day operation of the System. WTJX is run by a Board of Directors. The following are the current board members of the Virgin Islands Public Broadcasting System:

- 1. Kyza Callwood, Chairman
- 2. Yvette deLaubanque, Vice Chairman
- 3. Clifford Graham, Treasurer
- 4. Shawna Richards, Secretary
- 5. Dr. David Hall, Member

- 6. Raquel Berry Benjamin, Member
- 7. Jose Raul Carrillo, Member
- 8. Osbert Potter, Member
- 9. Jenifer C. O'Neal, Member
- 10. Tanya-Marie Singh, Member

	2019	2020	2021
BY BUDGET CATEGORY	ACTUALS	BUDGET	RECOMMENDATION
Appropriated Funds			
General Fund			
Personnel Services	1,289,312.32	1,792,086.08	1,833,542.79
Fringe Benefits	509,204.49	744,617.09	730,910.64
Supplies	63,216.28	100,100.00	50,000.00
Other Services	934,713.16	1,197,819.83	1,260,669.57
Utility Services	106,039.64	195,500.00	155,000.00
Capital Projects	433,192.90	-	-
Miscellaneous	-	-	-
TOTAL APPROPRIATED FUNDS	3,335,678.79	4,030,123.00	4,030,123.00

Election System of the Virgin Islands



The Election System of the Virgin Islands (ESVI) was created through Act No. 936 on February 20, 1963, by the Legislature of the Virgin Islands. The authority for the Election System of the Virgin Islands is derived from Title 18 of the Virgin Islands Code. The statute establishes the organizational structure of the Agency, which is comprised of four divisions: Joint Boards of Elections, St. Thomas-St. John District Board of Elections, St. Croix District Board of Elections, and the Office of the Supervisor of Elections. Each District Board of Elections consists of seven (7) members elected from the respective districts for a four (4) year term; the St. Thomas-St. John District must include two (2) members who reside on the island of St. John. The Boards are the policy making bodies of the Election System of the Virgin Islands.

The following are current members of the Joint Boards:

- 1. Raymond J. Williams., Chairman
- 2. Alicia M. Wells, Vice Chairman
- 3. Epiphane Joseph, Secretary
- 4. Maurice Donovan, Jr.
- 5. Barbara Jackson McIntosh
- 6. Harriet Mercer
- 7. Atanya Springette

- 8. Shikima Jones.
- 9. Frederick R. Espinosa
- 10. Lisa Harris-Moorehead
- 11. Glenn Webster
- 12. Jevon O. A. Williams
- 13. Arturo Watlington, Jr., Esq.
- 14. Lydia Hendricks

The Supervisor of Elections is Mrs. Caroline Fawkes.

	2019	2020	2021
BY BUDGET CATEGORY	ACTUALS	BUDGET	RECOMMENDATION
Appropriated Funds			
General Fund			
Personnel Services	679,983	-	-
Fringe Benefits	247,329	-	-
Supplies	58,058	-	-
Other Services	1,027,620	-	-
Utility Services	65,574	-	-
Capital Projects	-	-	-
Miscellaneous	-	2,023,725	1,568,832
TOTAL APPROPRIATED FUNDS	2,078,564	2,023,725	1,568,832

Office of the Virgin Islands Inspector General



The Virgin Islands Inspector General's Office, formerly the Virgin Islands Bureau of Audit and Control, was created on December 14, 1999, with the passage by the Virgin Islands Legislature of Act No. 6333. As a separate, independent agency of the Government of the Virgin Islands, the Virgin Islands Inspector General's Office functions as the major auditing arm of the Government. Act No. 6333 gave the Virgin Islands Inspector General's Office additional responsibilities to: a) conduct audits, inspections and investigations of programs and operations of the Virgin Islands Government; b) provide leadership in coordinating and recommending policies to promote economy, efficiency and effectiveness in the operations of the Virgin Islands Government; c) investigate and recommend policies to prevent fraud, waste, and abuse; d) refer criminal conduct to the Attorney General for criminal action; and, e) bring monetary losses to the attention of the Attorney General for appropriate recovery by civil suit.

The audit and investigative authority of the Virgin Islands Inspector General's Office extends to all three branches of the Virgin Islands Government, including the semi-autonomous and autonomous instrumentalities. The law requires that audits be performed in accordance with standards established by the United States General Accounting Office and the American Institute of Certified Public Accountants.

	2019	2020	2021
BY BUDGET CATEGORY	ACTUALS	BUDGET	RECOMMENDATION
Appropriated Funds			
General Fund			
Personnel Services	172,603	-	-
Fringe Benefits	86,236	-	-
Supplies	2,375	-	-
Other Services	95,120	-	-
Utility Services	-	-	-
Capital Projects	-	-	-
Miscellaneous	-	3,035,491	2,447,344
TOTAL APPROPRIATED FUNDS	356,335	3,035,491	2,447,344

.

Virgin Islands Waste Management Authority



The Virgin Islands Waste Management Authority (VIWMA) was created in January 2004 by the 25th Legislature of the Virgin Islands to provide solid waste and wastewater management services to the people of the United States Virgin Islands. Act No. 6638 established the VIWMA as a non-profit, public body, corporate and politic, of the Government of the Virgin Islands (GVI). It is constituted as an autonomous instrumentality of the GVI with a Governing Board of Directors comprised of seven (7) members, three (3) from the public sector and four (4) from the private sector. The following four Board Members currently serve:

- 1. Keith Richards, Chairman
- 2. Nelson Petty, Jr., Vice Chairman
- 3. LaToya Williams, Secretary
- 4. Norbert Rosado.

The VIWMA provides solid waste collection and disposal services to residential and governmental customers throughout the Territory. Commercial customers must collect and dispose of their solid waste. VIWMA provides wastewater collection, treatment, and disposal services to residential, governmental, and commercial customers connected to the public sewer system.

	2019	2020	2021
BY BUDGET CATEGORY	ACTUALS	BUDGET	RECOMMENDATION
Appropriated Funds			
General Fund			
Personnel Services	-	-	-
Fringe Benefits	-	-	-
Supplies	-	-	-
Other Services	-	-	-
Utility Services	-	-	-
Capital Projects	-	-	-
Miscellaneous	25,393,750	24,052,846	21,647,561
TOTAL APPROPRIATED FUNDS	25,393,750	24,052,846	21,647,561

Virgin Islands Board of Education



The Virgin Islands Board of Education was established almost sixty-five (65) years ago to oversee specific functions in education. These functions include, but are not limited to, the following:

- 1. Oversight of the Territorial Scholarship/Loan Program.
- 2. Oversight of Special Legislative Grants.
 - 3. Oversight of federal monies in
 - 4. Certification of education professionals.
 - 5. Initiation and revision of educational policies; and
 - 6. Oversight of school plants and facilities.

The Board consists of nine (9) elected members, four (4) from the St. Thomas/St. John District, four (4) from the St. Croix District, and one (1) member-at-large from the island of St. John. Current Board Members are as follows:

- 1. Arah C. Lockhart, Chair
- 2. Kyza A. Callwood, Vice Chair
- 3. Winona A. Hendricks, Secratary
- 4. Mary L. Moorhead, Member
- 5. Terrence T. Joseph, Member

- 6. Martial Webster, Esq., Member
- 7. Judy M. Gomez, Esq., Member
- 8. Jeanette Smith-Barry., Member
- 9. James Provost, Member

	2019	2020	2021
BY BUDGET CATEGORY	ACTUALS	BUDGET	RECOMMENDATION
Appropriated Funds			
General Fund			
Personnel Services	541,567	-	-
Fringe Benefits	272,874	-	-
Supplies	35,077	-	-
Other Services	339,517	-	-
Utility Services	16,848	-	-
Capital Projects	-	-	-
Miscellaneous	-	2,439,341	1,558,632
TOTAL APPROPRIATED FUNDS	1,205,883	2,439,341	1,558,632

Virgin Islands Career and Technical Education Board

GOVERNMENT OF
THE UNITED STATES
VIRGIN ISLANDS
Virgin Islands Career
and Technical
Education Board
"CTE that Works for
the Virgin Islands"

The Virgin Islands Career and Technical Board (VICTEB) was established in 1950 by Title 17, Chapter 23, Subchapter I, Subsection 261 and 262. The VICTEB is responsible for the administration of all Career and Technical Education (CTE) programs in the territory's schools. Teacher Certification is also the responsibility of the VICTEB along with the approval of all Private CTE schools or programs in the Virgin Islands.

There are three (3) units within VICTEB. The Executive Office implements the VICTEB's initiatives and has oversight of Scholarships. Financial Management has oversight of the Board's accounting and budget management; and the Administrative Office processes and documents information, to include data collection and dissemination.

VICTEB is comprised of four (4) members:

- 1. Ilene Garner, Chairperson
- 2. Ronnie Jones, Treasurer

- 3. Eddie Williams, Member
- 4. Nancy Callwood, Ex-officio

	2019	2020	2021
BY BUDGET CATEGORY	ACTUALS	BUDGET	RECOMMENDATION
Appropriated Funds			
General Fund			
Personnel Services	86,539	237,429	226,690
Fringe Benefits	78,470	99,090	95,628
Supplies	11	20,223	5,483
Other Services	108,856	90,841	175,450
Utility Services	1,563	6,377	6,000
Capital Projects	-	55,290	-
Miscellaneous	100,788	-	-
TOTAL APPROPRIATED FUNDS	376,228	509,250	509,250

University of the Virgin Islands



The University of the Virgin Islands (UVI), then College of the Virgin Islands, was opened in July, 1963, with a campus on St. Thomas consisting of 175 acres of land previously occupied by a Navy Department installation and deeded to the University by the federal government for educational purposes. Two types of programs, a liberal arts program and occupational program, were offered leading to an associate in arts degree. To provide educational opportunities for the residents of St. Croix at the University level, an evening program was established in October 1964 on a 125-acre campus obtained from the federal government.

UVI is a public liberal arts-based master's university, a Historically Black College and University and a Land-Grant institution. UVI has a combined enrollment of approximately 2,350 full-time, part-time and graduate students on its two campuses, St. Thomas and St. Croix. It continues to offer a high quality, affordable liberal arts education and professional programs in a culturally diverse environment. The University's objective is to be recognized as the leading American institution of higher learning in the Caribbean.

The University is currently governed by a 12-member Board of Directors. The Board members are:

- 1. Governor Albert Bryan, Honorary Chairman
- 2. Henry C. Smock, Esq., Chairman
- 3. Oran Roebuck, Vice Chair
- 4. Dr. David Hall, Secretary, Ex-Officio
- 5. Raquel Berry Benjamin, Ex-Officio
- 6. Arah Lockhart, Ex-Officio
- 7. Dr. Adam Parr, Faculty Representative

- 8. Alexander Moorhead, Member
- 9. Raven Phillips, Student Representative
- 10. Nisha Clavier, Alumni Representative
- 11. Dr. Yvonne E. L. Thraen, Member
- 12. Dr. John A. Quelch, Member
- 13. Dr. Wesley S. Williams, Jr., Member.

In 2009, Dr. David Hall was named the fifth president of the University of the Virgin Islands.

	2019	2020	2021
BY BUDGET CATEGORY	ACTUALS	BUDGET	RECOMMENDATION
Appropriated Funds			
General Fund			
Personnel Services	33,780,025	33,629,059	28,776,153
Fringe Benefits	-	0	0
Supplies	-	-	-
Other Services	-	-	-
Utility Services	-	-	-
Capital Projects	-	-	-
Miscellaneous	-	-	-
TOTAL APPROPRIATED FUNDS	33,780,025	33,629,059	28,776,153

Virgin Islands Taxicab Commission



The Virgin Islands Taxicab Commission regulates the automobile-for-hire industry which includes taxis and tour operators. Safely executing these responsibilities requires improving operational efficiency and effectiveness by educating industry operators and consumers. The Virgin Islands Taxicab Commission oversees the operation of vehicles for hire through regulation, education and enforcement of the laws, rules and regulations governing the taxicab industry.

	2019	2020	2021
	ACTUALS	BUDGET	RECOMMENDATION
BY BUDGET CATEGORY			
Appropriated Funds			
Taxicab Commission Fund			
Personnel Services	-	-	-
Fringe Benefits	-	-	-
Supplies	-	-	-
Other Services	-	-	-
Utility Services	-	-	-
Capital Projects	-	-	-
Miscellaneous	568,475.46	809,010.00	830,840.00
TOTAL APPROPRIATED FUNDS	568,475.46	809,010.00	830,840.00

SEMI-AUTONOMOUS AGENCIES

Virgin Islands Public Services Commission



The Virgin Islands Public Service Commission regulates all public utilities to ensure a fair and reasonable rate of return while providing the rate payers with the highest quality service in a safe, consistent and efficient manner.

The Virgin Islands Public Public Services Commission (PSC), a regulatory agency with a broad mandate, ensures that all Virgin Islanders have access to reliable public utility services. The Commission addresses issues of consumer protection such as, renewable and alternative energy, telecommunications services, provision of public marine transportation between the islands and reasonable solid waste and wastewater disposal user rates.

The Commission, composed of nine members, serves three-year terms. The composition follows, seven members appointed by the Governor and confirmed by the Legislature and two non-voting members appointed by the Senate President. Representatives are equally divided throughout the territory with three representatives residing on St. Thomas, three representatives residing on St. Croix and one representative residing on St. John. The law requires annual elections for the position of chair and vice chair. Unlike commissioners in the United States, the PSC serves on a volunteer basis. Majority of the voting commissioners constitutes a quorum, and the Commission cannot take formal action in the absence of a quorum.

	2019	2020	2021
	ACTUALS	BUDGET	RECOMMENDATION
BY BUDGET CATEGORY			
Appropriated Funds			
Public Service Commission Fund			
Personnel Services	862,355	1,305,219	903,781
Fringe Benefits	317,120	498,287	369,211
Supplies	66,368	112,533	54,700
Other Services	527,488	1,057,216	366,565
Utility Services	18,217	69,400	60,200
Capital Projects	(46,658)	27,300	40,000
TOTAL APPROPRIATED FUNDS	1,744,890	3,069,955	1,794,457

SEMI-AUTONOMOUS AGENCIES



Virgin Islands Water and Power Authority



In 1964, the Authority was created as an instrumentality of the Government of the U.S. Virgin Islands (the "Government") pursuant to Chapter 5 of Title 30 of the U.S. Virgin Islands Code, as amended by Act 4108, approved on March 1978 and Act 4497 approved on October 23, 1980 (the "Virgin Islands Water and Power Authority Act" or the "Act"), for the purpose of developing an adequate electric and water supply for the Virgin Islands. Pursuant to the powers established by the Act, the Authority owns, operates and maintains electric generation, distribution, and general plant facilities that supply electric power and energy to over 54,000 customers in the U.S. Virgin Islands, which include the islands of St. Thomas, St. Croix, and St. John. The Authority also provides electric service to Hassel Island and Water Island, which are located near the St. Thomas harbor. Generally, herein, references to the number of customers, sales and loads on the island of St. Thomas include data associated with the island of St. John, Hassel Island, and Water Island.

The Executive Director/CEO of the Virgin Islands Water and Power Authority is Lawrence J. Kupfer. The following are WAPA's Board Members:

- 1. Commissioner Anthony Thomas, Chair
- 2. Noel Loftus, Vice Chair
- 3. Juanita Young, Secretary
- 4. Hubert Turnbull, Member
- 5. Cheryl Boynes-Jackson, Member

- 6. Jed Johnhope, Member
- 7. Director Joel Lee, Member; and
- Director Kyle Fleming, Member
- 9. Elizabeth Armstrong, Member

AUTONOMOUS AGENCIES

Virgin Islands Public Finance Authority



The Virgin Islands Public Finance Authority (PFA or the Authority) was created by Act No. 5365 as a public corporation and autonomous governmental instrumentality, operating on behalf of the Government of the U.S. Virgin Islands (the Government). Its primary duties are: (1) to aid the Government of the U.S. Virgin Islands in the performance of its fiscal duties; (2) to raise capital, public or private, for essential public projects; and (3) to create programs and enter into contracts which will support the financing needs of the Government, promote economic recovery and contribute to the stability of the Territory's economy.

The U.S. Virgin Islands Code provides that the debts, obligations, contracts, bonds, assets, receipts, expenditures, accounts, funds, facilities, and property of the Authority shall be deemed to be those of the Authority and not to be those of the Government, or any of its Offices, Bureaus, Departments, Agencies, Commissions, Branches, Agents or employees.

The PFA is headed by Mr. Nathan Simmonds the Director of Finance and Administration, under the direction of the Executive Director and the Board of Directors that is chaired by the Governor of the United States Virgin Islands, the highest elected official of the Territory. The members of the PFA's Board of Directors are as follow:

- 1. Governor Albert Bryan, Jr., Chairman;
- 2. Kirk Callwood, Executive Director of the PFA
- 3. Jenifer C. O'Neal, Member
- 4. Vacant, St. Croix District Member,

- Keith O'Neale, Jr., Secretary and St. Croix District Member.
- 6. Dorothy Isaac, Esq., Member

AUTONOMOUS AGENCIES

viNGN, Inc. - Virgin Islands Next Generation Network



viNGN, INC. d/b/a Virgin Islands Next Generation Network (viNGN) was created as a public corporation on October 22, 2010, rather than as a private corporation, and established as a wholly-owned subsidiary of the Virgin Islands Public Finance Authority (PFA), just as with the PFA-owned West Indian Company Limited (WICO).

viNGN, INC.'s primary purpose is to design, engineer, construct, develop, and operate a wholesale, 100% fiber optic cable, open access, high speed broadband network, in order to provide more accessible, reliable, high speed internet connections at affordable prices and on equitable terms to ALL retail Internet Service Providers (ISPs), other broadband service providers, and public infrastructure stewards, who will, in turn, provide improved internet and other broadband services to businesses, residences, and government operations. viNGN's unprecedented build-out of a wholesale, 100% fiber optic, open access, high speed broadband network across the four (4) inhabited United States Virgin Islands, with direct connections to the U.S. mainland and to the rest of the world, is designed to accelerate broadband deployment in unserved and underserved areas, to encourage broadband use/adoption, and to support institutions that are most likely to provide significant public benefit(s).

The members of viNGN's Board of Directors are as follows:

- 1. Governor Albert Bryan, Jr., Chairman
- 2. Ms. Elizabeth Armstrong, Deputy Chairwoman
- 3. Dr. Peter Schultz, Secretary

- 4. Johann Clendenin, Board Member
- 5. Jose Luis Garcia Serrano, Board Member
- 6. Gordon Ackley, Board Member

The Chief Executive Officer and President is Mr. Stephan Adams

The West Indian Company Limited



The West Indian Company Limited was created in 1993 by the Legislature of the United States Virgin Islands (USVI) through the enactment of Act No. 5826, which approved the stock purchase agreement between the Government of the Virgin Islands and Selandia Finance and Investment B.V. for the purchase of WICO. The Virgin Islands Public Finance Authority is the sole shareholder of WICO's stock.

WICO's operations consist of berthing and servicing cruise ships owned by established shipping lines and leasing building space and land to third parties and providing direct management of the Havensight Mall pursuant to a management agreement with the Government Employees' Retirement System (GERS). WICO is composed of four (4) departments: Marine & Cruise Operations, Construction, Leasing and Maintenance (CLM), Security and Accounting.

The members of WICO's Board of Directors are as follows:

- 1. Joseph Boschulte, Chairman
- 2. Jason Charles, Vice Chairman
- 3. Roosevelt David, Secretary
- 4. Richard Berry, Member
- 5. Conrad Francois, Member
- 6. Edward E. Thomas, Member

- 7. Enrique Rodriguez, Member
- 8. Prakash Daswani, Member
- 9. Rick Carrington, Member
- 10. Richard Berry, Member

The Interim President and Chief Executive Officer of WICO is Mr. Anthony Ottley.

Virgin Islands Housing Authority's Purpose



The Virgin Islands Housing Authority (VIHA) and the United States Department of Housing and Urban Development (HUD) entered into Annual Contributions Contract No. PR-37, dated May 26, 1959. The Housing Authority's powers, duties, and functions are pursuant to V.I. Code Ann. Title 29, Chapter I, as amended by Act No. 5523. The purpose of VIHA is to leverage economic resources to provide financial assistance for families to afford housing and provide programs for families to progress towards economic self-sufficiency.

The Virgin Islands Housing Authority mission is to encourage the development and professional management of a variety of affordable housing opportunities, facilities and supportive services to sustain vibrant and progressive communities, provide economic development and self-sufficiency options for residents, assuring equal access to quality housing and safer communities through partnerships.

The vision of the Board of Commissioners is to support the need to "right-size" the old public housing inventory through aggressive implementing an asset repositioning plan which entails eliminating old non-viable public housing and the redevelopment of attractive energy-efficient affordable housing coupled with a strategy to provide housing assistance for more families through expanding the housing choice vouchers program.

VIHA is federally funded through three primary programs: 1) the Public Housing Program; 2) the Housing Choice Voucher Program (HCVP); and 3) the Capital Fund Program (CFP). Total annual federal funding for all programs averages approximately \$40 million. Public Housing receives \$21 million; HCVP, \$14 million and CFP, \$5 million. VIHA's fiscal year is a calendar year and the combination of several funding sources facilitates a full-time staff allocation of 195 employees.

The current business model (asset management) for Public Housing comprises eleven (11) overall cost centers, ten (10) cost centers or groupings of properties, and one (1) Central Office Cost Center (COCC) that comprises a main office in each district. In the next several years, VIHA will collaborate with VIHFA to produce more home ownership opportunities by supporting resident self-sufficiency goals.

The members of VIHA's Board of Commissioners are as follows:

- 1. Dr. Noreen Michael, Chairperson
- 2. Vaughn Hewitt, Vice Chairperson
- 3. Kimberly Causey-Gomez, Member
- 4. Dana Perry-Malone, Member

- 5. Kaye Gumbs, Member
- 6. Daryl Griffith, Member
- 7. Simba Abiff, Member

Virgin Islands Lottery



The Virgin Islands Lottery (VIL) was founded in 1937 and its mandate was amended in 1971, within Title 32, Chapter 13 of the Virgin Islands Code. VIL is an instrumentality of the Government of the United States Virgin Islands and is the oldest continuous lottery of any state or territory. For the past eighty-three (83) years, VIL has been part of the social structure of the Territory of the Virgin Islands. From its inception, the traditional or "passive game" has been its staple, providing employment and a means of extra income for participants. The Lottery has experienced significant growth and development. VIL has increased its portfolio of games as a value-added measure and as a means of increasing players' satisfaction. As a result, the agency has become a more visible and viable contributor to the economy of the U.S. Virgin Islands.

An Executive Director, appointed by the Governor and supervised by the Virgin Islands Lottery Commission, manages VIL, the official lottery of the Virgin Islands. The Commission is comprised of the Department of Finance Commissioner, the Office of Management and Budget Director and five (5) appointed members. Each member of the Commission serves for a period of four (4) years. The Lottery Commission is the policy-making body, providing advice and oversight on operating and administrative activities. The Commission is authorized to promulgate rules and regulations governing the establishment and operations of the Lottery. The rules and regulations may include, but are not limited to, the passive game, lotteries conducted and classified as video gaming machines, slot machines, or any other type of gaming machine or device.

The Virgin Islands Lottery operates its income as an enterprise-fund parallel to operations in the private sector and uses the full accrual basis of accounting in accordance with the Generally Accepted Accounting Principles (GAAP) in the United States of America.

The members of the Virgin Islands Lottery Commission are as follows:

- 1. Jenifer O'Neal, Chairperson
- 2. Kirk Callwood, Member
- 3. Lloyd Daly, Member

- 4. Vernon A. Finch, Member
- 5. Samuel Garnett, Member

The Executive Director is Mr. Raymond Williams.

Hospital and Health Facilities Corporation



Hospital & Health Facilities Corporation

In accordance with Act No. 6012, as amended by Act No. 6279, the Virgin Islands Government Hospital and Health Facilities Corporation was established to ensure that quality, comprehensive health care is available to residents and visitors throughout the territory. The Corporation, whose authority was expanded to incorporate the functions of human resources, the procurement of goods and/or services, and the financial management of the Hospital Revolving Fund, is committed to providing effective, affordable quality health care by implementing a new management structure that preserves decentralized control over health care facilities yet incorporates the benefits of territory-wide planning and coordination.

The members of the Virgin Islands Hospital and Health Facilities Corporation board are as follows:

- 1. Christopher E. Finch, Chairman
- 2. Kirk Callwood, Vice Chairman
- 3. Jenifer O'Neal, Treasurer
- 4. Justa Encarnacion, Secretary
- 5. Cornel Williams, Member

- 6. Olivine Anne Treasure, Member
- 7. Greta Hart-Hyndman, Member
- 8. Sidney Commissiong, MD, Member
- 9. Faye John-Baptiste, RN, Member
- 10. Jerry Smith, DPT, Member

Schneider Regional Medical Center



The Schneider Regional Medical Center (SRMC) is a semi-autonomous agency within the Virgin Islands Government. Our facilities include the Roy Lester Schneider Hospital, the Charlotte Kimelman Cancer Institute, and the Myrah Keating Smith Community Health Center on St. John. SRMC's hospital is a 169-bed, licensed facility that offers a plethora of services. The Cancer Institute has advanced technology in cancer detection and treatment, and the Myrah Keating Smith Community Center provides a variety of primary health care services and is the only health center on St. John that offers 24-hour urgent care, seven (7) days a week. SRMC has a solid base of highly skilled and qualified physicians, surgeons, and clinical practitioners committed to providing optimal care. SRMC is exploring opportunities to expand its services at all three (3) facilities and add new technology to further enhance the quality of care we provide, such as digital mammography, pacemaker insertions, surgical ablations (as an alternative to total hysterectomies), and electroconvulsive therapy.

The following are the current board members:

- 1. Cornel Williams, Chairman
- 2. Dr. Sydney Commissiong, Member (Physician Representative)

3. Greta Hart-Hyndman, Member (Nurse Representative)

4. Jerry Smith, DPT, Member

The Interim Chief Executive Officer is Dr. Luis Amaro.

Governor Juan F. Luis Hospital and Medical Center



The Governor Juan F. Luis Hospital's mission is to drive the improvement of the health of those we serve, while exemplifying compassion and respect.

All hospital personnel are integral parts of a team that encourages innovation and single-minded dedication to improving the health of those we serve. We pledge to improve the quality of healthcare through a disciplined approach involving a significant investment of commitment, time, capital, and collaboration. In future years, we will attract and retain first-rate team members who will achieve extraordinary results for those who we serve. The quality of our customer service will attract patients and physicians as we continually improve our skills, services, methods and products to ensure enduring results.

JFLH's core responsibilities are:

- To deliver healthcare services of exceptional quality and value
- To create an environment of teamwork that bolsters employee morale
- To recognize and continually develop and encourage partnerships with employees, volunteers, patients, physicians, and other providers
- To generate sufficient profits for our health system to continually improve our ability to provide quality care
- To value and promote respect for and between our patients, their families, physicians, team members, and community
- To foster a strong bond between our community and team members
- To nurture, encourage, and celebrate the growth of our health system
- To continuously develop, research, and implement innovative and efficient healthcare products and services

JFLH's Board Members & Executive Team:

Board Members

- 1. Dr. Olivine Anne Treasure, Chair
- 2. Christopher Finch, Member
- 3. Faye John-Baptiste, RN, Member

Executive Team

- 1. Dyna B. Williams, RN, BSN, MJ, CPHRM, Interim Chief Executive Officer
- 2. Angeline Ravariere, Acting Chief Operating Officer
- 3. Shenel M. Moorehead, Acting Chief Financial Officer
- 4. Chivonne A.S. Thomas, Esq, Chief Legal Counsel
- 5. Terry Lynch, RN, MSN, Acting Chief of Human Resources

AUTONOMOUS AGENCIES

- 6. Valarie Lee, RN, BSN, Chief Nursing Officer
- 7. Harriette Ward, Acting Assistant to the Acting Chief Executive Officer



ABD	Annal Direct and Directled	CDCD	Const Doof Consequetion December
ABE	Aged, Blind, and Disabled Adult Basic Education	CRCP CRI	Coral Reef Conservation Programs Coral Reef Initiative
ACA	Affordable Care Act	CSA	Criminal Justice Information Systems Agency
ACBO	Association of Caribbean Beekeepers Organizations	CSENet	Child Support Enforcement Network
ACF	Administration for Children & Families	CSHCN	Children with Special Health Care Needs
ADA	American with Disabilities Act	cso	Criminal Justice Information Systems Officer
ADAP	Aids Drugs Assistance Program	CSTARS	Child Support Territorial Automated Reporting System
ADT	Animal Diease Traceability	CTE	Career and Technical Education
AES	Agriculture Experiment Station	CTS	Consolidated Technology Solutions-America
AED	Automated External Defibrillators	CTSO	Career, Technical Student Organization
AFDC	Aid to Families with Dependent Children	CTTN	Complex Trauma Treatment Network
AIDS	Acquired Immunodeficency Virus Syndrome	CVSP	Commercial Vehicle Safety Plan
ALP	Acceptable Level of Performance	CWA	Clean Water Act
AMS	Agricultural Marketing Services	CY	Calendar Year
AP APR	Advanced Placement Annual Performance Report	CZM	Coastal Zone Management
APK	Air Quality Standards	DAHP DL	Division of Archeology and Historic Preservation Driver's Licenses
AR	Administrative Review	DEE	Division of Environmental Enforcement
ARIDE	Advanced Roadside Impaired Driving Enforcement	DEP	Division of Environmental Protection
ARNG	Army Reserve National Guard	DFW	Division of Fish and Wildlife
ASSP	After School Snack Program	DHS	Department of Homeland Security
ATG	Automatic Tank Gauging	DHS	Department of Human Services
ATP	Authorization to Proceed	DHHS	Department of Health and Human Services
AWA	Adam Walsh Act	DI	Differentiated Instruction
BER	Bureau of Economic Research	DL	Driver's Licenses
BIPs	Behavior Intervention Plans	DLAM	Division of Libraries, Archives and Museums
BJA	Bureau of Justice Assistance	DLCA	Department of Licensing and Consumer Affairs
ATP	Authorization to Proceed	DMC	Disproportionate Minority Contract
AWA	Adam Walsh Act	DMSE	Diabetes Self-Management Education Programs
BER	Bureau of Economic Research	DOD	Department of Defense
BIPs BIT	Behavior Intervention Plans	DOI CONTACT	Department of Interior Department of Transportation's Federal Highway
DII	Bureau of Information Technology	DOI/FHWA	Administration
ВЈА	Bureau of Justice Assistance	DOT/FTA	Department of Transportation's Federal Transit
	bareau or subtree resistance	20.,	Administration
BJS	Bureau of Justice Statistics	DPNR	Department of Planning and Natural Resources
BLS	Bureau of Labor Statistics	DPW	Department of Public Works
BMV	Bureau of Motor Vehicles	DSO	Disinstitutionalization of State Offenders
BOC	Bureau of Corrections	DSPR	Department of Sports, Parks, and Recreation
BOC CACFP	Bureau of Corrections Child and Adult Care Food Program	DSPR DTO	Department of Sports, Parks, and Recreation Drug Trafficking Organizations
CACFP CAA	Child and Adult Care Food Program Clean Air Act	DTO DUI	Drug Trafficking Organizations Driving Under the Influence
CACFP CAA CACGP	Child and Adult Care Food Program Clean Air Act College Access Challenge Grant Program	DTO DUI DVOP	Drug Trafficking Organizations Driving Under the Influence Disabled Veterans Outreach Program
CACFP CAA CACGP CAPS	Child and Adult Care Food Program Clean Air Act College Access Challenge Grant Program Cooperative Agreement Pest Survey	DTO DUI DVOP DWA	Drug Trafficking Organizations Driving Under the Influence Disabled Veterans Outreach Program Drinking Water Act
CACFP CAA CACGP CAPS CARPHA	Child and Adult Care Food Program Clean Air Act College Access Challenge Grant Program Cooperative Agreement Pest Survey Caribbean Public Health Agency	DTO DUI DVOP DWA DWI	Drug Trafficking Organizations Driving Under the Influence Disabled Veterans Outreach Program Drinking Water Act Driving While Impaired
CACFP CAA CACGP CAPS CARPHA CCDBG	Child and Adult Care Food Program Clean Air Act College Access Challenge Grant Program Cooperative Agreement Pest Survey Caribbean Public Health Agency Child Care and Development Block Grant	DTO DUI DVOP DWA DWI DWSRF	Drug Trafficking Organizations Driving Under the Influence Disabled Veterans Outreach Program Drinking Water Act Driving While Impaired Drinking Water State Revolving Fund
CACFP CAA CACGP CAPS CARPHA CCDBG CCDF	Child and Adult Care Food Program Clean Air Act College Access Challenge Grant Program Cooperative Agreement Pest Survey Caribbean Public Health Agency Child Care and Development Block Grant Child Care and Development Fund	DTO DUI DVOP DWA DWI DWSRF	Drug Trafficking Organizations Driving Under the Influence Disabled Veterans Outreach Program Drinking Water Act Driving While Impaired Drinking Water State Revolving Fund Emergency Assistance
CACFP CAA CACGP CAPS CARPHA CCDBG CCDF	Child and Adult Care Food Program Clean Air Act College Access Challenge Grant Program Cooperative Agreement Pest Survey Caribbean Public Health Agency Child Care and Development Block Grant Child Care and Development Fund 21st Century Community Learning Centers	DTO DUI DVOP DWA DWI DWSRF EA EAID	Drug Trafficking Organizations Driving Under the Influence Disabled Veterans Outreach Program Drinking Water Act Driving While Impaired Drinking Water State Revolving Fund Emergency Assistance Election Assistance for Individuals with Disabilities
CACFP CAA CACGP CAPS CARPHA CCDBG CCDF	Child and Adult Care Food Program Clean Air Act College Access Challenge Grant Program Cooperative Agreement Pest Survey Caribbean Public Health Agency Child Care and Development Block Grant Child Care and Development Fund	DTO DUI DVOP DWA DWI DWSRF	Drug Trafficking Organizations Driving Under the Influence Disabled Veterans Outreach Program Drinking Water Act Driving While Impaired Drinking Water State Revolving Fund Emergency Assistance Election Assistance for Individuals with Disabilities Extended Benefit Compensation
CACFP CAA CACGP CAPS CARPHA CCDBG CCDF CCLC	Child and Adult Care Food Program Clean Air Act College Access Challenge Grant Program Cooperative Agreement Pest Survey Caribbean Public Health Agency Child Care and Development Block Grant Child Care and Development Fund 21st Century Community Learning Centers Catholic Charities of the Virgin Islands Centers for Disease Control and Prevention	DTO DUI DVOP DWA DWI DWSRF EA EAID	Drug Trafficking Organizations Driving Under the Influence Disabled Veterans Outreach Program Drinking Water Act Driving While Impaired Drinking Water State Revolving Fund Emergency Assistance Election Assistance for Individuals with Disabilities Extended Benefit Compensation Early Childhood Advisory Committee
CACFP CAA CACGP CAPS CARPHA CCDBG CCDF CCLC CCVI CDC CDL	Child and Adult Care Food Program Clean Air Act College Access Challenge Grant Program Cooperative Agreement Pest Survey Caribbean Public Health Agency Child Care and Development Block Grant Child Care and Development Fund 21st Century Community Learning Centers Catholic Charities of the Virgin Islands Centers for Disease Control and Prevention Commercial Driver's Licenses	DTO DUI DVOP DWA DWI DWSRF EA EAID EBC ECAC	Drug Trafficking Organizations Driving Under the Influence Disabled Veterans Outreach Program Drinking Water Act Driving While Impaired Drinking Water State Revolving Fund Emergency Assistance Election Assistance for Individuals with Disabilities Extended Benefit Compensation Early Childhood Advisory Committee Energy Crisis Assistance Program
CACFP CAA CACGP CAPS CARPHA CCDBG CCDF CCLC CCVI CDC	Child and Adult Care Food Program Clean Air Act College Access Challenge Grant Program Cooperative Agreement Pest Survey Caribbean Public Health Agency Child Care and Development Block Grant Child Care and Development Fund 21st Century Community Learning Centers Catholic Charities of the Virgin Islands Centers for Disease Control and Prevention	DTO DUI DVOP DWA DWI DWSRF EA EAID EBC ECAC	Drug Trafficking Organizations Driving Under the Influence Disabled Veterans Outreach Program Drinking Water Act Driving While Impaired Drinking Water State Revolving Fund Emergency Assistance Election Assistance for Individuals with Disabilities Extended Benefit Compensation Early Childhood Advisory Committee
CACFP CAA CACGP CAPS CARPHA CCDBG CCDF CCLC CCVI CDC CDL CDLIS	Child and Adult Care Food Program Clean Air Act College Access Challenge Grant Program Cooperative Agreement Pest Survey Caribbean Public Health Agency Child Care and Development Block Grant Child Care and Development Fund 21st Century Community Learning Centers Catholic Charities of the Virgin Islands Centers for Disease Control and Prevention Commercial Driver's Licenses Commercial Driver's License Information System	DTO DUI DVOP DWA DWI DWSRF EA EAID EBC ECAC ECAP	Drug Trafficking Organizations Driving Under the Influence Disabled Veterans Outreach Program Drinking Water Act Driving While Impaired Drinking Water State Revolving Fund Emergency Assistance Election Assistance for Individuals with Disabilities Extended Benefit Compensation Early Childhood Advisory Committee Energy Crisis Assistance Program Early Childhood Comprehensive System
CACFP CAA CACGP CAPS CARPHA CCDBG CCDF CCLC CCVI CDC CDL CDLIS CDTI	Child and Adult Care Food Program Clean Air Act College Access Challenge Grant Program Cooperative Agreement Pest Survey Caribbean Public Health Agency Child Care and Development Block Grant Child Care and Development Fund 21st Century Community Learning Centers Catholic Charities of the Virgin Islands Centers for Disease Control and Prevention Commercial Driver's Licenses Commercial Driver's License Information System Clean Diesel Technologies, Inc	DTO DUI DVOP DWA DWI DWSRF EA EAID EBC ECAC ECAP ECCS ECIDS	Drug Trafficking Organizations Driving Under the Influence Disabled Veterans Outreach Program Drinking Water Act Driving While Impaired Drinking Water State Revolving Fund Emergency Assistance Election Assistance for Individuals with Disabilities Extended Benefit Compensation Early Childhood Advisory Committee Energy Crisis Assistance Program Early Childhood Comprehensive System Early Childhood Inyergrated Data System
CACFP CAA CACGP CAPS CARPHA CCDBG CCDF CCLC CCVI CDC CDL CDLIS CDTI CEDS	Child and Adult Care Food Program Clean Air Act College Access Challenge Grant Program Cooperative Agreement Pest Survey Caribbean Public Health Agency Child Care and Development Block Grant Child Care and Development Fund 21st Century Community Learning Centers Catholic Charities of the Virgin Islands Centers for Disease Control and Prevention Commercial Driver's Licenses Commercial Driver's License Information System Clean Diesel Technologies, Inc Comprehensive Economic Development Strategy	DTO DUI DVOP DWA DWI DWSRF EA EAID EBC ECAC ECAP ECCS ECIDS ECR	Drug Trafficking Organizations Driving Under the Influence Disabled Veterans Outreach Program Drinking Water Act Driving While Impaired Drinking Water State Revolving Fund Emergency Assistance Election Assistance for Individuals with Disabilities Extended Benefit Compensation Early Childhood Advisory Committee Energy Crisis Assistance Program Early Childhood Comprehensive System Early Childhood Inyergrated Data System Electronic Crash Reporting
CACFP CAA CACGP CAPS CARPHA CCDBG CCDF CCLC CCVI CDC CDL CDLIS CDTI CEDS CEP CERCLA	Child and Adult Care Food Program Clean Air Act College Access Challenge Grant Program Cooperative Agreement Pest Survey Caribbean Public Health Agency Child Care and Development Block Grant Child Care and Development Fund 21st Century Community Learning Centers Catholic Charities of the Virgin Islands Centers for Disease Control and Prevention Commercial Driver's Licenses Commercial Driver's License Information System Clean Diesel Technologies, Inc Comprehensive Economic Development Strategy Certified Energy Plan Comprehensive Environmental Response Compensation and Liability Act	DTO DUI DVOP DWA DWI DWSRF EA EAID EBC ECAC ECAP ECCS ECIDS ECR EDA ED&A	Drug Trafficking Organizations Driving Under the Influence Disabled Veterans Outreach Program Drinking Water Act Driving While Impaired Drinking Water State Revolving Fund Emergency Assistance Election Assistance for Individuals with Disabilities Extended Benefit Compensation Early Childhood Advisory Committee Energy Crisis Assistance Program Early Childhood Comprehensive System Early Childhood Inyergrated Data System Electronic Crash Reporting U.S. Economic Development Administration
CACFP CAA CACGP CAPS CARPHA CCDBG CCDF CCLC CCVI CDC CDL CDLIS CDTI CEDS CEP CERCLA	Child and Adult Care Food Program Clean Air Act College Access Challenge Grant Program Cooperative Agreement Pest Survey Caribbean Public Health Agency Child Care and Development Block Grant Child Care and Development Fund 21st Century Community Learning Centers Catholic Charities of the Virgin Islands Centers for Disease Control and Prevention Commercial Driver's Licenses Commercial Driver's License Information System Clean Diesel Technologies, Inc Comprehensive Economic Development Strategy Certified Energy Plan Comprehensive Environmental Response Compensation and Liability Act Community Emergency Response Team	DTO DUI DVOP DWA DWI DWSRF EA EAID EBC ECAC ECAP ECCS ECIDS ECR EDA EDBA	Drug Trafficking Organizations Driving Under the Influence Disabled Veterans Outreach Program Drinking Water Act Driving While Impaired Drinking Water State Revolving Fund Emergency Assistance Election Assistance for Individuals with Disabilities Extended Benefit Compensation Early Childhood Advisory Committee Energy Crisis Assistance Program Early Childhood Comprehensive System Early Childhood Invergrated Data System Electronic Crash Reporting U.S. Economic Development Administration Department of Economic Development & Agriculture Energy Development in Island Nation
CACFP CAA CACGP CAPS CARPHA CCDBG CCDF CCLC CCVI CDC CDL CDLIS CDTI CEDS CEP CERCLA CERT CFLS	Child and Adult Care Food Program Clean Air Act College Access Challenge Grant Program Cooperative Agreement Pest Survey Caribbean Public Health Agency Child Care and Development Block Grant Child Care and Development Fund 21st Century Community Learning Centers Catholic Charities of the Virgin Islands Centers for Disease Control and Prevention Commercial Driver's Licenses Commercial Driver's License Information System Clean Diesel Technologies, Inc Comprehensive Economic Development Strategy Certified Energy Plan Comprehensive Environmental Response Compensation and Liability Act Community Emergency Response Team Compact Florescent Light Bulbs	DTO DUI DVOP DWA DWI DWSRF EA EAID EBC ECAC ECAP ECCS ECIDS ECR EDA EDWA	Drug Trafficking Organizations Driving Under the Influence Disabled Veterans Outreach Program Drinking Water Act Driving While Impaired Drinking Water State Revolving Fund Emergency Assistance Election Assistance for Individuals with Disabilities Extended Benefit Compensation Early Childhood Advisory Committee Energy Crisis Assistance Program Early Childhood Comprehensive System Early Childhood Invergrated Data System Electronic Crash Reporting U.S. Economic Development Administration Department of Economic Development & Agriculture Energy Development in Island Nation Electronic Document Management
CACFP CAA CACGP CAPS CARPHA CCDBG CCDF CCLC CCVI CDC CDL CDLIS CDTI CEDS CEP CERCLA CERT CFLS CFR	Child and Adult Care Food Program Clean Air Act College Access Challenge Grant Program Cooperative Agreement Pest Survey Caribbean Public Health Agency Child Care and Development Block Grant Child Care and Development Fund 21st Century Community Learning Centers Catholic Charities of the Virgin Islands Centers for Disease Control and Prevention Commercial Driver's Licenses Commercial Driver's License Information System Clean Diesel Technologies, Inc Comprehensive Economic Development Strategy Certified Energy Plan Comprehensive Environmental Response Compensation and Liability Act Community Emergency Response Team Compact Florescent Light Bulbs Code of Federal Regulations	DTO DUI DVOP DWA DWI DWSRF EA EAID EBC ECAC ECAP ECCS ECIDS ECR EDA ED&A EDIN EDM EECBG	Drug Trafficking Organizations Driving Under the Influence Disabled Veterans Outreach Program Drinking Water Act Driving While Impaired Drinking Water State Revolving Fund Emergency Assistance Election Assistance for Individuals with Disabilities Extended Benefit Compensation Early Childhood Advisory Committee Energy Crisis Assistance Program Early Childhood Comprehensive System Early Childhood Invergrated Data System Electronic Crash Reporting U.S. Economic Development Administration Department of Economic Development & Agriculture Energy Development in Island Nation Electronic Document Management Energy Efficiency and Conservation Block Grant
CACFP CAA CACGP CAPS CARPHA CCDBG CCDC CCLC CCVI CDC CDL CDLIS CDTI CEDS CEP CERCLA CERT CFLS CFR CIL	Child and Adult Care Food Program Clean Air Act College Access Challenge Grant Program Cooperative Agreement Pest Survey Caribbean Public Health Agency Child Care and Development Block Grant Child Care and Development Fund 21st Century Community Learning Centers Catholic Charities of the Virgin Islands Centers for Disease Control and Prevention Commercial Driver's Licenses Commercial Driver's License Information System Clean Diesel Technologies, Inc Comprehensive Economic Development Strategy Certified Energy Plan Comprehensive Environmental Response Compensation and Liability Act Community Emergency Response Team Compact Florescent Light Bulbs Code of Federal Regulations Cash In-Lieu	DTO DUI DVOP DWA DWI DWSRF EA EAID EBC ECAC ECAP ECCS ECIDS ECR EDA ED&A EDIN EDM EECBG EEMP	Drug Trafficking Organizations Driving Under the Influence Disabled Veterans Outreach Program Drinking Water Act Driving While Impaired Drinking Water State Revolving Fund Emergency Assistance Election Assistance for Individuals with Disabilities Extended Benefit Compensation Early Childhood Advisory Committee Energy Crisis Assistance Program Early Childhood Comprehensive System Early Childhood Invergrated Data System Electronic Crash Reporting U.S. Economic Development Administration Department of Economic Development & Agriculture Energy Development in Island Nation Electronic Document Management Energy Efficiency and Conservation Block Grant East End Marine Park
CACFP CAA CACGP CAPS CARPHA CCDBG CCLC CCVI CDC CDL CDLIS CDTI CEDS CEP CERCLA CERT CFLS CFR CIL CJIS	Child and Adult Care Food Program Clean Air Act College Access Challenge Grant Program Cooperative Agreement Pest Survey Caribbean Public Health Agency Child Care and Development Block Grant Child Care and Development Fund 21st Century Community Learning Centers Catholic Charities of the Virgin Islands Centers for Disease Control and Prevention Commercial Driver's Licenses Commercial Driver's License Information System Clean Diesel Technologies, Inc Comprehensive Economic Development Strategy Certified Energy Plan Comprehensive Environmental Response Compensation and Liability Act Community Emergency Response Team Compact Florescent Light Bulbs Code of Federal Regulations Cash In-Lieu Criminal Information Justice System	DTO DUI DVOP DWA DWI DWSRF EA EAID EBC ECAC ECAP ECCS ECIDS ECR EDA ED&A EDIN EDM EECBG EEMP EID	Drug Trafficking Organizations Driving Under the Influence Disabled Veterans Outreach Program Drinking Water Act Driving While Impaired Drinking Water State Revolving Fund Emergency Assistance Election Assistance for Individuals with Disabilities Extended Benefit Compensation Early Childhood Advisory Committee Energy Crisis Assistance Program Early Childhood Comprehensive System Early Childhood Inyergrated Data System Electronic Crash Reporting U.S. Economic Development Administration Department of Economic Development & Agriculture Energy Development in Island Nation Electronic Document Management Energy Efficiency and Conservation Block Grant East End Marine Park Emergency Infections Disease
CACFP CAA CACGP CAPS CARPHA CCDBG CCDF CCLC CCVI CDC CDL CDLIS CDTI CEDS CEP CERCLA CERT CFLS CFR CIL CJIS CMS	Child and Adult Care Food Program Clean Air Act College Access Challenge Grant Program Cooperative Agreement Pest Survey Caribbean Public Health Agency Child Care and Development Block Grant Child Care and Development Fund 21st Century Community Learning Centers Catholic Charities of the Virgin Islands Centers for Disease Control and Prevention Commercial Driver's Licenses Commercial Driver's License Information System Clean Diesel Technologies, Inc Comprehensive Economic Development Strategy Certified Energy Plan Comprehensive Environmental Response Compensation and Liability Act Community Emergency Response Team Compact Florescent Light Bulbs Code of Federal Regulations Cash In-Lieu Criminal Information Justice System Center for Medicare and Medicaid Services	DTO DUI DVOP DWA DWI DWSRF EA EAID EBC ECAC ECAP ECCS ECIDS ECR EDA ED&A EDIN EDM EECBG EEMP EID EEZ	Drug Trafficking Organizations Driving Under the Influence Disabled Veterans Outreach Program Drinking Water Act Driving While Impaired Drinking Water State Revolving Fund Emergency Assistance Election Assistance for Individuals with Disabilities Extended Benefit Compensation Early Childhood Advisory Committee Energy Crisis Assistance Program Early Childhood Comprehensive System Early Childhood Inyergrated Data System Electronic Crash Reporting U.S. Economic Development Administration Department of Economic Development & Agriculture Energy Development in Island Nation Electronic Document Management Energy Efficiency and Conservation Block Grant East End Marine Park Emergency Infections Disease Exclusive Economic Zone
CACFP CAA CACGP CAPS CARPHA CCDBG CCDF CCLC CCVI CDC CDL CDLIS CDTI CEDS CEP CERCLA CERT CFLS CFR CIL CJIS CMS CMV	Child and Adult Care Food Program Clean Air Act College Access Challenge Grant Program Cooperative Agreement Pest Survey Caribbean Public Health Agency Child Care and Development Block Grant Child Care and Development Fund 21st Century Community Learning Centers Catholic Charities of the Virgin Islands Centers for Disease Control and Prevention Commercial Driver's Licenses Commercial Driver's License Information System Clean Diesel Technologies, Inc Comprehensive Economic Development Strategy Certified Energy Plan Comprehensive Environmental Response Compensation and Liability Act Community Emergency Response Team Compact Florescent Light Bulbs Code of Federal Regulations Cash In-Lieu Criminal Information Justice System Center for Medicare and Medicaid Services Commercial Motor Vehicle	DTO DUI DVOP DWA DWI DWSRF EA EAID EBC ECAC ECAP ECCS ECIDS ECR EDA EDM EDM EDM EECBG EEMP EID EEZ EFC	Drug Trafficking Organizations Driving Under the Influence Disabled Veterans Outreach Program Drinking Water Act Driving While Impaired Drinking Water State Revolving Fund Emergency Assistance Election Assistance for Individuals with Disabilities Extended Benefit Compensation Early Childhood Advisory Committee Energy Crisis Assistance Program Early Childhood Comprehensive System Early Childhood Inyergrated Data System Electronic Crash Reporting U.S. Economic Development Administration Department of Economic Development & Agriculture Energy Development in Island Nation Electronic Document Management Energy Efficiency and Conservation Block Grant East End Marine Park Emergency Infections Disease Exclusive Economic Zone Expected Family Contribution
CACFP CAA CACGP CAPS CARPHA CCDBG CCDF CCLC CCVI CDC CDL CDLIS CDTI CEDS CEP CERCLA CERT CFLS CFR CIL CJIS CMS	Child and Adult Care Food Program Clean Air Act College Access Challenge Grant Program Cooperative Agreement Pest Survey Caribbean Public Health Agency Child Care and Development Block Grant Child Care and Development Fund 21st Century Community Learning Centers Catholic Charities of the Virgin Islands Centers for Disease Control and Prevention Commercial Driver's Licenses Commercial Driver's License Information System Clean Diesel Technologies, Inc Comprehensive Economic Development Strategy Certified Energy Plan Comprehensive Environmental Response Compensation and Liability Act Community Emergency Response Team Compact Florescent Light Bulbs Code of Federal Regulations Cash In-Lieu Criminal Information Justice System Center for Medicare and Medicaid Services Commercial Motor Vehicle Child Nutrition	DTO DUI DVOP DWA DWI DWSRF EA EAID EBC ECAC ECAP ECCS ECIDS ECR EDA EDIN EDIM EEDM EECBG EEMP EID EEZ EFC EFLHD	Drug Trafficking Organizations Driving Under the Influence Disabled Veterans Outreach Program Drinking Water Act Driving While Impaired Drinking Water State Revolving Fund Emergency Assistance Election Assistance for Individuals with Disabilities Extended Benefit Compensation Early Childhood Advisory Committee Energy Crisis Assistance Program Early Childhood Comprehensive System Early Childhood Inyergrated Data System Electronic Crash Reporting U.S. Economic Development Administration Department of Economic Development & Agriculture Energy Development in Island Nation Electronic Document Management Energy Efficiency and Conservation Block Grant East End Marine Park Emergency Infections Disease Exclusive Economic Zone Expected Family Contribution Eastern Federal Lands Highway Division
CACFP CAA CACGP CAPS CARPHA CCDBG CCDF CCLC CCVI CDC CDL CDLIS CDTI CEDS CEP CERCLA CERT CFLS CFR CIL CJIS CMS CMV CN	Child and Adult Care Food Program Clean Air Act College Access Challenge Grant Program Cooperative Agreement Pest Survey Caribbean Public Health Agency Child Care and Development Block Grant Child Care and Development Fund 21st Century Community Learning Centers Catholic Charities of the Virgin Islands Centers for Disease Control and Prevention Commercial Driver's Licenses Commercial Driver's License Information System Clean Diesel Technologies, Inc Comprehensive Economic Development Strategy Certified Energy Plan Comprehensive Environmental Response Compensation and Liability Act Community Emergency Response Team Compact Florescent Light Bulbs Code of Federal Regulations Cash In-Lieu Criminal Information Justice System Center for Medicare and Medicaid Services Commercial Motor Vehicle	DTO DUI DVOP DWA DWI DWSRF EA EAID EBC ECAC ECAP ECCS ECIDS ECR EDA EDM EDM EDM EECBG EEMP EID EEZ EFC	Drug Trafficking Organizations Driving Under the Influence Disabled Veterans Outreach Program Drinking Water Act Driving While Impaired Drinking Water State Revolving Fund Emergency Assistance Election Assistance for Individuals with Disabilities Extended Benefit Compensation Early Childhood Advisory Committee Energy Crisis Assistance Program Early Childhood Comprehensive System Early Childhood Inyergrated Data System Electronic Crash Reporting U.S. Economic Development Administration Department of Economic Development & Agriculture Energy Development in Island Nation Electronic Document Management Energy Efficiency and Conservation Block Grant East End Marine Park Emergency Infections Disease Exclusive Economic Zone Expected Family Contribution
CACFP CAA CACGP CAPS CARPHA CCDBG CCDF CCLC CCVI CDC CDL CDLIS CDTI CEDS CEP CERCLA CERT CFLS CFR CIL CJIS CMS CMV CN CO	Child and Adult Care Food Program Clean Air Act College Access Challenge Grant Program Cooperative Agreement Pest Survey Caribbean Public Health Agency Child Care and Development Block Grant Child Care and Development Fund 21st Century Community Learning Centers Catholic Charities of the Virgin Islands Centers for Disease Control and Prevention Commercial Driver's Licenses Commercial Driver's License Information System Clean Diesel Technologies, Inc Comprehensive Economic Development Strategy Certified Energy Plan Comprehensive Environmental Response Compensation and Liability Act Community Emergency Response Team Compact Florescent Light Bulbs Code of Federal Regulations Cash In-Lieu Criminal Information Justice System Center for Medicare and Medicaid Services Commercial Motor Vehicle Child Nutrition Correctional Officers	DTO DUI DVOP DWA DWI DWSRF EA EAID EBC ECAC ECAP ECCS ECIDS ECR EDA EDM EDM EECBG EEMP EID EEZ EFC EFLHD EHRS	Drug Trafficking Organizations Driving Under the Influence Disabled Veterans Outreach Program Drinking Water Act Driving While Impaired Drinking Water State Revolving Fund Emergency Assistance Election Assistance for Individuals with Disabilities Extended Benefit Compensation Early Childhood Advisory Committee Energy Crisis Assistance Program Early Childhood Comprehensive System Early Childhood Inyergrated Data System Electronic Crash Reporting U.S. Economic Development Administration Department of Economic Development & Agriculture Energy Development in Island Nation Electronic Document Management Energy Efficiency and Conservation Block Grant East End Marine Park Emergency Infections Disease Exclusive Economic Zone Expected Family Contribution Eastern Federal Lands Highway Division Electronic Health Records
CACFP CAA CACGP CAPS CARPHA CCDBG CCDF CCLC CCVI CDC CDL CDLIS CDTI CEDS CEP CERCLA CERT CFLS CFR CIL CJIS CMS CMV CN CO COPS	Child and Adult Care Food Program Clean Air Act College Access Challenge Grant Program Cooperative Agreement Pest Survey Caribbean Public Health Agency Child Care and Development Block Grant Child Care and Development Fund 21st Century Community Learning Centers Catholic Charities of the Virgin Islands Centers for Disease Control and Prevention Commercial Driver's Licenses Commercial Driver's Licenses Information System Clean Diesel Technologies, Inc Comprehensive Economic Development Strategy Certified Energy Plan Comprehensive Environmental Response Compensation and Liability Act Community Emergency Response Team Compact Florescent Light Bulbs Code of Federal Regulations Cash In-Lieu Criminal Information Justice System Center for Medicare and Medicaid Services Commercial Motor Vehicle Child Nutrition Correctional Officers Community Oriented Policing	DTO DUI DVOP DWA DWI DWSRF EA EAID EBC ECAC ECAP ECCS ECIDS ECR EDA EDWA EDWA EDWA EDWA EECBG EEMP EID EEZ EFC EFLHD EHRS EIP	Drug Trafficking Organizations Driving Under the Influence Disabled Veterans Outreach Program Drinking Water Act Driving While Impaired Drinking Water State Revolving Fund Emergency Assistance Election Assistance for Individuals with Disabilities Extended Benefit Compensation Early Childhood Advisory Committee Energy Crisis Assistance Program Early Childhood Comprehensive System Early Childhood Invergrated Data System Electronic Crash Reporting U.S. Economic Development Administration Department of Economic Development & Agriculture Energy Development in Island Nation Electronic Document Management Energy Efficiency and Conservation Block Grant East End Marine Park Emergency Infections Disease Exclusive Economic Zone Expected Family Contribution Eastern Federal Lands Highway Division Electronic Health Records Emerging Infections Program
CACFP CAA CACGP CAPS CARPHA CCDBG CCLC CCVI CDC CDL CDLIS CDTI CEDS CEP CERCLA CERT CFLS CFR CIL CJIS CMS CMV CN CO CO COPS COLA	Child and Adult Care Food Program Clean Air Act College Access Challenge Grant Program Cooperative Agreement Pest Survey Caribbean Public Health Agency Child Care and Development Block Grant Child Care and Development Fund 21st Century Community Learning Centers Catholic Charities of the Virgin Islands Centers for Disease Control and Prevention Commercial Driver's Licenses Commercial Driver's Licenses Commercial Driver's License Information System Clean Diesel Technologies, Inc Comprehensive Economic Development Strategy Certified Energy Plan Comprehensive Environmental Response Compensation and Liability Act Community Emergency Response Team Compact Florescent Light Bulbs Code of Federal Regulations Cash In-Lieu Criminal Information Justice System Center for Medicare and Medicaid Services Commercial Motor Vehicle Child Nutrition Correctional Officers Community Oriented Policing Cost of Living Alloawance	DTO DUI DVOP DWA DWI DWSRF EA EAID EBC ECAC ECAP ECCS ECIDS ECR EDA ED&A EDIN EDM EECBG EEMP EID EEZ EFC EFLHD EHRS EIP ELC	Drug Trafficking Organizations Driving Under the Influence Disabled Veterans Outreach Program Drinking Water Act Driving While Impaired Drinking Water State Revolving Fund Emergency Assistance Election Assistance for Individuals with Disabilities Extended Benefit Compensation Early Childhood Advisory Committee Energy Crisis Assistance Program Early Childhood Comprehensive System Early Childhood Inyergrated Data System Electronic Crash Reporting U.S. Economic Development Administration Department of Economic Development & Agriculture Energy Development in Island Nation Electronic Document Management Energy Efficiency and Conservation Block Grant East End Marine Park Emergency Infections Disease Exclusive Economic Zone Expected Family Contribution Eastern Federal Lands Highway Division Electronic Health Records Emerging Infections Program Epidemiology and Laboratory Capacity

EMSC	Emergency Medical Services for Children	JJDP	Juvenile Justice and Delinquency Prevention
EMSPCR	Emergency Medical Services Patient Care Reporting	JOBS	Job Opportunity and Basic Skills Training
EMT	Emergency Medical Technicians	LAP	Language Accomplichment Profile
EFAME	Enhanced Federal Annual Monitoring Evaluation	LBJ	Lyndon Baines Johnson
EPA	Environmental Protection Agency	LDM	Leak Detection Monitoring
ERG	Expense Reimbursement Grants	LEA	Local Education Agencies
ERP	Enterprise Resource Planning	LEPC	Law Enforcement Planning Commission
ESEA ESGR	Elementary and Secondary Education Act	LGO LIEAP	Office of the Lieutenant Governor
ESL	Re-Employment Support of Guard and Reserve	LLEBG	Light, Energy, Heating, Assistance Program Local Law Enforcement Block Grant
ESS	English as a Second Language Electronic Security System	LMI	Labor Market Information
EUC	Extended Benefit Compensation	LRE	Least Restrictive Environment
EUDL	Enforcing Underage Drinking Laws	LSTA	Library Services and Technology Act
FAD	Fish Aggregating Devices	LUST	Leaking Underground Storage Tank
FAME	Federal Annual Monitoring Evaluation	LVER	Local Veterans Employment Representative
FAPE	Free Appropriate Public Education	LWCF	Land & Water Conservation Fund
FAS	Fetal Alcohol Syndrome	MAI	Minority Aids Initiative
FASA	Free Application for Federal Student Aid	MAP	Medical Assistance Program
FBI	Federal Bureau of Investigation	MCA	Master Cooperative Agreement
FCC	Federal Communications Commission	MCH	Maternal and Child Health
FCEs	Full Compliance Evaluations	МСНВ	Maternal Child Health Bureau
FDA	U.S. Food and Drug Administration	MCH-CC	Maternal Child Health and Child Care
FEMA	Federal Emergency Management Agency	MCSAP	Motor Carrier Safety Assistance Program
FFP	Federal Financial Participation	MCSO	Monroe County Sheriff's Office
FFVP	Fresh Fruits and Vegetable Program	MLO	Money Laundering Organizations
FFY	Federal Fiscal Year	MMIS	Medicaid Management Information System
FGP	Foster Grandparents Program	MOE	Maintenance of Effort
FHWA	Federal Highway Administration	MOU	Memorandum of Understanding
			_
FMAP	Federal Medical Assistance Percentage	MPA	Marine Protected Areas
FMCSA	Federal Motor Carrier Safety Administration	MRC	Medical Reserve Corp
FNS	Food and Nutrition Services	MREC	Marine Research and Education Center
FQHC	Federally Qualified Health Centers	MYMS	Multi Year Monitoring Strategy
FSA	Farm Service Agency	NAAQS	National Ambient Air Quality Standards
FSCC	Forest Stewardship Coordinating Committee	NAIS	National Animal Identification System
FY	Fiscal Year	NANI	Newborn Admission Notification Information
GED	General Educational Development	NAPIS	National Agriculture Pest Identification System
GGCF	Golden Grove Correctional Facility	NASBLA	National Association of Safe Boating Law Administrators
GSRC	Governor's Summer Reading Challenge	NASCSP	National Association of State Community Services Program
GVI	Government of the Virgin Islands	NCCE	Northwest Council Computer Education
GWSI	Groundwater Site Inventory	NCCER	National Center for Construction Education Research
HFA	Health Families America	NCHIP	National Criminal History Improvement Program
HHFKA	Healthy, Hunger-Free Kids Act	NCIC	National Crime Information Center
HIDTA	High Intensity Drug Trafficking Areas	NCP	Non-Custodial Parents
HIE	Health Information Exchange	NCRMP	National Coral Reef Monitoring Program
HIV/AIDS	Human Immunodeficiency Virus/Acquired Immune	NDNH	National Divostant of Novellines
	Deficiency Syndrome	NEMSIS	National Directory of New Hires
HMH	Houghton Mifflin Harcourt Historic Preservation Fund		National Emergency Medical Service Information System
HPF		NEPA	National Environmental Protection Act No further Actions
HPP	Hospital Preparedness Program	NFAs	
HRSA HSGP	Health Resources and Services Administration Homeland Security Grant Program	NFP NGB	Nurse Family Partnership National Guard Bureau
ICCOH	, 3	INGD	
	Interagency Coordinating Committee on Hurricane	NCCC	
	Interagency Coordinating Committee on Hurricane	NGSS	Next Generation Science Standards
ICIS	Integrated Compliance Information System	NHTSA	Next Generation Science Standards National Highway Traffic Safety Administration
ICIS IDEA	Integrated Compliance Information System Individuals with Disabilities Education Act	NHTSA NMFS	Next Generation Science Standards National Highway Traffic Safety Administration National Marine Fisheries Service
ICIS IDEA IEP	Integrated Compliance Information System Individuals with Disabilities Education Act Individual Educational Plans	NHTSA NMFS NOAA	Next Generation Science Standards National Highway Traffic Safety Administration National Marine Fisheries Service National Oceanic and Atmospheric Administration
ICIS IDEA IEP IEPSC	Integrated Compliance Information System Individuals with Disabilities Education Act Individual Educational Plans Improving Education through Positive School Climate	NHTSA NMFS NOAA NOI	Next Generation Science Standards National Highway Traffic Safety Administration National Marine Fisheries Service National Oceanic and Atmospheric Administration Notice of Intent
ICIS IDEA IEP IEPSC IHSIS	Integrated Compliance Information System Individuals with Disabilities Education Act Individual Educational Plans Improving Education through Positive School Climate Imporvement Hearing Screening and Intervention System	NHTSA NMFS NOAA NOI NOV	Next Generation Science Standards National Highway Traffic Safety Administration National Marine Fisheries Service National Oceanic and Atmospheric Administration Notice of Intent Notice of Violations
ICIS IDEA IEP IEPSC IHSIS IITF	Integrated Compliance Information System Individuals with Disabilities Education Act Individual Educational Plans Improving Education through Positive School Climate Imporvement Hearing Screening and Intervention System International Institute of Tropical Forestry	NHTSA NMFS NOAA NOI NOV NPS	Next Generation Science Standards National Highway Traffic Safety Administration National Marine Fisheries Service National Oceanic and Atmospheric Administration Notice of Intent Notice of Violations National Park Services
ICIS IDEA IEP IEPSC IHSIS IITF IMLS	Integrated Compliance Information System Individuals with Disabilities Education Act Individual Educational Plans Improving Education through Positive School Climate Imporvement Hearing Screening and Intervention System International Institute of Tropical Forestry Institute of Museum and Library Services	NHTSA NMFS NOAA NOI NOV NPS NPS	Next Generation Science Standards National Highway Traffic Safety Administration National Marine Fisheries Service National Oceanic and Atmospheric Administration Notice of Intent Notice of Violations National Park Services Nonpoint Source
ICIS IDEA IEP IEPSC IHSIS IITF IMLS	Integrated Compliance Information System Individuals with Disabilities Education Act Individual Educational Plans Improving Education through Positive School Climate Imporvement Hearing Screening and Intervention System International Institute of Tropical Forestry Institute of Museum and Library Services Individual Training Accounts	NHTSA NMFS NOAA NOI NOV NPS NPS NRCS	Next Generation Science Standards National Highway Traffic Safety Administration National Marine Fisheries Service National Oceanic and Atmospheric Administration Notice of Intent Notice of Violations National Park Services Nonpoint Source Natural Resource Conservation Service
ICIS IDEA IEP IEPSC IHSIS IITF IMLS ITA ITS	Integrated Compliance Information System Individuals with Disabilities Education Act Individual Educational Plans Improving Education through Positive School Climate Imporvement Hearing Screening and Intervention System International Institute of Tropical Forestry Institute of Museum and Library Services Individual Training Accounts Intelligent Transportation System	NHTSA NMFS NOAA NOI NOV NPS NPS NRCS NSA	Next Generation Science Standards National Highway Traffic Safety Administration National Marine Fisheries Service National Oceanic and Atmospheric Administration Notice of Intent Notice of Violations National Park Services Nonpoint Source Natural Resource Conservation Service Nutrition Services Administration
ICIS IDEA IEP IEPSC IHSIS IITF IMLS ITA ITS IUP	Integrated Compliance Information System Individuals with Disabilities Education Act Individual Educational Plans Improving Education through Positive School Climate Imporvement Hearing Screening and Intervention System International Institute of Tropical Forestry Institute of Museum and Library Services Individual Training Accounts Intelligent Transportation System Intended Use Plans	NHTSA NMFS NOAA NOI NOV NPS NPS NRCS NSA NSLP	Next Generation Science Standards National Highway Traffic Safety Administration National Marine Fisheries Service National Oceanic and Atmospheric Administration Notice of Intent Notice of Violations National Park Services Nonpoint Source Natural Resource Conservation Service Nutrition Services Administration National School Lunch Program
ICIS IDEA IEP IEPSC IHSIS IITF IMLS ITA ITS IUP IVR	Integrated Compliance Information System Individuals with Disabilities Education Act Individual Educational Plans Improving Education through Positive School Climate Imporvement Hearing Screening and Intervention System International Institute of Tropical Forestry Institute of Museum and Library Services Individual Training Accounts Intelligent Transportation System Intended Use Plans Interactive Voice Response	NHTSA NMFS NOAA NOI NOV NPS NPS NRCS NSA NSLP NSOPW	Next Generation Science Standards National Highway Traffic Safety Administration National Marine Fisheries Service National Oceanic and Atmospheric Administration Notice of Intent Notice of Violations National Park Services Nonpoint Source Natural Resource Conservation Service Nutrition Services Administration National School Lunch Program National Sex Offender Public Website
ICIS IDEA IEP IEPSC IHSIS IITF IMLS ITA ITS IUP IVR JABG	Integrated Compliance Information System Individuals with Disabilities Education Act Individual Educational Plans Improving Education through Positive School Climate Imporvement Hearing Screening and Intervention System International Institute of Tropical Forestry Institute of Museum and Library Services Individual Training Accounts Intelligent Transportation System Intended Use Plans Interactive Voice Response Juvenile Accountability Block Grant	NHTSA NMFS NOAA NOI NOV NPS NPS NRCS NSA NSLP NSOPW NTHMP	Next Generation Science Standards National Highway Traffic Safety Administration National Marine Fisheries Service National Oceanic and Atmospheric Administration Notice of Intent Notice of Violations National Park Services Nonpoint Source Natural Resource Conservation Service Nutrition Services Administration National School Lunch Program National Sex Offender Public Website National Tsunami Hazards Mitigation Program
ICIS IDEA IEP IEPSC IHSIS IITF IMLS ITA ITS IUP IVR JABG JAG	Integrated Compliance Information System Individuals with Disabilities Education Act Individual Educational Plans Improving Education through Positive School Climate Imporvement Hearing Screening and Intervention System International Institute of Tropical Forestry Institute of Museum and Library Services Individual Training Accounts Intelligent Transportation System Intended Use Plans Interactive Voice Response Juvenile Accountability Block Grant Byrne/Justice Assistance Grant	NHTSA NMFS NOAA NOI NOV NPS NPS NRCS NSA NSLP NSOPW NTHMP	Next Generation Science Standards National Highway Traffic Safety Administration National Marine Fisheries Service National Oceanic and Atmospheric Administration Notice of Intent Notice of Violations National Park Services Nonpoint Source Natural Resource Conservation Service Nutrition Services Administration National School Lunch Program National Sex Offender Public Website National Tsunami Hazards Mitigation Program Office of the Attorney General
ICIS IDEA IEP IEPSC IHSIS IITF IMLS ITA ITS IUP IVR JABG JAG JEA	Integrated Compliance Information System Individuals with Disabilities Education Act Individual Educational Plans Improving Education through Positive School Climate Imporvement Hearing Screening and Intervention System International Institute of Tropical Forestry Institute of Museum and Library Services Individual Training Accounts Intelligent Transportation System Intended Use Plans Interactive Voice Response Juvenile Accountability Block Grant Byrne/Justice Assistance Grant Joint Enforcement Agreement	NHTSA NMFS NOAA NOI NOV NPS NPS NRCS NSA NSLP NSOPW NTHMP OAG	Next Generation Science Standards National Highway Traffic Safety Administration National Marine Fisheries Service National Oceanic and Atmospheric Administration Notice of Intent Notice of Violations National Park Services Nonpoint Source Natural Resource Conservation Service Nutrition Services Administration National School Lunch Program National Sex Offender Public Website National Tsunami Hazards Mitigation Program Office of the Attorney General Older Blind
ICIS IDEA IEP IEPSC IHSIS IITF IMLS ITA ITS IUP IVR JABG JAG JEA JFHQ	Integrated Compliance Information System Individuals with Disabilities Education Act Individual Educational Plans Improving Education through Positive School Climate Imporvement Hearing Screening and Intervention System International Institute of Tropical Forestry Institute of Museum and Library Services Individual Training Accounts Intelligent Transportation System Intended Use Plans Interactive Voice Response Juvenile Accountability Block Grant Byrne/Justice Assistance Grant Joint Enforcement Agreement Joint Force Headquarters	NHTSA NMFS NOAA NOI NOV NPS NPS NRCS NSA NSLP NSOPW NTHMP OAG OB	Next Generation Science Standards National Highway Traffic Safety Administration National Marine Fisheries Service National Oceanic and Atmospheric Administration Notice of Intent Notice of Violations National Park Services Nonpoint Source Natural Resource Conservation Service Nutrition Services Administration National School Lunch Program National Sex Offender Public Website National Tsunami Hazards Mitigation Program Office of the Attorney General Older Blind Office of Child Support Enforcement
ICIS IDEA IEP IEPSC IHSIS IITF IMLS ITA ITS IUP IVR JABG JAG JEA	Integrated Compliance Information System Individuals with Disabilities Education Act Individual Educational Plans Improving Education through Positive School Climate Imporvement Hearing Screening and Intervention System International Institute of Tropical Forestry Institute of Museum and Library Services Individual Training Accounts Intelligent Transportation System Intended Use Plans Interactive Voice Response Juvenile Accountability Block Grant Byrne/Justice Assistance Grant Joint Enforcement Agreement	NHTSA NMFS NOAA NOI NOV NPS NPS NRCS NSA NSLP NSOPW NTHMP OAG	Next Generation Science Standards National Highway Traffic Safety Administration National Marine Fisheries Service National Oceanic and Atmospheric Administration Notice of Intent Notice of Violations National Park Services Nonpoint Source Natural Resource Conservation Service Nutrition Services Administration National School Lunch Program National Sex Offender Public Website National Tsunami Hazards Mitigation Program Office of the Attorney General Older Blind

OIG Office of Inspector General TCORP Territorial-wide Comprehensive Outdoor Recreation Plan **OMB** Office of Management and Budget TCRMP Territory Coral Reef Monitoring Program ONDCP Office of National Drug Control Policy Traffice Investigation Bureau OOG Office of the Governor TITL Technology Integration to Improve Teaching and Learning **OSHA** Occupational Safety and Health Administration **TPDES** Territorial Pollutant Discharge Elimination System **OSHS** Occupational Safety and Health Statistics Teacher/Paraprofessional Quality OSHSPA Occupational Safety and Health State Plan Association TRC Total Recordable Cases **OTAG** Office of the Adjutant General Traffic Records TR OTPD Office of the Territorial Public Defender TTIP Territory-wide Transportation Improvement program TTSORS ovc Office for Victims of Crime Tribe and Territory Sex Offender Registry System Traffic Records Coordinating Committee ovw Office on Violence Against Women TRCC P&P Property and Procurement U&CF Urban & Community Forestry PA Public Assistance UI Unemployment Insurance Public Access Defibrillation Demonstration PADDP SAMHSA Substance Abuse and Mental Health Services Administration PAHO SBP Pan American Health Organization School Breakfast Program **PAHO** Pan American Health Organization SBR Supplemental Budget Requests **PAHPRA** Pandemic and All-Hazards Preparedness Reauthorization Act SBS State Based Systems SCAAP **PATH** Projects for Assistance in Transition from Homelessness State Criminal Alien Assistance Program Positive Behavioral Intervention Support **SCORP** State-wide Comprehensive Outdoor Recreation Plan PBS **Public Broadcasting System** SCSEP Senior Community Service Employment Program **PCR SCTG** Patient Care Report School Climate Transformation Grant **PCSD SCTG** Paternity & Child Support Division School Climate Tranformation Grant **PDMC SDNH** Pre-Disaster Mitigation Competitive State Directory of New Hires PFL Prime For Life SDWA Safe Drinking Water Act PHFP SFA **Public Health Emergency Preparedness** St. Croix Environmental Association SEAMAP PHIN Public Health Information Network South East Area Monitoring and Assessment Program PI&E SEP **Public Information and Education** State Energy Program **PILOT** Prepare to Integrate Learning Oppurtunities Technology SET School-Wide Evaluation Tool **SFSP** PPE Personal Protective Equipment Summer Food Service Program PPG Performance Partnership Grant SFSP-SAF Summer Food Service Program State Administrative Fund **PPHF** SHIP Prevention and Public Health Fund State Health Insurance Assistance Program PREA **SIMR** State identified Measurable Result Prison Rape Elimination Act PREP Personal Responsibility Education Program SLAA State Library Administrative Agencies **Public Service Announcements** State and Local Implementation Grant Program **PSA** SLIGP **PTIG** Process and Technology Improvements Grant **SMA** State Medicaid Agencies Petroleum Tank Training Institute SMP Senior Medicare Patrol **PTTI** PVC Polyvinyl Chloride **SMP** Special Milk Program **PWS Public Water Systems** SNAP Supplemental Nutrition Assistance Program Public Water System Supervision Program **PWSS SNP** Special Nutrition Program SNS QA Quality Assurance Strategic National Stockpile SOC OLH Significant Operational Compliance Queen Louise Home **SORNA** QRIS Quality Rating Improvement System Sex Offender Registration and Notification Act RCAC **SOSE** Rural Community Assistance Corporation State Office of Special Education Residential Child Care Institutions Strategic Prevention Framework State Incentive **RCRA SPR** Resource Consevation and Recovery Act State Preparedness Report RD **SPS** Rural Development State Performance Plan Reemployment and Eligibility Assessment SRCL REA Striving Readers Comprehensive Literacy **REAL ID** Real Identification SSDI State Systems Development Initiative RFP Request for Proposal SSDI State Systems Development Initiative **RSAT** Residential Substance Abuse Treatment SSI Social Security Insurance SSIP **RSVP** Retired and Senior Volunteer Program State Systemic Improvement Plan SSP RTI Regional Training Institute State Services Portal RAP Remedial Action Plan **STAG** Supplemental Territorial Assistance Grant Regional Interagency Steering Committee STD Sexually Transmitted Disease **STEAM** RtI Response to Instruction Science Technology, Engineering, Arts & Mathematics Response to Intervention St. Thomas East End Reserves RTI **STEER** State Administrating Agency STTMOI St. Thomas Major Organization Investigations SAA STXFFMP SAC Statistical Analysis Centers St. Croix East End Marine Park SAE State Administrative Expense School Year SAF State Administrative Fund **T&FASEG** Territories and Freely Associated States Grant Program SAM System for Award Management **THIRA** Threat & Hazard Identification & Risk Assesment TANE Temporary Assistance for Needy Families **USAC** Universal Service Administrative Company ТВ Tuberculosis **USDA** United States Department of Agriculture TBT Tributyl-Tin USDE United States Department of Education Trans-National Criminal Organization **USDOT** U.S. Department of Transportation TCO The Emergency Food Assistance Program **USFWS TEFAP** United States Fish and Wildlife Services

UST	Underground Storage Tank	VIPLS	Virgin Islands Public Library System
USVI	United States Virgin Islands	VISAC	Virgin Islands Statistical Analysis Center
UVI	University of the Virgin Islands	VISDWA	Virin Islands Safe Drinking Water Act
VA	Veterans Affairs	VISHIP	Virgin Islands State Health Insurance Assistance Program
VAWA	Violence Against Women Act	VISHPO	Virgin Islands State Historic Preservation Office
VCP	Volunteer Clean-up Program	VITAX	Virgin Islands Tax (System)
VFC	Vaccine For Children	VITEMA	Virgin Islands Territorial Emergency Management Agency
VI	Virgin Islands	VITRAN	
VIAPSE	Virgin Islands Advisory Panel on Special Education	VITRCC	Virgin Island Traffic Records Coordinating Committee
VIALS	Virgin Islands Automated Library System	VIWMA	ÒVirgin Islands Waste Management Authority
VI R&R	Virgin Islands Rules and Regulations	VOCA	Victims of Crime Assistance
VIBOC	Virgin Islands Bureau of Corrections	VR	Vocational Rehabilitation
VIC	Virgin Islands Code	VR	Vocational Rehabiliation
VIDE	Virgin Islands Department of Education	VRAP	Veteran Reintegration Assistance Program
VIDOA	Virgin Islands Department of Agriculture	VRIMS	Vital Records Information Management System
VIDOJ	Virgin Islands Department of Justice	VS	Veterinary Services
VIDOL	Virgin Islands Department of Labor	VVIS	Virgin Islands Virtual Information System
VIDOSH	Virgin Islands Division of Occupational Safety and Health	WAP	Weatherization Assistance Program
VIEMS	Virgin Islands Emergency Medical Services	WAP	Wildlife Action Plan
VIEO	Virgin Islands Energy Office	WIA	Workforce Investment Act
VIeWS	Virgin Islands Electronic Workforce System	WIC	Women, Infants, and Children
VIFPP	Virgin Islands Family Planning Program	WIOA	Workforce Innovation Oppurtunity Act
VIFS	Virgin Islands Fire Services	WQMP	Water Quality Management Projects
VIHFA	Virgin Islands Housing Finance Authority	wqx	Water Quality Exchange
VI-IRB	Virgin Islands Internal Revenue Bureau	WTJX	Virgin Islands Public Television
VIIRS	Virgin Islands Immunization Registry System	WWTP	Wastewater Treatment Plant
VING	Virgin Islands National Guard	YAP	Youth Apprenticeship Program
VIOHS	Virgin Islands Office of Highway Safety	YRC	Youth Rehabilitation Center
VIPA	Virgin Islands Port Authority		
	•		

VIPCR VIPD

Virgin Islands Patient Care Report

Virgin Islands Police Department

Actual The year-to-date

closing balance of the account for the period designated.

Adjusted Balance

The gross, total or net balance that has been adjusted to reflect a change (For example; Adjusted General Fund balance – reflects a change in the general fund total that may not be otherwise adjusted elsewhere).

Adjusted Gross Revenue

The total of all funds to include appropriated (general and local), non-governmental (hospital revolving), and non-appropriated (all others to include federal funds), and any adjustments to the general fund.

Administrative Transfer

A transfer of allotted departmental resources which requires only the approval of the Office of Management and Budget and/or the Governor. These transfers can only be effectuated if no funding restrictions are imposed by the Legislature on appropriations, as in the case of a lump sum appropriation or modified line item appropriation.

Types of Administrative Transfer of Resources include the following:

- Lateral transfers: between the same sub-accounts and/or low orgs (activity centers);
- Vertical transfers: among different sub-accounts and/or low orgs (activity centers);
- Lateral and vertical transfers: between and among the same and different sub-accounts and/or low orgs (Activity center). (Lump sum appropriation)

Allocation

A distribution of funds, or an expenditure limit, established for a department or agency.

Allotment

A portion of an appropriation to be expended for a particular purpose during a specified time period.

American Recovery and Reinvestment Act (ARRA)

An unprecedented effort to jumpstart our economy, save and create millions of jobs, and put a down-payment on addressing long-neglected challenges so our country can thrive in the 21st century.

Appropriation

A legal authorization granted by a legislative body to make expenditures and to incur obligations for specific purposes. An appropriation is usually limited in amount and time when it may be expended.

Appropriation Transfer

A reprogramming of funds as authorized by Title 2, Chapter 2, Section 28(b), Virgin Islands Code, which can only be effectuated through a departmental request transmitted through the Director of the Office of Management and Budget to the Governor, and from the Governor to the Legislature for final approval.

The following types of transfers require the approval of the Legislature as a Whole:

- Transfers between two different funds
- Transfers from one department to another
- •The following transfer requires the approval of the Legislature, Committee on Finance:
 - Transfers between budgeted line items or organizations (activity centers) within the same department and fund.

Balanced Budget

When the general fund projected revenues or general fund net revenues equals projected expenditures, plus or minus transfers to or from other funds and financial sources (uses).

Baseline

Current level at which the organization is performing.

Benchmark

A standard or point of reference used in measuring and/or judging quality value.

Budget

A plan of financial operations, embodying an estimate of projected expenditures for a given period, and the corresponding proposed resources for funding the same.

Budget Adjustments

Changes to appropriations (Budgets) to include supplements, decreases, or reprogramming, including appropriation transfers and apportionments.

Budget Category

An account in which the aggregate is recorded for all related objects (e.g. personnel service cost is a budget category that is supported by the related individual detailed objects such as classified, unclassified, and part-time).

Calendar Year

January 1st to December 31st of the same year.

Capital Improvement

Capital Improvements are defined as physical assets, constructed or purchased, that have a useful life of ten (10) years or longer. Exceptions have been made for inclusion of a few projects that do not meet the above criteria, for example, ADA para-transit vans, to make them more visible to the public and the Legislature.

Capital Outlays

Expenditures which result in the acquisition of, or addition to, fixed assets. They should be classified under the following objects: land; buildings; improvements other than buildings; machinery and equipment.

Central Service Cost Allocation Plan

Comparable to the college and university long form, each central service is treated as a separate cost pool and distributed to each operating department or agency it serves. This distribution is accomplished through billing rates or particular services rendered (e.g. cost per mile for use of a motor vehicle, dollar per audit, or computer usage rates) or through an allocation basis on an indication of use (e.g. accounting based on the number of transactions or checks written or occupancy based on square footage or space occupied). The costs distributed through the central service cost allocation plan are subsequently included in the department's indirect cost proposal or included where they can be identified with a grant as a direct cost.

Chart of Accounts

A list of all asset, liability, fund balance, revenue, and expense accounts.

Debt Service Fund

A fund established to account for the accumulation of resources for, and the payment of, general long-term debt principal and interest.

Department

An organization within the Executive Branch, which under general laws has an independent existence and the authority to receive and expend appropriations as set by law.

Effectiveness Measure

An indication of the degree to which a program will achieve its objective.

Encumbrance

The purchase in an expense account at the time an item is ordered. The Encumbrance reduces the available budget by the purchase amount.

Expenditure

A transaction resulting in the disbursement of cash.

Federal Funds

Contributions of cash or other assets from the federal government to be used or expended for a specific purpose, activity, or facility.

Fiscal Year

A 12-month period to which the annual operating budget applies and at the end of which a government determines its financial position and the results of its operations. For example, the Government of the Virgin Islands' fiscal year begins on October 1st, in one calendar year and ends on September 30th in the ensuing calendar year.

Function

A group of related activities aimed at accomplishing a major service or regulatory program for which a government is responsible. For example, public safety is a function.

Fund

A fiscal and accounting entity with a self-balancing set of accounts recording cash and other financial resources, together with all related liabilities and residual equities or balances, and changes therein, which are segregated for the purposes of carrying out specific activities or attaining certain objectives in accordance with special regulations, restrictions, or limitations.

Fund Balance

The total available amount in a fund.

General Fund

The fund used to account for all financial resources except those required to be accounted for in another fund.

General Fund Gross Revenues

General fund revenues plus contributions (transfers in) and other financing sources; before any deductions of expenses (e.g. before deductions of tax refunds, infrastructure subsidy, debt services, or amounts owed to other entities or instrumentalities), transfer outs or other financing uses.

General Fund Net Revenues

General fund revenues plus contributions (transfers in) and other financing sources less deductions for expenses such as tax refunds, infrastructure subsidy, debt services, or amounts owed to other governmental entities or instrumentalities; transfers out or other financing uses.

In-Kind

"Cost Sharing or Matching" means the value of the third party in-kind contributions and the portion of the costs of a federally assisted project or program not borne by the Federal Government.

Indirect Cost

State and local governments incur administrative costs at two (2) levels. The first is the so-called executive or central administrative level of costs such as central budgeting, accounting (comptroller), personnel (civil service), legal services, (attorney general), facilities operations and maintenance, and the motor pool (general services administrations). The second level is the operating departments or agencies

(health, roads, social services, education, police, fire, etc.) and consists of the overhead costs incurred at this level (salaries and wages of the department heads and their administrative staffs, the departmental accounting and budgeting offices, etc.) Because of this layering, state and local governments prepare two types of proposals: a central service cost allocation plan and an indirect cost proposal. "Indirect Cost" is an accounting term used to describe a process of assigning (or charging) costs that are common to two or more of a grantee's projects or operations. As a general rule, the cost of building occupancy, equipment usage, procurement, personnel administration, accounting, and other overhead activities are charged to grants and contracts as indirect costs. They are not substantially different from direct costs. If one wanted to incur the time and bookkeeping expense, all indirect costs could be treated as direct. Grantees must be consistent in treating costs as direct or indirect under grants. Once a decision is made by a grantee to treat a cost either as direct or as indirect, it must be treated that way for all projects and principal activities of the organization, regardless of the source of funding. From a grantee's point of view, the determining factor for treating a cost as direct or indirect should be practicability and the potential for reimbursement as a change to an outside funding source.

Low Org

Low Orgs are levels of organization that have no subunits reporting to it.

Net Revenues

Gross or total revenue less any deductions for expenditures (expenses).

Non-Governmental Funds

Funds generated and utilized by a semi-autonomous or autonomous instrumentality that are not managed by the Government (e.g. Hospital Revolving Funds utilized by Juan F. Luis Hospital and Schneider Regional Medical Centers).

Object

One of a group of related accounts which support in detail the summaries recorded in a budget category. The individual accounts for personnel service costs such as unclassified and part-time are examples.

Object Code

The segment of the account number that reflects the object of expenditure or source of revenue.

Objective

A task or group of tasks undertaken in order to achieve a stated goal.

Org

An abbreviation for organization. It is the level within an organization at which costs are accumulated and associated with a purpose to carry on an activity or operation, or to complete a unit of work or a specific job. For example, in the Department of Human Services, Office of the Commissioner is a Divisional Org. and Personnel and Labor Relations is an Activity Org.

Org Code

A code representing the segments of an account number.

Option

Used to provide additional management reporting, e.g., physical location, job classification, or the types of services rendered. Options may be specific to an activity center, division, or department.

Other Funds

Funds used to account for financial resources not accounted for in the General Fund. For example, the internal service fund accounts for the financing of goods or services provided by one department or agency primarily or solely to other departments or agencies of the government unit, or to other governmental units, on a cost-reimbursed basis.

Output

A description of the level of activity or effort that will be produced or provided over a period of time by a specified date, including a description of the characteristics and attributes (e.g. timeliness) established as standards in the course of conducting the activity or effort.

Performance Budget

A budget presentation that clearly links performance goals with costs for achieving targeted levels of performance. In general, a performance budget links strategic goals with related long-term and annual performance goals and with the costs of specific activities that contribute to the achievement of those goals.

Performance Goal

Sets a target level of performance that is expressed as a tangible, measurable objective, against which actual achievement can be compared, including a goal expressed as a quantitative standard, value, or rate. Performance goals can be either outcome or output goals.

Performance Measures (aka indicators, metrics)

A quantitative or qualitative characterization of performance such as an indicator, statistic, or metric used to gauge program performance.

Performance Target

A quantitative level of performance desired.

Period

A month within a fiscal year; noted by a number, 1 through 12. Also, periods of SOY (Start of Year), and 13 representing the reserve or EOY (End of Year).

Prior Approval

"Prior Approval" means documentation evidencing consent prior to incurring specific cost.

Program

A plan or system involving the expenditure of resources under which action may be taken to provide public goods or services. Programs are usually the lowest level of an organization at which cost data and evaluation measures are maintained.

Program Income

Program income means gross income received by the grantee or subgrantee directly generated by a grant supported activity, or earned only as a result of the grant agreement during the grant period. "During the economically manages the workload associated with

Project Code

A segment of the account number used to identify a particular capital project.

Projection

The estimated budget for the upcoming year.

Revenues

Inflows or other enhancements of resources of an organization, or a settlement of its obligations (or a combination of both), during a period from delivering and or producing goods, rendering services, or other activities that constitute the organization's ongoing or central operations.

Roll-Up Code

A code which links an account with other accounts for the purpose of calculating the available budget.

Segment

A component of an account number; for example, the fund segment.

Spending Plan

Various patterns by which revenue and budgeted expenditures are allocated across accounting periods.

Strategic Goal

Broad long-term organizational statement of desired future performance. A statement of

Strategic Management

An integrated approach for leading and managing.

Strategic Objective

Broad time-phased statement of measurable accomplishment required to realize the successful completion of a strategic goal.

Workload Efficiency Measure A key indicator of the degree to which a program meeting its objective, usually expressed in terms of cost per unit of work or output grant period" is the time between the effective date of the award and the ending date of the award reflected in the final financial report.

