DS-C490

EPSON



Choose your path

Epson is known for its ability to produce versatile, robust, and reliable devices - and our latest range of A4 compact desktop scanners are no exception.

Utilising our unique path position selector, these scanners can quickly switch between Straight path and U-turn path mid-operation to streamline productivity and scan a wider range of media without disruption.

Though compact in size, the scanner does not compromise on performance and is built using up to 30% recycled plastics* for the more environmentally conscious. It also helps organisations save on their energy usage when compared to comparable models in the market.

*The usage ratio of recycled plastic is subject to change dependant on the procurement of raw materials.

Paper is ejected from the front in straight path mode

Saving space, even while in use

Identity document MRZ scanning

U-turn path

Sliding the position

the scanner's angle

Straight path

selector button

across adjusts

For travel agencies, hotels, car rental providers and any other type of organisation that needs to scan and store passport and travel document information on a regular basis, these scanners offer immense value.

Document Capture Pro captures and indexes all personal data from the Machine Readable Zone of passports (MRZ) and travel documents (TD1) in excel compatible formats.





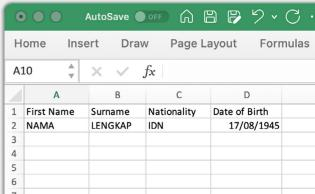
The MRZ data is read and an index preview is created





The document is then exported as a .csv file



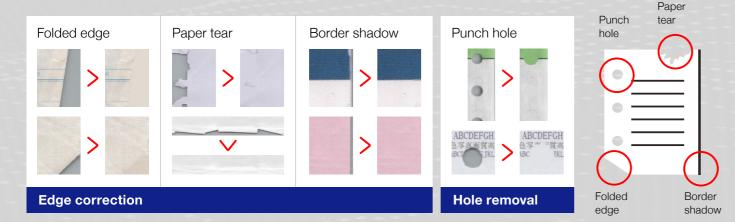


Software enhancements

With our newly enhanced Epson software, scanned images are clearer than ever before. It comes with a host of advanced enhancement features.

Document edge restoration

Document edges such as folds, tears, border shadows and punch holes in original documents can be easily scanned, corrected, and improved by utilising the surrounding document's colours.





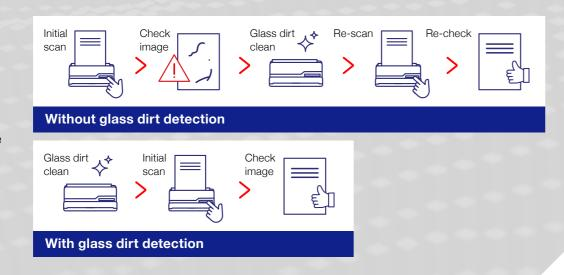


Paper protection technology

To prevent damage to important documents and improve the peace of mind of every user, the machine will automatically halt the scan if it detects an abnormal load on the rollers or if the image is skewed.

Dirt on glass detection

This latest range of scanners also feature advanced dirt detection technology taken from our established range of A4 sheet-fed scanners that alerts users when and where the scanner glass needs to be cleaned.



Epson ES-C380W joins the ScanWay family



Our ScanWay models provide a PC-less scanning solution that is simple, reliable and secure – with each of the models offering a display screen or shortcut buttons that allow users to customise jobs for enhanced operability.

Scan direct to network folders, email addresses, USB memory stick and popular cloud based services including Google Drive, Dropbox, Evernote, OneDrive for business using Epson Connect. Scan to Microsoft Teams channels can be performed using the Sharepoint online connector.



Other ScanWay models in our range

ES-580W



Easy to use wireless scanning solution

35 pages per minute/70ipm, Wi-Fi & Wi-Fi Direct, USB 3.0, 10.9cm colour touchscreen, scan to functionality, panel customisation, 100 Sheet ADF.

DS-730N



Affordable standalone scanning solution

40 pages per minute/80ipm, USB 2.0 and Ethernet, 3 quick send shortcut buttons, scan to functionality, 3.7cm colour LCD, 100 sheet ADF.

DS-790WN



Premier, standalone scanning solution

45 pages per minute/90ipm, Wi-Fi & Wi-Fi Direct, Ethernet, USB 3.0, 10.9cm colour touchscreen display, user authentication, scan to functionality, 100 sheet ADF.









	DS-C330	ES-C320W	ES-C380W	DS-C490
A4 single pass duplex	•	•	•	•
Wi-Fi/Wi-Fi Direct	-	2.4GHz	2.4GHz	-
USB 2	Type C	Type C	Type C	Type C
LCD Touchscreen Display	-	-	6.1cm	-
ScanWay - Scan direct to	-	-	Network folder/email/ FTP/SFTP/Sharepoint/ Cloud/USB memory	-
Scan speed colour at 300dpi	30ppm/60ipm	30ppm/60ipm	30ppm/60ipm	40ppm/80ipm
ADF capacity (80 g/m²)	20 sheets	20 sheets	20 sheets	20 sheets
ADF paper weight U-turn path mode (A4)	40-127g/m ²	40-127g/m ²	40-127g/m ²	40-127g/m ²
ADF paper weight straight path mode (A4)	40-413g/m ²	40-413g/m ²	40-413g/m ²	40-413g/m ²
Double feed detection	By length	By length	By length	By length & Ultrasonic sensor
Optical resolution	600dpi	600dpi	600dpi	600dpi
Daily duty cycle	3,500	3,500	3,500	4,500
Drivers	TWAIN, ISIS, WIA, SANE, ICA	TWAIN, WIA, SANE, ICA	TWAIN, WIA, SANE, ICA	TWAIN, ISIS, WIA, SANE, ICA
Software	Epson Scan 2, Document Capture Pro, Epson Device Admin	Epson Scan 2, ScanSmart, Smart Panel, Epson Device Admin	Epson Scan 2, ScanSmart, Smart Panel, Epson Device Admin	Epson Scan 2, Document Capture Pro, Epson Device Admin
Citrix compatible	•	•	•	•
Windows, Mac, Chromebook	•	•	•	•
Airprint, Mopria	-	•	•	-
Paper protection	•	•	•	•
Dirt on glass detection	•	•	•	•
Document edge restoration (tears, punch holes, shadow, folded)	•	•	•	•
A3 stitching	Carrier sheet required	Carrier sheet required	•	•
Slow mode	-	-	-	•
Mixed batch scanning	•	•	•	•
Text enhancement	•	•	•	•
Long paper	215.9 x 3048mm	215.9 x 3048mm	215.9 x 5588mm	215.9 x 5588mm
U-turn path dimensions (stored) W x D x H (mm)	296 x 104 x 125	296 x 104 x 125	296 x 104 x 125	296 x 104 x 125
Straight path dimensions (stored) W x D x H (mm)	296 x 128 x 125	296 x 128 x 125	296 x 128 x 125	296 x 128 x 125
Weight	1.8kg	1.8kg	1.9kg	1.9kg



