

## **Hewlett-Packard Enterprise**

TPC Benchmark™ H Full Disclosure Report for HPE ProLiant DL385 Gen10 Plus V2 using Microsoft® SQL Server 2019 Enterprise Edition and Red Hat® Enterprise Linux® 8

> First Edition March 2021

**Hewlett Packard Enterprise (HPE)**, the Sponsor of this benchmark test, believes that the information in this document is accurate as of the publication date. The information in this document is subject to change without notice. The Sponsor assumes no responsibility for any errors that may appear in this document.

The pricing information in this document is believed to accurately reflect the current prices as of the publication date. However, the Sponsor provides no warranty of the pricing information in this document.

Benchmark results are highly dependent upon workload, specific application requirements, and system design and implementation. Relative system performance will vary as a result of these and other factors. Therefore, the TPC Benchmark<sup>™</sup> H should not be used as a substitute for a specific customer application benchmark when critical capacity planning and/or product evaluation decisions are contemplated.

All performance data contained in this report was obtained in a rigorously controlled environment. Results obtained in other operating environments may vary significantly. No warranty of system performance or price/performance is expressed or implied in this report.

Copyright © 2018 Hewlett Packard Enterprise.

All rights reserved. Permission is hereby granted to reproduce this document in whole or in part provided the copyright notice printed above is set forth in full text or on the title page of each item reproduced.

#### Printed in the United States, March 2021

HPE and HPE StorageWorks are registered trademarks of Hewlett Packard Enterprise.

Microsoft and SQL Server 2019 Enterprise Edition are registered trademarks of Microsoft Corporation.

TPC Benchmark<sup>™</sup>, TPC-H, QppH, QthH and QphH are registered certification marks of the Transaction Processing Performance Council.

All other brand or product names mentioned herein must be considered trademarks or registered trademarks of their respective owners.

## Abstract

## **Overview**

This report documents the methodology and results of the TPC Benchmark<sup>™</sup> H test conducted on the HPE ProLiant DL385 Gen10 Plus V2 using Microsoft SQL Server 2019 Enterprise Edition in conformance with the requirements of the TPC Benchmark<sup>™</sup> H Standard Specification, Revision 2.18.0. The operating system used for the benchmark was Red Hat® Enterprise Linux 8.

The TPC Benchmark<sup>™</sup> H was developed by the Transaction Processing Performance Council (TPC). The TPC was founded to define transaction processing benchmarks and to disseminate objective, verifiable performance data to the industry.

TPC Benchmark<sup>™</sup> H Full Disclosure Report and other information can be downloaded from the Transaction Processing Performance Council web site at www.tpc.org.


## **Standard and Executive Summary Statements**

Pages iv - viii contain the Executive Summary and Numerical Quantities Summary of the benchmark results for the HPE ProLiant DL385 Gen10 Plus V2.

#### Auditor

The benchmark configuration, environment and methodology used to produce and validate the test results, and the pricing model used to calculate the cost per QppH and QthH were audited by Doug Johnson of InfoSizing to verify compliance with the relevant TPC specifications.

The auditor's letter of attestation is attached in Section 9.1 "Auditors' Report."



Hewlett Packard Enterprise

## HPE ProLiant DL385 Gen10 Plus V2

TPC-H Rev. 2.18.0 TPC Pricing Rev. 2.6.0

Key     Number     Price			<u> </u>	Ropol	. Dall	s. maron ro,	2021
Server Hardware     I     P38411-B21     \$1,599     I     \$1,599       HPE DL38S Gel10 + 28SF CTO Svr     1     P38401-B21     \$15,597     2     \$31,994       HPE DL38X Gen10 - High Perf Heat Sink Kit     1     P14610-B21     \$222     1     \$222       HPE DL38X Gen10 - Max Perf Fan Kit     1     P14608-B21     \$274     1     \$274       HPE 128GB R4x PC-3200AA-L Smat     1     P07652-B21     \$51.22     \$2     \$516,304       HPE 128GB R4x PC-3200AA-L Smat     1     P01652-B21     \$51.22     \$2     \$516,304       HPE 1261 Streephond/Mose Kit     1     830272-821     \$455     \$5159     \$159       HPE 2013 DK 200 F00V Lip Ch Kit     1     P1400-B21     \$159     \$159     \$2075       HPE 2013 DK 201 CM 200 Ampec Cold     1     AF572A     \$54     1     \$54       Storage     1     P40570-B21     \$2.474     1     \$22,668       HPE 10T SWOMe MU SFF BC U 3 PM1735 SSD     1     P40475-B21     \$1.581     6     \$9,486       HPE 2047 SN 201 Gel V 201 SWD     1	Description				Qty		3 Yr Maint Price
AMD EPYC 763 CPU for HPE   1   P38696-B21   \$15,997   2   \$31,994     HPE DL3XX Gen10 + Max Per Flam Kit   1   P14610-B21   \$252   1   \$252     HPE L32KG 4Rx4 PC4-3200AA-L Smart   1   P14608-B21   \$324   \$353   2   \$163,904     HPE 128GB 4Rx4 PC4-3200AA-L Smart   1   P07652-B21   \$5,122   32   \$163,904     HPE 128D 1X8 Keyboard/Mouse Kit   1   83072-B21   \$453   2   \$910     HPE 128D 1X8 Keyboard/Mouse Kit   1   914012-B21   \$372   1   \$725     HPE C13-015 C051 2p SFP28 OCP3 Adpr   1   P1403-B21   \$159   1   \$20,051     HPE C13-015 C051 2p SFP28 OCP3 Adpr   1   PK19A   \$2,075   1   \$22,05     HPE C13-015 C051 2p SFP28 OCP3 Adpr   1   PK19A   \$2,075   1   \$22,064     HPE C13-015 C051 2p SFP28 OCP3 Adpr   1   PK19A   \$2,075   1   \$22,075     HPE C13-015 C051 2p SFP28 OCP3 Adpr   1   PK1040-B21   \$2474   12   \$29,688     HPE 1.6TB NVMe MU SF BC U.3 PM1735 SSD   1   P40475-21   \$2,474   12	Server Hardware						
AMD EPYC 763 CPU for HPE   1   P38696-B21   \$15,997   2   \$31,994     HPE DL3SX Gen10+ Max Per Pam Kit   1   P14610-B21   \$252   1   \$252     HPE L28GB 4Rx4 PC4-3200AA-L Smart   1   P07652-B21   \$5,122   32   \$163,904     HPE 1060W FS Plat Hr Pg LH Par Sply Kit   1   83077-B21   \$455   2   \$910     HPE C130 CBC 205 B2 p SFP28 CCP3 Adpr   1   P1012-B21   \$725   1   \$725     HPE C13-015 CBC 205 B2 p SFP28 CCP3 Adpr   1   P1012-B21   \$725   1   \$520,075     HPE C13-015 CBC 205 DF 100 TAmp 20m Power Cord   1   Af572A   \$54   1   \$520,042   \$2,06     HPE 1.6TB NVMe MU SFF BC U.3 PM1735 SSD   1   P40570-B21   \$2,474   12   \$20,042   \$2,06     HPE 1.6TB NVMe MU SFF BC U.3 PM1735 SSD   1   P40475-B21   \$3,181   6   \$9,486     HPE 1.6TB NVMe MU SFF BC CU.3 PM1735 SSD   1   P40475-B21   \$3,1781   6   \$9,486     HPE 1.6TB NVMe MU SFF BC CU.3 PM1735 SSD   1   P40475-B21   \$3,1781   6   \$9,486     HPE 1.6TB NVMe MU SFF BC VI SSD <t< td=""><td>HPE DL385 G10+ v2 8SFF CTO Svr</td><td>1</td><td>P38411-B21</td><td>\$1,599</td><td>1</td><td>\$1,599</td><td></td></t<>	HPE DL385 G10+ v2 8SFF CTO Svr	1	P38411-B21	\$1,599	1	\$1,599	
HPE DL38X Gen10+ High Perf Heat Sink Kit   1   P14610-B21   \$252   1   \$252     HPE DL38X Gen10+ Max Perf Fan Kit   1   P14608-B21   \$274   1   \$274     HPE 1205G H4x4 PC4-3200A-L Smart   1   830272-B21   \$455   2   \$910     HPE 1600W FS Plat Ht Plg LH Pwr Sply Kit   1   830272-B21   \$455   2   \$910     HPE 1020G H4x4 PC4-3200A-L Smart   1   631341-B21   \$32   3   \$96     MUX MCX562 A025GE p. SP28 OCP Jag Calptr   1   P14603-B21   \$159   \$2.075   1   \$2.075     HPE 1.0TS NVMe 4000mmx (D70m G2 Advanced Pailet   1   P41603-B21   \$2.474   1   \$2.474   1   \$2.075     HPE 1.0TB NVMe 4000mmx (D70m Power Cord   1   AF572A   \$54   1   \$2.474   1   \$2.075     HPE 1.0TB NVMe 400 SFF BC U.3 PM1735 SSD   1   P40475-B21   \$2.474   1   \$2.9,68   \$4172     HPE 1.0TB NVMe 400 SFF BC U.3 PM1735 SSD   1   P40475-B21   \$2.474   1   \$2.9,68   \$4172     HPE 1.0TB NVMe 400 SFF BC U.3 PM1735 SSD   1   P40494-521   \$370   \$2.99,68<		1	P38696-B21	\$15,997			
HPE DL38X Gen10+ Max Perf Fan Kit   1   P14608-B21   \$274   1   \$274     HPE 1260R 4Rx4 PC4-3200A-L.Smart   1   P07652-B21   \$51,122   32   \$163,904     HPE 1600F PS Plart HP [L1 Per Spty Kit   1   \$63027-B21   \$435   2   \$510     HPE USB US Keyboard/Mouse Kit   1   631341-B21   \$32   3   \$96     MLX MCX562A 102/SGRE 2p SFP28 OCP3 Adptr   1   P14603-B21   \$139   1   \$159     Add to Rack 480 600mm/1075mm G2 Advanced Pallet   1   P94037A   \$24   \$54   1   \$24,77   \$22,678     HPE C13 - IJS C803 DF 100V L2Amp 20m Power Cord   1   HPE SC33 DF 100V L2Amp 20m Power Cord   1   \$20,775   \$22,678   \$20,702   \$22,678     Storage   1   P40570-B21   \$2,474   12   \$29,688   \$417     HPE 16TB NVMe MU SFF BC U.3 PM1735 SSD   1   P40475-B21   \$1,581   6   \$9,486     HPE BOMGB SAS MU SFF BC CMS SSD   1   P40496-B21   \$377   1   \$373     HPE BOMGB SAS MU SFF BC MS SSD   1   P40496-B21   \$377   1   \$373     HP							
HPE 128GB 4Rx4 PC4-3200AA-L Smart   1   P07652-B21   \$5,122   32   \$163,904     HPE 1600W TS Plat HP gL HP wr 5ply Kit   1   631341-B21   \$322   3   \$50     MLX MCX560A 1025GBE 2p. SFP28 OCP3 Adpt   1   P1011-B21   \$322   3   \$50     MLX MCX560A 10025GBE 2p. SFP28 OCP3 Adpt   1   P14603-B21   \$159   1   \$519     MED LSBS Geal 0- OCP Up Cbl Kit   1   P4603-B21   \$129   1   \$52,075   \$2,07	-						
HPE 1600W FS Plat Ht Pig LH Pwr Sply Kit   1   830272-B21   \$455   2   \$910     HPE USB US Keyboard/Mouse Kit   1   631341-B21   \$725   1   \$725   5725   5725   5725   5725   5725   1   \$726   \$726   \$727   \$727   \$726   \$252,075   \$22,076   \$22,076   \$22,076   \$22,076   \$252,075   \$22,076   \$252,076   \$252,076   \$252,076   \$252,076   \$252,076   \$252,076   \$252,076   \$252,076   \$252,076   \$252,076   \$252,076   \$252,076   \$252,076   \$252,076   \$252,076							
HPE USB US Keyboard/Mouse Kit   1   631341-B21   \$32   3   \$96     MLX MCX562A 10225GB: 2p SFP28 OCP3 Adptr   1   1   P10112-B21   \$725   1   \$725     Add to Rack 48U 600mmx1075mm G2 Advanced Pallet   1   P14031821   \$159   1   \$54     HPE C13-INE S030 JP 100V 12Amp 2.0m Power Cord   1   AF572A   \$54   1   \$54     HPE 1.6TB NVMe MU SFF BC U.3 PM1735 SSD   1   P40570-B21   \$2,474   12   \$29,688     HPE 1.6TB NVMe MU SFF BC U.3 PM1735 SSD   1   P404750-B21   \$1,846   6   \$34,172     HPE 240GB SATA RI SFF BC PM6 SSD   1   P404750-B21   \$3,266   \$4,172     HPE D230G Gen10 - 2U SSFF s4Tmode U.3 Kit   1   P20311-B21   \$499   2   \$99.86     HPE D338 Gen10 Plus 2U Cable Kit   1   P2031-B21   \$499   2   \$99.8     HPE D338 Gen10 Plus 2U Cable Management Arm for Rail Kit   1   P2031-B21   \$50   1   \$60     HPE D338 Gen10 Plus 2U Cable Management Arm for Rail Kit   1   P2030-B21   \$72   \$72   \$72     HPE D338 Gen10 Plus 2U Cable Management Arm for Rail Kit							
NLX MCX562A 1025G6E 29 SFP28 OCP3 Adptr   1   P10112-B21   \$725   1   \$725     HPE DL385 Gen10-OCP Upg Cbl Kit   1   P14603-B21   \$159   1   \$52.075     HPE J Cl3- JIS CX030 JP 100V 12Amp 2.0m Power Cord   1   AF572A   \$54   1   \$52.075     HPE J Cl3- JIS CX030 JP 100V 12Amp 2.0m Power Cord   1   AF572A   \$54   1   \$52.075     HPE J Cl3- JIS CX030 JP 100V 12Amp 2.0m Power Cord   1   AF572A   \$54   1   \$52.075     HPE J Cl3- IJS CX030 JP 100V 12Amp 2.0m Power Cord   1   AF572A   \$54   1   \$52.075     HPE J Cl3- IJS CX030 JP 100V 12Amp 2.0m Power Cord   1   P40570-B21   \$2.474   12   \$229.688     HPE L GTB NVMe MU SFF BC U.3 PM1735 SSD   1   P40475-B21   \$1,581   6   \$9,486     HPE Somat Ama P2E0Ki- PS Gen10 Ctrlr   1   P40496-B21   \$367   2   \$774     HPE Somat Ama P2E0Ki- PS Gen10 Ctrlr   1   P40496-B21   \$367   2   \$774     HPE D.38K Gen10 Plus 10 SNMe CPU12 Cable Kit   1   P42082-B21   \$00   \$60   \$60     HPE D.38K Gen10 Plus 20 Cable Management Am for R							
HPE DL28S Gen10- OCP Ugg Ch Kit   1   P1403-B21   \$159   1   \$159     Adto Rack 400 Komsk (1900)   12Amp 2.0m Power Cord   1   AF572A   \$54   1   \$52     HPE 3 Year Total Care Essential for DL385 Gen10 Plus v2   1   AF572A   \$54   1   \$52,05     Storage   1   P40570-B21   \$2,074   12   \$20,042   \$2,06     HPE 16TB NVMe MU SFF BC U.3 PM1735 SSD   1   P40475-B21   \$2,074   12   \$20,042   \$2,06     HPE 16TB NVMe MU SFF BC U.3 PM1735 SSD   1   P40475-B21   \$2,784   6   \$94,86     HPE 10GB NAX MU SFF BC U.3 PM1735 SSD   1   P40475-B21   \$1,881   6   \$94,86     HPE DAGOGB SAS MU SFF BC WS SSD   1   P40475-B21   \$379   1   \$379     HPE 2040B SAT AR ISF FB C WO SSD   1   P40496-B21   \$3567   2   \$774     HPE DL385 Gen10 Puis OVMe CPU12 Cable Xit   1   P2031-B21   \$409   2   \$998     HPE DL385 Gen10 Puis 2U SFF Eavy Install Raii Kit   1   P2203-B21   \$72   1   \$72     HPE DL385 Gen10 ARCO- NVMe Kit   1							
Add to Rack. 48U 600mmx 1075mm G2 Advanced Pallet   1   P9K19A   \$2.075   1   \$2.075     HPE C13 - IXE SC303 JP 1000 12Amp 2.0m Power Cond   1   AF572A   \$54   1   \$52     HPE 3 Year Total Care Essential for DL385 Gen10 Plus v2   1   AF572A   \$54   1   \$52     Storage   1   P40570-B21   \$2.474   12   \$2.9,688   \$2.005   \$2.006   \$2   \$4,172     HPE 1.6TB NVMe MU SFF BC U.3 PM1735 SSD   1   P40570-B21   \$2.174   12   \$2.9,688     HPE 5.0TB NVMe MU SFF BC U.3 PE8030 SSD   1   P31191-B21   \$2.066   2   \$4,172     HPE B000B SASTA RI SFF BC WS SD   1   P40496-B21   \$379   1   \$379   1   \$379   1   \$5379   1   \$54   1   \$200B SASTA RI SFF BC WSD   1   P40496-B21   \$370   2   \$734     HPE DL38X Gen10 V12 USFF Atmode U.3 Kit   1   P26031-B21   \$499   2   \$599   1   \$50     HPE DL38X Gen10 Pus 2U Cable Management Arm for Rail Kit   1   P22020-B21   \$10   1   \$10   1   \$10   \$10   \$10 <td>HPE DL385 Gen10+ OCP Upg Cbl Kit</td> <td></td> <td></td> <td></td> <td></td> <td></td> <td></td>	HPE DL385 Gen10+ OCP Upg Cbl Kit						
HPE 3 Year Total Care Essential for DL385 Gen10 Plus v2   1   Subtotal   \$\$202,042   \$\$2,6     Storage   1   P40570-B21   \$2,474   12   \$\$202,042   \$\$2,68     HPE 1.6TB NVMe MU SFF BC U.3 PM1735 SSD   1   P40570-B21   \$2,086   2   \$4,172     HPE 1.6TB NVMe MU SFF BC U.3 PM1735 SSD   1   P40475-B21   \$1,581   6   \$9,486     HPE Smat Array E208i-p SK Gen10 Chrit   10   P40495-B21   \$357   2   \$373     HPE DL385 Gen10 VU SSF BC MV SSD   11   P40496-B21   \$367   2   \$988     HPE DL385 Gen10 VU SSFF ATmode U.3 Kit   11   P2038-B21   \$60   1   \$66     HPE DL385 Gen10 Plus 10NVM CPU12 Cable Kit   1   P22038-B21   \$60   1   \$10   HPE DL385 Gen10 Plus 2U SFF Easy Install Rail Kit   1   P22038-B21   \$29   1   \$10   \$11   \$110 <td< td=""><td>Add to Rack 48U 600mmx1075mm G2 Advanced Pallet</td><td></td><td></td><td></td><td></td><td></td><td></td></td<>	Add to Rack 48U 600mmx1075mm G2 Advanced Pallet						
Storage     Subtotal     \$202,042     \$2,6       HPE 1.6TB NVMe MUSFF BC U.3 PMI735 SSD     1     P40570-B21     \$2,474     12     \$29,688       HPE 1.6TB NVMe MU SFF BC U.3 PE8030 SSD     1     P31191-B21     \$2,086     2     \$4,172       HPE 800GB SAS MU SFF BC MX SSD     1     P40475-B21     \$1,581     6     \$9,486       HPE DL300 Gen10+ 2U 8SFF x4Tmode U.3 Kit     1     P40496-B21     \$3677     2     \$734       HPE DL385 G10+ v2 IoNVMe U3 Bal F10 Kit     1     P4082-B21     \$0     1     \$0       HPE DL38X Gen10 Plus 2U Cable Management Arm for Rail Kit     1     P22030-B21     \$10     1     \$110       HPE DL38X Gen10 Plus 2U SFF Easy Install Rail Kit     1     P22030-B21     \$10     \$110     \$299     \$129       HPE DL38X Gen10 Plus 2U SFF Easy Install Rail Kit     1     P22030-B21     \$10     \$1     \$100       HPE DL38X Gen10 Plus 2U SFF Easy Install Rail Kit     1     P22038-B21     \$100     \$1     \$100       Other     Other     1     Statotal     \$46,007     \$299     \$299 <t< td=""><td>-</td><td></td><td>AF572A</td><td>\$54</td><td></td><td>\$54</td><td></td></t<>	-		AF572A	\$54		\$54	
Storage     Image: Provide MU SFF BC U.3 PM1735 SSD     1     P40570-B21     \$2,474     12     \$29,688       HPE 1.6TB NVMe MU SFF BC U.3 PE8030 SSD     1     P31191-B21     \$2,086     2     \$4,172       HPE 800GB SAS MU SFF BC PM6 SSD     1     P40475-B21     \$1,581     6     \$9,486       HPE Smart Array E206i-p SR Gen10 Cutr     1     804394-B21     \$379     1     \$379       HPE L0300 Gen10+ 2U SSFF AtTmode U.3 Kit     1     P40406-B21     \$367     2     \$734       HPE DL38X Gen10 Plus 2U SSFF AtTmode U.3 Kit     1     P4080-B21     \$69     1     \$69       HPE DL38X Gen10 Plus 2U Cable Kit     1     P22035-B21     \$69     1     \$69       HPE DL38X Gen10 Plus 2U Cable Management Arm for Rail Kit     1     P2208-B21     \$10     1     \$110       HPE DL38X Gen10 Plus 2U Cable Management Arm for Rail Kit     1     P2208-B21     \$29     1     \$29     \$29     \$29     \$29     \$29     \$29     \$29     \$29     \$29     \$29     \$20     \$21     \$3702     \$3702     \$3702     \$3702	HPE 3 Year Total Care Essential for DL385 Gen10 Plus v2	1			-		\$2,648
HPE 1.6TB NVMe MU SFF BC U.3 PM1735 SSD   1   P40570-B21   \$2,474   12   \$29,688     HPE 1.6TB NVMe MU SFF BC U.3 PE8030 SSD   1   P31191-B21   \$2,086   2   \$4,172     HPE 800GB SAS MU SFF BC U.3 PE8030 SSD   1   P40475-B21   \$1,881   6   \$9,486     HPE Smart Array E208ip SR Gen10 Ctdr   1   804394-B21   \$379   2   \$774     HPE 240GB SATA RI SFF BC MV SSD   1   P40496-B21   \$367   2   \$774     HPE DL305 Gen10 Pus 10NWe CU.3 Bal FIO Kit   1   P22031-B21   \$60   1   \$69     HPE DL385 Gil + v2 16NVMe U.3 Bal FIO Kit   1   P22038-B21   \$60   1   \$69     HPE DL38X Gen10 Pus 10NVMC CV12 Cable Kit   1   P22038-B21   \$10   1   \$110     HPE DL38X Gen10 Pus 10NVMC CV12 Cable Kit   1   P22038-B21   \$10   1   \$110     HPE DL38X Gen10 Pus 20 SFF Eaxy Install Rail Kit   1   P22038-B21   \$10   1   \$110     HPE DL38X Gen10 Pus 20 SFF Eaxy Install Rail Kit   1   P22018-B21   \$110   1   \$110     HPE DL38X Gen10 Pus 20 Serbet Eaxy Install Rail Kit   1	Storogo			Subtotal		\$202,042	\$2,648
HPE 1.6TB NVMe MU SFF BC U.3 PE8030 SSD   1   P31191-B21   \$2.086   2   \$4,172     HPE 800GB SAS MU SFF BC PM6 SSD   1   P40475-B21   \$1.581   6   \$9,486     HPE Smart Array E208i-p SR Gen10 Ctrlr   1   804394-B21   \$3.79   1   \$3.79     HPE 240GB SATA RI SFF BC MV SSD   1   P24096-B21   \$3.67   2   \$7.34     HPE DL300 Gen10+ 2U 8SFF x4Tmode U.3 Kit   1   P26931-B21   \$499   2   \$998     HPE DL385 G10+ v2 16NVMe U.3 Bal FIO Kit   1   P20202-B21   \$72   \$72     HPE DL38X Gen10 Puls 2U Cable Kit   1   P22020-B21   \$72   \$72     HPE DL38X Gen10 Puls 2U Cable Kit   1   P22018-B21   \$110   1   \$110     HPE DL38X Gen10 Puls 2U Cable Kit   1   P14002-B21   \$299   \$299   \$299     HPE DL385 G10 Standard Riser   1   P14002-B21   \$299   \$299   \$299     Other   1   P14002-B21   \$299   \$299   \$299   \$299     Software Components   \$10   N/A   \$13,748   64   \$879,872   \$200 <td< td=""><td></td><td>1</td><td>P40570-B21</td><td>\$2.474</td><td>12</td><td>\$29.688</td><td></td></td<>		1	P40570-B21	\$2.474	12	\$29.688	
HPE 800GB SAS MU SFF BC PM6 SSD   1   P40475-B21   \$1,81   6   \$9,486     HPE Smart Array E208i-p SR Gen10 Ctrlr   1   804394-B21   \$379   1   \$379     HPE 240GB SATA RI SFF BC MV SSD   1   P40496-B21   \$367   2   \$734     HPE DL300 Gen10+ 2U SSFF \$4Tmode U3 Kit   1   P20931-B21   \$409   2   \$998     HPE DL38X Gen10 Plus 16NVMe U2 lab FIG Kit   1   P220835-B21   \$60   1   \$60     HPE DL38X Gen10 Plus 2U Cable Management Arm for Rail Kit   1   P22018-B21   \$10   1   \$1100   \$1100   \$110   \$1100   \$110   \$110   \$110   \$							
HPE 240GB SATA RI SFF BC MV SSD   1   P40496-B21   \$367   2   \$734     HPE DL300 Gen 10+ 2U 8SFF x4Tmode U.3 Kit   1   P26931-B21   \$499   2   \$998     HPE DL38S G10+ v2 16NVMe U.3 Bal FIO Kit   1   P42082-B21   \$0   1   \$0     HPE DL38X Gen10 Plus 2U Cable Management Arm for Rail Kit   1   P2203-B21   \$72   1   \$72     HPE DL38X Gen10 Plus 2U SFF Easy Install Rail Kit   1   P22018-B21   \$110   1   \$110     HPE DL38X Gen10 ARCC-NVMe Kit   1   P24062-B21   \$299   1   \$46,007     HPE DL38S Gen10+ AROC-NVMe Kit   1   P14602-B21   \$299   \$299   \$299     HPE DL38S Gen10 Fus 2U SFF Easy Install Rail Kit   1   P14602-B21   \$299   \$299   \$299     Other   1   \$110   \$110   \$110   \$10     Other Gother Gother Gother S   2   N/A   \$13,748   64   \$879,872     SQL Server 2019 Enterprise Edition for Linux (2 core license, 64 cores)   2   N/A   \$13,748   64   \$879,872     Microsoft Problem Resolution Services   2   N/A   \$1,044,108.0						. , .	
HPE DL300 Gen10+ 2U 8SFF x4Tmode U.3 Kit   1   P26931-B21   \$499   2   \$998     HPE DL38S Gn10+ v2 16NVMe U.3 Bal FIO Kit   1   P42082-B21   \$00   1   \$00     HPE DL38X Gen10 Plus 16NVMe CPU1/2 Cable Kit   1   P22835-B21   \$69   1   \$00     HPE DL38X Gen10 Plus 2U Cable Management Arm for Rail Kit   1   P22020-B21   \$72   1   \$72     HPE DL38X Gen10 Plus 2U SFF Easy Install Rail Kit   1   P220218-B21   \$100   1   \$110     HPE DL38X Gen10-AROC-NVMe Kit   1   P14602-B21   \$299   1   \$299     HPE DL38S Gen10+ AROC-NVMe Kit   1   P14602-B21   \$299   1   \$299     Other   1   Subtotal   \$46,007   \$46,007   \$46,007     Other P23 Inch Monitor 3 HP   3   HP 23f   \$199   3   \$5597   \$52     Software Components   \$2   N/A   \$13,748   64   \$879,872   \$2     N/A   \$25,91   \$3,702   \$3,702   \$3,702   \$3,702   \$3,702   \$3,702   \$3,702   \$3,702   \$3,702   \$3,702   \$3,73,702	HPE Smart Array E208i-p SR Gen10 Ctrlr	1	804394-B21	\$379	1	\$379	
HPE DL385 G10+ v2 16NVMe U.3 Bal FIO Kit   1   P42082-B21   \$0   1   \$0     HPE DL38X Gen10 Plus 16NVMe CPU1/2 Cable Kit   1   P22835-B21   \$69   1   \$69     HPE DL38X Gen10 Plus 2U Cable Management Arm for Rail Kit   1   P22020-B21   \$72   1   \$72     HPE DL38X Gen10 Plus 2U Cable Management Arm for Rail Kit   1   P2018-B21   \$110   1   \$10     HPE DL38X Gen10 Plus 2U SPE Fasy Install Rail Kit   1   P2018-B21   \$100   1   \$299   1     HPE DL38X Gen10 Plus 2U SPE Fasy Install Rail Kit   1   P14602-B21   \$299   1   \$299   1   \$299     Other MP 23 Inch Monitor 3 HP   1   HP 23f   \$199   3   \$597   \$508   \$507   \$507	HPE 240GB SATA RI SFF BC MV SSD	1	P40496-B21	\$367	2	\$734	
HPE DL38X Gen10 Plus 16NVMe CPU1/2 Cable Kit   1   P22835-B21   \$69   1   \$69     HPE DL38X Gen10 Plus 2U Cable Management Arm for Rail Kit   1   P22020-B21   \$72   1   \$72     HPE DL38X Gen10 Plus 2U SFF Easy Install Rail Kit   1   P22018-B21   \$110   1   \$110     HPE DL38X Gen10+ AROC-NVMe Kit   1   P14602-B21   \$299   1   \$299     HPE DL38S Gen10+ AROC-NVMe Kit   1   P14602-B21   \$299   1   \$299     HPE DL38S Gen10+ AROC-NVMe Kit   1   P14602-B21   \$299   1   \$299     Other   1   Subtotal   \$46,007   \$46,007     Other   3   HP 23f   \$199   3   \$597   \$50     Software Components   Subtotal   \$597   \$2   \$1/A   \$259   1   \$2     RHEL Svr 2 Sckt/2 Gst 3yr 24x7 E-LTU   1   G3J30AAE   \$3,702   \$3,702   \$3,702     Price Key: 1 - HPE , 2 - Microsoft, 3 - Hewlett Packard Inc.   Grand Total   \$1,044,108.00   \$1,9     All discounts are based on US list prices and for similar quantities and configurations. A 35% discount was based on the overall specific component	HPE DL300 Gen10+ 2U 8SFF x4Tmode U.3 Kit	1	P26931-B21	\$499	2	\$998	
HPE DL38X Gen10 Plus 16NVMe CPU1/2 Cable Kit   1   P22835-B21   \$69   1   \$69     HPE DL38X Gen10 Plus 2U Cable Management Arm for Rail Kit   1   P22020-B21   \$72   1   \$72     HPE DL38X Gen10 Plus 2U SFF Easy Install Rail Kit   1   P22018-B21   \$210   1   \$110     HPE DL38X Gen10+ AROC-NVMe Kit   1   P14602-B21   \$299   1   \$299     HPE DL38S Gen10 AROC-NVMe Kit   1   P14602-B21   \$299   1   \$299     HPE DL38S Gen10 AROC-NVMe Kit   1   P14602-B21   \$299   1   \$299     Other   1   Subtotal   \$46,007   \$46,007     Other   3   HP 23f   \$199   3   \$597   \$50     Software Components   Subtotal   \$597   \$50   \$50   \$50   \$50   \$57   \$50     SQL Server 2019 Enterprise Edition for Linux (2 core license, 64 cores)   2   N/A   \$13,748   64   \$879,872   \$20     RHEL Svr 2 Sckt/2 Gst 3yr 24x7 E-LTU   1   G3J30AAE   \$3,702   \$3,702   \$3,702   \$3,702   \$20   \$21,132,220   \$29,90   \$2	HPE DL385 G10+ v2 16NVMe U.3 Bal FIO Kit	1	P42082-B21	\$0	1	\$0	
HPE DL38X Gen10 Plus 2U Cable Management Arm for Rail Kit   1   P22020-B21   \$72   1   \$72     HPE DL38X Gen10 Plus 2U SFF Easy Install Rail Kit   1   P22018-B21   \$110   1   \$110     HPE DL38X Gen10+ AROC-NVMe Kit   1   P14602-B21   \$299   1   \$299     HPE DL38SG010 Standard Riser   1   P14602-B21   \$299   1   \$299     Other   1   Subtotal   \$46,007   \$46,007     Other P23 Inch Monitor 3 HP   3   HP 23f   \$199   3   \$597     Software Components   SQL Server 2019 Enterprise Edition for Linux (2 core license, 64 cores)   2   N/A   \$13,748   64   \$879,872     Microsoft Problem Resolution Services   2   N/A   \$13,748   64   \$879,872     RHEL Svr 2 Sckt/2 Gst 3yr 24x7 E-LTU   1   G3J30AAE   \$3,702   \$3,702     Total Extended Price   \$1,132,220   \$2,97     Total Discounts are based on US list prices and for similar quantities and configurations. A 35% discount was based on the overall specific components pricing from vendor 1 in this single quotation. Discounts for similarly sized configurations. A 35% discount was based on the overall specific components in the configuration.   \$40 He@ 10,00	HPE DL38X Gen10 Plus 16NVMe CPU1/2 Cable Kit						
HPE DL38X Gen10 Plus 2U SFF Easy Install Rail Kit   1   P22018-B21   \$110   1   \$110     HPE DL38X Gen10+ AROC-NVMe Kit   1   P14602-B21   \$299   1   \$299     HPE DL38SG10 Standard Riser   1   P14602-B21   \$299   1   \$299     Other   Subtotal   \$46,007     Other HP 23 Inch Monitor 3 HP   3   HP 23f   \$199   3   \$597     Software Components   Subtotal   \$597   \$507     SQL Server 2019 Enterprise Edition for Linux (2 core license, 64 cores)   2   N/A   \$13,748   64   \$879,872     Microsoft Problem Resolution Services   2   N/A   \$13,748   64   \$883,574   \$2     RHEL Svr 2 Sck/2 Gst 3yr 24x7 E-LTU   1   G3J30AAE   \$3,702   \$3,702   \$2,97     Total Extended Price   \$1,132,220   \$2,97   \$1,132,220   \$2,97     Price Key: 1 - HPE , 2 - Microsoft, 3 - Hewlett Packard Inc.   Grand Total   \$1,044,108.00   \$1,99     Audited by Dong Johnson of InfoSizing (www.sizing.com)   Grand Total   \$1,044,108.00   \$1,99     All discounts are based on US list prices and for similar quantities and confi							
HPE DL38X Gen10+ AROC-NVMe Kit   1   P14602-B21   \$299   1   \$299     HPE DL385G10 Standard Riser   1   P14602-B21   \$299   1   \$209     Other   Subtotal   \$46,007   \$46,007   \$46,007   \$46,007   \$46,007     Other   3   HP 23f   \$199   3   \$597   \$507	-	1	P22018-B21	\$110	1	\$110	
OtherSubtotal\$46,007Other HP 23 Inch Monitor 3 HP3HP 23f\$1993\$597Software ComponentsSubtotal\$597\$SQL Server 2019 Enterprise Edition for Linux (2 core license, 64 cores)2N/A\$13,74864\$879,872Microsoft Problem Resolution Services2N/A\$2591\$2RHEL Svr 2 Sckt/2 Gst 3yr 24x7 E-LTU1G3J30AAE\$3,702\$3,702Price Key: 1 - HPE , 2 - Microsoft, 3 - Hewlett Packard Inc.Total Extended Price\$1,132,220\$2,9Audited by Doug Johnson of InfoSizing (www.sizing.com)Grand Total\$1,044,108.00\$1,9All discounts are based on US list prices and for similar quantities and configurations. A 35% discount was based on the overall specific components pricing from vendor 1 in this single quotation. Discounts for similarly sized configurations. will be similar to those quoted here, but may vary based on the components in the configuration.3 year cost of ownership USD:\$1,046,00Sales contact: HPE WW Headquarters, 3000 Hanover St., Palo Alto, CA 94304-1185\$05172-5233 / (800)786-7967 / (888)269-4073 (US)		1	P14602-B21			\$299	
OtherDescriptionOtherDescriptionDe	HPE DL385G10 Standard Riser	1	standardDL325G	10Riser	1		
Other HP 23 Inch Monitor 3 HP   3   HP 23f   \$199   3   \$597   \$505     Software Components   Subtotal   \$10   \$5597   \$505     SQL Server 2019 Enterprise Edition for Linux (2 core license, 64 cores)   2   N/A   \$13,748   64   \$879,872   \$205     RHEL Svr 2 Sckt/2 Gst 3yr 24x7 E-LTU   1   G3J30AAE   \$3,702   1   \$3,702   \$205   \$100   \$883,574   \$205   \$205   \$1100   \$883,574   \$205   \$205   \$1100   \$883,574   \$205   \$2	Other			Subtotal		\$46,007	\$0
Software ComponentsSubtotal\$597\$SQL Server 2019 Enterprise Edition for Linux (2 core license, 64 cores)2N/A\$13,74864\$879,872Microsoft Problem Resolution Services2N/A\$2591\$2RHEL Svr 2 Sckt/2 Gst 3yr 24x7 E-LTU1G3J30AAE\$3,7021\$3,702Image: Second Core Core Core Core Core Core Core Core		3	HP 23f	\$199	3	\$597	
SQL Server 2019 Enterprise Edition for Linux (2 core license, 64 cores) Microsoft Problem Resolution Services2N/A\$13,74864\$879,872RHEL Svr 2 Sckt/2 Gst 3yr 24x7 E-LTU1G3J30AAE\$3,7021\$3,702\$2RHEL Svr 2 Sckt/2 Gst 3yr 24x7 E-LTU1G3J30AAE\$3,7021\$883,574\$2Total Extended Price\$1,132,220\$2,9\$1,132,220\$2,9\$1,132,220\$2,9Price Key: 1 - HPE , 2 - Microsoft, 3 - Hewlett Packard Inc. Audited by Doug Johnson of InfoSizing (www.sizing.com)Grand Total\$1,044,108.00\$1,9All discounts are based on US list prices and for similar quantities and configurations. A 35% discount was based on the overall specific components pricing from vendor 1 in this single quotation. Discounts for similarly sized configurations. Will be similar to those quoted here, but may vary based on the components in the configuration.3 year cost of ownership USD:\$1,046,00Sales contact: HPE WW Headquarters, 3000 Hanover St., Palo Alto, CA 94304-1185\$000/786-7967 / (888)269-4073 (US)		5	111 231				\$0
Microsoft Problem Resolution Services2N/A\$2591\$2RHEL Svr 2 Sckt/2 Gst 3yr 24x7 E-LTU1G3J30AAE\$3,7021\$3,7021LG3J30AAE\$3,7021\$883,574\$2SubtotalSubtotal\$883,574\$2Price Key: 1 - HPE, 2 - Microsoft, 3 - Hewlett Packard Inc.Total Discounts\$888,112\$9Audited by Doug Johnson of InfoSizing (www.sizing.com)Grand Total\$1,044,108.00\$1,9All discounts are based on US list prices and for similar quantities and configurations. A 35% discount was based on the overall specific components pricing from vendor 1 in this single quotation. Discounts for similarly sized configurations will be similar to those quoted here, but may vary based on the configuration.3 year cost of ownership USD:\$1,046,00Sales contact: HPE WW Headquarters, 3000 Hanover St., Palo Alto, CA 94304-1185 (855)472-5233 / (800)786-7967 / (888)269-4073 (US)\$0.4	-						
RHEL Svr 2 Sckt/2 Gst 3yr 24x7 E-LTU   1   G3J30AAE   \$3,702   1   \$3,702   \$3,702   1   \$3,702   \$3,702   \$3,702   \$3,702   \$3,702   \$3,702   \$3,702   \$3,702   \$3,702   \$3,702   \$3,702   \$3,702   \$3,702   \$3,702   \$3,702   \$3,702   \$3,702   \$3,883,574   \$2,9   \$3,702						\$879,872	
Subtotal   \$883,574   \$2     Subtotal   \$883,574   \$2     Total Extended Price   \$1,132,220   \$2,9     Total Discounts   \$888,112   \$9     Price Key: 1 - HPE, 2 - Microsoft, 3 - Hewlett Packard Inc.   Grand Total   \$1,044,108.00   \$1,9     Audited by Doug Johnson of InfoSizing (www.sizing.com)   Grand Total   \$1,044,108.00   \$1,9     All discounts are based on US list prices and for similar quantities and configurations. A 35% discount was based on the overall specific components pricing from vendor 1 in this single quotation. Discounts for similarly sized configurations will be similar to those quoted here, but may vary based on the corniguration.   3 year cost of ownership USD:   \$1,046,00     Sales contact: HPE WW Headquarters, 3000 Hanover St., Palo Alto, CA 94304-1185 (855)472-5233 / (800)786-7967 / (888)269-4073 (US)   \$0.5	Microsoft Problem Resolution Services	2	N/A	\$259	1		\$259
Price Key: 1 - HPE, 2 - Microsoft, 3 - Hewlett Packard Inc.   Total Discounts   \$88,112   \$9     Audited by Doug Johnson of InfoSizing (www.sizing.com)   Grand Total   \$1,044,108.00   \$1,9     All discounts are based on US list prices and for similar quantities and configurations. A 35% discount was based on the overall specific components pricing from vendor 1 in this single quotation. Discounts for similarly sized configurations will be similar to those quoted here, but may vary based on the configuration.   3 year cost of ownership USD:   \$1,046,00     Sales contact: HPE WW Headquarters, 3000 Hanover St., Palo Alto, CA 94304-1185 (855)472-5233 / (800)786-7967 / (888)269-4073 (US)   \$0.5	RHEL Svr 2 Sckt/2 Gst 3yr 24x7 E-LTU	1	G3J30AAE	\$3,702	1	\$3,702	
Total Discounts\$88,112\$9Price Key: 1 - HPE, 2 - Microsoft, 3 - Hewlett Packard Inc. Audited by Doug Johnson of InfoSizing (www.sizing.com)Grand Total\$1,044,108.00\$1,9All discounts are based on US list prices and for similar quantities and configurations. A 35% discount was based on the overall specific components pricing from vendor 1 in this single quotation. Discounts for similarly sized configurations will be similar to those quoted here, but may vary based on the components in the configuration.3 year cost of ownership USD: QphH @ 10,000GB\$1,046,00Sales contact: HPE WW Headquarters, 3000 Hanover St., Palo Alto, CA 94304-1185 (855)472-5233 / (800)786-7967 / (888)269-4073 (US)\$0				Subto	tal	\$883,574	\$259
Price Key: 1 - HPE, 2 - Microsoft, 3 - Hewlett Packard Inc.   Grand Total   \$1,044,108.00   \$1,9     Audited by Doug Johnson of InfoSizing (www.sizing.com)   All discounts are based on US list prices and for similar quantities and configurations. A 35% discount was based on the overall specific components pricing from vendor 1 in this single quotation. Discounts for similarly sized configurations will be similar to those quoted here, but may vary based on the components in the configuration.   3 year cost of ownership USD:   \$1,046,00     Sales contact: HPE WW Headquarters, 3000 Hanover St., Palo Alto, CA 94304-1185   (855)472-5233 / (800)786-7967 / (888)269-4073 (US)   \$0.5			Total Extended	l Price		\$1,132,220	\$2,907
Audited by Doug Johnson of InfoSizing (www.sizing.com)Grand Total\$1,044,108.00\$1,9All discounts are based on US list prices and for similar quantities and configurations. A 35% discount was based on the overall specific components pricing from vendor 1 in this single quotation. Discounts for similarly sized configurations will be similar to those quoted here, but may vary based on the components in the configuration.3 year cost of ownership USD: QphH @ 10,000GB :\$1,046,00Sales contact: HPE WW Headquarters, 3000 Hanover St., Palo Alto, CA 94304-1185(855)472-5233 / (800)786-7967 / (888)269-4073 (US)\$0.5			Total Discount	S		\$88,112	\$926
All discounts are based on US list prices and for similar quantities and configurations. A 35% discount was based on the overall specific components pricing from vendor 1 in this single quotation. Discounts for similarly sized configurations will be similar to those quoted here, but may vary based on the components in the configuration.3 year cost of ownership USD:\$1,046,02QphH @ 10,000GB :1,883,497\$USD/QphH @ 10,000GB :1,883,497\$USD/QphH @ 10,000GB :\$0,22\$USD/QphH @ 10,000GB :\$0			Grand Total		9	\$1,044,108.00	\$1,981
pricing from vendor 1 in this single quotation. Discounts for similarly sized configurations will be similar to those quoted here, but may vary based on the components in the configuration.QphH @ 10,000GB :1,883,497Sales contact: HPE WW Headquarters, 3000 Hanover St., Palo Alto, CA 94304-1185\$ USD/QphH @ 10,000GB :\$ 0.4	All discounts are based on US list prices and for similar quantities and		3 year cost of o	wnership US	SD:	\$	1,046,089
configurations will be similar to those quoted here, but may vary based on the components in the configuration.\$ USD/QphH @ 10,000GB\$0.4Sales contact: HPE WW Headquarters, 3000 Hanover St., Palo Alto, CA 94304-1185(855)472-5233 / (800)786-7967 / (888)269-4073 (US)			QphH	[ @ 10,000G	<b>B</b> :	1	,883,497.4
Sales contact: HPE WW Headquarters, 3000 Hanover St., Palo Alto, CA 94304-1185 (855)472-5233 / (800)786-7967 / (888)269-4073 (US)	configurations will be similar to those quoted here, but may vary based on						\$0.56
		94304-11			57 / (889	8)269-4073 (US)	70.20
Microsoft Corporation, One Microsoft way, Keuniond, WA 20032-0329 (423) 862 8080			· /	. ,		(00)	
Prices used in TPC benchmarks reflect the actual prices a customer would pay for a one-time purchase of the stated components. Individually negotiated	· · · ·						

_				
Hewlett Packard	HPE ProLiant D	L385	TPC-H Rev. 2.18.0 TPC Pricing Rev. 2.6.0	
Enterprise	Gen10 Plus V	/2	Report Date:	
•			March 15, 2021	
	Numerical Quar	ntities		
Measurement Results				
Database Scale Factor		10,000		
Total Data Storage / Database S	ize	2.58		
Percentage Memory / Database	Size	41%		
Start of Database Load		07-02-2021 09:48:07		
End of Database Load		08-02-2021 10:11:55		
Database Load Time		01d 00h 2m	11s	
Query Streams for Throughput	Гest	9		
TPC-H Power		2,194,252.9		
TPC-H Throughput		1,616,751.8		
TPC-H Composite Query-per-H		1,883,497.4		
Total System Price over 3 Years		\$1,046,089		
TPC-H Price/Performance Metr	ic (\$ USD / QphH@10,000GB)	\$0.56		

#### **Measurement Interval**

Measurement Interval in Throughput Test

**Duration of Stream Execution** 

4,408.8 seconds

2.6.0

	Seed	Query Start Time	Total Time	<b>RF1 Start Time</b>	RF2 Start Time
Power Run	Seeu	Query End Time	(hh:mm:ss)	RF1 End Time	RF2 End Time
Power Kull	208101155	2021-02-08 11:43:53	00:09:10	2021-02-08 11:42:53	2021-02-08 11:53:03
	208101133	2021-02-08 11:53:03	00.09.10	2021-02-08 11:43:53	2021-02-08 11:55:41
Throughput	Seed	Query Start Time	<b>Total Time</b>	<b>RF1 Start Time</b>	RF2 Start Time
Stream	Seeu	<b>Query End Time</b>	(hh:mm:ss)	<b>RF1 End Time</b>	<b>RF2 End Time</b>
1	208101156	2021-02-08 11:55:41	01:09:41	2021-02-08 11:55:41	2021-02-08 11:57:26
1	208101130	2021-02-08 13:05:22	01.09.41	2021-02-08 11:57:26	2021-02-08 12:03:28
2	208101157	2021-02-08 11:55:41	01:05:04	2021-02-08 12:03:29	2021-02-08 12:05:36
2	200101137	2021-02-08 13:00:45	01.03.04	2021-02-08 12:05:36	2021-02-08 12:12:18
3	208101158	2021-02-08 11:55:41	01:13:29	2021-02-08 12:12:18	2021-02-08 12:13:52
3		2021-02-08 13:09:10	01.13.29	2021-02-08 12:13:52	2021-02-08 12:19:35
4	208101159	2021-02-08 11:55:41	01:08:46	2021-02-08 12:19:36	2021-02-08 12:21:18
4	208101139	2021-02-08 13:04:27	01.08.40	2021-02-08 12:21:18	2021-02-08 12:27:44
5	208101160	2021-02-08 11:55:41	01:12:09	2021-02-08 12:27:44	2021-02-08 12:29:40
5	208101100	2021-02-08 13:07:50	01.12.09	2021-02-08 12:29:40	2021-02-08 12:35:05
6	208101161	2021-02-08 11:55:41	01:13:29	2021-02-08 12:35:06	2021-02-08 12:36:35
0	200101101	2021-02-08 13:09:10	01.13.29	2021-02-08 12:36:35	2021-02-08 12:42:10
7	208101162	2021-02-08 11:55:41	01:13:06	2021-02-08 12:42:10	2021-02-08 12:43:48
/	200101102	2021-02-08 13:08:47	01.13.00	2021-02-08 12:43:48	2021-02-08 12:49:06
8	208101163	2021-02-08 11:55:41	01:11:46	2021-02-08 12:49:07	2021-02-08 12:50:44
0	208101163	2021-02-08 13:07:27	01.11.40	2021-02-08 12:50:44	2021-02-08 12:57:11
9	208101164	2021-02-08 11:55:41	01:04:44	2021-02-08 12:57:11	2021-02-08 12:59:44
7	208101164	2021-02-08 13:00:25	01:04:44	2021-02-08 12:59:44	2021-02-08 13:05:06

Hewlett Packard Enterprise

## HPE ProLiant DL385 Gen10 Plus V2

TPC-H Rev. 2.18.0 TPC Pricing Rev. 2.6.0 Report Date: March 15, 2021

#### **TPC-H** Timing Intervals (in seconds):

Query	Stream 0	Stream 1	Stream 2	Stream 3	Stream 4	Stream 5	Stream 6	Stream 7	Stream 8	Stream 9	Min Qi	Max Qi	Avg. Qi
Q1	7.66	106.02	111.67	275.43	214.60	208.13	81.76	272.28	562.84	98.89	7.66	193.93	562.84
Q2	4.06	26.43	47.70	25.10	114.35	42.55	27.96	45.60	25.30	75.82	4.06	43.49	114.35
Q3	39.43	268.28	137.63	102.66	71.37	295.73	559.43	93.61	230.21	49.43	39.43	184.78	559.43
Q4	27.57	140.15	62.87	372.15	219.81	225.88	125.72	382.01	203.16	235.72	27.57	199.50	382.01
Q5	26.63	251.60	172.21	136.24	185.83	280.00	90.81	225.38	137.11	175.14	26.63	168.10	280.00
Q6	0.92	30.88	30.55	66.81	54.23	34.19	31.29	56.48	50.16	37.49	0.92	39.30	66.81
Q7	12.58	145.24	29.00	229.71	119.16	202.08	387.42	121.53	45.91	159.95	12.58	145.26	387.42
Q8	20.44	278.61	299.89	190.19	122.97	398.62	160.81	245.99	273.10	191.94	20.44	218.26	398.62
Q9	61.67	291.33	286.73	312.75	202.19	128.50	363.68	251.96	333.93	292.34	61.67	252.51	363.68
Q10	13.22	184.01	174.12	224.22	170.06	74.57	224.38	327.80	189.37	107.25	13.22	168.90	327.80
Q11	63.39	116.32	110.91	87.84	106.20	144.43	144.93	145.66	92.69	138.72	63.39	115.11	145.66
Q12	8.41	263.56	64.48	110.24	435.74	387.62	246.37	212.25	350.29	406.42	8.41	248.54	435.74
Q13	62.29	259.91	159.57	98.89	229.68	166.01	114.30	165.48	134.66	435.46	62.29	182.63	435.46
Q14	3.47	65.73	17.50	30.35	18.14	28.07	73.43	13.33	8.06	34.16	3.47	29.22	73.43
Q15	5.22	26.50	9.39	18.75	18.88	30.44	23.65	30.58	36.82	26.71	5.22	22.69	36.82
Q16	11.16	144.49	384.84	30.33	164.84	44.35	168.01	22.61	95.28	162.09	11.16	122.80	384.84
Q17	8.42	82.54	154.43	153.65	200.11	110.39	361.27	151.18	143.91	162.20	8.42	152.81	361.27
Q18	69.26	617.81	522.34	877.91	419.72	586.93	535.86	705.64	516.80	342.90	69.26	519.52	877.91
Q19	3.03	217.92	287.95	236.61	193.54	224.30	200.36	251.52	205.81	210.83	3.03	203.19	287.95
Q20	10.05	110.42	76.37	114.24	78.95	101.30	97.02	88.19	70.93	83.84	10.05	83.13	114.24
Q21	81.40	521.89	580.98	670.84	512.31	547.43	342.66	370.62	533.05	313.73	81.40	447.49	670.84
Q22	9.16	30.88	182.00	43.85	272.64	67.07	47.32	205.08	65.60	142.15	9.16	106.58	272.64
RF1	59.26	104.80	127.80	93.17	102.56	116.14	89.65	97.64	96.94	152.41	59.26	104.04	152.41
RF2	158.18	361.84	401.94	343.72	385.64	325.02	334.85	318.42	387.00	322.10	158.18	333.87	401.94

Abstract	
Overview	
Standard and Executive Summary Statements	
Auditor	iii
0 General Items	. 1
0.1 Test Sponsor	. 1
0.2 Parameter Settings	. 1
0.3 Configuration Items	. 1
1.0 Clause 1: Logical Database Design	. 3
1.1 Table Definitions	. 3
1.2 Physical Organization of Database	. 3
1.3 Horizontal Partitioning	. 3
1.4 Replication	3
2.0 Clause 2: Queries and Refresh Functions - Related Items	4
2.1 Query Language	
2.2 Random Number Generation	4
2.3 Substitution Parameters Generation	. 4
2.4 Query Text and Output Data from Database	4
2.5 Query Substitution Parameters and Seeds Used	
2.6 Isolation Level	
2.7 Refresh Functions	. 4
3.0 Clause 3: Database System Properties	. 5
3.1 Atomicity Requirements	
3.1.1 Atomicity of the Completed Transactions	
3.1.2 Atomicity of Aborted Transactions	
3.2 Consistency Requirements	
3.3 Isolation Requirements	
3.4 Durability Requirements	
4.0 Clause 4: Scaling and Database Population	
4.1 Initial Cardinality of Tables	
4.2 Distribution of Tables and Logs Across Media	
4.3 Mapping of Database Partitions/Replications	
4.4 Implementation of RAID	
4.5 DBGEN Modifications	
4.6 Database Load time	
4.7 Data Storage Ratio	
4.8 Database Load Mechanism Details and Illustration	
4.9 Qualification Database Configuration	
4.10 Memory to Database Size Percentage	
5.0 Clause 5: Performance Metrics and Execution Rules Related Items	
5.1 Steps after the Load Test	
5.2 Steps in the Power Test	
5.3 Timing Intervals for Each Query and Refresh Function	
5.4 Number of Streams for The Throughput Test	
5.5 Start and End Date/Times for Each Query Stream	
5.6 Total Elapsed Time for the Measurement Interval	
5.7 Refresh Function Start Date/Time and Finish Date/Time	
5.8 Timing Intervals for Each Query and Each Refresh Function for Each Stream	
5.9 Performance Metrics	
5.10 The Performance Metric and Numerical Quantities from Both Runs	
HPE TPC-H FULL DISCLOSURE REPORT viii	-

5.11 System Activity Between Tests	6
5.12 Documentation to satisfy Clause 5.2.7	6
5.13 Query Validation Output	6
6.0 Clause 6: SUT and Driver Implementation Related Items	7
6.1 Driver	7
6.2 Implementation Specific Layer (ISL) 1'	7
6.3 Profile-Directed Optimization	
7.0 Clause 7: Pricing Related Items	8
7.1 Hardware and Software Used	8
7.2 Three-Year Cost of System Configuration	8
7.3 Availability Dates	8
8.0 Clause 8: Support Files Index Table	9
8.1 Supporting Files Index Table	9
9.0 Clause 9: Audit Related Items	0
9.1 Auditors' Report	0
Appendix A: Price Quotes	

## 0.1 Test Sponsor

A statement identifying the benchmark sponsor(s) and other participating companies must be provided.

This benchmark was sponsored by Hewlett Packard Enterprise. The benchmark was developed and engineered by Hewlett Packard Enterprise. Testing took place at HPE facilities in Houston, TX.

## **0.2 Parameter Settings**

Settings must be provided for all customer-tunable parameters and options which have been changed from the defaults found in actual products, including but not limited to:

- Database Tuning Options
- Optimizer/Query execution options
- Query processing tool/language configuration parameters
- Recovery/commit options
- Consistency/locking options
- Operating system and configuration parameters
- Configuration parameters and options for any other software component incorporated into the pricing structure
- Compiler optimization options

This requirement can be satisfied by providing a full list of all parameters and options, as long as all those which have been modified from their default values have been clearly identified and these parameters and options are only set once.

The supporting files archive contains a list of all database parameters and operating system parameters.

## 0.3 Configuration Items

Diagrams of both measured and priced configurations must be provided, accompanied by a description of the differences. This includes, but is not limited to:

- Number and type of processors
- Size of allocated memory, and any specific mapping/partitioning of memory unique to the test.
- Number and type of disk units (and controllers, if applicable).
- Number of channels or bus connections to disk units, including their protocol type.
- Number of LAN (e.g. Ethernet) Connections, including routers, workstations, terminals, etc., that were physically used in the test or are incorporated into the pricing structure.
- Type and the run-time execution location of software components (e.g., DBMS, query processing tools /languages, middle-ware components, software drivers, etc.).

#### The System Under Test (SUT), an HPE ProLiant DL385 Gen10 Plus V2, depicted in Fig. 0.1, consisted of :

#### HPE ProLiant DL385 Gen10 Plus V2

- 2 AMD<sup>®</sup> EPYC 7763 (2.45GHz/64-cores)
- 32 HPE 128 GB LDIMM (DDR4)

#### Storage adapters

1 E208i-p SR Gen10 8 Internal Lanes/No Cache 12G SAS PCIe Plug-in Controller

#### **Disk Drives**

240GB 6G Read Intensive SSD
14 1.6 TB Mixed Use NVMe
800GB SAS SSD

Note: This system is the same system used for both the measured and priced configurations.




Figure 0.1 Benchmark and priced configuration for HPE ProLiant DL385 Gen10 Plus V2

## **1.1 Table Definitions**

Listings must be provided for all table definition statements and all other statements used to set up the test and qualification databases.

The Supporting Files Archive contains the table definitions and the program used to load the database.

## **1.2 Physical Organization of Database**

The physical organization of tables and indices, within the test and qualification databases, must be disclosed. If the column ordering of any table is different from that specified in Clause 1.4, it must be noted.

No column reordering was used.

The Supporting Files Archive contains the DDL for the index definitions.

## **1.3 Horizontal Partitioning**

Horizontal partitioning of tables and rows in the test and qualification databases (see Clause 1.5.4) must be disclosed.

Horizontal partitioning is used on LINEITEM and ORDERS tables and the partitioning columns are L\_SHIPDATE and O\_ORDERDATE. The partition granularity is by week.

## **1.4 Replication**

Any replication of physical objects must be disclosed and must conform to the requirements of Clause 1.5.6.

No replication was used.

## 2.1 Query Language

The query language used to implement the queries must be identified. T-SQL was the query language used.

## 2.2 Random Number Generation

The method of verification for the random number generation must be described unless the supplied DBGEN and QGEN were used.

DBGEN version 2.18.0 and QGEN version 2.18.0 were used to generate all database populations.

## 2.3 Substitution Parameters Generation

The method used to generate values for substitution parameters must be disclosed. If QGEN is not used for this purpose, then the source code of any non-commercial tool used must be disclosed. If QGEN is used, the version number, release number, modification number and patch level of QGEN must be disclosed.

The TPC source based QGEN version 2.18.0 was used to generate the substitution parameters.

## 2.4 Query Text and Output Data from Database

The executable query text used for query validation must be disclosed along with the corresponding output data generated during the execution of the query text against the qualification database. If minor modifications (see Clause 2.2.3) have been applied to any functional query definitions or approved variants in order to obtain executable query text, these modifications must be disclosed and justified. The justification for a particular minor query modification can apply collectively to all queries for which it has been used. The output data for the power and throughput tests must be made available electronically upon request.

The Supporting Files Archive contains the query text and query output. The following modifications were used:

- The "dateadd" function is used to perform date arithmetic in Q1, Q4, Q5, Q6, Q10, Q12, Q14, Q15 and Q20.
- The "datepart" function is used to extract part of a date ("YY") in Q7, Q8 and Q9.
- o The "top" function is used to restrict the number of output rows in Q2, Q3, Q10, Q18 and Q21
- The "count\_big" function is used in place of "count" in Q1

## 2.5 Query Substitution Parameters and Seeds Used

All the query substitution parameters used during the performance test must be disclosed in tabular format, along with the seeds used to generate these parameters.

The Supporting Files Archive contains the seed and query substitution parameters used.

#### 2.6 Isolation Level

The isolation level used to run the queries must be disclosed. If the isolation level does not map closely to one of the isolation levels defined in Clause 3.4, additional descriptive detail must be provided.

The queries and transactions were run with isolation level Read Committed.

## **2.7 Refresh Functions**

The details of how the refresh functions were implemented must be disclosed

The Supporting Files Archive contains the source code for the refresh functions.

## **3.1 Atomicity Requirements**

The results of the ACID tests must be disclosed along with a description of how the ACID requirements were met. This includes disclosing the code written to implement the ACID Transaction and Query.

All ACID tests were conducted according to specification. The steps performed are outlined below.

## 3.1.1 Atomicity of the Completed Transactions

Perform the ACID Transaction for a randomly selected set of input data and verify that the appropriate rows have been changed in the ORDER, LINEITEM, and HISTORY tables.

The following steps were performed to verify the Atomicity of completed transactions:

- 1. The total price from the ORDER table and the extended price from the LINEITEM table were retrieved for a randomly selected order key.
- 2. The ACID Transaction was performed using the order key from step 1.
- 3. The ACID Transaction committed.
- 4. The total price from the ORDER table and the extended price from the LINEITEM table were retrieved for the same order key. It was verified that the appropriate rows had been changed.

## 3.1.2 Atomicity of Aborted Transactions

Perform the ACID transaction for a randomly selected set of input data, submitting a ROLLBACK of the transaction for the COMMIT of the transaction. Verify that the appropriate rows have not been changed in the ORDER, LINEITEM, and HISTORY tables.

The following steps were performed to verify the Atomicity of the aborted ACID transaction:

- 1. The total price from the ORDER table and the extended price from the LINEITEM table were retrieved for a randomly selected order key.
- 2. The ACID Transaction was performed using the order key from step 1. The transaction was stopped prior to the commit.
- 3. The ACID Transaction was ROLLED BACK. .
- 4. The total price from the ORDER table and the extended price from the LINEITEM table were retrieved for the same order key used in steps 1 and 2. It was verified that the appropriate rows had not been changed.

## **3.2 Consistency Requirements**

Consistency is the property of the application that requires any execution of transactions to take the database from one consistent state to another. A consistent state for the TPC-H database is defined to exist when:

O\_TOTALPRICE = SUM(trunc(trunc((L\_EXTENDEDPRICE - L\_DISCOUNT) \* (1 + L\_TAX)))

for each ORDER and LINEITEM defined by (O\_ORDERKEY = L\_ORDERKEY)

#### 3.2.1 Consistency Tests

Verify that ORDER and LINEITEM tables are initially consistent as defined in Clause 3.3.2.1, based upon a random sample of at least 10 distinct values of O\_ORDERKEY.

Consistency was tested as part of the durability tests.

## **3.3 Isolation Requirements**

Operations of concurrent transactions must yield results which are indistinguishable from the results which would be obtained by forcing each transaction to be serially executed to completion in some order.

#### 3.3.1 Isolation Test 1 - Read-Write Conflict with Commit

Demonstrate isolation for the read-write conflict of a read-write transaction and a read-only transaction when the read-write transaction is committed)

The following steps were performed to satisfy the test of isolation for a read-only and a read-write committed transaction:

- 1. An ACID Transaction was started for a randomly selected O\_KEY, L\_KEY and DELTA. The ACID Transaction was suspended prior to Commit.
- 2. An ACID query was started for the same O\_KEY used in step 1 and did not see any uncommitted changes made by the ACID Transaction.
- 3. The ACID Transaction was resumed and committed. The ACID query completed. It returned the data as committed by the ACID Transaction.

#### 3.3.2 Isolation Test 2 - Read-Write Conflict with Rollback

Demonstrate isolation for the read-write conflict of a read-write transaction and a read-only transaction when the read-write transaction is rolled back.

The following steps were performed to satisfy the test of isolation for read-only and a rolled back read-write transaction:

- 1. An ACID transaction T1 was started for a randomly selected O\_KEY, L\_KEY and DELTA. The ACID Transaction was suspended prior to Rollback.
- 2. An ACID query T2 was started for the same O\_KEY used in step 1. The ACID query did not see any uncommitted changes made by the ACID Transaction.
- 3. The ACID Transaction T1 was ROLLED BACK.
- 4. The ACID query T2 completed.

#### 3.3.3 Isolation Test 3 - Write-Write Conflict with Commit

Demonstrate isolation for the write-write conflict of two update transactions when the first transaction is committed.

The following steps were performed to verify isolation of two update transactions:

- 1. An ACID Transaction T1 was started for a randomly selected O\_KEY, L\_KEY and DELTA. The ACID transaction T1 was suspended prior to Commit.
- 2. Another ACID Transaction T2 was started using the same O\_KEY and L\_KEY and a randomly selected DELTA.
- 3. T2 waited.
- 4. The ACID transaction T1 was allowed to Commit and T2 completed.
- 5. It was verified that: T2.L\_EXTENDEDPRICE = T1.L\_EXTENDEDPRICE
- +(DELTA1\*(T1.L\_EXTENDEDPRICE/T1.L\_QUANTITY))

#### 3.3.4 Isolation Test 4 - Write-Write Conflict with Rollback

Demonstrate isolation for the write-write conflict of two update transactions when the first transaction is rolled back.

The following steps were performed to verify the isolation of two update transactions after the first one is rolled back:

- 1. An ACID Transaction T1 was started for a randomly selected O\_KEY, L\_KEY and DELTA. The ACID Transaction T1 was suspended prior to Rollback.
- 2. Another ACID Transaction T2 was started using the same O\_KEY and L\_KEY used in step 1 and a randomly selected DELTA.
- 3. T2 waited.
- 4. T1 was allowed to ROLLBACK and T2 completed.
- 5. It was verified that T2.L\_EXTENDEDPRICE = T1.L\_EXTENDEDPRICE.

#### 3.3.5 Isolation Test 5 – Concurrent Read and Write Transactions on Different Tables

Demonstrate the ability of read and write transactions affecting different database tables to make progress concurrently.

The following steps were performed:

- 1. An ACID Transaction T1 was started for a randomly selected O\_KEY, L\_KEY and DELTA. The ACID Transaction T1 was suspended prior to Commit.
- 2. Another ACID Transaction T2 was started using random values for PS\_PARTKEY and PS\_SUPPKEY.
- 3. T2 completed.
- 4. T1 completed and the appropriate rows in the ORDER, LINEITEM and HISTORY tables were changed.

#### 3.3.6 Isolation Test 6 – Update Transactions During Continuous Read-Only Query Stream

Demonstrate the continuous submission of arbitrary (read-only) queries against one or more tables of the database does not indefinitely delay update transactions affecting those tables from making progress.

The following steps were performed:

- 1. An ACID Transaction T1 was started, executing a modified Q1 against the qualification database.
- 2. Before T1 completed, an ACID Transaction T2 was started using randomly selected values of O\_KEY, L\_KEY and DELTA.
- 3. Third transaction T3 was started before T1 completed, which executes a modified Q1 against the qualification database.
- 4. T2 completed before T3 completed.
- 5. It was verified that the appropriate rows in the ORDER, LINEITEM and HISTORY tables were changed.

## 3.4 Durability Requirements

The tested system must guarantee durability: the ability to preserve the effects of committed transactions and insure database consistency after recovery from any one of the failures listed in Clause 3.5.2.

#### 3.4.1 Permanent Unrecoverable Failure of Any Durable Medium and Loss of System Power

Guarantee the database and committed updates are preserved across a permanent irrecoverable failure of any single durable medium containing TPC-H database tables or recovery log tables

Two tests were completed in this section.

1st test was the removal of a data disk

2<sup>nd</sup> test was the removal of a log disk followed by the power Loss test

Each of these tests were performed against the qualification database. The qualification database is identical to the test database in virtually every regard except size.

Data Disk Removal Test

1. We initiated the data disk removal.

2. Benchmark Client was still running and transaction count was within range, allowing for the immediate testing of data disk removal.

- 3. While the test was running, one of the data disks (Non RAID) was removed.
- 4. A checkpoint was issued to force a failure.
- 5. Database errorlog recorded the checkpoint.

6. The Ten streams of ACID transactions failed and recorded their number of committed transactions in success files.

- 7. The Database log was backed up and the Database was dropped.
- 8. The pulled disk was replaced with a new one.
- 9. The database was restored.
- 10. When database restore completed, issued a command to apply the backed up log file.

11. The counts in the history table and success files were compared and verified, and the consistency of the ORDERS and LINEITEM tables was verified.

Log Disk Removal Test.

- 1. The complete database was backed up.
- 2. Ten streams of ACID transactions were started. Each stream executed a minimum of 100 transactions.
- 3. While the test was running, one of the disks from the database/log R10 array was removed.
- 4. It was determined that the test kept on running. SQL Server did not error.

5. The pulled disk was replaced with a new disk. Log disk eventually completed it's RAID rebuild process without any issues.

System Crash test.

- 1. Following the Log Disk Removal, we initiated power loss test.
- 2. While the streams of ACID transactions were running the System was powered off by pulling power plugs.
- 3. When power was restored the system booted and the Database engine was restarted.
- 4. The database went through a recovery period.
- 5. Rolled forward, Rolled backward transactions captured by DB ERRORLOG file.
- 6. Reovery complete.
- 7. The counts in the history table and success files were compared and verified, and the consistency of the ORDERS and LINEITEM tables was verified.

#### 3.4.2 System Crash

Guarantee the database and committed updates are preserved across an instantaneous interruption (system crash/system hang) in processing which requires the system to reboot to recover. See section 3.4.1

#### 3.4.3 Memory Failure

Guarantee the database and committed updates are preserved across failure of all or part of memory (loss of contents).

See section 3.4.1

HP TPC-H FULL DISCLOSURE REPORT9Copyright © 2021 Hewlett Packard Enterprise. All rights reserved.

## 4.1 Initial Cardinality of Tables

The cardinality (i.e., the number of rows) of each table of the test database, as it existed at the completion of the database load (see clause 4.2.5) must be disclosed.

Table 4.1 lists the TPC-H Benchmark defined tables and the row count for each table as they existed upon completion of the build.

Table	# of Rows
Lineitem	59,999,994,267
Orders	15,000,000,000
Partsupp	8,000,000,000
Part	2,000,000,000
Customer	1,500,000,000
Supplier	100,000,000
Nation	25
Region	5

Table 4.1 Initial Number of Rows

## 4.2 Distribution of Tables and Logs Across Media

The distribution of tables and logs across all media must be explicitly described for the tested and priced systems.

Microsoft SQL Server was configured on an HPE ProLiant DL385 Gen10 Plus V2 with the following configuration:

NVMe Storage Configuration:								
Physical Device OS Device		Mount	Physical Size In GB	Available Size in TiB	Usage Comments			
Box 2 Bay 1	Not Static	/mnt/data/data1	1600	1.45				
Box 2 Bay 2	Not Static	/mnt/data/data3	1600	1.45				
Box 2 Bay 3	Not Static	/mnt/data/data5	1600	1.45				
Box 2 Bay 4	Not Static	/mnt/data/data7	1600	1.45				
Box 2 Bay 8	Not Static	/mnt/data/data9	1600	1.45	130 x data files			
Box 8 Bay 3	Not Static	/mnt/data/data2	1600	1.45	130 x tempdb files			
Box 8 Bay 4	Not Static	/mnt/data/data4	1600	1.45				
Box 8 Bay 5	Not Static	/mnt/data/data6	1600	1.45				
Box 8 Bay 6	Not Static	/mnt/data/data8	1600	1.45				
Box 8 Bay 7	Not Static	/mnt/data/data10	1600	1.45				
Box 2 Bay 7	Not Static	/mnt/backup/bkp1	1600	1.45				
Box 8 Bay 8 Not Static		/mnt/backup/bkp2	1600	1.45	Database Backup			
Box 8 Bay 2	Not Static	/mnt/backup/bkp3	1600	1.45	]			
Box 8 Bay 1	Not Static	/mnt/backup/bkp4	1600	1.45				

Traditional SAS/SATA Disk Configuration													
Controller	Device Location	Logical Drive	RAID Level	Mount Point	Spec Size(GB)	Available Size(GiB)							
	Port 1I Box 3 Bay 1	Logical			240	223.54							
	Port 1I Box 3 Bay 2	Drive 01 RAID1	OS Mounts	240	223.54								
E208i-p	Port 1I Box 3 Bay 3	Logical Drive 02	Logical			/manat/alasta/allalasa	/www.st/slata/sllala.co	800					
Gen10 array	Port 1I Box 3 Bay 4						Logical	/	/mnt/data/dblog	/mnt/data/dblog	/mm/data/dbiog	800	
Controller	Port 2I Box 3 Bay 5							Logical	Logical	Logical	Logical	Logical RAID10 1 x transaction log	1 x transaction log,
	Port 2I Box 3 Bay 6			1 x tempdb transaction log, 1 x DB root	800	2232.3							
	Port 2I Box 3 Bay 7				800								
	Port 2I Box 3 Bay 8				800								

## 4.3 Mapping of Database Partitions/Replications

The mapping of database partitions/replications must be explicitly described.

Horizontal partitioning is used on LINEITEM and ORDERS tables and the partitioning columns are L\_SHIPDATE and O\_ORDERDATE. The partition granularity is by week.

The database partitions are evenly distributed across 12 spindles.

## 4.4 Implementation of RAID

Implementations may use some form of RAID to ensure high availability. If used for data, auxiliary storage (e.g. indexes) or temporary space, the level of RAID used must be disclosed for each device.

RAID 0 was used for database file groups and TempDB. RAID 10 for the database recovery logs, DB root file and tempDB recovery logs. RAID10 for the Backup drives.

## **4.5 DBGEN Modifications**

The version number, release number, modification number, and patch level of DBGEN must be disclosed. Any modifications to the DBGEN (see Clause 4.2.1) source code must be disclosed. In the event that a program other than DBGEN was used to populate the database, it must be disclosed in its entirety.

DBGEN version 2.18.0 was used, no modifications were made.

## 4.6 Database Load time

The database load time for the test database (see clause 4.3) must be disclosed.

The database load time was 01d 0h 2m 11s

Load						
Load Start	2021-02-07 09:48:07					
Load End	2021-02-08 10:11:55					
Load Delay	00d 00h 21m 37s					
Load Time	01d 00h 02m 11s					

## 4.7 Data Storage Ratio

The data storage ratio must be disclosed. It is computed by dividing the total data storage of the priced configuration (expressed in GB) by the size chosen for the test database as defined in 4.1.3.1. The ratio must be reported to the nearest 1/100th, rounded up.

Disk Type	sk Type # of Disks		Total Size
1.6TB NVMe	14	1490.11 GiB	
800GB SAS SSD	6	745.06 GiB	25.17 TiB 25,779.01 GiB
240GB SATA SSD	2	223.52 GiB	

Size of test database: 10,000GiB

Data Storage Ratio: 2.58

## 4.8 Database Load Mechanism Details and Illustration

The details of the database load must be disclosed, including a block diagram illustrating the overall process. Disclosure of the load procedure includes all steps, scripts, input and configuration files required to completely reproduce the test and qualification databases.

Flat files for each of the tables were created using DBGEN. The tables were loaded as depicted in Figure 4.8. All steps, scripts and configuration files are included in the Supporting Files.

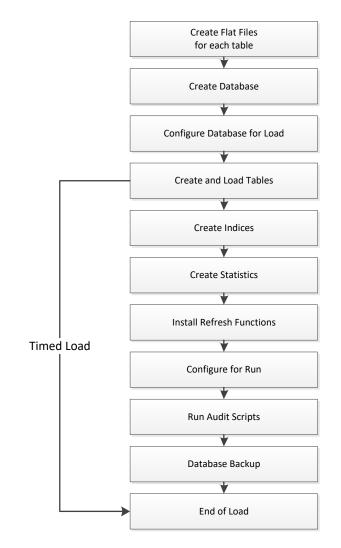


Figure 4.8: Block Diagram of Database Load Process

## 4.9 Qualification Database Configuration

The details of the database load must be disclosed, including a block diagram illustrating the overall process. Disclosure of the load procedure includes all steps, scripts, input and configuration files required to completely reproduce the test and qualification databases.

The qualification database used identical scripts to create and load the data with changes to adjust for the database scale factor.

## 4.10 Memory to Database Size Percentage

The memory to database size percentage, as defined in clause 8.3.6.10, must be disclosed.

The memory to database size percentage is 41%

Memory/Database Size				
Physical Mem GB Scale Factor Percentage				
4096	10,000	41%		

# 5.0 Clause 5: Performance Metrics and Execution Rules Related Items

## 5.1 Steps after the Load Test

Any system activity on the SUT that takes place between the conclusion of the load test and the beginning of the performance test must be fully disclosed including listings of scripts or command logs.

The queries were generated using QGen with the seed collected at the end of the load test. There was only a couple minutes between the load and the run. The system sat idle, without any interruption during this time frame.

## 5.2 Steps in the Power Test

The details of the steps followed to implement the power test (e.g., system boot, database restart, etc.) must be disclosed.

The following steps were used to implement the power test:

- 1. Execute RF1 from the update stream
- 2. Execute Power queries from the query stream
- 3. Execute RF2 from the update stream

## 5.3 Timing Intervals for Each Query and Refresh Function

The timing intervals (see Clause 5.3.6) for each query of the measured set and for both refresh functions must be reported for the power test.

The timing intervals for each query and both refresh functions are given in the Numerical Quantities Summary earlier in this document on page vii.

## 5.4 Number of Streams for The Throughput Test

The number of execution streams used for the throughput test must be disclosed.

9 query streams were used for the Throughput Test. Each stream running all 22 queries. 1 stream was used for RF.

## 5.5 Start and End Date/Times for Each Query Stream

The start time and finish time for each query execution stream must be reported for the throughput test.

The Numerical Quantities Summary on page vii contains the start and stop times for the query execution streams run on the system reported.

## 5.6 Total Elapsed Time for the Measurement Interval

The total elapsed time of the measurement interval(see Clause 5.3.5) must be reported for the throughput test.

The Numerical Quantities Summary on page vii contains the timing intervals for the throughput test run on the system reported.

## 5.7 Refresh Function Start Date/Time and Finish Date/Time

Start and finish time for each update function in the update stream must be reported for the throughput test.

The Numerical Quantities Summary on page vii contains the start and finish times for the refresh functions of each stream.

## 5.8 Timing Intervals for Each Query and Each Refresh Function for Each Stream

The timing intervals (see Clause 5.3.6) for each query of each stream and for each update function must be reported for the throughput test.

The timing intervals for each query and each update function are given in the Numerical Quantities Summary earlier in this document on page vii.

## **5.9 Performance Metrics**

The computed performance metrics, related numerical quantities and the price performance metric must be reported.

The Numerical Quantities Summary contains the performance metrics, related numerical quantities, and the price/performance metric for the system reported.

## 5.10 The Performance Metric and Numerical Quantities from Both Runs

The performance metric (QphH@Size) and the numerical quantities (TPC-H Power@Size and TPC-H Throughput@ Size) from both of the runs must be disclosed

Run ID	QppH@10,000G	QthH@10,000G	QphH@10,000G
Run 1	2,308,151.3	1,650,794.8	1,951,994.9
Run 2	2,194,252.9	1,616,751.8	1,883,497.4

## 5.11 System Activity Between Tests

Any activity on the SUT that takes place between the conclusion of Run1 and the beginning of Run2 must be disclosed.

There was only a couple minutes between Run1 and Run2. The Database log confirmed that no database activity took place during that time.

## 5.12 Documentation to satisfy Clause 5.2.7

All documentation necessary to satisfy Clause 5.2.7 must be made available upon request

The supporting files archive contains the documentation

## 5.13 Query Validation Output

The output of the Query Output Validation Test must reported in the supporting files archive

The supporting files archive contains the documentation

## 6.1 Driver

A detailed description of how the driver performs its functions must be supplied, including any related source code or scripts. This description should allow an independent reconstruction of the driver.

The TPC-H benchmark was implemented using a Microsoft tool called StepMaster. StepMaster is a general purpose test tool which can drive ODBC and shell commands. Within StepMaster, the user designs a workspace corresponding to the sequence of operations (or steps) to be executed. When the workspace is executed, StepMaster records information about the run into a database as well as a log file for later analysis.

StepMaster provides a mechanism for creating parallel streams of execution. This is used in the throughput tests to drive the query and refresh streams. Each step is timed using a millisecond resolution timer. A timestamp T1 is taken before beginning the operation and a timestamp T2 is taken after completing the operation. These times are recorded in a database as well as a log file for later analysis.

Two types of ODBC connections are supported. A dynamic connection is used to execute a single operation and is closed when the operation finishes. A static connection is held open until the run completes and may be used to execute more than one step. A connection (either static or dynamic) can only have one outstanding operation at any time.

In TPC-H, static connections are used for the query streams in the power and throughput tests. StepMaster reads an Access database to determine the sequence of steps to execute. These commands are represented as the Implementation Specific Layer. StepMaster records its execution history, including all timings, in the Access database. Additionally, StepMaster writes a textual log file of execution for each run.

The stream refresh functions were executed using multiple batch scripts. The initial script is invoked by StepMaster, subsequent scripts are called from within the scripts.

The source for StepMaster and the RF Scripts is disclosed in the supported file archive.

## 6.2 Implementation Specific Layer (ISL)

If an implementation-specific layer is used, then a detailed description of how it performs its functions must be supplied, including any related source code or scripts. This description should allow an independent reconstruction of the implementation-specific layer.

See Section 6.1 for details.

## 6.3 Profile-Directed Optimization

If profile-directed optimization as described in Clause 5.2.9 is used, such use must be disclosed.

Profile-directed optimization was not used.

## 7.1 Hardware and Software Used

A detailed list of hardware and software used in the priced system must be reported. Each item must have a vendor part number, description, and release/revision level, and indicate General Availability status or committed delivery date. If package pricing is used, contents of the package must be disclosed. Pricing source(s) and effective date(s) of price(s) must also be reported.

The pricing summary sheet is given on page v in the Executive Summary at the front of this report. The source for all prices is indicated.

Server and all storage components are available on the date specified in Clause 7.3.

The pricing and availability of the Microsoft software used is given in a quote from Microsoft, which is included in this report in Appendix A.

## 7.2 Three-Year Cost of System Configuration

The total 3-year price of the entire configuration must be reported, including: hardware, software, and maintenance charges. Separate component pricing is required.

The pricing summary sheet on page v in the front of this report contains all details.

## 7.3 Availability Dates

The committed delivery date for general availability (availability date) of products used in the priced calculations must be reported. When the priced system includes products with different availability dates, the single availability date reported on the first page of the executive summary must be the date by which all components are committed to being available. The full disclosure report must report availability dates individually for at least each of the categories for which a pricing subtotal must be provided (see Clause 7.3.1.4). All availability dates, whether for individual components or for the SUT as a whole, must be disclosed to a precision of 1 day, but the precise format is left to the test sponsor.

Category	Available
Server Hardware	April 19, 2021
Storage	April 19, 2021
Server Software	Now (date of publication)
SQL Server 2019	Now (date of publication)

## 8.1 Supporting Files Index Table

An index for all files included in the supporting files archive as required by Clauses 8.3.2 must be provided in the report.

Clause	Description	Archive File	Pathname	
	DB Creation/Load Scripts- QUAL	DB_creation_QualDB.zip	SupportingFiles/Clause1/DB_creation_QualDB	
Clause 1	DB Creation/Load Scripts – TEST	DB_creation_TestDB.zip	SupportingFiles/Clause1/DB_creation_TestDB	
	OS_DB_Settings	n/a	SupportingFiles/Clause1/OS_DB_Settings	
Clause 2	Query Validation Output	n/a	SupportingFiles/Clause2/QueryValidationOutput	
	Atomicity	Atomicity.zip	SupportingFiles/Clause3/Atomicity	
	Consistency	n/a	SupportingFiles/Clause3/Consistency	
Clause 3	Isolation	Isolation.zip	SupportingFiles/Clause3/Isolation	
	Durability	Data loss.zip, Log pull and power loss.zip	SupportingFiles/Clause3/Durability	
Clause 4	DB Load Scripts	DB_Load_Scripts.zip	SupportingFiles/Clause4/DB_Load_Scripts	
	Query Output Run 1	Run1.zip	SupportingFiles/Clause5/Run1	
Clause 5	Query Output Run 2	Run2.zip	SupportingFiles/Clause5/Run2	
	Queries	Queries.zip	SupportingFiles/Clause5/Queries	
Clause 6	Implementation Specific layer source code and Driver	StepMaster_FDR.zip	SupportingFiles/Clause6/ClientReadme.txt	
Clause 7	There are no files required to be included for Clause 7.	n/a	n/a	
Clause 8	There are no files required to be included for Clause 8.	n/a	n/a	

## 9.1 Auditors' Report

The auditor's agency name, address, phone number, and Attestation letter with a brief audit summary report indicating compliance must be included in the full disclosure report. A statement should be included specifying who to contact in order to obtain further information regarding the audit process.

This implementation of the TPC Benchmark<sup>™</sup> H was audited by Doug Johnson of InfoSizing, a certified TPC-H auditor. Further information regarding the audit process may be obtained from:

Doug Johnson InfoSizing (<u>www.sizing.com</u>) 63 Lourdes Dr Leominster, MA 01453 (978) 343-6562

TPC Benchmark<sup>™</sup> H Full Disclosure Report and other information can be downloaded from the Transaction Processing Performance Council web site at www.tpc.org.





Benchmark sponsor:

Ankit Chouksey Hewlett-Packard Enterprise 192 Mahadevapura, Whitefield Road Bangalore, India 560048

March 1, 2021

I verified the TPC Benchmark H (TPC-H<sup>™</sup> v2.18.0) performance of the following configuration:

Platform:	HPE ProLiant DL385 Gen10 Plus V2
Operating System:	Red Hat Enterprise Linux 8
Database Manager:	Microsoft SQL Server 2019 Enterprise Edition
Other Software:	n/a

The results were:

Performance Metric	1,883,497.4 QphH@10,000GB		
TPC-H Power	2,194,252.9		
TPC-H Throughput	1,616,751.8		
Database Load Time	1d Oh 2m 11s		
Server	HPE ProLian	t DL385 Gen10 Plus V2, with:	
Server CPUs		t DL385 Gen10 Plus V2, with: 7763 @2.45 GHz (64 cores, 128 threads)	
CPUs	2x AMD <sup>®</sup> EPYC		

6 800 GB

14 1.6 TB

In my opinion, these performance results were produced in compliance with the TPC requirements for the benchmark.

SAS SSD

NVMe

The following verification items were given special attention:

- The database records were defined with the proper layout and size
- The database population was generated using DBGen
- The database was properly scaled to 10,000GB and populated accordingly
- The compliance of the database auxiliary data structures was verified
- The database load time was correctly measured and reported

- The required ACID properties were verified and met
- The query input variables were generated by QGen
- The query text was produced using minor modifications and no query variant
- The execution of the queries against the SF1 database produced compliant answers
- A compliant implementation specific layer was used to drive the tests
- The throughput tests involved 9 query streams
- The ratio between the longest and the shortest query was such that no query timings were adjusted
- The execution times for queries and refresh functions were correctly measured and reported
- The repeatability of the measured results was verified
- The system pricing was verified for major components and maintenance
- The major pages from the FDR were verified for accuracy

Additional Audit Notes:

None.

Respectfully Yours,

Horg Jahnson

Doug Johnson, TPC Certified Auditor

## **Appendix A: Price Quotes**

Microsoft Corporation One Microsoft Way Redmond, WA 98052-6399 Tel 425 882 8080 Fax 425 936 7329 http://www.microsoft.com/

Microsoft

March 1, 2021

Ankit Chouksey Hewlett Packard Enterprise 192 Mahadevapura, Whitefield Road Bangalore, India 560048

Here is the information you requested regarding pricing for several Microsoft products to be used in conjunction with your TPC-H benchmark testing.

All pricing shown is in US Dollars (\$).

Description	Unit Price	Quantity	Price
Database Management System			
<b>SQL Server 2019 Enterprise Edition</b> 2 Core License Open Program – No Level - ERP	\$13,748.00	64	\$879,872.00
Support			
<b>Microsoft Problem Resolution Services</b> <i>Professional Support</i> (1 Incident).	\$259.00	1	\$259.00

All software components are currently orderable and available. A list of Microsoft's resellers can be found in the Microsoft Product Information Center at <a href="http://www.microsoft.com/products/info/render.aspx?view=22&type=how">http://www.microsoft.com/products/info/render.aspx?view=22&type=how</a>

Defect support is included in the purchase price. Additional support is available from Microsoft PSS on an incident by incident basis at \$259 call.

This quote is valid for the next 120 days.

Reference ID: TPCH\_swmlsrgp5481678\_2019