Enterprise Networking:

The Foundation for Digitisation











01100 10110 11110

# Cisco Catalog Volume 3:

Europe, Middle East, Africa and Russia



# **Cisco Digital Network Architecture**

# The Next Era of Networking Has Arrived

Digitization is fueled by major technology trends: mobility, the Internet of Things, cloud computing, and analytics1. Businesses seeking to digitize need to evolve to a network with real-time insights and personalized experiences, automation and assurance, and security and compliance.

# What Is Cisco Digital Network Architecture?

Cisco® Digital Network Architecture (DNA) provides an open, software-driven platform that integrates critical innovations in networking software, such as virtualization, automation, analytics, and cloud, into one architecture. It gives you a roadmap to digitization and helps enable business and IT to innovate faster, reduce costs, and lower risk with services that are easy to consume.

# Network Requirements for the Digital Organization



### **Insights and Experiences**

New Business Models | Faster Innovation



### **Automation and Assurance**

Speed, Simplicity, Visibility | Reduced Cost and Complexity



### **Security and Compliance**

Real-Time and Dynamic Threat Defense | Lower Risk

# Cisco Digital Network Architecture



**Greater Business Agility** 

**85%** faster network services provisioning<sup>1</sup>



**Lower Costsy** 

**79%** reduction in network installation costs<sup>2</sup>



**Investment Protection** 

2x software value than with individual components with license portability<sup>3</sup>



Reduced Risk

**100X** faster threat detection<sup>4</sup>



Resource Optimization

**80%** more energy savings and reduced maintenance costs<sup>5</sup>

<sup>&</sup>lt;sup>1</sup>Based on Cisco APIC-EM with IWAN-Estimate based on workflow changing from 900 CLI lines to 10 GUI clicks.

<sup>&</sup>lt;sup>2</sup>Cisco APIC-EM with PnP-Based on average installation cost for customer deployments.

<sup>&</sup>lt;sup>3</sup>Cisco ONE Software Buying Model for Access and WAN.

<sup>&</sup>lt;sup>4</sup>Cisco 2016 Annual Security Report.

<sup>&</sup>lt;sup>5</sup>Cisco Energy Management Solution with Philips LED Systems

# Cisco Digital Network Architecture Network-Enabled Applications



# Cloud Service Management

Open APIs | Developers Environment









Open and Programmable | Standards-Based





Cloud Enabled | Software Delivered

# Cisco DNA Guiding Principles:

- Cloud managed to unify policy orchestration across the network
- Designed for automation to make networks and services easy to deploy, manage, and maintain
- Pervasive analytics to provide insights into network operations, IT infrastructure, and the business
- Virtualization to run services anywhere, independent of the underlying platform: physical, virtual, on premises, or in the cloud
- Open, extensible, and programmable at every layer, integrating Cisco and third-party technology, open APIs, and a developer platform

## Cisco Enterprise Network Functions Virtualization (NFV): Decouples hardware from software and provides flexible deployment options, including a customized Cisco platform, or Cisco UCS E-Series and C-Series Servers



### **Analytics**

 Cisco Connected Mobile Experiences (CMX) Cloud: Provides you with valuable insights and allows personalized engagement using location and presence information



### Security

These innovations enable you to use your network as a powerful security sensor and enforcer:

- Cisco StealthWatch®: Provides network visibility and security analytics to rapidly detect and contain threats
- Cisco TrustSec® and Cisco Identity Services Engine (ISE): Use software defined segmentation to control network access, enforce security policies, and help meet compliance requirements

## Cisco DNA Innovations:



### **Automation**

Cisco Application Policy Infrastructure Controller Enterprise Module (APIC-EM): Serves as the Cisco DNA controller and supports a range of automation services

- Cisco Plug and Play: Reduces deployment time from four weeks to days and decreases day-zero deployment costs by up to 79 percent compared to traditional methods
- Cisco Easy Quality of Service (EasyQoS): Enables the network to dynamically update network-wide QoS settings based on application policy
- Cisco Intelligent WAN (IWAN): Allows IT to deploy a fullservice branch office with just 10 clicks



### Virtualization

Evolved Cisco IOS® XE Software: Provides open, model-based APIs for third-party application development, software-defined management, application hosting, and edge computing

# **Next Steps**

For more information about Cisco Digital Network Architecture (DNA), visit cisco.com/go/dna.

Win Rewards Win Competitions

Cisco Game Plan

# Win with Cisco Game Plan Your new gamified learning experience!



- Snappy short videos
- Earn badges
- Track your progress against your colleagues
- Compete against other companies in your country
- Accelerate your sales knowledge
- Progress at your own pace
- Rewards and prizes as you play

So far we've given away tickets to the Rugby World Cup, \$\$\$\$ of travel vouchers and VIP hospitality packages to the 2016 Monaco Grand Prix. This time, become a Cyber Agent and complete the mission for a chance to win a top secret assignment - a trip to **Iceland**. You'll also have the chance to boost your spy kit with security gadgets including night vision cameras, GPS trackers and Apple Watches.

Cisco Game Plan combines social, business and video to give you all the tools to be successful in today's competitive environment.

Want the thrill of being the best? Cisco Game Plan will help you win - all the time!

So get ready, get set, GAME ON!



Cisco Catalog - EMEAR Vol.3

# Index

What's New	P06
------------	-----

Cisco ONE Software

The More Flexible, Cost-Effective Solution Makes Buying Your Infrastructure Software Faster and Easier

P08

Simplify Wi-Fi: Mobility Express Solution With Cisco Digital Network Architecture

P10

P12

Cisco Network as a Sensor and Enforcer Activate Your Cisco Network as a Power ful Security Sensor and Enforcer

Switches	
Cisco Catalyst 2960-CX Series	
Cisco Catalyst 3560-CX Series	
Cisco Catalyst 2960-Plus Series	
Cisco Catalyst 2960-X Series	
Cisco Catalyst 3650 Series	
Cisco Catalyst 3850 Series	
Cisco Catalyst 4500 E Series	
Cisco Catalyst 4500-X Series	
Cisco Catalyst 6300 Series	
Modules & Accessories	
Wireless	
Cisco Aironet Access Points	Dae
■ Indoor Access Points	P36
Outdoor Access Points	P38
Cisco Aironet Antennas and Accessories	P39
Cisco Wireless Controllers	P41
Mobility Services & Wireless Management	P43
Routers	
Cisco ISR 800 Series	P46
Cisco ISR 1900/2900/3900 Series	
Cisco ISR 4000 Series	
Modules & Accessories	P49
Cisco Wide Area Application Services (WAAS)	P52
Meraki	
Cisco Meraki	P54
Small Business	
Cisco Small Business Switches	P58
Cisco Small Business Wireless Access Points	P61
Cisco Small Business Routers	P61
Cisco Low-end Product Series Comparison	P62
Services	
Cisco Smart Net Total Care Service	P64

# What's New - Tools


# **Free Cloud-Based Tools**

## Cisco Cloud-Based Predictive RF Tool

The Cisco Cloud-Based Predictive RF Planner Tool will make an initial site estimate of the number and placement of Cisco wireless access points needed for your customer sites. You will be able to easily create a bill of materials without the expense and time required of a physical onsite survey.

### Features:

- Easy RF proposal generation
- Supports all Cisco Access points Aironet, Meraki
- Supported on all Browsers
- Simple drag & draw from RF legends provided
- Optimized for better access points covergage
- Several coverage models (Data, Voice, Location)
- User-friendly display (sliding ruler to see the exact edge of a given coverage value, extensible and contextual menus to oer options without clogging screen)



**Wireless Design Made Easy**Scalable. Intelligent. Cloud Ready.

www.cisco.com/web/partners/tools/rf-planner-tool.html

### Cisco Active Advisor

The Cisco Active Advisor is a cloud-based service that provides essential lifecycle information about your network inventory. Available standalone or in conjunction with other Cisco network management applications, Cisco Active Advisor can help you reduce the overall risk of your network by keeping up-to-date with the status of your products.

Cisco Active Advisor shows the following information, and is constantly expanding its functions:

- Warranty and service contract status
- Product advisories:
- Cisco Product Security Incident Response Team (PSIRT) and field notices
- End-of-life notifications:
   Hardware and software



Automatically create a network inventory and find:







Expired Warranty and Service Contracts

Security advisories

With Cisco Active Advisor you can:

Reduce Risk Improve Network Health



Save Money and Time



# What's New - Products

Enterprise networks today are required to be secure, reliable, and connectable seamlessly anywhere, anytime, for any user, and on any device. This catalog introduces the lineup of new products designed to deliver enterprise networks that help steer small- and medium-sized companies toward business success.



Please contact your authorized Cisco partner, authorized Cisco distributor or Cisco reseller for details on the release date.

# Meraki / Catalyst Switching

## **High Performance** 11ac Wave 2 Wireless

The Cisco Meraki MR42, MR52, and MR53 ushers in the next generation of WLAN to the Meraki access point family with support for IEEE's new 802.11ac Wave 2 and Multigigabit technology (MR53). This enhancement to the 'ac' standard brings support for Multi-User- Multiple Input Multiple Output, or MU-MIMO. MU-MIMO allows wireless networks to more efficiently service a large number of phones, tablets, and other mobile devices by allowing the access point to communicate with multiple devices concurrently, rather than consecutively. This increases total network performance and improves the end user experience, especially when large numbers of devices are connected.

### Cisco Meraki MR42/MR52/MR53 (->) P56



# The Road to Multigigabit and Affordable Fiber Aggregation Switching

The Increase in wireless speeds, with the introduction of 802.11ac wave 2, beyond 1 Gig requires the switches to support more than 1 Gig on the switch port. The new Cisco Meraki MS350-24x, available in 24 or 48x SFP interfaces; offer the support of the Multigigabit technology to match the high speed on the wireless access point. The new Cisco Meraki MS425-16/MS425-32, available in 16 or 32 x SFP+ interfaces offer Next Generation aggregation switching with 40Gb QSFP+ uplinks. The Cisco Meraki MS410-16/MS410-32, available with 16 or 32 x SFP interfaces, offer a more affordable way to provide Fiber aggregation to the campus. The Cisco MS410 features SFP+ uplink connectors, plus redundant, hot swappable power supplies and fans

### Cisco Meraki MS350-24x/MS410/MS425



## Simplify Mission Critical Networks

The Cisco Meraki MX65/MX65W are Meraki's first security appliances incorporating dedicated Power over Ethernet (PoE+) ports. Now it's possible to power two devices, up to 30 W each, without requiring a separate power injector.

The model is available with a wireless option, providing IEEE 802.11ac WiFi with improved coverage thanks to a new wireless chipset and antenna design. There are also 8 dedicated 1 GE LAN ports and 2 WAN interfaces, perfect for customers looking to build dual-active VPNs with our Intelligent WAN technology.

### Cisco Meraki MX65/MX65W (→) P57



# **NEW!! Cisco Catalyst 6800** Series Supervisor Engine 6T



### **Future-Proof Your Foundation for Digital Business**

The future of business is digital, and the resulting exponential growth in network traffic requires enhanced backbone switching capacity, superior performance, and higher scalability. The Cisco Catalyst 6800 Supervisor Engine 6T gives you just that.

Use it to build, manage, secure, and scale your enterprise backbone capacity to 6 terabits per second (Tbps) while unlocking the full performance of the 6807-XL chassis with 440 Gbps per slot. It is also compatible with the next-generation 10/40/100-Gbps line cards. The high-performance dual-core CPU allows you to manage 2000 Instant Access host ports.

### **Maximize Investment Protection**

Using the Cisco Catalyst 6800 Supervisor Engine 6T means strong investment protection for customer deployments. It's compatible with the 6807-XL chassis, 6500-E chassis, and existing line cards. It also offers full feature parity and code maturity with the Supervisor Engine 2T from day one.

#### **Benefits**

- Unlock 440 Gbps per slot on the Cisco Catalyst 6807-XL chassis
- Future-proof your network through interoperability with next-generation 10/40/100- Gbps line cards
- Establish investment protection through compatibility with Cisco Catalyst 6500-E chassis and existing line cards

## NEW!! Cisco Catalyst 4500E Supervisor Engine 8L-E



The Cisco Catalyst 4500E Supervisor Engine 8L-E provides 48 Gbps per slot with best in class features such as Flexible NetFlow (FNF), integrated Wireshark, TrustSec and MACSec security, and APIC-EM orchestration leading to reduced total cost of ownership (TCO) and industry-leading investment protection. These capabilities, along with four SFP/SFP+ uplinks and up to 240 Gigabit Ethernet Power over Ethernet (PoE), PoE Plus (PoEP), and Cisco Universal PoE (UPoE) ports, make this supervisor engine the leading Cisco Access low-scale supervisor engine in the Cisco Catalyst Family.

The Supervisor Engine 8L-E is also built with priceperformance aggregation deployments in mind, helping to enable denser Gigabit Ethernet and 10 Gigabit Ethernet fiber deployments with enterprise-class aggregation functions.

## **NEW!! Cisco Catalyst** 3650 Mini Switches



The Cisco Catalyst 3650 Series adds new mini switches to the existing 3650 family of switches. These switches are less than 12" deep and quieter than the existing 3650 switches, making them perfect to deploy in tight wiring cabinets, racks, or user spaces where depth of the switch is a concern. You can avoid replacing the cabinets or mounting the switch at an angle and as a result reduce downtime to the network.

These switches enable the same uniform wired-wireless policy enforcement, application visibility, flexibility, application optimization, and superior resiliency as the existing 3650 switches. They come in 24- and 48-port 10M/100M/1000M switch SKUs (WS-C3650-24PDM and WS-C3650-48FQM) and support all the same features as the existing 3650 switches except that they come with fixed fans, fixed power supplies, and support for external RPS2300 for redundancy.

# The More Flexible, Cost-Effective Solution Makes Buying Your Infrastructure Software Faster and Easier

What if buying complete IT solutions across your data center, WAN, and access domains were as simple as a single purchase? With Cisco ONE Software, we are making it easier for you to extract the value in your network infrastructure.

# Making Software Buying Simple

Cisco ONE Software is a valuable and flexible way to buy software for your data center, WAN, and access domains. At each stage in the product lifecycle, Cisco ONE Software helps make buying, managing, and upgrading your network and infrastructure software easier.

Cisco ONE Software is organized by domains (Data Center, WAN, and Access) and feature sets (Foundation, Advanced Applications, and Advanced Security). Cisco ONE for Access offers a comprehensive

feature set for wired and wireless access. Cisco ONE for WAN provides complete functionality for the branch and network edge.

Cisco ONE for Data Center provides functionality for physical and virtualized data centers, across network and compute resources, and provides secure, scalable support for private and hybrid clouds. Finally, Cisco ONE Advanced Security provides a robust set of threat defense capabilities and central policy management.

### Cisco ONE for Access

Cisco ONE for Access is a simple and economical solution for deploying branch and campus switches and wireless access points. It offers an uncompromised user experience in a highly secure and feature-rich access infrastructure.

### Cisco ONE Foundation for Switching provides a solution to:

- Manage a large switching infrastructure more efficiently.
- Help reduce expenses by simplifying network deployment and management.
- Centralize network access policies across wired and wireless networks.
- Manage wired, wireless, and VPN users and devices easily.
- Help improve the energy efficiency of your connected devices.

### Cisco ONE Campus Fabrica

- Delivers a better user experience in complex switching environments.
- Helps you scale your network for business expansion and increases resiliency for your mission-critical applications.

# **Cisco ONE Foundation for Wireless** offers connectivity and management solutions to:

- Build business-class Wi-Fi networks.
- Create trusted wireless LAN (WLAN) access points.
- Manage mobile devices across the network more efficiently.
- Deliver location-based services for your users.
- Provide highly secure access for guest and employee access.

### Cisco ONE Advanced Mobility Services:

 Help you create personalized mobile experiences for your users and start unlocking the potential of your business with wireless security and advance mobile location and analytics.

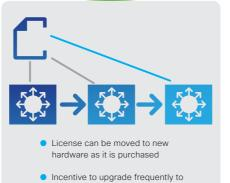
	Cisco ONE	for Access	Cisco ONE for WAN	Cisco ONE for Data Center			
Advanced Security	Threat Defend		Threat Defence for WAN ASA, FS	Threat Defence for ASA 5585			
Advanced Applications	Campus Fabric	Advanced Mobility Services	WAN Collaboration	Data Center Fabric	Enterprise Cloud Suite		
Foundation	Foundation for Switching	Foundation for Wireless	Foundation for WAN	Foundation for Data Center Networking	Foundation for Compute		
Infrastructure and Base OS	Switching Catalyst 2K, 3K,4K, 6K	Wireless AP, WLC	<b>WAN</b> ISR, ASR	<b>Networking</b> Nexus 5K, 6K, 7K	Compute X86, UCS		

■ Cisco ONE Software: Buy All Applications/Licenses as a Suite

# Software Suites Offered as a Solution



# Licensing Portability Access to Ongoing Innovation



# Perpetual, Subscription & ELA Options



- License can be purchased to be used forever
- License subscription can be purchased for a finite time
- Enterprise License Agreements allow customer to purchase all licenses for multiple devices in one package and distribute over time

## Cisco ONE for WAN

on what they need

Cisco ONE for WAN provides rich capabilities for branch offices and the network edge. If you want to implement new branch-office initiatives and secure IP WAN connections, this is the right solution.

optimize performance

**Cisco ONE Foundation for WAN** connects and better secures your branch offices while keeping WAN bandwidth costs under control and gives you solutions to:

- Improve application performance.
- Deploy hybrid WANs with high reliability.
- Automate deployment with centralized policies and distributed enforcement.
- Strengthen network security.
- Manage the energy use of connected devices more easily.

**Cisco ONE WAN Collaboration** integrates voice and video across your branches to increase productivity and helps remote branch facilities to:

- Extend rich-media capabilities to branches with more secure video.
- Improve branch and cloud telephony reliability.
- Simplify transition to IP collaboration at your own pace and budget.
- Migrate easily from time-division multiplexing (TDM) to Session Initiation Protocol (SIP) trunking.
- Manage collaboration sessions centrally.

### Cisco ONE for Data Center

Cisco ONE for Data Center can help you build a scalable, resilient, and efficient data center. You can move workloads and resources between different cloud models, quickly, more securely, and in compliance with your policies. You can also reduce costs and increase IT agility with highly secure private, public, and hybrid clouds for your physical and virtual environments.

### Cisco ONE Foundation for Data Center Networking:

- mproves visibility and consistency across physical and virtual networks.
- Delivers global reach across your businesses and data centers.
- Delivers automation to simplify management of compute and virtual network environments.
- Adds performance and port density with greater fault tolerance.
- Increases operational efficiency with performance and power management.

### Cisco ONE Data Center Fabric:

 Helps you create a scalable, intelligent network by converging your LANs and SANs.

### Cisco ONE Foundation for Compute:

- Increases security in your virtual environments.
- Deploys foundational automation across compute and virtual infrastructure layers across private and hybrid environments.
- Uses programmable application containers for your converged data center.
- Monitors performance and energy of your compute and virtual network environments.
- Manages multiple UCS domains from a single management console.

### Cisco ONE Enterprise Cloud Suite:

 Delivers the tools for creating, monitoring, self-service ordering, and lifecycle management of your private cloud. It provides unified provisioning and management of both Cisco and multi-vendor hardware.

# FEATURE

# With Cisco Digital Network Architecture



# Automation and Agility

Easy, efficient and deployed in minutes! Advanced controller features to optimize network performance plus best practice settings configured 'out of the box'



# Lower Risk and Compliance

Network compliance Business continuance



# Insights & Analytics

Gain actionable insights to aid business decisions with AP management, application and client presence information



# Investment Protection

Simple and easy to expand as number or size of sites grows beyond 25 APs

### ■ Four 802.11ac Wave 2 Access Points

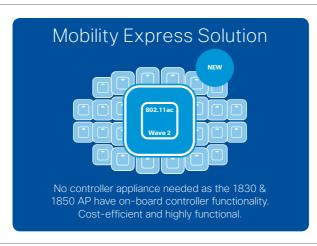
Features	Cisco Aironet 1830	Cisco Aironet 1850	Cisco Aironet 2800	Cisco Aironet 3800	
Number of Radios	3x3	4×4	4x4	4×4	
Spatial Streams	2	4	3	3	
Dual Radio	Yes	Yes	Yes	Yes	
Max Data Rate (5GHz)	870 Mbps	1.7 Gbps	5.2 Gbps	5.2 Gbps	
Max Data Rate (5GHz + 2.4GHz)	1.17 Gbps	2.22 Gbps	2.817 Gbps	2.817 Gbps	
AC channel width	80Mhz with dynamic bandwidth selection (DBS)	80Mhz with dynamic bandwidth selection (DBS)	160Mhz with dynamic bandwidth selection (DBS)	160Mhz with dynamic bandwidth selection (DBS)	
MU-MIMO - For 802.11ac Wave 2 Devices	2 Spatial Streams	3 Spatial Streams	3 Spatial Streams	3 Spatial Streams	
Gigabit Ethernet Ports (GbE)	1	2	2	1x Gbe & 1x mGig (1, 2.5, and 5Gbps)	
Universal Serial Bus (USB)	1	1	1	1	
Mobility Express Deployment Mode Support	Yes	Yes	Yes	Yes	
Centralized Deployment Mode Support	Yes	Yes	Yes	Yes	
FlexConnect Deployment Mode Support	Yes	Yes	Yes	Yes	
Converged Access Deployment Mode Support	Yes	Yes	Future	Future	
Spectrum Analysis	Future	Future	Yes, with CleanAir	Yes, with CleanAir	
Internal Antenna Models Available	Yes	Yes	Yes	Yes	
External Antenna Models Available	No	Yes	Yes	Yes	
US List Price (\$US)	695.00	995.00	1295-1395	1650-1750	



# Cisco Wireless App

Configure Wireless, View Key Performance Indicators & Analytics

Download from Google Play or the Apple App Store



## Must-see videos

### Why Wireless?

tinyurl.com/CiscoWhy WirelessPartner



### **Cisco Mobility Express**

tinyurl.com/Cisco MobilityExpress



Cisco 1830 Series AP tinyurl.com/CiscoAP1830



Cisco 1850 Series AP tinyurl.com/CiscoAP1850



# **Overview of Access Points**

Features	Cisco Aironet 1830	Cisco Aironet 1850	Cisco Aironet 2800	Cisco Aironet 3800	Aruba AP-325	Aruba AP-330	Ruckus R710
	802.11ac Wave2	802.11ac Wave2	802.11ac Wave2	802.11ac Wave2	802.11ac Wave2	802.11ac Wave2	802.11ac Wave2
SU-MIMO	3x3:2	4x4:4	4x4:3	4x4:3	4x4:4	4x4:4	4x4:4
MU-MIMO	3x3:2	4x4:3	4x4:3	4x4:3	4x4:3	4x4:2SS	4x4:3
AC channel width	80Mhz with dynamic bandwidth selection (DBS)	80Mhz with dynamic bandwidth selection (DBS)	160Mhz with dynamic bandwidth selection (DBS)	160Mhz with dynamic bandwidth selection (DBS)	80Mhz	80Mhz/160Mhz up to 2x2:2	80Mhz
Number of Radios	1x 2.4GHz / 1 x 5GHz	1x 2.4GHz / 1 x 5GHz	1 x XOR (FRA, 2.4 and 5GHz capable) / 1 x 5GHz	1 x XOR (FRA, 2.4 and 5GHz capable) / 1 x 5GHz	1x 2.4GHz / 1 x 5GHz	1x 2.4GHz / 1 x 5GHz	1x 2.4GHz / 1 x 5GHz
Speed	Up to 870 Mbps	Up to 1.733Gbps	Up to 5.2 Gbps	Up to 5.2 Gbps	Up to 1.733Gbps	Up to 1.733Gbps	Up to 1.733Gbps
Antenna	Internal	Internal/External	Internal/External	Internal/External	Internal/External	Internal/External	Internal
Ethernet Ports	1x 10/100/1000	2x 10/100/1000	2x 10/100/1000	1x 10/100/1000 + 1x mGig (1, 2.5, and 5Gbps)	2x 10/100/1000	1x 10/100/1000, SmartRate Up to 2.5Gbps	2x 10/100/1000
Spectrum Intelligence	Spectrum Analysis	Spectrum Analysis	HDX CleanAir 160	HDX CleanAir 160	Spectrum Analysis	Spectrum Analysis	Spectrum Analysis
Beam Forming	Transmit Beamforming	Transmit Beamforming	ClientLink 4.0	ClientLink 4.0	Transmit Beamforming	Transmit Beamforming	Transmit Beamforming
	Optimized Roaming/ CCX/ 802.11r	Optimized Roaming/ CCX/ 802.11r	Optimized Roaming/ CCX/ 802.11r	Optimized Roaming/ CCX/ 802.11r	ClientMatch	ClientMatch	-
Management	Onboard controller, FlexConnect, Converged & Central Managed	Onboard controller, FlexConnect, Converged & Central Managed	Onboard controller version 8.3 and higher, FlexConnect, Converged & Central Managed	Onboard controller version 8.3 and higher, FlexConnect, Converged & Central Managed	Aruba Instant / Controller	Aruba Instant / Controller	Aruba Instant / Controller
US List Price (\$US)	695.00	995.00	1295-1395	1650-1750	1395	1695	1295
Key differentiator	Lowest price     Wave 2 Access	Same AP as     competitor but	<ul> <li>x/or dual-radio</li> <li>Flexible Radio</li> </ul>	· x/or dual-radio Flexible Radio	** Denotes feature a	availability post-FCS	

### \* Flexible Radio Assignment





· Default operating mode

· Serving clients on both

2.4GHz and 5GHz





market







both radios serving

· Maximum over-the-air

data rate up to 5.2Gbps

clients on 5GHz





eXperience (HDX)features



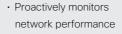












· Serving clients of 5GHz





- · Enhanced Location\*\*
- · Improves client location accuracy
- · Serving clients of 5GHz

# FEATURE Cisco Network as a Sensor and Enforcer

# Activate Your Cisco Network as a Powerful Security Sensor and Enforcer

Cybercrime is now a major global business, rendering traditional approaches to security inadequate.

Organizations need to add another layer of protection by using the network itself to detect anomalous behavior and enforce security policies. The Cisco 'Network as a Sensor' and 'Network as an Enforcer' solutions deliver deep visibility and pervasive control to mitigate threats before, during, and after an attack.

# The Enterprise Cybercrime Landscape

Global enterprise networks face an epidemic of cybercrime. Fully 100 percent of the business networks analyzed by Cisco threat research teams contained traffic going to websites that host malware, according to the Cisco 2014 Annual Security Report.

Cybercrime is a major global business composed of extremely profitable crime syndicates. Cybercriminals build malware directly targeting an organization's specific vulnerabilities, often discovered through extensive surveillance of the organization's networks and business practices. These threats can remain in the network for months gathering data about the company's network, devices, and users before launching attacks elsewhere in the organization's environment.

Further complicating matters, the number of potential points of infiltration into the organizations is expanding because of the growth in mobility, cloud, and the Internet of Things (IoT). The continuous growth of connected endpoints exponentially expands the attack surface for malware. An average organization uses as many as 40 separate security tools to defend against threats. However, it's nearly impossible to correlate data from so many disparate systems and uncover the source and trajectory of security threats.

Instead, your customers can leverage the network itself as a sensor and enforce to complement traditional security systems and better detect and mitigate threats in the earliest stages of attack.

## Cisco Network as a Sensor

With so many access attempts occurring beyond the traditional enterprise network perimeter, you now need security everywhere. Fortunately, your Cisco network already contains what you need to do the job. We call it the Cisco Network as a Sensor solution. By simply activating the embedded security capabilities in your Cisco network, you can transform your network into a full-blown security monitoring system that gives you broad and deep visibility into your network and everything that connects to it.

If you can't see network threats, how can you defend against them?

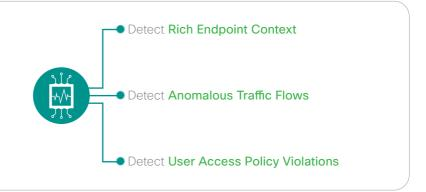
The Cisco Network as a Sensor solution addresses this issue head-on.

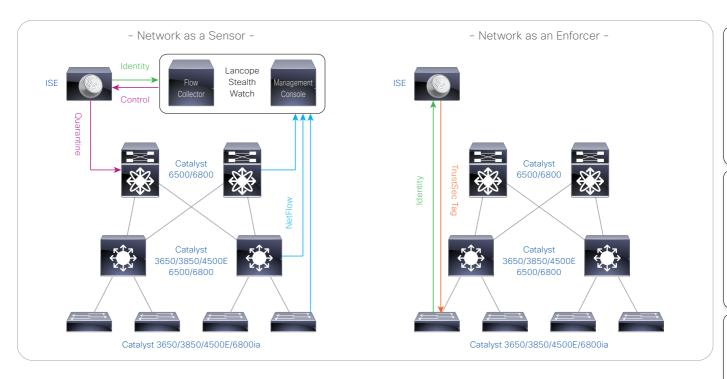
You get the global network visibility you need in the form of detailed security analytics generated by Cisco IOS Flexible NetFlow, contextual data from the Cisco Identity Services Engine (ISE), and real-time monitoring and alerts from partner technology, Lancope StealthWatch.

The solution determines the baseline profile for your network. From there it can then rapidly detect malicious activities – abnormal data movements, suspicious traffic, advanced threats – anywhere in your environment. You see how your traffic is flowing, which devices are accessing your network and what malicious activities might be taking place on your network.

# Network as a Sensor

Cisco IOS Flexible NetFlow
Cisco Identity Services Engine (ISE)
Lancope StealthWatch





### ■ Cisco Catalyst Switches Compatibility

	NetFlow	TrustSec
2960-CX (LAN Base)	Lite	-
3560-CX	Lite	SGT, SGACL
2960-X (LAN Base/IP Lite)	Lite	SXP
3650	Full Flexible	SGT, SGACL
3850	Full Flexible	SGT, SGACL
4500E (SUP8-E)	Full Flexible	SGT, SGACL
6500 (Sup2T / Sup6T)	Full Flexible	SGT, SGACL
6800 (SUP2T / SUP6T)	Full Flexible	SGT, SGACL

#### Cisco NetFlow

- Full Flexible Provides full scale NetFlow for all traffic without CPU impact
- Lite Provides sampled NetFlow, reducing total visibility

### Cisco TrustSec

- SGT Supports inline packet tagging
- SGACL Supports SGT-based access control
- $\bullet$  SXP Supports exchange of tag assignment with upstream SGT-capable device

## Cisco Network as an Enforcer

Each network connection, whether created by cloud services, mobility, the Internet of Things (IoT), or something else, represents a potential attack entry point. Your challenge is to balance the network access that users and devices need with risk mitigation.

The good news is that your Cisco network already contains the tools to do that. You just need to activate them to allow your network to serve as an enforcer of network security policy. For example, you can contain threats by using Cisco TrustSec and Cisco ISE to partition your network into smaller segments. Through a software-defined approach to network segmentation, you can then protect the segments using

specific group policies that determine user access based on user roles and their business needs and greatly reduce your "attack surface."

That means that even if hackers do make their way into your network, they can no longer move freely about and cause widespread damage.

With your Cisco network acting as a network security enforcer, you centrally apply your security policies networkwide. The right users and devices now enjoy the right access, and you contain the impact of an attack. Cisco ISE serves as the centralized policy engine that provides real-time access control decisions for Cisco switches, routers, and security devices.

# Network as an Enforcer

Cisco TrustSec - Software-Defined Segmentation Cisco Identity Services Engine (ISE)



# **Switches**



# L2 / L3 Switches

### **Line-up of Cisco Catalyst Switches** Cisco Catalyst Cisco Catalyst Cisco Catalyst 6800 Series 4500-X Series 6500 Series Core / Access Cisco Catalyst Cisco Catalyst Cisco Catalyst 3650 Series 4500E Series 3850 Series Cisco Catalyst 2960-X Series Access Cisco Catalyst 2960-Plus Series Compact Cisco Catalyst Cisco Catalyst 2960-CX Series 3560-CX Series L<sub>2</sub> L3 Cisco Catalyst 2960-CX Series L2 compact switches suitable for deployment in the access layer. See page 20. These switches deliver basic network services even outside the wiring closet. Cisco Catalyst 3560-CX Series L3 compact switches suitable for deployment in the access layer. See page 20 These switches deliver advanced network services even outside the wiring closet. L2 fixed-configuration switches suitable for deployment in the access layer. Cisco Catalyst 2960-Plus Series See page 21 FE is supported on all downlink ports L2/L3 fixed-configuration switches suitable for deployment in the access layer. See page 22. 2960-X Series GE and stacking are supported on all downlink ports. L2/L3 fixed-configuration switches suitable for deployment in the access layer or core layer. See page 23. 3650 Series Provide a wireless controller function to server as an integrated platform for wired/wireless LAN networks. $Next-generation \, L2/L3 \, fixed-configuration \, switches \, suitable \, for \, deployment \, in \, the \, access \, layer \, or \, core \, layer \, deployment \, in \, the \, access \, layer \, or \, core \, layer \, deployment \, in \, the \, access \, layer \, or \, core \, layer \, deployment \, depl$ See page 24. 3850 Series Provide a wireless controller function to server as an integrated platform for wired/wireless LAN networks. Cisco Catalyst 4500E Series L2/L3 modular switches suitable for deployment in the access layer or core layer. See page 26. The superior cost performance of these switches ensure the protection of investment over long periods Cisco Catalyst 4500-X Series L3 fixed-configuration switches suitable for deployment in the core layer. See page 27. Deliver excellent expandability and performance in environments with space constraints. L3 modular switches suitable for deployment in the core layer. See page 28. Provide a wide range of network services thanks to their top-of-the-industry performance. Cisco Catalyst 6800 Series L3 fixed-configuration/modular switches suitable for deployment in the core laver. See page 29 Provide network services optimized for 10/40/100 Gigabit Ethernet.

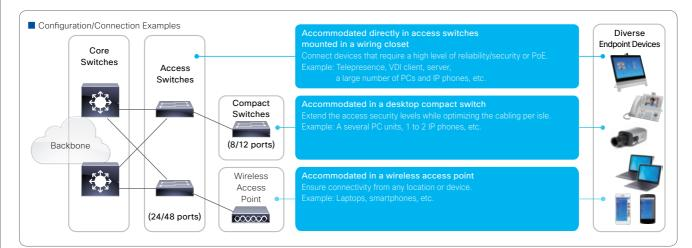
## **Selection of Cisco Catalyst Switches**

#### Access Switches and Core Switches

Medium-sized corporate networks today are generally configured in two layers with access switches and core switches. Access switches are used to connect the end devices such as client PCs, IP phones and wireless access points; and core switches are used to consolidate lines by connecting multiple access switches. Switches with higher performance than access switches should be selected for core switches as their role is to consolidate a large number of lines.

### ■ L2 Switches and L3 Switches

Switches can be categorized into L2 switches (Layer 2 switches) and L3 switches (Layer 3 switches) based on their functionality. In general, L2 switches are used for access switches and L3 switches are used for core switches, respectively. However, L3 switches should also be selected for access switches when offering services with higher added value to the end users such as MACsec, which is a part of the Cisco TrustSec solution. The Cisco Catalyst 3650/3850/4500E Series support the upgrade from L2 to L3 switches via a Cisco IOS upgrade license.



### ■ Fixed-Configuration Switches and Modular Switches

Typically, fixed-configuration switches (or box-type switches) are referred to as having low cost and low performance; and modular switches (or chassis-type switches) are referred to as having high cost and high performance. However, when the port unit prices of multiple fixed-configuration switches and a single modular switch are put to comparison, the latter cost may become lower as the number of ports increases.

High-performance switches should generally be selected for the core switches. However, in a small-sized network, a sufficient performance and redundant configuration can be achieved by connecting the fixed-configuration Cisco Catalyst 3650/3850 Series switches in a stack.

### ■ Compact Switches

In some physical environments such as an office, it may be impossible or labor- and cost-intensive to run separate wiring from access switches installed in a wiring closet to the end devices such as a client PC, IP phone and wireless access points. The Cisco Catalyst 2960-CX/3560-CX Series compact switches have been developed to resolve these issues.

All models feature space-saving dimensions of under 5 cm  $\times$  27 cm  $\times$  24 cm with weight under 2 kg as well as a stylish, fanless low-noise design, making them suitable for installation in locations that are within sight of end users, such as on a desktop, counter or wall.

In addition to addressing issues related to the cable wiring, installation space, some models also support the innovative PoE pass-through functionality to resolve any power supply issues.

### **Ports**

Cisco Catalyst Switches support the following interface ports for uplink and downlink connections:

- Fast Ethernet port (FE)
- Gigabit Ethernet port (GE)
- Multigigabit Ethernet port (mGig)
- SFP module slot (SFP)
- Dual-Purpose port (GE/SFP)
- 10GBASE-T port (10GB-T)
- X2 module slot (X2)
- SFP+ module slots (SFP/SFP+)
- CFP module slot (CFP)

The bracketed notations are abbreviations used in the specification comparison tables in this catalog. A dual-purpose port is an interface combining a Gigabit Ethernet port with an SFP module slot and is notated as GE/SFP (Either one can be activated independently). Similarly, SFP+ module slots are notated as SFP/SFP+ due to their compatibility with SFP. SFP/SFP+ modules can be mounted to X2 or CFP module slots using an appropriate converter.

In most cases, the supported port interfaces and number of ports of each product can be determined from their SKU (Refer to page 14 for details).

### ■ Ports Supported by Fixed-Configuration Cisco Catalyst Switches (e.g.)

### Uplink

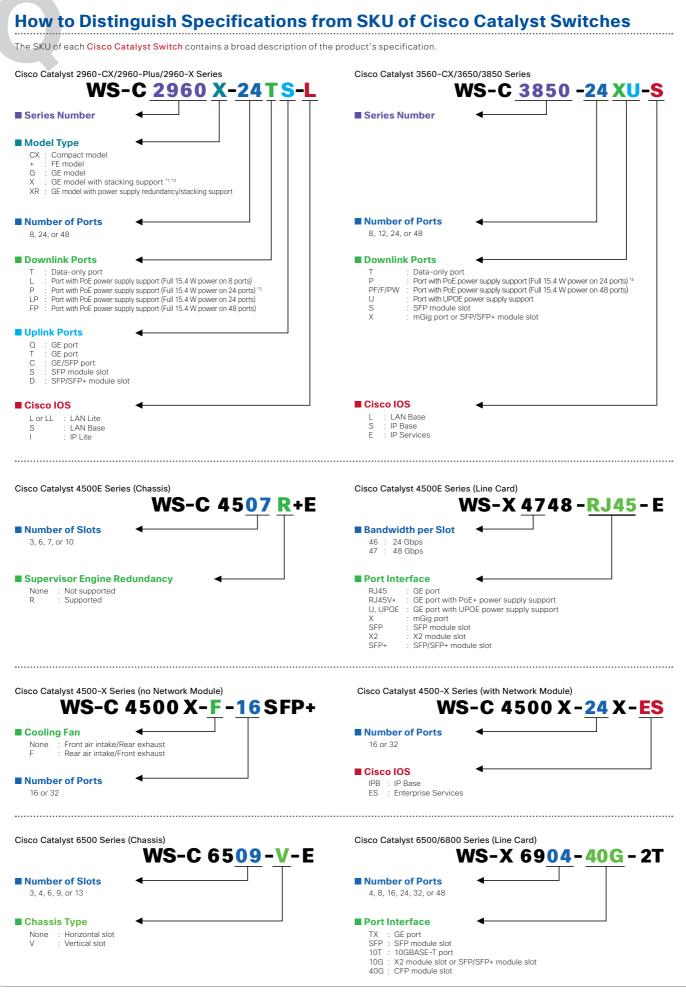
.....

- Gigabit Ethernet port (GE)
- SFP module slot (SFP)
- Dual-Purpose port (GE/SFP)
- 10GBASE-T port (10 GB-T)
- SFP+ module slot (SFP/SFP+)



### Downlink

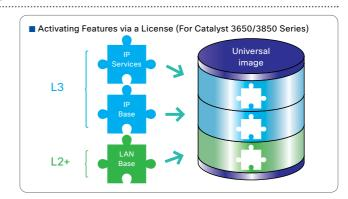
- Fast Ethernet port (FE)
- Gigabit Ethernet port (GE)
- Multigigabit Ethernet port (mGig)
- SFP module slot (SFP)
- SFP+ module slot (SFP/SFP+)



# **Cisco IOS on Cisco Catalyst Switches**

Cisco Catalyst Switches incorporate the Cisco IOS (Internetwork Operating System), which is a high-performance network infrastructure software. LAN Lite and LAN Base feature sets provide the L2 level features, and IP Lite, IP Base, IP Services, Advanced IP Services, Enterprise Services, and Advanced Enterprise Services feature sets provide the L3 level features, respectively.

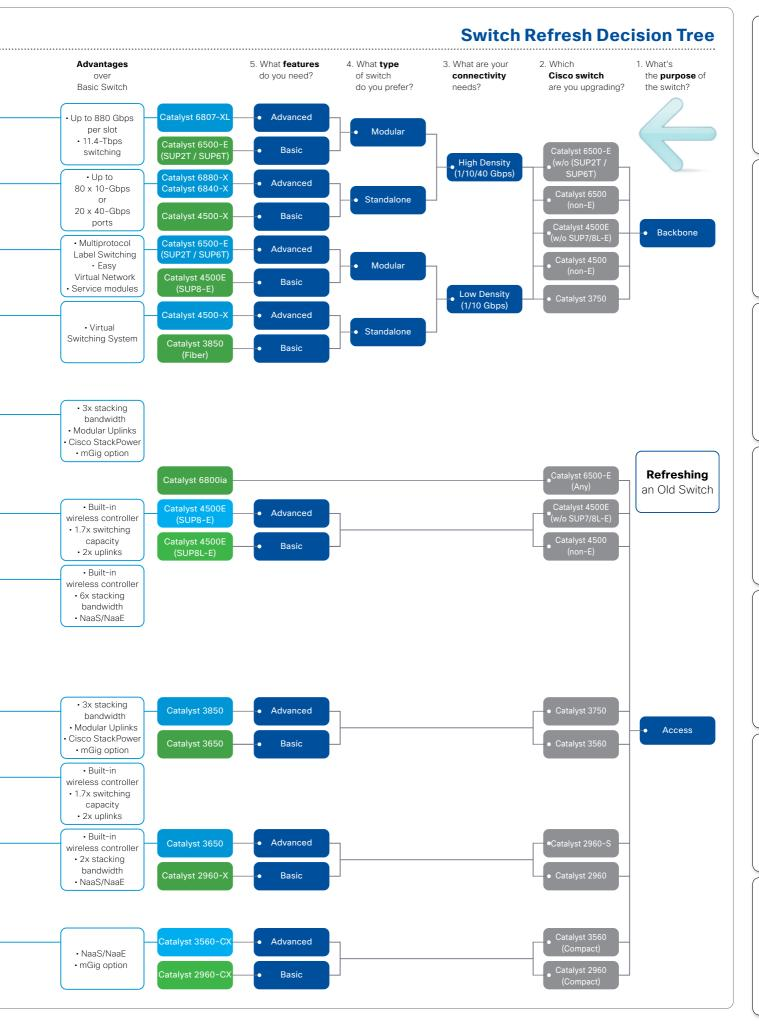
Cisco IOS provided with the Cisco Catalyst 3560-CX/3650/3850/4500-X/4500E Series is delivered in a single universal image. The universal image contains the entire Cisco IOS feature set that can be activated via a software license. A software image needed to be installed in order to use the new functions on previous Cisco Catalyst Switches. However, on the Cisco Catalyst 3560-CX/3650/3850/4500-X/4500E Series Switches, advanced functions can be activated immediately using the Cisco IOS Upgrade License.



	co IOS ure Sets	LAN Lite	LAN Base	IP Lite	IP Base	IP Services	Enterprise Services	Advanced IP Services	Advanced Enterprise Services
	2960-CX	-	•	-	-	-	-	-	-
	3560-CX	-	-	-	•	•	-	-	-
	2960- Plus		•	-	-	-	-	-	-
	2960-X	•	•	•	-	-	-	-	-
Supported		-	•	-	•	•	-	-	-
		-	•	-	•	•	-	-	-
	4500-X -		-	-	•	-	•	-	-
	4500E	-	•	-	•	-	•	-	-
	6500	-	-	-	•	•	-	•	•
	6800	-	-	-	•	•	-	•	•
L2		- IEEE 802.1 Q trunking - STP (Spanning tree protocol) - CDP - DTP - UDLD - VTP - EtherChannel - LACP - LLDP - Storm control on port-by-port basis	All LAN Lite functions PLUS: - Flex Link - Link State Tracking - LLDP-MED	All LAN Base fea	tures				
L3			- Static Routing	- Static Routing - RIP - PIM Stub - EIGRP Stub - Policy-based routing (PBR)	- Static Routing - RIP - PIM Stub - EIGRP Stub - OSPF for Routed Access - WCCP <sup>-1</sup> - Policy-based routing (PBR)	All IP Base functions PLUS:  - OSPF - EIGRP - BGP - IS-IS <sup>2</sup> - VRF-Lite - WCCP - Policy-based routing (PBR)	All IP Base functions PLUS: - OSPF - EIGRP - BGP - IS-IS - VRF-Lite - Policy-based routing (PBR)	All IP Services functions PLUS: - IS-IS - MPLS - EOMPLS - L3 VPN	All Advanced IP Services functions PLUS: - L2 VPN (Native VPLS, A-VPLS)
Managea	ability	- SNMP - RMON - SPAN - TDR - Smart Ports - Smart Install (client)	All LAN Lite functions PLUS: - RSPAN - Cisco IOS IP SLA (responder)	All LAN Base features	All LAN Base fun - Smart Install (d - Cisco IOS EEM - Cisco IOS IP S	lirector)			
Security  - SSH - SSL - Functions PLUS: - SCP - HTTPS - TACACS+ - DHCP snooping - Port security - MAC authentication bypass for voice - Private VLAN edge - Private VLAN edge - TrustSec SXP  All LAN Base functions PLUS: - Router ACL - VLAN ACL - Private VLAN - TrustSec SGT/SGACL - MACsec						All LAN Base functions PLUS:  - Smart Install (director)  - Cisco IOS EEM  - Cisco IOS IP SLA (initiator)			
QoS		- SRR	All LAN Lite functions PLUS: - AutoQoS - DSCP	All LAN Base fun					

<sup>\*1</sup> Cisco Catalyst 3560-CX/3650 Series are not supported. \*2 Cisco Catalyst 6500/6800 Series require the Cisco IOS Advanced IP Services/Advanced Enterprise Services image.

### **New Switch Selection Decision Tree** 2. Where will you 4. What are your 5. What **type** 6. What features 3. Do you need the purpose of deploy the switch? converged wired connectivity of switch do you need? the switch? and wireless needs? do you prefer? support? Catalyst 6807-XI Advanced Modular Basic High Density (1/10/40 Gbps) Catalyst 6880-X Catalyst 6840-X Standalone • Basic Backbone Catalyst 6500-E Advanced Modular Basic Low Density (1/10 Gbps) Advanced Catalyst 4500-X Standalone • Modular (SUP8-E) Yes Advanced Stackable Catalyst 3650 Basic Purchasing Instant Catalyst 6800ia Access a New Switch Campus Advanced (SUP8-E) Modular Catalyst 4500E (SUP8L-E) Basic Gigabit Ethernet Advanced Stackable Basic Ethernet Modular (SUP8-E) Yes Advanced Stackable Access Basic Catalyst 4500E (SUP8-E) Advanced **Branch** Modular Catalyst 4500E (SUP8L-E) Basic Gigabit **Ethernet** Advanced Catalyst 3650 Stackable Basic Fast Ethernet Advanced Carpeted Area Basic Catalyst 2960-CX



# Cisco Catalyst 2960-CX Series

The compact switches are Layer 2 switches that are purpose built to enhance scalability and reduce costs through cable consolidation. Extend enterprise-class services to wherever you want, far from the wiring closet. They provide advanced networking features for security and management, equivalent to Cisco Catalyst 2960-X Series.

- Stylish, compact, fan-less design and silent in operation.
- Deep-sleep mode: average 60 %, max 80 % on power saving.
- Operating temperature advantage: -5 ° C to 45° C.
- Various mounting options: under a desk, on a shelf, on a wall, on a DIN rail or even in a rack using mounting brackets.
- IT simplicity: zero-touch deployments & maintenance, Plug-n-Play (PnP).
- Traffic visibility: support Cisco NetFlow-Lite up to Layer 4, supported both on all downlink and uplink ports.



	Downlinks Uplinks				Web		MAC Max		PoE Output Ports			AC		Rack		
SKU	GE	mGig	GE	SFP	SFP/ SFP+	Cisco IOS	Auth	sec	VLANs	Instant Access	PoE 7.7 W	PoE 15.4 W	PoE+ 30 W	Power	Magnet	Mount
WS-C2960CX-8TC-L	8	-	2	2	-	LAN Base	•	-	255	-	-	-	-	Internal	-*1	-*2
WS-C2960CX-8PC-L	8	-	2	2	-	LAN Base	•	-	255	-	8	8	4	Internal	_*1	-*2

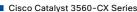
- Magnet and Mounting Tray (CMPCT-MGNT-TRAY=) is required. Optional new Power Adapter Bracket (PWR-ADPT-BRKT=) is available.
- \*2 Rack Mounting Brackets (RCKMNT-19-CMPCT=/RCKMNT-23-CMPCT=) is required. Optional new Power Adapter Bracket (PWR-ADPT-BRKT=) is available.

# Cisco Catalyst 3560-CX Series

The compact switches are Layer 3 switches that are purpose built to enhance scalability and reduce costs through cable consolidation. Extend enterprise-class services to wherever you want, far from the wiring closet. They provide advanced networking features for security and management, equivalent to Cisco Catalyst 3650/3850 Series.

#### Highlights

- Stylish, compact, fan-less design and silent in operation.
- Deep-sleep mode: average 60 %, max 80 % on power saving, 3.8 Watt only for a 8 port switch in deep-sleep mode.
- Operating temperature advantage: -5 °C to 45°C.
- Various mounting options: under a desk, on a shelf, on a wall, on a DIN rail or even in a rack using mounting brackets.
- IT simplicity: zero-touch deployments & maintenance, Plug-n-Play (PnP).
- Traffic visibility: support Cisco NetFlow-Lite up to Layer 4, supported both on all downlink and uplink ports.
- PoE pass-through: industry's first UPOE powered switch that can pass through up to 146 W to power up the devices connected to the switch(WS-C3560CX-8PT-S)
- new DC-DC powering option for usage in trains, buses, etc.



Cisco Catalyst 3560-CX Series																
	Downlinks		Uplinks		Web	MAC Ma	Max	Max Instant	PoE Output Ports			AC		Rack		
SKU	GE	mGig	GE	SFP	SFP/ SFP+	Cisco IOS	Auth	sec	VLANs	Access	PoE 7.7 W	PoE 15.4 W	PoE+ 30 W	Power	Magnet	Mount
WS-C3560CX-8TC-S	8	-	2	2	-	IP Base	•	•	1023	-	-	-	-	Internal	-*2	_*3
WS-C3560CX-8PT-S	8	-	2	-	-	IP Base	•	•	1023	-	8	8	8	External*1	-*2	-*3
WS-C3560CX-8PC-S	8	-	2	2	-	IP Base	•	•	1023	-	8	8	8	Internal	-*2	-*3
WS-C3560CX-8XPD-S	6	2	-	-	2	IP Base	•	•	1023	•	8	8	8	Internal	-*2	_*3
WS-C3560CX-12TC-S	12	-	2	2	-	IP Base	•	•	1023	-	-	-	-	Internal	-*2	-*3
WS-C3560CX-12PC-S	12	-	2	2	-	IP Base	•	•	1023	-	12	12	8	Internal	-*2	_*3
WS-C3560CX-12PD-S	12	-	2	-	2	IP Base	•	•	1023	•	12	12	8	Internal	-*2	_*3

### ■ Cisco IOS Upgrade License for Cisco Catalyst 3560-CX Series

SKU	Description
L-C3560CX-RTU=	Cisco IOS IP Services licensefor Cisco Catalyst 3560-CX Series

\*1 Power Adapter and Power Cord is Required when not using PoE receiving. \*2 Magnet and Mounting Tray (CMPCT-MGNT-TRAY=) is required. Optional new Power Adapter Bracket (PWR-ADPT-BRKT=) is available.
\*3 Rack Mounting Brackets (RCKMNT-19-CMPCT=/RCKMNT-23-CMPCT=) is required. Optional new Power Adapter Bracket (PWR-ADPT-BRKT=) is available.

# **Comparison of Cisco Catalyst Compact Switches**

### ■ Comparison of Cisco Catalyst 2960-CG & 2960-CX Compact Switches

Parameter	Feature	2960-CG	2960-CX		
Ports	Uplinks	2 x GE/SFP	2 x GE and 2 x SFP		
Ports	Downlinks	8 x GE	8 x GE		
PoE	PoE	124 W PoE+			
PUE	Perpetual PoE	-	●*1		
Hardware	DRAM, Flash	128 MB, 64 MB	512 MB, 128 MB		
Other	Security	802.1x	802.1x, SXP*2		
Other	AVC	-	NetFlow Lite		

### ■ Comparison of Cisco Catalyst 3560-CG & 3560-CX Compact Switches

Parameter	Feature	3560-CG	3560-CX		
	Uplinks	2 x GE or 2 x SFP	2 x GE and SFP/SFP+*3		
Ports	Downlinks	8 x GE	8 x GE or 12 x GE		
	mGig	=	●*4		
	PoE	124 W PoE+	240 W PoE+		
	PoE pass-through	1 x UPOE, 23.8 W	2 x UPOE, 144.8 W*1		
PoE	DC Power	-	●*1		
	Power Stacking	-	Horizontal*1		
	Perpetual PoE	•			
Ease of Management	Instant Access	=	●*3		
Software	Cisco IOS	IP Base Only	IP Base, IP Services		
Hardware	DRAM, Flash	128 MB, 64 MB	512 MB, 128 MB		
0.1	Security	802.1x, MACsec	802.1x, MACsec, SXP*1, SGACL*1		
Other	AVC	NO	NetFlow Lite		
	IPv6	Basic	Enhanced		

<sup>\*</sup>Î On roadmap. \*2 SGACL is not supported. \*3 WS-C3560CX-8XPD-S & WS-C3560CX-12PD-S only. \*4 WS-C3560CX-8XPD-S only






# Cisco Catalyst 2960-Plus Series

L2 fixed-configuration switches equipped Fast Ethernet downlink ports. Based on the Fast Ethernet models of the Cisco Catalyst 2960 Series, these switches have twice the memory capacity and support the new Cisco IOS 15.0(2)SE and higher.

### ■ Highlights

- Equipped with Cisco IOS LAN Base Image (Excludes LAN Lite models)
- Equipped with PoE power supplying downlink ports (PSE models)



### ■ Cisco Catalyst 2960-Plus Series

	Downlinks		Uplinks					PoE Out	out Ports		
SKU	FE	GE	SFP	GE/ SFP	Cisco IOS	Web Auth			PoE 15.4 W	AC Power	Rack Mount
WS-C2960+24TC-S	24	-	-	2	LAN Lite	=	64	=	=	Internal	1 RU
WS-C2960+24LC-S	24	-	-	2	LAN Lite	-	64	8	8	Internal	1 RU
WS-C2960+24PC-S	24	-	-	2	LAN Lite	-	64	24	24	Internal	1 RU
WS-C2960+48TC-S	48	-	-	2	LAN Lite	-	64	-	-	Internal	1 RU
WS-C2960+48PST-S	48	2	2	-	LAN Lite	-	64	48	24	Internal	1 RU
WS-C2960+24TC-L	24	-	-	2	LAN Base	•	255	-	-	Internal	1 RU
WS-C2960+24LC-L	24	-	-	2	LAN Base	•	255	8	8	Internal	1 RU
WS-C2960+24PC-L	24	-	-	2	LAN Base	•	255	24	24	Internal	1 RU
WS-C2960+48TC-L	48	-	-	2	LAN Base	•	255	-	-	Internal	1 RU
WS-C2960+48PST-L	48	2	2	=	LAN Base	•	255	48	24	Internal	1 RU

# **Cisco Catalyst 2960 Series Transition Guide**

### ■ Fast Ethernet Models

Stacking Supported	Stacking Not Supported		
2960-SF <b>608</b> 1	2960-Plus		
WS-C2960S-F24TS-S *2	WS-C2960+24TC-S		
-	WS-C2960+24LC-S		
-	WS-C2960+24PC-S		
WS-C2960S-F48TS-S *2	WS-C2960+48TC-S		
-	WS-C2960+48PST-S		
WS-C2960S-F24TS-L	WS-C2960+24TC-L		
WS-C2960S-F24PS-I	WS-C2960+24LC-L		
W3-029003-F24F3-L	WS-C2960+24PC-L		
WS-C2960S-F48TS-L	WS-C2960+48TC-L		
WS-C2960S-F48LPS-L	WS-C2960+48PST-I		
WS-C2960S-F48FPS-L	WS-G2900+48PST-L		

### ■ Comparison of Main Features

	2960-Plus	2960-SF 2960-S	2960-X
Cisco IOS 15.0(2)SE and higher	•	•	•
Cisco IOS IP Lite	-	-	●*3
IPv6	•	•	•
Full PoE	•	•	•
PoE +	-	•	•
Duplexed power supply	-	-	•
FlexStack	-	•	•
FlexStack Plus	-	-	•

### ■ Gigabit Ethernet Models

Stacking Supported	
2960-S=608=*1	2960-X
WS-C2960S-24TS-S *2	WS-C2960X-24TS-LL *2
WS-C2960S-48TS-S *2	WS-C2960X-48TS-LL *2
WS-C2960S-24TS-L	WS-C2960X-24TS-L
WS-C2960S-24TD-L	WS-C2960X-24TD-L
-	WS-C2960X-24PSQ-L *2
WS-C2960S-24PS-L	WS-C2960X-24PS-L
WS-C2960S-24PD-L	WS-C2960X-24PD-L
WS-C2960S-48TS-L	WS-C2960X-48TS-L
WS-C2960S-48TD-L	WS-C2960X-48TD-L
WS-C2960S-48LPS-L	WS-C2960X-48LPS-L
WS-C2960S-48FPS-L	WS-C2960X-48FPS-L
WS-C2960S-48LPD-L	WS-C2960X-48LPD-L
WS-C2960S-48FPD-L	WS-C2960X-48FPD-L
_	WS-C2960XR-24TS-I
-	WS-C2960XR-24TD-I
-	WS-C2960XR-24PS-I
-	WS-C2960XR-24PD-I
-	WS-C2960XR-48TS-I
-	WS-C2960XR-48TD-I
-	WS-C2960XR-48LPS-I
-	WS-C2960XR-48FPS-I
-	WS-C2960XR-48LPD-I
-	WS-C2960XR-48FPD-I

<sup>\*1</sup> Search for EOL10043 at cisco.com. \*2 Stacking is not supported. \*3 LAN Lite/LAN Base models are not supported.

# Cisco Catalyst 2960-X Series

Stackable L2/L3 fixed-configuration switches equipped Gigabit Ethernet downlink ports. A flexible and redundant power supply configuration is achieved via a stack function and mounting of multiple power supply modules or a redundant power supply system.

### Highlights

- Equipped with Cisco IOS Universal Image (Supports LAN Lite/LAN Base/IP Lite)\*1
- Supports Layer 3 functions including HSRP and VRRP (IP Lite model)
- Equipped with PoE+ power supplying downlink ports (PSE model)
- Equipped with full PoE powering power supply (WS-C2960X-48FPS-L/WS-C2960X-48FPD-L/WS-C2960XR-48FPD-I)
- Supports multiple Power Supply Modules (IP Lite model)
- Supports Cisco FlexStack Plus (LAN Base/IP Lite models)

### ■ Cisco Catalyst 2960-X Series



	Downlinks		Uplink	(S		Web	Max	PoE	Output P	orts		Power	Power		Flex	Rack
SKU	GE	GE	SFP	SFP/ SFP+	Cisco IOS	Auth	VLANs	PoE 7.7 W	PoE 15.4 W	PoE+ 30 W	Fanless	Supply	Redundancy	RPS	Stack Plus	Mount
WS-C2960X-24TS-LL	24	-	2	-	LAN Lite	-	64	-	-	-	-	Fixed AC	-	-	-	1 RU
WS-C2960X-48TS-LL	48	-	2	-	LAN Lite	-	64	-	-	-	-	Fixed AC	-	-	-	1 RU
WS-C2960X-24TS-L	24	-	4	-	LAN Base	•	1024	-	-	-	-	Fixed AC	-	•	●*2	1 RU
WS-C2960X-24TD-L	24	-	-	2	LAN Base	•	1024	-	-	-	-	Fixed AC	-	•	●*2	1 RU
WS-C2960X-24PSQ-L	24	2	2	-	LAN Base	•	1024	8	6	3	•	Fixed AC	-	-	-	1 RU
WS-C2960X-24PS-L	24	-	4	-	LAN Base	•	1024	24	24	12	-	Fixed AC	-	•	●*2	1 RU
WS-C2960X-24PD-L	24	-	-	2	LAN Base	•	1024	24	24	12	-	Fixed AC	-	•	●*2	1 RU
WS-C2960X-48TS-L	48	-	4	-	LAN Base	•	1024	-	-	-	-	Fixed AC	-	•	●*2	1 RU
WS-C2960X-48TD-L	48	-	-	2	LAN Base	•	1024	-	-	-	-	Fixed AC	-	•	●*2	1 RU
WS-C2960X-48LPS-L	48	-	4	-	LAN Base	•	1024	48	24	12	-	Fixed AC	-	•	●*2	1 RU
WS-C2960X-48FPS-L	48	-	4	-	LAN Base	•	1024	48	48	24	-	Fixed AC	-	•	●*2	1 RU
WS-C2960X-48LPD-L	48	-	-	2	LAN Base	•	1024	48	24	12	-	Fixed AC	-	•	●*2	1 RU
WS-C2960X-48FPD-L	48	-	-	2	LAN Base	•	1024	48	48	24	-	Fixed AC	-	•	●*2	1 RU
WS-C2960XR-24TS-I	24	-	4	-	IP Lite	•	1024	-	-	-	-	250 W AC	•	-	●*2	1 RU
WS-C2960XR-24TD-I	24	-	-	2	IP Lite	•	1024	-	-	-	-	250 W AC	•	-	●*2	1 RU
WS-C2960XR-24PS-I	24	-	4	-	IP Lite	•	1024	24	24	12	-	640 W AC	•	-	●*2	1 RU
WS-C2960XR-24PD-I	24	-	-	2	IP Lite	•	1024	24	24	12	-	640 W AC	•	-	●*2	1 RU
WS-C2960XR-48TS-I	48	-	4	-	IP Lite	•	1024	-	-	-	-	250 W AC	•	-	●*2	1 RU
WS-C2960XR-48TD-I	48	-	-	2	IP Lite	•	1024	-	-	-	-	250 W AC	•	-	●*2	1 RU
WS-C2960XR-48LPS-I	48	-	4	-	IP Lite	•	1024	48	24	12	-	640 W AC	•	-	●*2	1 RU
WS-C2960XR-48FPS-I	48	-	4	-	IP Lite	•	1024	48	48	24	-	640 W AC	•	-	●*2	1 RU
WS-C2960XR-48LPD-I	48	-	-	2	IP Lite	•	1024	48	24	12	-	1025 W AC	•	-	●*2	1 RU
WS-C2960XR-48FPD-I	48	-	-	2	IP Lite	•	1024	48	48	24	-	1025 W AC	•	-	●*2	1 RU

### ■ Power Supply Module for the Cisco Catalyst 2960-XR Series

SKU	Description	Compatible SKU
PWR-C2-250WAC	250 W AC power supply module	WS-C2960XR-24TS-I/WS-C2960XR-24TD-I/WS-C2960XR-48TS-I/WS-C2960XR-48TD-I
PWR-C2-640WAC	640 W AC power supply module	WS-C2960XR-24PS-I/WS-C2960XR-24PD-I/WS-C2960XR-48LPS-I/WS-C2960XR-48LPD-I
PWR-C2-1025WAC	1025 W AC power supply module	WS-C2960XR-48FPS-I/WS-C2960XR-48FPD-I

<sup>\*1</sup> Upgrade is not supported. \*2 Cisco FlexStack Plus module (C2960X-STACK) is required.

## Cisco FlexStack Plus module

When equipped with the optional Cisco FlexStack Plus Module (C2960X-STACK), the LAN Base/IP Lite models of the Cisco Catalyst 2960-X Series support connection of up to eight switches in a stack at 80 Gbps.

### ■ Combined Stacks (Cisco FlexStack & Cisco FlexStack-Plus) Compatibility List

	2960-SF/S LAN Base	2960-X LAN Base	2960-XR IP Lite
2960-SF/S LAN Base	•	•	-
2960-X LAN Base	•	•	-
2960-XR IP Lite	-	-	•

Cisco FlexStack Plus is backward-compatible with Cisco FlexStack. Up to four switches can be connected in a stack at 40 Gbps when (and only when) the LAN Base model of the Cisco Catalyst 2960-X Series is combined with the LAN Base model of the Cisco Catalyst 2960-SF/S Series.

### ■ Cisco FlexStack Plus Module

SKU	C2960X-STACK
Compatible IOS	LAN Base/IP Lite
Maximum number of devices	8
Stack bandwidth	80 Gbps
Architecture	Hardware drop table
Dynamic ring load-balancing	-
Stack convergence	100 milliseconds

# Cisco Catalyst 3650 Series

Stackable L2/L3 fixed-configuration switches that offer the wireless controller function. These switches incorporate a 160 Gbps stack function and support multiple Power Supply Modules to achieve a flexible redundant configuration. They also provide common intelligent services for both wired/wireless LAN networks, such as QoS and security.



#### Cisco Catalyst 3650 Series

- Highlights
- Equipped with Cisco IOS XE Universal Image (Supports LAN Base / IP Base/IP Services)
- Equipped with the Unified Access Data Plane (UADP) ASIC built to support Cisco ONE (Open Network Environment)
- Built-in controller function capable of managing up to 50 wireless access points (Supports IP Base/IP Services)
- Equipped with PoE+ power supplying downlink ports (PSE model)
- Equipped with MACsec-enabled downlink./uplink ports (IP Base/IP Services models)
- Supports Cisco StackWise-160
- NEW!! WS-C3650-24PDM and WS-C3650-48FQM models are less than 12" deep

Cisco Catalyst 3650	Series						less thar	112 000	sh.				
	Wireless	Downlinks	Up	olinks		MAC	Max		PoE Outp			Power	
SKU	Throughput	GE	SFP	SFP/	Cisco IOS	sec	VLANs	PoE	PoE	PoE+	UPOE	Supply	Rack Mount
	<u> </u>			SFP+		_*1		7.7 W	15.4 W	30 W	60 W		. 5.
WS-C3650-24TS-L	20 Gpbs	24	4	-	LAN Base		255	-	-	-	-	250 W AC	1 RU
WS-C3650-24TS-S	20 Gpbs	24	4	-	IP Base	•	4094	-	-	-	-	250 W AC	1 RU
WS-C3650-24TS-E	20 Gpbs	24	4	-	IP Services	•	4094	-	-	-	-	250 W AC	1 RU
WS-C3650-24TD-L	20 Gpbs	24	-	4/2	LAN Base	_*1	255	-	-	-	-	250 W AC	1 RU
WS-C3650-24TD-S	20 Gpbs	24	-	4/2	IP Base	•	4094	-	-	-	-	250 W AC	1 RU
WS-C3650-24TD-E	20 Gpbs	24	-	4/2	IP Services	•	4094	-	-	-	-	250 W AC	1 RU
WS-C3650-24PS-L	20 Gpbs	24	4	-	LAN Base	-*1	255	24	24	13	-	640 W AC	1 RU
WS-C3650-24PS-S	20 Gpbs	24	4	-	IP Base	•	4094	24	24	13	-	640 W AC	1 RU
WS-C3650-24PS-E	20 Gpbs	24	4	-	IP Services	•	4094	24	24	13	-	640 W AC	1 RU
WS-C3650-24PD-L	20 Gpbs	24	-	4/2	LAN Base	_*1	255	24	24	13	-	640 W AC	1 RU
WS-C3650-24PD-S	20 Gpbs	24	-	4/2	IP Base	•	4094	24	24	13	-	640 W AC	1 RU
WS-C3650-24PD-E	20 Gpbs	24	-	4/2	IP Services	•	4094	24	24	13	-	640 W AC	1 RU
WS-C3650-48TS-L	40 Gbps	48	4	-	LAN Base	_*1	255	-	-	-	-	250 W AC	1 RU
WS-C3650-48TS-S	40 Gbps	48	4	-	IP Base	•	4094	-	-	-	-	250 W AC	1 RU
WS-C3650-48TS-E	40 Gbps	48	4	-	IP Services	•	4094	-	-	-	-	250 W AC	1 RU
WS-C3650-48TD-L	40 Gbps	48	-	4/2	LAN Base	_*1	255	-	-	-	-	250 W AC	1 RU
WS-C3650-48TD-S	40 Gbps	48	-	4/2	IP Base	•	4094	-	-	-	-	250 W AC	1 RU
WS-C3650-48TD-E	40 Gbps	48	-	4/2	IP Services	•	4094	-	-	-	-	250 W AC	1 RU
WS-C3650-48TQ-L	40 Gbps	48	-	4	LAN Base	-*1	255	-	-	-	-	250 W AC	1 RU
WS-C3650-48TQ-S	40 Gbps	48	-	4	IP Base	•	4094	-	-	-	-	250 W AC	1 RU
WS-C3650-48TQ-E	40 Gbps	48	-	4	IP Services	•	4094	-	-	-	-	250 W AC	1 RU
WS-C3650-48PS-L	40 Gbps	48	4	-	LAN Base	-*1	255	48	25	13	-	640 W AC	1 RU
WS-C3650-48PS-S	40 Gbps	48	4	-	IP Base	•	4094	48	25	13	-	640 W AC	1 RU
WS-C3650-48PS-E	40 Gbps	48	4	-	IP Services	•	4094	48	25	13	-	640 W AC	1 RU
WS-C3650-48PD-L	40 Gbps	48	-	4/2	LAN Base	_*1	255	48	25	13	-	640 W AC	1 RU
WS-C3650-48PD-S	40 Gbps	48	-	4/2	IP Base	•	4094	48	25	13	-	640 W AC	1 RU
WS-C3650-48PD-E	40 Gbps	48	-	4/2	IP Services	•	4094	48	25	13	-	640 W AC	1 RU
WS-C3650-24PDM-L	20 Gbps	24	-	4/2	LAN Base	_*1	255	24	24	13	-	640 W AC	1 RU <12" deep
WS-C3650-24PDM-S	20 Gbps	24	-	4/2	IP Base	•	4094	24	24	13	-	640 W AC	1 RU <12" deep
WS-C3650-24PDM-E	20 Gbps	24	-	4/2	IP Services	•	4094	24	24	13	-	640 W AC	1 RU <12" deep
WS-C3650-48PQ-L	40 Gbps	48	-	4	LAN Base	_*1	255	48	25	13	-	640 W AC	1 RU
WS-C3650-48PQ-S	40 Gbps	48	-	4	IP Base	•	4094	48	25	13	-	640 W AC	1 RU
WS-C3650-48PQ-E	40 Gbps	48	-	4	IP Services	•	4094	48	25	13	-	640 W AC	1 RU
WS-C3650-48FS-L	40 Gbps	48	4	-	LAN Base	_*1	255	48	48	25	-	1025 W AC	1 RU
WS-C3650-48FS-S	40 Gbps	48	4	-	IP Base	•	4094	48	48	25	-	1025 W AC	1 RU
WS-C3650-48FS-E	40 Gbps	48	4	-	IP Services	•	4094	48	48	25	-	1025 W AC	1 RU
WS-C3650-48FD-L	40 Gbps	48	-	4/2	LAN Base	_*1	255	48	48	25	-	1025 W AC	1 RU
WS-C3650-48FD-S	40 Gbps	48	-	4/2	IP Base	•	4094	48	48	25	-	1025 W AC	1 RU
WS-C3650-48FD-E	40 Gbps	48	-	4/2	IP Services	•	4094	48	48	25	-	1025 W AC	1 RU
WS-C3650-48FQ-L	40 Gbps	48	-	4	LAN Base	_*1	255	48	48	25	-	1025 W AC	1 RU
WS-C3650-48FQ-S	40 Gbps	48	-	4	IP Base	•	4094	48	48	25	-	1025 W AC	1 RU
WS-C3650-48FQ-E	40 Gbps	48	-	4	IP Services	•	4094	48	48	25	-	1025 W AC	1 RU
WS-C3650-48FQM-L	40 Gbps	48	-	4	LAN Base	_*1	255	48	48	25	-	975 W AC	1 RU <12" deep
WS-C3650-48FQM-S	40 Gbps	48	-	4	IP Base	•	4094	48	48	25	-	975 W AC	1 RU <12" deep
WS-C3650-48FQM-E	40 Gbps	48	-	4	IP Services	•	4094	48	48	25	-	975 W AC	1 RU <12" deep

### ■ Power Supply Module for the Cisco Catalyst 3650 Series

SKU	Description
PWR-C2-250WAC	250 W AC Power Supply Module
PWR-C2-640WAC	640 W AC Power Supply Module
PWR-C2-1025WAC	1025 W AC Power Supply Module
PWR-C2-640WAC	640 W DC Power Supply Module

### ■ Cisco StackWise-160 Module for the Cisco Catalyst 3650 Series

SKU	Description
C3650-STACK-KIT	Cisco StackWise-160 Module

## ■ Cisco IOS Upgrade License for the Cisco Catalyst 3650 Series

SKU	Description
L-C3650-24-L-S	Cisco IOS IP Base License for 24-port IP Base model
L-C3650-24-S-E	Cisco IOS IP Services License for 24-port IP Base model
L-C3650-24-L-E	Cisco IOS IP Services License for 24-port IP Base model
L-C3650-48-L-S	Cisco IOS IP Base License for 48-port IP Base model
L-C3650-48-S-E	Cisco IOS IP Services License for 48-port IP Base model
L-C3650-48-L-E	Cisco IOS IP Services License for 48-port IP Base model

### ■ Additional Access Point License for the Cisco 3650 Series

SKU	Additional	Primary Upgrade SKU
L-LIC-CTIOS-1A	1	L-LIC-CT3650-UPG

SKU	Bundle									
SKU	Model	Number of Access Point Licenses	Cisco IOS							
WS-C3650-24PWS-S	WS-C3650-24PS-S	5	IP Base							
WS-C3650-24PWD-S	WS-C3650-24PD-S	5	IP Base							
WS-C3650-48FWS-S	WS-C3650-48FS-S	5	IP Base							
WS-C3650-48FWD-S	WS-C3650-48FD-S	5	IP Base							
WS-C3650-48FWQ-S	WS-C3650-48FQ-S	5	IP Base							

<sup>\*1</sup> Cisco IOS IP Base/IP Services License is required.

# Cisco Catalyst 3850 Series

Next-generation stackable L2/L3 fixed-configuration switches featuring a wireless controller function. These switches feature the industry's fastest 480 Gbps stack function, support for multiple Power Supply Modules and innovative power-sharing function to achieve a flexible and advanced redundant configuration. They also provide common intelligent services for both wired/ wireless LAN networks, such as QoS and security.



### ■ Highlights

- Equipped with Cisco IOS XE Universal Image (Supports LAN Base/IP Base/IP Services)
- Equipped with the Unified Access Data Plane (UADP) ASIC built to support Cisco ONE (Open Network Environment)
- Built-in controller function capable of managing up to 100 wireless access points (Supports IP Base/IP Services)
- Equipped with Cisco Catalyst Multigigabit Technology (mGig)-enabled downlink ports (some models)
- Equipped with PoE+/UPOE power supplying downlink ports (UPOE ports are only incorporated on some PSE models)
- Equipped with MACsec-enabled downlink ports (IP Base/IP Services models)
- MACsec-enabled uplink ports (Optional, IP Base/IP Services models)
- Supports Cisco StackPower
- Supports Cisco StackWise-480

### ■ Cisco Catalyst 3850 Series

	Wireless		Down	nlinks		Į	Jplink	s*1	Cisco	MAC	Max		PoE Out	put Ports	*3	Power	Rack
SKU	Throughput	GE	mGig	SFP	SFP /	SFP	SFP /	QSFP	IOS	sec	VLANs	PoE 7.7 W	PoE 15.4 W	PoE + 30 W	UPOE 60 W	Supply	Mount
WS-C3850-24T-L	20 Gpbs	24	-	-	SFP +	4	2	-	LAN Base	_*2	255	/./ VV	15.4 ۷۷	30 VV	- OU VV	350 W AC	1 RU
WS-C3850-24T-S	20 Gpbs	24	-	-	-	4	2	-	IP Base	•	4094	-	_	-	-	350 W AC	1 RU
WS-C3850-24T-E	20 Gpbs	24	-	-	-	4	2	-	IP Services	•	4094	-	-	-	-	350 W AC	1 RU
WS-C3850-24P-L	20 Gpbs	24	-	-	-	4	2	-	LAN Base	_*2	255	24	24	14	-	715 W AC	1 RU
WS-C3850-24P-S	20 Gpbs	24	-	-	-	4	2	-	IP Base	•	4094	24	24	14	-	715 W AC	1 RU
WS-C3850-24P-E	20 Gpbs	24	-	-	-	4	2	-	IP Services	•	4094	24	24	14	-	715 W AC	1 RU
WS-C3850-24U-L	20 Gpbs	24	-	-	-	4	2	-	LAN Base	_*2	255	24	24	14	13	715 W AC	1 RU
WS-C3850-24U-S	20 Gpbs	24	-	-	-	4	2	-	IP Base	•	4094	24	24	14	13	715 W AC	1 RU
WS-C3850-24U-E	20 Gpbs	24	-	-	-	4	2	-	IP Services	•	4094	24	24	14	13	715 W AC	1 RU
WS-C3850-24XU-L	40 Gbps	-	24	-	-	8	8	2	LAN Base	-*2	255	24	24	24	24	1100 W AC	1 RU
WS-C3850-24XU-S	40 Gbps	-	24	-	-	8	8	2	IP Base	•	4094	24	24	24	24	1100 W AC	1 RU
WS-C3850-24XU-E	40 Gbps	-	24	-	-	8	8	2	IP Services	•	4094	24	24	24	24	1100 W AC	1 RU
WS-C3850-48T-L	40 Gbps	48	-	-	-	4	4	-	LAN Base	-*2	255	-	-	-	-	350 W AC	1 RU
WS-C3850-48T-S	40 Gbps	48	-	-	-	4	4	-	IP Base	•	4094	-	-	-	-	350 W AC	1 RU
WS-C3850-48T-E	40 Gbps	48	-	-	-	4	4	-	IP Services	•	4094	-	-	-	-	350 W AC	1 RU
WS-C3850-48P-L	40 Gbps	48	-	-	-	4	4	-	LAN Base	-*2	255	48	28	14	-	715 W AC	1 RU
WS-C3850-48P-S	40 Gbps	48	-	-	-	4	4	-	IP Base	•	4094	48	28	14	-	715 W AC	1 RU
WS-C3850-48P-E	40 Gbps	48	-	-	-	4	4	-	IP Services	•	4094	48	28	14	-	715 W AC	1 RU
WS-C3850-48F-L	40 Gbps	48	-	-	-	4	4	-	LAN Base	-*2	255	48	48	26	-	1100 W AC	1 RU
WS-C3850-48F-S	40 Gbps	48	-	-	-	4	4	-	IP Base	•	4094	48	48	26	-	1100 W AC	1 RU
WS-C3850-48F-E	40 Gbps	48	-	-	-	4	4	-	IP Services	•	4094	48	48	26	-	1100 W AC	1 RU
WS-C3850-48U-L	40 Gbps	48	-	-	-	4	4	-	LAN Base	-*2	255	48	48	26	13	1100 W AC	1 RU
WS-C3850-48U-S	40 Gbps	48	-	-	-	4	4	-	IP Base	•	4094	48	48	26	13	1100 W AC	1 RU
WS-C3850-48U-E	40 Gbps	48	-	-	-	4	4	-	IP Services	•	4094	48	48	26	13	1100 W AC	1 RU
WS-C3850-12X48U-L	40 Gbps	36	12	-	-	8	8	2	LAN Base	_*2	255	48	48	48	36	1100 W AC	1 RU
WS-C3850-12X48U-S	40 Gbps	36	12	-	-	8	8	2	IP Base	•	4094	48	48	48	36	1100 W AC	1 RU
WS-C3850-12X48U-E	40 Gbps	36	12	-	-	8	8	2	IP Services	•	4094	48	48	48	36	1100 W AC	1 RU
WS-C3850-12S-S	20 Gbps	-	-	12	-	4	2	-	IP Base	•	4094	-	-	-	-	350 W AC	1 RU
WS-C3850-12S-E	20 Gbps	-	-	12	-	4	2	-	IP Services	•	4094	-	-	-	-	350 W AC	1 RU
WS-C3850-12XS-S	40 Gbps	-	-	-	12	4	2	-	IP Base	•	4094	-	-	-	-	350 W AC	1 RU
WS-C3850-12XS-E	40 Gbps	-	-	-	12	4	2	-	IP Services	•	4094	-	-	-	-	350 W AC	1 RU
WS-C3850-24S-S	20 Gbps	-	-	24	-	4	2	-	IP Base	•	4094	-	-	-	-	350 W AC	1 RU
WS-C3850-24S-E	20 Gbps	-	-	24	-	4	2	-	IP Services	•	4094	-	-	-	-	350 W AC	1 RU
WS-C3850-24XS-S	40 Gbps	-	-	-	24	8	8	2	IP Base	•	4094	-	-	-	-	715 W AC	1 RU
WS-C3850-24XS-E	40 Gbps	-	-	-	24	8	8	2	IP Services	•	4094	-	-	-	-	715 W AC	1 RU
WS-C3850-48XS-S	40 Gbps	-	-	-	48	-	-	4	IP Base	•	4094	-	-	-	-	750 W AC	1 RU
WS-C3850-48XS-E	40 Gbps	-	-	-	48	-	-	4	IP Services	•	4094	-	-	-	-	750 W AC	1 RU
WS-C3850-48XS-F-S	40 Gbps	-	-	-	48	-	-	4	IP Base	•	4094	-	-	-	-	750 W AC	1 RU
WS-C3850-48XS-F-E	40 Gbps	-	-	-	48	-	-	4	IP Services	•	4094	-	-	-	-	750 W AC	1 RU

### ■ Network Module for the Cisco Catalyst 3850 Series

SKU	Description	Supported Configuration (SFP/SFP+/QSFP)
C3850-NM-4-1G	Network Module equipped with SFP module slots for 12/24/48-port models	4/0/0
C3850-NM-2-10G	Network Module equipped with SFP+ module slots for 12/24/48-port models	3/1/0, 2/2/0, 0/2/0
C3850-NM-4-10G	Network Module equipped with SFP+ module slots for 48-port models	4/0/0, 3/1/0, 2/2/0, 1/3/0, 0/4/0
C3850-NM-8-10G	Network Module equipped with SFP+ module slots for mGig models & 24-port fiber model	0/8/0
C3850-NM-2-40G	Network Module equipped with QSFP module slots for mGig models & 24-port fiber model	0/0/2

### ■ Power Supply Module for the Cisco Catalyst 3850 Series

SKU	Description
PWR-C1-350WAC	350 W AC Power Supply Module
PWR-C1-715WAC	715 W AC Power Supply Module
PWR-C1-1100WAC	1100 W AC Power Supply Module
PWR-C1-440WDC	440 W DC Power Supply Module

SKU	Description
PWR-C3-750WAC-R	750 W AC Front-to-Back Airflow Power Supply Module for WS-C3850-48XS
PWR-C3-750WAC-F	750 W AC Back-to-Front Airflow Power Supply Module for WS-C3850-48XS
PWR-C3-750WDC-R	750 W DC Front-to-Back Airflow Power Supply Module for WS-C3850-48XS
PWR-C3-750WDC-F	750 W DC Back-to-Front Airflow Power Supply Module for WS-C3850-48XS

<sup>\*1</sup> Network Module for the Cisco Catalyst 3850 Series is required (Except for 48-port fiber model). \*2 Cisco IOS IP Base/IP Services License is required. \*3 For the default power supply configuration.

#### ■ Additional Access Point License for the Cisco 3850 Series

SKU	Additional	Primary Upgrade SKU
L-LIC-CTIOS-1A	1 1	I-LIC-CT3850-UPG

### ■ Cisco IOS XE Upgrade License for the Cisco Catalyst 3850 Series

SKU	Description
L-C3850-12-S-E	Cisco IOS IP Services License for 12-port IP Base model
L-C3850-24-L-S	Cisco IOS IP Base License for 24-port LAN Base model
L-C3850-24-S-E	Cisco IOS IP Services License for 24-port IP Base model
L-C3850-24-L-E	Cisco IOS IP Services License for 24-port LAN Base model
L-C3850-48-L-S	Cisco IOS IP Base License for 48-port LAN Base model
L-C3850-48-S-E	Cisco IOS IP Services License for 48-port IP Base model
L-C3850-48-L-E	Cisco IOS IP Services License for 48-port LAN Base model

### ■ Cisco Catalyst 3850 Series Bundle

SKU	Bundle									
SKU	Model	Network Module	Number of Access Point Licenses	Cisco IOS						
WS-C3850-24PW-S	WS-C3850-24P-S	=	5	IP Base						
WS-C3850-24UW-S	WS-C3850-24U-S	-	5	IP Base						
WS-C3850-24XUW-S	WS-C3850-24XU-S	-	5	IP Base						
WS-C3850-48W-S	WS-C3850-48P-S	-	5	IP Base						
WS-C3850-48PW-S	WS-C3850-48F-S	-	5	IP Base						
WS-C3850-48UW-S	WS-C3850-48U-S	-	5	IP Base						
WS-C3850-12X48UW-S	WS-C3850-12X48U-S	-	5	IP Base						
WS-C3850-16XS-S	WS-C3850-12XS-S	C3850-NM-4-10G	5	IP Base						
WS-C3850-16XS-E	WS-C3850-12XS-E	C3850-NM-4-10G	5	IP Services						
WS-C3850-32XS-S	WS-C3850-24XS-S	C3850-NM-8-10G	5	IP Base						
WS-C3850-32XS-E	WS-C3850-24XS-E	C3850-NM-8-10G	5	IP Services						

# Cisco Catalyst Multigigabit Technology (mGig)

### ■ Challenges for Wired LAN Posed by 11ac "Gigabit Wireless LAN"

IEEE 802.11ac is a super high-speed wireless standard that delivers a theoretical maximum throughput of up to 6.9 Gbps. Wireless LAN is literally entering the "Gigabit era", but the migration to 11ac is presenting wired LAN with "old and new" challenges. In other words, these are the same old challenges that were experienced during the migration from 11a/g to 11n. During the migration from 11a/g to 11n, it was obvious that Fast Ethernet switches (max 100 Mbps) had insufficient capacity to server as access switches for accommodating the access points. Similarly today, it is obvious that 1-Gigabit Ethernet switches (1 GE, max 1000 Mbps) have insufficient capacity when migrating from 11n to 11ac. Specifically:

- A bottleneck will occur if the uplink port of the access switches accommodating multiple 11ac compatible access points is 1 GE.
- A bottleneck will occur if the downlink port of the access switches accommodating 11ac Wave compatible access points is 1 GE.

Therefore, as was during the migration from 11a/g to 11n, replacement of access switches is therefore indispensable in order to unleash the full potential of 11ac.

The only current IEEE standard that is faster than 1 GE is 10 Gigabit Ethernet (10 GE) with copper or optical fiber cables. However, there are some difficulties associated with the deployment of 10 GE-compatible switches.

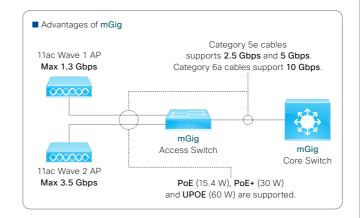
- Cable re-installation is required in many cases: Category 5e accounts for 46 % and Category 6 accounts for 28 % of the copper cables currently installed in corporations around the world, respectively. 10 GE via copper is not supported for Category 5e cables and is limited to a length of 55 meters for Category 6 cables. Installations of optical fiber cables and copper wire cables both require huge costs.
- Current 10 GE does not support PoE: Power supply units and power cables would be required for the access points.

#### ■ Cisco Catalyst Multigigabit Technology (mGig)

Cisco's innovative Cisco Catalyst Multigigabit Technology (mGig) has been developed to address all of these challenges posed by the deployment of 11ac. Largely, mGig offers the following three advantages:

- Multi-speed: Category 5e cables support 100 Mbps, 1 Gbps, 2.5 Gbps and 5 Gbps; and category 6a cables support 10 Gbps, respectively.
- Cable type: A wide variety of cable types are supported including Category 5e, Category 6, and Category 6a.
- PoE: PoE (15.4 W), PoE+ (30 W), and UPOE (60 W) are supported unlike the current 10 GE.

mGig is based on the technology of the NBASE-T Alliance established by Cisco in October 2014. A large number of vendors are participating in the NBASE-T Alliance; and IEEE standardization is currently being promoted for 2.5GBASE-T for 5GBASE-T.



### ■ Cisco Catalyst Multigigabit Technology (mGig): Speeds and Cables

•				
Cable Type	1 Gbps	2.5 Gbps	5 Gbps	10 Gbps
Cat 5e	•	•	•	-
Cat 6	•	•	•	●(55m)
Cat 6a	•	•	•	•

# Cisco Catalyst 4500E Series

L2/L3 modular switches equipped with a 3/6/7/10-slot chassis. These switches can be configured with components that offer intergenerational upward and backward compatibility, including Chassis, Supervisor Engine and Line Card. Their outstanding cost performance will ensure the protection of investment over long periods.









### ■ Highlights

- Broad range of interface options for 10/100/1000 and mGig on copper and 1 G/10 G on Fiber
- Equipped with Cisco IOS XE Universal Image (Supports LAN Base/IP Base/ Enterprise Services)
- Equipped with the Unified Access Data Plane (UADP) ASIC built to support Cisco ONE (Open Network Environment) (WS-X45-SUP8-E)
- Support for SDN/OpenFlow 1.3
- Built-in controller function capable of managing up to 100 wireless access points (Supports IP Base/Enterprise Services on WS-X45-SUP8-E)
- Supports Cisco VSS (Switching capacity of up to 1.6 Tbps)
- Supports Cisco TrustSec (MACsec/SGT/SGACL)
- Switching capacity of up to 928 Gbps (WS-X45-SUP8-E)
- Bandwidth of up to 48 Gbps per slot
- IPv4 throughput of up to 250 Mpps (WS-X45-SUP7-E/WS-X45-SUP8-E)
- IPv6 throughput of up to 125 Mpps (WS-X45-SUP7-E/WS-X45-SUP8-E)
- Equipped with Cisco Catalyst Multigigabit Technology (mGig)-enabled downlink ports (WS-X4748-12X48U+E)

### ■ Chassis for the Cisco Catalyst 4500E Series

	Slo	ots	Supervisor	Maximum Por	ts (equipped v	vith Line Card)	Maximum	Slots for	Rack	
SKU	Supervisor Engine	Line Card	Engine Redundancy	GE	SFP	SFP+	PoE Power Supply (per slot)	Power Supply Module	Mount	
WS-C4503-E	1	2	-	96	96	24	1500 W	2	7 RU	
WS-C4506-E	1	5	-	240	240	60	1500 W	2	10 RU	
WS-C4507R+E	2	5	•	240	240	60	1500 W	2	11 RU	
WS-C4510R+E	2	8	•	384	384	96	1500 W *1	2	14 RU	

### ■ Supervisor Engine for the Cisco Catalyst 4500E Series

	Switching	Throughput				Registered L3 Routes		Compatible Chassis				
	Capacity	IPv4	IPv6	SFP/SFP+	Cisco IOS	IPv4	IPv6	WS- C4503-E	WS- C4506-E	WS- C4507R+E	WS- C4510R+E	
WS-X45-SUP7L-E	520 Gbps	225 Mpps	110 Mpps	4	IP Base	64K	32K	•	•	•	=	
WS-X45-SUP8L-E	520 Gbps	225 Mpps	110 Mpps	4	IP Base	64K	32K	•	•	•	-	
WS-X45-SUP7-E	848 Gbps	250 Mpps	125 Mpps	4	IP Base	256K	128K	•	•	•	•	
WS-X45-SUP8-E	928 Gbps	250 Mpps	125 Mpps	8	IP Base	256K	128K	•	•	•	•	

#### ■ Line Card for the Cisco Catalyst 4500E Series

SKU	Per-slot		Po	rts		PoE Out	out Ports	MAC	Power-saving
SKU	Bandwidth	GE	SFP	SFP/SFP+	mGig	PoE+	UPOE	sec	(EEE)
WS-X4648-RJ45-E	24 Gbps	48	-	-	-	-	-	-	-
WS-X4648-RJ45V+E	24 Gbps	48	-	-	-	48	-	-	-
WS-X4612-SFP-E	24 Gbps	-	12	-	-	-	-	-	-
WS-X4624-SFP-E	24 Gbps	-	24	-	-	-	-	-	-
WS-X4748-RJ45-E	48 Gbps	48	-	-	-	-	-	•	•
WS-X4748-RJ45V+E	48 Gbps	48	-	-	-	48	-	•	-
WS-X4748-UPOE+E	48 Gbps	48	-	-	-	48	48 *2	•	•
WS-X4748-12X48U+E	48 Gbps	36	-	-	12	48	48 *²	•	•
WS-X4712-SFP-E	48 Gbps	-	12	=	=	=	=	•	-
WS-X4724-SFP-E	48 Gbps	-	24	-	-	-	-	•	-
WS-X4748-SFP-E	48 Gbps	-	48	-	-	-	-	•	-
WS-X4712-SFP+E	48 Gbps	-	-	12	-	-	-	•	-

### ■ Power Supply Module for the Cisco Catalyst 4500E Series

SKU	Type	Connectors	Maximum Ou	tput Power (Redundancy Mode)	Maximum PoE Devices (Redundancy Mode)			
SKO	Type	Connectors	Data	PoE	PoE 15.4 W	PoE+ 30 W	UPOE 60 W	
PWR-C45-1000AC	AC	1	1000 W + 40 W	-	-	-	-	
PWR-C45-1300ACV	AC	1	1000 W + 40 W	800 W	48	24	12	
PWR-C45-1400AC	AC	1	1360 W + 40 W	_	-	-	-	
PWR-C45-2800ACV	AC	1	1360 W + 40 W	1400 W	84	43	21	
PWR-C45-4200ACV	AC	2	1360 W + 40 W	1850 W (110 V) / 3700 W (220 V)	223	114	57	
PWR-C45-6000ACV	AC	2	2200 W + 40 W	1850 W (110 V) / 4800 W (220 V)	289	148	74	
PWR-C45-9000ACV	AC	3	1960 W + 40 W	2500 W (110 V) / 7500 W (220 V)	384	232	116	

### ■ Cisco IOS XE Upgrade License for the Cisco Catalyst 4500E Series

SKU	Description
L-C4500E-LB-IP	Bundled IP Base License
L-C4500E-IP-ES	Cisco IOS Enterprise Services License for Supervisor Engine
L-C4500E-LB-ES	Bundled Cisco IOS Enterprise Services License

### Cisco Catalyst 4500E Series Bundle

		Bu	ndle		Upgrade Options			
SKU	Chassis	Supervisor Engine	Line Card	Cisco IOS	WS-X4748-UPOE+E	WS-X45-SUP8-E WS-X4748-RJ45V+E	WS-X45-SUP8-E WS-X4748-UPOE+E	
WS-C4503E-S7L+48V+	WS-C4503-E	WS-X45-SUP7L-E	WS-X4648-RJ45V+E	LAN Base	C4500E-S3-UPOE	-	C4500E-3NR-8E-UPOE	
WS-C4506E-S7L+96	WS-C4506-E	WS-X45-SUP7L-E	WS-X4648-RJ45-E x 2	LAN Base	-		-	
WS-C4506E-S7L+96V+	WS-C4506-E	WS-X45-SUP7L-E	WS-X4648-RJ45V+E x 2	LAN Base	C4500E-S6-UPOE	-	C4500E-6NR-8E-UPOE	
WS-C4507RE-S7L+96	WS-C4507R+E	WS-X45-SUP7L-E	WS-X4648-RJ45-E x 2	LAN Base	-	-	-	
WS-C4507RE+96V+	WS-C4507R+E	WS-X45-SUP7L-E	WS-X4648-RJ45V+E x 2	LAN Base	C4500E-S7-UPOE	C4500E-S7L-S8	C4500E-7R-S8E-UPOE	
WS-C4510RE-S7+96V+	WS-C4510R+E	WS-X45-SUP7-E	WS-X4748-RJ45V+E x 2	LAN Base	C4500E-S7-UPOE	-	-	
WS-C4510RE-S8+96V+	WS-C4510R+E	WS-X45-SUP8-E	WS-X4748-RJ45V+E x 2	LAN Base	C4510RE-S8-UPOE	-	-	

<sup>\*1</sup> Slots 3, 4, 7-10 are 750 W. \*2 Depends on modes of operation (Redundant 1 + 1 Mode, Redundant N + 1 Mode, Combined Mode).

# Cisco Catalyst 4500-X Series

L3 fixed-configuration switches equipped with SFP+ module slots. These switches deliver the same level of performance as the latest supervisor engine of the Cisco Catalyst 4500E Series, while having a 1 RU space-saving and power-thrifty design. These switches can be expanded to accommodate SFP+ module slots using optional Network Modules.

### ■ Highlights

- Equipped with Cisco IOS XE Universal Image (Supports IP Base/Enterprise Services)
- Support for SDN/OpenFlow 1.3
- Supports Cisco VSS (Switching capacity of up to 1.6 Tbps)
- Cisco TrustSec-enabled hardware (MACsec/SGT/SGACL)
- Switching capacity of up to 800 Gbps
- IPv4 throughput of up to 250 Mpps
- IPv6 throughput of up to 125 Mpps
- Network module equipped with 8 SFP+ ports (Optional)

### ■ Cisco Catalyst 4500-X Series

SKU	SFP/SFP+		Cisco IOS	Registered	Registered L3 Routes		t Routes	Cooling For	Power Supply Module	Rack
SKU	Default	Maximum		IPv4	IPv6	IPv4	IPv6	Cooling Fan	Number of slots	Mount
WS-C4500X-16SFP+	16	24*1	IP Base	64K	32K	24K	12K	Front air intake/Rear exhaust	2	1 RU
WS-C4500X-F-16SFP+	16	24*1	IP Base	64K	32K	24K	12K	Rear air intake/Front exhaust	2	1 RU
WS-C4500X-32SFP+	32	40*1	IP Base	256K	128K	32K	32K	Front air intake/Rear exhaust	2	1 RU
WS-C4500X-F-32SFP+	32	40*1	IP Base	256K	128K	32K	32K	Rear air intake/Front exhaust	2	1 RU
WS-C4500X-24X-IPB	24	24	IP Base	64K	32K	24K	12K	Front air intake/Rear exhaust	2	1 RU
WS-C4500X-24X-ES	24	24	Enterprise Services	64K	32K	24K	12K	Front air intake/Rear exhaust	2	1 RU
WS-C4500X-40X-ES	40	40	Enterprise Services	256K	128K	32K	32K	Front air intake/Rear exhaust	2	1 RU

### ■ Network Module for the Cisco Catalyst 4500-X Series

SKU	Description	Number of SFP/SFP+ Ports				
C4KX-NM-8SFP+	Network Module equipped with SFP+ module slots	8				

### ■ Power Supply Module for the Cisco Catalyst 4500-X Series

SKU	Description	Compatible SKU				
C4KX-PWR-750AC-R	750 W AC Front-to-Back Cooling Power Supply Module	WS-C4500X-16SFP+/WS-C4500X-32SFP+/ WS-C4500X-24X-IPB/WS-C4500X-24X-ES/WS-C4500X-40X-ES				
C4KX-PWR-750AC-F	750 W AC Back-to-Front Cooling Power Supply Module	WS-C4500X-F-16SFP+/WS-C4500X-F-32SFP+				
C4KX-PWR-750DC-R	750 W DC Front-to-Back Cooling Power Supply Module	WS-C4500X-16SFP+/WS-C4500X-32SFP+/ WS-C4500X-24X-IPB/WS-C4500X-24X-ES/WS-C4500X-40X-ES				
C4KX-PWR-750DC-F	750 W DC Back-to-Front Cooling Power Supply Module	WS-C4500X-F-16SFP+/WS-C4500X-F-32SFP+				

### ■ Cisco IOS XE Upgrade License for the Cisco Catalyst 4500-X Series

SKU	Description	Compatible SKU				
L-C4500X-16P-IP-ES	Cisco IOS Enterprise Services License for 16/24-port IP Base model	WS-C4500X-16SFP+/WS-C4500X-F-16SFP+/WS-C4500X-24X-IPB				
L-C4500X-IP-ES	Cisco IOS Enterprise Services License for 24-port IP Base model	WS-C4500X-32SFP+/WS-C4500X-F-32SFP+				

<sup>\*1</sup> Network Module for the Cisco Catalyst 4500-X Series is required.

# **Cisco Virtual Switching System (VSS)**

Cisco Virtual Switching System (VSS) is a cluster technology for operating two Cisco Catalyst Switches as one virtual logical switch. Both the Data Plane and Switch Fabric functionalities of the switches comprising a cluster will operate at 100 % performance. It is therefore possible to configure a single logical switch capable of delivering 200% better performance than native Cisco Catalyst Switches. This technology also offers the following benefits in addition to performance improvement:

## • Simple topology (No-loop network with no need for STP)

Since two physical switches are operated as one logical switch, there is no need for a redundancy protocol such as STP between the physical switches.

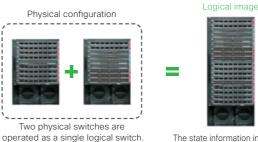
### Single routing instance

The second physical switch will continue to operate in the event when one of the physical switches fails. There will be no service interruption due to switching of networks and/or reconstruction of routing tables.

### Network manageability

The workload of the network administrator will be reduced as he/she only needs to configure and manage one logical switch instead of two physical switches.

Cisco Virtual Switching System (VSS) is supported on the Cisco Catalyst 4500-X/4500E/6500/6800 Series.



The state information including the configuration management routing table are shared using a single Cisco IOS and a single configuration file.

27

# Cisco Catalyst 6500 Series

L3 modular switches equipped with a 3/4/6/7/13-slot chassis. These switches deliver the industry's top-level performance that is suitable for deployment in the core layer, providing integration with a variety of network services including wireless and security and an unmatched level of investment protection.

#### Highlights

- Equipped with Cisco IOS (Supports IP Base/IP Services/Advanced IP Services/ **Advanced Enterprise Services)**
- Supports Cisco VSS (Switching capacity of up to 4 Tbps)
- Supports Cisco TrustSec (MACsec/SGT/SGACL)
- Switching capacity of up to 2.08 Tbps
- Bandwidth of up to 80 Gbps per slot
- IPv4 throughput of up to 780 Mpps (WS-C6513-E)
- IPv6 throughput of up to 390 Mpps (WS-C6513-E)
- Supports various Services Modules (Wireless Services Module 2, ASA Services Module, etc.). Not supported with SUP6T.





### ■ Supervisor Engine for the Cisco Catalyst 6500 Series

SKU	Switching Equipped Equ Capacity PFC M		Equipped	Equipped Uplink Ports		Registered L3 Routes		Registered	
SKU	Capacity	PFC	MSFC	Opilitik Ports	Cisco IOS	IPv4	IPv6	NetFlow	
VS-S2T-10G	2.08 Tbps	PFC4	MSFC5	3 x 1G SFP   2x10G X2	IP Base	256K	128K	512K per PFC4/4XL	
VS-S2T-10G-XL	2.08 Tbps	PFC4XL	MSFC5	3 x 1G SFP   2x10G X2	IP Base	1024K	512K	1024K per PFC4/4XL	
C6800-SUP6T	6 Tbps	PFC4	MSFC6	8 x 1G/10G SFP+   2x40G QSFP	IP Services	256K	128K	512K per PFC4/4XL	
C6800-SUP6T-XL	6 Tbps	PFC4XL	MSFC6	8 x 1G/10G SFP+   2x40G QSFP	IP Services	1024K	512K	1024K per PFC4/4XL	

### ■ Line Card for the Cisco Catalyst 6500 Series & Cisco Catalyst 6807-XL

SKU		Per-slot	Ports						MAC	VSL
DFC4-equipped model	DFC4XL-equipped model	Bandwidth	GE	SFP	SFP/SFP+	10GB-T	X2/SFP+	CFP/QSFP	sec	VSL
WS-X6824-SFP-2T	WS-X6824-SFP-2TXL	20 Gbps	-	24	-	-	-	-	-	-
WS-X6848-TX-2T	WS-X6848-TX-2TXL	40 Gbps	48	-	-	-	-	-	-	-
C6800-48P-TX	C6800-48P-TX-XL	40 Gbps	48	-	-	-	-	-	-	-
WS-X6848-SFP-2T	WS-X6848-SFP-2TXL	40 Gbps	-	48	-	-	-	-	_	-
C6800-48P-SFP	C6800-48P-SFP-XL	40 Gbps	-	48	-	-	-	-	-	-
WS-X6816-10T-2T	WS-X6816-10T-2TXL	40 Gbps	-	-	-	16	-	-	-	•
WS-X6816-10G-2T	WS-X6816-10G-2TXL	40 Gbps	-	-	-	-	16*2	-	-	•
C6800-8P10G	C6800-8P10G-XL	80 Gbps	-	-	8	-	-	2*4	•	•
C6800-16P10G	C6800-16P10G-XL	80 Gbps	-	-	16	-	-	4*4	•	•
C6800-32P10G	C6800-32P10G-XL	80 Gbps*1	-	-	32	-	-	8*4	•	•
WS-X6908-10G-2T	WS-X6908-10G-2TXL	80 Gbps	-	-	-	-	8*2	-	•	•
WS-X6904-40G-2T	WS-X6904-40G-2TXL	80 Gbps	-	-	-	-	16*3	4	•	•

### ■ Power Supply Module for the Cisco Catalyst 6500 Series

CKI	Tomas	0	Maximum	Compatible Chassis							
SKU	Type	Connectors	Output Power	WS-C6503-E	WS-C6504-E	WS-C6506-E	WS-C6509-E	WS-C6509-V-E	WS-C6513-E		
PWR-1400-AC*5	AC	1	1400 W	•	-	-	-	-	=		
PWR-2700-AC/4	AC	1	2700 W	-	•	-	-	-	-		
WS-CAC-3000W	AC	1	3000 W	=	-	•	•	•	•		
WS-CAC-6000W	AC	2	6000 W	-	-	•	•	•	•		
WS-CAC-8700W-E	AC	3	8700 W	-	-	•	•	•	•		
PWR-2700-DC/4	DC	2	2700 W	-	•	-	-	-	=		
WS-CDC-2500W	DC	2	2500 W	-	-	•	•	•	•		
PWR-4000-DC	DC	3	4000 W	-	-	•	•	•	•		
PWR-6000-DC	DC	4	6000 W	-	-	•	•	•	•		

### ■ Fan Tray for the Cisco Catalyst 6500 Series

SKU	Description	SKU	Description
WS-C6503-E-FAN	Fan Tray for WS-C6503-E	WS-C6509-E-FAN	Fan Tray for WS-C6509-E
FAN-MOD-4HS=	Fan Tray for WS-C6504-E	WS-C6509-V-E-FAN	Fan Tray for WS-C6509-V-E
WS-C6506-E-FAN	Fan Tray for WS-C6506-E	WS-C6513-E-FAN=	Fan Tray for WS-C6513-E

### ■ Cisco Catalyst 6500 Series Bundle

SKU	Bundle										
SKU	Chassis	Supervisor Engine	Line Card	Fan tray	Cisco IOS						
VS-C6503E-SUP2T	WS-C6503-E	VS-S2T-10G	-	WS-C6503-E-FAN	IP Services						
VS-C6504E-SUP2T	WS-C6504-E	VS-S2T-10G	-	FAN-MOD-4HS	IP Services						
VS-C6506E-SUP2T	WS-C6506-E	VS-S2T-10G	-	WS-C6506-E-FAN	IP Services						
VS-C6506E-S2T-6816	WS-C6506-E	VS-S2T-10G	WS-X6816-10G-2T x 2	WS-C6506-E-FAN	IP Services						
VS-C6506E-S2T-6904	WS-C6506-E	VS-S2T-10G	WS-X6904-40G-2T x 2	WS-C6506-E-FAN	IP Services						
VS-C6509E-SUP2T	WS-C6509-E	VS-S2T-10G	-	WS-C6509-E-FAN	IP Services						
VS-C6509E-S2T-6816	WS-C6509-E	VS-S2T-10G	WS-X6816-10G-2T x 2	WS-C6509-E-FAN	IP Services						
VS-C6509E-S2T-6904	WS-C6509-E	VS-S2T-10G	WS-X6904-40G-2T x 2	WS-C6509-E-FAN	IP Services						
VS-C6509VE-SUP2T	WS-C6509-V-E	VS-S2T-10G	-	WS-C6509-V-E-FAN	IP Services						
VS-C6513E-SUP2T	WS-C6513-E	VS-S2T-10G	-	WS-C6513-E-FAN	IP Services						

<sup>\*1</sup> Cisco Catalyst 6807-XL supports 160 Gbps. \*2 SFP+ Converter (CVR-X2-SFP10G) is required to mount SFP+ module.
\*3 X2 module is not supported. FourX SFP+ Converter (CVR-CFP-4SFP10G) is required to mount SFP+ module.
\*4 QSFP Active Optical breakout Cable (QSFP-4X10G-AOCxM) or QSFP Converter (CVR-4SFP10G-QSFP on roadmap) is required to mount QSFP module. \*5 Power Entry Module (PEM-20A-AC+) is required.

# Cisco Catalyst 6800 Series

L3 switches optimized for 10/40/100 Gigabit Ethernet. The product lineup includes the fixedconfiguration Cisco Catalyst 6840-X/6880-X Series, the modular Cisco Catalyst 6807-XL, and the Cisco Catalyst 6800ia Series dedicated for Cisco Catalyst Instant Access.

#### ■ Highlights

- Equipped with Cisco IOS (Supports IP Base/IP Services/Advanced IP Services/ Advanced Enterprise Services)
- Supports Cisco VSS (C6807-XL has a switching capacity of up to 22.8 Tbps)
- Supports Cisco TrustSec (MACsec/SGT/SGACL)
- Switching capacity of up to 11.4 Tbps (C6807-XL)
- Bandwidth of up to 880 Gbps per slot (C6807-XL)
- IPv4 throughput of up to 300 Mpps (C6880-X)
- IPv6 throughput of up to 150 Mpps (C6880-X)
- Equipped with 2 Native uplink ports of 40 G QSFP (C6824-X-LE-40G/C6840-X-LE-40G)
- Chassis for the Cisco Catalyst 6840-X Series







	Switching Ports		Maximu	Maximum Ports		Registered L3 Routes		Dogiotorod	Slots for	Rack	
SKU	Capacity	SFP/ SFP+	QSFP	SFP/ SFP+	QSFP	Cisco IOS	IPv4	IPv6	Registered NetFlow	Power Supply Module	Mount
C6816-X-LE	80 Gbps	16	-	16	4*3	IP Services	256K	128K	512K	2	2 RU
C6832-X-LE	160 Gbps	32	-	32	8 <sup>*3</sup>	IP Services	256K	128K	1024K	2	2 RU
C6824-X-LE-40G	160 Gbps	24	2	24 + 8 <sup>*2</sup>	2 + 6*3	IP Services	256K	128K	1024K	2	2 RU
C6840-X-LE-40G	240 Gbps	40	2	40 + 8*2	2 + 10 <sup>*3</sup>	IP Services	256K	128K	1536K	2	2 RU

### ■ Power Supply Module for the Cisco Catalyst 6840-X Series

SKU	Description
C6840-X-750W-AC	750 W AC Power Supply Module
C6840-X-1100W-AC	1100 W AC Power Supply Module
C6840-X-750W-DC	750 W DC Power Supply Module
C6840-X-1100W-DC	1100 W DC Power Supply Module

### ■ Chassis for the Cisco Catalyst 6880-X Series

SKU	Slots for	for Switching		Maximum Ports (equipped with Line Card)		Registered L3 Routes		Registered NetFlow	Slots for Power Supply	Rack Mount
	Port Card	Capacity	SFP +	QSFP*3	IOS	IPv4	IPv6	Netriow	Module	Would
C6880-X-LE	4	2 Tbps	80	20	IP Services	256K	128K	512K	2	4.85 RU
C6880-X	4	2 Tbps	80	20	IP Services	2048K	1024K	512K	2	4.85 RU

### ■ Multi-rate Port Card for the Cisco Catalyst 6880-X Series

SKU	Per-slot	SFP/SFP+	Registered	L3 Routes	Multicas	t Routes	MAC	Compatib	le Chassis
SKU	Bandwidth	SFP/SFP+	IPv4	IPv6	IPv4	IPv6	sec	C6880-X-LE	C6880-X
C6880-X-LE-16P10G	80 Gbps	16	256K	128K	128K	128K	•	•	-
C6880-X-16P10G	80 Gbps	16	2048K	1024K	128K	128K	•	-	•

### ■ Power Supply Module for the Cisco Catalyst 6880-X Series

SKU	Description
C6880-X-3KW-AC	3000 W AC Power Supply Module
C6880-X-3KW-DC	3000 W DC Power Supply Module

### ■ Fan Tray for the Cisco Catalyst 6880-X Series

SKU	Description
C6880-X-FAN	Fan Tray for the Cisco Catalyst 6880-X Series

### Chassis for Cisco Catalyst for 6807-XL

SKU	Slo	ots		Maxim	um Ports (equi	pped with Lin	e Card)		Slots for	Rack
	Supervisor Engine	Line Card	GE	SFP	SFP/SFP+	10GB-T	X2/ SFP+	CFP/QSFP	Power Supply Module	Mount
C6807-XL	2	5	240	240	160	80	80	20/40	4	10 RU

### Supervisor Engine for Cisco Catalyst 6807-XI

SKU	Switching Equipped Equippe		Equipped	Uplink Ports	Cisco IOS	Registered L3 Routes		Registered
SKO	Capacity	Capacity PFC MSFC		Opilitik Forts	Cisco ios	IPv4	IPv6	NetFlow
VS-S2T-10G	2.08 Tbps	PFC4	MSFC5	3 x 1G SFP   2x10G X2	IP Base	256K	128K	512K per PFC4/4XL
VS-S2T-10G-XL	2.08 Tbps	PFC4XL	MSFC5	3 x 1G SFP   2x10G X2	IP Base	1024K	512K	1024K per PFC4/4XL
C6800-SUP6T	6 Tbps	PFC4	MSFC6	8 x 1G/10G SFP+   2x40G QSFP	IP Services	256K	128K	512K per PFC4/4XL
C6800-SUP6T-XL	6 Tbps	PFC4XL	MSFC6	8 x 1G/10G SFP+   2x40G QSFP	IP Services	1024K	512K	1024K per PFC4/4XL

### ■ Power Supply Module for Cisco Catalyst for 6807-XL

= . oo. capp.ycaa.o .	or 0.000 outury 01.01 0007 712
SKU	Description
C6800-XL-3KW-AC	3000 W AC Power Supply Module

### ■ Fan Tray for Cisco Catalyst for 6807-XL

SKU	Description
C6807-XL-FAN	an Tray for Cisco Catalyst 6807-XL

### ■ Cisco Catalyst 6807-XL Bundle

SKU		Bundle									
380	Chassis	Supervisor Engine	Power Supply Module	Fan Tray	Cisco IOS						
C6807-XL-S2T-BUN	C6807-XL	VS-S2T-10G	C6800-XL-3KW-AC x 2	C6807-XL-FAN	IP Services						
C6807-XL-S6T-BUN	C6807-XL	C6800-SUP6T	C6800-XL-3KW-AC x 2	C6807-XL-FAN	IP Services						

### ■ Cisco Catalyst 6800ia Series

	Downlinks		Cisco	MAC		PoE Out	out Ports		Power	Power		Flex	Rack
SKU	GE	SFP / SFP +	IOS	sec	PoE 7.7 W	PoE 15.4 W	PoE + 30 W	UPOE 60 W	Supply	Redundancy	RPS	Stack Plus	Mount
C6800IA-48TD	48	2	_*4	•	-	-	=	-	Fixed AC	-	•	•	1 RU
C6800IA-48FPD	48	2	_*4	•	48	48	24	-	Fixed AC	-	•	•	1 RU
C6800IA-48FPDR	48	2	_*4	•	48	48	24	-	1025 W AC	●*5	•	•	1 RU

<sup>\*1</sup> Cisco Catalyst 6840-X/6880-X Series supports the Cisco IOS IP Services/Advanced Enterprise Services.

\*2 SFP+ direct-attach breakout cable (QSFP-4SFP10G-CUxM, QSFP-4x10G-ACxM) or SFP+ Active Optical breakout Cable (QSFP-4X10G-ACxM) is required to mount SFP/SFP+ module.

\*3 QSFP Converter (CVR-4SFP10G-CQSFP on roadmap) is required to mount QSFP module.

\*4 Integrated with the Instant Access parent switch.

\*5 Power Supply Module for C6800IA-48FPDR (PWR-C2-1025WAC) is required.

# Cisco Catalyst 4500/6500/6800 Series Transition Guide

### ■ Chassis for the Cisco Catalyst 4500 Series

Legacy Models	Current Models
WS-C4503*1	WS-C4503-E
WS-C4506*1	WS-C4506-E
WS-C4507R-E*2	WS-C4507R+E
WS-C4510R-E*2	WS-C4510R+E

### ■ Supervisor Engine for the Cisco Catalyst 4500 Series

Legacy Models	Current Models
WS-X4516-10GE <sup>*4</sup>	WS-X45-SUP7L-E WS-X45-SUP8L-E WS-X45-SUP7-E WS-X45-SUP8-E
WS-X45-SUP6L-E <sup>*5</sup>	WS-X45-SUP7L-E WS-X45-SUP8L-E
WS-X45-SUP6-E*6	WS-X45-SUP7-E WS-X45-SUP8-E

### ■ Line Card for the Cisco Catalyst 4500 Series

Legacy Models	Current Models
WS-X4148-RJ* <sup>7</sup>	WS-X4648-RJ45-E WS-X4748-RJ45-E
WS-X4248-RJ45V*8	WS-X4648-RJ45V+E WS-X4748-RJ45V+E WS-X4748-UPOE+E WS-X4748-12X48U+E
WS-X4306-GB* <sup>9</sup>	WS-X4612-SFP-E WS-X4624-SFP-E WS-X4712-SFP-E WS-X4724-SFP-E WS-X4748-SFP-E
WS-X4418-GB <sup>*10</sup>	WS-X4612-SFP-E WS-X4624-SFP-E WS-X4712-SFP-E WS-X4724-SFP-E WS-X4748-SFP-E
WS-X4506-GB-T* <sup>10</sup>	WS-X4648-RJ45V+E WS-X4748-RJ45V+E WS-X4748-UPOE+E WS-X4612-SFP-E WS-X4624-SFP-E WS-X4712-SFP-E WS-X4724-SFP-E WS-X4748-SFP-E
WS-X4548-GB-RJ45 <sup>*4</sup>	WS-X4648-RJ45-E WS-X4748-RJ45-E
WS-X4524-GB-RJ45V*11	WS-X4648-RJ45V+E WS-X4748-RJ45V+E WS-X4748-UPOE+E WS-X4748-12X48U+E
WS-X4548-GB-RJ45V* <sup>4</sup>	WS-X4648-RJ45V+E WS-X4748-RJ45V+E WS-X4748-UPOE+E WS-X4748-12X48U+E
WS-X4548-RJ45V+*12	WS-X4648-RJ45V+E WS-X4748-RJ45V+E WS-X4748-UPOE+E WS-X4748-12X48U+E
WS-X4648-RJ45V-E <sup>*4</sup>	WS-X4648-RJ45V+E WS-X4748-RJ45V+E WS-X4748-UPOE+E WS-X4748-12X48U+E

### ■ Chassis for the Cisco Catalyst 6500/6800 Series

Legacy Models	Suggested Models
WS-C6503*13	C6807-XL
WS-C6506*13	C6807-XL
WS-C6509*13	C6807-XL
WS-C6509-NEB*14	WS-C6509-V-E
WS-C6509-NEB-A*15	WS-C6509-V-E
WS-C6513*16	WS-C6513-E

### ■ Supervisor Engine for the Cisco Catalyst 6500/6800 Series

Legacy Models	Current Models (PFC4)	Current Models (PFC4XL)
WS-SUP32-GE-3B*17	VS-S2T-10G or C6800-SUP6T	VS-S2T-10G-XL or C6800-SUP6T-XL
WS-SUP32-10GE-3B*17	VS-S2T-10G or C6800-SUP6T	VS-S2T-10G-XL or C6800-SUP6T-XL
WS-SUP720-3B*18	VS-S2T-10G or C6800-SUP6T	VS-S2T-10G-XL or C6800-SUP6T-XL
WS-SUP720-3BXL*18	-	VS-S2T-10G-XL or C6800-SUP6T-XL
VS-S720-10G-3C*19	VS-S2T-10G or C6800-SUP6T	VS-S2T-10G-XL or C6800-SUP6T-XL
VS-S720-10G-3CXL*19	-	VS-S2T-10G-XL or C6800-SUP6T-XL

### ■ Line Card for the Cisco Catalyst 6500/6800 Series

Legacy Models	Current Models (PFC4)	Current Models (PFC4XL)
WS-X6148-FE-SFP*20	WS-X6848-SFP-2T C6800-48P-SFP	WS-X6848-SFP-2TXL C6800-48P-SFP
WS-X6148A-GE-TX*21	WS-X6848-TX-2T	WS-X6848-TX-2TXL
WS-X6548-GE-TX*20	WS-X6848-TX-2T	WS-X6848-TX-2TXL
WS-X6516A-GBIC*20	WS-X6824-SFP-2T	WS-X6824-SFP-2TXL
WS-X6724-SFP*19	WS-X6824-SFP-2T	WS-X6824-SFP-2TXL
WS-X6748-GE-TX*22	C6800-48P-TX	C6800-48P-TX-XL
WS-X6748-SFP*22	WS-X6848-SFP-2T C6800-48P-SFP	WS-X6848-SFP-2TXL C6800-48P-SFP
WS-X6716-10T-3C*19	-	-
WS-X6716-10T-3CXL*19	-	-
WS-X6716-10G-3C*19	WS-X6816-10G-2T C6800-16P10G	-
WS-X6716-10G-3CXL*19	-	WS-X6816-10G-2TXL C6800-16P10G-XL
WS-X6708-10G-3C*22	C6800-8P10G	-
WS-X6708-10G-3CXL*22	-	C6800-16P10G-XL
WS-X6908-10G-2T*22	C6800-8P10G	-
WS-X6908-10G-2TXL*22	-	C6800-16P10G-XL
WS-X6904-40G-2T*22	C6800-16P10G C6800-32P10G	-
WS-X6904-40G-2TXL*22	-	C6800-16P10G-XL C6800-32P10G-XL
WS-X6816-10T-2T*22	-	-
WS-X6816-10T-2TXL*22	-	-

<sup>\*1</sup> Search for EOL6869 at cisco.com. \*2 Search for EOL8168 at cisco.com. \*4 Search for EOL8162 at cisco.com. \*5 Search for EOL9404 at cisco.com. \*6 Search for EOL8975 at cisco.com. \*7 Search for EOL9420 at cisco.com. \*8 Search for EOL9424 at cisco.com. \*9 Search for EOL969 at cisco.com. \*10 Search for EOL730 at cisco.com. \*11 Search for EOL879 at cisco.com. \*12 Search for EOL9426 at cisco.com. \*13 Search for EOL3037 at cisco.com. \*14 Search for EOL6564 at cisco.com. \*15 Search for EOL6720 at cisco.com. \*16 Search for EOL8193 at cisco.com. \*17 Search for EOL7769 at cisco.com. \*18 Search for EOL8147 at cisco.com. \*19 Search for EOL9892 at cisco.com. \*20 Search for EOL7770 at cisco.com. \*21 Search for EOL9058 at cisco.com. \*22 Search for EOL10550 at cisco.com.

# Modules & Accessories

### ■ Cisco Redundant Power System (RPS) 2300

SKU	Description	Compatible Series									
SKU	Description	2960-CX	3560-CX	2960-Plus	2960-X	3650	3850	4500E	4500-X	6500	6800
PWR-RPS2300	Cisco RPS 2300 Chassis	-	-	-	● *1 *2	-	-	-	-	-	●*3
C3K-PWR-750WAC	750 W AC Power Supply Module for Cisco RPS 2300	-	-	-	● *1 *2	-	-	-	-	-	●*3
CAB-RPS2300=	Spare 14-pin RPS Cable for Cisco RPS 2300	-	-	•	-	-	=	-	-	-	-
CAB-RPS2300-E=	Spare 22-pin RPS Cable for Cisco RPS 2300	-	-	-	● *1 *2	-	-	-	-	-	●*3

### ■ Cisco Transceiver Module

SKU	Description		Compatible Series									
SKU	Description	2960-CX	3560-CX	2960-Plus	2960-X	3650	3850	4500E	4500-X	6500	6800	
GLC-GE-100FX	100BASE-FX SFP Module	•	•	•	•	•	•	•	-	•	•	
GLC-T	1000BASE-T SFP Module	-	-	•	•	•	•	•	•	•	•	
GLC-SX-MMD	1000BASE-SX SFP Module (DOM)	•	•	•	•	•	•	•	•	•	•	
GLC-LH-SMD	1000BASE-LX SFP Module (DOM)	•	•	•	•	•	•	•	•	•	•	
GLC-BX-D	1000BASE-BX SFP Module (1490 nm)	•	•	•	•	•	•	•	•	•	•	
GLC-BX-U	1000BASE-BX SFP Module (1310 nm)	•	•	•	•	•	•	•	•	•	•	
GLC-EX-SMD	1000BASE-EX SFP Module	•	•	-	•	•	•	•	•	•	•	
GLC-ZX-SMD	1000BASE-ZX SFP Module	•	•	•	•	•	•	•	•	•	•	
SFP-10G-SR	10GBASE-SR SFP+ Module	-	•	-	•	•	•	•	•	•	•	
SFP-10G-LR	10GBASE-LR SFP+ Module	-	•	-	•	•	•	•	•	•	•	
SFP-10G-LRM	10GBASE-LRM SFP Module	-	•	-	•	•	•	•	•	•	•	
SFP-10G-ER	10GBASE-ER SFP+ Module	-	•	-	•	•	•	•	•	•	•	
X2-10GB-CX4	10GBASE-CX4 X2 Module	-	-	-	-	-	-	•	-	•	●*4	
X2-10GB-LRM	10GBASE-LRM X2 Module	-	-	-	-	-	-	•	-	•	●*4	
X2-10GB-SR	10GBASE-SR X2 Module	-	-	-	-	-	-	•	-	•	●*4	
X2-10GB-LR	10GBASE-LR X2 Module	-	-	-	-	-	-	•	-	•	●*4	
X2-10GB-ER	10GBASE-ER X2 Module	-	-	-	-	-	-	•	-	•	●*4	
X2-10GB-ZR	10GBASE-ZR X2 Module	-	-	-	-	-	-	•	-	•	●*4	
CVR-X2-SFP	TwinGig Converter for X2 Module	-	-	-	-	-	-	•	-	-	-	
CVR-X2-SFP10G	SFP+ Converter for X2 Module	-	-	-	-	-	-	•	-	•	●*4	
CFP-40G-SR4	40GBASE-SR4 CFP Module	-	-	-	-	-	-	-	-	•	●*4	
CFP-40G-LR4	40GBASE-LR4 CFP Module	-	-	-	-	-	-	-	-	•	●*4	
CVR-CFP-4SFP10G	FourX SFP+ Converter for CFP Module	-	-	-	-	-	-	-	-	•	●*4	
CVR-QSFP-SFP10G	SFP/SFP+ Converter for QSFP Module	-	-	-	-	-	-	-	-	•	●*4	
CVR-4SFP10G-QSFP	QSFP Converter for SFP+ Module	-	-	-	-	-	•	•	•	•	●*5	

<sup>1</sup> LAN Lite model does not support stacking. \*2 IP Lite model is not supported. \*3 Cisco Catalyst 6880-Series and Cisco Catalyst 6807-XL are not supported. \*4 Cisco Catalyst 6880-X and Cisco Catalyst 6800ia Series are not supported. \*5 Cisco Catalyst 6800ia Series are not supported.

# Wireless

# Wireless Access Points / Controllers



### **New 802.11ac Wave 2 Cisco Aironet Access Points**

Cisco Aironet 2800/3800 Series are Cisco's latest access points that support IEEE 802.11ac Wave 2 technology, for high-density, enterprise class, future-proof Wireless deployments. With 11ac Wave 2, Cisco Aironet 2800/3800 Series provide a data rate of up to 2.6 Gbps per 5 GHz radio, and even allow to get two radios in the same AP on 5GHz, totalising up to 5.2Gbps, providing the necessary foundation and versatility for enterprise best-inclass and service provider networks to stay ahead of the performance and bandwidth expectations and needs of their wireless users.

#### MU-MIMO

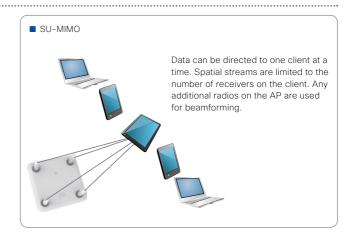
With 11n and 11ac Wave 1, a device can transmit multiple spatial streams at once, but only directed to a single address. For individually addressed frames, only a single device (or user) gets data at a time. This is referred to as SU-MIMO (Single-User Multiple Input and Multiple Output).

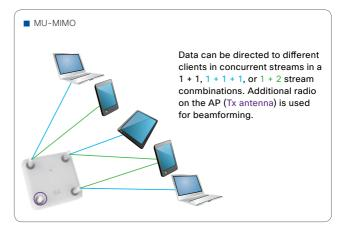
With the advent of 11ac Wave 2, a new technology is defined, called MU-MIMO (Multi-User MIMO). Using this technology, an access point can use its antennas and radio systems to transmit to different clients, all at the same time over the same frequency spectrum. These parallel transmissions improve RF efficiency when client devices also support 11ac Wave 2.

Cisco Aironet 2800 and 3800 Series support  $4 \times 4$  SU-MIMO or MU-MIMO with three spatial streams, and up to 160GHz channels in 5GHz.

### Link Aggregation and NBASE-T

Many switches support links up to 1 Gbps throughput. However, with newer 11ac Wave 2 access points, the potential exists that the access point traffic could exceed 1 Gbps. It is not likely to occur until MU-MIMO and 4 spatial stream 11 ac Wave 2 clients become more commonplace, but, to address this potential issue, Cisco have implemented Link Aggregation into the Cisco Aironet 1850, 2800 and 3800 Series. Link Aggregation is the only method to gain higher throughput on access point that does not support multi-gigabit technologies such as NBASE-T which is supported on the Aironet 3800 Series Access Points, with auto-negociation of 100/1G/2.5G/5G and 10Gigabits Ethernet based on the quality and length of the Ethernet cable used between the switch and the AP.





## Cisco Mobility Express Solution


The Cisco Mobility Express Solution is specifically designed to help small and medium-sized networks easily and cost-effectively deliver enterprise-class wireless access to employees and customers.

Cisco Mobility Express Solution is an on-premise, managed Wi-Fi solution that:

- Provides an easy, over-the-air interface for deployment in under 10 minutes
- Is ideal for small and medium-sized deployments of up to 25 access points and 500 clients
- Is supported on Cisco Aironet 3800/2800/1850/1830 Series
- Can control other access points, such as Cisco Aironet 1700/2700/ 3700 Series



In the Cisco Mobility Express Solution, one access point (AP), running the Cisco Mobility Express wireless controller, is designated as the master AP. Other access points, referred to as subordinate APs, associate to this master AP. The master AP operates as a wireless controller, to manage and control the subordinate APs, and also operates as an access point to serve clients. The subordinate APs behave as normal lightweight access points to serve clients.



## Why Cisco?

## Robust Stability

Cisco was one of the first corporations to foresee that wireless LAN would eventually either replace wired LAN or occupy the same position as wired LAN. In order for this transition to occur, high-speed communication was one of the primary requirements for wireless LAN. Cisco Wireless products are the best acheiving products on the market, with IEEE 802.11ac PHY rates of 2.6 Gbps. However, high-speed communication alone is not enough to promote the use of wireless LAN in business. In addition to providing a high level of reliability without security risks such as information leakage and data theft, it is critical that wireless LAN has the required stability to ensure that user convenience is not compromised by factors such as impaired or broken communications. Cisco has developed a wide array of technologies and solutions to address such needs. Cisco's wireless products provide unparalleled stability based on over 15+ years of development achievements.

- Stability is pursued from the hardware design phase, including the use of custom chips.
- Radio interference is avoided intelligently based on reliable information related to the "type", "location", "impact range" and "degree of impact" of the source of interference.

- Automatic calibration is performed in areas where service is unavailable.
   In the unlikely event of failure of a wireless access point, a neighboring wireless access point takes its place automatically.
- Performance and stability of conventional IEEE 802.11a/g/n clients are enhanced as well, not just the IEEE 802.11ac clients.
- Dual-band compatible clients are automatically guided to a clean, interference-free 5 GHz band.
- Cisco verifies the compatibility with a wide array of vendors through the Wi-Fi Alliance certification as well as proprietary certification programs.

## Unparalleled Level of Visualization

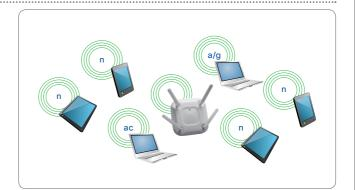
Radio waves are invisible, and this fact can often cause a nightmare for wireless LAN network administrators. Potential problems related to the radio environment may include "The communication speed is slowing down without any known cause", "Some kind of interference is occurring but its level of impact is unknown", etc. Visualization of wireless LAN is therefore one of the important trends today. Cisco's wireless access points incorporate a dedicated custom chip which functions as a measuring instrument and/or analyzer for the radio wave environment. Unlike the software-based data used in competitors' products, Cisco visualizes the radio wave intensity and type, location, impact range and degree of impact of the interference source in great precision and detail, based on highly accurate hardware-based data. The quality of the radio wave can also be visualized using this data. Visualization also includes identification of protocols and applications in the wireless LAN, making it "completely transparent" and significantly enhancing the network manageability.

Quantifying and Graphically Visualizing the Radio Wave Quality (AQ) in a Floor Map



## Cisco ClientLink 4.0

In a mixed environment with low-speed clients (e.g. IEEE 802.11a/g clients) and high-speed clients (e.g. IEEE 802.11n/ac clients), the communication performance of the entire wireless LAN network will be dragged down by the slower clients. The Cisco ClientLink technology implemented on Cisco Aironet Access Points uses the signal processing expansion function, which is embedded in the chipset, to analyze the uplink communication signals from the client and strengthen/optimize the downlink communication signals to enhance the communication performance of low-speed clients. Cisco ClientLink 4.0 implemented on the Cisco Aironet 2800/3800 Series use the fourth antenna of the access points to also enhance the communication performance of IEEE 802.11n-compatible clients supporting up to three data streams, including the iPhone, iPad and latest laptops, as well as 802.11ac Wave 1 and Wave 2. The communication performance of all IEEE 802.11 compatible clients is enhanced without implementing special hardware or software on the client side.



## Cisco CleanAir

Cisco CleanAir is an innovative technology for the Controller-based Wireless Solution that enables construction of self-recovering, self-optimizing wireless I AN environments.

In conventional technologies, the network administrators were required to move around carrying a sensor-equipped laptop in order to identify the source of radio interference. In Cisco CleanAir, Cisco Aironet Access Points with builtin ASIC (a dedicated custom chip) serve the roles of a measuring instrument and an analyzer for the wireless environment; and the data obtained from the Cisco Aironet Access Points are presented in a visualized manner. This enables network administrators to identify the cause of a problem and fix it promptly and efficiently. This technology also offers the wireless resource

management function which alleviates problems by automatically optimizing the frequency band after detecting a radio interference.

Cisco CleanAir can be implemented for the following products:

- Cisco Aironet 1570/1700/2700/3700/2800/3800: Collects data by detecting and categorizing the radio interference in wireless LAN network.\*1
- Cisco Wireless Controller: Analyzes the collected data to identify the cause and dynamically optimizes the entire wireless LAN network.
- Cisco Mobility Service Engine (MSE): Tracks wireless LAN devices and collects the location information and the radio interference range.
- Cisco Prime Infrastructure: Visualizes the entire wireless LAN environment.

<sup>\*</sup> Cisco Aironet 1700 support Cisco CleanAir Express in AireOS 8.0 or later. Aironet 1570/2700/3700 Series support the 80 MHz channel bandwidth of IEEE 802.11ac. 2800/3800 up to 160MHz.

## **Cisco Connected Mobile Experiences (CMX) Solutions**

Cisco Connected Mobile Experiences (CMX) is a revolutionary solution that collects and analyzes the location of wireless LAN (Wi-Fi) devices such as smartphones and tablets for business utilization. This solution supports the monetization of wireless LAN in a wide range of sectors including retail, services, transportation, healthcare, education, and government offices. This solution already has an excellent deployment track record overseas. Cisco CMX provides the services described below.

### ■ Location Analysis

This function anonymously detects and traces Wi-Fi device signals to obtain, aggregate and visualize the number of Wi-Fi users and their movement for analysis.

In the Copenhagen Airport case study, for example, this function enabled analysis of the general movement route and staying area/time of travelers (i.e. Wi-Fi users) during their departure and arrival, enabling better understanding of their different behavior patterns. This has enabled optimization of personnel allocation based on crowding and adjustment of the facility layout for improved customer convenience, helping to deliver services that guarantee high levels of customer satisfaction in a cost-effective manner. This function has also facilitated effective attraction of customers through optimization of the advertisement layout, contributing to bursting the earnings of duty free shops and tenant stores.

### Offering a Variety of Analysis Methods including Traffic Line Information and Residence Time



### Customer Engagement

The ability to capture new and keep existing customers by delivering more value is essential to continued growth in all industries. Cisco CMX allows customers mobile users to connect through your onsite wireless LAN. It opens a direct channel of communication that lets you better understand and deliver what your guests want. When you more effectively engage your mobile users, you can:

- Increase loyalty of existing customers and attract new customers by providing them with a personalized experience
- Heighten the guest experience by providing wireless access and key information during their journey
- Increase brand exposure through social media check-in and feed streaming
- Increase visitor satisfaction by helping them make decisions more aligned with their needs

#### ■ Venue Efficiency

By helping you better understand how your visitors actually behave while at your site, Cisco CMX helps you make the best use of your floor plan. With this improved insight, you can:

- Determine the most trafficked locations to position advertisements, products or services
- Adjust venue layout to optimize traffic flow in periods of high use
- Staff service locations to accommodate visitor flows and time of day
- Evaluate impact of floor plan adjustments

For your customers and your business, the Cisco CMX solution can deliver the right information at the right time.

### Cisco CMX for Facebook Wi-Fi

Cisco has also begun a new Cisco CMX service called Cisco CMX for Facebook Wi-Fi in collaboration with Facebook. In hotels and shops that are deploying this service, Wi-Fi users can use free wireless LAN by checking in with the facility using the facility's wireless network. This solution not only

improves user convenience but also offers a variety of business benefits including better customer recognition thanks to the increased number of check-ins and marketing based on the customer information collected anonymously by Facebook.

### ■ Cisco CMX Cloud NEW

Cisco CMX Cloud revolutionizes the delivery of wireless guest access and in-venue analytics, integrating seamlessly with Cisco wireless infrastructure. This cloud-delivered Software-as-a-Service (SaaS) offering is quick to deploy and intuitive to use. The affordable subscription-billing model helps reduce initial investments in equipment (capital expenditures [CapEx]) and IT resources. Ultimately, this solution accelerates how wireless infrastructure can deliver business outcomes by:

- Detecting all Wi-Fi devices in the venue and providing analytics on their presence, including dwell times, new vs. repeat visitors, and peak times
- Providing an easy-to-use guest-access solution for visitors through a custom portal using various authentication methods including social, self-registration, and Short Message Service (SMS)
- Engaging visitors directly on the guest portal page or mobile app with location-based content

### ■ Cisco Connected Mobile Experiences Cloud

 SKU
 Description
 SKU
 Description

 AIR-CMX-SVC-CX<sup>1</sup>
 CMX Cloud Connect.
 AIR-CMX-SVC-CPAX<sup>1</sup>
 CMX Cloud Connect with Presence Analytics.



Different Deployment Options, Same Software

## **Wireless Product Line**

### Cisco Aironet Access Points

### ■ Indoor Access Points

All indoor models of the Cisco Aironet Access Points are compatible with the IEEE 802.11 standards including IEEE 802.11a/b/g/n and the latest standard IEEE 802.11ac which provides throughput up to 2.6 Gbps (some models are 802.11ac Wave2 compatible). A wide lineup of models are available including: (1) Lightweight compact models featuring a streamlined body with built-in antenna and integrated LAN/power cable using PoE (Power over Ethernet) for stylish installation without spoiling the aesthetics of the office; (2) Heavy-duty models with a wide selection of external antennas and featuring a rigid metal  $\,$ chassis to support a wide range of operating temperatures for use in factories, warehouses and stores where environmental requirements are strict; and (3) High-performance models for telecommuters and satellite offices offering the same level of security and network services as the headquarters office.



See page 36 to 37 for details.

#### Outdoor Access Points

The outdoor models of the Cisco Aironet Access Points deliver high-speed and stable wireless LAN environments in various locations such as in a massive city-size area, inside a company building, a factory ground, or a mining field. Featuring a chassis with IEC IP67 waterproof and NEMA Type 4X certified outdoor dust/rust resistance, a wide lineup of outdoor models is available to meet the diversifying customer needs in the harshest of environments. Available models include the lightweight compact model with a polished exterior design that blends into the surrounding environment, the PoE power supplying model capable of powering surveillance cameras, and the model with built-in cable modem for utilizing the existing cable network.



See page 38 for details.



## Cisco Wireless Controller

Cisco Wireless Controller is a platform that enables centralized management of multiple Cisco Aironet Access Points including remote bases. This platform automates the configuration management required for deploying/adding Cisco Aironet Access Points to reduce the workload of the network administrator, as well as provide the control functions needed to establish a stable wireless LAN environment. The control functions include load balancing of Cisco Aironet Access Points and prompt and dynamic response to changes in the wireless environment.



See page 41 to 42 for details.



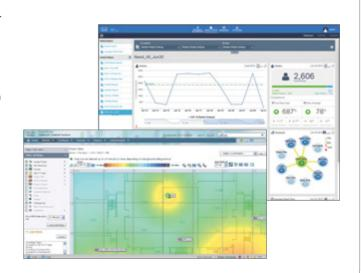
# **Mobility Services**

Cisco Mobility Engine (MSE) delivers a wide range of mobility services such as collecting the location of mobile devices, the presence of devices, and help easily create portals for customized Guest Access that looks professional. You can opt for CMX (Customer Mobile Experiences) on the MSE or from the Cloud for Presence Analytics and Guest as a Service.

MSE also supports the Adaptive Wireless Detection Protection System (aWIPS) to analyze over-the-air attacks on your wireless network.



See page 43 for details.



# **Cisco Aironet Access Points**

	11n, S	U-MIMO	11ac Wave	1, SU-MIMO		11ac Wave 2	, MU-MIMO	
	2 st	reams	2 streams	3 streams	2 streams		3 streams	
2 Tx / 2 Rx Antennas	Cisco Aironet 700 Series	Cisco Aironet 700 W Series						
3 Tx / 3 Rx Antennas			Cisco Aironet 1700 Series		Cisco Aironet 1830 Series* <sup>2</sup>			
3 Tx / 4 Rx Antennas				Cisco Aironet 2700 Series				
4 Tx / 4 Rx Antennas				Cisco Aironet 3700 Series		Cisco Aironet 1850 Series*3	Cisco Aironet 2800 Series	Cisco Aironet 3800 Series

#### ■ Cisco Aironet Indoor Access Points

All models of Cisco Aironet Indoor Access Points are compatible with the IEEE 802.11n standard; and some models are also compatible with IEEE 802.11ac delivering high-speed and stable wireless LAN environments with a theoretical maximum throughput of between 300 Mbps and 2.6 Gbps. A broad selection of models is available for various installation environments and network requirements.

- Built-in antenna model: These models feature a streamlined body and an integrated LAN/power cable using PoE (Power over Ethernet) for stylish installation without spoiling the aesthetics of the office.
- External antenna model: These models feature a rigid metal chassis and support a wide range of operating temperatures for use in factories, warehouses and stores where environmental requirements are very strict. A wide selection of antennas are available for these models to suit different installation environments (Refer to page 39-40 for details on the Cisco Aironet Antennas).

There are two types of models for Cisco Aironet Indoor Access Points: **Standalone** and **Controller-based** models. The Controller-based models are designed to operate in linkage with the **Cisco Wireless Controller**.

#### Highlights

- IEEE 802.11n-compatible (All models)
- IEEE 802.11ac Wave 1 (Cisco Aironet 1700/2700/3700 Series)
- IEEE 802.11ac Wave 2 (Cisco Aironet 1830/1850/2800/3800 Series)
- Supports 2.4 GHz/5 GHz dual-band (All models)
- Supports Cisco CleanAir Express (Controller-based models of the Cisco Aironet 1700 Series)
- Supports Cisco CleanAir (Controller-based models of Cisco Aironet 2x00/3x00 Series, refer to page 33 for details on the technology)
- Supports Cisco OfficeExtend (Controller-based models, excluding some models)
- Supports Cisco ClientLink (excluding some models, refer to page 33 for details on the technology)
- Supports Cisco BandSelect (Controller-based models, excluding some models)

For details on Cisco Aironet Indoor Access Points, visit the following Web site:



\*1 2 Tx / 3 Rx Antennas. \*2 2.4 GHz: 3 Tx / 3 Rx Antennas with 2 streams SU-MIMO. 5 GHz: 3 Tx / 3 Rx Antennas with 2 streams SU-MIMO or 2 streams MU-MIMO \*3 2.4 GHz: 3 Tx / 4 Rx Antennas with 3 streams SU-MIMO. 5 GHz: 4 Tx / 4 Rx Antennas with 3/4 streams SU-MIMO or 3 streams MU-MIMO.

### **IEEE 802.11ac**

IEEE 802.11ac is the successor of IEEE 802.11n, which is the current mainstream wireless standard. It outperforms typical 1 GE wired LAN with a maximum theoritical throughput of 6.9 Gbps, compared against the theoretical maximum throughput of 600 Mbps of 11n. 11ac achieves higher communication speeds by strengthening the following three elements:

- Higher density modulation method: Increased from 64QAM to 256QAM (11n)
- Expansion of channel bonding: Increased from 40 MHz max. (11n) to 80 MHz max. (11ac Wave 1) or up to 160 MHz (11ac Wave 2, AP2800/3800)
- Further evolved MIMO (Multiple Input Multiple Output): Increased the
  maximum number of data streams in 11n from 4 to 8 and upgraded
  the simultaneous communication capability from 1:1 to 1:n (MultiLlor MIMO)

Among Ciscos' wireless access points, the Cisco Aironet 1800/2800/3800 Series are 802.11ac Wave 2 access points, while the Cisco Aironet 1570/2700/3700 Series are 802.11ac Wave 1.

Not all 11ac-compatible access points are created equal. Cisco has added Cisco High Density Experience (HDX) technology to the Cisco Aironet 1570/2700/3700/2800/3800 Series to handle the increased performance and density expected in these networks. Cisco HDX provides performance tuning,

RF interference mitigation, spectrum monitoring, and roaming optimization for high client density networks.

### ■ IEEE 802.11n/ac Specification Comparison

.....

·									
Standard	d/Number of	Theoretical Maximum Throughput							
Data	Streams	20 MHz	z 40 MHz 80 MHz 160 M						
	1 stream	72 Mbps	150 Mbps	-	-				
IEEE	2 streams	144 Mbps	300 Mbps	-	-				
802.11n	3 streams	216 Mbps	450 Mbps	-	-				
	4 streams	288 Mbps	600 Mbps	-	-				
	1 stream	-	200 Mbps	433 Mbps	866 Mbps				
	2 streams	-	400 Mbps	866 Mbps	1733 Mbps				
	3 streams	-	600 Mbps	1299 Mbps	2600 Mbps				
IEEE	4 streams	-	800 Mbps	1733 Mbps	3466 Mbps				
802.11ac	5 streams	-	1000 Mbps	2166 Mbps	4333 Mbps				
	6 streams	-	1200 Mbps	2599 Mbps	5200 Mbps				
	7 streams	-	1400 Mbps	3033 Mbps	6066 Mbps				
	8 streams	-	1600 Mbps	3466 Mbps	6933 Mbps				

# What is Meant by a "x" Included in the SKU

Correspondence table of symbols and countries of the "x" that is included in the SKU is as follows.

#### ■ Standalone Access Points\*

Country	EU*	Egypt	Ghana	Iceland	Iraq	Israel	Kazakhstan	Kenya	Lebanon	Morocco	Nigeria	Russia	Saudi Arabia	South Africa	Switzerland	Tunisia	Turkey	Ukraine	U.A.E
Х	E	- 1	E	E	E	1	E	E	E	I	E	R	E	E	E	E	E	E	E

#### ■ Controller-based Indoor Access Points\*

Country	EU*	Egypt	Ghana	Iceland	Iraq	Israel	Kazakhstan	Kenya	Lebanon	Morocco	Nigeria	Russia	Saudi Arabia	South Africa	Switzerland	Tunisia	Turkey	Ukraine	U.A.E	
Х	E	- 1	Е	E	E	1	E	Е	E	- 1	Е	R	E	Е	E	E	Е	Е	Е	

#### ■ Controller-based Outdoor Access Points\*1

Country	EU*	Egypt	Ghana	Iceland	Iraq	Israel	Kazakhstan	Kenya	Lebanon	Morocco	Nigeria	Russia	Saudi Arabia	South Africa	Switzerland	Tunisia	Turkey	Ukraine	U.A.E
Х	Е	С	Е	E	M	1	E	E	E		E	R	M	E	E	Е	Е	E	C, M

#### ■ Controller-based Universal Access Points\*

Country	EU*	Egypt	Ghana	Iceland	Iraq	Israel	Kazakhstan	Kenya	Lebanon	Morocco	Nigeria	Russia	Saudi Arabia	South Africa	Switzerland	Tunisia	Turkey	Ukraine	U.A.E
Х	UX	UX	UX	UX	UX	-	-	UX	UX	UX	UX		UX	UX	UX	UX	UX	UX	UX

Customers are responsible for verifying approval for use in their individual countries. To verify approval that corresponds to a particular country, see http:// www.cisco.com/go/aironet/compliance. \*The EU countries are: Austria, Belgium, Bulgaria, Croatia, Republic of Cyprus, Czech Republic, Denmark, Estonia, Finland, France, Germany, Greece, Hungary, Ireland, Italy, Latvia, Lithuania, Luxembourg, Malta, Netherlands, Poland, Portugal, Romania, Slovakia, Slovenia, Spain, Sweden and the UK

#### ■ Cisco Aironet 2800/3800 Series

_ 0.000 / 0 2000 / 00													
SKU	ME	Controller	Clean	Office	Clientlink	Band	IEEE	802	2.4 GHz	5 GHz /	GE	PoE+	Antenna
SKO	Master	based	Air	Extend	4.0	Select	11n	11ac W2	2.4 GHZ	Dual 5GHz	ports	(PD)	Antenna
AIR-AP2802I-x-K9C	● *7	•	•	-	•	•	•	•	•	●/●	2	Required	Built-in
AIR-AP3802I-x-K9C	● *7	•	•	-	•	•	•	•	•	•/•	2 *1	• or DC	Built-in
AIR-AP2802E-x-K9C	● * <sup>7</sup>	•	•	-	•	•	•	•	•	● / ●	2	Required	External
AIR-AP3802E-x-KC	• *′	•	•	-	•	•	•	•	•	•/•	2 *1	or DC	External

#### ■ Cisco Aironet 700 Series

SKU	Stand	Controller	Clean	Office	Client	Band	IEEE	802	2.4 GHz	5 GHz	GE	PoE	Antonno
SKU	alone	based	Air	Extend	Link	Select	11n	11ac	2.4 GHZ	5 GHZ	ports	(PD)	Antenna
AIR-CAP702W-x-K9	_*3	•	-	-	-	•	•	-	•	•	4 *4	●* <sup>2</sup>	Built-in
AIR-CAP702I-x-K9	-	•	-	-	-	•	•	-	•	•	1	●*2	Built-in

#### ■ Cisco Aironet 1700 Series

SVII	Stand	Controller	Clean	Office	Client	Band	IEEE	802	2.4 GHz	E CU-	GE	PoE	Antonno
SKU	alone	based	Air	Extend	Link	Select	11n	11ac	2.4 GHZ	5 GHZ	ports	(PD)	Antenna
AIR-CAP1702I-x-K9	_*3	•	●*5	•	-	•	•	•	•	•	2 *6	●*2	Built-in

#### ■ Cisco Aironet 1830 Series

SKU	ME	Controller	Clean	Office	Client	Band	IEEE	802	2.4 GHz	5 GHz	GE	PoE	Antenna
SKO	Master	based	Air	Extend	Link	Select	11n	11ac W2	2.4 UHZ	3 GI 12	ports	(PD)	Antenna
AIR-AP1832I-x-K9C	● *7	-	-	-	-	•	•	•	•	•	1	● *2 *8	Built-in
AIR-AP1832I-UXK9C	● <sup>*7</sup>	-	-	-	-	•	•	•	•	•	1	● *2 *8	Built-in
AIR-AP1832I-x-K9	-	•	-	-	-	•	•	•	•	•	1	● *2 *8	Built-in
AIR-AP1832I-UXK9	-	•	-	-	-	•	•	•	•	•	1	● *2 *8	Built-in

#### ■ Cisco Aironet 1850 Series

SKU	ME	Controller	Clean	Office	Client	Band	IEEE	802	2.4 GHz	5 GHz	GE	PoE	Antenna
SKU	Master	based	Air	Extend	Link	Select	11n	11ac W2	2.4 GHZ	5 GHZ	ports	(PD)	Antenna
AIR-AP1852I-x-K9C	● *7	-	-	-	-	•	•	•	•	•	2 *6	● *2 *9	Built-in
AIR-AP1852E-x-K9C	● * <sup>7</sup>	-	-	-	-	•	•	•	•	•	2 *6	● *2 *9	External
AIR-AP1852I-UXK9C	● * <sup>7</sup>	-	-	-	-	•	•	•	•	•	2 *6	● *2 *9	Built-in
AIR-AP1852E-UXK9C	● * <sup>7</sup>	-	-	-	-	•	•	•	•	•	2 *6	● *2 *9	External
AIR-AP1852I-x-K9	-	•	-	-	-	•	•	•	•	•	2 *6	● *2 *9	Built-in
AIR-AP1852E-x-K9	-	•	-	-	-	•	•	•	•	•	2 *6	● *2 *9	External
AIR-AP1852I-UXK9	-	•	-	-	-	•	•	•	•	•	2 *6	● *2 *9	Built-in
AIR-AP1852E-UXK9	-	•	-	-	-	•	•	•	•	•	2 *6	● *2 *9	External

#### Cisco Aironet 2700 Series

- 01000 / til 0110t 2 / 00 00	1100												
SKII	Stand	Controller	Clean	Office	Client	Band	IEEE	802	2.4 GHz	5 GHz	GE	PoE	Antonno
SKU	alone	based	Air	Extend	Link	Select	11n	11ac	2.4 GHZ	5 GHZ	ports	(PD)	Antenna
AIR-CAP2702I-x-K9	_*3	•	•	•	•	•	•	•	•	•	2 *6	●*2 *10	Built-in
AIR-CAP2702E-x-K9	_*3		•	•	•	•	•	•	•	•	2 *6	●*2 *10	External

#### ■ Cisco Aironet 3700 Series

SKU	Stand	Controller	Clean	Office	Client	Band	IEEE	802	2.4.011=	5 GHz	GE	PoE	Antonno
SKU	alone	based	Air	Extend	Link	Select	11n	11ac	2.4 GHZ	5 GHZ	ports	(PD)	Antenna
AIR-CAP3702I-x-K9	_*3	•	•	•	•	•	•	•	•	•	1	●*2 *10	Built-in
AIR-CAP3702E-x-K9	_*3	•	•	•	•	•	•	•	•	•	1	●*2 *10	External
AIR-CAP3702P-x-K9	_*3	•	•	-	•	•	•	•	•	•	1	●*2 *10	External

#### ■ Cisco Hyperlocation Solution for the Cisco Aironet 3700 Series

SKU	Description	SKU	Description
AIR-RM3010L-x-K9=	Hyperlocation Module with Advance Security.	AIR-ANT-LOC-01=	Hyperlocation Antenna, Model 1, Attached Omni.

<sup>\*1</sup> One NBASE-T/mGIG port included. \*2 The Cisco Aironet Power Supply Option is required when not using PoE receiving (Refer to page 40 for details). \*3 Migration to the standalone model is supported via software. 
\*4 PoE power supplying GE x 1 is included. \*5 Cisco CleanAir Express is supported in Cisco AireOS 8.0 or higher. \*6 AUX x 1 is included. \*7 Supported in Cisco Mobility Express software. 
\*8 Full features are supported when powered via PoE+, AIR-PVMRINJ4= or AIR-PVMR-C=. (If PoE is the source of power, the USB port is disabled). 
\*9 Full features are supported when powered via PoE+, AIR-PVMRINJ4= or AIR-PVMR-C=. (If PoE is the source of power, the Cisco Aironet 1852E 2.4-GHz radio will shift to 2 x 3 from 3 x 4, and the AUX and USB port are disabled).

<sup>\*1</sup> Not all models available for all regulatory domains. Not all regulatory domains have been approved. As they are approved, the SKU will be available on the Global Price List.

<sup>\*10</sup> Full features are supported when powered via PoE+, AIR-PWRINJ4= or AIR-PWR-B=. (If PoE is the source of power, the Cisco Aironet 2702 2.4/5-GHz radios will shift to 3 x 3 from 3 x 4, the Cisco Aironet 3702 2.4/5-GHz radios will shift to 3 x 3 from 4 x 4).

# **Outdoor Access Points**

#### ■ Cisco Aironet Outdoor Access Points

The Cisco Aironet Outdoor Access Points deliver high-speed and stable wireless LAN environments in various locations such as in a massive city-size area, inside a company building, a factory ground, or a mining field.

Featuring a chassis with IEC IP67 waterproof and NEMA Type 4X certified outdoor dust/rust resistance, a wide lineup of outdoor models is available to meet the diversifying customer needs in the harshest of environments.

- Built-in antenna models: Cisco Aironet 1532I and Cisco Aironet 1572IC4 have a polished exterior design that blends into the surrounding environment.
- External antenna models: A wide selection of antennas are available for Cisco Aironet 1532E and Cisco Aironet 1572EAC/EC to suit different installation environments (Refer to page 47-48 for details on the Cisco Aironet antennas).
- Built-in cable modem models: Cisco Aironet 1572IC incorporate a cable modem that is compatible with DOCSIS 3.0, an international standard for communication services via coaxial cables used for cable television, etc.

#### Highlights

- IEC IP67 waterproof (All models)
- NEMA Type 4X certified outdoor dust/rust resistance (Cisco Aironet
- Designed for hazardous environments, certified Class 1 Div2/Zone2 enclosure from third-party vendors (for all models). Or directly use
- Supports GPS (Cisco Aironet 1570 Series) \*1
- IEEE 802.11n compatible (All models)
- IEEE 802.11ac compatible (Cisco Aironet 1570 Series)
- Supports 2.4 GHz/5 GHz dual-band (All models)
- Supports Cisco CleanAir (Cisco Aironet 1570 Series, Refer to page 41 for details on the technology)
- Supports ClientLink (Cisco Aironet 1570 Series, Refer to page 41 for details on the technology)
- Supports Cisco BandSelect (All models)
- Supports Cisco High Density Experience (HDX) (Cisco Aironet 1570 Series)







Cisco Aironet 1532I



Cisco Aironet 1572IC

Cisco Aironet 1572EAC/EC

Model Name	Dimensions (Height x Width x Depth)	Maximum Weight
Cisco Aironet 1532I	10.16 x 17.78 x 22.86 cm	2.27 kg
Cisco Aironet 1532E	10.16 x 17.78 x 25.40 cm	2.49 kg
Cisco Aironet 1572IC	29.97 x 20.07 x 20.07 cm	5.22 kg
Cisco Aironet 1572EAC	29.97 x 20.07 x 16.00 cm	6.12 kg
Cisco Aironet 1572EC	29.97 x 20.07 x 16.00 cm	6.12 kg

#### Cisco Aironet 1530 Series

Clean	Clier	ntLink	Band		Ports			Pov	ver Sup	ply Opt	ions			Antennas		
SKU	Air	2.0	3.0	Select	GE	SFP	Cable	AC	DC	PoE (PSE)	PoE (PD)	UPOE (PD)	PoC (PD)	Built-in Dual-band	External Dual-band	External Single-band
AIR-CAP1532I-x-K9	-	-	-	•	2	-	-	-	•	-	-	●*4	-	3*2	-	-
AIR-CAP1532E-x-K9	-	-	-	•	2	-	-	-	•	-	•*4	-	-	-	2	2 + 2

#### ■ Cisco Aironet 1570 Series

	Clean	Clien	ıtLink	Band		Ports			Pov	er Sup	ply Opt	ions			Antennas	
SKU	Air	2.0	3.0	Select	GE	SFP	Cable	AC	DC	PoE (PSE)	PoE (PD)	UPOE (PD)	PoC (PD)	Built-in Dual-band	External Dual-band	External Single-band
AIR-AP1572ICn-x-K9*3	•	-	•	•	2	1	1	-	•	-	-	-	•	4	-	-
AIR-AP1572EAC-x-K9	•	-	•	•	2	1	-	•	•	•*4	-	•	-	-	4	2 + 2
AIR-AP1572ECn-x-K9 <sup>*3</sup>	•	-	•	•	2	1	1	-	•	-	-	-	•	-	4	2 + 2

<sup>1</sup> GPS Antenna (AIR-ANT-GPS-1) is required. \*2 2.4 GHz: 3 Tx / 3 Rx Antennas with 3 streams. 5 GHz: 2 Tx / 3 Rx Antennas with 2 streams.

\*3 If "n" is "1", Diplex Filter split of: 5-42/88-1000 MHz. If "n" is "2", Diplex Filter split of: 5-85/108-1002 MHz. If "n" is "3", Diplex Filter split of: 5-65/108-1002 MHz. \*4 PoE+ power supply is supported.

# Cisco Aironet Antennas and Accessories

#### ■ Cisco Aironet 2.4 GHz Omni-directional Antenna

SKU	Installation/Dimensions	Gain (dBi)
AIR-ANT2420V-N	12.70 x 2.54 cm	2.0
AIR-ANT2450V-N	27.94 x 2.54 cm	5.0
AIR-ANT2455V-N	31.75 x 2.54 cm	5.5
AIR-ANT2480V-N	49.53 x 2.22 cm	8.0

#### ■ Cisco Aironet 2.4 GHz Directional Antenna

SKU	Installation/Dimensions/Weight	Gain (dBi)
	Patch 19.81 x 19.81 x 3.05 cm 0.61 kg	13.0

#### ■ Cisco Aironet Dual-band Omni-directional Antenna

SKU	Installation/Dimensions/Weight	Gain (dBi)
AIR-ANT2524V4C-R	Ceiling mount 18.42 x 18.42 x 2.54 cm 0.59 kg	2.0 (2.4 GHz) 4.0 (5 GHz)
AIR-ANT2544V4M-R	Wall mount 55.37 x 16.00 cm 0.67 kg	4.0 (2.4 GHz) 4.0 (5 GHz)
AIR-ANT2547V-N	28.19 x 3.18 cm 170 g	4.0 (2.4 GHz) 7.0 (5 GHz)
AIR-ANT2547VG-N	28.19 x 3.18 cm 170 g	4.0 (2.4 GHz) 7.0 (5 GHz)
AIR-ANT2568VG-N	37.59 x 3.81 cm 204 g	6.0 (2.4 GHz) 8.0 (5 GHz)

#### ■ Cisco Aironet 5 GHz Omni-directional Antenna

SKU	Installation/Dimensions	Gain (dBi)
AIR-ANT5140V-N	12.70 x 2.54 cm	4.0
AIR-ANT5175V-N	29.59 x 2.54 cm	7.5
AIR-ANT5180V-N	27.94 x 2.54 cm	8.0

#### ■ Cisco Aironet 5 GHz Directional Antenna

SKU	Installation/Dimensions/Weight	Gain (dBi)
	Patch 19.81 x 19.81 x 3.05 cm 0.61 kg	14.0
AIR-ANT5114P2M-N		

■ Cisco Aironet Dual-band Dipole	Antenna	
SKU	Color/Dimensions/Weight	Gain (dBi)
AIR-ANT2524DB-R	Black 16.84 x 2.11 cm 36.85 g	2.0 (2.4 GHz) 4.0 (5 GHz)
AIR-ANT2524DG-R	Grey 16.84 x 2.11 cm 36.85 g	2.0 (2.4 GHz) 4.0 (5 GHz)
AIR-ANT2524DW-R	White 16.84 x 2.11 cm 36.85 g	2.0 (2.4 GHz) 4.0 (5 GHz)
AIR-ANT2535SDW-R	White 8.38 x 3.18 cm 48.19 g	3.0 (2.4 GHz) 5.0 (5 GHz)

Cisco Aironet Dual-band Direct	ional Antenna	
SKU	Installation/Dimensions/Weight	Gain (dBi)
AIR-ANT2566P4W-R	Patch 16.00 x 27.94 x 3.05 cm 0.64 kg	6.0 (2.4 GHz) 6.0 (5 GHz)
AIR-ANT2566D4M-R	Patch 25.40 x 25.40 x 4.09 cm 1.36 kg	6.0 (2.4 GHz) 6.0 (5 GHz)
AIR-ANT2588P3M-N	Patch 30.48 x 17.78 x 2.79 cm 0.45 kg	8.0 (2.4 GHz) 8.0 (5 GHz)
AID-ANT2513DAM-N	Patch 30.48 x 17.78 x 2.79 cm 0.45 kg	13.0 (2.4 GHz) 13.0 (5 GHz)

For details on Cisco Aironet Antennas, visit the following Web site:



#### ■ Cisco Aironet 2.4 GHz Omni-directional Antenna Model Compatibility Comparison

SKU	Gain	(dBi)						
	2.4 GHz	5 GHz	1852E	2702E	3702E	3702P	1532E	1572E
AIR-ANT2420V-N	2.0	_	-	-	-	-	-	•
AIR-ANT2450V-N	5.0	-	-	-	-	-	•	•
AIR-ANT2455V-N	5.5	-	-	-	-	-	-	=
AIR-ANT2480V-N	8.0	-	-	-	-	-	•	•

#### ■ Cisco Aironet 5 GHz Omni-directional Antenna Model Compatibility Comparison

SKU	Gain	(dBi)						
SKU	2.4 GHz	5 GHz	1852E	2702E	3702E	3702P	1532E	1572E
AIR-ANT5140V-N	=	4.0	=	=	=	=	=	•
AIR-ANT5175V-N	-	7.5	-	-	-	-	-	-
AIR-ANT5180V-N	-	8.0	-	-	=	=	•	•

#### ■ Cisco Aironet 2.4 GHz Directional Antenna Model Compatibility Comparison

CKII	Gain	(dBi)						
SKU	2.4 GHz	5 GHz	1852E	2702E	3702E	3702P	1532E	1572E
AIR-ANT2413P2M-N	13.0	-	-	=	=	=	•	•

#### ■ Cisco Aironet 5 GHz Directional Antenna Model Compatibility Comparison

CKI	Gain	(dBi)						
SKU	2.4 GHz	5 GHz	1852E	2702E	3702E	3702P	1532E	1572E
AIR-ANT5114P2M-N	-	14.0	-	-	-	-	•	•

#### ■ Cisco Aironet Dual-band Di-pole Antenna Model Compatibility Comparison

SKU	Gain	(dBi)						
SKU	2.4 GHz	5 GHz	1852E	2702E	3702E	3702P	1532E	1572E
AIR-ANT2524DB-R	2.0	4.0	•	•	•	•	-	-
AIR-ANT2524DG-R	2.0	4.0	•	•	•	•	-	-
AIR-ANT2524DW-R	2.0	4.0	•	•	•	•	-	-
AIR-ANT2535SDW-R	3.0	5.0	•	•	•	•	-	-

#### ■ Cisco Aironet Dual-band Omni-directional Antenna Model Compatibility Comparison

SKU	Gain	(dBi)						
SKU	2.4 GHz	5 GHz	1852E	2702E	3702E	3702P	1532E	1572E
AIR-ANT2524V4C-R	2.0	4.0	•	•	•	•	-	=
AIR-ANT2544V4M-R	4.0	4.0	•	•	•	•	-	-
AIR-ANT2547V-N	4.0	7.0	-	-	-	-	-	•
AIR-ANT2547VG-N	4.0	7.0	-	-	-	-	•	•
AIR-ANT2568VG-N	6.0	8.0	-	-	-	-	-	•

#### ■ Cisco Aironet Dual-band Directional Antenna Model Compatibility Comparison

SKU	Gain	(dBi)						
SKU	2.4 GHz	5 GHz	1852E	2702E	3702E	3702P	1532E	1572E
AIR-ANT2566P4W-R	6.0	6.0	•	•	•	•	-	-
AIR-ANT2566D4M-R	6.0	6.0	•	•	•	•	-	-
AIR-ANT2588P3M-N	8.0	8.0	-	-	-	-	•	•
AIR-ANT2513P4M-N	13.0	13.0	-	-	-	•	-	•

#### ■ Cisco Aironet Power Supply Options

SKU	Description	Compatible Models										
SKU	Description	700	700W	1830	1850	1700	2700	3700	1530	1570		
AIR-PWRINJ4=	Power Injector	•	•	•	•	•	•	•	-	-		
AIR-PWRINJ5=	Power Injector	•	•	●*1	●*2	•	●*3	-	-	-		
AIR-PWRINJ-30=	Power Injector	-	-	-	-	-	-	-	•	-		
AIR-PWRINJ1500-2=	Power Injector	-	-	-	-	-	-	-	•	•*4		
AIR-PWR-B=	Power Supply Module	•	-	-	-	•	•	•	-	-		
AIR-PWR-C=	Power Supply Module	-	•	•	•	-	-	-	-			
AIR-PWRADPT2-1530=	Power Supply Module	-	-	-	-	-	-	-	•	-		

<sup>\*1</sup> Full features are supported when powered via PoE+, AIR-PWRINJ4= or AIR-PWR-C= (The AIR-PWRINJ5 supports PoE receiving only). (If PoE is the source of power, the USB port is disabled).

\*2 Full features are supported when powered via PoE+, AIR-PWRINJ4= or AIR-PWR-C= (The AIR-PWRINJ5 supports PoE receiving only).
(If PoE is the source of power, the Cisco Aironet 1852E 2.4-GHz radio will shift to 2 x 3 from 3 x 4, and the AUX and USB port are disabled).

\*3 Full features are supported when powered via PoE+, AIR-PWRINJ4= or AIR-PWR-B= (The AIR-PWRINJ5 supports PoE receiving only).
(If PoE is the source of power, the Cisco Aironet 2702 2.4/5-GHz radios will shift to 3 x 3 from 3 x 4).

\*4 Cisco Aironet 1572IC4 is not supported.

# **Cisco Wireless Controller**

Appliance/ Virtual Machine









Cisco 2500 Series Wireless Controller Cisco Virtual Wireless Controller Cisco 5500 Series Wireless Controller Cisco 8500 Series Wireless Controller

Module



Cisco Wireless Services Module 2 (WiSM2)

### **Number of Access Points**

→ More

#### ■ Cisco Wireless Controller

Cisco Wireless Controller is a platform that enables controller-based management of multiple Cisco Aironet Access Points including remote sites. An extensive lineup of products includes expansion modules for integrating services to the Cisco Catalyst 6500 Series, software products for VMware ESX/ESXi and Linux Kernel-based Virtual Machine (KVM), and dedicated hardware appliances. A flexible licensing system is

adopted for the number of managed Cisco Aironet Access Points, making it one of the most cost-effective solutions in the industry. The required number of managed access points can be selected based on the network requirements at the time of deployment; and the number of managed access points can be expanded flexibly based on the post-deployment network requirements.

Cisco 2500 Series Wireless Controller

Dimensions (Height x Width x Depth): 4.39 x 20.32 x 17.15 cm Maximum Weight: 1.59 kg

Cisco 2500 Series Wilei	ess Controller			Dimensions (neight x Width x Depth). 4.39 x 20.32 x 17.13 cm - Maximum Weight. 1.3							
SKU	Managed A	ccess Points	Clients RF tags		Throughout	Office	Wireless		Ports		Rack
SKU	Default	Maximum	Cilents	RF lags	Throughput	Extend	Mesh	GE	SFP	SFP +	mount
AIR-CT2504-5-K9	5	75	1,000	500	1 Gbps	•	•	4	-	-	=*1
AIR-CT2504-15-K9	15	75	1,000	500	1 Gbps	•	•	4	-	-	_*1
AIR-CT2504-25-K9	25	75	1,000	500	1 Gbps	•	•	4	-	-	-*1
AIR-CT2504-50-K9	50	75	1,000	500	1 Gbps	•	•	4	-	-	_*1

#### ■ Cisco Virtual Wireless Controller

SKU	Managed A	ccess Points	Clients	RF tags	Throughput	Office	ce Wireless		Ports		Rack
SKU	Default	Maximum	Cilents	RF lags	Throughput	Extend	Mesh	GE	SFP	SFP +	mount
L-AIR-CTVM-5-K9	5	3,000	32,000	25,000	500 Mbps	•	-	-	-	-	-

#### ■ Cisco Wireless Services Module 2 (WiSM2)

SKU	Managed A	ccess Points	Clients RF tags		Throughput	Office	Wireless		Ports		Rack
SKU	Default	Maximum	Ciletits	RF lags	Tilloughput	Extend	Mesh	GE	SFP	SFP +	mount
WS-SVC-WISM2-1-K9	100	1,000	15,000	5,000	20 Gbps	•	•	-	-	-	-
WS-SVC-WISM2-3-K9	300	1,000	15,000	5,000	20 Gbps	•	•	-	-	-	-
WS-SVC-WISM2-5-K9	500	1,000	15,000	5,000	20 Gbps	•	•	-	-	-	-
WS-SVC-WISM2-K-K9	1,000	1,000	15,000	5,000	20 Gbps	•	•	-	-	-	-

#### ■ Cisco 5500 Series Wireless Controller (5508/5520)

SKU	Managed A	ccess Points	Clients RF tags 1		Throughput	Office	Wireless	Ports			Rack
SKU	Default	Maximum	Cilents	RF lags	Throughput	Extend	Mesh	GE	SFP	SFP +	mount
AIR-CT5508-12-K9	12	500	7,000	5,000	8 GB/s	•	•	-	8	-	1 RU
AIR-CT5508-25-K9	25	500	7,000	5,000	8 GB/s	•	•	-	8	-	1 RU
AIR-CT5508-50-K9	50	500	7,000	5,000	8 GB/s	•	•	-	8	-	1 RU
AIR-CT5520-K9	0	1,500	20,000	25,000	20 Gbps	•	•	-	-	2*2	1 RU
AIR-CT5520-50-K9	50	1,500	20,000	25,000	20 Gbps	•	•	-	-	2*2	1 RU

#### ■ Cisco 8500 Series Wireless Controller (8510/8540)

CVII	Managed A	ccess Points	s Clients RF tags		Thereselves	Office	Wireless	Ports			Rack
SKU	Default	Maximum	Cilents	RF tags	Throughput	Extend	Mesh	GE	SFP	SFP +	mount
AIR-CT8510-300-K9	300	6,000	64,000	50,000	10 Gbps	•	•	-	-	2	1 RU
AIR-CT8510-500-K9	500	6,000	64,000	50,000	10 Gbps	•	•	-	-	2	1 RU
AIR-CT8510-1K-K9	1,000	6,000	64,000	50,000	10 Gbps	•	•	-	-	2	1 RU
AIR-CT8510-3K-K9	3,000	6,000	64,000	50,000	10 Gbps	•	•	-	-	2	1 RU
AIR-CT8510-6K-K9	6,000	6,000	64,000	50,000	10 Gbps	•	•	-	-	2	1 RU
AIR-CT8540-K9	0	6,000	64,000	50,000	40 Gbps	•	•	-	-	4*2	2 RU
AIR-CT8540-1K-K9	1,000	6,000	64,000	50,000	40 Gbps	•	•	-	-	4*2	2 RU

<sup>\*1</sup> Rack Mounting Brackets (AIR-CT2504-RMNT) is required. \*2 Can also use SFP-T for Gigabit Ethernet connectivity

#### ■ Additional Access Point License for Cisco 2500 Series Wireless Controller

SKU	Additional	Compatible Models
L-LIC-CT2504-1A	1	2504
L-LIC-CT2504-5A	5	2504
L-LIC-CT2504-25A	25	2504

#### ■ Additional Access Point License for Cisco Virtual Wireless Controller\*2

SKU	Additional	Compatible Models
L-LIC-CTVM-1A	1	=
L-LIC-CTVM-5A	5	-
L-LIC-CTVM-25A	25	_

#### ■ Additional Access Point License for Cisco Wireless Services Module 2 (WiSM2)\*3

SKU	Additional	Compatible Models
L-LIC-WISM2-100A	100	6500/6800
L-LIC-WISM2-200A	200	6500/6800

# Additional Access Point License for Cisco 5500 Series Wireless Controller\*4

SKU	Additional	Compatible Models
L-LIC-CT5508-1A	1	5508
L-LIC-CT5508-25A	25	5508
L-LIC-CT5508-50A	50	5508
L-LIC-CT5508-100A	100	5508
L-LIC-CT5508-250A	250	5508
LIC-CT5520-1A	1	5520

Additional Access Point License for Cisco 8500 Series Wireless Controller\*5

SKU	Additional	Compatible Models
L-LIC-CT8500-1A	1	8510
L-LIC-CT8500-100A	100	8510
L-LIC-CT8500-500A	500	8510
L-LIC-CT8500-1000A	1,000	8510
LIC-CT8540-1A	1	8540

## **Cisco Wireless Controller Software Options**

Unlike traditional products, the Cisco Catalyst 3650/3850 Series and the Supervisor Engine 8-E for Cisco Catalyst 4500E Series incorporate the Cisco IOS XE based wireless controller software. Rich features of the Cisco IOS

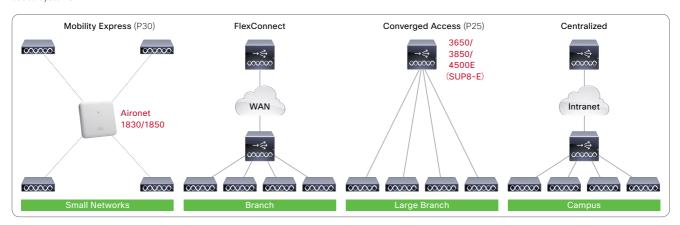
including Flexible NetFlow, advanced OoS and dACL (downloadable Access Control List) can be provided for wireless LAN networks as well, typically for integrated branch offices up to 50 or 100 Access Points. See page 33.

#### ■ Cisco Wireless Controller Software Specification Comparison

	AireOS	IOS-XE
Resilience	Client SSO, N+1, High-availability option SKU	AP SSO, Multiple LAG, High-availability in the Stack
QoS	Alloy QoS in Software	High level of QoS (MQC) in Hardware
Security	Dynamic ACLs, SGT/SG-ACL	Dynamic and downloadable ACLs, SGT/SG-ACL
Roaming	L2 and L3 FSR, IEEE 802.11r/k/u/v/w, Neighbor List	L2 and L3 FSR, 802.11r/k/w
Service	Static Netflow, AVC, Bonjour	Flexible Netflow, AVC, Bonjour
Command Line Interface	Telnet/SSH	Cisco IOS CLI, Secure Shell, EEM/TCL/TK

# **Deployment Modes**

Cisco's wireless solutions can be broadly classified into Standalone systems that operate Cisco Aironet Access Points individually and Controller-based systems that centrally manage multiple Cisco Aironet Access Points using a Cisco Wireless Controller. Multiple expansion modes are also supported in Controllerbased systems.



The Mesh Mode, FlexConnect + Mesh Mode, OfficeExtend Mode, Monitor Mode, Rogue Detector Mode, and Sniffer Mode are also supported.

#### ■ Cisco Wireless Controller Deployment Mode Compatibility Comparison

Platform	Deployment Modes					
Fiduoitii	Mobility Express	FlexConnect	Converged Access	Centralized	Mesh	OfficeExtend
Cisco Aironet 1830/1850 Series Access Points	•	-	-	•	-	-
Cisco 2500 Series Wireless Controller	-	•	-	•	•	•
Cisco Virtual Wireless Controller	-	•	-	=	●*1	=
Cisco 5500 Series Wireless Controller	-	•	-	•	•	•
Catalyst 3650/3850/Sup8E as Mobility Controller (MC)	-	-	•	-	-	-
Cisco Wireless Services Module 2 (WiSM2)	-	•	-	•	•	•
Cisco 8500 Series Wireless Controller	-	•	-	•	•	•

<sup>\*1</sup> FlexConnect + Mesh Mode required

<sup>\*1</sup> L-LIC-CT2504-UPG is required. \*2 L-LIC-CTVM-UPG is required. \*3 L-LIC-WISM2-UPG is required. \*4 L-LIC-CT5508-UPG or L-LIC-CT5540-UPG is required. \*5 L-LIC-CT8500-UPG or L-LIC-CT8540-UPG is required.

# **Mobility Services & Network Management Tools**

# Cisco Mobility Service Engine (MSE)

Cisco Mobility Service Engine (MSE) is a platform that provides a wide range of mobility services including Cisco CleanAir, Cisco Base Location Services, Cisco Connected Mobile Experiences (CMX), and Cisco Wireless Intrusion Prevention System (wIPS). This platform is implemented as a software product on VMware ESX/ESXi or as a hardware appliance.

■ Cisco Connected Mobile Experiences (CMX) release 10

Cisco CMX 10 is a platform that enhances the Cisco wireless LAN by:

- Calculating the location of all wireless devices in a venue, including mobile devices, tags, rogue access points, and wireless interferers.
- Generating advanced location analytics (CMX Analytics).
- Providing a visitor wireless onboarding platform (CMX Connect).
- Calculating the location of Bluetooth Low Energy (BLE) beacons.



- Cisco Connected Mobile Experiences (CMX) release 10 License
- Cisco CMX Base License

Provides the ability to determine the location of Wi-Fi clients, Bluetooth low energy (BLE) beacons, devices, and RFID tags, CMX Connect, third-party integration using standard REST APIs.

Cisco CMX Advanced License

Provides all the CMX Base services and CMX Analytics.

Cisco wIPS Monitor Mode License

Provides wIPS for Cisco Aironet Access Points in monitor mode (will be available in a future release).

Cisco wIPS Enhanced Local Mode License

Provides wIPS for Cisco Aironet Access Points in local mode (will be available in a future release).

#### Cisco Mobility Services Engine (MSE)

Oloco Wobility oct vices Eligilic (WoL	a close mediaty convices Engine (moe)			
		Managed Access Points		
SKU	Description	Location service CMX	wIPS Monitor Mode wIPS Enhanced Local Mode	
L-MSE-7.0-K9	Software product	5,000	10,000	
AIR-MSE-3365-K9	Hardware appliance	5,000	10,000	

#### ■ Cisco CMX Base License

SKU		Commented Assess Daints
MSE 8.0*1	CMX 10.x*2	Supported Access Points
L-LS-1AP	L-LS-1AP-N	1
L-LS-100AP	-	100
L-LS-1000AP	-	1,000

#### ■ Cisco CMX Advanced License

SKU	Supported Assess Daints	
MSE 8.0*1	CMX 10.x*2	Supported Access Points
L-AD-LS-1AP	L-AD-LS-1AP-N	1
L-AD-LS-100AP	-	100
L-AD-LS-1000AP	-	1,000
L-UPG-LS-1AP	L-UPG-LS-1AP-N	1

#### ■ Cisco wIPS Monitor Mode License

SKU		Supported Assess Daints
MSE 8.0*1	CMX 10.x*2	Supported Access Points
L-WIPS-MM-1AP	TBD	1
L-WIPS-MM-100AP	TBD	100
L-WIPS-MM-1000AP	TBD	1,000

#### ■ Cisco wIPS Enhanced Local Mode License

SKU		Supported Access Boints	
MSE 8.0*1	CMX 10.x*2	Supported Access Points	
L-WIPS-ELM-1AP	TBD	1	
L-WIPS-ELM-100AP	TBD	100	
L-WIPS-ELM-1000AP	TBD	1,000	

<sup>\*1</sup> L-MSE-PAK is required. \*2 L-MSE-PAK-N is required. \*3 R-MGMT3X-N-K9 is required.

# Routers



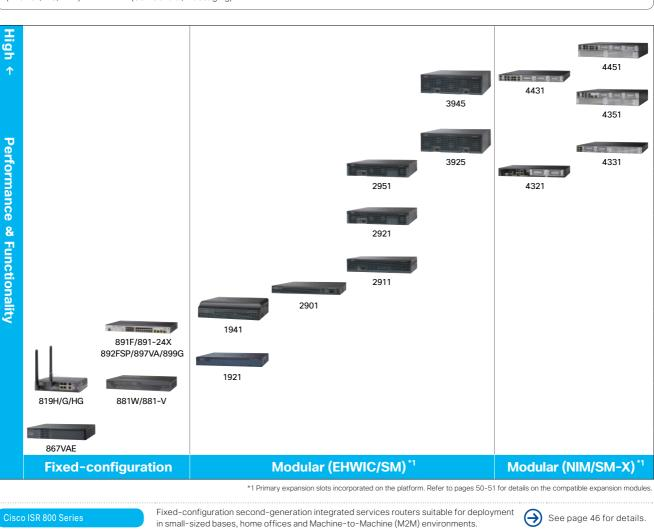
# **Integrated Services Routers**

# **Line-up of Cisco ISR**

Previously, even the small-scale bases were required to install a wide range of devices including switches, wireless access points and WAN optimization appliances. Cisco Integrated Services Routers (ISR) are "super routers" that are capable of integrating the network services provided by these multiple devices into a single platform. These routers are not only capable of integrating

multiple services but also have the flexibility to add new services as required via license activation and/or addition of expansion modules. Adoption of these routers results in simpler network configuration, helping to reduce the device costs as well as operation and maintenance costs.





\*1 Primary expansion slots incorporated on the platform. Refer to pages 50-51 for details on the compatible expansion module.

Cisco ISR 800 Series

Fixed-configuration second-generation integrated services routers suitable for deployment in small-sized bases, home offices and Machine-to-Machine (M2M) environments.

Cisco ISR 1900/2900/3900 Series

Modular second-generation integrated services routers suitable for deployment in small- to large-sized bases.

Cisco ISR 4000 Series

Modular second-generation integrated services routers suitable for deployment in small- to large-sized bases.

Cisco ISR 4000 Series

Modular second-generation integrated services routers suitable for deployment in bases that require a provision of application-aware services.

See page 48 for details.

### **Selection of Cisco ISR**

Routers with higher performance and expandability should be selected for traffic-intensive data centers than the sites/branches. Cisco ISR not only allows selection of bundle models according to the services required at the

data centers or sites/branches, but also respond flexibly to changes in the business needs by means of license activation of **Cisco IOS** technologies and addition of expansion modules.

■ Sample inter-base network configuration: Sample inter-base network configuration: small-scale network Medium-scale network Cisco ISR 881 Cisco ISR 891F Branch A Branch A WAN WAN Cisco ISR 4431 Cisco ASR 1001-X Center Cisco ISR 891F Cisco ISR 4331 Branch B Branch B

# **Benefits of Migrating to Cisco ISR 4000 Series**

The Cisco ISR 4000 Series build on 20 years of branch-office routers, adding services and horsepower for the needs of modern branch offices and allowing businesses to:

- Quickly open new remote offices or easily add additional services
- Operate an entire branch office with a single box
- Give IT departments more time for innovation by automating repetitive tasks and orchestrating security and application services



The Cisco ISR 4000 Series address the problems that modern branch offices face, without giving up any of the existing services of previous-generation Cisco ISRs. It also brings virtualization to networking so that IT can adopt services faster and repurpose resources as needs change. And it delivers additional computing power for local application survivability, data backup, and local analytics processing.

The new architecture of the Cisco ISR 4000 Series delivers up to 2 Gbps in a converged platform, typically 4 to 10 times faster than the previous-generation ISRs. Cisco ISR 4000 series is the leading platform to deploy Cisco Intelligent WAN and provide Transport Independence, Application Performance based routing (PFRv3), Application visibility, monitoring, control and optimization, Secure Direct Cloud Access and SDN zero touch deployment and automation. Not only does this architecture allow a branch office to run the network with a single box, it also allows use of that box to converge network, computing, and storage resources in the same platform. The virtualization technology available both embedded within the Cisco ISR 4000 Series and through additional data center-class server modules (Cisco UCS E Series Servers) offers new levels of converged capability.

#### Series Comparison

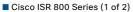
Series Comparison					
Branch Network Needs	Features	Cisco ISR 1800/2800/3800 Series	Cisco ISR 1900/2900/3900 Series	Cisco ISR 4000 Series	Benefits
	Maximum throughput	Up to 50 Mbps	Up to 350 Mbps	Up to 2 Gbps	4 to 10 times performance increase for the same price as the ISR G2
	Separate data, control, and services planes	-	-	•	Minimal performance impact as network services are added and throughput increases
	Integrated service container	=	-	•	No need for additional branch appliances; add network services using pluggable virtual machines
Scale with high performance	Integrated compute with Cisco UCS E-Series Servers	-	•	•	Local compute resources for applications, data backup, and analytics
	Cisco IOS XE Operating System	-	-	•	Higher availability for network services with multicore processing
0.2	Cisco Application Visibility and Control (AVC)	-	•	•	Visibility into 1000+ applications for capacity planning and prioritization
	Intelligent path selection (PfR v3)	-	•	•	Improve application experience and lower costs with path selection using real-time analytics
Uncompromised user experience	WAN optimization (WAAS and Akamai)	-	•	•	Improve application performance and offload WAN with Layer 4-7 optimization and intelligent caching
$\circ$	Sourcefire Intrusion Detection System (IDS)	-	•	•	Industry-leading advanced threat defense
	Cloud Web Security with Advanced Malware Protection (AMP)	-	•	•	Scale secure direct Internet access with consistent policy enforcement
Security	Multicore hardware VPN acceleration	-	-	•	High-performance encryption for secure WAN
賞	Pay-as-you-grow performance and services	-	-	•	Ability to buy what you need today and upgrade anytime without complete equipment upgrades
<u>(S)</u>	Cisco ONE Software Suites	-	•	•	Predictable OpEx spend, license portability, and investment protection
Reduced costs and increased business agility	Intelligent WAN app with Cisco APIC Enterprise Module	-	•	•	Automated provisioning for faster deployment

# Cisco ISR 800 Series

Fixed-configuration Integrated Services Routers suitable for deployment in small-sized branches, home offices and Machine-to-Machine (M2M) environments. In addition to the routing service, a wide variety of services including switching, wireless security, unified communication, and WAN optimization can be integrated using a single router unit.

#### Highlights

- Equipped with Cisco IOS Universal Image (Compatible with IP Base/Advanced Security/Advanced IP Services)
- Built-in managed switch
- Built-in IEEE 802.11n-compatible wireless access point (C881W-x-K9)
- Supports 4G LTE wireless WAN (C819G-4G-GA-K9/C819HG-4G-G-K9/C899G-LTE-GA-K9)





SKU	Description	Dimensions (Height x Width x Depth)	Maximum Weight
C819H-K9	Cisco 819H Integrated Services Router M2M Hardened Model	4.39 x 19.56 x 20.57 cm	1.45 kg
C819G-4G-GA-K9	Cisco 819G Integrated Services Router 4G LTE 2.0 Wireless WAN M2M Model	4.24 x 19.56 x 18.29 cm	1.04 kg
C819HG-4G-G-K9	Cisco 819HG Integrated Services Router 4G LTE Wireless WAN M2M Hardened Model	4.39 x 19.56 x 20.57 cm	1.45 kg
CISCO867VAE	Cisco 867VAE Integrated Services Router IP Base Model	4.45 x 24.13 x 22.86 cm	2.49 kg
CISCO867VAE-K9	Cisco 867VAE Integrated Services Router Advanced Security Model	3.85 x 20.90 x 19.80 cm	2.49 kg
C881W-x-K9 *1	Cisco 881W Integrated Services Router Wireless Model	4.82 x 32.51 x 26.42 cm	2.49 kg
C881-V-K9	Cisco 881-V Integrated Services Router	4.82 x 32.51 x 24.89 cm	2.49 kg
C891F-K9	Cisco 891F Integrated Services Router	4.62 x 32.28 x 24.84 cm	2.49 kg
C891-24X/K9	Cisco 891-24X Integrated Services Router	4.62 x 43.82 x 30.48 cm	2.49 kg
C892FSP-K9	Cisco 892FSP Integrated Services Router	4.62 x 32.28 x 24.84 cm	2.49 kg
C897VA-K9	Cisco 897VA Integrated Services Router	4.62 x 32.28 x 24.84 cm	2.49 kg
C899G-LTE-GA-K9	Cisco 899G Integrated Services Router 4G LTE 2.0 Wireless WAN Model	4.82 x 32.51 x 26.42 cm	2.58 kg

#### Cisco ISR 800 Series (2 of 2)

		Downlin	nk Ports			Uplink	Ports			Speedup	Wire	eless		Security	,	Voice	Rack
SKU	Cisco IOS	FE	GE	FE	GE	GE/SFP	ISDN	xDSL	Voice	WAASX	AP	4G LTE	FW	IPS	VPN	GW Call Control MSG	mount
C819H-K9	Advanced IP Services	4	-	-	1	-	-	-	-	•	-	-	•	•	•	-	_*7
C819G-4G-GA-K9	Advanced IP Services	4	-	-	1	-	-	-	-	•	-	•	•	•	•	-	-*7
C819HG-4G-G-K9	Advanced IP Services	4	-	-	1	-	-	-	-	•	-	•	•	•	•	-	-*7
CISCO867VAE	IP Base	4	-	-	1	-	-	1*2	-	-	-	-	-	-	-	-	-
CISCO867VAE-K9	Advanced Security	4	1	-	1	-	-	1*2	-	-	-	-	•	-	•	-	-
C881W-x-K9	Advanced Security	4	-	1	-	-	-	-	-	-	•	-	•	_*5	•	-	-
C881-V-K9	Advanced IP Services	4	-	1	-	-	-	-	7*3	-	-	-	•	•	•	●*6	-
C891F-K9	Advanced IP Services	-	8	1	-	1	1	-	-	●*4	-	-	•	•	•	-	_*8
C891-24X/K9	Advanced IP Services	-	24	-	-	2	-	-	-	-	-	-	•	•	•	-	_*9
C892FSP-K9	Advanced IP Services	-	8	-	1	1	-	-	-	●*4	-	-	•	•	•	-	_*8
C897VA-K9	Advanced IP Services	-	8	-	1	-	1	1*2	-	●*4	-	-	•	•	•	-	_*8
C899G-LTE-GA-K9	Advanced IP Services	-	8	-	1	1	-	-	-	●*4	-	•	•	•	•	-	_*8

\*11 If "x" is "A", A domain for FCC, and if "x" is "E", E domain for ETSI. \*2. Annex M is not supported. \*3 BRI x 2, FXS x 4, FXO x 1. \*4. Feature Licenses are required. \*5. Cisco IOS Advanced IP Services License is required. \*6. Call Control and Messaging (MSG) are not supported. \*7. DIN Rail Mount and Floor/Wall Mount are supported (Optional). \*8. ACS-890-RM-19 is required. \*9. ACS-2901-RM-19 is required.

# Machine-to-Machine (M2M)

Machine-to-Machine (M2M) is a technology that aggregates the intercommunications between machines without human intervention. This technology is already used in a wide range of devices such as vending machines, surveillance systems and sensor-equipped measuring instruments; and its adoption is expected to continue at an accelerated pace. The most important elements for network devices offering the M2M technology are compactness, mobility and durability.

In the case of vending machines, for example, the network device needs to be compact to allow installation inside the machines. Mobility is also important as it is cheaper to use the mobile 4G network than installing a wired broadband line for each vending machine. Depending on the installation location, the network device must also have the durability to withstand the high temperatures in summer.

Cisco 819H/G/HG has been developed to address these issues. Both models

feature a palm-sized compact chassis and are compatible with 4G LTE 2.0 wireless LAN. Furthermore, Cisco 819H/HG can operate in temperatures between -23 and +60 deg C and in up to 95% humidity and have superior vibration and impact resistance to withstand industrial use. A wide variety of mounting options are supported including DIN rail, floor and wall mounting.



# Cisco ISR 1900/2900/3900 Series

Modular Integrated Services Routers suitable for deployment in small- to large- sized Branches. In addition to the routing service, these routers can integrate a wide variety of services including switching, wireless security, unified communication, WAN optimization and service virtualization.

#### ■ Highlights

- Equipped with Cisco IOS Universal Image (Compatible with IP Base/SEC/UC/APP)
- Field replaceable Cisco Services Performance Engine (SPE) motherboard (Cisco ISR 3900 Series)
- Equipped with multi-core CPU and large-capacity memory
- Various network services are integrated via Expansion Modules (EHWIC/SM slots)
- Supports the Cisco UCS E Series Server
- Built-in IEEE 802.11n-compatible wireless access point (CISCO1941W-x/K9)

#### Cisco ISR 1900/2900/3900 Series Bundles Comparison



#### Cisco ISR 1900 Series

		E	xpansi	on Slot	S			Ports			Speedup	\	Vireles	S	5	Securit	у	Voice	
SKU	Cisco IOS	EHWIC	ISM	SM	PVDM	FE		ISDN Backup	xDSL	Voice	WAAS	AP	WLC	4G	FW	IPS	VPN	GW Call Control MSG	Rack mount
CISCO1921/K9	IP Base	2	-	-	-	_*1	2	_*1	_*1	-	-	-	-	_*1	_*3	_*3	_*3	-	_*4
CISCO1921-SEC/K9	IP Base + SEC	2	-	-	-	_*1	2	_*1	_*1	-	-	-	-	_*1	•	•	•	-	_*4
C1921-AX/K9	IP Base + SEC + APP	2	-	-	-	_*1	2	-*1	-*1	-	•	-	-	_*1	•	•	•	-	-*4
CISCO1941/K9	IP Base	2	1	-	-	_*1	2	_*1	_*1	-	_*2	-	_*1	_*1	_*3	_*3	_*3	-	•
CISCO1941W-x/K9	IP Base	2	-	-	-	_*1	2	_*1	_*1	-	_*2	•	-	_*1	_*3	_*3	_*3	-	•
CISCO1941-SEC/K9	IP Base + SEC	2	1	-	-	_*1	2	_*1	_*1	-	_*2	-	_*1	_*1	•	•	•	-	•
C1941-AX/K9	IP Base + SEC + APP	2	1	-		_*1	2	_*1	_*1	-	•	-	_*1	_*1	•	•	•	-	•

#### Cisco ISR 2900 Series

		E	xpansi	on Slot	S			Ports			Speedup	,	Wireles	s		Securit	y	Voice	
SKU	Cisco IOS	EHWIC	ISM	SM	PVDM	FE	GE	ISDN Backup	xDSL	Voice	WAAS	AP	WLC	4G	FW	IPS	VPN	GW Call Control MSG	Rack mount
CISCO2901/K9	IP Base	4	1	-	2	_*1	2	_*1	_*1	_*1	_*2	-	_*1	_*1	_*3	_*3	_*3	-*7	•
CISCO2901-SEC/K9	IP Base + SEC	4	1	-	2	_*1	2	_*1	_*1	_*1	_*2	-	_*1	_*1	•	•	•	_*7	•
C2901-AX/K9	IP Base + SEC + APP	4	1	-	2	-*1	2	_*1	_*1	_*1	•	-	_*1	_*1	•	•	•	-*7	•
CISCO2911/K9	IP Base	4	1	1	2	_*1	3	_*1	_*1	_*1	_*6	_	_*1	_*1	_*3	_*3	_*3	_*7	•
CISCO2911-SEC/K9	IP Base + SEC	4	1	1	2	_*1	3	_*1	_*1	_*1	_*6	-	_*1	_*1	•	•	•	_*7	•
C2911-AX/K9	IP Base + SEC + APP	4	1	1	2	_*1	3	_*1	_*1	_*1	•	-	_*1	_*1	•	•	•	_*7	•
CISCO2921/K9	IP Base	4	1	1	3	_*1	4*5	_*1	_*1	_*1	_*6	-	_*1	_*1	_*3	_*3	-*3	-*7	•
CISCO2921-SEC/K9	IP Base + SEC	4	1	1	3	_*1	4*5	_*1	_*1	_*1	_*6	-	_*1	_*1	•	•	•	_*7	•
C2921-AX/K9	IP Base + SEC + APP	4	1	1	3	_*1	4*5	_*1	_*1	_*1	•	-	_*1	_*1	•	•	•	_*7	•
CISCO2951/K9	IP Base	4	1	2	3	_*1	4*5	_*1	_*1	_*1	_*6	-	_*1	_*1	_*3	-*3	-*3	-*7	•
CISCO2951-SEC/K9	IP Base + SEC	4	1	2	3	_*1	4*5	_*1	_*1	-*1	_*6	-	_*1	_*1	•	•	•	-*7	•
C2951-AX/K9	IP Base + SEC + APP	4	1	2	3	_*1	4*5	_*1	_*1	_*1	•	-	_*1	_*1	•	•	•	_*7	•

#### Cisco ISR 3900 Series

		E	Expansi	on Slot	S			Ports			Speedup		Wireles	S		Security		Voice	
SKU	Cisco IOS	EHWIC	ISM	SM	PVDM	FE	GE	ISDN Backup	xDSL	Voice	WAAS	AP	WLC	4G	FW	IPS	VPN	GW Call Control MSG	Rack mount
CISCO3925/K9	IP Base	4	1	2	4	_*1	4*5	_*1	_*1	_*1	_*6	-	_*1	_*1	_*3	_*3	_*3	_*7	•
CISCO3925-SEC/K9	IP Base + SEC	4	1	2	4	_*1	4*5	_*1	_*1	_*1	_*6	-	_*1	_*1	•	•	•	_*7	•
C3925-AX/K9	IP Base + SEC + APP	4	1	2	4	_*1	4*5	_*1	_*1	_*1	•	-	_*1	_*1	•	•	•	-*7	•
CISCO3945/K9	IP Base	4	1	4	4	_*1	4*5	_*1	_*1	_*1	_*6	-	_*1	_*1	_*3	_*3	_*3	_*7	•
CISCO3945-SEC/K9	IP Base + SEC	4	1	4	4	_*1	4*5	_*1	_*1	_*1	_*6	-	_*1	_*1	•	•	•	-*7	•
C3945-AX/K9	IP Base + SEC + APP	4	1	4	4	_*1	4*5	_*1	_*1	_*1	•	-	_*1	_*1	•	•	•	_*7	•
CISCO3925E/K9	IP Base	3	-	2	3	_*1	4*5	_*1	_*1	_*1	_*6	-	_*1	_*1	_*3	_*3	_*3	_*7	•
CISCO3925E-SEC/K9	IP Base + SEC	3	-	2	3	_*1	4*5	_*1	_*1	_*1	_*6	-	_*1	_*1	•	•	•	_*7	•
C3925E-AX/K9	IP Base + SEC + APP	3	-	2	3	_*1	4*5	_*1	_*1	_*1	•	-	_*1	_*1	•	•	•	-*7	•
CISCO3945E/K9	IP Base	3	-	4	3	_*1	4*5	_*1	_*1	_*1	_*6	-	_*1	_*1	_*3	_*3	_*3	_*7	•
CISCO3945E-SEC/K9	IP Base + SEC	3	-	4	3	_*1	4*5	_*1	_*1	_*1	_*6	-	_*1	_*1	•	•	•	_*7	•
C3945E-AX/K9	IP Base + SEC + APP	3	-	4	3	_*1	4*5	_*1	_*1	_*1	•	-	_*1	_*1	•	•	•	-*7	•

<sup>1</sup> Expansion Module is required. \*2 Feature Licenses are required. \*3 Cisco IOS SEC License is required. \*4 ACS-1900-RM-19 is required. \*5 SFP module slot or dual-purpose port is included. \*6 Feature Licenses or Expansion Modules are required. \*7 Feature Licenses, etc. are required according to the Cisco IOS UC License and configuration.

### Cisco ISR 4000 Series

Modular Integrated Services Routers suitable for deployment in Branches that require a provision of application-aware services. In addition to the routing service, these routers can integrate a wide vertilety of services including switching, wireless, security, unified communication, WAN optimization and service virtualization. Since the control, data, and service resources are isolated at the hardware level, it is possible to deliver application-aware services with high availability even when at high loads.

#### Highlights

- Equipped with Cisco IOS XE Universal Image (Compatible with IP Base/SEC/UC/AX)
- Equipped with multi-core CPU and 4 GB memory (Cisco 4321/4331/4351; Cisco 4321 is expandable to 8 GB, Cisco 4331/4351 are expandable to 16 GB)
- Equipped with multi-core CPU, 4 GB memory for the control plane and 2 GB Memory for the data plane (Cisco 4431/4451; control plane memory is expandable to 16 GB)
- Various network services are integrated via Expansion Modules (NIM/SM-X slots)
- Supports the Cisco UCS E Series Server

#### ■ Cisco ISR 4000 Series Bundles Comparison



#### Cisco ISR 4000 Series

		Exp	ansion S	Slots			Ports			Speedup	1	<b>Vireless</b>	S		Security	/	Voice	
SKU	Cisco IOS	NIM	SM/ SM-X	PVDM	FE	GE	ISDN Backup	xDSL	Voice	WAAS	AP	WLC	4G	FW	IPS	VPN	GW Call Control MSG	Rack mount
ISR4321/K9	IP Base	2	-	1	-	2*2	_*3	_*3	_*3	-*4	-	_*3	_*3	_*5	_*5	_*5	_*6	•
ISR4321-SEC/K9	IP Base + SEC	2	-	1	-	2*2	_*3	_*3	_*3	-*4	-	_*3	_*3	•	•	•	_*6	•
ISR4321-V/K9	IP Base + UC	2	-	1	-	2*2	_*3	_*3	_*3	-*4	-	_*3	_*3	_*5	_*5	_*5	•	•
ISR4321-AX/K9	IP Base + SEC + APP	2	-	1	-	2*2	_*3	_*3	_*3	•	-	_*3	_*3	•	•	•	_*6	•
ISR4321-AXV/K9	IP Base + SEC + UC + APP	2	-	1	-	2*2	_*3	_*3	_*3	•	-	_*3	_*3	•	•	•	•	•
ISR4331/K9	IP Base	2	1	1	-	3*2	_*3	_*3	_*3	-*4	-	_*3	_*3	_*5	_*5	_*5	_*6	•
ISR4331-SEC/K9	IP Base + SEC	2	1	1	-	3*2	_*3	_*3	_*3	-*4	-	_*3	_*3	•	•	•	_*6	•
ISR4331-V/K9	IP Base + UC	2	1	1	-	3*2	_*3	_*3	_*3	-*4	-	_*3	_*3	_*5	_*5	_*5	•	•
ISR4331-AX/K9	IP Base + SEC + APP	2	1	1	-	3*2	_*3	_*3	_*3	•	-	_*3	_*3	•	•	•	_*6	•
ISR4331-AXV/K9	IP Base + SEC + UC + APP	2	1	1	-	3*2	_*3	_*3	_*3	•	-	_*3	_*3	•	•	•	•	•
ISR4351/K9	IP Base	3	2	1	-	3*2	_*3	_*3	_*3	_*4	-	_*3	_*3	_*5	_*5	_*5	_*6	•
ISR4351-SEC/K9	IP Base + SEC	3	2	1	-	3*2	_*3	_*3	_*3	_*4	-	_*3	_*3	•	•	•	_*6	•
ISR4351-V/K9	IP Base + UC	3	2	1	-	3*2	_*3	_*3	_*3	_*4	-	_*3	_*3	_*5	_*5	_*5	•	•
ISR4351-AX/K9	IP Base + SEC + APP	3	2	1	-	3*2	_*3	_*3	_*3	•	-	_*3	_*3	•	•	•	_*6	•
ISR4351-AXV/K9	IP Base + SEC + UC + APP	3	2	1	-	3*2	_*3	_*3	_*3	•	-	_*3	_*3	•	•	•	•	•
ISR4431/K9	IP Base	3	-	1	-	4*2	_*3	_*3	_*3	_*4	-	_*3	_*3	_*5	_*5	_*5	_*6	•
ISR4431-SEC/K9	IP Base + SEC	3	-	1	-	4*2	_*3	_*3	_*3	_*4	-	_*3	_*3	•	•	•	_*6	•
ISR4431-V/K9	IP Base + UC	3	-	1	-	4*2	_*3	_*3	_*3	_*4	-	_*3	_*3	_*5	_*5	_*5	•	•
ISR4431-AX/K9	IP Base + SEC + APP	3	-	1	-	4*2	_*3	_*3	_*3	•	-	_*3	_*3	•	•	•	_*6	•
ISR4431-AXV/K9	IP Base + SEC + UC + APP	3	-	1	-	4*2	_*3	_*3	_*3	•	-	_*3	_*3	•	•	•	•	•
ISR4451-X/K9	IP Base	3	2	1	-	4*2	_*3	-*3	-*3	-*4	-	_*3	_*3	_*5	_*5	_*5	_*6	•
ISR4451-X-SEC/K9	IP Base + SEC	3	2	1	-	4*2	-*3	-*3	-*3	-*4	-	_*3	-*3	•	•	•	_*6	•
ISR4451-X-V/K9	IP Base + UC	3	2	1	-	4*2	_*3	-*3	-*3	-*4	-	_*3	-*3	_*5	_*5	_*5	•	•
ISR4451-X-AX/K9	IP Base + SEC + APP	3	2	1	-	4*2	_*3	_*3	_*3	•	-	_*3	_*3	•	•	•	_*6	•
ISR4451-X-AXV/K9	IP Base + SEC + UC + APP	3	2	1	-	4*2	_*3	_*3	_*3	•	-	_*3	_*3	•	•	•	•	•
ISR4451XWAAS-200G	IP Base + SEC + APP	2	2	1	-	4*2	_*3	_*3	_*3	•	-	_*3	_*3	•	•	•	_*6	•

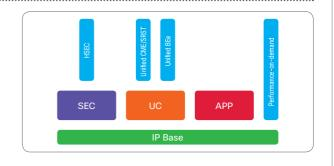
\*1 Cisco 4321 is not supported. \*2 SFP module slot or dual-purpose port is included. \*3 Expansion Module is required. \*4 Feature Licenses or Expansion Modules are required. \*5 Cisco IOS SEC License is required. \*6 Feature Licenses, etc. are required according to the Cisco IOS UC License and configuration.

### Cisco IOS on the Cisco ISR 4000 Series

The Cisco IOS Technology Package Licenses for Cisco ISR 4000 Series are available in the following four types: IP Base/Security (SEC)/Unified Collaboration (UC)/Application Experience (APP).

As with Cisco ISR 800/1900/2900/3900 Series, the IP Base/SEC/UC Licenses are technology sets that provide the IP control functions, IP security functions and IP telephony functions, respectively. The new APP License is a technology set integrating the DATA License, which provides the comprehensive IP control functions of Cisco ISR 1900/2900/3900 Series, with the Cisco Wide Area Application Services (WAAS) License or the Application Visibility & Control (AVC) License.

The APP License is also available for the Cisco ISR 800/1900/2900/3900 Series. Refer to page 49 for details of the APP License.





# Modules & Accessories

#### ■ Cisco IOS Technology Package Licenses

SKU	Description							С	ompa	tible	Mode	ls						
SKU	Description	800	1921	1941	1941W	2901	2911	2921	2951	3925	3945	3925E	3945E	4321	4331	4351	4431	4451
L-SL-19-SEC-K9	Cisco IOS SEC License for Cisco ISR 1900 Series	-	•	•	•	-	-	-	-	-	-	-	-	-	-	-	-	-
L-SL-29-SEC-K9	Cisco IOS SEC License for Cisco ISR 2900 Series	-	-	-	-	•	•	•	•	-	-	-	-	-	-	-	-	ı -
L-SL-39-SEC-K9	Cisco IOS SEC License for Cisco ISR 3900 Series	-	-	-	-	-	-	-	-	•	•		•	-	-	-	-	-
SL-4320-SEC-K9	Cisco IOS SEC License for Cisco ISR 4321	-	-	-	-	-	-	-	-	-	-	-	-	•	-	-	- 1	ı -
SL-4330-SEC-K9	Cisco IOS SEC License for Cisco ISR 4331	-	-	-	-	-	-	-	-	-	-	-	-	-	•	-	-	-
SL-4350-SEC-K9	Cisco IOS SEC License for Cisco ISR 4351	-	-	-	-	-	-	-	-	-	-	-	-	-	-	•	-	ı -
SL-44-SEC-K9	Cisco IOS SEC License for Cisco ISR 4400 Series	-	-	-	-	-	-	-	-	-	-	-	-	-	-	-	•	•
L-SL-29-UC-K9	Cisco IOS UC License for Cisco ISR 2900 Series	-	-	-	-	•	•	•	•	-	-	-	-	-	-	-	ı - !	-
L-SL-39-UC-K9	Cisco IOS UC License for Cisco ISR 3900 Series	-	-	-	-	-	-	-	-	•	•	•	•	-	-	-	-	-
SL-4320-UC-K9	Cisco IOS UC License for Cisco ISR 4321	-	-	-	-	-	-	-	-	-	-	-	-	•	-	-	-	- 1
SL-4330-UC-K9	Cisco IOS UC License for Cisco ISR 4331	-	-	-	-	-	-	-	-	-	-	-	-	-	•	-	-	-
SL-4350-UC-K9	Cisco IOS UC License for Cisco ISR 4351	-	-	-	-	-	-	-	-	-	-	-	-	-	-	•	- 1	-
SL-44-UC-K9	Cisco IOS UC License for Cisco ISR 4400 Series	-	-	-	-	-	-	-	-	-	-	-	-	-	-	-	•	•
SL-19-APP-K9	Cisco IOS APP License for Cisco ISR 1900 Series	-	•	•	•	-	-	-	-	-	-	-	-	-	-	-	- 1	-
SL-29-APP-K9	Cisco IOS APP License for Cisco ISR 2900 Series	-	-	-	-	•	•	•	•	-	-	-	-	-	-	-	-	-
SL-39-APP-K9	Cisco IOS APP License for Cisco ISR 3900 Series	-	-	- 1	-	-	-	-	-	•	•	•	•	-	-	-	- 1	-
SL-4320-APP-K9	Cisco IOS APP License for Cisco ISR 4321	-	-	-	-	-	-	-	-	-	-	-	-	•	-	-	-	-
SL-4330-APP-K9	Cisco IOS APP License for Cisco ISR 4331	-	-	-	-	-	-	-	-	-	-	-	-	-	•	-	-	
SL-4350-APP-K9	Cisco IOS APP License for Cisco ISR 4351	-	-	-	-	-	-	-	-	-	-	-	-	-	-	•	-	-
SL-44-APP-K9	Cisco IOS APP License for Cisco ISR 4400 Series	-	-	-	-	-	-	-	-	-	-	-	-	-	-	-	•	•

#### ■ Cisco IOS Feature Licenses

SKU	Description							Co	mpat	tible I	Mode	els						
SKU	Description	800	1921	1941	1941W	2901	2911	2921	2951	3925	3945	3925E	3945E	4321	4331	4351	4431	44
FL-29-HSEC-K9	Cisco IOS HSEC License for Cisco 2921/2951*1	-	-	-	-	-	-	•	•	-	-	-	-	-	-	-	-	-
L-FL-39-HSEC-K9	Cisco IOS HSEC License for Cisco 3925/3945*1	-	-	-	-	-	-	-	-	•	•	-	-	-	-	-	-	-
L-FL-39E-HSEC-K9	Cisco IOS HSEC License for Cisco 3925E/3945E*1	-	-	-	-	-	-	-	-	-	-	•	•	-	-	-	-	
FL-4320-HSEC-K9	Cisco IOS HSEC License for Cisco ISR 4321*1	-	-	-	-	-	-	-	-	-	-	-	-	•	-	-	-	
FL-4330-HSEC-K9	Cisco IOS HSEC License for Cisco ISR 4331*1	-	-	-	-	-	-	-	-	-	-	-	-	-	•	-	-	
FL-4350-HSEC-K9	Cisco IOS HSEC License for Cisco ISR 4351*1	-	-	-	-	-	-	-	-	-	-	-	-	-	-	•	-	
FL-44-HSEC-K9	Cisco IOS HSEC License for Cisco ISR 4400 Series*1	-	-	-	-	-	-	-	-	-	-	-	-	-	-	-	•	
-FL-CME-SRST-5	Cisco Unified CME or SRST 5 License*2 *3	•	-	-	-	•	•	•	•	•	•	•	•	•	•	•	•	1
-FL-CME-SRST-25	Cisco Unified CME or SRST 25 License *2	-	-	-	-	•	•	•	•	•	•	•	•	•	•	•	•	1
-FL-CME-SRST-100	Cisco Unified CME or SRST 100 License *2	-	-	-	-	-	-	•	•	•	•	•	•	-	•	•	•	1
L-CUBEE-5-RED	Cisco Unified BEe 5 Redundant Configuration License*2	-	-	-	-	•	•	•	•	•	•	•	•	•	•	•	•	
L-CUBEE-25-RED	Cisco Unified BEe 25 Redundant Configuration License <sup>2</sup>	-	-	-	-	•	•	•	•	•	•	•	•	•	•	•	•	1
L-CUBEE-100-RED	Cisco Unified BEe 100 Redundant Configuration License*2	-	-	-	-	•	•	•	•	•	•	•	•	•	•	•	•	1
L-CUBEE-500-RED	Cisco Unified BEe 500 Redundant Configuration License*2	-	-	-	-	-	-	-	•	•	•	•	•	-	-	•	•	1
FL-CUBEE-1000-RED	Cisco Unified BEe 1000 Redundant Configuration License*2	-	-	-	-	-	-	-	-	-	•	•	•	-	-	•	•	
-FL-29-SNA	Cisco IOS SNA Switching License for Cisco ISR 2900 Series*4	-	-	-	-	•	•	•	•	-	-	-	-	-	-	-	-	
-FL-39-SNA	Cisco IOS SNA Switching License for Cisco ISR 3900 Series*4	-	-	-	-	-	-	-	-	•	•	•	•	-	-	-	-	Г
-FL-C800-APP	Cisco IOS APP License for Cisco ISR 800 Series*5	•	-	-	-	-	-	-	-	-	-	-	-	-	-	-	-	
FL-4320-PERF-K9	Cisco IOS Performance-on-demand License for Cisco ISR 4321	-	-	-	-	-	-	-	-	-	-	-	-	•	-	-	-	
FL-4330-PERF-K9	Cisco IOS Performance-on-demand License for Cisco ISR 4331	-	-	-	-	-	-	-	-	-	-	-	-	-	•	-	-	
FL-4350-PERF-K9	Cisco IOS Performance-on-demand License for Cisco ISR 4351	-	-	-	-	-	-	-	-	-	-	-	-	-	-	•	-	
FL-44-PERF-K9	Cisco IOS Performance-on-demand License for Cisco ISR 4400 Series	-	-	-	-	-	-	-	-	-	-	-	-	-	-	-	•	1

<sup>\*1</sup> Cisco IOS SEC License is required. \*2 Cisco IOS UC License is required. \*3 Cisco ISR 800 Series only supports Cisco 881-V. \*4 Cisco IOS APP License is required. \*5 Cisco ISR 800 Series only supports Cisco 891F/892FSP/897VA/899G.

### **Cisco IOS APP License**

The Cisco IOS APP License is a technology set integrating the DATA License, which provides the comprehensive IP control functions of Cisco ISR 1900/2900/3900 Series, with the Cisco Wide Area Application Services (WAAS) License or the Application Visibility & Control (AVC) License. This license is delivered as a Feature License for Cisco ISR 800 Series and as a Technology Package License or **Application Experience Bundle** for Cisco ISR 1900/2900/3900/4000 Series.

#### ■ Cisco IOS APP License

				Bund	le Lice	nse/Memory		
SKU	SEC	DATA	WAAS-X	ISR WAAS	vWAAS	WAAS/vWAAS Optimized Connections	AVC	DRAM
L-FL-C800-APP	-	-	•	-	-	=	•	•
SL-19-APP-K9	-	•	•	-	-	-	•	-
SL-29-APP-K9	-	•	•	-	●*1	1300	•	-
SL-39-APP-K9	-	•	•	-	•	2500	•	-
SL-4320-APP-K9	-	•	-	•	-	2500	•	-
SL-4330-APP-K9	-	•	-	•	•	2500	•	-
SL-4350-APP-K9	-	•	-	•	•	2500	•	-
SL-44-APP-K9	-	•	-	•	●*2	2500	•	-

#### ■ Cisco ISR Application Experience Bundle

			Bundled	License	/Memory			Maximum WAN B	andwidth (Mbps)/TC	P Optimized Conne	ctions (Maximum)
Platform	SEC	DATA	WAAS-X	ISR	vWAAS	A) (C)	DRAM	WAAS-X		vWAAS*3	
	SEC	DATA	WAAS-X	WAAS	VVVAAS	AVC	DRAM	ISR-WAAS	1300	2500	6000
1921	•	•	•	-	-	•	-	0.512/50	-	-	-
1941	•	•	•	-	-	•	•	4/150	-	-	-
2901	•	•	•	-	-	•	•	6/150	-	-	-
2911/2921	•	•	•	-	•	•	-	6/200	80/1300	150/2500	200/6000 to
2951	•	•	•	-	•	•	-	6/400	80/1300	150/2500	200/6000 to
3925/3945/3925E/3945E	•	•	•	-	•	•	-	6/400	80/1300	150/2500	200/6000 to
4321	•	•	-	•	-	•	•	15/200	-	-	-
4331/4351	•	•	-	•	•	•	-	25/750	80/1300	150/2500	200/6000 to
4431	•	•	-	•	-	•	•	50/1300	-	-	-
4451	•	•	-	•	•	•	-	150/2500	80/1300	150/2500	200/6000 to

<sup>\*</sup>T Cisco 2901 is not supported. \*2 Cisco 4321/4431 is not supported. \*3 Cisco UCS E Series Server for Cisco ISR 2900/3900/4000 Series is required.

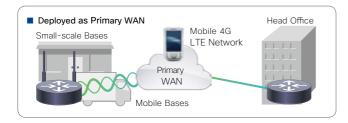
#### ■ Extension Module for Cisco ISR 1900/2900/3900/4000 Series (1 of 2)

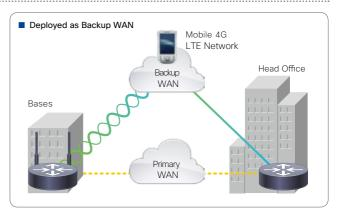
CKII	Description	Chi							Com	npatib	le Mo	odels						
SKU	Description	Slot	1921	1941	1941W	2901	2911	2921	2951	3925	3945	3925E	3945E	4321	4331	4351	4431	4451
EHWIC-4ESG	Gigabit EtherSwitch Module (L2, 4-port GE)	EHWIC	•	•	•	•	•	•	•	•	•	•	•	-	-	-	-	-
EHWIC-4ESG-P	Gigabit EtherSwitch Module (L2, 4-port GE/PoE)	EHWIC	•	•	•	•	•	•	•	•	•	•	•	-	-	-	-	-
EHWIC-D-8ESG	Gigabit EtherSwitch Module (L2, 8-port GE)	EHWIC	•	•	•	•	•	•	•	•	•	•	•	-	-	-	-	-
EHWIC-D-8ESG-P	Gigabit EtherSwitch Module (L2, 8-port GE/PoE)	EHWIC	•	•	•	•	•	•	•	•	•	•	•	-	-	-	-	-
SM-ES2-16-P	Enhanced EtherSwitch Module (L2, 16-port FE/GE/PoE)	SM	-	-	-	-	•	•	•	•	•	•	•	-	-	-	-	-
SM-ES2-24	Enhanced EtherSwitch Module (L2, 24-port FE/GE)	SM	-	-	-	-	•	•	•	•	•	•	•	-	-	-	-	-
SM-ES2-24-P	Enhanced EtherSwitch Module (L2, 24-port FE/GE/PoE)	SM	-	-	-	-	•	•	•	•	•	•	•	-	-	-	-	-
SM-ES3-16-P	Enhanced EtherSwitch Module (L2/L3, 16-port FE/GE/PoE)	SM	-	-	-	-	•	•	•	•	•	•	•	-	-	-	-	-
SM-ES3-24-P	Enhanced EtherSwitch Module (L2/L3, 24-port FE/GE/PoE)	SM	-	-	-	-	•	•	•	•	•	•	•	-	-	-	-	-
SM-ES3G-16-P	Enhanced EtherSwitch Module (L2/L3, 16-port GE/PoE)	SM	-	-	-	-	•	•	•	•	•	•	•	-	-	-	-	-
SM-ES3G-24-P	Enhanced EtherSwitch Module (L2/L3, 24-port GE/PoE)	SM	-	-	-	-	•	•	•	•	•	•	•	-	-	-	-	-
NIM-ES2-4	EtherSwitch Module (L2, 4-port GE)	NIM	-	-	-	-	-	-	-	-	-	-	-	•	•	•	•	•
NIM-ES2-8	EtherSwitch Module (L2, 8-port GE)	NIM	-	-	-	-	-	-	-	-	-	-	-	•	•	•	•	•
NIM-ES2-8-P	EtherSwitch Module (L2, 8-port GE/PoE+)	NIM	-	-	-	-	-	-	-	-	-	-	-	•	•	•	•	•
SM-X-ES3-16-P	SM-X EtherSwitch Module (L2/L3, 16-port GE/PoE+) *1	SM	-	-	-	-	•	•	•	•	•	•	•	-	•	•	-	•
SM-X-ES3-24-P	SM-X EtherSwitch Module (L2/L3, 24-port GE/PoE+) *1	SM	-	-	-	-	•	•	•	•	•	•	•	-	•	•	-	•
SM-X-ES3D-48-P	SM-X EtherSwitch Module (L2/L3, 48-port GE/PoE+) *1	SM	-	-	-	-	-	•	•	•	•	•	•	-	-	•	-	•
EHWIC-1GE-SFP-CU	GE/SFP WAN Module (1 port)	EHWIC	•	•	•	•	•	•	•	•	•	•	•	-	-	-	-	-
WIC-1B-S/T-V3	ISDN BRI Module (1-port)	EHWIC	•	•	•	•	•	•	•	•	•	•	•	-	-	-	-	-
HWIC-4B-S/T	ISDN BRI Module (4-port)	EHWIC	•	•	•	•	•	•	•	•	•	•	•	-	-	-	-	-
NIM-VAB-A	Multi Mode VDSL2/ADSL/2/2+ (Annex A)	NIM	-	-	-	-	-	-	-	-	-	-	-	•	•	•	•	•
NIM-VA-B	Multi Mode VDSL2/ADSL/2/2+ (Annex B)	NIM	-	-	-	-	-	-	-	-	-	-	-	•	•	•	•	•
NIM-VAB-M	Multi Mode VDSL2/ADSL/2/2+ (Annex M)	NIM	-	-	-	-	-	-	-	-	-	-	-	•	•	•	•	•
NIM-1T	Serial WAN Module (1-port)	NIM	-	-	-	-	-	-	-	-	-	-	-	•	•	•	•	•
NIM-2T	Serial WAN Module (2-port)	NIM	-	-	-	-	-	-	-	-	-	-	-	•	•	•	•	•
NIM-4T	Serial WAN Module (4-port)	NIM	-	-	-	-	-	-	-	-	-	-	-	•	•	•	•	•
SM-X-1T3/E3	T3/E3 Module (1 port) *1	SM	-	-	-	-	•	•	•	•	•	•	•	-	•	•	-	•
NIM-1GE-CU-SFP	GE/SFP Module (1-port)	NIM	-	-	-	-	-	-	-	-	-	-	-	•	•	•	•	•
NIM-2GE-CU-SFP	GE/SFP Module (2-port)	NIM	-	-	-	-	-	-	-	-	-	-	-	•	•	•	•	•
SM-X-6X1G	GE/SFP Service Module (6-port) *1	SM	-	-	-	-	-	-	-	-	-	-	-	-	•	•	-	•
SM-X-4X1G-1X10G	GE/SFP (4-port) or SFP+ (1-port) Service Module *1	SM	-	-	-	-	-	-	-	-	-	-	-	-	•	•	-	•
EHWIC-4G-LTE-ST	4G LTE Wireless WAN Module for Sprint	EHWIC	•	•	•	•	•	•	•	•	•	•	•	-	-	-	-	-
EHWIC-4G-LTE-VZ	4G LTE Wireless WAN Module for Verizon	EHWIC	•	•	•	•	•	•	•	•	•	•	•	-	-	-	-	-
EHWIC-4G-LTE-AT	4G LTE Wireless WAN Module for AT&T	EHWIC	•	•	•	•	•	•	•	•	•	•	•	-	-	-	-	-
EHWIC-4G-LTE-GB	4G LTE Wireless WAN Module for Europe	EHWIC	•	•	•	•	•	•	•	•	•	•	•	-	-	-	-	-

<sup>\*1</sup> SM-X slot is used for the Cisco ISR 4000 Series.

# **4G LTE Wireless WAN Solutions**

Mobile 4G LTE networks can be deployed rapidly as primary or backup WAN by incorporating the 4G LTE Wireless WAN Module on Cisco ISR 1900/2900/3900/4000 Series. Bandwidth can be utilized even more efficiently by using the module in combination with Cisco Wide Area Application Services (WAAS).





#### ■ Extension Module for Cisco ISR 1900/2900/3900/4000 Series (2 of 2)

Secondary   Seco	SKU	Description	Slot							Com	patib	le Mo	dels						
NIM-4G-LTE-VZ  4G LTE Wireless WAN Module for Sprint  1MM  1MM  1MM  1MM  1MM  1MM  1MM  1	SKU	Description	Siot	1921	1941	1941W	2901	2911	2921	2951	3925	3945	3925E	3945E	4321	4331	4351	4431	4451
NM-4G-LTE-ST  46 LTE Wireless WAN Module for Sprint  NM-4G-LTE-NA  49 LTE Wireless WAN Module for Sprint  NM-4G-LTE-NA  49 LTE Wireless WAN Module for North America  NM-6G-LTE-NA  40 LTE Wireless WAN Module for North America  NM-6G-LTE-NA  40 LTE Wireless WAN Module (2-port RS)(DI)  FEWIC  FEWIC	NIM-4G-LTE-GA	4G LTE Wireless WAN Module for Global	NIM	-	-	-	-	-	-	-	-	-	-	-	•	•	•	•	•
NM-4G-LTE-NA  4G LTE Wroless WAN Modulefor North America  NM-MC-2FXS/DID  VIG2-26RS/DID  VIG2-26RS/TIDE  VIG2-26RS-NTTTE  VOCE Module (2-port FXS)  NM-MC-2FXS  VIG2-26RS-NTTTE  VIG2	NIM-4G-LTE-VZ	4G LTE Wireless WAN Module for Verizon	NIM	-	-	-	-	-	-	-	-	-	-	-	•	•	•	•	•
VICE-2BRI-NT/TE VICE-2BRI-NT/TE VICE-MONURE (2-port PSC) NIM-2PS VICE-MONURE (2-port PSC) NIM-4PSC VICE-MONURE MONURE (2-port TI/E1) NIM-4PSC VICE-MONURE MONURE (2-port TI/E1/G.703) NIM-4PSC VICE-MONURE MONURE MONURE (2-port TI/E1/G.703) NIM-4PSC VICE-MONURE MONURE MONURE (2-port TI/E1/G.703) NIM-4PSC VICE-MONURE MONURE MONURE MONURE MONURE MONURE M	NIM-4G-LTE-ST	4G LTE Wireless WAN Module for Sprint	NIM	-	-	-	-	-	-	-	-	-	-	-	•	•	•	•	•
NIM-2FXS   Vaice Module (2-port FXS)   NIM   S	NIM-4G-LTE-NA	4G LTE Wireless WAN Modulefor North America	NIM	-	-	-	-	-	-	-	-	-	-	-	•	•	•	•	•
NIM-2FXS	VIC3-2FXS/DID	Voice Module (2-port FXS/DID)	EHWIC	-	-	-	•	•	•	•	•	•	•	•	-	-	-	-	-
NIM-4FXS	VIC2-2BRI-NT/TE	Voice Module (2-port BRI)	EHWIC	-	-	-	•	•	•	•	•	•	•	•	-	-	-	-	-
NIM-2FXO Voice Module (2-port FXO)	NIM-2FXS	Voice Module (2-port FXS)	NIM	-	-	-	-	-	-	-	-	-	-	-	•	•	•	•	•
NIM-4FXO Voice Module (4-port FXO)	NIM-4FXS	Voice Module (4-port FXS)	NIM	-	-	-	-	-	-	-	-	-	-	-	•	•	•	•	•
NIM-2FXS/4FXO	NIM-2FXO	Voice Module (2-port FXO)	NIM	-	-	-	-	-	-	-	-	-	-	-	•	•	•	•	•
NIM-4E/M  Voice Module (4-port E/M)  NIM	NIM-4FXO	Voice Module (4-port FXO)	NIM	-	-	-	-	-	-	-	-	-	-	-	•	•	•	•	•
NIM-28RI-NT/TE	NIM-2FXS/4FXO	Voice Module (2-port FXS and 4-port FXO)	NIM	-	-	-	-	-	-	-	-	-	-	-	•	•	•	•	•
NIM-4BRI-NT/TE  Voice Module (4-port BR)  NIM  BHWC  B	NIM-4E/M	Voice Module (4-port E/M)	NIM	-	-	-	-	-	-	-	-	-	-	-	•	•	•	•	•
VWiC3-1MFT-T1/E1	NIM-2BRI-NT/TE	Voice Module (2-port BRI)	NIM	-	-	-	-	-	-	-	-	-	-	-	•	•	•	•	•
VWiC3-4MFT-T1/E1         Voice/WAN Module (4-port T1/E1)         EHWIC         -         <	NIM-4BRI-NT/TE	Voice Module (4-port BRI)	NIM	-	-	-	-	-	-	-	-	-	-	-	•	•	•	•	•
NIM-1MFT-T1/E1	VWIC3-1MFT-T1/E1	Voice/WAN Module (1-port T1/E1) *2	EHWIC	•	•	•	•	•	•	•	•	•	•	•	-	-	-	-	-
NIM-2MFT-T1/E1	VWIC3-4MFT-T1/E1	Voice/WAN Module (4-port T1/E1)	EHWIC	-	-	-	-	•	•	•	•	•	•	•	-	-	-	-	-
NIM-4MFT-T1/E1	NIM-1MFT-T1/E1	Voice/WAN Module (1-port T1/E1)	NIM	-	-	-	-	-	-	-	-	-	-	-	•	•	•	•	•
NIM-BMFT-T1/E1	NIM-2MFT-T1/E1	Voice/WAN Module (2-port T1/E1)	NIM	-	-	-	-	-	-	-	-	-	-	-	•	•	•	•	•
NIM-1CE1T1-PRI	NIM-4MFT-T1/E1	Voice/WAN Module (4-port T1/E1)	NIM	-	-	-	-	-	-	-	-	-	-	-	•	•	•	•	•
NIM-2CE1T1-PRI	NIM-8MFT-T1/E1	Voice/WAN Module (8-port T1/E1)	NIM	-	-	-	-	-	-	-	-	-	-	-	•	•	•	•	•
NIM-8CE1T1-PRI	NIM-1CE1T1-PRI	Voice/WAN Module (1-port T1/E1/G.703)	NIM	-	-	-	-	-	-	-	-	-	-	-	•	•	•	•	•
PVDM3-16         High-density Packet Voice/Video DSP Module (16-channel)         PVDM3         -	NIM-2CE1T1-PRI	Voice/WAN Module (2-port T1/E1/G.703)	NIM	-	-	-	-	-	-	-	-	-	-	-	•	•	•	•	•
PVDM3-32         High-density Packet Voice/Video DSP Module (32-channel)         PVDM3         -	NIM-8CE1T1-PRI	Voice/WAN Module (8-port T1/E1/G.703)	NIM	-	-	-	-	-	-	-	-	-	-	-	•	•	•	•	•
PVDM3-64         High-density Packet Voice/Video DSP Module (64-channel)         PVDM3         -	PVDM3-16	High-density Packet Voice/Video DSP Module (16-channel)	PVDM3	-	-	-	•	•	•	•	•	•	•	•	-	-	-	-	-
PVDM3-128       High-density Packet Voice/Video DSP Module (128-channel)       PVDM3       -	PVDM3-32	High-density Packet Voice/Video DSP Module (32-channel)	PVDM3	-	-	-	•	•	•	•	•	•	•	•	-	-	-	-	-
PVDM3-192         High-density Packet Voice/Video DSP Module (192-channel)         PVDM3         -         -         -         •         •         •         •         •         •         •         •         •         - <td< td=""><td>PVDM3-64</td><td>High-density Packet Voice/Video DSP Module (64-channel)</td><td>PVDM3</td><td>-</td><td>-</td><td>-</td><td>•</td><td>•</td><td>•</td><td>•</td><td>•</td><td>•</td><td>•</td><td>•</td><td>-</td><td>-</td><td>-</td><td>-</td><td>-</td></td<>	PVDM3-64	High-density Packet Voice/Video DSP Module (64-channel)	PVDM3	-	-	-	•	•	•	•	•	•	•	•	-	-	-	-	-
PVDM3-256         High-density Packet Voice/Video DSP Module (256-channel)         PVDM3         - <td< td=""><td>PVDM3-128</td><td>High-density Packet Voice/Video DSP Module (128-channel)</td><td>PVDM3</td><td>-</td><td>-</td><td>-</td><td>•</td><td>•</td><td>•</td><td>•</td><td>•</td><td>•</td><td>•</td><td>•</td><td>-</td><td>-</td><td>-</td><td>-</td><td>-</td></td<>	PVDM3-128	High-density Packet Voice/Video DSP Module (128-channel)	PVDM3	-	-	-	•	•	•	•	•	•	•	•	-	-	-	-	-
PVDM4-32         High-density Packet Voice/Video DSP Module (16-channel)         PVDM4**3         - <t< td=""><td>PVDM3-192</td><td>High-density Packet Voice/Video DSP Module (192-channel)</td><td>PVDM3</td><td>-</td><td>-</td><td>-</td><td>•</td><td>•</td><td>•</td><td>•</td><td>•</td><td>•</td><td>•</td><td>•</td><td>-</td><td>-</td><td>-</td><td>-</td><td>-</td></t<>	PVDM3-192	High-density Packet Voice/Video DSP Module (192-channel)	PVDM3	-	-	-	•	•	•	•	•	•	•	•	-	-	-	-	-
PVDM4-64         High-density Packet Voice/Video DSP Module (32-channel)         PVDM4*3         - <th< td=""><td>PVDM3-256</td><td>High-density Packet Voice/Video DSP Module (256-channel)</td><td>PVDM3</td><td>-</td><td>-</td><td>-</td><td>•</td><td>•</td><td>•</td><td>•</td><td>•</td><td>•</td><td>•</td><td>•</td><td>-</td><td>-</td><td>-</td><td>-</td><td>-</td></th<>	PVDM3-256	High-density Packet Voice/Video DSP Module (256-channel)	PVDM3	-	-	-	•	•	•	•	•	•	•	•	-	-	-	-	-
PVDM4-128         High-density Packet Voice/Video DSP Module (64-channel)         PVDM4*3         - <t< td=""><td>PVDM4-32</td><td>High-density Packet Voice/Video DSP Module (16-channel)</td><td>PVDM4*3</td><td>-</td><td>-</td><td>-</td><td>-</td><td>-</td><td>-</td><td>-</td><td>-</td><td>-</td><td>-</td><td>-</td><td>•</td><td>•</td><td>•</td><td>•</td><td>•</td></t<>	PVDM4-32	High-density Packet Voice/Video DSP Module (16-channel)	PVDM4*3	-	-	-	-	-	-	-	-	-	-	-	•	•	•	•	•
PVDM4-256         High-density Packet Voice/Video DSP Module (128-channel)         PVDM4*3         -         <	PVDM4-64	High-density Packet Voice/Video DSP Module (32-channel)	PVDM4*3	-	-	-	-	-	-	-	-	-	-	-	•	•	•	•	•
PVDM4-64U128         Factory Upgrade from PVDM4-64 to PVDM4-128         PVDM4*3         -	PVDM4-128	High-density Packet Voice/Video DSP Module (64-channel)	PVDM4*3	-	-	-	-	-	-	-	-	-	-	-	•	•	•	•	•
	PVDM4-256	High-density Packet Voice/Video DSP Module (128-channel)	PVDM4*3	-	-	-	-	-	-	-	-	-	-	-	•	•	•	•	•
PVDM4-64U256         Factory Upgrade from PVDM4-64 to PVDM4-256         PVDM4*3         -	PVDM4-64U128	Factory Upgrade from PVDM4-64 to PVDM4-128	PVDM4*3	-	-	-	-	-	-	-	-	-	-	-	•	•	•	•	•
	PVDM4-64U256	Factory Upgrade from PVDM4-64 to PVDM4-256	PVDM4*3	-	-	-	-	-	-	-	-	-	-	-	•	•	•	•	•

#### ■ Cisco UCS E Series Servers for Cisco ISR 1900/2900/3900/4000 Series

SKU	CPU Memory	Internal	RAID	Clot	Compatible Models																	
SKU	Cores	Default	Maximum	Drive Slots	KAID	SIUL	1921	1941	1941W	2901	2911	2921	2951	3925	3945	3925E	3945E	4321	4331	4351	4431	4451
UCS-EN120E-54/K9	4	4 GB	4 GB	1	-	EHWIC	•	•	-	•	•	•	•	•	•	•	•	-	-	-	-	-
UCS-EN120E-58/K9	4	8 GB	8 GB	1	-	EHWIC	•	•	-	•	•	•	•	•	•	•	•	-	-	-	-	-
UCS-EN120E-108/K9	4	8 GB	8 GB	1	-	EHWIC	•	•	-	•	•	•	•	•	•	•	•	-	-	-	-	-
UCS-EN120E-208/K9	4	8 GB	8 GB	1	-	EHWIC	•	•	-	•	•	•	•	•	•	•	•	-	-	-	-	-
UCS-EN140N-M2/K9	4	8 GB	8 GB	1	=	NIM	-	-	-	-	-	-	-	-	-	-	-	•	•	•	•	•
UCS-EN120S-M2/K9	2	4 GB	16 GB	2	0/1	SM*1	-	-	-	-	•	•	•	•	•	•	•	-	•	•	-	•
UCS-E140S-M2/K9	4	8 GB	16 GB	2	0/1	SM*1	-	-	-	-	•	•	•	•	•	•	•	-	•	•	-	•
UCS-E160D-M2/K9	6	8 GB	96 GB	3	0/1/5	SM*1	-	-	-	-	-	-	-	•	•	•	•	-	-	•	-	•
UCS-E180D-M2/K9	8	8 GB	96 GB	3	0/1/5	SM*1	-	-	-	-	-	-	-	•	•	•	•	-	-	•	-	•

<sup>\*1</sup> SM-X slot is used for the Cisco ISR 4000 Series. \*2 Cisco ISR 1900 Series only supports data communications. \*3 Also supported by a PVDM4 slot on Voice NIMs.

# **Cisco Wide Area Application Services (WAAS)**

### What is Cisco WAAS?

Cisco Wide Area Application Services (WAAS) is an effective solution for achieving optimization of inter-office WAN and application acceleration. This solution addresses the WAN-specific issues such as delays to enhance the TCP-based application performance.

#### ■ Same Level of Application Performance as LAN Connection

Cisco WAAS enables applications to be used via WAN with the same level of performance as via LAN.

- Optimized throughput: Enhances the WAN environment even further by improving the behavior of the transport protocol.
- More efficient bandwidth: Minimizes the sending/receiving of redundant data patterns using DRE (Data Redundancy Elimination) and compression technology.
- Application speedup: Achieves efficient utilization of bandwidth by eliminating delays using technologies such as read-ahead, protocol proxy and caching.

#### ■ Full Support for Citrix XenDesktop and XenApp

VDI (Virtual Desktop Infrastructure) solutions that are becoming increasingly popular to address the challenges in the fields of business flexibility and sustainability as well as compliance/security requirements. However, since the communications from a client to a virtual desktop (i.e. server) are achieved via a network, network delay and bandwidth limit need to be considered carefully (especially via WAN).

Cisco WAAS has obtained Citrix's compatibility certification for their VDI solutions Citrix XenDesktop and XenApp and delivers the following benefits.

- Enhances the virtual desktop performance on WAN by up to 70%
- Increases the number of simultaneous Citrix client connections by up to twice without the costly upgrade of the WAN bandwidth.
- Up to 60 % reduction of the WAN bandwidth requirements
- Up to 98 % optimization of the printing via WAN
- Supports Citrix MSI (Multi Stream ICA)


For details on Cisco WAAS, visit the following Web site:

www.cisco.com/go/waas

### Cisco WAAS Product Portfolio

Cisco WAAS is available in various types to suit different purposes and scales. These products can be used to achieve WAN optimization and application

acceleration in a variety of operating environments, resulting in enhanced corporate productivity.



Cisco WAAS Express

Software products suitable for bases, integrated into Cisco IOS on the Cisco ISR 800/1900/2900/3900
Series, and activated by Cisco IOS Feature License or Cisco IOS APP license.

Cisco ISR WAAS

Software products suitable for bases or data centers/headquarters, integrated into Cisco IOS XE on the Cisco ISR 4000 Series, and activated by Cisco IOS APP License.

Cisco vWAAS

Software products suitable for bases or data centers/headquarters, implemented on VMware ESX/ESXi which is supported by Cisco UCS E Series Servers and Cisco UCS C Series Rack Servers.

Cisco WAAS Appliances

Hardware appliances suitable for bases or data centers/headquarters.

# Cisco Intelligent WAN (IWAN) with Akamai Connect

Cisco Intelligent WAN (IWAN) with Akamai Connect is a suite of integrated WAN optimization, application acceleration, and intelligent caching features in Cisco ISRs running Application Experience services. The solution extends the well-known Akamai Intelligent Platform with HTTP caching across the last mile into the branch office, turbo charging the application optimization features of the Cisco IWAN. Akamai Connect caching integrates with Cisco IWAN features such as Application Visibility and Control (AVC), Cisco Performance Routing (PfR), and Cisco Wide Area Application Services (WAAS). It is available across the Cisco ISR portfolio and Cisco WAAS Appliances, allowing you to deploy full-service branchoffice operations.

Users can access bandwidth-intensive applications instantly, over any network, regardless of where the application is hosted - data center, private cloud, public cloud, or the Internet.

#### ■ Mobile Assisted Selling Application Benchmark Results in Seconds (s)

	Without	With Akamai	With Akamai		
	Akamai Connect	Connect 1st Hit	Connect 2nd Hit		
ERP App	57 s	18 s	2 s		
Repair App	70 s	28 s	< 1 s		
Catalog App	28 s	13 s	< 1 s		

#### ■ Training/Digital Signage Application Benchmark Results in Pixels (p) and Seconds (s)

	Without Akamai Connect	With Akamai Connect
Default Quality	144 p	720 p (HD Automatic)
Time to Load (720 p HD)	14 s	Instant

#### ■ Cisco IWAN with Akamai Connect License

SKU	Description
SL-200-AKC	License for up to 200 WAAS connections
SL-750-AKC	License for up to 750 WAAS connections
SL-1300-AKC	License for up to 1300 WAAS connections
SL-2500-AKC	License for up to 2500 WAAS connections
SL-6K-AKC	License for up to 6000 WAAS connections

#### Cisco WAAS Specification Comparison

Series Name	SKU/Platform		WAN Bandwidth (Max)	TCP Optimized Connections (Max)	WAN Optimization	App Speedup	AppNav	Central Manager Mode Managed Devices
	L-FL-C880-WAAS	SX*1	1.5 Mbps	75	•	-	-	-
	L-FL-C890-WAAS	SX*1	2 Mbps	75	•	-	-	-
	L-FL-C1941-WAA	ASX*1	4 Mbps	150	•	_	-	-
Cisco WAAS Express	L-FL-C2901-WAA	ASX*1	6 Mbps	150	•	-	-	-
CISCO WAAS EXPIESS	L-FL-C2911-WAA	ASX*1	6 Mbps	200	•	_	-	-
	L-FL-C2921-WAA	NSX*1	6 Mbps	200	•	-	-	-
	L-FL-C2951-WAA	ASX*1	6 Mbps	200	•	-	-	-
	L-FL-C3900-WAA	NSX*1	10 Mbps	500	•	-	-	-
	Cisco 4321		15 Mbps	200	•	•	•	=
Cisco ISR WAAS	Cisco 4331		25 Mbps	750	•	•	•	-
	Cisco 4351		25 Mbps	750	•	•	•	-
	Cisco 4431		50 Mbps	1,300	•	•	•	-
	Cisco 4451		150 Mbps	2,500	•	•	•	-
	LIC-200-VWAAS		20 Mbps	200	•	•	-	-
	LIC-750-VWAAS		50 Mbps	750	•	•	-	-
Cisco vWAAS	LIC-1300-VWAAS		80 Mbps	1,300	•	•	-	-
	LIC-2500-VWAAS		150 Mbps	2,500	•	•	-	-
	LIC-6K-VWAAS		200 Mbps	6,000	•	•	-	-
	LIC-12K-VWAAS		310 Mbps	12,000	•	•	=	-
	LIC-50K-VWAAS		700 Mbps	50,000	•	•	-	-
	WAVE-294-K9	4 GB Memory	10 Mbps	200	•	•	-	250 <b>(</b> 200 <b>)</b> *7
	VVAVE-294-N9	8 GB Memory*2	20 Mbps	400	•	•	-	250 <b>(</b> 200 <b>)</b> *7
Cisco WAAS Appliances	WAVE-594-K9	8 GB Memory	50 Mbps	750	•	•	●*5	1,000 (800) *7
		12 GB Memory*3	100 Mbps	1,300	•	•	●*5	1,000 (800) *7
	WAVE-694-K9	16 GB Memory	200 Mbps	2,500	•	•	●*6	2,000 (2,000) *7 *8
	VVAVE-094-N9	24 GB Memory*4	200 Mbps	6,000	•	•	●*6	2,000 (2,000) *7

#### ■ Modules for Cisco Wide Area Application Services (WAAS) Appliance

SKU	Description	GE Ports	SFP Ports
WAVE-INLN-GE-4T	GE Module for the Cisco WAAS Appliances*9	4	-
WAVE-INLN-GE-8T GE Module for the Cisco WAAS Appliances		8	-
WAVE-INLN-GE-4SX	NLN-GE-4SX SFP Module for the Cisco WAAS Appliances		4
WAVE-APNV-GE-12T	WAVE-APNV-GE-12T AppNav GE Module for the Cisco WAVE 694 WAAS Appliances		-
WAVE-APNV-GE-12SFP	AppNav SFP Module for the Cisco WAVE 694 WAAS Appliances	-	12

#### ■ Cisco WAAS Central Manager

Cisco WAAS Central Manager is a mandatory management tool for all Cisco WAAS implementations. Generally, Cisco WAAS Central Manager is either implemented to a single Cisco WAAS Appliance in the data center or headquarters accommodating the data and application servers, or as Cisco Virtual WAAS (vWAAS) on the VMware ESX/ESXi server.

Cisco WAAS Central Manager can be used to centrally manage a wide range of Cisco WAAS devices distributed across multiple bases, including the Cisco 800/1900/2900/3900 Series with activated Cisco WAAS Express, Cisco ISR 4000 Series with activated Cisco ISR WAAS, and Cisco WAAS Appliances, and so on. An intuitive GUI provides access to functions such as deployment and real-time monitoring of Cisco WAAS devices, fault management and logging, as well as the custom reporting function for creating scheduled reports for up to 2,500 Cisco WAAS devices in the Cisco WAAS topology.

<sup>1

\*\*1</sup> Maximum DRAM supported by the platform is required. \*2 MEM-294-8GB is required. \*3 MEM-594-12GB is required. \*4 MEM-694-24GB is required.

\*5 Cisco AppNav 10 GE Bundle (WAVE-APNV-10GE) is required. \*6 Cisco AppNav GE or SFP Module is required. \*7 Performance indicators based on Cisco WAAS software release 5.1.

\*8 The maximum number of managed devices is reduced by 20 % in an environment containing routers equipped with Cisco WAAS Express. \*9 Incorporated on WAVE-294-K9 by default.

# Meraki

# Cisco Meraki

### 100% Cloud Managed Networking

The Cisco Meraki portfolio of networking devices are centrally managed from the cloud. This feature-rich, easy-to-use cloud architecture enables customers to solve new business problems and reduce operating costs.



- Manage entire network from a single dashboard
- Control users, applications, and devices
- No controller hardware or management software to install and maintain
- Secure (PCI and HIPAA-compliant) cloud infrastructure
- Scales from small sites to million-user deployments
- Automatic monitoring and alerts
- Seamless over-the-web upgrades



### Cisco Meraki Cloud Managed Products



#### ■ Cloud Managed Wireless

- Indoor and outdoor access point models
- IEEE 802.11ac and 802.11n with ultra-high performance, up to 1.9 Gbps
- Integrated wireless security and guest access
- . Third radio dedicated to security and RF optimization (indoor models)
- Ideal for high-density campuses, branches, teleworkers, and rugged/ outdoor environments
- Built-in traffic shaping, location analytics, group policies-all configurable with just a few mouse clicks



#### ■ Cloud Managed Switches

- GE access switches and 10 GE aggregation switches
- Centrally managed with monitoring and alerts
- Ultra reliable and includes lifetime warranty
- Optimized for voice and video traffic with PoE available on all ports
- Virtual and physical stacking Remote-troubleshooting
- (e.g. cable testing, etc.)



#### ■ Cloud Managed Security Appliances

- Complete networking, security, and application control
- Centrally managed from the cloud
- Includes firewall, auto VPN and branch routing
- IPS, Content Filtering, Anti-Virus
- Six models scale from small branches to campuses



#### ■ Mobile Device Management

- Centrally provision, manage corporate PCs and Mobile devices
- Locate and Track corporate devices anywhere in the world
- Protect devices enforcement. enterprise remote wipe, and integrated network access control
- Network-wide visibility and control
- No on-site controller hardware

For details on Cisco Meraki, visit the following Web site:



### **Meraki Promotions**

Meraki Systems Manager provides cloud-based over-the-air centralized management, diagnostics, monitoring, and security of the mobile devices managed by your organization. Manage distributed deployments of all of your devices with Systems Manager - without an on-site appliance. Managed devices connect securely to Meraki's cloud, enabling you to locate devices, deploy software and apps, deliver content, enforce security policies, and monitor all your devices through an intuitive and powerful web-based dashboard



Receive up to 100 devices of Meraki EMM for free with any Cisco purchase

No license required until network reaches 100+ devices, then licenses are required per device



### Meraki Set Sail Switching Promotion

#### Set Sail - 5:1 Switch Promotion

From now until 7/30/16, first-time Meraki Switch customers are eligible for a special promotion: buy any MS Switch with a 1-year cloud management license, and get upgraded to a 5-year license at no additional cost.

Check out meraki.com/setsail for more details!



### **Use Cases**

### Features Most Used by Our Customers

	Retail	Education	Corporate Office		
MX Security	Site-to-Site VPN	Content Filtering	IPS with Sourcefire		
MS Switching	Cloning Configurations	Virtual Stacking	Layer 3 and Redundancy		
MR Wireless	Cloud CMX Analytics	High-Density WiFi	BYOD Policies		
SM Mobility	Tablet Management	Application Management	Security Policy Enforcement		

#### Retail Customers

From guest WiFi to line busting and inventory management, Meraki's cloudmanaged networking lowers operational costs and improves customer experience. Customer Stories:

- Sealanes
- E la Carte
- BQ
- Ironman Asia Pacific
- Neinver
- Psichogios Publications
- SternPartner GmbH & Co. KG
- Clint Newell Auto Group
- Tommy Bahama
- Rocky Mountain Chocolate Factory Canada
- Ben Bridge Jeweler
- Hvdroscand AB
- Peet's Coffee & Tea
- Westfield Malls
- Francesco Smalto

### **Education Customers**

Higher Education

Meraki's cloud networking platform is the solution of choice for higher education campuses, delivering superior performance, reliability, management, and cost savings to leading universities. Customer Stories:

- Study Group
- Hautes études d'ingénieur (HEI)
- Albany State University
- MIT
- Stanford University
- City College of San Francisco

#### ■ K-12 Education

Meraki's cloud networking solution is ideal for large districts and independent schools alike, providing performance and manageability at a fraction of the cost and complexity of traditional solutions. Customer Stories:

- Schalmont Central School District
- Hills Educational Foundation
- Avenues: The World School
- Region 9 Education Service Center

#### Other Customers

#### ■ Healthcare

Meraki's HIPAA-compliant cloud networking solutions are ideal for enabling mobile healthcare applications, as well as Internet access for patients and visitors, on a single, easy to manage platform. Customer Stories:

- $\bullet$  Infors HT  $\,\bullet$  Zürcher Höhenkliniken Wald und Davos  $\,\bullet$  Kindred Healthcare
- Montefiore Medical Center Talbert House Mosaic EPIC Management

### ■ Industrial/Manufacturing

Meraki's self-optimizing wireless and ruggedized hardware provide reliable connectivity in even the least forgiving environments. Customer Stories:

- Sealanes BQ Infors HT Cardno Hydroscand AB ERG S.p.A.
- Saxon Energy Services Columbia Steel Safety Kleen

#### ■ Architecture/Construction

Meraki networks are designed for rapid, zero-touch deployments without on-site IT. Cloud based multi-site / remote management tools make Meraki ideal for distributed, remote, and dynamic environments. Customer Stories:

- Cardno Pennoni Associates Inc. Sullivan & McLaughlin
- C&S Companies ZGF Architects Clune Construction

#### Hospitality and Tourism

Meraki's cloud networking solution provides reliable, cost-effective, and centrally managed networking that is easy for hotel employees and problem free for guests. Customer Stories:

- Hoteles Center bluegr Hotels & Resorts The Field Museum eTravel
- Friedrichstadt-Palast Hafen Hamburg & Empire Riverside Hotel

#### ■ Event Venues

Meraki's plug and play deployment, application traffic shaping, and high-capacity networks are ideal for events of all sizes. Customer Stories:

- Ironman Asia Pacific Eastview Church The National Gallery
- Monterey Jazz Festival ClueCon Capital FM Arena
- For details on Cisco Meraki Customer Stories, visit the following Web site: https://meraki.cisco.com/customers

# **Cloud Managed Wireless**

■ Cisco Meraki MR Cloud Managed Wireless Access Points

			Indoor	Access Points		
	MR18	MR32	MR34	MR42 NEW	MR52 NEW-	MR53 NEW
Model	and the same of th					
Radios Specification	1 x 11b/g/n radio 1 x 11a/n radio 1 x WIDS/WIPS radio	1 x 11b/g/n radio 1 x 11a/n/ac radio 1 x Bluetooth Low Energy radio 1 x WIDS/WIPS radio	1 x 11b/g/n radio 1 x 11a/n/ac radio 1 x WIDS/WIPS radio	1 x 11b/g/n radio 1 x 11a/n/ac Wave 2 radio 1 x Bluetooth Low Energy radio 1 x WIDS/WIPS radio	1 x 802.11b/g/n radio 1 x 802.11 a/n/ac Wave 2 radio 1 x WIDS/WIPS radio 1 x Bluetooth Low Energy radio	1 x 802.11b/g/n radio 1 x 802.11 a/n/ac Wave 2 radio 1 x WIDS/WIPS radio 1 x Bluetooth Low Energy radio
11n and 11ac Capabilities	2 x 2 MIMO 2 streams	2 x 2 MIMO 2 streams	3 x 3 MIMO 3 streams	3 x 3 SU/MU-MIMO 3 streams	4x4 SU/MU-MIMO 4 streams 160MHz channel	4x4 SU/MU-MIMO 4 streams 160MHz Channel
Max Data Rate	600 Mbps	1.2 Gbps	1.75 Gbps	1.9 Gbps	2.5Gbps*	2.5Gbps*
Interface	1 × GE	1 × GE	1 × GE	1 × GE	2 x 1 Gigabit interface	1 x 1 mGigabit interface 1 x 1 Gigabit interface

<sup>\*</sup> Refers to maximum over-the-air data frame rate capability of the radio chipset, and may exceed data rates allowed by IEEE 802.11ac-compliant operation

# **Cloud Managed Switches**

	La	ayer 2 Access Switch	nes	Layer 3 Access Switches						
Model	MS220-8 MS220-2 MS220-8P MS220-24		MS220-48 MS220-48LP MS220-48FP	MS320-24 MS320-24P	MS320-48 MS320-48LP MS320-48FP	MS350-24 MS350-24P MS350-24X	MS350-48 MS350-48LP MS350-48FP			
Downlinks	8 x GE	24 x GE	48 x GE	24 x GE	48 x GE	24 x GE 16 x GE + 8 x mGIG - MS350- 24x	48 x GE			
Uplinks	2 x SFP	4 x SFP	4 x SFP	4 x SFP/SFP+	4 x SFP/SFP+	4 x SFP/SFP+	4 x SFP/SFP+			
	Virtual	Virtual	Virtual	Virtual	Virtual	Virtual + Physical	Virtual + Physical			
PoE/PoE+ Power Budget	124 W (-8P)	370 W (-24P)	370 W (-48LP) 740 W (-48FP)	370 W (-24P)	370 W (-48LP) 740 W (-48FP)	370 W (-24P) UPoE (60W)- MS350-24x	370 W (-48LP) 740 W (-48FP)			
Switching Capacity	20 Gbps	48 Gbps	104 Gbps	128 Gbps	176 Gbps	128 Gbps	176 Gbps			

# Cloud Managed Security Appliances

■ Cisco Meraki MX Cloud Managed Security Appliance Series

		Small	Branch		Medium	n Branch
	MX64	MX64W	MX65 NEW-	MX65W NEW-	MX84	MX100
Model	_	$\perp$	_	$\perp$		
Recommended Max Users	50	50	50	50	200	500
Stateful Firewall Throughput	250Mbps	250Mbps	250Mbps	250Mbps	500 Mbps	750 Mbps
Advanced Security Throughput	80 Mbps	80 Mbps	80 Mbps	80 Mbps	200 Mbps	600 Mbps
Maximum VPN sessions	25	25	25	25	100	250
Interfaces	5 x GE USB 3G/4G	5 x GE USB 3G/4G	12 x GE (2 PoE+) USB 3G/4G	12 x GE (2 PoE+) USB 3G/4G	10 x GE 2 x SFP USB 3G/4G	9 x GE 2 x SFP USB 3G/4G
Wireless	-	1 x 11b/g/n radio 1 x 11a/n/ac radio 2 x 2 MIMO 2 streams 1.2 Gbps	-	1 x 11b/g/n radio 1 x 11a/n/ac radio 2 x 2 MIMO 2 streams 1.2 Gbps	-	-

Outdoor Ac	cess Points	
MR66	MR72	
		Model
1 x 11b/g/n radio 1 x 11a/n radio	1 x 11b/g/n radio 1 x 11a/n/ac radio 1 x Bluetooth Low Energy radio	Radios Specification
2 x 2 MIMO 2 streams	2 x 2 MIMO 2 streams	11n and 11ac Capabilities
600 Mbps	1.2 Gbps	Max Data Rate
1 × GE	1 × GE	Interface

### MR52/MR53 NEW-



- 802.11ac Wave 2 4-stream 4x4 SU/MU-MIMI
- 160 MHz channel
- Multigigabit Support (MR53)

		Aggregation	Switches			
MS410-16 	MS410-32 	MS420-24	MS420-48	MS425-16 NEW-	MS425-32 NEW-	Model
		-		Î	-	
16 x SFP	32 x SFP	24 x SFP/ SFP+	48 x SFP/ SFP+	16 x SFP+	32 x SFP+	Downlinks
2 x SFP/ SFP+	4 x SFP/ SFP+	-	-	2x 40 QSFP+	2x 40 QSFP+	Uplinks
Virtual + Physical	Virtual + Physical	Virtual	Virtual	Virtual + Physical Stacking	Virtual + Physical Stacking	Stacking
-	-	-	-	N/A	N/A	PoE/PoE+ Power Budget
72 Gbps	144 Gbps	480 Gbps	960 Gbps	480 Gbps	800 Gbps	Switching Capacity

### MS350-24x NEW-



- 8 Multigigabit (1/2.5/5/10G) ports
- UPoE (60W) capable

Large Branch, Cam	pus / Concentrator	
MX400	MX600	
L.L. 1000 1000)	1.1. 101 mg	Model
2,000	10,000	Recommended Max Users
1 Gbps	1 Gbps	Stateful Firewall Throughput
1 Gbps	1 Gbps	Advanced Security Throughput
1,000	5,000	Maximum VPN sessions
With modules*: Up to 20 x GbE Up to 16 x SFP Up to 4 x SFP+ USB 3G/4G	With modules*: Up to 20 x GbE Up to 16 x SFP Up to 4 x SFP+ USB 3G/4G	Interfaces
-	-	Wireless

### MX65/MX65W NEW-



- 10 x GE LAN including 2 PoE+, and 2 x GE WAN
- 2-stream 11ac, up to 1.2 Gbps (MX65W)

# **Small Business**

# Cisco Small Business Switches

Cisco Small Business Switches provide nonblocking, wire-speed switching for 10-, 100-, and 1000-Mbps network clients. These switches can be used to replace the current workgroup hub or switch and to deliver full 1- and 10-Gbps speeds to high-requirement workstations as necessary while continuing to serve other clients at their current speeds.

The switches can also be used to create a local area network within the business, with appropriate link speeds for each user's requirements. Either way, they're perfect for graphics, videos, and other applications that have to move large files across the network quickly.

#### • 95/110 Series Unmanaged Switches

Reliable network performance at an affordable price. Setup is easy with no software to install and nothing to configure.

#### • 200 Series Smart Switches

Entry-level managed switch features and easy management at a great price. Build a business-class network with the features you need.

#### 220 Series Smart Plus Switches

Get the powerful features, security, and performance of a managed switch with the affordability that's closer to smart switches.

#### • 300 Series Managed Switches

#### 350X Series Stackable Managed Switches

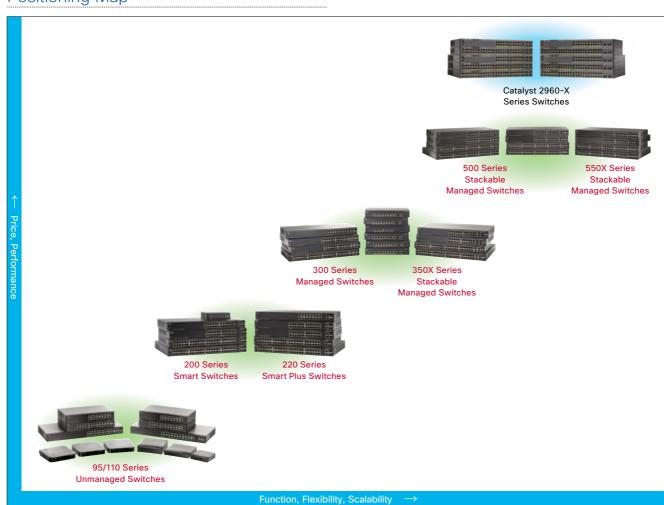
The ideal combination of affordability and advanced network features for small business, these easy to use fully managed switches are the cornerstone of your network.

#### • 500 Series Stackable Managed Switches

#### 550X Series Stackable Managed Switches

Advanced features, high reliability, and performance at a price you can afford. These stackable managed switches, built for demanding environments, deliver a powerful networking foundation for today and tomorrow.

## Positioning Map



#### ■ Cisco Small Business 95 Series Unmanaged Switches

		Inmanaged Switches				Por	ts				PoE		PoE				
New Model Name	Existing Model Name	Orderable SKU	FE	GE	SFP	GE/ SFP	10 GB-T	SFP+	10GB-T /SFP+	Ports	Power Budget	IEEE 802.3	Input	AC Power	Fan less	Stack able	Rack Mount
SF95D-05	SF90D-05	SF95D-05-xx	5	-	-	-	-	-	-	-	-	-	-	External	•	-	-
SF95D-08	SF90D-08	SF95D-08-xx	8	-	-	-	-	-	-	-	-	-	-	External	•	-	-
SF95D-16	SF90D-16	SF95D-16-xx	16	-	-	-	-	-	-	-	-	-	-	External	•	-	-
SF95-24	SF90-24	SF95-24-xx	24	-	-	-	-	-	-	-	-	-	-	Internal	•	-	1 RU
SG95D-05	SG90D-05	SG95D-05-xx	-	5	-	-	-	-	-	-	-	-	-	External	•	-	-
SG95D-08	SG90D-08	SG95D-08-xx	-	8	-	-	-	-	-	-	-	-	-	External	•	-	-
SG95-16	SG92-16	SG95-16-xx	-	16	-	-	-	-	-	-	-	-	-	Internal	•	-	-
SG95-24	SG92-24	SG95-24-xx	-	22	-	2	-	-	-	-	-	-	-	Internal	•	-	1 RU

■ Cisco Small Business 110	Series Unmanaged Switches
----------------------------	---------------------------

	To death and					Por	ts				PoE		PoE		E		Deele
New Model Name	Existing Model Name	Orderable SKU	FE	GE	SFP	GE/ SFP	10 GB-T	SFP+	10GB-T /SFP+	Ports	Power Budget	IEEE 802.3	Input Ports	Power	Fan less	Stack able	Rack Mount
SF110D-05	SF100D-05	SF110D-05-xx	5	-	-	-	-	-	-	-	-	-	-	External	•	-	-
SF110D-08	SF100D-08	SF110D-08-xx	8	-	-	-	-	-	-	-	-	-	-	External	•	-	-
SF110D-08HP	SF100D-08P	SF110D-08HP-xx	8	-	-	-	-	-	-	4	32 W	af	-	External	•	-	-
SF110D-16	SF100D-16	SF110D-16-xx	16	-	-	-	-	-	-	-	-	-	-	External	•	-	-
SF110D-16HP	SF100D-16P	SF110D-16HP-xx	16	-	-	-	-	-	-	8	64 W	af	-	External	•	-	-
SF110-16	SF100-16	SF110-16-xx	16	-	-	-	-	-	-	-	-	-	-	Internal	•	-	1 RU
SF110-24	SF100-24	SF110-24-xx	24	-	-	-	-	-	-	-	-	-	-	Internal	•	-	1 RU
SF112-24	SF102-24	SF112-24-xx	-	22	-	2	-	-	-	-	-	-	-	Internal	•	-	1 RU
SG110D-05	SG100D-05	SG110D-05-xx	-	5	-	-	-	-	-	-	-	-	-	External	•	-	-
SG110D-08	SG100D-08	SG110D-08-xx	-	8	-	-	-	-	-	-	-	-	-	External	•	-	-
SG110D-08HP	SG100D-08P	SG110D-08HP-xx	-	8	-	-	-	-	-	4	32 W	af	-	External	•	-	-
SG110-16	SG100-16	SG110-16-xx	-	16	-	-	-	-	-	-	-	-	-	Internal	•	-	1 RU
SG110-16HP	n/a	SG110-16HP-xx	-	16	-	-	-	-	-	8	64 W	af	-	Internal	•	-	1 RU
SG110-24	SG100-24	SG110-24-xx	-	22	-	2	-	-	-	-	-	-	-	Internal	•	-	1 RU
SG110-24HP	n/a	SG110-24HP-xx	-	22	-	2	-	-	-	12	100 W	af	-	Internal	-	-	1 RU
SG112-24	SG102-24	SG112-24-xx	-	22	-	2	-	-	-	-	-	-	-	Internal	•	-	1 RU

### ■ Cisco Small Business 200 Series Smart Switches/Cisco Small Business 220 Series Smart Plus Switches

	Fortunia a					Por	ts				PoE		PoE	AC	E	Charle	Rack
New Model Name	Existing Model Name	Orderable SKU	FE	GE	SFP	GE/ SFP	10 GB-T	SFP+	10GB-T /SFP+	Ports	Power Budget	IEEE 802.3	Input Ports	Power	Fan less	Stack able	Mount
SF200-24	n/a	SLM224GT-xx	24	-	-	2	-	-	-	-	-	-	-	Internal	•	-	1 RU
SF200-24P	n/a	SLM224PT-xx	24	-	-	2	-	-	-	12	100 W	af	-	Internal	-	-	1 RU
SF200-24FP	n/a	SF200-24FP-xx	24	-	-	2	-	-	-	24	180 W	af	-	Internal	-	-	1 RU
SF200-48	n/a	SLM248GT-xx	48	-	-	2	-	-	-	-	-	-	-	Internal	•	-	1 RU
SF200-48P	n/a	SLM248PT-xx	48	-	-	2	-	-	-	24	100 W	af	-	Internal	-	-	1 RU
SG200-08	n/a	SLM2008T-xx	-	8	-	-	-	-	-	-	-	-	1	External	•	-	-
SG200-08P	n/a	SLM2008PT-xx	-	8	-	-	-	-	-	4	32 W	af	-	External	•	-	-
SG200-10FP	n/a	SG200-10FP-xx	-	8	-	2	-	-	-	8	62 W	af	-	External	•	-	1 RU
SG200-18	n/a	SLM2016T-xx	-	16	-	2	-	-	-	-	-	-	-	Internal	•	-	1 RU
SG200-26	n/a	SLM2024T-xx	-	24	-	2	-	-	-	-	-	-	-	Internal	•	-	1 RU
SG200-26P	n/a	SLM2024PT-xx	-	24	-	2	-	-	-	12	100 W	af	-	Internal	-	-	1 RU
SG200-26FP	n/a	SG200-26FP-xx	-	24	-	2	-	-	-	24	180 W	af	-	Internal	-	-	1 RU
SG200-50	n/a	SLM2048T-xx	-	48	-	2	-	-	-	-	-	-	-	Internal	-	-	1 RU
SG200-50P	n/a	SLM2048PT-xx	-	48	-	2	-	-	-	24	180 W	af	-	Internal	-	-	1 RU
SG200-50FP	n/a	SG200-50FP-xx	-	48	-	2	ı	-	-	48	375 W	af	-	Internal	-	1	1 RU
SF220-24	SF200E-24	SF220-24-xx	24	-	-	2	-	-	-	-	-	-	-	Internal	•	-	1 RU
SF220-24P	SF200E-24P	SF220-24P-xx	24	-	-	2	-	-	-	24	180 W	af/at	-	Internal	-	-	1 RU
SF220-48	SF200E-48	SF220-48-xx	48	-	-	2	-	-	-	-	-	-	-	Internal	•	-	1 RU
SF220-48P	SF200E-48P	SF220-48P-xx	48	-	-	2	-	-	-	48	375 W	af/at	-	Internal	-	-	1 RU
SG220-26	n/a	SG220-26-xx	-	24	-	2	-	-	-	-	-	-	-	Internal	•	-	1 RU
SG220-26P	n/a	SG220-26P-xx	-	24	-	2	-	-	-	24	180 W	af/at	-	Internal	-	-	1 RU
SG220-50	n/a	SG220-50-xx	-	48	-	2	-	-	-	-	-	-	-	Internal	-	-	1 RU
SG220-50P	n/a	SG220-50P-xx	-	48	-	2	-	-	-	48	375 W	af/at	-	Internal	-	-	1 RU

#### ■ Cisco Small Business 300 Series Managed Switches/Cisco Small Business 350X Series Stackable Managed Switches

	Existing					Por	ts				PoE		PoE	AC	Fan	Stack	Rack
New Model Name	Model Name	Orderable SKU	FE	GE	SFP	GE/ SFP	10 GB-T	SFP+	10GB-T /SFP+	Ports	Power Budget	IEEE 802.3	Input Ports	Power	less	able	Mount
SF300-08	n/a	SRW208-K9-xx	8	-	-	-	-	-	-	-	-	-	-	External	•	-	1 RU
SF302-08	n/a	SRW208G-K9-xx	8	-	-	2	-	-	-	-	-	-	-	External	•	-	1 RU
SF302-08PP	SF302-08P	SF302-08PP-K9-xx	8	-	-	2	-	-	-	8	62 W	af/at	-	External	•	-	1 RU
SF302-08MPP	SF302-08MP	SF302-08MPP-K9-xx	8	-	-	2	-	-	-	8	124 W	af/at	-	External	•	-	1 RU
SF300-24	n/a	SRW224G4-K9-xx	24	2	-	2	-	-	-	-	-	-	-	Internal	•	-	1 RU
SF300-24PP	SF300-24P	SF300-24PP-K9-xx	24	2	-	2	-	-	-	24	180 W	af/at	-	Internal	-	-	1 RU
SF300-24MP	n/a	SF300-24MP-K9-xx	24	2	-	2	-	-	-	24	375 W	af/at	-	Internal	-	-	1 RU
SF300-48	n/a	SRW248G4-K9-xx	48	2	-	2	-	-	-	-	-	-	-	Internal	•	-	1 RU
SF300-48PP	SF300-48P	SF300-48PP-K9-xx	48	2	-	2	-	-	-	48	375 W	af/at	-	Internal	-	-	1 RU
SG300-10	n/a	SRW2008-K9-xx	-	8	-	2	-	-	-	-	-	-	-	External	•	-	1 RU
SG300-10PP	SG300-10P	SG300-10PP-K9-xx	-	8	-	2	-	-	-	8	62 W	af/at	-	External	•	-	1 RU
SG300-10MPP	SG300-10MP	SG300-10MPP-K9-xx	-	8	-	2	-	-	-	8	124 W	af/at	-	External	•	-	1 RU
SG300-10SFP	n/a	SG300-10SFP-K9-xx	-	-	8	2	-	-	-	-	-	-	-	External	•	-	1 RU
SG300-20	n/a	SRW2016-K9-xx	-	18	-	2	-	-	-	-	-	-	-	Internal	•	-	1 RU
SG300-28	n/a	SRW2024-K9-xx	-	26	-	2	-	-	-	-	-	-	-	Internal	•	-	1 RU
SG300-28PP	SG300-28P	SG300-28PP-K9-xx	-	26	-	2	-	-	-	24	180 W	af/at	-	Internal	-	-	1 RU
SG300-28MP	n/a	SG300-28MP-K9-xx	-	26	-	2	-	-	-	24	375 W	af/at	-	Internal	-	-	1 RU
SG300-28SFP	n/a	SG300-28SFP-K9-xx	-	-	26	2	-	-	-	-	-	-	-	Internal	-	-	1 RU
SG300-52	n/a	SRW2048-K9-xx	-	50	-	2	-	-	-	-	-	-	-	Internal	-	-	1 RU
SG300-52P	n/a	SG300-52P-K9-xx	-	50	-	2	-	-	-	48	375 W	af/at	-	Internal	-	-	1 RU
SG300-52MP	n/a	SG300-52MP-K9-xx	-	50	-	2	-	-	-	48	740 W	af/at	-	Internal	-	-	1 RU
SG350XG-2F10	n/a	SG350XG-2F10-K9-xx	-	-	-	-	10	2	-	-	-	-	-	Internal	-	•	1 RU
SG350XG-24T	n/a	SG350XG-24T-K9-xx	-	-	-	-	22	-	2	-	-	-	-	Internal	-	•	1 RU
SG350XG-24F	n/a	SG350XG-24F-K9-xx	-	-	-	-	-	22	2	-	-	-	-	Internal	-	•	1 RU
SG350XG-48T	n/a	SG350XG-48T-K9-xx	-	-	-	-	46	-	2	-	-	-	-	Internal	-	•	1 RU

### ■ Cisco Small Business 500 Series Stackable Managed Switches/Cisco Small Business 550X Series Stackable Managed Switches

	Estation					Por	ts			PoE			PoE	AC	F		Deeds
New Model Name	Existing Model Name	Orderable SKU	FE	GE	SFP	GE/ SFP	10 GB-T	SFP+	10GB-T /SFP+	Ports	Power Budget	IEEE 802.3	Input Ports	Power	Fan less	Stack able	Rack Mount
SF500-24	n/a	SF500-24-K9-xx	24	-	2	2	-	-	-	-	-	-	-	Internal	•	•	1 RU
SF500-24P	n/a	SF500-24P-K9-xx	24	-	2	2	-	-	-	24	180 W	af/at	-	Internal	-	•	1 RU
SF500-24MP	n/a	SF500-24MP-K9-xx	24	-	2	2	-	-	-	24	375 W	af/at	-	Internal	-	•	1 RU
SF500-48	n/a	SF500-48-K9-xx	48	-	2	2	-	-	-	-	-	-	-	Internal	•	•	1 RU
SF500-48P	n/a	SF500-48P-K9-xx	48	-	2	2	-	-	-	48	375 W	af/at	-	Internal	-	•	1 RU
SF500-48MP	n/a	SF500-48MP-K9-xx	48	-	2	2	-	-	-	48	740 W	af/at	-	Internal	-	•	1 RU
SG500-28	n/a	SG500-28-K9-xx	-	24	2	2	-	-	-	-	-	-	-	Internal	•	•	1 RU
SG500-28P	n/a	SG500-28P-K9-xx	-	24	2	2	-	-	-	24	180 W	af/at	-	Internal	-	•	1 RU
SG500-28MPP	n/a	SG500-28MPP-K9-xx	-	24	2	2	-	-	-	24	740 W	af/at	-	Internal	-	•	1 RU
SG500-52	n/a	SG500-52-K9-xx	-	48	2	2	-	-	-	-	-	-	-	Internal	-	•	1 RU
SG500-52P	n/a	SG500-52P-K9-xx	-	48	2	2	-	-	-	48	375 W	af/at	-	Internal	-	•	1 RU
SG500-52MP	n/a	SG500-52MP-K9-xx	-	48	2	2	-	-	-	48	740 W	af/at	-	Internal	-	•	1 RU
SG500X-24	n/a	SG500X-24-K9-xx	-	24	-	-	-	4	-	-	-	-	-	Internal	-	•	1 RU
SG500X-24P	n/a	SG500X-24P-K9-xx	-	24	-	-	-	4	-	24	375 W	af/at	-	Internal	-	•	1 RU
SG500X-24MPP	n/a	SG500X-24MPP-K9-xx	-	24	-	-	-	4	-	24	740 W	af/at	-	Internal	-	•	1 RU
SG500X-48	n/a	SG500X-48-K9-xx	-	48	-	-	-	4	-	-	-	-	-	Internal	-	•	1 RU
SG500X-48P	n/a	SG500X-48P-K9-xx	-	48	-	-	-	4	-	48	375 W	af/at	-	Internal	-	•	1 RU
SG500X-48MP	n/a	SG500X-48MP-K9-xx	-	48	-	-	-	4	-	48	740 W	af/at	-	Internal	-	•	1 RU
SG500XG-8F8T	n/a	SG500XG-8F8T-K9-xx	-	-	-	-	8	8	-	-	-	-	-	Internal	-	•	1 RU
SG550XG-8F8T	n/a	SG550XG-8F8T-K9-xx	-	-	-	-	8	8	-	-	-	-	-	Internal	-	•	1 RU
SG550XG-24T	n/a	SG550XG-24T-xx	-	-	-	-	22	-	2	-	-	-	-	Internal	-	•	1 RU
SG550XG-24F	n/a	SG550XG-24F-xx	-	-	-	-	-	22	2	-	-	-	-	Internal	-	•	1 RU
SG550XG-48T	n/a	SG550XG-48T-K9-xx	-	-	-	-	46	-	2	-	-	-	-	Internal	-	•	1 RU

#### ■ Cisco SFP/SFP+ Transceivers

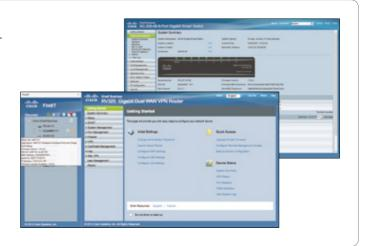
SKU	Description
MFEFX1	100Base-FX SFP transceiver, for multi-mode fiber, 1310 nm wavelength, support up to 2 km
MFELX1	100Base-LX SFP transceiver, for single-mode fiber, 1310 nm wavelength, support up to 15 km
MFEBX1	100Base-BX-20U SFP transceiver for single-mode fiber, 1310 nm wavelength, support up to 20 km
MGBT1	1000BASE-T SFP transceiver, for Category 5 copper wire, support up to 100 m
MGBSX1	1000BASE-SX SFP transceiver, for multi-mode fiber, 850 nm wavelength, support up to 500 m
MGBLX1	1000BASE-LX SFP transceiver, for single-mode fiber, 1310 nm wavelength, support up to 10 km
MGBLH1	1000BASE-LH SFP transceiver, for single-mode fiber, 1310 nm wavelength, support up to 40 km
MGBBX1	1000BASE-BX-20U SFP transceiver, for single-mode fiber, 1310 nm wavelength, support up to 10 km
SFP-H10GB-CU1M, SFP-H10GB-CU3M, SFP-H10GB-CU5M	10GBASE-CU SFP transceiver, for Twinax cable, support up to 1, 3, 5 m
SFP-10G-SR	10GBASE-SR SFP+ transceiver, for multi-mode fiber, 850 nm wavelength, support up to 400 m
SFP-10G-LR	10GBASE-LR SFP+ transceiver, for single-mode fiber, 1310 nm wavelength, support up to 10 km
SFP-10G-LRM	10GBASE-LRM SFP+ transceiver, for multi-mode fiber and single-mode fiber, 1310 nm wavelength, support up to 300 m

# **Simple Configuration and Management**

Cisco Small Business Products are designed to be configured and managed by small businesses, they include an embedded web-based configuration utility. Their simple graphical user interfaces (GUIs) help your staff easily configure, manage, and troubleshoot your network. (Cisco Small Business 95/110 Series Unmanaged Switches are ready to use right out of the box, there is no software to install and nothing to configure.)

#### ■ Cisco FindIT Network Discovery Utility

Easily integrated with your web browser, the Cisco FindIT Network Discovery Utility automatically discovers any Cisco Small Business devices in your network, and allows you to easily view important information about the device or to connect to the device administration interface. You will also be notified of the availability of firmware updates, and about any devices that are no longer under warranty or covered by a support contract.



# Cisco Small Business Wireless Access Points

# Positioning Map

Cisco Small Business Wireless Access Points combine business-class features with the reliability and performance needed for small business networks. The

Single Point Setup(SPS) feature makes deployment of multiple access point easy and cost effective.



#### ■ Cisco Small Business Wireless Access Points

CKI	Manustina	Wireless	Active		I	EEE 80	2		2.4	5	Concurrent	Po	orts	PoE Ports		AC
SKU	Mounting	Data Rate	Users per Radio	11a	11b	11g	11n	11ac	GHz	GHz	Radios	FE	GE	Input	Output	Power
WAP121-x-K9-xx	Desk, Wall	300 Mbps	16	-	•	•	•	-	•	-	-	1	-	1*1	-	External
WAP131-x-K9-xx	Desk, Wall	300 Mbps	16	•	•	•	•	-	•	•	•	-	1	1*1	-	External
WAP321-x-K9	Horizontal	300 Mbps	32	•	•	•	•	-	•	•	-	-	1	1*2	-	External
WAP351-x-K9	Horizontal	300 Mbps	32	•	•	•	•	-	•	•	•	-	5	1*2	1	External
WAP361-x-K9	Wall Plate AP	1200 Mbps	32	•	•	•	•	•	•	•	•	-	5	1*2	1	External
WAP371-x-K9	Horizontal	1299 Mbps	32	•	•	•	•	•	•	•	•	-	1	1*2	-	External
WAP551-x-K9	Horizontal	450 Mbps	32	•	•	•	•	-	•	•	=	-	1	1*2	-	-
WAP561-x-K9	Horizontal	450 Mbps	32	•	•	•	•	-	•	•	•	-	1	1*2	-	-

<sup>\*1</sup> Power Adapter (included) or Power Injector is required when not using PoE receiving. \*2 Power Adapter or Power Injector is required when not using PoE receiving.

# Cisco Small Business Routers

# Positioning Map

Cisco Small Business Routers are affordable, highly secure network access devices, designed and built for small businesses. Cisco offers a broad range of

small business routers to meet any requirement from basic Internet connectivity to high-capacity, business-critical networking.



# ■ Cisco Small Business RV Series Routers

N CKII	Existing SKU		WAN Ports		LAN Ports		IPsec	IPsec V	PN Tunnels	- 1	EEE 80	2	2.4	AC
New SKU	Existing SKU	FE	GE	3G/4G	FE	GE	Throughput	Site-to-Site	Remote Access	11b	11g	11n	GHz	Power
CVR100W-x-K9-xx	n/a	1	-	-	4	-	5 Mbps	1	3	•	•	•	•	External
RV042	n/a	2	-	-	4	-	59 Mbps	50	50	-	-	-	-	External
RV042G-K9-xx	n/a	-	2	-	-	4	75 Mbps	50	50	-	-	-	-	External
RV082	n/a	2	-	-	8	-	97 Mbps	100	50	-	-	-	-	Internal
RV110W-x-xx-K9	n/a	1	-	-	4	-	5 Mbps	1	5	•	•	•	•	External
RV130-K9-xx	RV180-K9-xx	-	1	1*1	-	4	50 Mbps	10	10	-	-	-	-	External
RV130W-x-K9-xx	RV120W-x-xx RV180W-x-K9-xx	-	1	1*1	-	4	50 Mbps	10	10	•	•	•	•	External
RV215W-x-K9-xx	n/a	1	-	1*1	4	-	5 Mbps	1	5	•	•	•	•	External
RV315W-x-K9-xx	n/a	-	2	1*1	8	-	100 Mbps	50	50	•	•	•	•	External
RV320-K9-xx	n/a	-	2	1*1	-	4	100 Mbps	25	25	-	-	-	-	External
RV325-K9-xx	n/a	-	2	1*1	-	14	100 Mbps	25	25	-	-	-	-	External

<sup>\*1 3</sup>G/4G modem is required

# Cisco Low-end Product Series Comparison

#### **Switches**

#### Catalyst 2960-X Series Switches

- 24- & 48-port GE, 24- & 48-port GE with 10 GE models and PoE options
- Enable scalable, secure and energy-efficient business operations with intelligent services and a range of advanced Cisco IOS software features
- Cisco FlexStack Plus for stacking of up to 8 switches with 80 Gbps of stack throughput (optional)

#### 500/550X Series Stackable Managed Switches

- o 24- & 48-port FE, 28- & 52-port GE, 24- & 48-port GE with 10 GE,
- 16- to 48-port 10 GE models and PoE+ options
- Advanced QoS, security, EEE, IPv6 support, and L3 switching
- True stacking of up to 8 switches
- Recommended models: SF500-24, SG500-28, SG500-28P



#### 300/350X Series Managed/Stackable Managed Switches

- 8- to 48-port FE, 10- to 52-port GE,
  12- to 48-port 10 GE models and PoE+ options
- Enhanced QoS, security, EEE, IPv6 support, and L3 switching
- True stacking of up to 4 switches
- Recommended models: SG300-10, SG300-10MPP, SG300-28



#### 200/220 Series Smart/Smart Plus Switches

- 24- & 48-port FE and 8- to 50-port GE models with PoE+ options
- Basic QoS, security, EEE and IPv6 support
- © Recommended models: SF200-24, SG200-08, SG200-26



#### 95/110 Series Unmanaged Switches

- 5- to 24-port FE and GE models with PoE+ options
- No configuration or management required
- QoS and Energy Efficient Ethernet (EEE) on all models and energy-efficient design on GE models
- © Recommended models: SF95-24, SG95D-08, SG95-24



unction, Flexibility, Scalability –

#### Wireless Access Points

#### **Aironet Access Points**

- IEEE 802.11 a/b/g/n/ac (Aironet 1700/1830/1850/2700/3700)
- 2.4 and 5 Ghz
- The fourth antenna provides exceptional performance compared to other IEEE 802.11ac solutions (Aironet 2700/3700)
- Available in highly secure, enterprise-scale Controller-based mode, or Standalone mode



### 500 Series Wireless Access Points

- IEEE 802.11 a/b/g/n
- 2.4 or 5 Ghz (WAP551), 2.4 and 5 Ghz (WAP561),
- Up to 450 Mbps with 3 x 3 MIMO
- Manage up to 16 APs in a cluster



#### 300 Series Wireless Access Points

- IEEE 802.11 a/b/g/n (WAP321/WAP351), IEEE 802.11 a/b/g/n/ac (WAP371)
- 2.4 or 5 Ghz (WAP321), 2.4 and 5 Ghz (WAP351/WAP371),
- Up to 300 Mbps with 2 x 3 MIMO (WAP321/WAP351\*1),
   Up to 1.3 Gbps with 3 x 3 MIMO (WAP371\*2)
- Manage up to 8 APs in a cluster

# WAP351

#### 100 Series Wireless Access Points

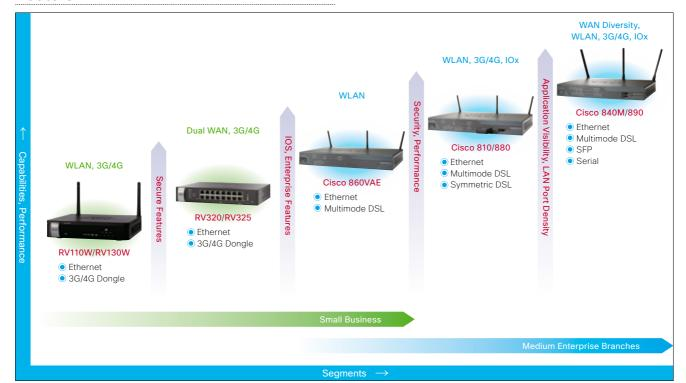
- IEEE 802.11 b/g/n
- 2.4 Ghz (WAP121), 2.4 and 5 Ghz (WAP131)
- Up to 300 Mbps with 2 x 2 MIMO
- Manage up to 4 APs in a cluster



Function, Flexibility, Scalability -



### Routers



■ Low End Routers Specification Comparison

	RV110W/215W	RV130/130W	RV320/325	Cisco 860VAE	Cisco 810	Cisco 880	Cisco 840M	Cisco 890
Multiple Active WAN Interfaces	1 FE + 4G Dongle	1 GE + 4G Dongle	2 GE + 4G Dongle	-	GE + 4G	FE/xDSL + 4G	GE/GE	GE/SFP + GE + xDSL + 4G
FE/GE WAN	1 FE	1 GE	2 GE	1 GE	1 GE	1 FE	2 GE	1 FE (891F), 1 GE (892FSP)
GE SFP	-	-	-	-	-	-	-	1
Switch Ports	4	4	4/14	5 (4 + 1)	4	4	4 or 8	8 or 24
POE	-	-	-	1	-	2	-	4 or 8
VDSL2/ADSL2	-	-	-	Yes	-	886VA, 887VA	-	896VA, 897V
G.SHDSL (ATM/EFM)	-	-	-	-	-	888	-	898EA
WWAN	4G Dongle (RV215W)	4G Dongle	4G Dongle	-	HSPA, EVDO, HSPA+, 4G LTE	HSPA, EVDO, HSPA+, 4G LTE	EVDO, HSPA	4G LTE
IEEE 802.11n	2.4 GHz	2.4 GHz (RV130W)	-	2.4 GHz	2.4 GHz/5 GHz	2.4 GHz/5 GHz	-	2.4 GHz/5 GH
WLAN Deployment Modes	Standalone	Standalone	Standalone	Standalone	Standalone, Controller- based	Standalone, Controller- based	-	Standalone, Controller- based
Serial	-	-	-	-	-	-	Optional	-
T1, ISDN, V.92	-	-	-	-	-	ISDN	-	ISDN &V.92
Compute	-	-	-	-	-	IOx	IOx	IOx
Voice Interfaces	-	-	-	-	-	Select Models	-	-
Warranty	LLW	LLW	LLW	1 Year	1 Year	1 Year	1 Year	1 Year
Typical Lifecycle	3 Years	3 Years	3 Years	5 Years	5 Years	5 Years	5 Years	5 Years
OS	Linux	Linux	Linux	IOS	IOS	IOS	IOS	IOS
Routing Features	Static, RIP	Static, RIP	Static, RIP	Static, RIP, BGP	Static, RIP, BGP, OSPF, EIGRP	Static, RIP, BGP, OSPF, EIGRP	Static, RIP, BGP, OSPF, EIGRP	Static, RIP, BG OSPF, EIGRP
PPPoX	PPPoE	PPPoE	PPPoE	•	•	•	•	•
Firewall	Layer 4 FW	Layer 4 FW	Layer 4 FW	Layer 4 FW	Layer 4 FW	Layer 4 FW	Layer 4 FW	Layer 4 FW
VPN	Site to Site (IPsec), Remote Access (PPTP)	Site to Site (IPsec), Remote Access (IPsec, PPTP)	Site to Site (IPsec), Remote Access (IPsec, SSL, PPTP)	Site to Site (IPSec), Remote Access (Easy VPN, Flex VPN)	Site to Site, Hub-Spoke, Remote Access, Any to Any (IPSec VPN, DMVPN, GETVPN, Flex VPN, SSL)	Site to Site, Hub-Spoke, Remote Access, Any to Any (IPSec VPN, DMVPN, GETVPN, Flex VPN, SSL)	Site to Site, Hub-Spoke, Remote Access, Any to Any (IPSec VPN, DMVPN, GETVPN, Flex VPN, SSL)	Site to Site, Hub-Spoke, Remote Acces: Any to Any (IPSec VPN, DMVPN, GETVPN, Flex VPN, SSL
Content Filtering	-	<b>●</b> *1	●*1	CWS	CWS	CWS	CWS	CWS
NAT/PAT	•	•	•	•	•	•	•	•
QoS	Priority queuing (5-tuple)	Priority queuing (5-tuple)	Rate limiting or Priority queuing (5-tuple)	QoS	HQoS	HQoS	HQoS	HQoS
AVC	=	-	=	-	•	•	•	•
CLI	-	-	•	IOS	IOS	IOS	IOS	IOS
IPSLA	-	-	-	•	•	•	•	•
EEM	-	-	-	•	•	•	•	•

<sup>\*1</sup> To be supported in future software release.

# Cisco Smart Net Total Care Service

Your IT infrastructure is the lifeline that connects your business to customers and suppliers. Business success requires maintaining high service levels for your network while reducing costs and expanding your network as your business grows. Cisco Smart Net Total Care can help you meet these objectives by providing technical services and smart capabilities that:

#### Resolve problems faster

Identify issues quickly and streamline your incident management processes to reduce network downtime and improve IT service levels.

#### Reduce risk

Access to Cisco technical experts combined with smart, proactive tools and capabilities minimizes risks to business continuity.

#### Increase operational efficiency

Proactive management and automated processes mean fewer support resource requirements and lower costs for managing your network.



# Resolve Problems Faster







24 x / x 365 TAC assistance on product use, configuration, and troubleshooting

Get replacement hardware in as little as two hours

Automated diagnostic and support capabilities speed time-to-resolution

# Improve Risk Management







Visibility into covered and uncovered devices

Identify IT that is nearing end-of-life
- simplify upgrades, planning and budgeting

Ensure that Cisco products are running curren supported software

# Increase Operational Efficiency







Reduce the time and staff

Improve planning with inventory and support contracts visibility

Pinpoint and manage product and security alerts
- only those relevant to your network

### **Cisco Smart Assist Service**

Cisco Smart Assist Service is a related service to extend the value of Cisco Smart Net Total Care.

This service can help you accelerate the time to enable and use smart capabilities. It provides assistance for installing the Cisco collector and accessing the Smart Net Total Care portal. It also offers onboarding and enablement services such as smart capability training, support for product inventory collection, installed base (IB) reconciliation (twice per year), and Cisco TAC support for the portal and collections.

Feature / Functionality	Smart Net Total Care (SNTC)	Smart Assist
Smart Capabilities Entitlement	•	Through SNTC
Onboarding Installation Assistance	Customer Self-Service	Cisco Assisted
Onboarding Smart Capabilities Training	Customer Self-Service	Cisco Assisted
IB Reconciliation	Customer Self-Service	Twice per year
Technical Support for Portal & Collections	Community Support	TAC

Cisco Smart Net Total Care helps reduce downtime with fast, expert technical support and flexible hardware coverage provided by the Cisco Technical Assistance Center (TAC). Its integrated smart capabilities provide current information about the customer's installed base, contracts, and security alerts to enhance the efficiency of support workflows.

# Technical Service and Incident Management

#### Cisco TAC

The Cisco TAC is staffed by Cisco professionals certified in a broad range of Cisco products and technologies and service provider architectures. We provide you with access by phone, fax, or email 24 hours a day, 365 days a year and can assist you with product use, configuration, and troubleshooting issues.

#### Advance hardware replacement

With our customized hardware support service plans, you can have confidence knowing that your hardware can support your ongoing business needs. Cisco offers multiple service levels with different shipment options.

#### ■ Advance Hardware Replacement Service Levels

Service Level	Description
Smart Net Total Care 24 x 7 x 2	2-hour response, 24 hours a day, 7 days per week, including holidays
Smart Net Total Care 24 x 7 x4	4-hour response, 24 hours a day, 7 days a week, including holidays
Smart Net Total Care 8 x 5 x4	4-hour response, local business hours based on depot time, 5 days a week
Smart Net Total Care 8 x 5 x Next Business Day	Next-business-day delivery, local business hours based on depot time, 5 days a week

#### Onsite support

Cisco is committed to providing professional, customer-focused support services in person at your location. Smart Net Total Care Onsite service includes installation of advance replacement parts.

#### Onsite Support Service Levels

••	
Service Level	Description
Smart Net Total Care Onsite 24 x 7 x 2	2-hour response, 24 hours a day, 7 days per week, including holidays
Smart Net Total Care Onsite 24 x 7 x 4	4-hour response, 24 hours a day, 7 days a week, including holidays
Smart Net Total Care Onsite 8 x 5 x 4	Based on depot time.  4-hour response, 9 a.m. to 5 p.m., if the request is received before 1 p.m., the service (including parts, labor, and materials) will be provided the same day. For requests received after 1 p.m., the service will be provided the following business day.
Smart Net Total Care Onsite 8 x 5 x NextBusiness Day	Based on depot time.  Next business day, 9 a.m. to 5 p.m., if the request is received before 3 p.m., the service (including parts, labor, and materials) will be provided the next business day. After 3 p.m., the service (including parts, labor, and materials) will be provided the following business day.

#### Software updates

Cisco provides OS software updates for your licensed feature set. Software releases and any supporting documentation are available through Cisco.com Software Central at http://software.cisco.com/swcentral/home.html.

#### Online self-help support

Cisco provides access to the Cisco Support website, which includes Cisco's extensive knowledge library, software downloads, and support tools designed to help users resolve network issues quickly without opening a case.

# Security and Product Alerts

#### Hardware alerts

Hardware alerts inform you about devices that have reached or are approaching end of life in your network.

#### Software alerts

Software alerts inform you about end-of-life issues with specific software versions you are using.

#### Security alerts

Security alerts are Product Security Incident Response Team (PSIRT) alerts that inform you about security vulnerabilities associated with specific devices in your network

#### Field notices

Field notices inform you about significant issues (other than security vulnerability issues) with a hardware device or software version.

# Service Coverage Management

#### Service coverage reports

Device data from installed base collections can be matched against service contracts and purchase orders to identify coverage gaps. View all service contracts and coverage levels, including 24-month advance visibility into upcoming renewal dates. Reviewing coverage information can help ensure that devices in your network have the right kind of coverage for their intended use.

#### Service coverage and renewal management workflow

This feature gives you the ability to document and annotate those devices that do not require service coverage and why. You can also assign tasks to people responsible for architectural or budget planning to ask for recommendations about renewing coverage versus replacing specific devices before their service contracts expire.

# Product Lifecycle Management

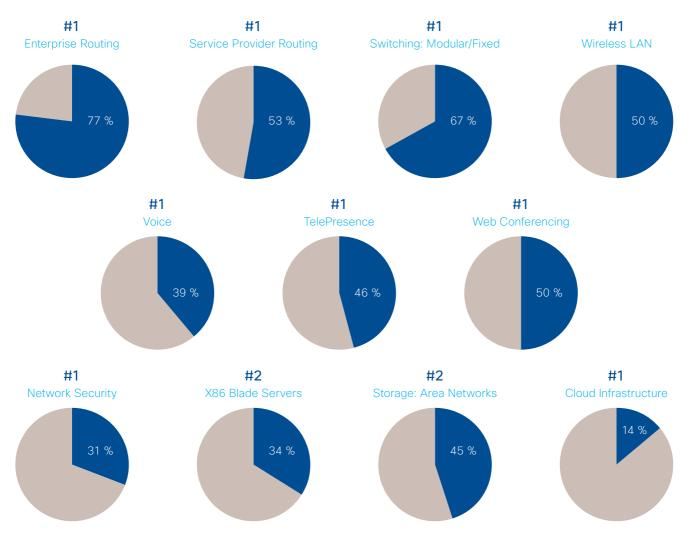
#### Role-based access control (RBAC)

The Smart Net Total Care portal gives you control over the types of data that users can see. User views within the portal are based on the user's role, allowing administrators to assign roles and designate network device data visibility for portal users, including partners. For example, a certain group of network administrators may be given access to data for a specific segment of the network, and other groups of users may be restricted to specific types of information such as device configuration data or security alerts.

#### Device data file uploads

In addition to data uploads from the Cisco collector, data can be uploaded using manual file uploads (such as from a spreadsheet) or third-party collection mechanisms. After data is uploaded into the portal, it can be analyzed and enriched with Cisco support information.

# Our Leading Market Share



Source: Dell'Oro, Synergy, Infonetics, ACG; Q1'CY15 Market share data (Network Security share DOES include Sourcefire; Web Conferencing is SaaS; Cloud Infrastructure is Q4'CY14 Synergy data).



Americas Headquarters Cisco Systems, Inc. San Jose, CA Asia Pacific Headquarters Cisco Systems (USA) Pte. Ltd. Singapore **Europe Headquarters**Cisco Systems International BV Amsterdam, The Netherlands

Cisco has more than 200 offices worldwide. Addresses, phone numbers, and fax numbers are listed on the Cisco Website at www.cisco.com/go/offices.