Flat Panel

Arm extends up to 10.05" from wall

Two tensionable pivot points for up to 180° of

side-to-side swivel

One-touch tilt allows

adjustment of +15/-5° without the use of tools

■ ±5° of roll to level screen

■ VESA[®] 75, 100, 200 x 100 and 200 x 200 mm


Non-VESA[®] adapter plates also available

horizontally

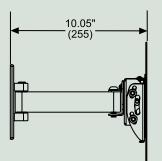
compliant

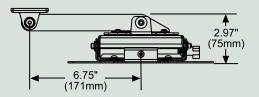
Pivot Wall Mount

For 22" to 40" LCD Screens



* Includes standard hardware (hex or Phillips) for attaching screen to mount









MODELS

UNIVERSAL MODELS: Standard Fasteners* SP740P SP740P-S

Black Silver

SCREEN ADAPTER

UNIVERSAL MODELS: Includes universal screen adapter to accommodate VESA® 75, 100, 200 x 100 and 200 x 200 mm mounting holes

SPECIFICATIONS

011 0 12	(W x H x D) 2.24" x 9.3" x 2.97"-10.05" x 23.7 x 7.5-25.5 cm)
Tilt: Swivel: Roll:	+15/-5° ±90° ±5°
Max Load:	80 lb (36.2 kg)
SHIP WEIGHT:	5.5 lb (2.49 kg)
MOUNTING SURFACES:	Wood stud, concrete, cinder block and metal stud (Metal stud accessory required)
Quickship Item 🖉 🖲	