

# SHURFLO WASHDOWN KIT™II BLASTER 3.5 MARINE WASHDOWN KIT II – PRODUCT TECHNICAL DATA SHEET

OEM: AFTERMARKET: 4338-121-A07 4338-121-E07



# **APPLICATION:**

Marine fresh or salt water wash-down installation. This pump may be used for general water transfer.

#### INCLUDED WITH WASH-DOWN KIT:

- Pump model: 4238-121-A07
- Spray Nozzle: 94-010-00
- Self-Coil Hose: 7-071-25
- Garden hose wing nut fitting: 244-2356 (x-1)
- Straight swivel adapter fitting, 1/2" NPT X 3/4" barb: 244-5146 (x-2)
- Strainer: 255-215

#### **PUMP DESIGN:**

| Туре:           | 4 Chamber Diaphragm pump                   |
|-----------------|--|
| Ports:          | <sup>1</sup> / <sub>2</sub> "-14 NPSM-Male |
| Liquid:         | 130°F [54°C] Max                           |
| Dry-Prime:      | 6 feet [1.82 M]                            |
| Run Dry:        | Yes  |
| Inlet Pressure: | 30 PSI Max. [2.06 Bar]                     |

#### **ELECTRICAL:**

| Motor:      | 12V DC Permanent Magnet, Intermittent Duty.    |
|-------------|--|
| Protection: | Thermal Overload, Automatic Restart            |
| Leads:      | 14 AWG, 14 ¾" [37 cm] Red +, 15" [38 cm] Black |
| Fuse:       | 10 Amp Recommended                             |
| Control:    | Shut-Off 45 PSI [3.1 Bar] ± 2 PSI [0.13 Bar]   |
|             | Re-start 30 PSI [2.0 Bar] ± 2 PSI [0.13 Bar]   |

#### **MATERIALS OF CONSTRUCTION:**

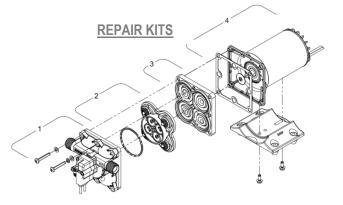
| Housings:     | Polypro         |
|---------------|-----------------|
| Valves/Seals: | EPDM            |
| Diaphragm:    | Santoprene      |
| Hardware:     | Stainless Steel |

## AGENCY APPROVALS:

Ignition Protection 8846, CE, IMCI Certified

#### **SHIPPING INFORMATION:**

Approx. Net Weight:7.5 Lbs. [3.4Kg] ea.Carton Qty.:2Approx. Carton Weight:20 Lbs. [9.0 Kg]Approx. Carton Size:24"L X 18"W X 11"H [61cm x 46cm x 28cm]Retail (individual) box:17"L X 11"W X 6"H [43cm x 28cm x 15cm]



| Number    | Description    | Part Number  |
|-----------|----------------|--------------|
| *1        | Upper Assembly | 94-800-13    |
| 2         | Valve Assembly | 94-800-01    |
| 3         | Drive Assembly | 94-800-15    |
| 4         | Motor/Gasket   | 94-71-002-07 |
| *1,2,3    | Pump Head      | 94-800-17    |
| Not Shown | Check Valve    | 94-800-03    |
| Not Shown | Spray Nozzle   | 94-010-00    |
| Not Shown | Strainer       | 255-315      |

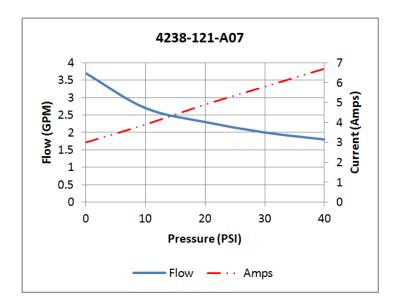
\*With preset switch adjustment

#### **RELATED DOCUMENTS:**

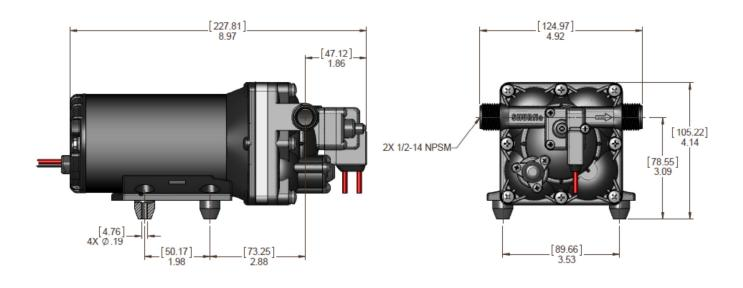
| Catalog:              | MS-030-140 |
|-----------------------|------------|
| App Guide Sheet:      | MS-020-005 |
| Installation Manual:  | 911-1035   |
| Aftermarket Warranty: | 911-1045   |

### **TYPICAL PERFORMANCE AT 12V**

| PRESS | URE | FLOW |      | CURRENT |
|-------|-----|------|------|---------|
| BAR   | PSI | GPM  | LPM  | AMPS    |
| 0     | 0   | 3.7  | 14.0 | 3.0     |
| 0.7   | 10  | 2.7  | 10.2 | 3.9     |
| 1.4   | 20  | 2.3  | 8.7  | 4.9     |
| 2.1   | 30  | 2.0  | 7.5  | 5.8     |
| 2.8   | 40  | 1.8  | 6.8  | 6.3     |



DIMENSIONS:





3545 Harbor Gateway South, Suite 103, Costa Mesa, CA 92626, (800) 854-3218 www.SHURFLO.com

All Pentair trademarks and logos are owned by Pentair, Inc. All other brand or product names are trademarks or registered marks of their respective owners. Because we are continuously improving our products and services, Pentair reserves the right to change specifications without prior notice. Pentair is an equal opportunity employer.