

MMCX Plug Connector Crimp/Solder Attachment for RG174, RG316, RG188, LMR-100, PE-B100, PE-C100, 0.100 inch



# **RF Connectors Technical Data Sheet**

## **PE4896**

## Configuration

- MMCX Plug Connector
- BS EN 122340
- 50 Ohms
- Straight Body Geometry

#### Features

- Max. Operating Frequency 6 GHz
- Excellent VSWR of 1.22:1

### **Applications**

General Purpose Test

C100, 0.100 inch Interface Type • Crimp/Solder Attachment

• RG174, RG316, RG188, LMR-100, PE-B100, PE-

Gold Plated Brass Contact
30 µin minimum contact plating

Custom Cable Assemblies

#### Description

Pasternack's PE4896 MMCX plug connector with crimp/solder attachment for RG174, RG316, RG188, LMR-100, PE-B100, PE-C100 and 0.100 inch is part of our full line of RF components available for same-day shipping. Our MMCX plug connector operates up to a maximum frequency of 6 GHz and offers excellent VSWR of 1.22:1.

Our MMCX plug connector PE4896 datasheet specifications and drawing with dimensions are shown below in this PDF. Pasternack's broad catalog of RF, microwave and millimeter wave connectors allows designers to configure and customize their signal connections however they like. Whether the need is to provide an I/O for a board design, or simply create a custom cable assembly configuration, Pasternack has the right connector for the job. Pasternack can also expertly build your custom cable assemblies for you and ship same-day.

### **Electrical Specifications**

Description	Minimum	Typical	Maximum	Units
Frequency Range	DC		6	GHz
VSWR			1.22:1	
Operating Voltage (AC)			250	Vrms

#### **Mechanical Specifications**

Size	
Length	0.575 in [14.61 mm]
Width/Dia.	0.177 in [4.50 mm]
Weight	0.007 lbs [3.18 g]

Click the following link (or enter part number in "SEARCH" on website) to obtain additional part information including price, inventory and certifications: MMCX Plug Connector Crimp/Solder Attachment for RG174, RG316, RG188, LMR-100, PE-B100, PE-C100, 0.100 inch PE4896

Pasternack Enterprises, Inc. • P.O. Box 16759, Irvine, CA 92623 Phone: (866) 727-8376 or (949) 261-1920 • Fax: (949) 261-7451



MMCX Plug Connector Crimp/Solder Attachment for RG174, RG316, RG188, LMR-100, PE-B100, PE-C100, 0.100 inch



# **RF Connectors Technical Data Sheet**

**PE4896** 

### **Material Specifications** Material Description Plating Brass Gold Contact 30 µin minimum PTFE Insulation Body Brass Gold 3 µin minimum **Environmental Specifications Temperature** -55 to +155 deg C **Operating Range** Compliance Certifications (see product page for current document) Plotted and Other Data Notes: MMCX Plug Connector Crimp/Solder Attachment for RG174, RG316, RG188, LMR-100, PE-B100, PE-C100, 0.100 inch from Pasternack Enterprises has same day shipment for domestic and International orders. Our RF, microwave and millimeter wave products maintain a 99% availability and are part of the broadest selection in the industry. Click the following link (or enter part number in "SEARCH" on website) to obtain additional part information including price, inventory and certifications: MMCX Plug Connector Crimp/Solder Attachment for RG174, RG316, RG188, LMR-100, PE-B100, PE-C100, 0.100 inch PE4896

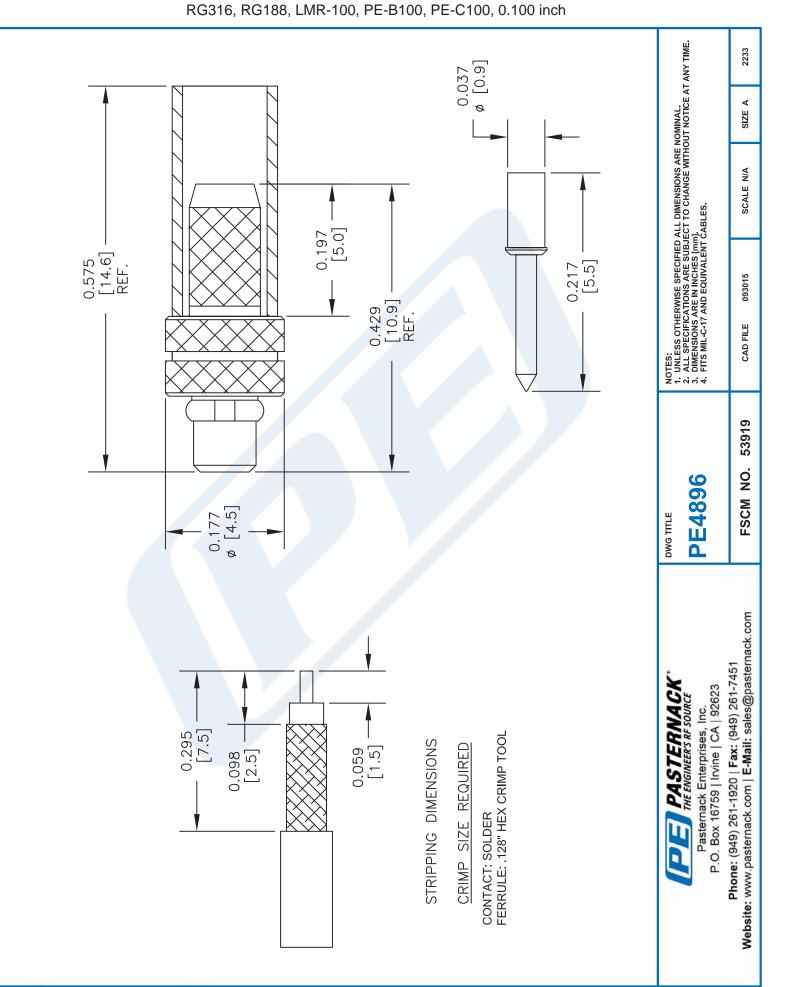
# URL: https://www.pasternack.com/mmcx-plug-rg174-rg316-rg188-lmr-100-pe-b100-pe-c100-0.100-connector-pe4896-p. aspx

The information contained in this document is accurate to the best of our knowledge and representative of the part described herein. It may be necessary to make modifications to the part and/or the documentation of the part, in order to implement improvements. Pasternack reserves the right to make such changes as required. Unless otherwise stated, all specifications are nominal. Pasternack does not make any representation or warranty regarding the suitability of the part described herein for any particular purpose, and Pasternack does not assume any liability arising out of the use of any part or documentation.

Pasternack Enterprises, Inc. • P.O. Box 16759, Irvine, CA 92623 Phone: (866) 727-8376 or (949) 261-1920 • Fax: (949) 261-7451

# PE4896 CAD Drawing

MMCX Plug Connector Crimp/Solder Attachment for RG174,





SMB Plug Connector Crimp/Solder Attachment for RG174, RG316, RG188, LMR-100, PE-B100, PE-C100, 0.100 inch



• RG174, RG316, RG188, LMR-100, PE-B100, PE-

C100, 0.100 inch Interface Type

Gold Plated Beryllium Copper Contact

Crimp/Solder Attachment

# **RF Connectors Technical Data Sheet**

# **PE4046**

## Configuration

- SMB Plug Connector
- MIL-STD-348A
- 50 Ohms
- Straight Body Geometry

#### Features

- Max. Operating Frequency 3 GHz
- Good VSWR of 1.37:1

### **Applications**

General Purpose Test

• 30 µin minimum contact plating

## Description

Pasternack's PE4046 SMB plug connector with crimp/solder attachment for RG174, RG316, RG188, LMR-100, PE-B100, PE-C100 and 0.100 inch is part of our full line of RF components available for same-day shipping. Our SMB plug connector operates up to a maximum frequency of 3 GHz and offers good VSWR of 1.37:1.

Custom Cable Assemblies

Our SMB plug connector PE4046 datasheet specifications and drawing with dimensions are shown below in this PDF. Pasternack's broad catalog of RF, microwave and millimeter wave connectors allows designers to configure and customize their signal connections however they like. Whether the need is to provide an I/O for a board design, or simply create a custom cable assembly configuration, Pasternack has the right connector for the job. Pasternack can also expertly build your custom cable assemblies for you and ship same-day.

#### **Electrical Specifications**

Description	Minimum	Typical	Maximum	Units
Frequency Range	DC		3	GHz
VSWR			1.37:1	
Operating Voltage (AC)			335	Vrms

#### **Mechanical Specifications**

Size	
Length	0.85 in [21.59 mm]
Width/Dia.	0.256 in [6.50 mm]
Weight	0.012 lbs [5.44 g]

Click the following link (or enter part number in "SEARCH" on website) to obtain additional part information including price, inventory and certifications: SMB Plug Connector Crimp/Solder Attachment for RG174, RG316, RG188, LMR-100, PE-B100, PE-C100, 0.100 inch PE4046

Pasternack Enterprises, Inc. • P.O. Box 16759, Irvine, CA 92623 Phone: (866) 727-8376 or (949) 261-1920 • Fax: (949) 261-7451



SMB Plug Connector Crimp/Solder Attachment for RG174, RG316, RG188, LMR-100, PE-B100, PE-C100, 0.100 inch



# **RF Connectors Technical Data Sheet**

**PE4046** 

### Material Specifications

Description	Material	Plating
Contact	Beryllium Copper	Gold 30 µin minimum
Insulation	PTFE	
Body	Brass	Nickel 100 µin minimum
Coupling Nut	Brass	Nickel 100 µin minimum
Crimp Sleeve	Brass	Nickel

#### Environmental Specifications

Temperature Operating Range

-65 to +165 deg C

#### Compliance Certifications (see product page for current document)

## **Plotted and Other Data**

Notes:

SMB Plug Connector Crimp/Solder Attachment for RG174, RG316, RG188, LMR-100, PE-B100, PE-C100, 0.100 inch from Pasternack Enterprises has same day shipment for domestic and International orders. Our RF, microwave and millimeter wave products maintain a 99% availability and are part of the broadest selection in the industry.

Click the following link (or enter part number in "SEARCH" on website) to obtain additional part information including price, inventory and certifications: SMB Plug Connector Crimp/Solder Attachment for RG174, RG316, RG188, LMR-100, PE-B100, PE-C100, 0.100 inch PE4046

URL: https://www.pasternack.com/smb-plug-standard-rg174-rg316-rg188-connector-pe4046-p.aspx

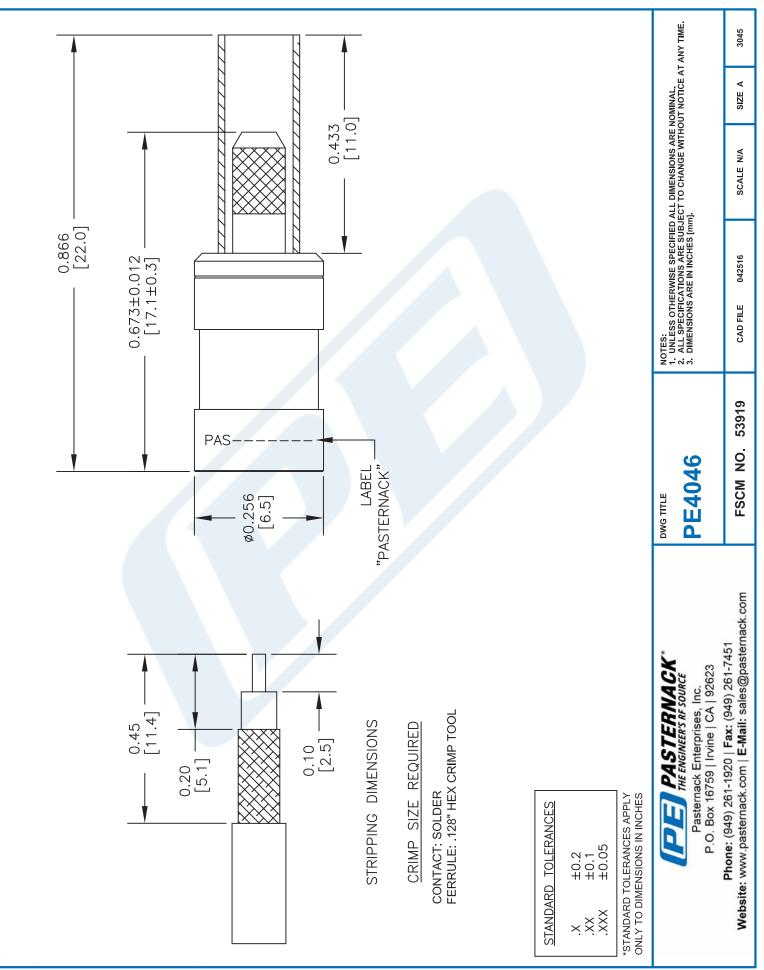
The information contained in this document is accurate to the best of our knowledge and representative of the part described herein. It may be necessary to make modifications to the part and/or the documentation of the part, in order to implement improvements. Pasternack reserves the right to make such changes as required. Unless otherwise stated, all specifications are nominal. Pasternack does not make any representation or warranty regarding the suitability of the part described herein for any particular purpose, and Pasternack does not assume any liability arising out of the use of any part or documentation.

Pasternack Enterprises, Inc. • P.O. Box 16759, Irvine, CA 92623 Phone: (866) 727-8376 or (949) 261-1920 • Fax: (949) 261-7451

PE4046 CAD Drawing

SMB Plug Connector Crimp/Solder Attachment for RG174, RG316,

RG188, LMR-100, PE-B100, PE-C100, 0.100 inch



# LMR<sup>®</sup>-100A Flexible Low Loss Communications Coax Ideal for...

- Drop-in Replacement for RG-316/RG-174 (uses standard connectors)
- Jumper Assemblies in Wireless Communications Systems
- Short Antenna Feeder runs
- Any application (e.g. WLL, GPS, LMR, WLAN, WISP, WiMax, SCADA, Mobile Antennas) requiring an easily routed, low loss RF cable

• LMR\*- PVC is designed for low loss general-purpose indoor/outdoor applications and is somewhat more flexible than the standard polyethylene jacketed LMR.

• LMR<sup>•</sup>- PVC-W is a white-jacketed version of LMR-PVC for marine and other indoor/outdoor applications where color compatibility is desired.

• Flexibility and bendability are hallmarks of the LMR-100A cable design. The flexible outer conductor enables the tightest bend radius available for any cable of similar size and performance.

• Low Loss is another hallmark feature of LMR-100A. Size for size LMR has the lowest loss of any flexible cable and comparable loss to semirigid hard-line cables.

• **RF Shielding** is 50 dB greater than typical single shielded coax (40 dB). The multi-ply bonded foil outer conductor is rated conservatively at > 90 dB (i.e. >180 dB between two adjacent cables).

• Weatherability: LMR-100A cables designed for outdoor exposure incorporate the best materials for UV resistance and have life expectancy in excess of 20 years.

• **Connectors**: A wide variety of connectors are available for LMR-100A cable, including all common interface types, reverse polarity, and a choice of solder or nonsolder center pins. Most LMR connectors employ crimp outer attachment using standard hex crimp sizes.

• **Cable Assemblies**: All LMR-100A cable types are available as pre-terminated cable assemblies. Refer to the section on FlexTech for further details.

Part Description							
Part Number	Application	Jacket	Color	Code			
LMR-100A-FR	Indoor/Outdoor Riser CMR	FRPE	Black	54037			
LMR-100A-PVC	Indoor/Outdoor	PVC	Black	54119			
LMR-100A-PVC-	W Indoor/Outdoor	PVC	White	54200			

PVC = Poly Vinyl Chloride; MTO = Made to Order

<b>Construction Specifications</b>							
Description	Material	ln.	(mm)				
Inner Conductor	Solid BCCS	0.018	(0.46)				
Dielectric	Solid PE	0.060	(1.52)				
Outer Conductor	Aluminum Tape	0.065	(1.65)				
Overall Braid	Tinned Copper	0.083	(2.11)				
Jacket	(see table above)	0.110	(2.79)				

TWR 1004 TIME

Mechanical Specifications								
Performance Property Units US (metric								
Bend Radius: installation	in. (mm)	0.25	(6.4)					
Bend Radius: repeated	in. (mm)	1	(25.4)					
Bending Moment	ft-lb (N-m)	0.1	(0.014)					
Weight	lb/ft (kg/m)	0.0092	(.014)					
Tensile Strength	lb (kg)	15	(6.8)					
Flat Plate Crush	lb/in. (kg/mm)	10	(0.18)					

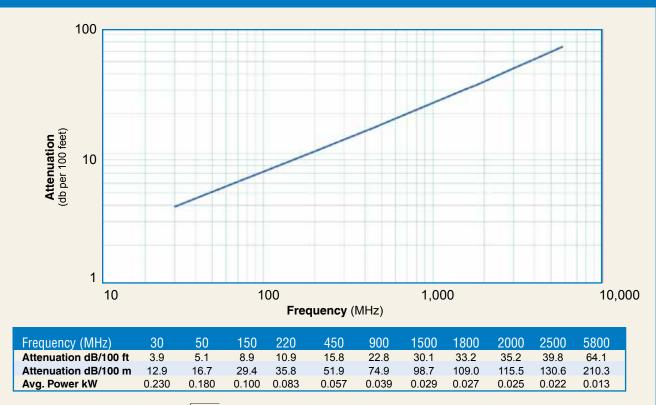
Environmental Specifications						
Performance Property	۴F	°C				
Installation Temperature Range	-40/+185	-40/+85				
Storage Temperature Range	-94/+185	-70/+85				
Operating Temperature Range	-40/+185	-40/+85				

Electrical Specifications							
Performance Property	Units	US	(metric)				
Velocity of Propagation	%	66					
Dielectric Constant	NA	2.30					
Time Delay	nS/ft (nS/m)	1.54	(5.05)				
Impedance	ohms	50					
Capacitance	pF/ft (pF/m)	30.8	(101.1)				
Inductance	uH/ft (uH/m)	0.077	(0.25)				
Shielding Effectiveness	dB	>90					
DC Resistance							
Inner Conductor	ohms/1000ft (/km)	81.0	(266)				
Outer Conductor	ohms/1000ft (/km)	9.5	(31.2)				
Voltage Withstand	Volts DC	500					
Jacket Spark	Volts RMS	2000					
Peak Power	kW	0.6					



#### Attenuation vs. Frequency (typical)

CROWAVE



Calculate Attenuation = (0.709140) •  $\sqrt{FMHz}$  + (0.001740) • FMHz (interactive calculator available at http://www.timesmicrowave/telecom) Attenuation: VSWR=1.0 ; Ambient = +25°C (77°F) Power: VSWR=1.0; Ambient = +40°C; Inner Conductor = 100°C (212°F); Sea Level; dry air; atmospheric pressure; no solar loading



# Connectors

							Inner	Outer	Finish*						
		Part	Stock	VSV	/R ** C	Coupling	Contact	Contact	Body	Lei	ngth	W	idth	Wei	ght
Interface	Description	Number	Code	Freq.	(GHz)	Nut	Attach	Attach	/Pin	in	_ (mm)	in	(mm)	lb	_ (g)
SMA male	Straight Plug	TC-100-SM	3190-1551	<1.25:1	(<3)	Hex	Solder	Crimp	SS/G	1.0	(25.4)	0.32	(8.1)	0.015	(6.8)
TNC male	Straight Plug	TC-100-TM	3190-1552	<1.25:1	(<3)	Knurl	Solder	Crimp	S/G	1.4	(35.6)	0.59	(15.0)	0.045	(20.4)

\* Finish metals: N=Nickel, S=Silver, G=Gold, SS=Stainless Steel, A=Alballoy \*\*VSWR spec based on 3 foot cable with a connector pair

C	T-240/200/195/100	Inst	all Tools	
Туре	Part Number	Stock Code	Description	
Crimp Tool	CT-240/200/195/100	3190-667	Crimp tool for LMR-100, 195, 200 and 240 connectors	
Cutting Tool	CCT-01	3190-1544	Cable end flush cut tool	
Replacement Blac	de RB-01	3190-1609	Replacement blade for cutting tool	CCT-01