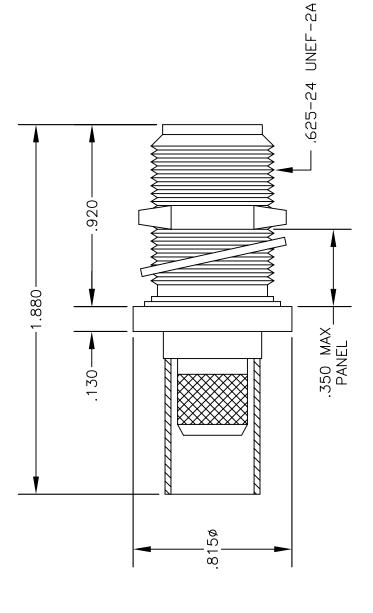
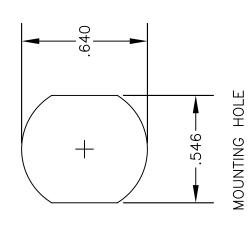
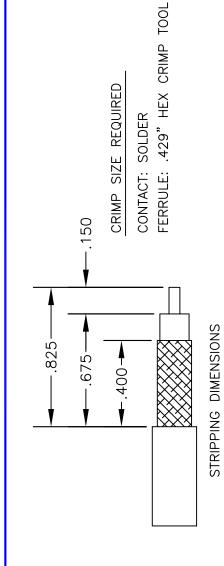
BODY CONTACT INSULATOR







PASTERNACK ENTERPRISES, INC.

P.O BOX 16759, IRVINE, CA 92623 PHONE (949) 261-1920 FAX (949) 261-7451

WEB ADDRESS: www.pasternack.com E-MAIL ADDRESS: sales@pasternack.com

COAXIAL & FIBER OPTICS

PASTERNACK ENTERPRISES® ESTABLISHED 1972

N FEMALE, BULKHEAD, CRIMP ATTACHMENT FOR RG8 & RG213 DES

127

SCALE N/A

CAD FILE 061402

SIZE A FSCM NO. 53919

PE4940

NOTES:
1. UNLESS OTHERWISE SPECIFIED ALL DIMENSIONS ARE NOMINAL.
2. ALL SPECIFICATIONS ARE SUBJECT TO CHANGE WITHOUT NOTICE AT ANY TIME.



SMA Male Connector Clamp/Solder Attachment for RG213, RG214, RG8, RG9, RG11, RG225, RG393, RG144, RG216, RG215



RF Connectors Technical Data Sheet

PE4332

Configuration

- SMA Male Connector
- MIL-STD-348A
- •50 Ohms
- Straight Body Geometry

Features

- Max. Operating Frequency 11 GHz
- Gold Plated Brass Contact

- RG213, RG214, RG8, RG9, RG11, RG225, RG393, RG144, RG216, RG215 Interface Type
- Clamp/Solder Attachment
- 5/16 inch Hex
- 30 µin minimum contact plating

Applications

• General Purpose Test

Custom Cable Assemblies

Description

Pasternack's PE4332 SMA male connector with clamp/solder attachment for RG213, RG214, RG8, RG9, RG11, RG225, RG393, RG144, RG216 and RG215 is part of our full line of RF components available for same-day shipping. Our SMA male connector operates up to a maximum frequency of 11 GHz.

Our SMA male connector PE4332 datasheet specifications and drawing with dimensions are shown below in this PDF. Pasternack's broad catalog of RF, microwave and millimeter wave connectors allows designers to configure and customize their signal connections however they like. Whether the need is to provide an I/O for a board design, or simply create a custom cable assembly configuration, Pasternack has the right connector for the job. Pasternack can also expertly build your custom cable assemblies for you and ship same-day.

Electrical Specifications

Minimum	Typical	Maximum	Units
DC		11	GHz
		500	Vrms
		1,000	Vrms
		71	DC 11 500

Mechanical Specifications

Size

 Length
 1.515 in [38.48 mm]

 Width/Dia.
 0.748 in [19.00 mm]

 Weight
 0.082 lbs [37.19 g]

Mating Torque 3 to 5 in-lbs [0.34 to 0.57 Nm]

PE4332 REV 1.1

Click the following link (or enter part number in "SEARCH" on website) to obtain additional part information including price, inventory and certifications: SMA Male Connector Clamp/Solder Attachment for RG213, RG214, RG8, RG9, RG11, RG225, RG393, RG144, RG216, RG215 PE4332

Pasternack Enterprises, Inc. • P.O. Box 16759, Irvine, CA 92623 **Phone:** (866) 727-8376 or (949) 261-1920 • **Fax:** (949) 261-7451

Sales@Pasternack.com • Techsupport@Pasternack.com



SMA Male Connector Clamp/Solder Attachment for RG213, RG214, RG8, RG9, RG11, RG225, RG393, RG144, RG216, RG215



RF Connectors Technical Data Sheet

PE4332

Material Specifications

Description	Material	Plating
Contact	Brass	Gold 30 µin minimum
Insulation	PTFE	
Body	Brass	Nickel 100 μin minimum
Coupling Nut	Brass	Nickel 100 μin minimum

Environmental Specifications

Temperature

Operating Range

-65 to +165 deg C

Compliance Certifications (see product page for current document)

Plotted and Other Data

Notes:

SMA Male Connector Clamp/Solder Attachment for RG213, RG214, RG8, RG9, RG11, RG225, RG393, RG144, RG216, RG215 from Pasternack Enterprises has same day shipment for domestic and International orders. Our RF, microwave and millimeter wave products maintain a 99% availability and are part of the broadest selection in the industry.

Click the following link (or enter part number in "SEARCH" on website) to obtain additional part information including price, inventory and certifications: SMA Male Connector Clamp/Solder Attachment for RG213, RG214, RG8, RG9, RG11, RG225, RG393, RG144, RG216, RG215 PE4332

URL: https://www.pasternack.com/sma-male-standard-rg213-rg214-rg8-rg9-rg11-rg225-rg393-connector-pe4332-p.aspx

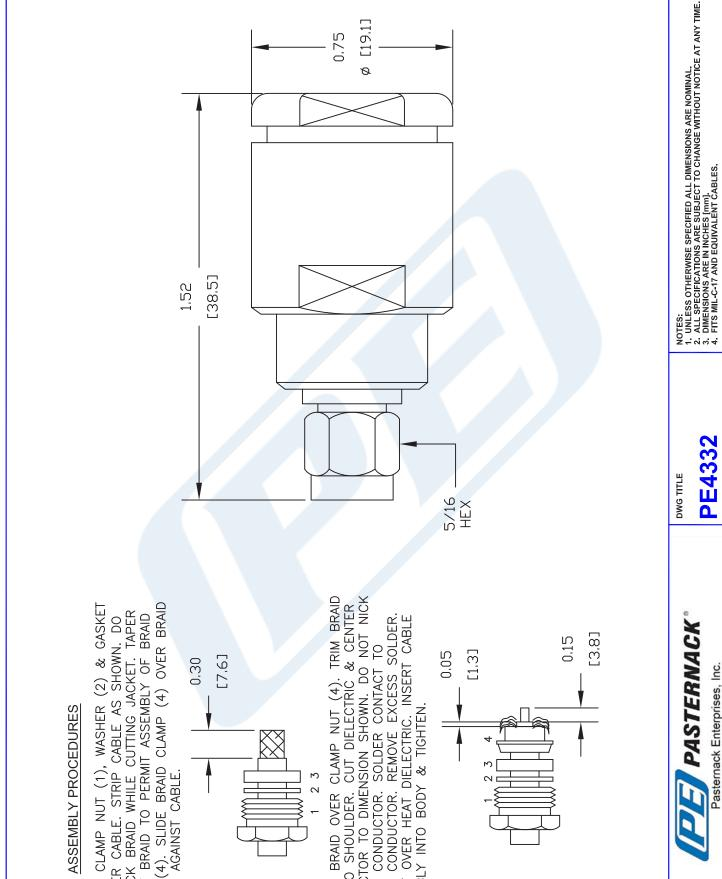
The information contained in this document is accurate to the best of our knowledge and representative of the part described herein. It may be necessary to make modifications to the part and/or the documentation of the part, in order to implement improvements. Pasternack reserves the right to make such changes as required. Unless otherwise stated, all specifications are nominal. Pasternack does not make any representation or warranty regarding the suitability of the part described herein for any particular purpose, and Pasternack does not assume any liability arising out of the use of any part or documentation.

Pasternack Enterprises, Inc. • P.O. Box 16759, Irvine, CA 92623 **Phone:** (866) 727-8376 or (949) 261-1920 • **Fax:** (949) 261-7451

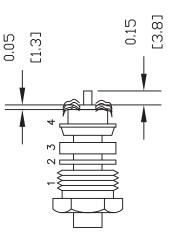
Sales@Pasternack.com • Techsupport@Pasternack.com

PE4332 CAD Drawing

SMA Male Connector Clamp/Solder Attachment for RG213, RG214, RG8, RG9, RG11, RG225, RG393, RG144, RG216, RG215



CONDUCTOR TO DIMENSION SHOWN. DO NOT NICK CLAMP NUT (4). TRIM BRAIL CUT DIELECTRIC & CENTER EXCESS SOLDER. DO NOT OVER HEAT DIELECTRIC. INSERT CABLE 0.05 [1,3] CENTER CONDUCTOR. SOLDER CONTACT ASSEMBLY INTO BODY & TIGHTEN. REMOVE BACK TO SHOULDER. 2. FORM BRAID OVER CONDUCTOR. CENTER



PASTERNACK

Pasternack Enterprises, Inc. P.O. Box 16759 | Irvine | CA | 92623

Website: www.pasternack.com | E-Mail: sales@pasternack.com Phone: (949) 261-1920 | Fax: (949) 261-7451

127

SIZE

Α×

050702

CAD FILE

53919

<u>8</u>

FSCM

REV.

.SLIDE CLAMP NUT (1), WASHER (2) & GASKET

ASSEMBLY PROCEDURES

OVER CABLE. STRIP CABLE AS SHOWN. DO

CUTTING JACKET. TAPER

[7,6] 0.30

END OF BRAID TO PERMIT ASSEMBLY OF BRAID

NOT NICK BRAID WHILE

& SEAT AGAINST CABLE.

CLAMP





Flexible RG8 Coax Cable Single Shielded with Black PVC (NC) Jacket

TECHNICAL DATA SHEET

RG8A/U

Flexible RG8 Coax Cable Single Shielded with Black PVC (NC) Jacket

Co	nfia	uration

Inner Conductor Material and Plating

Dielectric Type

Shield Materials

Jacket Material and Color

Copper PE (LD)

Copper Braid

PVC (NC), Black

Electrical Specifications

Impedance, Ohms 50
Velocity of Propagation, % 66
Maximum Operating Frequency, MHz 1000
Capacitance, pF/ft [pF/m] 30.8 [101.05]

Electrical Specifications by Frequency Frequency 1

Frequency, MHz

Attenuation, dB/100ft [dB/100m] 0.2 [0.66]

Frequency 2

Frequency, MHz 10
Attenuation, dB/100ft [dB/100m] 0.6 [1.97]

Frequency 3

Frequency, MHz 50 Attenuation, dB/100ft [dB/100m] 1.3 [4.27]

Frequency 4

Frequency, MHz 400 Attenuation, dB/100ft [dB/100m] 4.1 [13.45]

Frequency 5

Frequency, MHz 700 Attenuation, dB/100ft [dB/100m] 6.5 [21.33]

Frequency 6

Frequency, MHz 900 Attenuation, dB/100ft [dB/100m] 7.6 [24.93]

Frequency 7

Frequency, MHz 1000 Attenuation, dB/100ft [dB/100m] 8 [26.25]

Click the following link (or enter part number in "SEARCH" on website) to obtain additional part information including price, inventory and certifications: Flexible RG8 Coax Cable Single Shielded with Black PVC (NC) Jacket RG8A/U

The information contained in this document is accurate to the best of our knowledge and representative of the part described herein. It may be necessary to make modifications to the part and/or the documentation of the part, in order to implement improvements. Pasternack reserves the right to make such changes as required. Unless otherwise stated, all specifications are nominal.

Pasternack Enterprises, Inc. • P.O. Box 18759, Irvine, CA 92623

Phone: (868) 727-8376 or (949) 261-1920 • Fax: (949) 261-7451

Sales@Pasternack.com • Techsupport@Pasternack.com





Flexible RG8 Coax Cable Single Shielded with Black PVC (NC) Jacket

TECHNICAL DATA SHEET

RG8A/U

Mechanical Specifications

Inner Conductor

Number of Strands

Material

Diameter, in [mm]

Dielectric:

Type

Diameter, in [mm]

Diameter, in [illin

Shield:

Number of

Material 1

Jacket:

Material

Diameter, in [mm]

Color

Weight, lbs/ft [Kg/m]

7

Copper 0.085 [2.16]

DE (LD)

PE (LD)

0.285 [7.24]

1

Copper Braid

PVC (NC)

0.405 [10.29]

Black 0.12 [0.18]

Compliance Certifications (visit www.Pasternack.com for current document)

RoHS Compliant

Yes

Plotted and Other Data

Notes:

Values at 25 °C, sea level

Flexible RG8 Coax Cable Single Shielded with Black PVC (NC) Jacket from Pasternack Enterprises has same day shipment for domestic and International orders. Our RF, microwave and fiber optic products maintain a 99% availability and are part of the broadest selection in the industry.

Click the following link (or enter part number in "SEARCH" on website) to obtain additional part information including price, inventory and certifications: Flexible RG8 Coax Cable Single Shielded with Black PVC (NC) Jacket RG8A/U

URL: http://www.pasternack.com/flexible-0.405-rg8-52-ohm-coax-cable-pvc-jacket-rg8a-u-p.aspx

The information contained in this document is accurate to the best of our knowledge and representative of the part described herein. It may be necessary to make modifications to the part and/or the documentation of the part, in order to implement improvements. Pasternack reserves the right to make such changes as required. Unless otherwise stated, all specifications are nominal.

RG8A/U CAD Drawing
Flexible RG8 Coax Cable Single Shielded with Black PVC (NC) Jacket

