



Forming the future of precision components.



Meeting your demands. Precisely.

Every day, technology is making our world faster, safer, and more accessible. Technology made possible by Orbel.

Whatever your industry, whatever your application, Orbel's custom design and manufacturing process means engineered solutions designed to your exact needs. Start to finish, from conception through delivery, Orbel offers today's most effective board level shielding, finger-stock gaskets, metalized fabric gaskets, photo-etched precision metal parts, and precision metal stampings.

Areas of specialization include aerospace, defense, telecommunications, electronics, avionics, energy, medical, power storage, instrumentation, manufacturing, automotive, appliances, and scientific controls.



ORBEL.COM





| Company Overview | 2 |
|---|----|
| EMI/RFI SHIELDING | 3 |
| Board Level Shielding | 4 |
| Standard Features | 5 |
| Performance Specs | 5 |
| EZ-Shield Guardian™ Surface-Mount/Through-Hole | 6 |
| Snap-Shield Micro [™] /Bullzeye [™] | 7 |
| Snap-Shield LaZerLoc™ Surface-Mount/Through-Hole | 8 |
| Snap-Shield SmartFORM™/TRU-View™ | 9 |
| Vault-Shield [™] | 10 |
| Snap-Shield HEMI™ | 10 |
| Snap-Shield Kontour™/Kontour-Pro™ | 11 |
| MultiCAV™ | 12 |
| How to Order | 13 |
| Custom Board Level Shielding | 14 |
| Packaging | 14 |
| Finger-Stock Gaskets | 16 |
| Advantages of Beryllium Copper | 17 |
| Material Specs | 17 |
| Deflection/Compression Force Data | 18 |
| EMI Shielding Performance | 18 |
| Galvanic Compatibility | 19 |
| Tape Specs | 19 |
| Slot-Mount Series | 20 |
| Adhesive-Mount | 21 |
| No-Snag | 21 |
| Twist Series: Strip/Double-Strip | 22 |
| Twist Series: Right-Angle/Clip-On | 23 |
| Clip-On/Clip-On Pro | 24 |
| Large-Enclosure | 25 |
| EMI Contact Strips | 26 |
| EMI Contact Rings (Female/Male) | 30 |
| D-Sub Connector Shields | 32 |
| MegaSoft [™] Finger-Stock Products | 32 |
| How to Order | 33 |
| Circuit Board Stiffeners & Bus Bars | 34 |
| Battery Tabs & Contacts | 35 |

| M | etalized Fabric Gaskets | 36 |
|----|-----------------------------------|----|
| | Performance Specs | 37 |
| | Hi-Flex™ Rectangular/Square | 38 |
| | Hi-Flex™ D-Shaped/Bell-Shaped | 39 |
| | Hi-Flex™ C-Fold/P-Shaped/T-Shaped | 40 |
| | Hi-Flex™ Knife-Shaped | 41 |
| | D-Sub Gaskets | 41 |
| | I/O Backplane Gaskets | 41 |
| | UltraFlex™ Conductive Foam | 42 |
| | How to Order | 43 |
| PH | IOTO-ETCHED PRECISION METAL PARTS | 44 |
| PR | ECISION METAL STAMPINGS | 46 |
| Qu | ality Commitment/Certifications | 48 |
| | | |





The precision behind the solution.

The Orbel difference lies in our ability to transform performance needs into working parts. Whether we're working from a modified standard part, an existing design concept, or design plans engineered in-house, Orbel ensures that your specifications are met and your product is up to every possible standard. It's how we built our reputation, and it's how we meet the needs of the world's largest and most diverse OEMs.

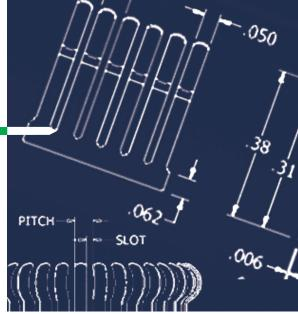
Complete customer satisfaction.

At every stage in the design and manufacturing process, your needs and your requests are our first priority. Both standard and custom product quotes are delivered within 24 hours of your inquiry, and this same level of responsiveness remains during every phase of your project. For specialized applications, Orbel's experienced team of engineers will work side by side with you to turn your specialized needs into a working reality.

Engineering your success.

The success of our customers is the direct result of every aspect of our organization. By keeping all operations under one roof, Orbel is able to guarantee exceptional results throughout every step of the production process. We're also dedicated to the industry's fastest turnaround times on samples, prototypes, and production pieces. Orbel can ship product in as little as 24 hours following receipt of your specifications.





2

EMI/RFI Shielding

Based on decades of experience and a commitment to the leading edge of fabricating technology, Orbel's EMI/RFI shielding capabilities span from design and engineering to prototyping and testing to production and delivery. Orbel expertly transforms your precise performance needs into a working solution.

Orbel's extensive line of standard EMI/RFI shielding components (board level shielding, finger-stock gaskets, metalized fabric gaskets) offers an excellent starting point for any project. If your needs dictate a start-to-finish custom component, we will be happy to help you design and produce a product that meets your demands.



BOARD LEVEL Shielding

Specified by engineers around the world, Orbel's standard and custom board level shielding (BLS) offers unlimited design flexibility for surface-mount and through-hole configurations. With an array of standard shields that can be customized to any performance or application requirement, Orbel specializes in today's most challenging EMI/RFI shielding applications.

Orbel's extensive family of standard BLS features (pin options, corner options, and more) and material/design options makes it easy for you to configure and create custom board level shields that meet your very precise product requirements. Start to finish, all Orbel board level shielding can be custom-engineered based on your specific needs—if it can be imagined and designed, Orbel can deliver.

- Unlimited shield sizes
- Variety of material options
- Multiple fence/cover retention methods
- Variety of pin and surface-mount styles
- Custom trace notches at no extra cost


- Standard ventilation holes
- EZ-Marking[™] part number and logo identification
- Standard pick target for pick and place
- Available in tape-and-reel or tray packaging
- RoHS-compliant

Transforming Concept Into Solution

Backed by decades of success, unmatched expertise in EMI/RFI suppression, and a commitment to today's newest manufacturing technology, Orbel's engineering team can transform any board level shielding concept into a high-performance reality. We also offer the industry's fastest turnaround times, minimal startup costs, and unmatched customer service. Whether you're in need of one-piece, two-piece, multi-cavity, or custom-configured board level shielding, Orbel is the one name you need to know.

STANDARD FEATURES

PIN OPTIONS



Material Options

- Nickel Silver
- TPS: Tin-Plated Steel
- TPB: Tin-Plated Brass
- TPC: Tin-Plated Copper

Co-Planarity

- Smaller Shields: 0.004"
- Larger Shields: 0.008"

Material Thicknesses

- 0.010" (Standard)
- 0.008"
- 0.012"
- 0.015

RoHS-Compliant Yes

Shielding Effectiveness

Up to 60dB

Other material options include beryllium copper, phosphorus bronze, and stainless steel. Additional plating finishes available upon request.

All technical data presented herein is accurate to the best of our knowledge based on Orbel's most up-to-date testing information and material specs. This information is not presented as a warranty or guarantee and is not intended to be all-inclusive as to conditions of use.


5

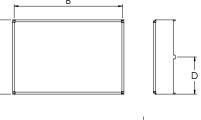
EZ-Shield Guardian[™] Surface-Mount

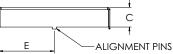
The EZ-Shield Guardian[™] surface-mount shield is a one-piece circuit board shield with alignment pins to ensure stability during reflow and soldering. Meets one-piece shield requirements in both low- and high-profile applications. Ideal for inaccessibility to components, where cost is highly important.

FEATURES

- Shield heights ranging from 0.030" to 2.00"
- Alignment pins centrally located on each side
- Standard tight corners
- Can be produced in high volume with progressive die tooling







Popular Standard Configurations

| ORBEL Part Number | Α | В | C | Pin Width | Pin Length | D | E |
|---------------------|--------|--------|--------|-----------|------------|--------|--------|
| G-0500SA0675-0090XC | 0.500" | 0.675" | 0.090" | 0.040" | 0.020" | 0.250" | 0.337" |
| G-0500SA1000-0150XC | 0.500" | 1.000" | 0.150" | 0.040" | 0.020" | 0.250" | 0.500" |
| G-0600SC0750-0150XC | 0.600" | 0.750" | 0.150" | N/A | N/A | N/A | N/A |
| G-0750SA1125-0200XC | 0.750" | 1.125" | 0.200" | 0.040" | 0.020" | 0.375" | 0.562" |
| G-1000SA1500-0250XC | 1.000" | 1.500" | 0.250" | 0.040" | 0.020" | 0.500" | 0.750" |
| G-1500SA1750-0400XC | 1.500" | 1.750" | 0.400" | 0.040" | 0.020" | 0.750" | 0.875" |
| G-1750SA2500-0500YC | 1.750" | 2.500" | 0.500" | 0.040" | 0.020" | 0.875" | 1.25" |

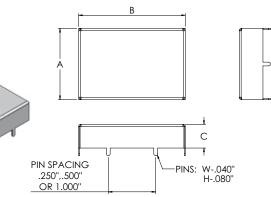
EZ-Shield Guardian[™] Through-Hole

Custom configurations also available.

The EZ-Shield Guardian[™] through-hole circuit board shield is a one-piece shield with mounting pins. Meets one-piece shield requirements in both low- and high-profile applications. Ideal for inaccessibility to components, where cost is highly important.

FEATURES

- Shield heights ranging from 0.030" to 2.00"
- Standard pin spacing is 0.250", 0.500", and 1.00"
- Standard tight corners
- Can be produced in high volume with progressive die tooling



Popular Standard Configurations

| ORBEL Part Number | Α | В | C | Pin Width | Pin Length | Pin Spacing |
|---------------------|--------|--------|--------|-----------|------------|-------------|
| G-0500TB0675-0080XC | 0.500" | 0.675" | 0.080" | 0.040" | 0.080" | 0.500" |
| G-0500TB1000-0150XC | 0.500" | 1.000" | 0.150" | 0.040" | 0.080" | 0.500" |
| G-0750TB1125-0250XC | 0.750" | 1.125" | 0.250" | 0.040" | 0.080" | 0.500" |
| G-1000TB1500-0350XC | 1.000" | 1.500" | 0.350" | 0.040" | 0.080" | 0.500" |
| G-1500TB1750-0400XC | 1.500" | 1.750" | 0.400" | 0.040" | 0.080" | 0.500" |
| G-1750TB2500-0500YC | 1.750" | 2.500" | 0.500" | 0.040" | 0.080" | 0.500" |

Custom configurations also available.

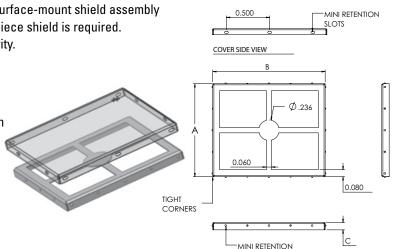
6

Snap-Shield Micro™

The Snap-Shield Micro[™] offers the lowest two-piece surface-mount shield assembly in the industry. Ideal when space is limited but a two-piece shield is required. Added part stability helps achieve maximum co-planarity.

FEATURES

- Shield heights ranging from 0.058" to 0.100"
- Standard pick target for pick-and-place automation
- Mini-dimple and slot cover retention method
- Standard tight corners
- Can be produced in high volume with progressive die tooling



Popular Standard Configurations

| ORBEL Part Number | Α | В | C | Mating Cover Part # |
|---------------------|--------|--------|--------|---------------------|
| M-0515SC0560-0050ZF | 0.515" | 0.560" | 0.050" | M-0515CC0560-0050ZC |
| M-0600SC0950-0060ZF | 0.600" | 0.950" | 0.060" | M-0600CC0950-0060ZC |
| M-0735SC0865-0070ZF | 0.735" | 0.865" | 0.070" | M-0735CC0865-0070ZC |
| M-0925SC1100-0080ZF | 0.925" | 1.100" | 0.080" | M-0925CC1100-0080ZC |

DIMPLES

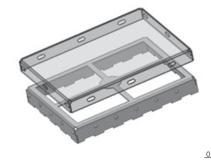
Custom configurations also available.

Snap-Shield Bullzeye™

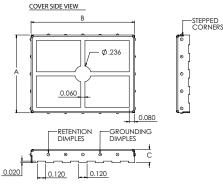
The Snap-Shield Bullzeye[™] is a two-piece surface-mount shield with castellated edges for easy soldering and trace pass-through. Added part stability helps achieve maximum co-planarity in the reflow process.

FEATURES

- Shield heights ranging from 0.090" to 2.00"
- Pick target for pick-and-place automation
- Louvered corners for high RFI integrity
- Castellation edge for easy soldering
- Dimple and slot retention method
- Can be produced in high volume with progressive die tooling







Popular Standard Configurations

| ORBEL Part Number | Α | В | C | Mating Cover Part # |
|---------------------|--------|--------|--------|---------------------|
| B-0500SB0750-0090XF | 0.500" | 0.750" | 0.090" | B-0500CC0750-0090XC |
| B-0625SB1125-0115XF | 0.625" | 1.125" | 0.115" | B-0625CC1125-0115XC |
| B-0875SB1375-0190XF | 0.875" | 1.375" | 0.190" | B-0875CC1375-0190XC |
| B-1000SB1000-0140XF | 1.000" | 1.000" | 0.140" | B-1000CC1000-0140XC |
| B-1125SB1500-0190XF | 1.125" | 1.500" | 0.190" | B-1125CC1500-0190XC |
| B-1250SB2250-0165XF | 1.250" | 2.250" | 0.165" | B-1250CC2250-0165XC |

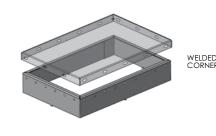
Custom configurations also available.

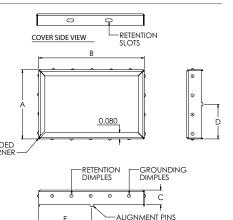
Snap-Shield LaZerLoc[™] Surface-Mount

The two-piece Snap-Shield LaZerLoc[™] surface-mount shield features alignment pins that ensure stability during reflow and soldering. Zero corner slots for high RFI integrity when specifying larger and more complicated shields in hand placement applications.

FEATURES

- Shield heights ranging from 0.090" to 2.00"
- Fully welded frame, no corner seams
- Alignment pins centrally located on each side
- Standard 0.080" fence flange increases rigidity
- Standard dimple and slot cover retention





Popular Standard Configurations

| ORBEL Part Number | Α | В | C | D | E | Mating Cover Part # |
|---------------------|--------|--------|--------|--------|--------|---------------------|
| L-0700SA0900-0090XF | 0.700" | 0.900" | 0.090" | 0.350" | 0.450" | L-0700CC0900-0090XC |
| L-0900SA1375-0190XF | 0.900" | 1.375" | 0.190" | 0.450" | 0.687" | L-0900CC1375-0190XC |
| L-1250SA1250-0240XF | 1.250" | 1.250" | 0.240" | 0.625" | 0.625" | L-1250CC1250-0240XC |
| L-1300SA1750-0340XF | 1.300" | 1.750" | 0.340" | 0.650" | 0.875" | L-1300CC1750-0340XC |
| L-1500SA2250-0390XF | 1.500" | 2.250" | 0.390" | 0.750" | 1.125" | L-1500CC2250-0390XC |
| L-2250SA3000-0490YF | 2.250" | 3.000" | 0.490" | 1.125" | 1.500" | L-2250CC3000-0490YC |

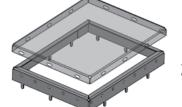
Custom configurations also available.

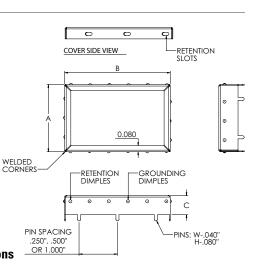
Snap-Shield LaZerLoc[™] Through-Hole

The two-piece Snap-Shield LaZerLoc[™] through-hole shield features mounting pins. Zero corner slots for high RFI integrity when specifying larger and more complicated shields in hand placement applications.

FEATURES

- Shield heights ranging from 0.090" to 2.00"
- Fully welded frame, no corner seams
- Standard pin spacing is 0.250", 0.500", and 1.00"
- Standard 0.080" fence flange increases rigidity
- Standard dimple and slot cover retention





Popular Standard Configurations

| ORBEL Part Number | Α | В | C | Mating Cover Part # |
|---------------------|--------|--------|--------|---------------------|
| L-0500TB0750-0100XF | 0.500" | 0.750" | 0.100" | L-0500CC0750-0100XC |
| L-0625TB1125-0125XF | 0.625" | 1.125" | 0.125" | L-0625CC1125-0125XC |
| L-0875TB1375-0250XF | 0.875" | 1.375" | 0.250" | L-0875CC1375-0250XC |
| L-1000TB1000-0150XF | 1.000" | 1.000" | 0.150" | L-1000CC1000-0150XC |
| L-1375TB1750-0200XF | 1.375" | 1.750" | 0.200" | L-1375CC1750-0200XC |
| L-1750TB2250-0300YF | 1.750" | 2.250" | 0.300" | L-1750CC2250-0300YC |

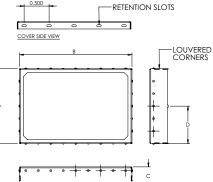
Snap-Shield SmartFORM™

The SmartFORM[™] is a two-piece surface-mount shield with alignment pins that ensure stability during solder reflow and soldering. SmartFORM offers a production-ready design that allows you to go from prototype to progressive die production with no required design changes. The unique forming of this shield enhances co-planarity.

FEATURES

- Shield heights ranging from 0.090" to 2.00"
- Standard dimple and slot cover retention
- Excellent component accessibility
- Louvered corner construction
- Production-ready design
- Can be produced in high volume with progressive die tooling





LIGNMENT PINS

Popular Standard Configurations

| ORBEL Part Number | Α | В | C | D | E | Mating Cover Part # |
|---------------------|--------|--------|--------|--------|--------|---------------------|
| S-0700SA0900-0090XF | 0.700" | 0.900" | 0.090" | 0.350" | 0.450" | S-0700CC0900-0090XC |
| S-0900SA1375-0190XF | 0.900" | 1.375" | 0.190" | 0.450" | 0.687" | S-0900CC1375-0190XC |
| S-1000SA1200-0110XF | 1.000" | 1.200" | 0.110" | 0.500" | 0.600" | S-1000CC1200-0110XC |
| S-1250SA1250-0240XF | 1.250" | 1.250" | 0.240" | 0.625" | 0.625" | S-1250CC1250-0240XC |
| S-1500SA2250-0350XF | 1.500" | 2.250" | 0.350" | 0.750" | 1.125" | S-1500CC2250-0350XC |
| S-2000SA3000-0500XF | 2.000" | 3.000" | 0.500" | 1.000" | 1.500" | S-2000CC3000-0500XC |

Custom configurations also available.

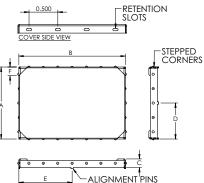
Snap-Shield TRU-View™

The TRU-View[™] is a two-piece surface-mount shield with alignment pins that ensure stability during reflow and soldering. The TRU-View's rigid corner design eliminates the need for a perimeter flange, providing full view of components for automated optical inspection (AOI).

FEATURES

- Shield heights ranging from 0.090" to 2.00"
- Standard dimple and slot cover retention
- No perimeter flange for AOI
- Rigid corner construction
- Can be produced in high volume with progressive die tooling





Popular Standard Configurations

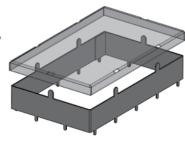
| ORBEL Part Number | Α | В | C | D | E | F | Mating Cover Part # |
|---------------------|--------|--------|--------|--------|--------|--------|---------------------|
| T-0950SA1325-0100YF | 0.950" | 1.325" | 0.100" | 0.475" | 0.687" | 0.125" | T-0950CC1325-0100YC |
| T-1250SA1850-0150YF | 1.250" | 1.850" | 0.150" | 0.650" | 0.925" | 0.150" | T-0950CC1325-0100YC |
| T-1600SA2175-0250YF | 1.600" | 2.175" | 0.250" | 0.800" | 1.087" | 0.200" | T-1600CC2175-0250YC |
| T-1950SA2500-0350YF | 1.950" | 2.500" | 0.350" | 0.975" | 1.250" | .0200" | T-1950CC2500-0350YC |

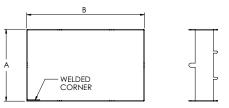
Vault-Shield[™]

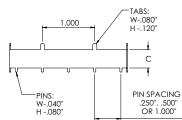
The Vault-Shield[™] is a two-piece through-hole shield used primarily in extreme shock and vibration applications. The Vault-Shield's tab and slot retention method provides the added security of today's best cover-to-frame retention.

FEATURES

- Shield heights ranging from 0.030" to 2.00"
- Fully welded frame (no corner seams)
- Standard pin spacing is 0.250", 0.500", and 1.00"
- Secure cover locking tabs







Popular Standard Configurations

| ORBEL Part Number | Α | В | C | # Tabs | Locking Tab Spacing | Mating Cover Part # |
|---------------------|--------|--------|--------|--------|------------------------|---------------------|
| V-0750TB1500-0200YF | 0.750" | 1.500" | 0.200" | 6 | 1.000" | V-0750CC1500-0200YC |
| V-1375TB2250-0350YF | 1.375" | 2.250" | 0.350" | 6 | 1.000" | V-1375CC2250-0350YC |
| V-2000TB3500-0500YF | 2.000" | 3.500" | 0.500" | 6 | 1.000" | V-2000CC3500-0500YC |

—

Custom configurations also available.

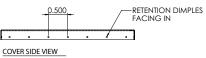
Snap-Shield HEMI™

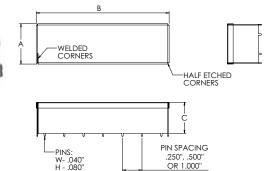
The Snap-Shield HEMI[™] is a two-piece through-hole shield offering maximum component accessibility with a unique hemmed frame. Used when specifying larger, more complicated shields in hand placement applications.

FEATURES

- Shield heights ranging from 0.200" to 2.00"
- Hemmed frame offers maximum component accessibility
- Rigid, fully welded frame, no corner seams
- Revolutionary hem and dimple cover retention







OR 1.000"

Popular Standard Configurations

| ORBEL Part Number | A | В | C | D | Pin Width | Pin Length | Pin Spacing | Mating Cover Part # |
|---------------------|--------|--------|--------|--------|--------------|---------------|----------------|---------------------|
| H-1750TB2500-0500YF | 1.750" | 2.500" | 0.500" | 0.150" | 0.040" | 0.080" | .0500" | H-1750CC2500-0500YC |
| H-2600TB3450-0200YF | 2.600" | 3.450" | 0.200" | 0.150" | 0.040" | 0.080" | .0500" | H-2600CC3450-0200YC |
| H-3500TC5325-0375YF | 3.500" | 5.325" | 0.375" | 0.150" | 0.040" | 0.080" | 1.000" | H-3500CC5325-0375YC |

ORBEL.COM | 610-829-5000

Custom configurations also available.

10

Snap-Shield Kontour™


The Snap-Shield Kontour[™] is a one-piece shield configuration with a multi-plane cover to conform to irregular height components under one shielded enclosure. Used when space is limited or when product shape dictates design.

FEATURES

- Shield heights ranging from 0.100" to 2.00"
- Surface-mount or through-hole design
- Multi-plane configurations
- Standard dimple and slot cover retention

OPTIONS

- Unlimited board shield sizes and configurations
- Notches or entry hole for traces
- Cover ventilation holes for thermal concerns
- Logo or part number identification
- Can be supplied in tape-and-reel or tray packaging



Snap-Shield Kontour-Pro[™]

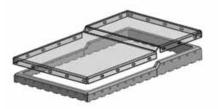
The Snap-Shield Kontour-Pro[™] is a two-piece shield configuration with a multi-plane cover to conform to irregular height components under one shielded enclosure. Used when space is limited or when product shape dictates design.

FEATURES

- Shield heights ranging from 0.100" to 2.00"
- Surface-mount or through-hole design
- Multi-plane configurations
- Standard dimple and slot cover retention

OPTIONS

- Unlimited board shield sizes and configurations
- Notches or entry hole for traces
- Cover ventilation holes for thermal concerns
- Variety of shield-to-board options
- Logo or part number identification
- Can be supplied in tape-and-reel or tray packaging



MultiCAV™

The MultiCAV[™] is a compartmentalized shield that combines multiple shields into one, saving valuable board space while reducing shield weight and overall costs. MultiCAV shields typically have two-piece construction with inner walls strategically placed while utilizing one common cover.

Orbel's family of standard MultiCAV shields is available in two distinct styles:

MultiCAV SmartFORM™

Formed from one sheet of material to create the shield's inner walls. Can be designed with an optional pick target for tape-and-reel automation.

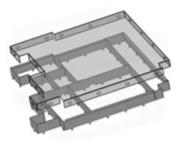



FEATURES

- Shield heights ranging from 0.075" to 2.00"
- Standard dimple-and-slot cover retention
- Customized to board trace specifications
- Locking tabs for inner wall and cover grounding
- SmartFORM can be produced in high volume with progressive die tooling

MultiCAV FASweld™

Used when your design calls for a complicated multi-cavity construction. The shield's inner walls are welded to the perimeter frame to create multi-compartments.

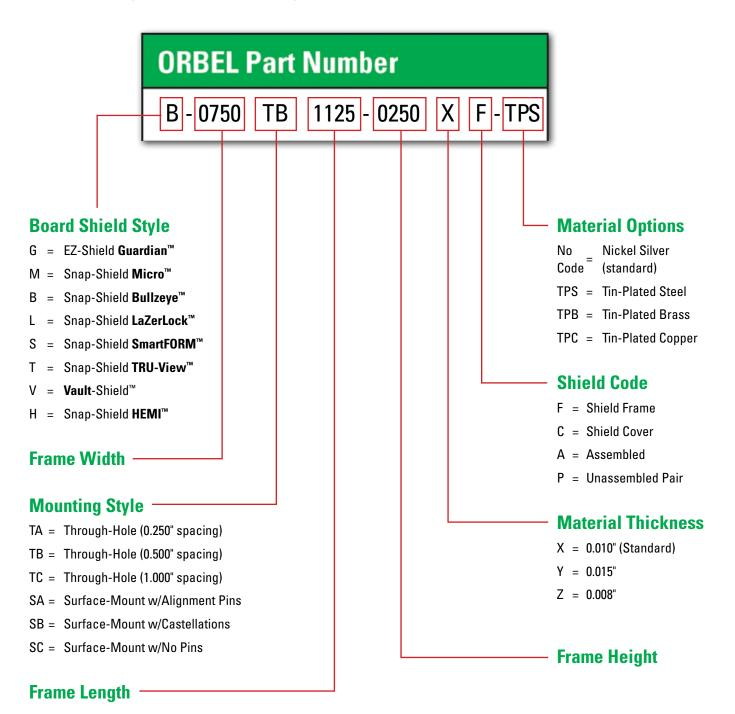




HOW TO ORDER BOARD LEVEL SHIELDING

The chart below is an easy-to-use reference on how Orbel BLS part numbers are created and used to order standard and custom board level shielding. Custom configurations that fall outside of our standard shield styles are also available.

Sample Part Number (Snap-Shield Bullzeye[™]): B-0750TB1125-0250XF - TPS



CUSTOM BOARD LEVEL SHIELDING

If you can visualize it, we can make it.

The industry's leading custom board level shielding manufacturer, Orbel utilizes proven engineering expertise and advanced production techniques to deliver unlimited design flexibility for surface-mount and through-hole shield configurations. With a vast array of custom features, Orbel can transform your shield concept into an innovative, cost-effective solution.

- One-piece, two-piece, and multi-cavity
- Unlimited design flexibility
- Any shape or size

- Wide selection of materials
- Variety of plating finishes
- Consultative engineering services

Orbel is today's recognized leader in custom board level shielding technology—our versatile, performance-based approach to precision metal forming allows us to transform any shielding concept into a practical BLS solution. Simply tell us the features you need to incorporate into your shield design, and we can help you create the custom-configured shield that meets your needs, with minimum startup costs.

PACKAGING


Automated Packaging

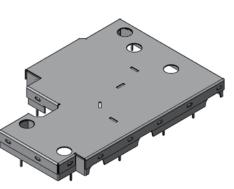
Orbel's in-house tape-and-reel packaging system provides customers with an automated SMT packaging solution. Tape-and-reel packaging is the preferred method for high-volume board level shielding, battery tab, and electrical contact production.


Other packaging methods include vacuumed-formed trays, tubes, and customer-specified packaging.

Standard Packaging

Every board level shield Orbel manufactures goes through a rigorous inspection process and is hand-packed using layered foam and cardboard packaging. This standard packaging method is cost-effective and ensures the highest product quality.









FINGER-STOCK GASKETS

Beryllium copper finger-stock gaskets deliver the best electrical spring contact in the industry. With this in mind, Orbel offers a diverse variety of BeCu finger-stock profiles, modified finger stock, contact strips, contact rings, and metal connector gaskets. All standard strips can be cut to length, pierced, or have fingers removed to fit your exact needs. Orbel handles all secondary operations in-house including plating and finishing.

Today's leading manufacturer of BeCu finger-stock gaskets, Orbel delivers a low-resistance product with excellent anti-corrosion properties, ideal for low- or high-temperature high-cycle EMI/RFI applications that require regular access.

Custom Engineering & Production

A true engineering and production partner, Orbel specializes in fully customizable BeCu gaskets. Whether you have a working design concept or need us to help you develop a custom gasket, Orbel will ensure that your end product is your ideal solution. Orbel finger-stock gaskets offer the industry's highest EMI/RFI shielding effectiveness and are ideal for repeated opening and closing applications where high attenuation performance and mechanical strength is required.

The Worldwide Industry Standard

Used to avoid radiating EMI/RFI and prevent outside sources of EMI/RFI, BeCu finger-stock gaskets from Orbel represent the worldwide industry standard:

- Over 100 standard configurations
- Gaskets supplied in standard strip lengths or 25' coils
- Mounting methods include pressure-sensitive adhesive tape, clip-on, slot-mount, riveted, or soldered
- MegaSoft[™] reduces compression forces and increases cycle life

- In-house electroplating in a variety of finishes:
 - Bright Finish (no plating)
 - Nickel: Dull, Bright, Electroless
 - Zinc: No Chromate, Clear Chromate, Yellow Chromate
 - Tin: Bright, Matte
 - Gold: Hard
 - Silver: Semi-Bright

ADVANTAGES OF BERYLLIUM COPPER

- Maximum spring properties
- High cycle life
- Excellent conductivity
- Conforms to large gap variations
- Easy to plate and solder
- Dimensional stability

- Low compression force
- Variety of sizes and configurations
- Various mounting methods
- Excellent for bi-directional applications
- Nonflammable
- Resistance to stress relaxation

- Easy installation
- Wide temperature variation
- Cost-effective
- Non-magnetic
- RoHS-compliant

MATERIAL SPECS

Orbel uses only the highest-quality maximum-strength beryllium copper alloys for our standard and custom finger-stock gaskets.

Alloy 25 (C17200) strip material provides the highest strength of any copper alloy, with electrical conductivity considerably greater than other high-strength copper alloys. Heat-treated after forming, it delivers excellent formability and ductility, stress relaxation resistance, and fatigue strength. This material is commonly used for electromagnetic shielding gaskets, connectors, and contacts.

Chemical Composition (Weight Percent)

| Alloy | Beryllium | Nickel + Cobalt | Nickel + Cobalt + Iron | Copper |
|--------|-----------|-----------------|------------------------|---------|
| C17200 | 1.8-2.00 | 0.2 min. | 0.6 max. | Balance |

Physical Properties

| Elastic Modulus | Melting Point (Solidus) | Electrical Conductivity/ Resistivity | Density | Thermal Expansion Coefficient | Thermal Conductivity (25°C) |
|-----------------------|----------------------------|---|---|---|----------------------------------|
| 19,000 ksi 131 Gpa | 1600°F 870°C | 22-28% IACS 6.2-7.8 μΩ-cm | 0.302 lb./in. ³ 8.36g/cm ³ | 9.7x10 ^{-₀} in./in. °F 17.0x10 ^{-₀} m/m °C | 0.60 BTU/ft. hr. °F 105 W/m K |
| 131 0µa | 0/0 0 | 0.2-7.0 µ22-cm | 0.309/011- | | 105 W/III K |

Mechanical Properties

| Temper | 0.2% Offset | 0.2% Offset Yield Strength | | nsile Strength | Elongation | Hardness |
|--------------|-----------------|----------------------------|---------|----------------|------------|----------|
| | ksi Mpa ksi Mpa | | ksi Mpa | | Percent | DPH |
| 1/4 H (TD01) | 60-80 | 410-560 | 75-88 | 510-660 | 20-45 | 121-185 |
| 1/2 H (TD02) | 75-95 | 510-660 | 85-100 | 580-690 | 12-30 | 176-216 |
| 1/4 H (TH01) | 150-185 | 1030-1300 | 175-205 | 1190-1420 | 3-10 | 353-424 |
| 1/2 H (TH02) | 160-195 | 1100-1350 | 185-215 | 1270-1490 | 1-8 | 373-435 |

All technical data presented herein is accurate to the best of our knowledge based on Orbel's most up-to-date testing information and material specs. This information is not presented as a warranty or guarantee and is not intended to be all-inclusive as to conditions of use.

DEFLECTION/COMPRESSION FORCE DATA

When designing electronic enclosures, it's important to consider recommended gasket deflection and compression forces required to close gasketed seams. Orbel has established the following chart with loads for each gasket and the recommended compressed height to achieve maximum shielding performance. If you have a compression-force-sensitive application, our MegaSoft[™] finger-stock products can greatly reduce compression forces while broadening the elastic range of the gasket.

| ORBEL Part Number | Gasket Style | Recommended Compressed Height | Load (lbs./ft.) | Maximum Compression Height |
|-------------------|--------------------|----------------------------------|-----------------|-------------------------------|
| 21B03-BFA016000N | Slot-Mount | 0.045" | 21 | 0.015" |
| 21B41-BFA016000N | Slot-Mount | 0.095" | 29 | 0.020" |
| 30B03-BFA024000T | Twist: Strip | 0.022" | 18 | 0.010" |
| 30B09-BFA024000T | Twist: Strip | 0.056" | 22 | 0.025" |
| 30B05-BFA024000T | Twist: Right-Angle | 0.022" | 18 | 0.010" |
| 30B09-BFA024000T | Twist: Right-Angle | 0.056" | 22 | 0.025" |
| 24B13-BFA024000T | Adhesive-Mount | 0.155" | 26 | 0.040" |
| 24B19-BFA024000T | Adhesive-Mount | 0.180" | 27 | 0.080" |
| 26B01-BFA018000T | No-Snag | 0.085" | 13 | 0.050" |
| 26B03-BFA018000T | No-Snag | 0.170" | 17 | 0.090" |
| 32B05-BFA016000N | Clip-On | 0.084" | 17 | 0.060" |
| 32B25-BFA016000N | Clip-On | 0.180" | 25 | 0.060" |
| 33B01-BFA300000N | Large-Enclosure | 0.180" | 22 | 0.075" |
| 33B03-BFA300000N | Large-Enclosure | 0.290" | 31 | 0.100" |
| 36B11-BFA016000N | Contact Strip | 0.064" | 31 | 0.055" |
| 36B30-BFA016000N | Contact Strip | 0.094" | 19 | 0.070" |

Please consult Orbel's engineering team for sizes not shown.

EMI SHIELDING PERFORMANCE

Shielding effectiveness is based on the recommended 25% gasket deflection and tested in accordance with MIL-STD-285 test procedure. MegaSoft[™] finger stock offers comparable shielding effectiveness to standard product.

| Gasketing Material | H-Field (100 kHz) | E-Field (10 MHz) | Plane Wave (1 GHz) |
|------------------------------------|-------------------|------------------|--------------------|
| Standard Finger Stock | 110 dB | 100 dB | 95 dB |
| MegaSoft [™] Finger Stock | 105 dB | 95 dB | 90 dB |

All technical data presented herein is accurate to the best of our knowledge based on Orbel's most up-to-date testing information and material specs. This information is not presented as a warranty or guarantee and is not intended to be all-inclusive as to conditions of use.

GALVANIC COMPATIBILITY

All dissimilar materials have the potential to react with each other in the presence of a catalyst such as humidity. For applications where humidity is low, the likelihood of galvanic corrosion will be low as well. If however you are working on a design for use in damp conditions or outdoors, the possible effects of galvanic corrosion can be significant.

Project designs often require dissimilar metals to come in contact during application. To prevent galvanic corrosion in these instances, plating is often used to protect the base materials from corrosion. Galvanic corrosion is a complex problem with many variables that are difficult to predict.

It is recommended that metals used together are located as close together as possible on the table below, as utilization of similar metals listed within a group will help to eliminate the possibility of galvanic corrosion. For additional guidance in solving potential issues regarding galvanic corrosion, please contact Orbel's technical sales or engineering department.

| Group I | Group II | Group III | Group IV |
|-----------------------------------|--|--|---|
| Magnesium and Magnesium Alloys | Zinc and Zinc Plating | Cadmium Plating | Brass |
| Zinc and Zinc Plating | Galvanized Steel | Mild Steel and Wrought Iron | Stainless Steels |
| Galvanized Steel | Aluminum and Aluminum Alloys | Nickel and Nickel Plating | Copper and Copper Alloys • Beryllium Copper • Phosphorus Bronze • Nickel Silver • Monel |
| Aluminum and Aluminum Alloys | Chromium | Tin and Tin Plating | Silver |
| Chromium | Cadmium Plating | Tin/Lead Alloys – Solder and Plating | Graphite |
| | Mild Steel and Wrought Iron | Brass | Rhodium |
| | Nickel and Nickel Plating | Stainless Steels | Titanium |
| | Tin and Tin Plating | Copper and Copper Alloys | Platinum |
| | Tin/Lead Alloys— Solder and Plating | Beryllium Copper Phosphorus Bronze Nickel Silver Monel | Gold |
| ANODIC | | | ► CATHODIC |

TAPE SPECS

Orbel's tape-mounted beryllium copper finger-stock gaskets utilize a non-conductive double-sided pressure-sensitive adhesive to ensure a strong bond to a wide variety of surfaces. This adhesive features very high holding power and its bond strength increases substantially with natural aging, making it ideal for electronic enclosures.

| Material | Specification | Thickness | Color | Temperature Range | Shelf Life |
|---|----------------------------|-----------|-------|--|------------|
| Non-Conductive Acrylic Pressure-Sensitive Adhesive | 3M 9469PC or Equivalent | 0.005" | Clear | -40°F to + 250°F (-40°C to + 121°C) | 12 Months* |

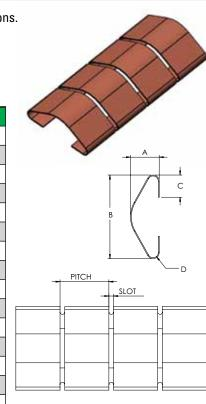
*Gaskets should be stored in original packaging in an atmosphere-controlled environment at 70°F (21°C) and 50% relative humidity.

Slot-Mount Series

Slot-mount series gaskets are typically used for bi-directional wiping or grounding applications. These parts are supplied in full-length strips or small segments where they can be mounted individually into two parallel slots or on a metal track for slide applications.

| Popular Standard | Configu | rations | | | | | | | |
|-------------------|---------|---------|--------|--------|-----------|--------|--------|--------|-----------|
| ORBEL Part Number | Α | В | C | D | Thickness | Pitch | Slot | Length | # Fingers |
| 21B03-BFA016000N | 0.110" | 0.320" | 0.085" | 0.020" | 0.004" | 0.187" | 0.018" | 16" | 86 |
| 21M03-BFA016000N | 0.110" | 0.320" | 0.085" | 0.020" | 0.002" | 0.187" | 0.018" | 16" | 86 |
| 21B03-BFA300000N | 0.110" | 0.320" | 0.085" | 0.020" | 0.004" | 0.187" | 0.018" | 300" | Coil |
| 21M03-BFA300000N | 0.110" | 0.320" | 0.085" | 0.020" | 0.002" | 0.187" | 0.018" | 300" | Coil |
| 21B03-BFA000169N | 0.110" | 0.320" | 0.085" | 0.020" | 0.004" | - | - | 0.169" | 1 |
| 21M03-BFA000169N | 0.110" | 0.320" | 0.085" | 0.020" | 0.002" | - | - | 0.169" | 1 |
| 21B03-BFA000356N | 0.110" | 0.320" | 0.085" | 0.020" | 0.004" | 0.187" | 0.018" | 0.356" | 2 |
| 21M03-BFA000356N | 0.110" | 0.320" | 0.085" | 0.020" | 0.002" | 0.187" | 0.018" | 0.356" | 2 |
| 21B03-BFA000543N | 0.110" | 0.320" | 0.085" | 0.020" | 0.004" | 0.187" | 0.018 | 0.543" | 3 |
| 21M03-BFA000543N | 0.110" | 0.320" | 0.085" | 0.020" | 0.002" | 0.187" | 0.018" | 0.543" | 3 |
| 21B03-BFA000730N | 0.110" | 0.320" | 0.085" | 0.020" | 0.004" | 0.187" | 0.018" | 0.730" | 4 |
| 21M03-BFA000730N | 0.110" | 0.320" | 0.085" | 0.020" | 0.002" | 0.187" | 0.018" | 0.730" | 4 |
| 21B03-BFA000917N | 0.110" | 0.320" | 0.085" | 0.020" | 0.004" | 0.187" | 0.018" | 0.917" | 5 |
| 21M03-BFA000917N | 0.110" | 0.320" | 0.085" | 0.020" | 0.002" | 0.187" | 0.018" | 0.917" | 5 |
| 21B41-BFA016000N | 0.220" | 0.600" | 0.140" | 0.040" | 0.005" | 0.282" | 0.032" | 16" | 57 |
| 21M41-BFA016000N | 0.220" | 0.600" | 0.140" | 0.040" | 0.003" | 0.282" | 0.032" | 16" | 57 |
| 21B41-BFA300000N | 0.220" | 0.600" | 0.140" | 0.040" | 0.005" | 0.282" | 0.032" | 300" | Coil |
| 21M41-BFA300000N | 0.220" | 0.600" | 0.140" | 0.040" | 0.003" | 0.282" | 0.032" | 300" | Coil |
| 21B41-BFA000250N | 0.220" | 0.600" | 0.140" | 0.040" | 0.005" | - | - | 0.250" | 1 |
| 21M41-BFA000250N | 0.220" | 0.600" | 0.140" | 0.040" | 0.003" | - | - | 0.250" | 1 |
| 21B41-BFA000532N | 0.220" | 0.600" | 0.140" | 0.040" | 0.005" | 0.282" | 0.032" | 0.532" | 2 |
| 21M41-BFA000532N | 0.220" | 0.600" | 0.140" | 0.040" | 0.003" | 0.282" | 0.032" | 0.532" | 2 |
| 21B41-BFA000814N | 0.220" | 0.600" | 0.140" | 0.040" | 0.005" | 0.282" | 0.032" | 0.814" | 3 |
| 21M41-BFA000814N | 0.220" | 0.600" | 0.140" | 0.040" | 0.003" | 0.282" | 0.032" | 0.814" | 3 |
| 21B41-BFA001096N | 0.220" | 0.600" | 0.140" | 0.040" | 0.005" | 0.282" | 0.032" | 1.096" | 4 |
| 21M41-BFA001096N | 0.220" | 0.600" | 0.140" | 0.040" | 0.003" | 0.282" | 0.032" | 1.096" | 4 |
| 21B41-BFA001378N | 0.220" | 0.600" | 0.140" | 0.040" | 0.005" | 0.282" | 0.032" | 1.378" | 5 |
| 21M41-BFA001378N | 0.220" | 0.600" | 0.140" | 0.040" | 0.003" | 0.282" | 0.032" | 1.378" | 5 |

-

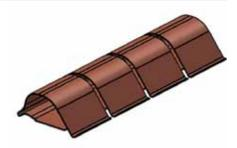


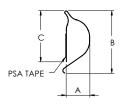
Adhesive-Mount

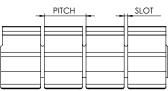
Popular Standard Configurations

Adhesive-mount gaskets are the most widely used finger-stock gaskets for metal cabinets and electronic enclosures. These all-purpose gaskets offer a high dynamic range of deflection while offering very low compression forces.

| • • | J. 1 | | | | | | | |
|-------------------|--------|--------|--------|-----------|--------|--------|--------|-----------|
| ORBEL Part Number | A | В | C | Thickness | Pitch | Slot | Length | # Fingers |
| 24B09-BFA016000T | 0.140" | 0.370" | 0.310" | 0.003" | 0.250" | 0.022" | 16" | 64 |
| 24M09-BFA016000T | 0.140" | 0.370" | 0.310" | 0.002" | 0.250" | 0.022" | 16" | 64 |
| 24B09-BFA300000T | 0.140" | 0.370" | 0.310" | 0.003" | 0.250" | 0.022" | 300" | Coil |
| 24M09-BFA300000T | 0.140" | 0.370" | 0.310" | 0.002" | 0.250" | 0.022" | 300" | Coil |
| 24B13-BFA024000T | 0.230" | 0.600" | 0.500" | 0.004" | 0.375" | 0.032" | 24" | 64 |
| 24M13-BFA024000T | 0.230" | 0.600" | 0.500" | 0.002" | 0.375" | 0.032" | 24" | 64 |
| 24B13-BFA300000T | 0.230" | 0.600" | 0.500" | 0.004" | 0.375" | 0.032" | 300" | Coil |
| 24M13-BFA300000T | 0.230" | 0.600" | 0.500" | 0.002" | 0.375" | 0.032" | 300" | Coil |
| 24B19-BFA024000T | 0.250" | 0.780" | 0.530" | 0.005" | 0.375" | 0.040" | 24" | 64 |
| 24M19-BFA024000T | 0.250" | 0.780" | 0.530" | 0.003" | 0.375" | 0.040" | 24" | 64 |
| 24B19-BFA300000T | 0.250" | 0.780" | 0.530" | 0.005" | 0.375" | 0.040" | 300" | Coil |
| 24M19-BFA300000T | 0.250" | 0.780" | 0.530" | 0.003" | 0.375" | 0.040" | 300" | Coil |







Custom configurations also available.

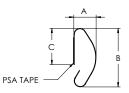
No-Snag

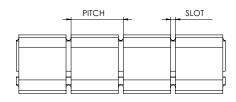
No-snag gaskets are specifically designed to reduce compression friction while eliminating accidental snagging in high-traffic areas. Pyramid geometry provides low compression forces with a no-snag design. Parts are supplied with pressure-sensitive adhesive for easy mounting.

Popular Standard Configurations

| ORBEL Part Number | Α | В | C | Thickness | Pitch | Slot | Length | # Fingers |
|-------------------|--------|--------|--------|-----------|--------|--------|--------|-----------|
| 26B07-BFA018000T | 0.080" | 0.210" | 0.130" | 0.002" | 0.187" | 0.018" | 18" | 96 |
| 26B01-BFA018000T | 0.110" | 0.320" | 0.210" | 0.002" | 0.187" | 0.018" | 18" | 96 |
| 26B06-BFA018000T | 0.120" | 0.275" | 0.175" | 0.003" | 0.187" | 0.018" | 18" | 96 |
| 26M06-BFA018000T | 0.120" | 0.275" | 0.175" | 0.002" | 0.187" | 0.018" | 18" | 96 |
| 26B02-BFA018000T | 0.130" | 0.370" | 0.210" | 0.003" | 0.250" | 0.025" | 18" | 72 |
| 26M02-BFA018000T | 0.130" | 0.370" | 0.210" | 0.002" | 0.250" | 0.025" | 18" | 72 |
| 26B03-BFA018000T | 0.220" | 0.600" | 0.280" | 0.004" | 0.375" | 0.032" | 18" | 48 |
| 26M03-BFA018000T | 0.220" | 0.600" | 0.280" | 0.002" | 0.375" | 0.032" | 18" | 48 |
| 26B05-BFA018000T | 0.320" | 0.800" | 0.440" | 0.004" | 0.375" | 0.032" | 18" | 48 |
| 26M05-BFA018000T | 0.320" | 0.800" | 0.440" | 0.002" | 0.375" | 0.032" | 18" | 48 |
| 26B08-BFA018000T | 0.320" | 0.600" | 0.340" | 0.004" | 0.375" | 0.032" | 18" | 48 |
| 26M08-BFA018000T | 0.320" | 0.600" | 0.340" | 0.002" | 0.375" | 0.032" | 18" | 48 |
| 26B09-BFA018000T | 0.405" | 1.100 | 0.780" | 0.005" | 0.480" | 0.020" | 18" | 39 |
| 26M09-BFA018000T | 0.405" | 1.100" | 0.780" | 0.003" | 0.480" | 0.020" | 18" | 39 |





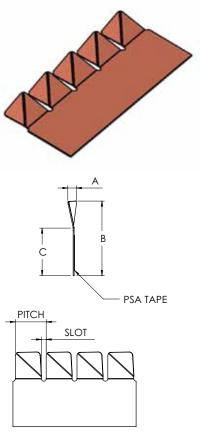


Twist Series: Strip

Twist series strip gaskets are designed for straight compression or static load applications where gaskets can be compressed to material thickness. These gaskets offer exceptional EMI/RFI shielding performance as result of biting action of the twist contact finger design.

| i opulai Stanuaru o | unnguna | luona | | | | | | |
|---------------------|---------|--------|--------|-----------|--------|--------|--------|-----------|
| ORBEL Part Number | Α | В | C | Thickness | Pitch | Slot | Length | # Fingers |
| 30B03-BFA024000T | 0.030" | 0.230" | 0.140" | 0.003" | 0.095" | 0.015" | 24" | 253 |
| 30M03-BFA024000T | 0.030" | 0.230" | 0.140" | 0.002" | 0.095" | 0.015" | 24" | 253 |
| 30B03-BFA300000T | 0.030" | 0.230" | 0.140" | 0.003" | 0.095" | 0.015" | 300" | Coil |
| 30M03-BFA300000T | 0.030" | 0.230" | 0.140" | 0.002" | 0.095" | 0.015" | 300" | Coil |
| 30B09-BFA024000T | 0.070" | 0.340" | 0.180" | 0.003" | 0.165" | 0.015" | 24" | 146 |
| 30M09-BFA024000T | 0.070" | 0.340" | 0.180" | 0.002" | 0.165" | 0.015" | 24" | 146 |
| 30B09-BFA300000T | 0.070" | 0.340" | 0.180" | 0.003" | 0.165" | 0.015" | 300" | Coil |
| 30M09-BFA300000T | 0.070" | 0.340" | 0.180" | 0.002" | 0.165" | 0.015" | 300" | Coil |
| 30B19-BFA024000T | 0.070" | 0.300" | 0.140" | 0.003" | 0.165" | 0.015" | 24" | 146 |
| 30M19-BFA024000T | 0.070" | 0.300" | 0.140" | 0.002" | 0.165" | 0.015" | 24" | 146 |
| 30B19-BFA300000T | 0.070" | 0.300" | 0.140" | 0.003" | 0.165" | 0.015" | 300" | Coil |
| 30M19-BFA300000T | 0.070" | 0.300" | 0.140" | 0.002" | 0.165" | 0.015" | 300" | Coil |
| 30B22-BFA024000T | 0.030" | 0.200" | 0.110" | 0.003" | 0.165" | 0.015" | 24" | 253 |
| 30M22-BFA024000T | 0.030" | 0.200" | 0.110" | 0.002" | 0.165" | 0.015" | 24" | 253 |
| 30B22-BFA300000T | 0.030" | 0.200" | 0.110" | 0.003" | 0.165" | 0.015" | 300" | Coil |
| 30M22-BFA300000T | 0.030" | 0.200" | 0.110" | 0.002" | 0.165" | 0.015" | 300" | Coil |

Popular Standard Configurations



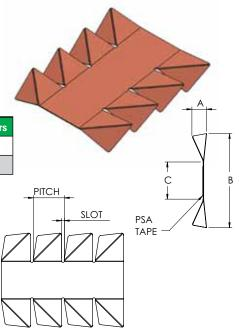
Custom configurations also available.

Twist Series: Double-Strip

Twist series double-strip gaskets are designed for straight compression or static load applications where gaskets can be compressed to material thickness. These gaskets offer exceptional EMI/RFI shielding performance as a result of the biting action of the twist contact finger design.

Popular Standard Configurations

| ORBEL Part Number | Α | В | C | Thickness | Pitch | Slot | Length | # Fingers |
|-------------------|--------|--------|--------|-----------|--------|--------|--------|-----------|
| 30B15-BFA024000T | 0.070" | 0.500" | 0.190" | 0.003" | 0.165" | 0.015" | 24" | 146 |
| 30M15-BFA024000T | 0.070" | 0.500" | 0.190" | 0.002" | 0.165" | 0.015" | 24" | 146 |



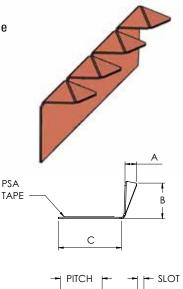
Twist Series: Right-Angle

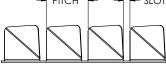
Twist series right-angle gaskets utilize a high-performance twist design to accommodate 90° EMI shielding requirements. These strips allow engineers to shield circular or minimal surface area applications since the contact area is perpendicular to the mounting surface.

Popular Standard Configurations

| ORBEL Part Number | Α | В | C | Thickness | Pitch | Slot | Length | # Fingers |
|-------------------|--------|--------|--------|-----------|--------|--------|--------|-----------|
| 30B05-BFA024000T | 0.030" | 0.080" | 0.160" | 0.003" | 0.095" | 0.015" | 24" | 253 |
| 30M05-BFA024000T | 0.030" | 0.080" | 0.160" | 0.002" | 0.095" | 0.015" | 24" | 253 |
| 30B11-BFA024000T | 0.070" | 0.110" | 0.200" | 0.003" | 0.165" | 0.015" | 24" | 146 |
| 30M11-BFA024000T | 0.070" | 0.110" | 0.200" | 0.002" | 0.165" | 0.015" | 24" | 146 |

Custom configurations also available.



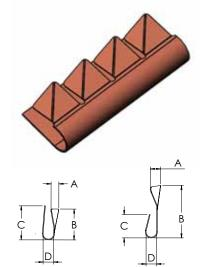


Twist Series: Clip-On

Twist series clip-on gaskets are primarily used when space is at a premium or when design considerations prohibit the use of pressure-sensitive adhesives.

Popular Standard Configurations

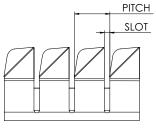
| ORBEL Part Number | A | В | C | D | Thickness | Pitch | Slot | Length | # Fingers | Clip Series |
|-------------------|--------|--------|--------|--------|-----------|--------|--------|--------|-----------|----------------|
| 31B01-BFA016000N | 0.030" | 0.150" | 0.150" | 0.070" | 0.003" | 0.095" | 0.015" | 16" | 169 | 1 |
| 31M01-BFA016000N | 0.030" | 0.150" | 0.150" | 0.070" | 0.002" | 0.095" | 0.015" | 16" | 169 | 1 |
| 31B05-BFA016000N | 0.070" | 0.210" | 0.210" | 0.070" | 0.003" | 0.165" | 0.015" | 16" | 97 | 1 |
| 31M05-BFA016000N | 0.070" | 0.210" | 0.210" | 0.070" | 0.002" | 0.165" | 0.015" | 16" | 97 | 1 |
| 31B09-BFA016000N | 0.030" | 0.275" | 0.175" | 0.070" | 0.003" | 0.095" | 0.015" | 16" | 169 | 2 |
| 31M09-BFA016000N | 0.030" | 0.275" | 0.175" | 0.070" | 0.002" | 0.095" | 0.015" | 16" | 169 | 2 |
| 31B13-BFA016000N | 0.030" | 0.275" | 0.175" | 0.050" | 0.003" | 0.095" | 0.015" | 16" | 169 | 2 |
| 31M13-BFA016000N | 0.030" | 0.275" | 0.175" | 0.050" | 0.002" | 0.095" | 0.015" | 16" | 169 | 2 |
| 31B17-BFA016000N | 0.070" | 0.378" | 0.250" | 0.070" | 0.003" | 0.165" | 0.015" | 16" | 97 | 2 |
| 31M17-BFA016000N | 0.070" | 0.378" | 0.250" | 0.070" | 0.002" | 0.165" | 0.015" | 16" | 97 | 2 |
| 31B21-BFA016000N | 0.070" | 0.378" | 0.250" | 0.050" | 0.003" | 0.165" | 0.015" | 16" | 97 | 2 |
| 31M21-BFA016000N | 0.070" | 0.378" | 0.250" | 0.050" | 0.002" | 0.165" | 0.015" | 16" | 97 | 2 |



SERIES 1



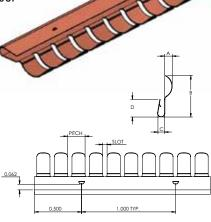
23



Clip-On

Clip-on gaskets are designed for high-temperature applications where pressure-sensitive adhesive mounting is not possible or when a design requires a secure mechanical fastening method. These gaskets are available in a variety of sizes and will clip on to any plastic or metal surface.

| Popular Standard | i coniig | urations | 5 | | | | | | |
|-------------------|----------|----------|--------|--------|-----------|--------|--------|---------|--------|
| ORBEL Part Number | A | В | C | D | Thickness | Pitch | Slot | Lance | Length |
| 32B01-BFA016000N | 0.100" | 0.300" | 0.070" | 0.190" | 0.005" | 0.187" | 0.047" | - | 16" |
| 32M01-BFA016000N | 0.100" | 0.300" | 0.070" | 0.190" | 0.003" | 0.187" | 0.047" | - | 16" |
| 32B07-BFA016000N | 0.080" | 0.440" | 0.070" | 0.190" | 0.005" | 0.187" | 0.047" | - | 16" |
| 32M07-BFA016000N | 0.080" | 0.440" | 0.070" | 0.190" | 0.003" | 0.187" | 0.047" | - | 16 |
| 32B17-BFA016000N | 0.210" | 0.600" | 0.070" | 0.190" | 0.005" | 0.187" | 0.047" | - | 16" |
| 32M17-BFA016000N | 0.210" | 0.600" | 0.070" | 0.190" | 0.003" | 0.187" | 0.047" | - | 16" |
| 32B25-BFA016000N | 0.260" | 1.090" | 0.070" | 0.280" | 0.005" | 0.375" | 0.040" | - | 16" |
| 32M25-BFA016000N | 0.260" | 1.090" | 0.070" | 0.280" | 0.003" | 0.375" | 0.040" | - | 16" |
| 32B27-BFA016000N | 0.080" | 0.440" | 0.105" | 0.190" | 0.005" | 0.187" | 0.047" | - | 16" |
| 32M27-BFA016000N | 0.080" | 0.440" | 0.105" | 0.190" | 0.003" | 0.187" | 0.047" | - | 16" |
| 32B30-BFA016000N | 0.100" | 0.300" | 0.070" | 0.190" | 0.005" | 0.187" | 0.047" | D-Lance | 16" |
| 32M30-BFA016000N | 0.100" | 0.300" | 0.070" | 0.190" | 0.003" | 0.187" | 0.047" | D-Lance | 16" |
| 32B31-BFA016000N | 0.080" | 0.440" | 0.070" | 0.190" | 0.005" | 0.187" | 0.047" | D-Lance | 16" |
| 32M31-BFA016000N | 0.080" | 0.440" | 0.070" | 0.190" | 0.003" | 0.187" | 0.047" | D-Lance | 16" |
| 32B32-BFA016000N | 0.210" | 0.600" | 0.070" | 0.190" | 0.005" | 0.187" | 0.047" | D-Lance | 16" |
| 32M32-BFA016000N | 0.210" | 0.600" | 0.070" | 0.190" | 0.003" | 0.187" | 0.047" | D-Lance | 16" |
| 32B33-BFA016000N | 0.260" | 1.090" | 0.070" | 0.280" | 0.005" | 0.375" | 0.040" | D-Lance | 16" |
| 32M33-BFA016000N | 0.260" | 1.090" | 0.070" | 0.280" | 0.003" | 0.375" | 0.040" | D-Lance | 16" |
| 32B34-BFA016000N | 0.080" | 0.440" | 0.105" | 0.190" | 0.005" | 0.187" | 0.047" | D-Lance | 16" |
| 32M34-BFA016000N | 0.080" | 0.440" | 0.105" | 0.190" | 0.003" | 0.187" | 0.047" | D-Lance | 16" |



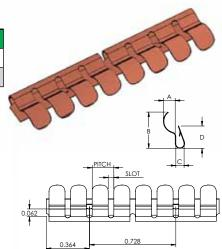
Popular Standard Configurations

Custom configurations also available.

Clip-On Pro

Popular Standard Configurations

| ORBEL Part Number | Α | В | C | D | Thickness | Pitch | Slot | Lance | Length |
|-------------------|--------|--------|--------|--------|-----------|--------|--------|---------|--------|
| 32B05-BFA016000T | 0.100" | 0.300" | 0.070" | 0.190" | 0.005" | 0.182" | 0.047" | D-Lance | 16" |
| 32M05-BFA016000T | 0.100" | 0.300" | 0.070" | 0.190" | 0.003" | 0.182" | 0.047" | D-Lance | 16" |

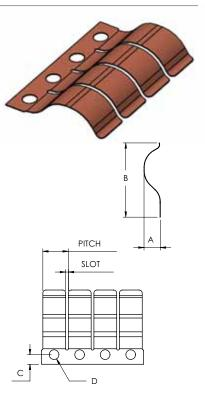


Large-Enclosure

Large-enclosure gaskets are designed to shield enclosure doors, shelters, shielded rooms, and architectural seams. These gaskets are ideal for compression or wiping applications, or when a high deflection range is required. Parts are available in 24 in. strips or 25 ft. coils.

Popular Standard Configurations

| ORBEL Part Number | Α | В | C | D | Thickness | Pitch | Slot | Length | # Fingers |
|-------------------|--------|--------|--------|--------|-----------|--------|--------|--------|-----------|
| 33B01-BFA300000N | 0.250" | 1.090" | 0.160" | 0.140" | 0.005" | 0.375" | 0.040" | 300" | Coil |
| 33M01-BFA300000N | 0.250" | 1.090" | 0.160" | 0.140" | 0.003" | 0.375" | 0.040" | 300" | Coil |
| 33B03-BFA300000N | 0.410" | 1.630" | 0.190" | 0.140" | 0.007" | 0.500" | 0.040" | 300" | Coil |
| 33M03-BFA300000N | 0.410" | 1.630" | 0.190" | 0.140" | 0.005" | 0.500" | 0.040" | 300" | Coil |





EMI Contact Strips

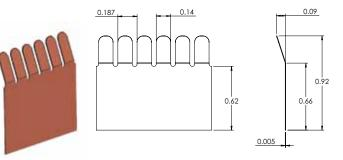
EMI contact strips are generally used for grounding and shielding for high-frequency EMI applications. These strips are available in a variety of sizes and thicknesses, with many strips featuring a spherical radius designed to limit resistance at the contact point.

ORBEL Part Number 36B18-BFA016000N 0.075 0.050 SPHERICAL RADIUS 0.53 0.47 0.22

ł

0.006 0.05

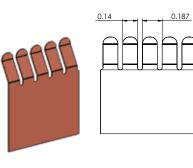
ORBEL Part Number 36B05-BFA016000N

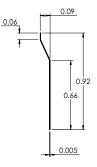


ORBEL Part Number 36B20-BFA016000N

0.093 0.062 -SPHERICAL RADIUS 0.060 0.780 0.650 0.31 0.006 90

ORBEL Part Number 36B06-BFA016000N

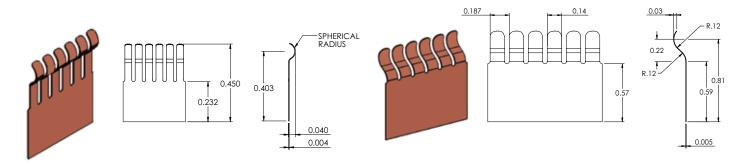




0.61

ORBEL Part Number 36B36-BFA016000N

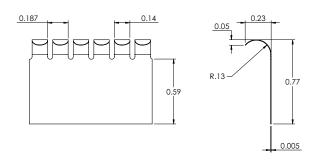
ORBEL Part Number 36B04-BFA016000N



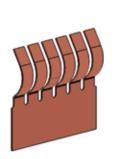
26 **ORBEL.COM** | 610-829-5000

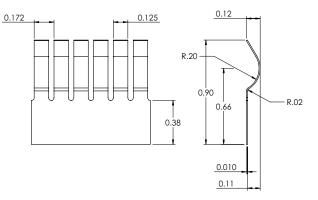
ORBEL Part Number 36B02-BFA016000N



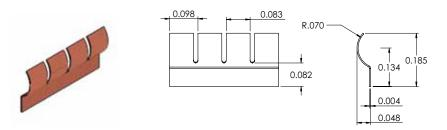


ORBEL Part Number 36B26-BFA016000N

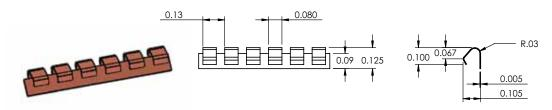




ORBEL Part Number 36B33-BFA016000N

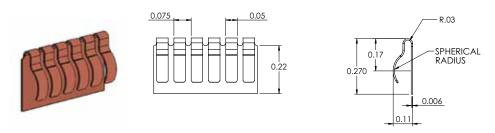


ORBEL Part Number 36B12-BFA016000N



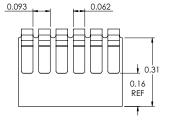
EMI Contact Strips

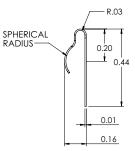
ORBEL Part Number 36B28-BFA016000N



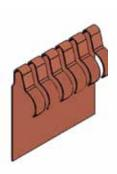
ORBEL Part Number 36B21-BFA016000N

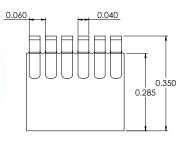


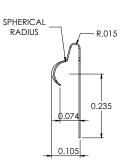




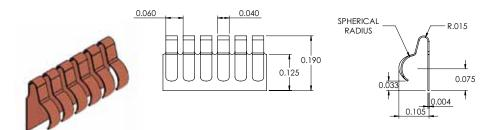
ORBEL Part Number 36B37-BFA016000N



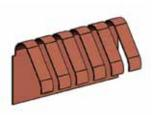


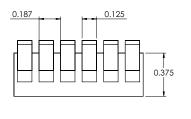


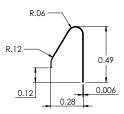
ORBEL Part Number 36B30-BFA016000N



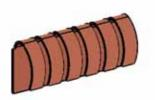
ORBEL Part Number 36B14-BFA016000N

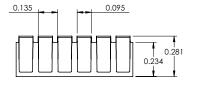


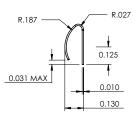




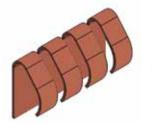
ORBEL Part Number 36B10-BFA016000N

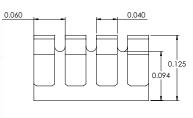


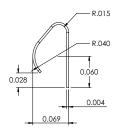




ORBEL Part Number 36B11-BFA016000N

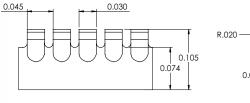


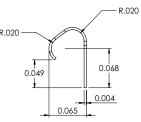




ORBEL Part Number 36B35-BFA016000N

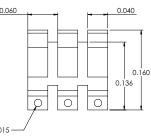


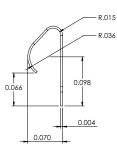




ORBEL Part Number 36B34-BFA016000N







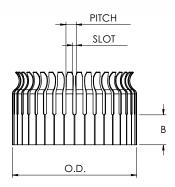
EMI Contact Rings (Female)

Popular Standard Configurations

Female contact rings are rolled so contact fingers are internal on the ring to accommodate cylindrical electrical contact for grounding or EMI shielding applications. Orbel offers standard off-the-shelf sizes as well as custom-rolled-diameter rings to meet specific applications.

| | | | | | 1 | | |
|-------------------|--------|--------|--------|--------|-----------|-------------------|-------------------|
| ORBEL Part Number | Pitch | Slot | В | 0.D. | # Fingers | Rec. Pin Diameter | Made from Strip # |
| 36B10-BFA001219F | 0.135" | 0.040" | 0.234" | 1.219" | 28 | 0.980" | 36B10 |
| 36B10-BFA001000F | 0.135" | 0.040" | 0.234" | 1.000" | 23 | 0.790" | 36B10 |
| 36B10-BFA000875F | 0.135" | 0.040" | 0.234" | 0.875" | 20 | 0.672" | 36B10 |
| 36B18-BFA000290F | 0.075" | 0.025" | 0.220" | 0.290" | 12 | 0.250" | 36B18 |
| 36B18-BFA000440F | 0.075" | 0.025" | 0.220" | 0.440" | 18 | 0.380" | 36B18 |
| 36B18-BFA000550F | 0.075" | 0.025" | 0.220" | 0.550" | 23 | 0.500" | 36B18 |
| 36B18-BFA000800F | 0.075" | 0.025" | 0.220" | 0.800" | 33 | 0.750" | 36B18 |
| 36B20-BFA001040F | 0.094" | 0.031" | 0.310" | 1.040" | 34 | 1.000" | 36B20 |
| 36B21-BFA001240F | 0.094" | 0.031" | 0.300" | 1.240" | 41 | 1.000" | 36B21 |
| 36B12-BFA001250F | 0.127" | 0.050" | 0.090" | 1.250" | 31 | 1.090" | 36B12 |
| 36B12-BFA000910F | 0.127" | 0.050" | 0.090" | 0.910" | 22 | 0.740" | 36B12 |
| 36B12-BFA000650F | 0.127" | 0.050" | 0.090" | 0.650" | 16 | 0.480" | 36B12 |
| 36B28-BFA001010F | 0.075" | 0.025" | 0.220" | 1.010" | 42 | 0.840" | 36B28 |
| 36B30-BFA001010F | 0.060" | 0.020" | 0.130" | 1.210" | 63 | 1.060" | 36B30 |





Custom configurations also available.

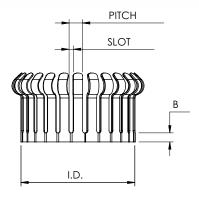
EMI Contact Rings (Male)

Male contact rings are rolled so contact fingers are external on the ring to accommodate cylindrical electrical contact for grounding or EMI shielding applications. Orbel offers standard off-the-shelf sizes as well as custom-rolled-diameter rings to meet specific applications.

Popular Standard Configurations

| ORBEL Part Number | Pitch | Slot | В | I.D. | # Fingers | Rec. Hole Size | Made from Strip # |
|-------------------|--------|--------|--------|--------|-----------|----------------|-------------------|
| 36B18-BFA000210M | 0.075" | 0.025" | 0.220" | 0.210" | 9 | 0.250" | 36B18 |
| 36B18-BFA000330M | 0.075" | 0.025" | 0.220" | 0.330" | 14 | 0.380" | 36B18 |
| 36B18-BFA000450M | 0.075" | 0.025" | 0.220" | 0.450" | 19 | 0.500" | 36B18 |
| 36B18-BFA000690M | 0.075" | 0.025" | 0.220" | 0.690" | 29 | 0.750" | 36B18 |
| 36B18-BFA000950M | 0.075" | 0.025" | 0.220" | 0.950" | 40 | 1.000" | 36B18 |
| 36B18-BFA001450M | 0.075" | 0.025" | 0.220" | 1.450" | 61 | 1.500" | 36B18 |
| 36B20-BFA000890M | 0.094" | 0.031" | 0.310" | 0.890" | 30 | 1.000" | 36B20 |
| 36B21-BFA001240M | 0.094" | 0.031" | 0.310" | 1.240" | 42 | 1.500" | 36B21 |







D-Sub Connector Shields

D-sub connector gaskets offer superior grounding and EMI shielding for virtually any connector application. The unique independent finger design maintains excellent surface contact for irregular surfaces or tolerance stack-up. Orbel offers standard and custom connector gaskets.

Popular Standard Configurations

| ORBEL Part Number | # Pins | Α | В | C | D | E | F | G | Pitch | Thickness |
|-------------------|--------|--------|--------|--------|--------|--------|--------|--------|--------|-----------|
| 37B01-BFA001412N | 9 | 1.412" | 0.984" | 0.784" | 0.220" | 0.440" | 0.690" | 0.160" | 0.178" | 0.004" |
| 37S01-SSA001412N | 9 | 1.412" | 0.984" | 0.784" | 0.220" | 0.440" | 0.690" | 0.160" | 0.178" | 0.004" |
| 37B02-BFA001412N | 9 | 1.412" | 0.984" | 0.784" | 0.180" | 0.360" | 0.690" | 0.160" | 0.178" | 0.004" |
| 37S02-SSA001412N | 9 | 1.412" | 0.984" | 0.784" | 0.180" | 0.360" | 0.690" | 0.160" | 0.178" | 0.004" |
| 37B03-BFA001740N | 15 | 1.740" | 1.312" | 1.112" | 0.180" | 0.360" | 0.690" | 0.160" | 0.175" | 0.004" |
| 37S03-SSA001740N | 15 | 1.740" | 1.312" | 1.112" | 0.180" | 0.360" | 0.690" | 0.160" | 0.175" | 0.004" |
| 37B04-BFA001740N | 15 | 1.740" | 1.312" | 1.112" | 0.220" | 0.360" | 0.690" | 0.160" | 0.175" | 0.004" |
| 37S04-SSA001740N | 15 | 1.740" | 1.312" | 1.112" | 0.220" | 0.360" | 0.690" | 0.160" | 0.175" | 0.004" |
| 37B05-BFA002280N | 25 | 2.280" | 1.852" | 1.652" | 0.180" | 0.360" | 0.360" | 0.160" | 0.174" | 0.004" |
| 37S05-SSA002280N | 25 | 2.280" | 1.852" | 1.652" | 0.180" | 0.360" | 0.360" | 0.160" | 0.174" | 0.004" |
| 37B06-BFA002280N | 25 | 2.280" | 1.852" | 1.652" | 0.220" | 0.440" | 0.690" | 0.160" | 0.174" | 0.004" |
| 37S06-SSA002280N | 25 | 2.280" | 1.852" | 1.652" | 0.220" | 0.440" | 0.690" | 0.160" | 0.174" | 0.004" |
| 37B07-BFA002928N | 37 | 2.928" | 2.500" | 2.290" | 0.220" | 0.440" | 0.690" | 0.160" | 0.184" | 0.004" |
| 37S07-SSA002928N | 37 | 2.928" | 2.500" | 2.290" | 0.220" | 0.440" | 0.690" | 0.160" | 0.184" | 0.004" |

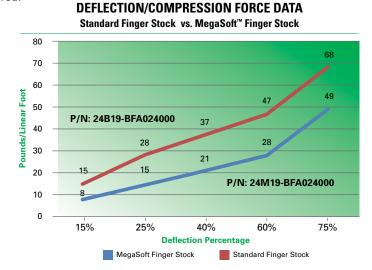
Custom configurations also available.

MEGASOFT[™] FINGER-STOCK PRODUCTS

Orbel's MegaSoft[™] finger-stock products are ideal for compression-force-sensitive applications where thinner, lighter cabinet construction is required.

MegaSoft fingers offer a 40% reduction in compression force versus typical finger-stock gaskets while increasing cycle life. Low compression forces allow designers the flexibility to utilize thinner materials and less costly latches and hinges for electronic enclosure construction without compromising shielding performance. MegaSoft fingers are available on all of Orbel's standard finger-stock configurations.

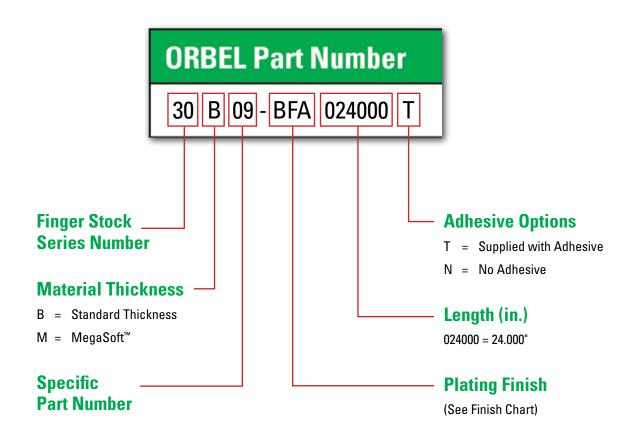
- Low compression forces
- Shielding effectiveness comparable to standard product
- Increases finger-stock cycle life
- Enables thinner, lighter cabinet construction
- Available on all standard and custom gaskets



All technical data presented herein is accurate to the best of our knowledge based on Orbel's most up-to-date testing information and material specs. This information is not presented as a warranty or guarantee and is not intended to be all-inclusive as to conditions of use.

HOW TO ORDER FINGER-STOCK GASKETS

The chart below is an easy-to-use reference on how Orbel finger-stock gasket part numbers are created and used to order standard and custom gaskets. Custom configurations that fall outside of our standard gasket styles are also available.



Sample Part Number: 30B09-BFA024000T

| PLATING FINISHES | | | | | | | | | |
|--|-------------|------------------------|-------------|--|--|--|--|--|--|
| Finish Type | Finish Code | Finish Type | Finish Code | | | | | | |
| SILVER | AGA | NICKEL, ELECTROLESS | NIP | | | | | | |
| GOLD .000050" MIN | AUA | TIN/LEAD 90/10, MATTE | РВА | | | | | | |
| GOLD .000050" MIN with NICKEL FLASH UNDERPLATE | AUK | TIN/LEAD 60/40, MATTE | PBB | | | | | | |
| BRIGHT FINISH, UNPLATED | BFA | TIN/LEAD 90/10, BRIGHT | PBC | | | | | | |
| BRIGHT FINISH, SOLDERABLE | BFS | TIN/LEAD 60/40, BRIGHT | PBD | | | | | | |
| CADMIUM + CLEAR CHROMATE | CDA | TIN, BRIGHT | SNA | | | | | | |
| CADMIUM + YELLOW CHROMATE | CDB | TIN, MATTE | SNB | | | | | | |
| NICKEL, BRIGHT | NIA | ZINC + CLEAR CHROMATE | ZNA | | | | | | |
| NICKEL, MATTE OR SULFAMATE NICKEL | NIB | ZINC + YELLOW CHROMATE | ZNB | | | | | | |

All plating thicknesses are .0001" min. except where noted.

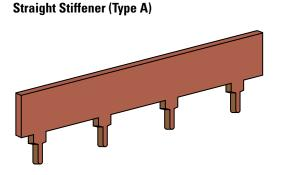
CIRCUIT BOARD STIFFENERS & BUS BARS



Orbel specializes in standard and custom circuit board stiffeners designed to strengthen and protect printed circuit boards from broken component lead wires, cracked solder joints, and traces during shock and vibration. They can also be used as power distribution bus bars to eliminate the need for heavy traces. Increasing and ensuring the ongoing rigidity of today's state-of-the-art circuit boards is extremely important in aerospace, defense, and other applications that require extreme operating environments.

Orbel's standard circuit board stiffeners are made from 0.040"-thick alloy 110 copper and bright tin plated for solderability. Offered in two standard configurations, straight (Type A) or right-angle (Type B), Orbel's unique modular design allows engineers to modify our standard product to create custom stiffener designs quickly and cost-effectively.

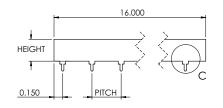
- Easily installs onto printed circuit boards
- Available in any length and various heights
- Variety of material and finish options
- Standard and custom circuit board stiffeners

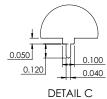


| night-Angle Stillenet (Type D/ |
|--------------------------------|
| |


Pight Angle Stiffener (Type P)

| ORBEL Part Number | Height | Туре | Width | Pitch | Length |
|--------------------|--------|------|--------|--------|--------|
| I-0250AB000-016000 | 0.250" | А | N/A | 0.500" | 16 |
| I-0375AB000-016000 | 0.375" | А | N/A | 0.500" | 16 |
| I-0500AB000-016000 | 0.500" | А | N/A | 0.500" | 16 |
| I-0500AC000-016000 | 0.500" | А | N/A | 1.000" | 16 |
| I-0750AB000-016000 | 0.750" | А | N/A | 0.500" | 16 |
| I-0178AB100-016000 | 0.178" | В | 0.100" | 0.500" | 16 |
| I-0303AB100-016000 | 0.303" | В | 0.100" | 0.500" | 16 |
| I-0428AB100-016000 | 0.428" | В | 0.100" | 0.500" | 16 |
| I-0628AC150-016000 | 0.628" | В | 0.150" | 1.000" | 16 |
| I-0678AB100-016000 | 0.678" | В | 0.100" | 0.500" | 16 |



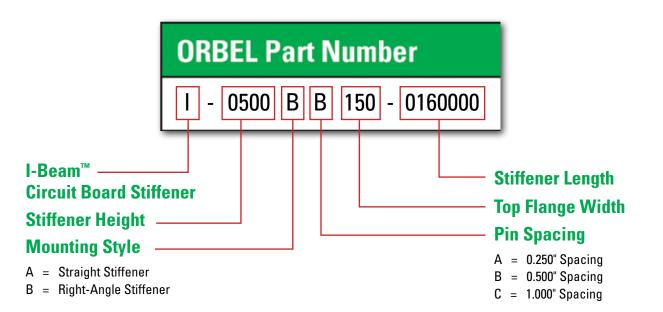






HOW TO ORDER CIRCUIT BOARD STIFFENERS

Sample Part Number: I-0500BB150-0160000



For additional materials, material thicknesses, and plating finishes, please consult Orbel.

BATTERY TABS & CONTACTS

The industry's leading producer of precision metal stampings, Orbel specializes in standard and custom battery tabs, battery contacts, and interconnect parts that support the ever-evolving product requirements of the battery industry.

Battery Tabs

Orbel offers standard and custom battery tabs in a variety of materials suitable for soldering or welding, and our photo-etching process allows the design of custom notches, holes, and dimples. Photo etching is also a cost-effective way to produce intricate custom-shaped tabs.

- Materials include nickel, tin-plated steel, and nickel-plated copper
- Material thicknesses ranging from 0.0007" to 0.032"
- Rectangular tabs available in unlimited widths and lengths
- Features include notches, holes, and welding dimples

Battery Contacts & Interconnect Parts

From single- and dual-style leaf springs to clip-on and board-mounted battery contacts, Orbel's state-of-the-art etching and universal forming minimizes customer expenses from prototyping through production. Orbel can support highvolume applications with dedicated tooling and high-speed presses designed to minimize piece costs.

- Materials include beryllium copper, steel, and more
- Material thicknesses ranging from 0.002" to 0.032"
- Expert engineering design assistance
- In-house tooling, forming, heat treating, and plating

35



METALIZED FABRIC GASKETS

Ideal for the control of electromagnetic performance, Orbel's comprehensive line of metalized fabric gaskets is manufactured from a resilient polyurethane foam core and wrapped with a durable high-performance nickel-plated copper-conductive fabric. Orbel offers over 100 standard fabric-over-foam gaskets in a wide variety of shapes and profiles. Custom modifications include cut-to-length, kiss-cutting, and miter-cutting for frame-style gaskets.

Custom Design & Manufacturing

Whether starting with one of our standard gasket designs or creating a brand-new design template, Orbel can serve as your start-to-finish engineering and production partner. Orbel has been producing the world's most effective metalized fabric gaskets for decades, experience that allows us to create precisely what will work best for your application. Orbel fabric-over-foam gaskets are ideal for shielding seams, doors, access panels, and a host of other end-uses.

Cost-effective, user-friendly, and easily compressed, metalized fabric gaskets from Orbel are highly flame-resistant and provide the ability to operate at higher frequencies. Couple that with the industry's shortest lead times, expert engineering, and unrivaled customer service, and your solution is clear—Orbel.

PERFORMANCE SPECS

Electrical Properties

- Shielding Effectiveness: >80dB attenuation 30MHz to 3GHz
- Surface Resistance: <0.05 ohms per square inch</p>
- Volume Resistivity: 0.005-0.017 ohms/cm

Mechanical Properties

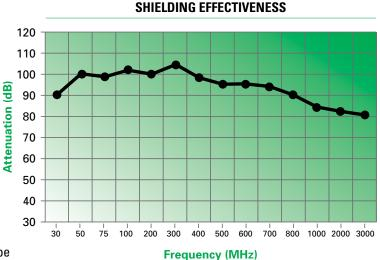
- Material Specifications
 - Fabric: Flame-retardant and abrasion-resistant electrically conductive nickel-plated copper nylon ripstop fabric
 - Foam Core: Flame-retardant resilient open-cell urethane foam
- Adhesive: 0.002"-thick nickel-filled conductive acrylic tape
- Standard Profiles: Rectangles, squares, D-shapes, bell shapes, C-fold, P-shapes, T-shapes, and knife shapes
- Deflection Operating Range: 30%-75% deflection
- Compression Force: 1-3 pounds per square inch at 50% deflection
- Temperature Range: -40°F to 158°F (-40°C to 70°C)
- Custom Shapes Available: Cut-to-length, die-cut gaskets, kiss-cut, mitered corners, and custom profiles

Environmental Properties

- Application Conditions: Good barrier against dust and air but not for use as a fluid seal
- Galvanic Compatibility: Compatible with many surfaces including aluminum, steel, and zinc
- Shelf Life: 2 years if stored in a temperature- and humidity-controlled environment



All technical data presented herein is accurate to the best of our knowledge based on Orbel's most up-to-date testing information and material specs. This information is not presented as a warranty or guarantee and is not intended to be all-inclusive as to conditions of use.




Hi-Flex[™] Rectangular

Popular Standard Configurations

| ORBEL Part Number | H | W |
|-------------------|-------|-------|
| 020R196-024000 | .020" | .196" |
| 020R275-024000 | .020" | .275" |
| 020R400-024000 | .020" | .400" |
| 040R125-024000 | .040" | .125" |
| 040R200-024000 | .040" | .200" |
| 040R275-024000 | .040" | .275" |
| 040R395-024000 | .040" | .395" |
| 040R510-024000 | .040" | .510" |
| 050R090-024000 | .050" | .090" |
| 050R225-024000 | .050" | .225" |
| 060R100-024000 | .060" | .100" |
| 060R125-024000 | .060" | .125" |
| 060R157-024000 | .060" | .157" |
| 060R200-024000 | .060" | .200" |
| 060R394-024000 | .060" | .394" |
| 060R500-024000 | .060" | .500" |
| 080R160-024000 | .080" | .160" |
| 080R200-024000 | .080" | .200" |
| 080R275-024000 | .080" | .275" |
| 080R400-024000 | .080" | .400" |
| 080R500-024000 | .080" | .500" |

| ORBEL Part Number | Н | W |
|-------------------|-------|-------|
| 090R250-024000 | .090" | .250" |
| 100R200-024000 | .100" | .200" |
| 100R375-024000 | .100" | .375" |
| 100R500-024000 | .100" | .500" |
| 125R187-024000 | .125" | .187" |
| 125R250-024000 | .125" | .250" |
| 125R375-024000 | .125" | .375" |
| 125R500-024000 | .125" | .500" |
| 130R190-024000 | .130" | .190" |
| 150R275-024000 | .150" | .275" |
| 150R375-024000 | .150" | .375" |
| 150R500-024000 | .150" | .500" |
| 160R200-024000 | .160" | .200" |
| 160R354-024000 | .160" | .354" |
| 160R600-024000 | .160" | .600" |
| 187R375-024000 | .187" | .375" |
| 187R500-024000 | .187" | .500" |
| 250R375-024000 | .250" | .375" |
| 250R500-024000 | .250" | .500" |
| 375R500-024000 | .375" | .500" |



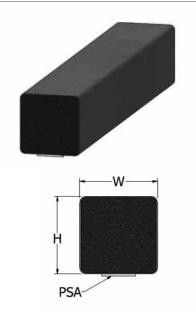
Custom configurations also available.

Hi-Flex[™] Square

Popular Standard Configurations

| ORBEL Part Number | Н | W |
|-------------------|-------|-------|
| 080S080-024000 | .080" | .080" |
| 093S093-024000 | .093" | .093" |
| 118S118-024000 | .118" | .118" |
| 157S157-024000 | .157" | .157" |
| 195S195-024000 | .195" | .195" |
| 236S236-024000 | .236" | .236" |
| 250S250-024000 | .250" | .250" |
| 375S375-024000 | .375" | .375" |
| 395S395-024000 | .395" | .395" |
| 500\$500-024000 | .500" | .500" |
| 670S670-024000 | .670" | .670" |

Custom configurations also available.



$\textbf{Hi-Flex}^{\texttt{M}} \textbf{D-Shaped}$

Popular Standard Configurations

| ORBEL Part Number | H | W |
|-------------------|-------|-------|
| 040D150-024000 | .040" | .150" |
| 040D200-024000 | .040" | .200" |
| 050D125-024000 | .050" | .140" |
| 050D187-024000 | .050" | .187" |
| 050D250-024000 | .050" | .250" |
| 060D150-024000 | .060" | .150" |
| 060D250-024000 | .060" | .250" |
| 070D135-024000 | .070" | .135" |
| 070D180-024000 | .070" | .180" |
| 080D080-024000 | .080" | .080" |
| 080D157-024000 | .080" | .157" |
| 080D394-024000 | .080" | .394" |
| 090D090-024000 | .090" | .090" |
| 090D150-024000 | .090" | .150" |
| 100D300-024000 | .100" | .300" |
| 110D180-024000 | .110" | .180" |
| 120D150-024000 | .120" | .150" |

Custom configurations also available.

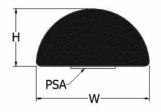
Hi-Flex[™] Bell-Shaped

Popular Standard Configurations

| ORBEL Part Number | Н | W |
|-------------------|-------|-------|
| 070B180-024000 | .070" | .180" |
| 070B564-024000 | .070" | .564" |
| 080B315-024000 | .080" | .315" |
| 080B450-024000 | .080" | .450" |
| 080B675-024000 | .080" | .675" |
| 100B300-024000 | .100" | .300" |
| 100B394-024000 | .100" | .394" |
| 120B400-024000 | .120" | .400" |
| 120B600-024000 | .120" | .600" |
| 130B256-024000 | .130" | .256" |
| 150B500-024000 | .150" | .500" |
| 200B500-024000 | .200" | .500" |

Custom configurations also available.







Hi-Flex[™] C-Fold

Popular Standard Configurations

| ORBEL Part Number | Н | W | Α | В |
|-------------------|-------|-------|-------|-------|
| 195C325-024000 | .195" | .325" | .120" | .040" |
| 225C250-024000 | .225" | .250" | .120" | .040" |
| 240C415-024000 | .240" | .415" | .100" | .040" |
| 250C280-024000 | .250" | .280" | .125" | .060" |
| 315C315-024000 | .315" | .315" | .080" | .080" |
| 385C420-024000 | .385" | .420" | .115" | .060" |
| 415C450-024000 | .415" | .450" | .135" | .065" |
| 465C420-024000 | .465" | .420" | .165" | .156" |
| 675C590-024000 | .675" | .590" | .500" | .051" |

Custom configurations also available.

Hi-Flex[™] P-Shaped

Popular Standard Configurations

| ORBEL Part Number | H | W | Α | В |
|-------------------|-------|-------|-------|-------|
| 040P200-024000 | .040" | .200" | .118" | .015" |
| 060P275-024000 | .060" | .275" | .118" | .015" |
| 080P250-024000 | .080" | .250" | .118" | .020" |
| 118P520-024000 | .118" | .520" | .242" | .020" |
| 145P520-024000 | .145" | .520" | .150" | .020" |
| 170P395-024000 | .170" | .395" | .150" | .079" |
| 200B395-024000 | .200" | .395" | .170" | .090" |
| 200P480-024000 | .200" | .480" | .170" | .090" |
| 375P887-024000 | .374" | .887" | .500" | .051" |

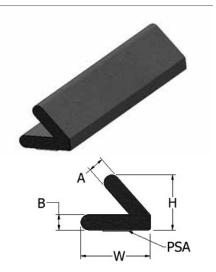
Custom configurations also available.

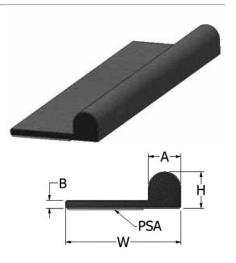
Hi-Flex[™] T-Shaped


Popular Standard Configurations

| ORBEL Part Number | Н | W | Α |
|-------------------|-------|-------|-------|
| 152T235-024000 | .152" | .235" | .050" |
| 165T270-024000 | .165" | .270" | .050" |
| 200T480-024000 | .190" | .300" | .060" |

Custom configurations also available.







Hi-Flex[™] Knife-Shaped

Popular Standard Configurations

| ORBEL Part Number | Н | W |
|-------------------|-------|-------|
| 070K340-024000 | .070" | .340" |
| 088K445-024000 | .088" | .445" |
| 106K315-024000 | .106" | .315" |
| 106K445-024000 | .106" | .445" |
| 110K450-024000 | .110" | .450" |
| 150K500-024000 | .150" | .500" |
| 190K600-024000 | .190" | .600" |
| 250K750-024000 | .250" | .750" |
| 312K707-024000 | .312" | .707" |
| 350K750-024000 | .350" | .750" |

Custom configurations also available.

D-Sub Gaskets

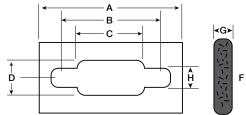
- Over 100 standard configurations
- Standard D-sub gaskets: 9-, 15-, 25-, 37-, and 50-pin
- Standard material thickness is 1mm and 2mm
- Optional PSA

Popular Standard Configurations

| ORBEL Part Number | Туре | Α | В | C | D | E | F | G | H |
|-------------------|--------|-------|-------|-------|-------|-------|-------|-------|-------|
| 140DS700-09 | 9-Pin | 1.40" | 0.98" | 0.78" | 0.44" | 0.22" | 0.70" | 0.10" | 0.15" |
| 175DS700-15 | 15-Pin | 1.75" | 1.31" | 1.11" | 0.44" | 0.22" | 0.70" | 0.10" | 0.15" |
| 228DS700-25 | 25-Pin | 2.28" | 1.85" | 1.65" | 0.44" | 0.22" | 0.70" | 0.10" | 0.15" |
| 293DS700-37 | 37-Pin | 2.93" | 2.50" | 2.29" | 0.44" | 0.22" | 0.70" | 0.10" | 0.15" |
| 284DS700-50 | 50-Pin | 2.84" | 2.41" | 2.20" | 0.44" | 0.22" | 0.70" | 0.10" | 0.15" |

Custom configurations also available.





I/O Backplane Gaskets


- Fully custom gaskets
- Any width, length, and thickness in any cutout configuration
- Optional PSA



ULTRAFLEX[™] CONDUCTIVE FOAM

Orbel's UltraFlex[™] conductive foam shielding material offers X, Y, and Z-axis conductivity and very low closure force, making it ideal for many shielding applications. This unique gasket construction consists of nickel-plated copper polyurethane foam protected between two layers of conductive polyester fabric, providing excellent conductivity and EMI shielding performance. Conductive foam is supplied with and without conductive pressure-sensitive adhesive on one side.

- Standard thicknesses are 0.039" (1mm), 0.079" (2mm), and 0.118" (3mm)
- Supplied in sheets, strips, or custom die-cut shapes
- Wide compression range
- Low compression force
- Excellent conductivity and shielding performance






Sheet Configurations

| ORBEL Part Number | Н | W | L |
|-------------------|--------|--------|--------|
| 04 0U1020 | 0.040" | 10.00" | 20.00" |
| 040U2020 | 0.040" | 20.00" | 20.00" |
| 080U1020 | 0.080" | 10.00" | 20.00" |
| 080U2020 | 0.080" | 20.00" | 20.00" |
| 120U1020 | 0.120" | 10.00" | 20.00" |
| 120U2020 | 0.120" | 20.00" | 20.00" |

For additional sizes, please contact Orbel's engineering team for assistance.



Strip Configurations

| ORBEL Part Number | Н | W |
|-------------------|--------|--------|
| 040U200-020000 | 0.040" | 0.200" |
| 040U350-020000 | 0.040" | 0.350" |
| 040U500-020000 | 0.040" | 0.500" |
| 080U250-020000 | 0.080" | 0.250" |
| 080U375-020000 | 0.080" | 0.375" |
| 080U500-020000 | 0.080" | 0.500" |
| 120U250-020000 | 0.120" | 0.250" |
| 120U500-020000 | 0.120″ | 0.500" |
| 120U750-020000 | 0.120" | 0.750" |

All technical data presented herein is accurate to the best of our knowledge based on Orbel's most up-to-date testing information and material specs. This information is not presented as a warranty or guarantee and is not intended to be all-inclusive as to conditions of use.

ULTRAFLEX[™] CONDUCTIVE FOAM

Mechanical Properties

- Material Specification: Flame-retardant nickel-plated copper polyurethane foam protected between two layers of conductive polyester fabric
- Adhesive: 0.002"-thick nickel-filled conductive acrylic tape
- Configurations: Sheets, strips, or custom die-cuts
- Deflection Range: 30%-75% deflection
- Compression Force: 2.1 pounds per square inch at 30% deflection
- Temperature Range: -40°F to 158°F (-40°C to 70°C)
- Flammability: UL94HB

Electrical Properties

- Surface Resistivity: <0.02 ohms per square inch
- Z Resistivity: <0.01 ohms</p>
- Shielding Effectiveness: >60dB attenuation 30MHz to 3GHz

Environmental Properties

 Shelf Life: 2 years if stored in a temperatureand humidity-controlled environment

HOW TO ORDER METALIZED FABRIC GASKETS

Sample Part Number: 125R250-024000N

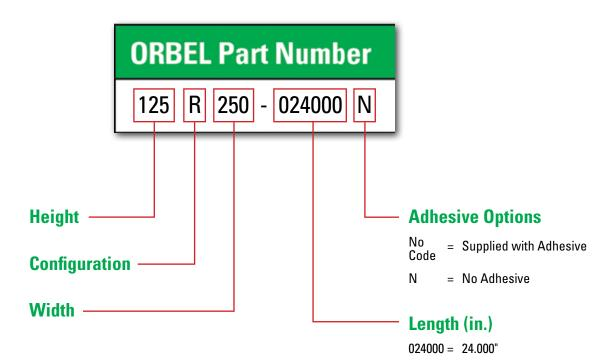


PHOTO-ETCHED PRECISION METAL PARTS

Orbel is the world's leading designer and manufacturer of thin-gauge photo-etched precision metal solutions. The result of today's most advanced photo-etching technology, Orbel's photo-etching techniques allow us to produce the most intricate of component designs while maintaining extremely tight tolerances.



Start-To-Finish Custom Etching

Photo etching (also referred to as photo chemical milling, metal etching, chemical machining, or photo fabrication) is a fast, cost-effective way to produce a wide variety of precision metal parts. A start-to-finish custom photo-etching specialist, Orbel can help you design, prototype, and produce a finished metal part that meets the exact demands of your industry and application.

- One-side, two-side, and step-photo chemical etching processes
- Wide variety of materials
- Etching metal thicknesses ranging from 0.0007" to 0.032"
- Quick, cost-effective design modifications
- No need for hard tooling
- Burr- and stress-free high-quality precision parts
- In-house photo tooling allows extremely quick turnaround times

Photo Etching Industries & Applications

Orbel's chemically etched products are used by many of the world's largest OEMs in a variety of industries including defense, aerospace, medical, automotive, energy storage, solar, telecommunications, instrumentation, wireless, and microwave. Applications include:

- EMI/RFI Shielding
- Board Level Shielding (BLS)
- Actuator Springs
- Antennas
- Brackets, Washers
- Contacts
- Diaphragms
- Electrical Connectors

- Battery Tabs/Tags/Contacts
- Circuit Board Stiffeners
- Encoder Disks
- Filters, Screens, Sieves
- Flat Springs, Lead Frames
- Heat Sinks
- Shims, Spacers

PRECISION METAL STAMPINGS

The industry's leading custom stamping expert, Orbel utilizes state-of-the-art manufacturing techniques to produce precision-engineered metal stampings. Areas of precision metal stamping expertise include photo etching, blanking, secondary forming, and progressive die tooling.

- EMI/RFI Shielding Gaskets
- Battery Tabs/Tags/Contacts
- Custom Grounding Springs
- Electrical Contacts
- Connectors

- Circuit Board Stiffeners/Bus Bars
- Switches
- Metal Components
- Metal Gaskets
- Precision Metal Parts



Optimized Design & Fabrication

Orbel specializes in designing and fabricating small intricate parts from thin strip materials ranging from 0.002" to 0.075" thick. Orbel's expert engineers can help optimize your design for manufacturability and assist in reducing overall cost. If you need full custom design and production service, Orbel can also ensure that your very specific needs are met.

From Five To Five Million

At Orbel, we handle every aspect of metal stamping, from design, prototyping, and short runs to medium- and high-volume stamping. Whether you require five prototypes or need five million finished pieces, Orbel has your precision metal stamping solution.

- Dedicated prototype center
- Wide variety of materials including beryllium copper, stainless steel, brass, phosphorus bronze, copper alloys, nickel, tin-plated steel, and nickel-plated copper
- Forming, plating, and assembly capabilities
- Photo etching and secondary fabrication
- Computerized forming centers
- High-speed Bruderer presses for high-volume stamping
- Vacuum and fixture heat-treating
- Onsite plating facility (rack, barrel, and reel-to-reel)
- Tool and die manufacturing capabilities
- In-house tape-and-reel capabilities
- Medium- to high-volume production
- AS 9100C/ISO 9001 certification



QUALITY COMMITMENT

An unwavering commitment to quality. It's what separates Orbel from our competitors. It's what guarantees the satisfaction of our customers. It's what makes us who we are.

From initial consultation to design engineering to production and delivery, quality is a key component of every aspect of the Orbel process. The same high standards we hold for each of our finished products are the same standards we set for each of our employees—count on Orbel to exceed your every expectation.

Comprehensive Quality Control

Since 1961, Orbel has worked closely with our customers to establish a comprehensive quality control program. Customer feedback, strict guideline adherence, and meticulous production documentation are all critical to the ongoing success of this program. Internal product testing for all established quality parameters along with a proven sample retention program ensure that the highest quality standards are upheld.

Orbel conforms to the industry's highest quality standards and has earned today's most valuable quality certifications:

- AS 9100C/ISO 9001 Certification
- Conflict Metals Declaration
- RoHS Certification
- Orbel Quality Assurance Provisions
- REACH Declaration
- ITAR-Registered



Every Solution the Result of Precision Production

Since 1961, Orbel has continually invested in the world's newest technologies as we ensured that our products remained at the forefront of the industry. Today, our 57,000 sq. ft. state-of-the-art manufacturing facility allows us to provide customers across the globe with a comprehensive range of engineered components. Every part that leaves the Orbel facility is the result of precision production.

With all operations onsite, Orbel can carefully control every aspect of the manufacturing process, guaranteeing the highest quality from start to finish. We offer the fastest turnaround times in the industry, and our comprehensive design resources ensure that every Orbel component meets the exact specifications of our customers. Whether you need five prototypes or five million finished pieces, Orbel has your solution.





Quality. Consistency. Precision. Since 1961, these have been the hallmarks of every component designed and produced by Orbel. Today, Orbel offers true start-to-finish custom engineered solutions—whatever your application requires, Orbel can deliver a finished product that will meet your demands.



2 Danforth Drive, Easton, PA 18045 **ORBEL.COM** | 610-829-5000 | FAX: 610-829-5050