# THINK ON.

NCP51561 Isolated Gate Driver

5 kV RMS Isolated
Dual Channel Gate Driver
with 4.5A source/9A sink



## NCP51561 - 5 kV Isolated High Speed Dual MOS/SiC Gate Drivers

#### **Value Proposition**

The NCP51561 is an isolated dual-channel gate driver with up to 4.5-A/9-A source and sink peak current. It is designed for fast switching to drive power MOSFETs power switches. The device offers short and matched propagation delays. Internal functional isolation between the two secondary-side drivers allows a working voltage of up to about 1,200 VDC. The NCP5156x offers other important protection functions such as independent under-voltage lockout for each drivers and disable function.

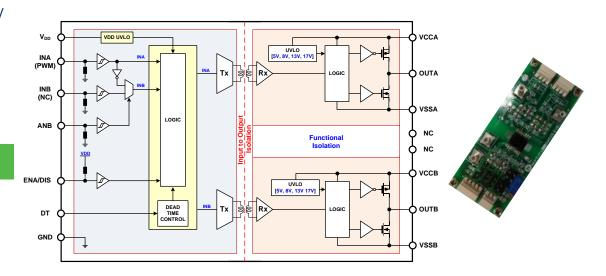
#### **Unique Features**

- Input side isolated from output drivers by 5-kVRMS isolation barrier
- 36 ns Prop Delay & 8 ns Delay Match
- Higher than 150 V/ns dV/dt Immunity
- 4.5A Typical Source Current Capability
- 9A Typical Sink Capability

#### **Benefits**

- Highly reliable operation and safety
- Efficient switching, low losses
- High Robustness
- Driver to accommodate differential MOS load

## **Typical Application Diagram**



#### **Other features**

- User Programmable Input Logic
  - Single or Dual-input modes via ANB
  - DISABLE or ENABLE mode
- User Programmable Dead-Time Control
- Different UVLO options: 8-V & 17-V (5 & 13 V On demand)

#### **Market & Applications**

- Isolated Converters in Offline AC-DC Power Supplies
- Motor Drive and DC-AC Inverters
- HEV and EV On-Board chargers
- Server, Telecom, and Industrial Infrastructures
- UPS & Solar Inverters (SJ or SiC Mosfets)

#### Ordering information and packaging

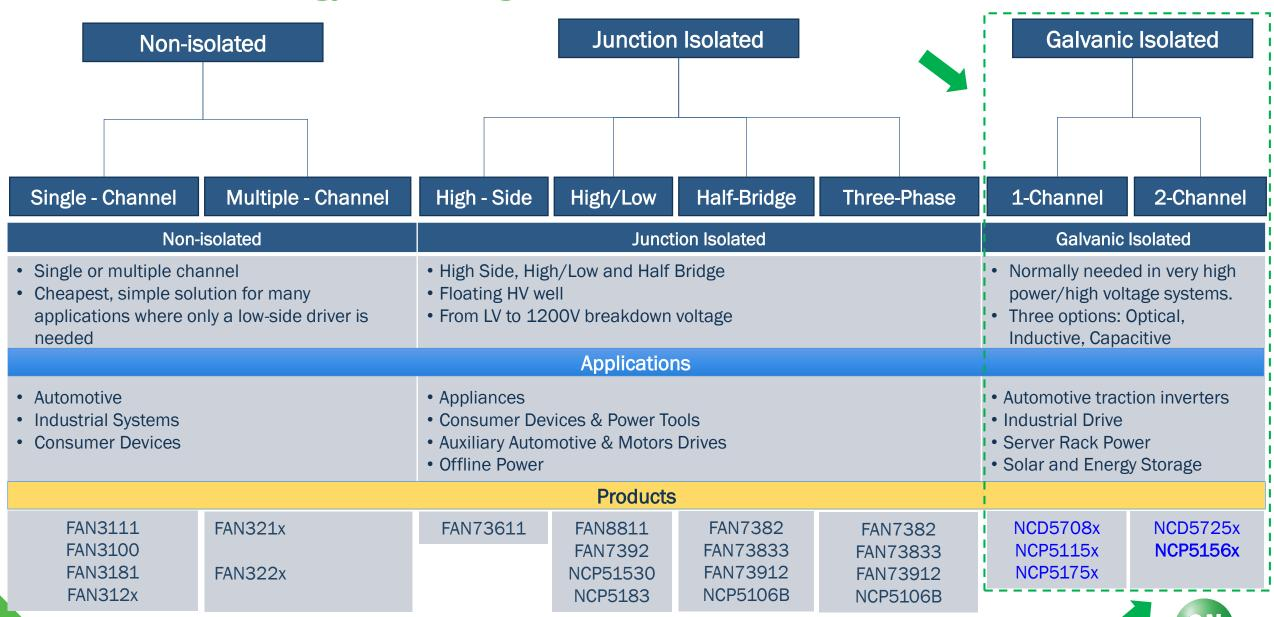


Part Number	Operating Temp	Package
NCP51561xyDWR2G	(-40; 125) [°C]	SOIC-16 WB



y: Enable/Disable

## Gate Driver technology selection guide & NCP51561



## **Isolated Drivers Selection Guide**

OPN										Target Applications									
		Features									Automotive				Industrial 4.0				
	No. of channels	Isolation	Primary use	Differenti al Input	Split output	DESAT w/ FLT	Miller Clamp	Neg Charge Pump	Gate Clamp	I2C	Traction	PTC	ОВС	HV DC-DC	UPS	Solar	Motor Control	Telecom	Server
NCP51561A/BxDW	2	5 kV	MOS	✓													✓	<b>√</b>	✓
NCP51561C/DxDW	2	5 kV	SiC	✓											$\checkmark$	✓	$\checkmark$		
NCP51560BxDW	2	5 kV	MOS	✓													$\checkmark$	✓	✓
NCP51563A/BxDW	2	5 kV	MOS	✓											✓	✓	✓		
NCV51561A/BxDW	2	5 kV	MOS	✓									✓	✓					
NCV51561C/DxDW	2	5 kV	SiC	✓							✓	$\checkmark$	✓	✓					
NCV51563A/BxDW	2	5 kV	MOS	✓									✓	✓					
NCV51563C/DxDW	2	5 kV	SiC	✓							✓	$\checkmark$	$\checkmark$	✓					
NCP51566BxDW	2	5 kV	MOS	✓									✓	✓		✓		✓	✓
NCP51567CxDW	2	5 kV	SiC	✓											✓	✓	✓		✓
NCP51752xDW	1	5 kV	SiC	$\checkmark$	✓			✓							$\checkmark$	✓	$\checkmark$	✓	$\checkmark$
NCV51752xDW	1	5 kV	SiC	✓	✓			$\checkmark$			✓		$\checkmark$	✓					
NCP51157xDW	1	5 kV	MOS	$\checkmark$	Y/N										$\checkmark$	✓	$\checkmark$	✓	$\checkmark$
NCV51157xDW	1	5 kV	MOS	$\checkmark$	Y/N						✓	$\checkmark$	$\checkmark$						
NCP51152xD	1	3.7 kV	MOS	$\checkmark$	Y/N										$\checkmark$	✓	$\checkmark$	✓	$\checkmark$
NCV51152xD	1	3.7 kV	MOS	$\checkmark$	Y/N						✓	$\checkmark$	$\checkmark$						
NCV51567CxDW	2	5 kV	SiC	✓	✓						✓	$\checkmark$	$\checkmark$	✓					
NCP51861xDW	2	5 kV	GaN	$\checkmark$														✓	$\checkmark$
NCP51866xDW	2	5 kV	GaN	$\checkmark$	✓				✓									✓	$\checkmark$
NCP51755xDW	1	5 kV	SiC	✓	✓	✓	✓	✓		✓					$\checkmark$	✓	$\checkmark$		
NCV51755xDW	1	5 kV	SiC	✓	✓	✓	✓	✓		✓	✓		✓	✓					
NCV51568BxMN	2	2 kV	MOS	✓														✓	✓




# NCP51561 & Gate Driver Ecosystem for rapid Testing/Prototyping

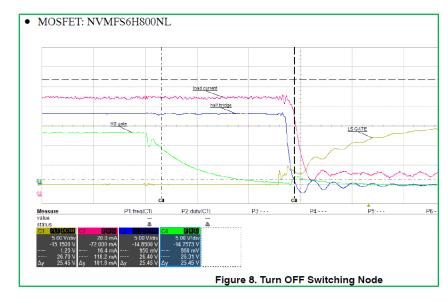
- The SECO-NCP51561BADWR2G-GEVB is an evaluation board for the NCP51561 5kV RMS isolated dual channel gate driver.
- The board includes all the necessary driver circuit and it can be used directly on an application or plugged into the <u>SECO-GDBB-GEVB</u> gate driver ecosystem board for a quick-start evaluation the gate driver.











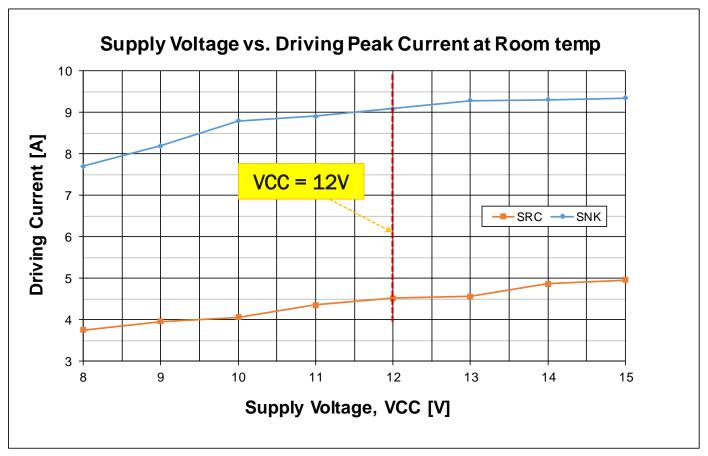
<u>Detailed System Guide Here</u>



## NCP51561 - Gate Drive OUTPUT Source/Sink Currents

## Very High Source and Sink Current Capability

- Real life test results indicate a peak source around 4.52 A and 9.09 A respectively at VCC=12V @room temperature
- Output peak source and sink target specification for the same conditions are typically 4 A and 8 A respectively







# NCP51561 - Outstanding Common Mode Transient Immunity (CMTI)

