#### SOFTWARE RELEASE NOTICE

1/34

1. SRN Number: PA-SRN-213						
2. Project Title: TSPA & Technical In	egration Code	Project No. 20-01402-762				
3. SRN Title: TPA Version 3.3						
4. Originator/Requestor: Bruce Mabrit	0	Date: 11/29/99				
5. Summary of Actions						
□ Release of new software						
Release of modified software	Release of modified software:					
Enhancements made						
Corrections made						
□ Change of access software						
Software Retirement	N 1/28/2003					
6.	Persons Authorized Access					
Name	Read Only/Read-Write	Addition/Change/Delete				
Sitakanta Mohanty Ron Janetzke Tim McCartin (NRC) M. Rose Byrne (NRC)	RW RW RW RW					
7. Element Manager Approval:	edan Wittmen	Date: 11/29/99				
8. Remarks: An 8mm tape containing FORTI data CDs containing binary executa	C RAN source code for the TP. ble files for the PC/Window	A Version 3.3 code, and 3 s platform were sent to NRC.				

CNWRA Form TOP-6 (05/98)

#### SOFTWARE SUMMARY FORM

2/34

01. Summary Date: 11/24/99	02. Summary prepared by ( Sitakanta Mohanty (2		03. Summary Action: Modified		
04. Software Date: 11/24/99	05. Short Title: TPA Versio	on 3.3			
06. Software Title: TPA - Systen	uter Code, Version 3.3	07. Internal Software ID: None			
<ul> <li>08. Software Type:</li> <li>□ Automated Data System</li> <li>■ Computer Program</li> <li>□ Subroutine/Module</li> </ul>	<ul> <li>09. Processing Mode:</li> <li>Interactive</li> <li>Batch</li> <li>Combination</li> </ul>	<ul> <li>10. Application Area:</li> <li>a. General: <ul> <li>Scientific/Engineering</li> <li>Total System PA</li> <li>Subsystem PA</li> <li>Other</li> </ul> </li> <li>b. Specific:</li> </ul>			
<ol> <li>Submitting Organization and CNWRA/SwRI 6220 Culebra Road San Antonio, TX 78228</li> </ol>	1 Address:	12. Technical Contact(s) and Phone: Sitakanta Mohanty (210) 522-5185			
13. Software Application: The SZFT, DCAGW, FAULTO, SI	TPA Code consists of the foll EISMO, VOLCANO, ASHPL	lowing modules: UZFLOW, NF JUMO, ASHRMVO, DCAGS, I	ENV, EBSREL, UZFT, LHS, EXEC.		
14. Computer Platform: SUN Workstation PC	15. Computer Operating System: UNIX Windows NT	16. Programming Language(s): FORTRAN	17. Number of Source Program Statements: Approx. 42,000 lines w/o stand alone codes		
18. Computer Memory Requirements: 72 Mb	19. Tape Drives: None	20. Disk Units: N/A	21. Graphics: N/A		
22. Other Operational Requirements: Uses system environment variables: TPA_TEST and TPA_DATA.					
23. Software Availability: ■ Available □ Limited	□ In-House ONLY	24. Documentation Availabilit			
25. Software Developer: Date: 11/21/99					

CNWRA Form TOP-4-1 (05/98)



## CENTER FOR NUCLEAR WASTE REGULATORY ANALYSES QUALITY ASSURANCE SURVEILLANCE REPORT

PROJECT NO.: 20.01402.159

REPORT NO.: 2000-13

PAGE 1 OF

2

SURVEILLANCE SCOPE: Review of CNWRA Developed Scientific and Engineering Software to determine whether the documentation present in the CNWRA Software Working Records Folders is adequate.

REFERENCE DOCUMENTS: Technical Operating Procedure-018, Development and Control of Scientific and Engineering (S&E) Software; QAP-004, Surveillance Control; Nonconformance Report 2000-03.

STARTING DATE: 3/7/2000

ENDING DATE: 6/9/2000

QA REPRESENTATIVE: B. Mabrito

PERSONS CONDUCTING TEST/EXAM/ACTIVITY: Various CNWRA staff working on Developed S&E software.

SATISFACTORY FINDINGS: During the course of this surveillance, CNWRA Developed S&E software and documentation was checked and contact made with CNWRA staff who worked with the software. In each case, the particular S&E software folder was reviewed for completeness and where no Design Verification Report (DVR) was located, the objective evidence in the folder was compared to the DVR form questions and discussions were held with cognizant CNWRA staff. The list of Developed S&E software reviewed is included in Attachment A.

In each case, key elements of the DVR were compared against that which was included in each software folder in the QA working records. Also, the previous version of the software code documentation was checked to ensure that the earlier DVR had been properly completed. The later version of the software documentation showed the specific changes made through the Software Change Reports. Based on this review, it is clear that although in a few cases no DVR was accomplished, product quality did not suffer. The minor enhancements and "bug" fixes made to TPA Version 3.2.3 and 3DStress Version 1.3.1 and 1.3.2 software were clearly identified and controlled so that the CNWRA product being delivered met the client's requirements.

UNSATISFACTORY FINDINGS: None.

NONCONFORMANCE REPORT NO .: None.

ATTACHMENTS: Attachment A.

**RECOMMENDATIONS/ACTIONS:** N/A.

APPROVED:	Dunellalul	5
CE	ITER DIRECTOR OF QUALITY ASSURA	NCE

6/12/2000

DISTRIBUTION: ORIGINAL - CENTER QA DIRECTOR QA Records ORIGINATOR PRINCIPAL INVESTIGATORS OF EACH CODE ELEMENT MANAGERS B. Sagar, H. Garcia

DATE:

CNWRA FORM QAP-8 (4/93)

#### ATTACHMENT A

#### Page 2 of 2

NOTES

#### NAME OF S&E SOFTWARE

#### **DESIGN VERIFICATION REPORT**

TPA Version 3.2 TPA Version 3.2 (PP) Beta TPA Version 3.2.3 <b>TPA Version 3.3</b>	Present Present Not Present Present	Dated 7/17/98 Dated 11/25/98 Dated 11/24/99	Software Release Notice Dated 7/14/99
TECTRAN Version 1.0	Software Code I	Not Finished	Software Requirements Description only.
SUFLAT Version 1.0	Not Present		Element Manager (EM) determined that this software has not been used for regulatory reviews and will not be used for such work. EM requested the folder be archived in QA Records to reflect previous efforts on code.
PVHA Version 1.0	Present	Dated 2/15/2000	
MULTIFLO Version 1.2 MULTIFLO Version 2.0	Present Software Code I	Dated 3/2/2000 Not Finished	Software Requirements Description only.
HAZINFO Version 1.0	Software Code	Not Finished	Software Requirements Description only.
GEOINVRT Version 1.0	Software Code	Not Finished	Software Requirements Description only.
FAULTING Version 1.0	Not Present		Software Release Notice Dated 1/21/98 Module put under TPA Code and controlled in that manner.
EBSPAC Version 1.0 EBSPAC Version 1.1	Present Present	Dated 5/15/97 Dated 6/17/97	
BREATH Version 1.1 BREATH Version 1.2	Not Present Present	Dated 9/17/97	Software Release Notice Dated 9/21/95
ASHPLUME Version 1.0	Present	Dated 6/23/97	
3DStress Version 1.3.2	Not Present		Software Release Notice Dated 9/16/99
3DStress Version 1.3 3DStress Version 1.3.1	Present Not Present	Dated 8/7/98	Software Release Notice Dated 7/15/99
3DStress Version 1.2	Present	Dated 5/8/97	

Dated 3/31/2000

Present

CNWRA FORM QAP-8 (4/93)

**TPA Version 4.0** 

# CENTER FOR NUCLEAR WASTE REGULATORY ANALYSES

## **DESIGN VERIFICATION REPORT FOR CNWRA SOFTWARE: TPA Version 3.3**

1 of 4 pages

November 24, 1999

Total-System Performance Assessment (Scientific and Engineering Software) Version 3.3

. .

NOTE: This version of the TPA Software contains changes from the previous version released. Software Change Reports (SCRs) have been utilized as the change documentation method and they are being retained in the TPA Version 3.3 folder.

1. This Design Verification Report is prepared by: Bruce Mabrito in conjunction with the Software Development Team, including S. Mohanty and R. Janetzke.

Full Title of CNWRA scientific and engineering software: Total-System Performance Assessment (TPA) Version 3.3.

**Demonstration work station:** SPARC20 in conjunction with the SCRATCHY1 server. **Operating System:** SunOS 5.5.1

2. Software Requirements Description and any changes thereto approved by Element Manager? <u>YES</u> NO N/A

Note: The SRD is for the TPA code in general, not for this specific version.

3. Software Development Plan (SDP) and any changes have been approved by the Element Manager? YES NO N/A

Note: The Software Change Requests were used to document and control the changes for this Version 3.3 of the TPA code. There are 15 Software Change Reports were utilized for TPA Version 3.3.

4. Design and Development Module-level testing is documented in either scientific notebooks or in Software Change Reports? YES NO N/A

Note: Testing is documented in Software Change Reports Numbers 272 to 278, and 280 to 287.

5. Is the CNWRA scientific and engineering software developed in accordance with the conventions described in the SDP?

Note: The conventions described in the SDP dated 5/29/98 for TPA V. 3.2 were followed.

5/20

#### 6. Is the CNWRA software documented internally? N/A NO YES

Does the primary program header contain the following information:

A. Program title, Developed for (Customer), Office/Division/Date/Customer Contact/Telephone number, Software Developer, Telephone number, titles of Associated Documentation/Designator, and the **Disclaimer Notice?** N/A NO

YES

B. Source code module header information provides Program Name, Client Name, Contract **Reference**, Revision number? N/A NO YES

Note: An NRC Contract number is present and accurate for previous years. The new NRC Contract number will appear on TPA Version 4.0.

Software designed so that individual runs are uniquely identified by Date, Time, Name of software 7. N/A NO and version? YES

The physical labeling on the software or the referenced list has Program Name/Title, 8. Module/Name/Title, Module Revision, File Type (i.e. ASCII, OBJ, EXE), Recording Date and Operating System of the Supporting Hardware? N/A

NO YES

Users' Manual 9.

> Is there a Users' Manual for the software? YES NO

N/A

If no, explain: Per NRC instructions/schedule and the CNWRA HLW Operations Plans, the TPA Version 4.0 Users' Manual will be delivered to the NRC later. See the High-Level Waste Ops Plan for FY2000.

Are there basic instructions for the use of the software? N/A NO **C**YES

The TPA Version 3.2 Users' Manual is applicable to this TPA Version 3.3.. Note:

£					6/24
					3 of 4 pages
10.	Acceptance Test	ing		not requirements in th	SRD Ste IMHOD
fulfille	Does the accept	tance testing demo	nstrate whether or 1	not requirements in the	e SDP have been
	Y	ΈS	NO	N/A	
	Note: CNWRA	Software Change Re	eports were extensively	v used in generation of TP	PA Version 3.3.
		testing been conduct 'ES	ted for each intended NO	computer platform and N/A	operating system?
					at) M Muller (SwRI
Div. 15		ca (SwRI Div. 15).	version 5.5 was condu	cted by R. Rice (consultan	
	_	n tests been perform	ned on the target plat NO	form? N/A	
	Note: Installati	on testing was perfor	med on the SCRATCH	1 Y I WORK Station.	
11.	<b>Configuration</b>	Control			
11.	-		unlated and signed?		
		Summary Form con	NO	N/A	
	If no, explain:				
12.		chnical description <b>p</b>	repared, documentin	g the essential mathemat	tical and numerical
basis?		YES	NO	N/A	
	If no, explain: T	The 15 Software Chan	ige Reports describe th	e technical details of TPA	A Version 3.3.
13.			the executable code a	available in the case of c N/A	commercial codes)?
		YES	NO	11/22	

**د** 

#### 14. Have all the script/make files and executable files been submitted to the Software Custodian? VES NO N/A

Note about dates: On the evening of 11/24/99, the Software Custodian (B. Mabrito) performed the actions needed to complete the Design Verification Report with R. Janetzke in Bldg. 189 on the SwRI grounds. The Software Summary Form was dated 11/24/99 and the TPA Version 3.3 tape and CDs were dated 11/24/99. The Element Manager will review the Software Release Notice on 11/29/99 prior to the deliverable being sent out to the NRC. The dates on the documents will essentially agree.

11/24/99

Ron Janetzke Date CNWRA TPA Software Developer

11/24/99

Bruce Mabrito Date CNWRA Software Custodian

Attachments/

Original to: Software Folder cc: CNWRA Software Developer Cognizant EM Date: 11/23/99 Sender: "rfolck" <rfolck@gateway.net> "Bruce Mabrito" <bmabrito@swri.edu> To: <rjanetzke@swri.edu> cc: Bruce Mabrito bcc: Priority: Normal Subject: TPA, Version 3.3 Bruce,

I spent some time with Ron Janetzke concerning the release for TPA, Version 3.3. The version incorporates SCRs 272-278, 280-287. Testing is primarily "back-to-back" (comparison to a baseline) testing and includes functional testing when necessary, i.e., functionality change. Some weak spots need to be assessed/verified when you do the Code Custodian Design Verification Report:

1.. Some testing had yet to be completed. Verify that testing is complete and that there are test results to support each SCR. This includes locating test results for SCR 272 that was completed some time ago and documented in a Scientific Notebook.

2.. Some tests did fail (termed unexpected results) under SCRs 273 and 275. Re-testing was conducted but it was difficult to relate the re-test results to the original test failures. Ron is going to ensure that this traceability is clear.

3.. Some unexpected results can be explained. Ron is going to ensure that the rationale is clearly documented. Ron and I also discussed how to manage the dates on documents, CDs, etc. Everything does not have to be dated the same day but their is a linear

sequence to the dates. For example: a.. The Software Release Form (signed by the EM), labels on the CDs, labels on tapes, and release letter to the NRC need to have the same date, the

release date. b.. The date on the Design Verification Report completed by the Software Custodian must be <= the date on the Software Release Notice.

c.. The date on the Software Summary Form completed by the developer should be <= the date of the Design Verification Report.

d.. The completion date for SCRs should be <= the date on the Software Summary Form.

Give me a call if you have any questions.

FileItem.txt

Randy 

Randolph W. Folck Process Innovation, Inc. 6434 Club Oaks San Antonio, Texas 78249 (210) 558-4236 rfolck@gateway.net

REC822 TXT

Exclise Design Verifications Verifications discussions

from R. Folck, CNWRA

Consultant of Softame and

OA MATTERS. DE-

Listing for Ron Janetzke

С

С

С

С

С

С

С

С

С

С С

С

С

С

С

С

С

С

С

С

С

С

С

С

С

C

С С С С

С С

С

С

 $\mathbf{C}$ 

 $\mathbf{c}$ 

С

С

С

С

Wed Nov 24 19:56:03 1999

Page

1

Objective Evidence TPA - Total-System Performance Assessment Code c Program Name: exec.f c File Name: c File Date: 11/24/99 c Release Version: 3.3 c Client Name: USNRC U. S. Nuclear Regulatory Commission NRC Office of Nuclear Material Safety and Safeguards Division of Waste Management c Contract Number: NRC 02-93-005 Tim McCartin (301) 415-6681 c NRC Contact Sitakanta Mohanty (210) 522-5185 CNWRA Contact: Center for Nuclear Waste Regulatory Analyses San Antonio, Texas 78238-5166 smohanty@swri.edu Revisions: includes SPCRs 101 through 205 3.1.1includes SPCRs 206 through 224 3.1.2 includes SPCRs 225 through 227 3.1.3 includes SPCRs 228 through 231 3.1.4 includes SPCRs 232 through 252 3.2PCbeta port of 3.2 to PC running NT4 3.2 3.2.1 3.2PVMbeta mod of 3.2.1 to enable PVM 3.2.2 includes SCRs 260 through 271 3.2.3 includes SCRs 272 through 278 3.3 280 through 287 includes SCRs and Predecisional "Total-System Performance Assessment c Documentation: (TPA) Version 3.2 Code: Module Description and User's Guide", Center for Nuclear Waste Regulatory Analyses c NUREG-Series Designator: N/A DISCLAIMER \_ \_ \_ \_ \_ \_ \_ \_ \_ \_ \_ \_ \_ \_ \_ \_ = = "This computer code/material was prepared as an account of work performed by the Center for Nuclear Waste Regulatory Analyses (CNWRA) for the Division of Waste Management of the Nuclear Regulatory c Commission (NRC), an independent agency of the United States Neither the developer(s) of the code nor any of their Government. c sponsors make any warranty, expressed or implied, or assume any legal c liability or responsibility for the accuracy, completeness, or c usefulness of any information, apparatus, product or process c disclosed, or represent that its use would not infringe on privatelyc owned rights." "In no event unless required by applicable law will the sponsors c or those who have written or modified this code, be liable for c damages, including any lost profits, lost monies, or other special, c incidental or consequential damages arising out of the use or c inability to use the program (including but not limited to loss of c data or data being rendered inaccurate or losses sustained by third c parties or a failure of the program to operate with other programs), even if you have been advised of the possibility of such damages or С c for any claim by any other party."

temp

Wed Nov 24 19:56:03 1999

#### /0 34 Page **2**

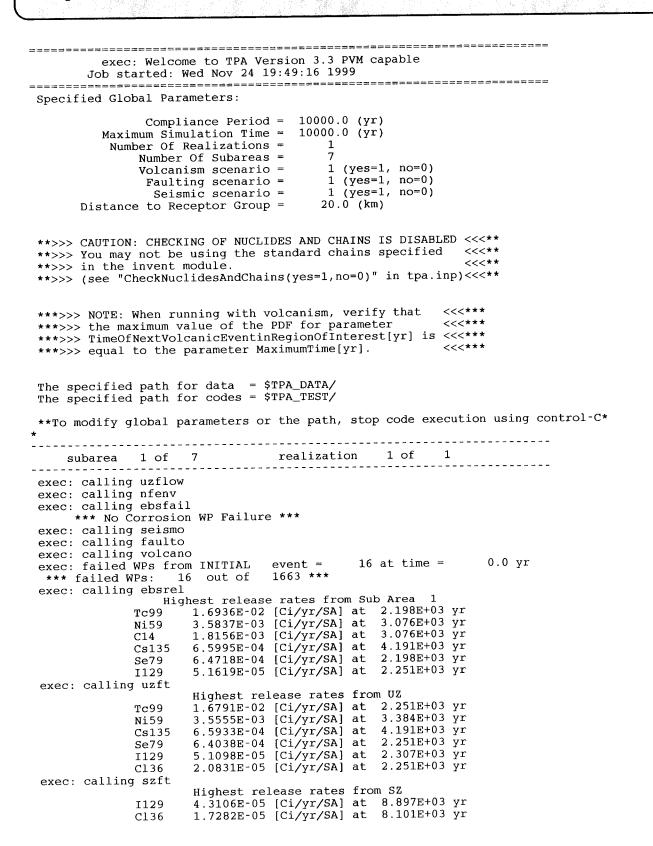
Listing for Ron Janetzke

.

```
C =
С
c by S. Mohanty, R. Janetzke, R. Rice, A. Lozano
С
    R. Manteufel (initial version)
С
program exec
c Executive for TPA Version 3.2.3
c Contact Person: : S. Mohanty
С
                                           5
                                                            7
                2
                                  4
                                                   6
cc
        1
                         3
С
     implicit double precision (a-h,o-z)
     implicit integer (i-n)
cc rwj 7-2-99 importance analysis
include 'ia.i'
     include 'maxntime.i'
     include 'maxnsuba.i'
include 'maxnnucl.i'
cc rwr 9/3/97 modified to remove for_study messages
     include 'setfiles.i'
include 'execa.i'
include 'execb.i'
CC
     include 'inventb.i'
cc rwr insertcasl 6/9/97 Added for spfilter.e
     include 'path.i'
cc rwr 6/7/97 modifications for output
     include 'samplerv.i'
include 'samplerb.i'
include 'samplerd.i'
cc rwr end of modifications
```

Listing for Ron Janetzke

.



Page

Wed Nov 24 19:56:13 1999

Wed Nov 24 19:56:13 1999

رم Page

2

Listing for Ron Janetzke

The remaining 18 nuclide(s) have zero release ----subarea 2 of 7 realization 1 of 1 exec: calling uzflow exec: calling nfenv exec: calling ebsfail \*\*\* No Corrosion WP Failure \*\*\* exec: failed WPs from INITIAL event = 17 at time = 0.0 yr 3996.8 yr (includes exec: failed WPs from VOLCANIC event = 20 at time = ejected WPs) exec: failed WPs from FAULTING event = 168 at time = 9543.3 yr 1767 \*\*\* \*\*\* failed WPs: 205 out of \*\*\* ejected WPs: 3 exec: calling ebsrel Highest release rates from Sub Area 2 Tc99 1.0528E-01 [Ci/yr/SA] at 9.543E+03 yr 2.2301E-02 [Ci/yr/SA] at 1.000E+04 yr 4.4627E-03 [Ci/yr/SA] at 1.000E+04 yr 3.4886E-03 [Ci/yr/SA] at 9.543E+03 yr Ni 59 C14 Se79 4.4172E-04 [Ci/yr/SA] at 7.205E+03 yr 2.9872E-04 [Ci/yr/SA] at 9.323E+03 yr Cs135 1129 exec: calling uzft Highest release rates from UZ 1.0525E-01 [Ci/yr/SA] at 9.543E+03 yr 2.1553E-02 [Ci/yr/SA] at 1.000E+04 yr Tc99 Ni59 3.4876E-03 [Ci/yr/SA] at 9.543E+03 yr Se79 4.3530E-04 [Ci/yr/SA] at 7.205E+03 yr 2.9770E-04 [Ci/yr/SA] at 9.543E+03 yr Cs135 1129 2.9770E-04 [Ci/yr/SA] at 1.1164E-04 [Ci/yr/SA] at 9.543E+03 yr C136 exec: calling szft Highest release rates from SZ 8.9489E-07 [Ci/yr/SA] at 1.000E+04 yr 4.3584E-08 [Ci/yr/SA] at 1.000E+04 yr C136 I129 18 nuclide(s) have zero release The remaining \_\_\_\_\_ -----subarea 3 of 7 1 of 1 realization -----exec: calling uzflow exec: calling nfenv exec: calling ebsfail \*\*\* No Corrosion WP Failure \*\*\* exec: failed WPs from INITIAL event = 8 at time = 0.0 yr 3996.8 yr exec: failed WPs from VOLCANIC event = 6 at time = exec: failed WPs from FAULTING event = 55 at time = 9543.3 yr \*\*\* failed WPs: 69 out of 855 \*\*\* exec: calling ebsrel Highest release rates from Sub Area Тс99 2.6088E-02 [Ci/yr/SA] at 5.696E+03 yr 5.4977E-03 [Ci/yr/SA] at 6.407E+03 yr Ni59 2.0349E-03 [Ci/yr/SA] at 6.113E+03 yr C14 1.0743E-03 [Ci/yr/SA] at 7.038E+03 yr Cs135 9.7622E-04 [Ci/yr/SA] at 5.564E+03 yr Se79 I129 8.0075E-05 [Ci/yr/SA] at 5.434E+03 yr exec: calling uzft Highest release rates from UZ TC99 2.6071E-02 [Ci/yr/SA] at 5.696E+03 yr 5.4930E-03 [Ci/yr/SA] at 6.407E+03 yr 1.0738E-03 [Ci/yr/SA] at 7.038E+03 yr Ni 59 Cs135 9.7557E-04 [Ci/yr/SA] at 5.564E+03 yr Se79 5.696E+03 yr 8.0030E-05 [Ci/yr/SA] at I129 3.2949E-05 [Ci/yr/SA] at 5.564E+03 yr C136 exec: calling szft Highest release rates from SZ I129 7.4481E-05 [Ci/yr/SA] at 8.691E+03 yr

Listing for Ron Janetzke

.

Wed Nov 24 19:56:13 1999

3

C136 The remaining	3.0075E-05 [Ci/yr/SA] at 8.293E+03 yr 18 nuclide(s) have zero release
subarea 4 of	7 realization 1 of 1
exec: calling uzflc exec: calling nfenv	W
exec: calling ebsfa	il on NP Failure ***
exec: failed WPs fr exec: failed WPs fr	The full the sent of the sent
<pre>exec: failed WPs fr *** failed WPs:</pre>	rom FAULTING event = 15 at time = 9543.3 yr 21 out of 472 ***
exec: calling ebsre Hi	ghest release rates from Sub Area 4
TC99 Ni59	
C14	1.6477E-03 [Ci/yr/SA] at 2.540E+03 yr
Se79 Cc135	1.6477E-03 [Ci/yr/SA] at 2.540E+03 yr 6.3400E-04 [Ci/yr/SA] at 1.682E+03 yr 4.5771E-04 [Ci/yr/SA] at 3.384E+03 yr
1129	4.9578E-05 [Ci/yr/SA] at $1.766E+03$ yr
exec: calling uzft	s skipped for this UZ path since no layers have significan.
ground water travel	time. ***
Тс99	Highest release rates from UZ 1.5742E-02 [Ci/yr/SA] at 1.682E+03 yr
Ni59	2.8057E-03 [Ci/yr/SA] at 2.540E+03 yr
Se79 Cs135	
I129	4.9578E-05 [Ci/yr/SA] at 1.766E+03 yr
Cl36 exec: calling szft	2.1351E-05 [Ci/yr/SA] at 1.682E+03 yr
2	Highest release rates from SZ
I129 C136	
The memoining	18 nuclide(s) have zero release
subarea 5 of	7 realization 1 of 1
exec: calling uzflo	
exec: calling nfenv	J
exec: calling ebsfa *** No Corrosi	ion WP Failure ***
exec: failed WPs fr	$\begin{array}{rcl} \text{com INITIAL} & \text{event} = & 6 \text{ at time} = & 0.0 \text{ yr} \\ \text{com VOLCANIC} & \text{event} = & 11 \text{ at time} = & 3996.8 \text{ yr} \\ 11 \text{ at time} = & 396.8 \text{ yr} \\ 11  at$
exec: failed WPs fi	com FAULTING event = $25$ at time = $9543.3$ yr
*** failed WPs:	42 out of 654 ***
exec: calling ebsre Hi	ighest release rates from Sub Area 5
Тс99	3.3205E-02 [Ci/yr/SA] at 9.543E+03 yr 6.9539E-03 [Ci/yr/SA] at 1.000E+04 yr
Ni59 C14	1.4807E-03 [Ci/yr/SA] at 1.000E+04 yr
Se79	1.1375E-03 [Ci/yr/SA] at 9.543E+03 yr
Cs135 I129	2.7485E-04 [Ci/yr/SA] at 6.875E+03 yr 9.7385E-05 [Ci/yr/SA] at 9.323E+03 yr
exec: calling uzft	
Тс99	Highest release rates from UZ 1.5307E-02 [Ci/yr/SA] at 1.000E+04 yr
Ni59	3.7473E-04 [Ci/yr/SA] at 8.897E+03 yr
I129 C136	3.6068E-05 [Ci/yr/SA] at 1.000E+04 yr 1.7298E-05 [Ci/yr/SA] at 1.000E+04 yr
Cl36 The remaining	16 nuclide(s) have zero release
exec: calling szft	Highest release rates from SZ
1129	1.5966E-05 [Ci/yr/SA] at 9.543E+03 yr

Wed Nov 24 19:56:13 1999



Listing for Ron Janetzke

Cl36 9.1717E-06 [Ci/yr/SA] at 9.107E+03 yr The remaining 18 nuclide(s) have zero release ------\_\_\_\_\_ realization 1 of 1 subarea 6 of 7 \_ \_ \_ \_ \_ \_ \_ \_ \_ \_ \_ \_ \_ \_ \_ \_ exec: calling uzflow exec: calling nfenv exec: calling ebsfail \*\*\* No Corrosion WP Failure \*\*\* exec: failed WPs from INITIAL event = 7 at time = 0.0 yr \*\*\* failed WPs: 7 out of 738 \*\*\* exec: calling ebsrel Highest release rates from Sub Area 6 Tc99 4.6398E-02 [Ci/yr/SA] at 1.000E+04 yr 1.5449E-03 [Ci/yr/SA] at 1.000E+04 yr 1.3425E-04 [Ci/yr/SA] at 1.000E+04 yr 5.0027E-05 [Ci/yr/SA] at 1.000E+04 yr Se79 I129 C136 16 nuclide(s) have zero release The remaining exec: calling uzft There is no UZ release exec: calling szft There is no SZ release \_\_\_\_\_ realization 1 of 1 subarea 7 of 7 exec: calling uzflow exec: calling nfenv exec: calling ebsfail \*\*\* No Corrosion WP Failure \*\*\* exec: failed WPs from INITIAL event = 3 at time = 0.0 yr \*\*\* failed WPs: 3 out of 278 \*\*\* exec: calling ebsrel Highest release rates from Sub Area TC99 2.2598E-03 [Ci/yr/SA] at 2.602E+03 yr 4.6204E-04 [Ci/yr/SA] at 3.466E+03 yr 2.7685E-04 [Ci/yr/SA] at 3.384E+03 yr Ni59 C14 Cs135 9.9690E-05 [Ci/yr/SA] at 4.291E+03 yr 9.6763E-05 [Ci/yr/SA] at 2.602E+03 yr 7.6982E-06 [Ci/yr/SA] at 2.665E+03 yr Se79 I129 exec: calling uzft \*\*\* NEFTRAN is skipped for this UZ path since no layers have significant ground water travel time. \*\*\* Highest release rates from UZ Tc99 2.2598E-03 [Ci/yr/SA] at 2.602E+03 yr 4.6204E-04 [Ci/yr/SA] at 3.466E+03 yr 9.9690E-05 [Ci/yr/SA] at 4.291E+03 yr 9.6763E-05 [Ci/yr/SA] at 2.602E+03 yr Ni59 Cs135 Se79 7.6982E-06 [Ci/yr/SA] at 2.665E+03 yr 3.4439E-06 [Ci/yr/SA] at 2.602E+03 yr I129 C136 exec: calling szft Highest release rates from SZ 6.8351E-06 [Ci/yr/SA] at 5.832E+03 yr 3.0076E-06 [Ci/yr/SA] at 5.564E+03 yr I129 C136 The remaining 18 nuclide(s) have zero release exec: calling dcagw Highest annual dose GW pathway 9.5843E-03 [mrem/yr] at 9.107E+03 yr 1.4746E-04 [mrem/yr] at 8.691E+03 yr I129 C136 The remaining 18 nuclide(s) have zero release At end of TPI, annual dose GW pathway 8.6252E-03 [mrem/yr] I129 1.2095E-04 [mrem/yr] C136 sum 8.7462E-03 [mrem/yr] The remaining 18 nuclide(s) have zero release exec: calling ashplumo

•

15

Page

5

311

exec: calling ashrmovo exec: calling dcags

		Highest anr	ual dose from	GS	
	Pu240	2.4766E+01	[mrem/yr] at	3.997E+03	yr
	Pu239	2.0924E+01	[mrem/yr] at	3.997E+03	yr
	Am243	1.4490E+00	[mrem/yr] at	3.997E+03	yr
	Am241	6.4136E-01	[mrem/yr] at	3.997E+03	ÿr
	Pu242	1.5592E-01	[mrem/yr] at	3.997E+03	yr
	Np237	1.5566E-01	[mrem/yr] at	3.997E+03	yr
exec: end	realizatio	ns			-

exec: Run Successfully Completed

File: TPA Version 3.3 CONFRA A center of excellence in earth sciences and engineering Sof Turne 6220 Culebra Road • San Antonio, Texas, U.S.A. 78228-5166 (210) 522-5160 • Fax (210) 522-5155

Contract No. NRC-02-97-009 Account No. 20.01402.762

U.S. Nuclear Regulatory Commission ATTN: Mr. James Firth Office of Nuclear Materials Safety and Safeguards Division of Waste Management Performance Assessment and HLW Integration Branch Mail Stop 7C-18 Washington, DC 20555

Transmittal of the TPA Version 3.3 Code Subject:

Dear Mr. Firth:

Attached herewith is an 8mm tape containing FORTRAN source code for the TPA Version 3.3 code, which can be compiled on both the SUN workstation and the PC (NT 4.0 operating system). In addition, 3 copies of binary executable files for the PC/Windows platform are contained on CDs. This version of the code contains approximately 66,400 lines of code and will execute the delivered tpa.inp file in 6 minutes on a SparcStation 20. The following modifications were implemented in the TPA Version 3.3 code:

- Many TPA intermediate or auxiliary parameters are averaged over subareas or realizations. The TPA (i) code was changed where appropriate to weight the output by the number of subareas and realizations actually analyzed in an abbreviated run, rather than always using 7 for the number of subareas and the number of realizations returned by LHS for the realization count.
- The importance analysis functionality of the TPA-IA version, based on TPA Version 3.1.4, was added. (ii)
- The tpanames.dbs file that contains the abbreviations used for the sensitivity analysis will now be (iii) updated automatically at the beginning of a run even when new input parameters are added to the primary input file (i.e. *tpa.inp*).
- Users can now define plume capture and dilution parameters in the tpa.inp file. (iv)
- A lower limit is imposed on the average flux for release calculations based on the matrix permeability (v) of the invert. This change was implemented to avoid the divide by zero error that appears in several realizations for some combinations of input parameters.




**TPA Version 3.3** 

٩.

**Testing Results For TPA Version 3.3** 

SCRs 273 - 277



17/34

testing performed by

**Robert Rice** 

report submitted

November 19,1999

10/26/99 - 11/5/99

G/22/199 Me

Testing began to the Test Plans for SCRs 273 - 277. A directory structure described in the test plans was created on the "c:" partition in the subdirectory "testing\_3.2.3e". The tests will be conducted in the same order provided in the test plans with the first being for SCR 273.

18/34

#### **TESTING FOR SCR273**

٤

Note: (1) the file comparisons [filecomp.bat and filecomp.out] are located in the v3.2.3 subdirectories for all tests unless otherwise noted).

(2) contrary to the information stated on the test plans, the v3.2.3 and v3.2.3 e source codes were delivered on a single CD prepared by R. Janetzke on 9/24/99.

SCR273\flag1\test1\10k - Expected Results: The filecomp.out file shows no differences in the output files when compared to the results in the SCR273\flag1\test1\10k\v3.2.3 subdirectory(\*.res, \*.tpa [except spquery.tpa, see below], \*.rlt, \*.ech, and \*.cum), except for the expected differences noted in the test plan for the cp.tpa file (single vs. double precision) and the time, date ad header of the run. A comparison between the v3.2.3 and v3.2.3e cp.tpa files performed using an EXCEL spreadsheet indicates no differences except those attributable to precision. It is also noted that the 15 new flags for the importance analysis are present in the cp.tpa file from v3.2.3e. Additionally, there are a handful (10 or so) parameter names that are queried for a value one more time in version 3.2.3e than in version 3.2.3. The reasons for these differences are identified below for the 100k-yr run.

SCR273\flag1\test1\100k - Unexpected Results: The filecomp.out file in the v3.2.3 subdirectory shows many differences in the output files when compared to the results in the SCR273\flag1\test1\100k\v3.2.3 subdirectory in addition to the expected differences noted in the test plan for the cp.tpa file (single vs. double precision) and the time, date, and header of the run. As mentioned earlier, there are a handful (10 or so) parameter names that are queried for a value one more time in version 3.2.3e than in version 3.2.3. The reasons for this difference are attributable to a different methodology used to determine the WP\_Stiffness in the two versions. In version 3.2.3e, the following approach is used (from seismo.f):

```
cc rwj 7-2-99 importance analysis
cc Calculate package stiffness.
cc (Page 4-41 of 3.1.4 User's Guide)
cc 3.14159d0 is pi
WPWall = OuterWPThickness + AInnerWPThickness
Rave = WPDiameter - WPWall/2.0d0
Package_Stiffness = 48.d0 * Package_Modulus * 3.14159d0 *
& Rave**3 * WPWall / WPLength**3
```

and the screen print shows the following:

(v3.2.3):
 xec: calling seismo
 xec: failed WPs from INITIAL event = 16 at time = 0.0 yr
 xec: failed WPs from CORROSION event = 1647 at time = 20525.6 yr
(v3.2.3):
 xec: calling seismo
 xec: failed WPs from INITIAL event = 16 at time = 0.0 yr

19/34

The results, as documented in filecomp.out, before the execution of SEISMO are the same for both versions, however after SEISMO the results are inconsistent.

To verify that the additional code in SEISMO was causing this difference, TPA runs were performed with the SEISMO flag OFF in "test" subdirectories located below the v3.2.3 and v3.2.3e subdirectories. A comparison of the output from these two runs verifies that the differences in the output were caused by the additional code in SEISMO. All other results were expected and consistent between the v3.2.3 and v.3.2.3e runs. Furthermore, the increased number of times certain parameters were queried for a value (as identified in the 10k-yr analysis) is solely attributable to the additional code in SEISMO.

SCR273\flag1\test2\10k - Expected Results: The filecomp.out file in the SCR273\flag1\test2\10k\v3.2.3e subdirectory shows no differences in the output files when compared to the results in the SCR273\flag1\test1\10k\v3.2.3 subdirectory(\*.res, \*.tpa, \*.rlt, \*.ech, and \*.cum), except for the expected differences noted in the test plan for the cp.tpa file (single vs. double precision), the time, date and header of the run, and differences described and explained earlier in this report. Based on the previous testing, there are no unexpected results.

#### SCR273\flag1\test2\100k - Expected Results: The filecomp.out file in the

SCR273\flag1\test2\100k\v3.2.3e subdirectory shows no differences in the output files when compared to the results in the SCR273\flag1\test1\100k\v3.2.3 subdirectory(\*.res, \*.tpa, \*.rlt, \*.ech, and \*.cum), except for the expected differences noted in the test plan for the cp.tpa file (single vs. double precision), the time, date, and header of the run, and differences described and explained earlier in this report. To remove the differences in results attributable to modifications in the SEISMO methodology that was identified in test1 at 100 kyr, the "test" subdirectory below the SCR273\flag1\test2\100k\v3.2.3e subdirectory contains a TPA run performed without SEISMO. The TPA results in this subdirectory (specifically, refer to the filecomp.out file) verify that the output from v3.2.3 and v3.2.3e are consistent. Thus, based on the previous testing, there are no unexpected results.

SCR273\flag1\test3\10k - Expected Results: The filecomp.out file in the SCR273\flag1\test3\10k\v3.2.3e subdirectory shows no differences in the output files when compared to the results in the SCR273\flag1\test1\10k\v3.2.3 subdirectory(\*.res, \*.tpa, \*.rlt, \*.ech, and \*.cum), except for the expected differences noted in the test plan for the cp.tpa file (single vs. double precision), the time, date and header of the run, and differences described and explained earlier in this report. Based on the previous testing, there are no unexpected results.

#### SCR273\flag1\test3\100k - Expected Results: The filecomp.out file in the

SCR273\flag1\test3\100k\v3.2.3e subdirectory shows no differences in the output files when compared to the results in the SCR273\flag1\test1\100k\v3.2.3 subdirectory (\*.res, \*.tpa, \*.rlt, \*.ech, and \*.cum), except for the expected differences noted in the test plan for the cp.tpa file (single vs. double precision), the time, date, and header of the run, and differences described and explained earlier in this report. To remove the differences in results attributable to modifications in the SEISMO methodology that was identified in test1 at 100 kyr, the "test" subdirectory below the SCR273\flag1\test2\100k\v3.2.3e subdirectory (specifically, refer to the filecomp.out file) verify that the output from v3.2.3 and v3.2.3e are consistent. Thus, based on the previous

20/34

testing, there are no unexpected results.

SCR273\flag1\test4\10k and SCR273\flag1\test4\100k: The v3.2.3e subdirectories in the SCR273\flag1\test4\10k and SCR273\flag1\test4\100k directories contain the preliminary output from these runs. Final testing for SCR273\flag1\test4\10k and SCR273\flag1\test4\10k and SCR273\flag1\test4\10k will be conducted after the changes identified in this report are addressed to verify that all flags can be activated and the results are reasonable. The testing performed for this SCR indicated that all flags could be activated and that the 10-kyr and 100-kyr results are reasonable (i.e., all WPs fail at t=0; EBS, UZ, and SZ releases are equal; and peak doses and doses at the end of the simulation time are high). These results are reasonable because with all flags activated the groundwater dose directly arises from EBS release rates.

#### SCR273\flag2\test1\10k - Expected Results: The filecomp.out file in the

SCR273\flag2\test1\10k\v3.2.3\_modified subdirectory shows no differences in the output files (\*.res, \*.tpa, \*.rlt, \*.ech, and \*.cum) compared to the v3.2.3e subdirectory, except for the expected differences noted in the test plan for the cp.tpa file (single vs. double precision), the time, date and header of the run, and differences described and explained earlier in this report. Based on the previous testing, there are no unexpected results.

#### SCR273\flag2\test1\100k - Expected Results: The filecomp.out file in the

SCR273\flag2\test1\100k\v3.2.3\_modified subdirectory shows no differences in the output files (\*.res, \*.tpa, \*.rlt, \*.ech, and \*.cum) compared to the v3.2.3e subdirectory, except for the expected differences noted in the test plan for the cp.tpa file (single vs. double precision), the time, date and header of the run, and differences described and explained earlier in this report. Based on the previous testing, there are no unexpected results.

#### SCR273\flag3\test1\10k - Expected Results: The filecomp.out file in the

SCR273\flag3\test1\10k\v3.2.3\_modified subdirectory shows no differences in the output files (\*.res, \*.tpa, \*.rlt, \*.ech, and \*.cum) compared to the v3.2.3e subdirectory, except for the expected differences noted in the test plan for the cp.tpa file (single vs. double precision), the time, date and header of the run, and differences described and explained earlier in this report. Based on the previous testing, there are no unexpected results.

#### SCR273\flag3\test1\100k - Expected Results: The filecomp.out file in the

SCR273\flag3\test1\100k\v3.2.3\_modified subdirectory shows no differences in the output files (\*.res, \*.tpa, \*.rlt, \*.ech, and \*.cum) compared to the v3.2.3e subdirectory, except for the expected differences noted in the test plan for the cp.tpa file (single vs. double precision), the time, date and header of the run, and differences described and explained earlier in this report. Based on the previous testing, there are no unexpected results.

SCR273\flag4\test1\10k - Expected Results: The filecomp.out file in the SCR273\flag4\test1\10k\v3.2.3e subdirectory shows no differences in the output files when compared to the results in the SCR273\flag1\test1\10k\v3.2.3 subdirectory(\*.res, \*.tpa, \*.rlt, \*.ech, and \*.cum), except for the expected differences noted in the test plan for the cp.tpa file (single vs. double precision), the time, date and header of the run, and differences described and explained earlier in this report. Based on the previous testing, there are no unexpected results.

SCR273\flag4\test1\100k - Expected Results: The filecomp.out file in the

SCR273\flag4\test1\100k\v3.2.3e subdirectory shows no differences in the output files when compared to the results in the SCR273\flag1\test1\100k\v3.2.3 subdirectory (\*.res, \*.tpa, \*.rlt, \*.ech, and \*.cum), except for the expected differences noted in the test plan for the cp.tpa file (single vs. double precision), the time, date, and header of the run, and differences described and explained earlier in this report. To remove the differences in results attributable to modifications in the SEISMO methodology that was identified in test1 at 100 kyr, the "test" subdirectory below the SCR273\flag4\test1\100k\v3.2.3e subdirectory contains a TPA run performed without SEISMO. The TPA results in this subdirectory (specifically, refer to the filecomp.out file) verify that the output from v3.2.3 and v3.2.3e are consistent. Thus, based on the previous testing, there are no unexpected results.

21/34

SCR273\flag5\test1\10k - Expected Results: The filecomp.out file in the SCR273\flag5\test1\10k\v3.2.3e subdirectory shows many expected differences in the output files when compared to the results in the SCR273\flag1\test1\10k\v3.2.3 subdirectory(\*.res, \*.tpa, \*.rlt, \*.ech, and \*.cum), including the expected differences noted in the test plan for the cp.tpa file (single vs. double precision), the time, date and header of the run, and differences described and explained earlier in this report.

#### SCR273\flag5\test1\100k - Expected Results: The filecomp.out file in the

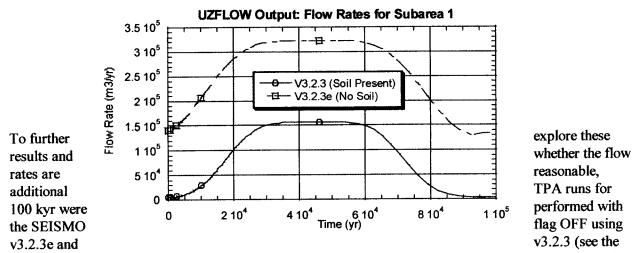
SCR273\flag5\test1\100k\v3.2.3e subdirectory shows many expected differences in the output files when compared to the results in the SCR273\flag1\test1\100k\v3.2.3 subdirectory(\*.res, \*.tpa, \*.rlt, \*.ech, and \*.cum), including the expected differences noted in the test plan for the cp.tpa file (single vs. double precision), the time, date and header of the run, and differences described and explained earlier in this report.

For flag5 testing, to explain the results and understand whether the behavior is reasonable the following hand calculations were conducted and plots prepared.

To compute the area of subarea 1, the following EXCEL was used (note that the area of subarea 1 is  $791,564 \text{ m}^2$ ) using the methodology in subarea.f.

Subarea 1			
X	v	d1 625.8528	
547472	4079324	d2 1338.817	
548069.2	4079137	d3 114641.5	area1 415011.4
547847.3	4077816		
547318.4	4077934	d1 541.8598	
		d2 1398.163	
		d3 82467.62	area2 376553.2
			total area 791564.6

From the dcagw.ech file, the AAP (average annual precipitation) at a representative time (i.e., t = 0) is 6.4094 in/yr [or 0.1628 m/yr]. Since subarea has an area of about 792,000 m<sup>2</sup>, the volumetric flow rate of year in subarea 1 is 129,000 m<sup>3</sup>/yr. This value is reasonable when compared to the volumetric flow rate in uzflow.rlt, which is 141,320 m<sup>3</sup>/yr. The differences appear to be attributable to subarea dependencies and the differences are reasonable.



SCR273\flag5\test1\100k\v3.2.3e\test and SCR273\flag5\test1\100k\v3.2.3\_modified subdirectories). The v3.2.3 code was run using modified soil depth data in soildem.dat with all the soil thicknesses set equal to zero. Using the filecomp.bat file, the results in these two directories were found to be the same. Thus, based on this run and the plot and hand calculation presented previously, the flag in v3.2.3e is correctly setting the soil thicknesses to zero.

SCR273\flag6\test1\10k and SCR273\flag6\test1\100k - Unexpected Results: The filecomp.out file in the SCR273\flag6\test1\10k\v3.2.3e and SCR273\flag6\test1\100k\v3.2.3e subdirectories shows many differences in the output files when compared to the results in the SCR273\flag1\test1\10k\v3.2.3 and SCR273\flag6\test1\10k\v3.2.3 subdirectories and the SCR273\flag6\test1\10k\v3.2.3\_modified and SCR273\flag6\test1\100k\v3.2.3\_modified subdirectories (\*.res, \*.tpa, \*.rlt, \*.ech, and \*.cum). The results from these runs are quite different because of what appears to be a inconsistency in the implementation of the UUL presence flag. The other changes (i.e., factors affecting the repository temperature, FOW, FMULT, removal of near-field reflux and losses, and the subarea wet fraction) appear to be correctly implemented. The inconsistency is related to setting the chloride concentration equal to zero. The following example shows that the screen message has a different WP corrosion time for the v3.2.3 and v3.2.3e simulations. This difference are most likely attributed to the chloride concentrations (note the expected results of an later failure time for v3.2.3, with [Cl] = 0, than for v3.2.3e, which has a nonzero [Cl]):

v3.2.3:		<del></del>					
 subarea	1 of	7	realization	1 of	1		

```
____
    xec: calling uzflow
    xec: calling nfenv
    xec: calling ebsfail
         ebsfail: time of WP failure = 26840.6 yr
    xec: calling seismo
    xec: failed WPs from INITIAL event =
                                          16 at time =
                                                         0.0 vr
    xec: failed WPs from CORROSION event =
                                        1647 \text{ at time} = 26840.6 \text{ yr}
v3.2.3e
         _____
                                         _____
        subarea 1 of 7
                                realization 1 of 1
     ----
    xec: calling uzflow
    xec: calling nfenv
    xec: calling ebsfail
         ebsfail: time of WP failure = 19756.2
                                            yr
    xec: calling seismo
                               event = 16 at time = 0.0 yr
event = 4 at time = 4169.3 yr
    xec: failed WPs from INITIAL
    xec: failed WPs from SEISMIC event =
    xec: failed WPs from CORROSION event = 1643 at time = 19756.2 yr
     *** failed WPs: all WPs failed ***
    xec: calling ebsrel
```

Note: For the following tests (flags 7 to 14) which remove hydrostratigraphic units from the UZ or SZ, the test procedure was streamlined from that described in the Test Plan, in that for v3.2.3e, the flag was activated, while for v3.2.3 the hydrostratigraphic unit thickness was set equal to zero in tpa.inp (i.e., instead of forcing the hydrostratigraphic unit to be considered, the unit was removed using the flag in v3.2.3e and the thicknesses were set equal to zero in v3.2.3; thus, the results should be the same). For these tests, the filecomp.out file should be the same, whereas filecom2.out, (comparison between v3.2.3e runs with the different hydrostratigraphic units removed and the base case runs of v3.2.3 in SCR273\flag1\test1 for 10 kyr and 100 kyr) should be different.

SCR273\flag7\test1\10k - Expected Results: The filecomp.out file in the SCR273\flag7\test1\10k\v3.2.3e subdirectory shows no differences in the output files compared to the

SCR273\flag7\test1\10k\v3.2.3\_modified subdirectory, except for the expected differences noted in the test plan for the cp.tpa file (single vs. double precision), the time, date and header of the run, and differences described and explained earlier in this report. As expected, filecom2.out file (comparison between SCR273\flag7\test1\10k\v3.2.3 e and SCR273\flag1\test1\10k\v3.2.3 results) shows differences in the results, which indicates the unit was removed from the calculations.

#### SCR273\flag7\test1\100k - Expected Results: The filecomp.out file in the

SCR273\flag7\test1\100k\v3.2.3e subdirectory shows no differences in the output files compared to the SCR273\flag7\test1\100k\v3.2.3\_modified subdirectory, except for the expected differences noted in the test plan for the cp.tpa file (single vs. double precision), the time, date and header of the run, and differences described and explained earlier in this report. (Note that for the 100-kyr simulations the SEISMO flag was not activated, because of reasons described previously.) As expected, filecom2.out file (comparison between SCR273\flag7\test1\100k\v3.2.3e and SCR273\flag1\test1\100k\v3.2.3 results)

shows differences in the results, which indicates the unit was removed from the calculations.

SCR273\flag8\test1\10k - Expected Results: The filecomp.out file in the SCR273\flag8\test1\10k\v3.2.3e subdirectory shows no differences in the output files compared to the SCR273\flag8\test1\10k\v3.2.3\_modified subdirectory, except for the expected differences noted in the test plan for the cp.tpa file (single vs. double precision), the time, date and header of the run, and differences described and explained earlier in this report. As expected, filecom2.out file (comparison between SCR273\flag8\test1\10k\v3.2.3e and SCR273\flag1\test1\10k\v3.2.3 results) shows differences in the results, which indicates the unit was removed from the calculations.

24/34

#### SCR273\flag8\test1\100k - Expected Results: The filecomp.out file in the

SCR273\flag8\test1\100k\v3.2.3e subdirectory shows no differences in the output files compared to the SCR273\flag8\test1\100k\v3.2.3\_modified subdirectory, except for the expected differences noted in the test plan for the cp.tpa file (single vs. double precision), the time, date and header of the run, and differences described and explained earlier in this report. (Note that for the 100-kyr simulations the SEISMO flag was not activated, because of reasons described previously.) As expected, filecom2.out file (comparison between SCR273\flag8\test1\100k\v3.2.3e and SCR273\flag1\test1\100k\v3.2.3 results) shows differences in the results, which indicates the unit was removed from the calculations.

# SCR273\flag9\test1\10k - Expected Results: The filecomp.out file in the SCR273\flag9\test1\10k\v3.2.3e subdirectory shows no differences in the output files compared to the

SCR273\flag9\test1\10k\v3.2.3\_modified subdirectory, except for the expected differences noted in the test plan for the cp.tpa file (single vs. double precision), the time, date and header of the run, and differences described and explained earlier in this report. As expected, filecom2.out file (comparison between SCR273\flag9\test1\10k\v3.2.3 e and SCR273\flag1\test1\10k\v3.2.3 results) shows differences in the results, which indicates the unit was removed from the calculations.

#### SCR273\flag9\test1\100k - Expected Results: The filecomp.out file in the

SCR273\flag9\test1\100k\v3.2.3e subdirectory shows no differences in the output files compared to the SCR273\flag9\test1\100k\v3.2.3\_modified subdirectory, except for the expected differences noted in the test plan for the cp.tpa file (single vs. double precision), the time, date and header of the run, and differences described and explained earlier in this report. (Note that for the 100-kyr simulations the SEISMO flag was not activated, because of reasons described previously.) As expected, filecom2.out file (comparison between SCR273\flag9\test1\100k\v3.2.3e and SCR273\flag1\test1\100k\v3.2.3 results) shows differences in the results, which indicates the unit was removed from the calculations.

#### SCR273\flag10\test1\10k - Expected Results: The filecomp.out file in the

SCR273\flag10\test1\10k\v3.2.3e subdirectory shows no differences in the output files compared to the SCR273\flag10\test1\10k\v3.2.3\_modified subdirectory, except for the expected differences noted in the test plan for the cp.tpa file (single vs. double precision), the time, date and header of the run, and differences described and explained earlier in this report. As expected, filecom2.out file (comparison between SCR273\flag10\test1\10k\v3.2.3e and SCR273\flag1\test1\10k\v3.2.3 results) shows differences in the results, which indicates the unit was removed from the calculations.

#### SCR273\flag10\test1\100k - Expected Results: The filecomp.out file in the

SCR273\flag10\test1\100k\v3.2.3e subdirectory shows no differences in the output files compared to the SCR273\flag10\test1\100k\v3.2.3\_modified subdirectory, except for the expected differences noted in the test plan for the cp.tpa file (single vs. double precision), the time, date and header of the run, and

differences described and explained earlier in this report. (Note that for the 100-kyr simulations the SEISMO flag was not activated, because of reasons described previously.) As expected, filecom2.out file (comparison between SCR273\flag10\test1\100k\v3.2.3e and SCR273\flag1\test1\100k\v3.2.3 results) shows differences in the results, which indicates the unit was removed from the calculations.

#### SCR273\flag11\test1\10k - Expected Results: The filecomp.out file in the

SCR273\flag11\test1\10k\v3.2.3e subdirectory shows no differences in the output files compared to the SCR273\flag11\test1\10k\v3.2.3\_modified subdirectory, except for the expected differences noted in the test plan for the cp.tpa file (single vs. double precision), the time, date and header of the run, and differences described and explained earlier in this report. As expected, filecom2.out file (comparison between SCR273\flag11\test1\10k\v3.2.3e and SCR273\flag1\test1\10k\v3.2.3 results) shows differences in the results, which indicates the unit was removed from the calculations.

#### SCR273\flag11\test1\100k - Expected Results: The filecomp.out file in the

SCR273\flag11\test1\100k\v3.2.3e subdirectory shows no differences in the output files compared to the SCR273\flag11\test1\100k\v3.2.3\_modified subdirectory, except for the expected differences noted in the test plan for the cp.tpa file (single vs. double precision), the time, date and header of the run, and differences described and explained earlier in this report. (Note that for the 100-kyr simulations the SEISMO flag was not activated, because of reasons described previously.) As expected, filecom2.out file (comparison between SCR273\flag11\test1\100k\v3.2.3e and SCR273\flag1\test1\100k\v3.2.3 results) shows differences in the results, which indicates the unit was removed from the calculations.

#### SCR273\flag12\test1\10k - Expected Results: The filecomp.out file in the

SCR273\flag12\test1\10k\v3.2.3e subdirectory shows no differences in the output files compared to the SCR273\flag12\test1\10k\v3.2.3\_modified subdirectory, except for the expected differences noted in the test plan for the cp.tpa file (single vs. double precision), the time, date and header of the run, and differences described and explained earlier in this report. As expected, filecom2.out file (comparison between SCR273\flag12\test1\10k\v3.2.3e and SCR273\flag1\test1\10k\v3.2.3 results) shows differences in the results, which indicates the unit was removed from the calculations.

#### SCR273\flag12\test1\100k - Expected Results: The filecomp.out file in the

SCR273\flag12\test1\100k\v3.2.3 e subdirectory shows no differences in the output files compared to the SCR273\flag12\test1\100k\v3.2.3\_modified subdirectory, except for the expected differences noted in the test plan for the cp.tpa file (single vs. double precision), the time, date and header of the run, and differences described and explained earlier in this report. (Note that for the 100-kyr simulations the SEISMO flag was not activated, because of reasons described previously.) As expected, filecom2.out file (comparison between SCR273\flag12\test1\100k\v3.2.3 e and SCR273\flag1\test1\100k\v3.2.3 results) shows differences in the results, which indicates the unit was removed from the calculations.

#### SCR273\flag13\test1\10k - Expected Results: The filecomp.out file in the

SCR273\flag13\test1\10k\v3.2.3e subdirectory shows no differences through the UZ release rates in the output files compared to the SCR273\flag1\test1\10k\v3.2.3 subdirectory, except for the expected differences noted in the test plan for the cp.tpa file (single vs. double precision), the time, date and header of the run, and differences described and explained earlier in this report. The differences in the results begin after the SZ computation when the STFF layer is removed. The following information shows that the STFF layer was removed from nefiisz.inp and that the GWTT was affected. Moreover, the SZ release rates with STFF removed began at 2,800 yr, whereas these releases began at 3,200 yr with the STFF layer present. It

was not possible to readily modified the data to generate v3.2.3 results that matched v3.2.3e results with the STFF layer removed.

26/34

#### SCR273\flag13\test1\100k - Expected Results: The filecomp.out file in the

SCR273\flag13\test1\100k\v3.2.3e subdirectory shows no differences through the UZ release rates in the output files compared to the SCR273\flag1\test1\100k\v3.2.3 subdirectory, except for the expected differences noted in the test plan for the cp.tpa file (single vs. double precision), the time, date and header of the run, and differences described and explained earlier in this report. The differences in the results begin after the SZ computation when the STFF layer is removed. The following information shows that the STFF layer was removed from nefisiz.inp. Moreover, the SZ release rates with STFF removed began at 2,800 yr, whereas these releases began at 3,200 yr with the STFF layer present. It was not possible to readily modified the data to generate v3.2.3 results that matched v3.2.3e results with the STFF layer removed. (Note that for the 100-kyr simulations the SEISMO flag was not activated, because of reasons described previously.)

****	nefiisz.	inp					
1	1	2	187.2	0.0	0.0	0.0	
2	2	3	8039.0	0.0	0.0	0.0	
			MIGRATION				
*****	C:\TEST	ING 3	.2.3E\SCR273	SVFLAG1VTE	ST1\10K\V	3.2.3\NEFIISZ.INE	)
1	1	2	187.2	0.0	0.0	0.0	
2 3	2 3	3	14294.9	0.0	0.0	0.0	
3	3	4	8039.0	0.0	0.0	0.0	
			MIGRATION	PATH PROP	ERTIES AR	RAY	
*****							
*****	gwttuzsz	z.res	1				
	1		2.8018E+01	2.63	07E+01	2.9378E+01	2.5479E+01
1.	7330E+03		1.9684E+03	2.41	06E+01		
5.	4781E+02		4.8541E+03		41E+03	2.1640E+03	2.1640E+03
2.	2151E+03		2.2151E+03		51E+03		
2.	9545E+03		4.8821E+03	4.88	04E+03	2.1933E+03	2.1894E+03
3.	9481E+03		4.1835E+03	2.23	92E+03		
	5023E+03						
*****	C:\TEST	ENG 3	.2.3E\SCR273	3\FLAG1\TE	ST1\10K\V	3.2.3\GWTTUZSZ.RI	
	1		2.8018E+01		07E+01	2.9378E+01	2.5479E+01
1.	7330E+03		1.9684E+03		06E+01		
	4781E+02		5.0860E+03		94E+03	2.3381E+03	2.3349E+03
	3794E+03		2.3758E+03	2.37			
3.	1383E+03		5.1140E+03		57E+03	2.3675E+03	2.3604E+03
4.	1124E+03		4.3442E+03	2.39	84E+03		
3.	6861E+03						

#### SCR273\flag14\test1\10k - Expected Results: The filecomp.out file in the

SCR273\flag14\test1\10k\v3.2.3e subdirectory shows no differences through the UZ release rates in the output files compared to the SCR273\flag1\test1\10k\v3.2.3 subdirectory, except for the expected differences noted in the test plan for the cp.tpa file (single vs. double precision), the time, date and header of the run, and differences described and explained earlier in this report. The differences in the results begin after the SZ computation when the SAV layer is removed. The following information shows that the SAV layer was removed from nefiisz.inp and that the GWTT was affected. Moreover, the SZ release rates with SAV removed began at 1,700 yr, whereas these releases began at 3,200 yr with the STFF layer present. It was possible to readily modified the data to generate v3.2.3 results that matched v3.2.3e results with the SAV layer removed (refer to the filecom2.out file in SCR273\flag14\test1\10k\v3.2.3e which compares

results in this run with those in SCR273flag14test110kv3.2.3\_modified). The results are consistent, as expected.

#### SCR273\flag14\test1\100k - Expected Results: The filecomp.out file in the

.

SCR273\flag14\test1\100k\v3.2.3e subdirectory shows no differences through the UZ release rates in the output files compared to the SCR273\flag1\test1\100k\v3.2.3 subdirectory, except for the expected differences noted in the test plan for the cp.tpa file (single vs. double precision), the time, date and header of the run, and differences described and explained earlier in this report. The differences in the results begin after the SZ computation when the SAV layer is removed. The following information shows that the SAV layer was removed from nefisz.inp. Moreover, the SZ release rates with SAV removed began at 2,800 yr, whereas these releases began at 3,200 yr with the SAV layer present.(Note that for the 100-kyr simulations the SEISMO flag was not activated, because of reasons described previously.) It was possible to readily modified the data to generate v3.2.3 results that matched v3.2.3e results with the SAV layer removed (refer to the filecom2.out file in SCR273\flag14\test1\100k\v3.2.3\_modified). The results are consistent, as expected.

***** nefi:	isz.inp					
2 2	3		0.0	0.0	0.0	
-		MIGRATION	PATH PROPER	RTIES ARR	YAY	
***** C:\T	ESTING	3.2.3E\SCR273	\FLAG1\TEST	1\10K\V3	3.2.3\NEFIISZ.	INP
2 2	3		0.0	0.0	0.0	
3 3	4	8039.0	0.0	0.0	0.0	
		MIGRATION	PATH PROPER	RTIES ARF	RAY	
****						
***** gwtt	uzsz.re				0.0000.01	0 64707.01
1		2.8018E+01			2.9378E+01	2.5479E+01
1.7330E+03		.9684E+03	2.4106E+0			1 70000.00
5.4781E		2.3196E+02	2.2538		1.7412E+02	1.7093E+02
1.6429E+02	1	.6072E+02	1.5917E+(			1 0 0 4 1 7 1 0 0
1.8380E		2.5997E+02	2.5169		2.0350E+02	1.9641E+02
1.8973E+03	2	.1291E+03	1.8327E+(	)2		
7.3160E	+02					
**** C:\T	ESTING_	3.2.3E\SCR273	\FLAG1\TEST	r1\10K\V3	3.2.3\GWTTUZSZ	.RES
1		2.8018E+01		7E+01	2.9378E+01	2.5479E+01
1.7330E+03	1		2.4106E+0			0.00407.00
5.4781E	+02	5.0860E+03	5.0794		2.3381E+03	2.3349E+03
2.3794E+03	2	.01002.00	2.3743E+0			
3.1383E		5.1140E+03		7E+03	2.3675E+03	2.3604E+03
4.1124E+03	4	.3442E+03	2.3984E+0	03		
3.6861E	+03					
****						

#### SCR273\flag15\test1\10k - Expected Results: The filecomp.out file in the

SCR273\flag15\test1\10k\v3.2.3e subdirectory shows no differences through the SZ release rates in the output files compared to the SCR273\flag1\test1\10k\v3.2.3 subdirectory, except for the expected differences noted in the test plan for the cp.tpa file (single vs. double precision), the time, date and header of the run, and differences described and explained earlier in this report. The differences in the results begin after the computation of dose which uses the pumping rate in v3.2.3 and the streamtube flow rate in v3.2.3e for the dilution volume. See the file totdose.res for the dilution volume. The pumping rate is 1.0902e+07 m3/yr (sampled parameter) in v3.2.3. This value is replaced in the v3.2.3e simulation for flag15 with

3.7452e+05 m3/yr in v3.2.3e, which is the sum of the SZ streamtube flow rates (562+585+523+377 m3/yr/m) times the mixing zone thickness (182.9616 m). In the v3.2.3e runs, a smaller dilution volume is used and the doses are higher by this ratio (e.g., the dose at 10 kyr is 1.6624E-01 mrem/yr (v3.2.3e) compared to 5.7110E-03 mrem/yr (v3.2.3). Note that the ratio of these doses is the same ratio as the dilution volume ratio (29.1). Thus, the results are reasonable and expected. Also, an additional run was performed in the SCR273\flag15\test1\10k\v3.2.3\_modified subdirectory in which the pumping volume was made very small that caused the next largest dilution volume to be used in the computations. These results exactly matched those in SCR273\flag15\test1\10k\v3.2.3e (see SCR273\flag15\test1\10k\v3.2.3e\fl

28

#### SCR273\flag15\test1\100k - Expected Results: The filecomp.out file in the

SCR273\flag15\test1\100k\v3.2.3e subdirectory shows no differences through the SZ release rates in the output files compared to the SCR273\flag1\test1\100k\v3.2.3 subdirectory, except for the expected differences noted in the test plan for the cp.tpa file (single vs. double precision), the time, date and header of the run, and differences described and explained earlier in this report. The differences in the results begin after the computation of dose which uses the pumping rate in v3.2.3 and the streamtube flow rate in v3.2.3e for the dilution volume. See the file totdose.res for the dilution volume. The pumping rate is 1.0902e+07 m3/yr (sampled parameter) in v3.2.3. This value is replaced in the v3.2.3e simulation for flag15 with 3.7452e+05 m3/yr in v3.2.3e, which is the sum of the SZ streamtube flow rates (562+585+523+377 m3/yr/m) times the mixing zone thickness (182.9616 m). In the v3.2.3e runs, a smaller dilution volume is used and the doses are higher by this ratio (e.g., the dose at 100 kyr is 9.2359E+00 mrem/yr (v3.2.3e) compared to 3.1716E-01 mrem/yr (v3.2.3). Note that the ratio of these doses is the same ratio as the dilution volume ratio (29.1). Thus, the results are reasonable and expected. Also, an additional run was performed in the SCR273\flag15\test1\100k\v3.2.3\_modified subdirectory in which the pumping volume was made very small that caused the next largest dilution volume to be used in the computations. These results exactly matched those in SCR273\flag15\test1\100k\v3.2.3e (see SCR273\flag15\test1\100k\v3.2.3e\filecom2.out).

#### **TESTING FOR SCR274**

SCR274\test1\10k - Expected Results: See the description above of SCR273 for flag1\test1\10k. The results are in the v3.2.3 and v3.2.3e subdirectories of SCR273 for flag1\test1\10k and are consistent with the expected results.

SCR274\test1\100k - Expected Results: See the description above of SCR273 for flag1\test1\100k. The results are in the v3.2.3 and v3.2.3e subdirectories of SCR273 for flag1\test1\100k and are consistent with the expected results. The output below from the information printed to the screen during a TPA simulation (see tpa.inp) illustrates that the early peak releases are not being treated as no releases in v3.2.3e. Note that only Tc99 was analyzed in this test for illustrative purposes because it exhibits source depletion using SF dissolution rate model 1 and has no ingrowth.

xec: failed WPs from CORROSION event = 1647 at time = 20525.6 yr \*\*\* failed WPs: all WPs failed \*\*\* xec: calling ebsrel Highest release rates from Sub Area 1 Tc99 2.5854E+01 [Ci/yr/SA] at 2.216E+04 yr xec: calling uzft \*\*\* NEFTRAN is skipped for this UZ path since no layers have significant ground water travel time. \*\*\* Highest release rates from UZ 2.5854E+01 [Ci/yr/SA] at 2.216E+04 yr Tc99 xec: calling szft Highest release rates from SZ Tc99 1.0061E+01 [Ci/yr/SA] at 5.375E+04 yr v3.2.3 ----subarea 1 of 7 realization 1 of 1 \_\_\_\_\_ xec: calling uzflow xec: calling nfenv xec: calling ebsfail ebsfail: time of WP failure = 20525.6 yr xec: failed WPs from INITIAL event = 16 at time = 0.0 yr xec: failed WPs from CORROSION event = 1647 at time = 20525.6 yr \*\*\* failed WPs: all WPs failed \*\*\* xec: calling ebsrel Highest release rates from Sub Area 1 Tc99 2.5854E+01 [Ci/yr/SA] at 2.216E+04 yr xec: calling uzft There is no UZ release xec: calling szft There is no SZ release

#### **TESTING FOR SCR275**

SCR275\test1\10k - Expected Results: See the description above of SCR273 for flag1\test1\10k. The results are in the v3.2.3 and v3.2.3e subdirectories of SCR273 for flag1\test1\10k and are consistent with the expected results.

SCR275\test1\100k - Expected Results: See the description above of SCR273 for flag1\test1\100k. The results are in the v3.2.3 and v3.2.3e subdirectories of SCR273 for flag1\test1\100k and are consistent with the expected results.

SCR275\test2\10k and SCR275\test2\100k - Expected Results: The filecomp.out file in the SCR275\test2\10k\v3.2.3e and SCR275\test2\100k\v3.2.3e subdirectories shows the time and date are included in the ASHPLUME output file.

#### **TESTING FOR SCR276**

SCR276\test1\10k - Expected Results: See the description above of SCR273 for flag1\test1\10k. The results are in the v3.2.3 and v3.2.3e subdirectories of SCR273 for flag1\test1\10k and are consistent with the expected results (i.e., the constant parameters in cp.tpa are written to this v3.2.3e file in double precision, instead of single precision as in v3.2.3).

SCR276\test1\100k - Expected Results: See the description above of SCR273 for flag1\test1\100k. The results are in the v3.2.3 and v3.2.3e subdirectories of SCR273 for flag1\test1\100k and are consistent with

the expected results (i.e., the constant parameters in cp.tpa are written to this v3.2.3e file in double precision, instead of single precision as in v3.2.3).

30/34

#### **TESTING FOR SCR277**

ı.

SCR277\test1\10k - Expected Results: See the description above of SCR273 for flag1\test1\10k. The results are in the v3.2.3 and v3.2.3e subdirectories of SCR273 for flag1\test1\10k and are consistent with the expected results.

SCR277\test1\100k - Expected Results: See the description above of SCR273 for flag1\test1\100k. The results are in the v3.2.3 and v3.2.3e subdirectories of SCR273 for flag1\test1\100k and are consistent with the expected results.

SCR277\test2\10k and SCR277\test2\100k - Expected Results: The filecomp.out files in the SCR277\test2\10k\v3.2.3e and SCR277\test2\100k\v3.2.3e subdirectories show many differences in the results compared to the SCR273\flag1\test1\10k\v3.2.3 and SCR273\flag1\test1\100k\v3.2.3 subdirectories, including the expected differences noted in the test plan for the cp.tpa file (single vs. double precision), the time, date and header of the run, and differences described and explained earlier in this report. The v3.2.3\_modified subdirectories contains output from simulations that stopped execution because the TPA v3.2.3 code did not have the capability to accept a tpa.inp parameter names that wasn't previously defined in the tpanames.dbs file. The differences in the v3.2.3 and v3.2.3e results arise from the addition of new sampled parameters in the tpa.inp file, which causes a different set of output values from the LHS sampling. Most significant to this test is that not only were the 10 new sampled parameters and two flags added to the sp.tpa, cp.tpa, spquery.tpa files, but also the 10 new parameters were added to the tpanames.dbs file was shown below:

new1parameter	1
new2parameter	2
new3parameter	3
new4parameter	4
new5parameter	5
new6parameter	6
new7parameter	7
new8parameter	8
new9parameter	9
new12parameter	10

Additionally, in the samplpar.hdr file, the new parameter names are not listed with a name or abbreviation (see below):

Input file tpa.inp as supplied with TPA Version 3.2.4b Code. 8-27-99 TPA 3.2.3.e PVM capable, Job started: Sat Nov 06 09:21:44 1999 Names for Sampled Parameters (Nonconstant) Specified in "tpa.inp" - Values for Each Vector

2		
3		
4		
5		
6		
7		
8		
9		
10		
11	AAMAI@S	ArealAverageMeanAnnualInfiltrationAtStart[mm/yr]
12	MAPM@GM	MeanAveragePrecipitationMultiplierAtGlacialMaximum
13	MATI@GM	MeanAverageTemperatureIncreaseAtGlacialMaximum[degC]
14	FOC-R	FractionOfCondensateRemoved[1/yr]

It would be reasonable to write either a dummy abbreviation or a number with the parameter name in this file.

SCR277\test3\10k and SCR277\test3\100k - Expected Results: The filecomp.out files in the SCR277\test3\10k\v3.2.3e and SCR277\test3\100k\v3.2.3e subdirectories show many differences in the results compared to the SCR273\flag1\test1\10k\v3.2.3 and SCR273\flag1\test1\100k\v3.2.3 subdirectories, including the expected differences noted in the test plan for the cp.tpa file (single vs. double precision), the time, date and header of the run, and differences described and explained earlier in this report. The differences in the results arise from the addition of new sampled parameters in the tpa.inp file, which causes a different set of output values from the LHS sampling. Most significant to this test is that not only was the new sampled parameter added to the sp.tpa, cp.tpa, spquery.tpa files, but also the new parameter was added to the tpanames.dbs file was shown below:

BeginningOfSEISMOWPFailureInterval3[yr]	SeisInt3
BeginningOfSEISMOWPFailureInterval4[yr]	SeisInt4
FOCTR	FOCTR1

(note that parameter name matched an abbreviation in tpanames.dbs and that the abbreviation was changed appropriately)

SCR277\test4\10k and SCR277\test4\100k - Expected Results: The filecomp.out files in the SCR277\test4\10k\v3.2.3e and SCR277\test4\100k\v3.2.3e subdirectories show many differences in the results compared to the SCR273\flag1\test1\10k\v3.2.3 and SCR273\flag1\test1\100k\v3.2.3 subdirectories, including the expected differences noted in the test plan for the cp.tpa file (single vs. double precision), the time, date and header of the run, and differences described and explained earlier in this report. The differences in the results arise from the addition of two new sampled parameters in the tpa.inp file, which causes a different set of output values from the LHS sampling. Most significant to this test is that not only were the two new sampled parameter added to the sp.tpa, cp.tpa, spquery.tpa files, but also the new parameter was added to the tpanames.dbs file was shown below:

BeginningOfSEISMOWPFailureInterval3[yr]	SeisInt3
BeginningOfSEISMOWPFailureInterval4[yr]	SeisInt4
AbCdEfGhIjKlMnOpQrStUvWxYz	ACEGIKMO
AaCcEeGgIiKkMmOoQqSsUuWwYy	ACEGIKM1

(note that the upper case letters were the same in the two parameter names and that the abbreviation was changed appropriately)

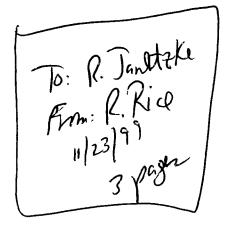
Mer h/lic

31/34

Follow-up Testing for SCRs 273 - 277

1

**TPA Version 3.3** 



32/34

testing performed by

**Robert Rice** 

report submitted

November 23,1999

Aler h (26) 1/23/5)

Follow-up testing for SCRs 273 to 277 was performed and the results summarized below. This write-up will be extracted and used for the test report.

33/20

Note: In the follow-up test results provided in this report, the v3.2.3 and v3.2.3n output is different not only because of the reasons identified in the test plan (i.e., differences of single versus double precision in the cp.tpa file and the time and date of the run) but also because of changes introduced in the versions from 3.2.3e to 3.2.3n. Specifically, the releaset.f values are somewhat different because of a modification in the interpolation algorithm that allowed for variable time steps. Also, determination of the SEISMO magnitude of events was changed from the method in v3.2.3 and v3.2.3e to the method in v3.2.3n. Consequently, comparison of the results as described in the follow-up test plan may need to be altered slightly. Any differences will be highlighted in the following discussion of results.

follow\_up/test1\10k - Expected Results: This test is establishes a baseline between the version 3.2.3 and 3.2.3n results for 10,000 yr and is a follow-up to SCR273\flag1\test1\10k. The filecomp.out file in follow\_up\test1\10k\v3.2.3n shows reasonable results and no unexpected differences in the output files when compared to the results in the follow\_up\test1\10k\v3.2.3 subdirectory, except for the expected differences noted in the test plan for the cp.tpa file (single vs. double precision); the time, date and header of the run; and the differences in the release rates from releaset.f and the magnitude of the seismic events, which were expected as described at the beginning of this test report.

follow\_up\test1\100k - Expected Results: This test is establishes a baseline between the version 3.2.3 and 3.2.3n results for 100,000 yr and is a follow-up to SCR273\flag1\test1\100k. The filecomp.out file in follow\_up\test1\100k\v3.2.3n shows reasonable results and no unexpected differences in the output files when compared to the results in the follow\_up\test1\100k\v3.2.3 subdirectory, except for the expected differences noted in the test plan for the cp.tpa file (single vs. double precision); the time, date and header of the run; and the differences in the release rates from releaset.f and the magnitude of the seismic events, which were expected as described at the beginning of this test report.

follow\_up/test2/10k - Expected Results: This test is a follow-up to SCR273/flag6/test1/10k. The filecomp.out file in follow\_up/test2/10k/v3.2.3n shows reasonable results and no unexpected differences in the output files when compared to the results in the follow\_up/test2/10k/v3.2.3 subdirectory, except for the expected differences noted in the test plan for the cp.tpa file (single vs. double precision); the time, date and header of the run; and the differences in the release rates from releaset.f and the magnitude of the seismic events, which were expected as described at the beginning of this test report. Specifically, this test verifies that the chloride concentration is zeroed out in the chlrdmf.dat file for v3.2.3n when the UUL is removed.

follow\_up\test2\100k - Expected Results: This test is a follow-up to SCR273\flag6\test1\100k. The filecomp.out file in follow\_up\test2\100k\v3.2.3n shows reasonable results and no unexpected differences in the output files when compared to the results in the follow\_up\test2\100k\v3.2.3 subdirectory, except for the expected differences noted in the test plan for the cp.tpa file (single vs. double precision); the time, date and header of the run; and the differences in the release rates from releaset.f and the magnitude of the seismic events, which were expected as described at the beginning of this test report. Specifically, this test verifies that the chloride concentration is zeroed out in the chlrdmf.dat file for v3.2.3n when the UUL is removed.

**follow\_up\test3\10k and follow\_up\test3\100k - Expected Results:** This test is a follow-up to the SCR273\flag1\test1\10k and SCR273\flag1\test1\100k testing which identified a difference in the implementation of the WP stiffness (i.e., a tpa.inp parameter in v3.2.3 and a computed value in v3.2.3n). The filecomp.out file in follow\_up\test3\10k\v3.2.3n shows reasonable results and no unexpected differences in the output files when compared to the results in the follow\_up\test3\10k\v3.2.3 subdirectory, except for the expected differences noted in the test plan for the cp.tpa file (single vs. double precision); the time, date and header of the run; and the differences in the release rates from releaset.f and the magnitude of the seismic events, which were expected as described at the beginning of this test report. Because of the change in the methodology used to determine the magnitude of the seismic event and that there were no seismic events in both v3.2.3 and v3.2.3n output, it was not possible to directly match outputs. However, a hand calculation using an equation in the v3.2.3n seismo.f and the values specified in tpa.inp that were used to compute the WP stiffness in v3.2.3n was consistent with the constant value for the WP stiffness specified in v3.2.3n seismo.f are shown below:

```
WPWall = OuterWPThickness + AInnerWPThickness
Rave = WPDiameter - WPWall/2.0d0
Package_Stiffness = 48.d0 * Package_Modulus * 3.14159d0 *
& Rave**3 * WPWall / WPLength**3
```

34/34

with the following values (these values are specified in tpa.inp):

```
OuterWPThickness = 0.1 m
AInnerWPThickness = 0.02 m
WPDiameter = 1.802 m
Package_Modulus = 2.07 \times 10^{11} Pa
WPLength = 5.682 m
```

Using these values, Package\_Stiffness =  $1.2146 \times 10^{10}$  Pa-m. A value of  $1.21 \times 10^{10}$  Pa-m was specified in v3.2.3 tpa.inp. Thus the values are consistent.

- 10- 4/23 11/23/19)

SOFTWARE CHANGE REPORT

# SOFTWARE CHANGE REPORT (SCR)

1/257

SCR No. (Software Developer Assigns): PA-SCR-288	<b>Software Title and Version:</b> TPA 3.3	/Project No: 20-1402-762
Affected Software Module(s), I	Description of Problem(s):	
This SCR does not address a spe the reasonableness test specified	cific module, but rather is a vehicle for the solution in the SDP.	he documentation of
Change Requested by: S. Mohanty Date: 3-15-00	Change Authorized by (Software Dev R. Janetzke Date: 3-15-00 R. Jonethe	veloper):
<b>Description of Change(s) or Pr</b> <i>justify</i> ):	oblem Resolution (If changes not imple	mented, please
This reasonableness test compare	es output of TPA4.0 to TPA3.2.3.	
<b>Implemented by:</b> N/A	Date:	
Description of Acceptance Tests	5:	
See attached.		
Tested by: S. Naver S. Mayer Stefon Mar	<b>Date:</b> 3-31-00	

CNWRA Form TOP-5 (01/99)

۰,

## TPA Reasonableness Test Plan - SCR 288

2/297

Test name: TPA4.0beta - Reasonableness Test - SCR288

#### Anticipated start date: 03-15-00

Anticipated completion date: 03-31-00

Amount of your time available to perform this test: 90%

# Percent of testing time to be spent in process level testing and system level testing (e.g. 50/50): 0/100

[Process level testing tests the subroutine in standalone mode outside of the TPA code, usually with the aid of a special purpose driver of trivial construction. System level testing tests the subroutine in a fully integrated environment with the TPA code.]

Output files to be checked: infilper.res, nearfld.res, uzst.rlt, szst.rlt, totdose.res, gwttuzsz.res

Input files to be checked for proper data transfer to the program: tpa.inp, strmtube.dat

### Disposition of documentation (storage medium, physical location, and access method):

[Documentation should include test driver source code, and input, intermediate and output files. Also include any plot files or plot hard copies that are used to display the results.]

Test work performed on vulcan

Results stored on attached floppy Some results and discussion stored in Scientific Notebook #170

#### Initial comparison test:

Major changes of base case mean value simulations in output totdose.res will be identified.

#### **Functional test:**

The parameter values and/or code changes that significantly influence prediction changes will be identified.

#### **Reasonableness test:**

The reasonableness of cause and effect will be discussed.

#### Final Checklist (completed during testing):

- Did the modification substantially change the results?

- Were TPA 3.3 and TPA 4.0beta compared using corresponding mean values in tpa.inp?

- Which nuclides were monitored to determine reasonableness of results in term of dose?

# TPA Test Results - SCR 288

٠,



Details of the test and test results can be read in the appropriate section of scientific notebook #170. Some details of the notebook entry are printed and attached.

The input files, code generated output files, and code performance testing files that were used for this test are documented in attached floppy disk.

Initial comparison test:	All main changes documented and discussed.			
Functional test:	See attached notebook excerpt.	DONE		
Reasonableness test:	See attached notebook excerpt. PAS			
Final Checklist (completed d	uring testing):			
- Did the modification substanti	ally change the results?		YES	
- Were TPA 3.3 and TPA 4.0be	ta compared using corresponding mean values in tpa.inp	)?	YES	
- Which nuclides were monitored to determine reasonableness of results in term of dose?				

### 4. DISCUSS REASONABLENESS OF BASE CASE COMPARISON

4.1 Repeat final reasonableness test

Based on the preliminary findings, and given the rapid succession of code in parameter input changes in parallel to the preliminary work, a series of core reasonableness tests have been repeated.

4/257

They focus on the prediction of TEDE obtained from versions 3.2.3 and 4.0. To describe the influence and evaluate reasonableness of the main parameters and changes introduced in version 4.0, following scenarios were simulated and compared to each other:

1) Base case 3.2.3

۰.

2) As 1), with all WPs forced to fail at 16000 [yr] (to have comparison case independent of corrosion)

3) As 2), using only single subarea model (for easier comparison of relative average SZ travel times)4) Base case 4.0

5) As 4), with DripShieldFailureTime set to 0 (simulate no drip shield presence)

6) As 5), with all WPs forced to fail at 16000 [yr] (to have comparison independent of corrosion)

7) As 6), using only single subarea (for easier comparison of relative average SZ travel times)

8) As 7), with DistanceFromTuffToAlluviumInterface reset to 5.0 [km] (approximate 3.2.3 input)

9) As 8), with total waste reduced to 62728 [MTU] (to approximate #WPs used in 3.2.3) 10) As 9), with 8 SAs

11) As 5), with distance and total waste approximated to 3.2.3, and mean corrosion rates modified by setting AA\_1\_1 to 39000 (value chosen so that WP failure is ~ 17000, similar to 3.2.3 base case) 12) As 11), with DripShielFailureTime back to 7422 [yr]

13) As 11), with DistanceFromTuffToAlluviumInterface reset to original base case value of 12.5 [km]

#### 4.2 Discuss results

The influence of the dripshield as predicted with TPA version 4.0 is to delay initial radionuclide arrival time. It has no predicted influence on TEDE resulting from intermediate time releases (in this case, resulting from the corrosion of most WP at ~ 17000 [yr]). The comparisons were done for version 4.0, both for the base case and for the case in which WP corrosion was forced. For each case, the influence of the dripshield, by either setting DripShieldFailureTime to 0.0 [yr] or to 7422 [yr], was considered.

Figure 4.1.1 shows the simualted results. It also shows that the DripShield has no influence of the intermediate time arrival of radionuclides, since both "corrosion" curves overlap for the influence of corrosion related release. This is reasonable, since the dripshield is supposed to prevent radionuclides to be transported from the repository, even if WP have failed early on. It is also reasonable that, if the dripshield fails before WP corrode, that the release from corroded WP yields a TEDE which is not affected by the dripshield.

Note that the base case 4.0 does not predict corrosion failure over the first 50000 [yr] with the given set of mean input parameters. Here is not the place to evaluate whether model and/or parameter assumptions related to WP corrosion are appropriate or not. What is observed is that, these models and/or parameters given as they are, it is reasonable that the TEDE prediction lacks the second peak in comparison to results from version 3.2.3. The increase in TEDE predicted towards the end of the 50000 [yr] period considered is likely due to the delayed arrival of radionuclides that were released with initial WP failure.

To make a direct comparison of the influence of corrosion possible, an *ad hoc* change was done in the input parameter set in tpa.inp. Corrosion was simulated by modifying the input parameter  $AA_1_1$ , which governs the average, even corrosion of the outer overpack. A value was chosen to assure that corrosion failures occur at about the same time as in version 3.2.3. Figure 4.1.1 shows that with corrosion simulated in this manner, version 4.0 also predicts a second peak TEDE, and values at intermediate times which are two orders of magnitude higher than without corrosion.

In Figure 4.1.2, the 3.2.3 base case is compared to 4.0 base case and to modifications of the latter, where 1) the dripshield was set to fail at 0.0 [yr], 2) the WP corrosion rate was input to

approximate 3.2.3 corrosion failure times, 3) the number of WP was reduced to equal the 3.2.3 base case, and 4) the distance to tuff-alluvium interface was either set to 5.0 [km] to approximate the 3.2.3 case, or left at the default 4.0 mean input value of 12.5 [km].

5/357

Clearly, the main differences in TEDE predictions from versions 3.2.3 and 4.0 base cases are due to the introduction of the drip shield, and to the modified corrosion properties. By comparison, the two modified simulations predict TEDE that are closer to the old version 3.2.3 base case.

However, these TEDE curves still have some unexplained differences. Mainly, the modified base case 4.0 version simulations predict early and intermediate breakthrough peaks that are roughly a factor of four greater than predicted by version 3.2.3. Further, the time of these peaks are shifted by several millenia.

A first hypothesis to explain these remaining differences called upon the modified dose conversion factors for the new version. However, the only radionuclides that appeared in GW by the end of 50000 [yr] to any significant concentration were Tc99, I129, Cl36, Se79, and Np237. The average conversion factors used in the different versions were compared to each other and no significant update changes were found for these specific radionuclides.

A second hypothesis to explain the differences was based on the modified transport behavior. Especially, the simulations of transport through the SZ rely upon significantly altered input data.

A preliminary comparison of average GW travel times through the UZ an SZ in the different subareas indicates that there have been a number of substantial changes to the code estimates. For example, UZ and SZ travel times now average 594 [yr] and 767 [yr], respectively. They fluctuate between 401 [yr] and 1317 [yr] for all SA in the UZ (except in SA8 with 17 [yr]), and are similar for all SA in the SZ. The resulting combined UZSZ GW travel times fluctuate between 797 [yr] and 2155 [yr], with an average of 1361 [yr]. By comparison with version 3.2.3, the averages for UZ, SZ, and combined UZSZ were 264 [yr], 3650 [yr], and 3914 [yr], respectively. Fluctuations were significantly higher, being 20 [yr] for most SA in UZ, except 823 [yr] in SA5 and 926 [yr] in SA6, and ranging from 2697 [yr] to 5951 [yr] for SZ.

Unfortunately, an overall change in transport parameter (setting the distance from Tuff to Alluvium to 5.0 [km] from 12.5 [km]) cannot explain the changes in TEDE since version 3.2.3. As far as peak times in the curves are concerned, the 5.0 [km] case yields an intermediate peak time similar to that of 3.2.3, while the 12.5 [km] case yields an early peak time similar to 3.2.3.

To gain greater insight, a detailed look at all involved radionuclides contributing to TEDE is offered. Only those radionuclides are shown that have significant breakthrough (i.e., if the release rate was  $10^{-7}$  [Ci/yr] or less by 50000 [yr], they are not shown): I129, Cl36, Tc99 for both versions, and Se79 and Np237 for version 4.0. Figures 4.1.3, 4.1.4. and 4.1.5 show the release rates for the three simulations considered for each of the 7, respectively 8 subareas.

Five main points are observed:

- Np237 and Se79 have breakthrough by 50000 [yr] in version 4.0 only

- The release rate estimates for the three most important radionuclides Tc99, I129, and Cl36 are roughly equal in magnitude for all simulations

- There is a significant time shift of the Tc99 predicted release rates relative to the I129 and Cl36 release rates when the Tuff to Alluvium interface distance is modified

- There is an overall time shift of BTCs due to the change of said distance

- All subareas yield similar BTCs for the three main radionuclides in version 4.0 simulations, while SA1 and SA2 yield a BTC delayed by more than 5000 [yr] in version 3.2.3

A comparison of results suggests the following:

- The strong increase (2 orders of magnitude) of Tc99 release rates from all subareas near 40000 [yr] (version 4.0, distance 5.0 [km]), when other release rates are slightly declining, is paralleled by only a minor increase in the TEDE curve. Thus Tc99 has only a minor contribution to todal dose when compared to I129 and Cl36.

- The time shift of BTCs from different subareas simulated in version 3.2.3, due to different transport properties input to the simulation, causes relatively lower peak TEDE than obtained with version 4.0, where all SA BTCs contribute peak release rates at similar times

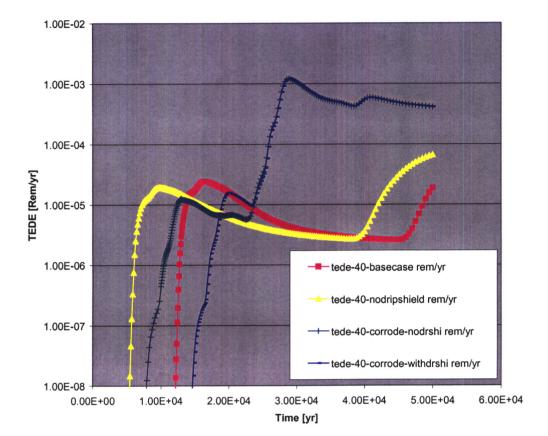
- The significant time shift of I129 intermediate time peak in version 3.2.3 simulation correlates with the dual peak of the corresponding TEDE curve

- The higher TEDE estimate at 50000 [yr] from version 4.0 is correlated with overall higher release rates at that time, and the possible contribution of the Se79 and Np237

۰.

,

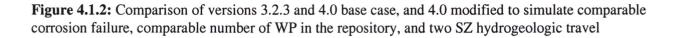
(e/387

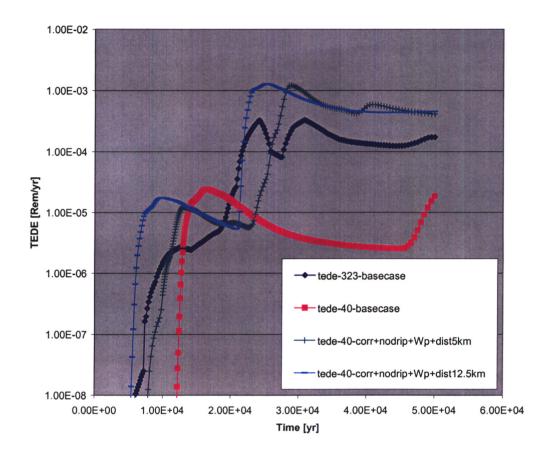


## Total Effctive Dose Equivalent - Influence of DripShield

7/397

Figure 4.1.1: Influence of DripShield

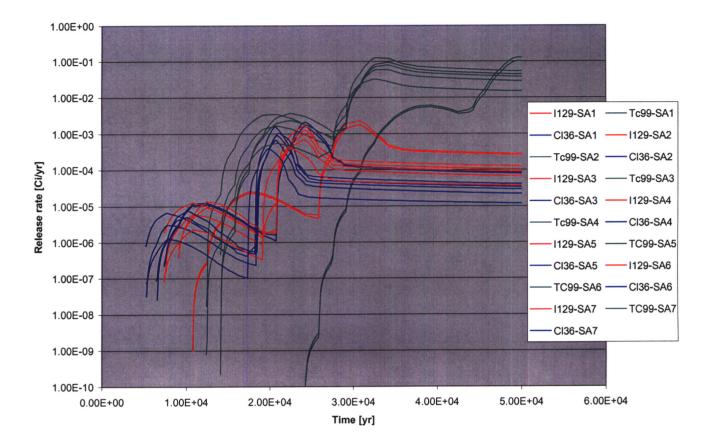




Total Effctive Dose Equivalent

8/357

scenarios

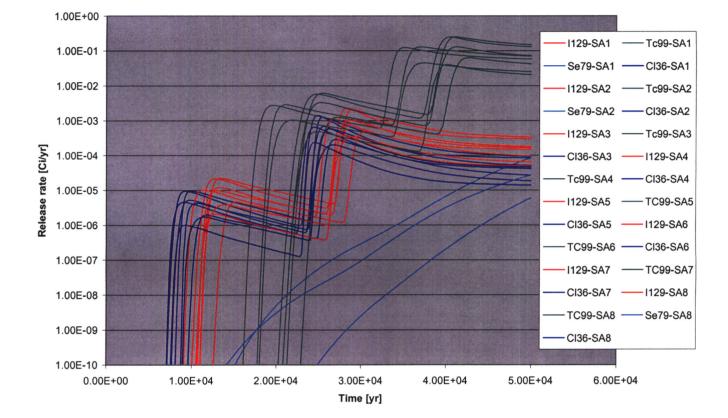


## Radionuclide release from SZ per SA - version 3.2.3

۰,

9/397

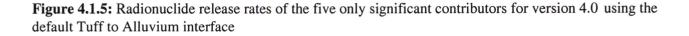
Figure 4.1.3: Radionuclide release rates of the three only significant contributors for version 3.2.3

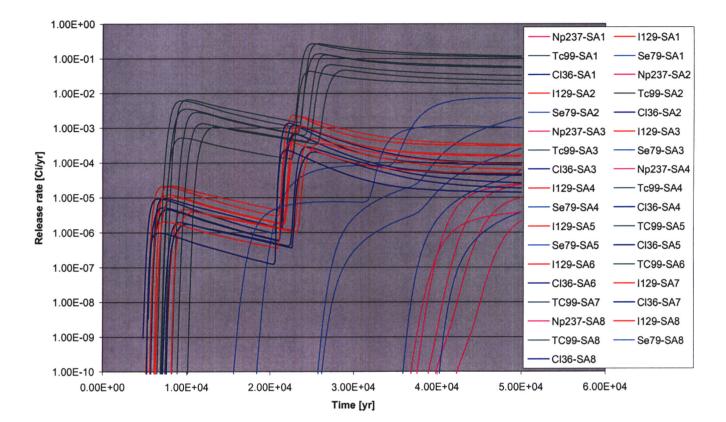


Radionuclide release rates from SZ per SA - version 4.0 5.0 [km] Tuff to Alluvium interface distance

10/357

**Figure 4.1.4:** Radionuclide release rates of the four only significant contributors for version 4.0 for a short Tuff to Alluvium interface comparable to version 3.2.3 simulations





Radionuclide release rates from SZ per SA - version 4.0 12.5 [km] Tuff to Alluvium interface distance



### 5. CONCLUSION

In summary, the differences of TEDE predicted by the mean value base cases of versions 3.2.3 and 4.0 are mainly influenced by a few parameters and/or code changes.

12/397

The introduced dripshield delays early radionuclide breakthrough times, which seems reasonable.

The modified material property models and parameter values do not predict WP corrosion for 50000 [yr]. As a consequence, a significantly reduced TEDE estimate at intermediate times is obtained. This seems reasonable. Note that it does not affect predictions for compliance period, since corrosion failure estimated in version 3.2.3 is also beyond that period.

With otherwise similar simulation conditions, the modified transport properties explain the remaining core differences of the TEDE estimates. Mainly, the more uniform arrival times of peak radionuclide release rates are responsible for higher TEDE estimated in version 4.0. The different assumptions (streamtube data input and tuff to alluvium interface) of SZ transport may explain the time differences in peak TEDE values.

## SOFTWARE CHANGE REPORT (SCR)

• .

•••

SCR No. (Software Developer Assigns): PA-SCR- 289	Software Title and Version: TPA 3.3	/ <b>Project No:</b> 20-1402-762				
Affected Software Modulc(s),	Description of Problem(s):					
subarca.f						
The qlhitsa routine does not cor subarea and the last point inside	rectly handle a segment with the first p the subarea.	oint outside the				
Change Requested by:Change Authorized by (Software Developer):R. JanetzkeR. JanetzkeDate: 1-19-00Date: 1-19-00						
<b>Description of Change(s) or Pr</b> <i>justify</i> ):	roblem Resolution (If changes not impl	lemented, please				
	ine if only the last point of a segment i he intersection coefficient for routine li					
Implemented by: Ron Janetzke Kon Jenetho	<b>Date:</b> 1-19-00					
Description of Acceptance Tes	ts:					
glhitsa subroutine correctly con	loped using the SUBAREA utility mod oputed the length of intersection of a lin cenarios. A complete description of the	ic segment with a				
Tested by: Rob Ricc	Date: 3/17/00					
CNWRA Parm TOP-5 (01/99)	Post-It" brand fax tran To Rom Jan et 7 Ba Gers 289, 293 Dept.	Smittal morno 7671 #at per KC Frem Kain 3 04 Co. Phone # 9/K - 4				

---------

Fax # Qil -5

**~**?

351-255

Phone # 915

11.

Fax #

-575%

10

13/397

## SCR-289: Modify glhitsa to handle starting point outside and ending point inside quadrilateral

14/387

3/16/00 through 3/17/00

۰.

The test plan for SCR-289 is listed below:

### **TPA Test Plan SCR-289**

Tester: Rob Rice

Test name: Modify glhits to handle starting point outside and ending point inside quadrilateral

Anticipated start date: March 16, 2000

Anticipated completion date: March 17, 2000

Amount of your time available to perform this test: 16 hours

Percent of testing time to be spent in process level testing and system level testing (e.g. 50/50): 100% of the time will be spent developing a test driver program and the associated test to exercise the qlhitsa subroutine in the SUBAREA utility module. Thus, there is no process-level or systemlevel testing associated with this testing.

Output files to be checked: screen print from the test driver program

Input files to be checked for proper data transfer to the program: source code for the test driver program

#### Disposition of documentation (storage medium, physical location, and access method):

All tests will be archived on a CD-ROM and described in a scientific notebook that will be submitted to the TPA code custodian, Ron Janetzke, upon completion of the testing. On the CD-ROM, the \testing\_4.0\ subdirectory will contain the test driver program (*test.1*) and the output from this driver (*test.out*). This test is associated with SCR-304 (line source instead of area source for the drift temperature calculation). Thus, the impact of this modification on the TPA results can examined in the SCR-304 testing results.

#### **Functional Test Descriptions:**

- **Test 1**: The *subarea.f* file will be modified to call the qlhitsa subroutine and test six different sets of scenarios of interest for a line segment intersecting a quadriliateral. That is, line segment endpoints (1) both on the quadrilateral; (2) not intersecting the quadrilateral; (3) starting point outside and ending point inside the quadrilateral; (4) starting point inside and ending point outside the quadrilateral; (5) both points inside the quadrilateral; and (6) both points outside the quadrilateral. The \testing\_4.0\ subdirectory contains the test driver program (*test.f*) and the output from this driver (*test.out*).
  - Hand calculations: Hand calculations for this testing are limited to verification that the length of intersection of the line segment with the subarea is correctly computed. Because simplified geometry was used to specify the coordinates of the line segments and subarea in the six test sets, the correctness of the computations will be evident by inspection of the output from the *test.f*

driver program in the *test.out* file that is available in the \testing\_4.0\ subdirectory.

- Cressel 1981 - MA

- System level: N/A

۰.

**Reasonableness Test Description:** Based on the hand calculations described above, the correctness of the length of intersection of the line segment with the subarea will be evaluated.

Final Checklist (completed during testing):

- Did the modification substantially change the results? N/A (see SCR-304 test results)

- Were TPA 3.3 and TPA 4.0beta compared using corresponding mean values in *tpa.inp*? N/A (see SCR-304 test results)

- Which nuclides were monitored to determine reasonableness of results in term of dose? N/A (see SCR-304 test results)

### **Discussion of test results for SCR-289:**

**Test 1 Results**: The listing for the test driver program (*test.f*) in the \testing\_4.0 directory is provided below. Note that the test driver program echos the input data and also supplies the expected correct output.

(file: *test.f* - driver program only)

program test\_qlhitsa

implicit double precision (a-h,o-z)

INCLUDE 'maxnsuba.i' INCLUDE 'subareaa.i' INCLUDE 'subareab.i' INCLUDE 'subareag.i' dimension xyp1(2) dimension xyp2(2) nsastore = 7 ikey = 88923 xystore(1,1,1) = 0.0d0

 $\begin{array}{l} xystore(2,1,1) = 0.0d0 \\ xystore(2,2,1) = 0.0d0 \\ xystore(2,2,1) = 1.0d1 \\ xystore(2,2,1) = 0.0d0 \\ xystore(1,3,1) = 1.0d1 \end{array}$ 

15/29-

16/397

xystore(2,3,1) = 1.0d1 xystore(1,4,1) = 0.0d0 xystore(2,4,1) = 1.0d1

isa = 1

٠

۰.

.

xyp1(1) = 0.0d0 xyp1(2) = 5.0d0 xyp2(1) = 1.0d1 xyp2(2) = 5.0d0

call qlhitsa(xyp1,xyp2,isa,iflag,alengthinsa)

```
print *,''
print *,' '
print *,'TEST 1: BOTH POINTS ON SUABREA'
print *,'xyp1=',xyp1(1),xyp1(2)
print *,'xyp2=',xyp2(1),xyp2(2)
print *,'
print *,'iflag=(1=hit,0=miss)',iflag
print *,'alengthinsa=',alengthinsa
print *,'(alengthinsa should be 10.0)'
print *,' '
print *,' '
xyp1(1) = -0.1d0
xyp1(2) = 5.0d0
xyp2(1) = 9.9d0
xyp2(2) = 5.0d0
call qlhitsa(xyp1,xyp2,isa,iflag,alengthinsa)
print *,' '
print *,''
print *,'TEST 2: LEFT OUT AND RIGHT IN SUBAREA'
print *,'xyp1=',xyp1(1),xyp1(2)
print *,'xyp2=',xyp2(1),xyp2(2)
print *,' '
print *,'iflag=(1=hit,0=miss)',iflag
print *,'alengthinsa=',alengthinsa
print *,'(alengthinsa should be 9.9)'
print *, "**
         *****
print *,''
print *,' '
xyp1(1) = 0.1d0
xyp1(2) = 5.0d0
xyp2(1) = 1.1d1
xyp2(2) = 5.0d0
```

call qlhitsa(xyp1,xyp2,isa,iflag,alengthinsa)

print \*,' '

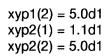
```
print *,''
          *****
print *,***
print *,'TEST 3: LEFT IN AND RIGHT OUT SUBAREA'
erint *,"xyp1=',xyp1(1),xyp1(2)
print *,'xyp2=',xyp2(1),xyp2(2)
print *,'
print *,'iflag=(1=hit,0=miss)',iflag
print *,'alengthinsa=',alengthinsa
print *,'(alengthinsa should be 9.9)'
print *,' '
xyp1(1) = 0.1d0
xyp1(2) = 5.0d0
xyp2(1) = 9.9d0
xyp2(2) = 5.0d0
call glhitsa(xyp1,xyp2,isa,iflag,alengthinsa)
print *,' '
print *,''
print *,'TEST 4: LEFT IN AND RIGHT IN SUBAREA'
print *,'xyp1=',xyp1(1),xyp1(2)
print *,'xyp2=',xyp2(1),xyp2(2)
print *,' '
print *,'iflag=(1=hit,0=miss)',iflag
print *,'alengthinsa=',alengthinsa
print *,'(alengthinsa should be 9.8)'
print *.''
print *,' '
xyp1(1) = -0.1d0
xyp1(2) = 5.0d0
xyp2(1) = 1.1d1
xyp2(2) = 5.0d0
call qlhitsa(xyp1,xyp2,isa,iflag,alengthinsa)
print *,''
print *,' '
print *,'
print *, TEST 5: LEFT OUT AND RIGHT OUT SUBAREA'
print *,'xyp1=',xyp1(1),xyp1(2)
print *,'xyp2=',xyp2(1),xyp2(2)
print *,''
print *,'iflag=(1=hit,0=miss)',iflag
print *,'alengthinsa=',alengthinsa
print *,'(alengthinsa should be 10.0)'
print *,''
print *,' '
```

17/387

xyp1(1) = -0.1d0

۰.

· ,



• .

ι,

call qihitsa(xyp1,xyp2,isa,illag,alengthinsa)

```
print *,' '
print *,' '
print *,''
print *,'TEST 6: NO INTERSECTION WITH SUBAREA'
print *,'xyp1=',xyp1(1),xyp1(2)
print *,'xyp2=',xyp2(1),xyp2(2)
print *,''
print *,'flag=(1=hit,0=miss)',iflag
print *,'alengthinsa=',alengthinsa
print *,'(alengthinsa should be 0.0)'
print *,''
print *,''
stop
end
```

The *test.f* program was compiled to generate the *test.exe* file The output from this executable is available in \testing\_4.0\test.out and is lsted below.

(file: *test.out*)

\*\*\*\*

iflag=(1=hit,0=miss) 1 alengthinsa= 10.000000000000 (alengthinsa should be 10.0)

\*\*\*\*\*

iflag=(1=hit,0=miss) 1 alengthinsa= 9.9000000000000 (alengthinsa should be 9.9)

\*\*\*\*\*

TEST 3: LEFT IN AND RIGHT OUT SUBAREA					
xyp1=	0.100000000000000	5.000000000000000			
xyp2=	11.0000000000000	5.000000000000000			

1

iflag=(1=hit,0=miss)

alengthinsa= 9.90000000000000 (alengthinsa should be 9.9)

\*\*\*\*\*\*

iflag=(1=hit,0=miss) 1 alengthinsa= 9.8000000000000 (alengthinsa should be 9.8)

\*\*\*\*\*

 TEST 5: LEFT OUT AND RIGHT OUT SUBAREA

 xyp1= -0.1000000000000
 5.000000000000

 xyp2= 11.000000000000
 5.00000000000000

iflag=(1=hit,0=miss) 1 alengthinsa= 10.000000000000 (alengthinsa should be 10.0)

\*\*\*\*\*

iflag=(1=hit,0=miss) 0 alengthinsa= 0.0000000000000 (alengthinsa should be 0.0)

Note that the expected and calculated output (i.e., alengthinsa) are the same for all tests. Thus, the testing results for SCR-289 reported above and archived in the \tesing\_4.0 directory indicates the TPA Version 4.0 code **PASSES** the test.

# **TESTING TPA VERSION 4.0 CODE**

20/397

х - с. т. т. т.

SCRs 304, 293, and 289

**Testing Performed by** 

**Robert W. Rice** 

March 23, 2000

## **TESTING TPA VERSION 4.0 CODE**

Three SCRs were identified in the following table for testing by R. Rice (SCRs 304, 293, and 289). The testing for these three SCRs is described in the following pages. See the \testing\_4.0 subdirectory on the CD accompanying the test results (submitted to R. Janetzke on 3/24/00) for the source code, executables, data, and output files. The test plans, the test results, and the scientific notebook are available in the \testing\_4.0\testplan subdirectory.

The TPA Version 4.0beta code was received from R. Janetzke on a CD dated 2/18/00. Installation tests were conducted in the \testing\_4.0\install\_test subdirectory on an NT PC and the results compared to the results included on the CD. The output of the installation test was entirely consistent with the output files included on the CD (except for the expected differences in the time and date of the run).

The results from the TPA Version 4.0beta code were compared to the results from the TPA Version 3.3 code, which was available from R. Janetzke on a CD dated 11/29/99. The TPA Version 3.3 code files are located in the \tpa33 subdirectory.

The following pages provide the test plans and results of testing conducted for SCRs 304, 293, and 289.

TPA	4.0	<b>Development Task Li</b>	st
-----	-----	----------------------------	----

Change #	Effort Level	Description	Implementer	Module	Work Outline	Area of Change	Tester	Status	SCR #	Rationale
0	М	Different corrosion rate for welds	Pensado/ Mohanty	failt.f	Weld corrosion built into overall corrosion calculation	code	Brossia	testing	2 <del>9</del> 4	Potential early failure mechanism
				ebsfail.f	Convert 6 hardwired values to input parameters.	code				
1	н	Flexibility in defining the exposure pathways	Muller	gentoo.f	Incorporate stand-alone GENII into TPA	code	LaPlante	testing	301	Capability to address concern of stakeholders
			LaPlante							
2	н	Stochastic biosphere and receptor group	Muller	gentoo.f	Incorporate stand-alone GENII into TPA, incorporate parameter for pluvial transition.	code	Weldy	testing		Capability to adoress concern of stakeholders
			Smith/ Janetzke/ LaPlante/ Mohanty							
4	н	Include drip shield	Pensado/ Mohanty	ebsrel.f, failt.f	New factor DRIP failure time given by CLST KTI.	code	Codell	testing	294	EDA-II Design
				tpa.inp	Add 2 new parameters.	data				
			Codell	releaset.f	Pre-exponential term.	code	Mohanty	testing		
19	L	Time-dependent mass loading (resuspension ash)	Weldy/ Esh	dcags.f	modify distribution (make time- dependent)	code	Smith	testing	292	Reduce excess conservatism
6	м	Alluvium length variation,	Menchaca/ Janetzke	szft.f	Modify hardwired minimum Tuff length	code	Menchaca	testing	300	Remove feature inconsistent with stochastic
			Winterle	strmtube.dat		data		testing		PA
		Clarify diffusion parameter	McCartin	szft.f	Add penetration distance and fractures per meter parameters.	code	Esh	testing	290	
11	L	# packages entrained in conduit and expelled to surface.	Janetzke	volcano.f	remove geometric consideration in volcano.f. Add/modify # packages distribution	code	Weldy	testing	293	Address possible non- conservatism
12	L	Number of magma induced mechanical failures remaining in drift.	Janetzke	volcano.f	Accommodate new sampled parameter.	code	Rice	testing		Improved information.
				tpa.inp	Add new sampled parameter.	data				

22/35)

# TPA 4.0 Development Task List

Change #	Effort Level	Description	Implementer	Module	Work Outline	Area of Change	Tester	Status	SCR #	Rationala
27	М	Temporal variability of flow rate.	Rice/ Esh	ebsrel.f	FMULT, FOW	code	Mohanty	testing	303	Improve dynamic features
				ebsrel.def						of code
			Codell	releaset.f		code				
30	н	WP Temperature	Mohanty	nfenv.f	Modify existing model based on EDA-II design	code	McCartin	testing	304	EDA-II Design
43	м	Repository layout	Janetzke	exec.f	Reflect EDA-II design	code	Rice	testing		EDA-II Design
40	м	SEISMO generate seismic events in a repeatable manner	Muller/ Janetzke	seismo.f	system -level code change	code	Janetzke	testing	298	improve interpretation.
42	М	Enable logbeta and iuniform sampled parameter distributions	Codell	snllhs.f	Add logbeta and iuniform distributions to snllhs.f.	code	Janetzke	testing	299	With these additional features the original internal Monte Carlo sampling scheme can be fully replaced with the LHS method.
8	М	Failure type dependent water contact model	Rice	ebsrel.f	Bathtub or flowthru based on failure type.	code	Pensado	testing	296	Remove potential code inconsistency
				ebsrel.def	Add new controls for failure types	data				
				tpa.inp	Add 8 flags to map failure type to model	data				
			Codell	releaset.f	Accommodate new ebsrel.inp file.	code	Mohanty	testing		
32	L	Radiolysis effects via H2O2.	Pensado/ Mohanty	failt.f ebsfail.f	New range of values for models 1 and 2 parameters.	code	Codell	testing	294	Improved infromation.
38		Variable times steps for reflux models 2 & 3.	Esh	nfenv.f	Use larger time steps after 10k years	code	Mayer	testing	305	Improve code execution.
35	L	Update mean infiltration.	Stohoff	uzflow.f	Move some of the precipitation and temperature modelling to a preprocessor.	code	Fedor	testing	291	Incorporate new theory and data, and reduce TPA run times.
45	1	Use data files for invent.f information	Rice	invent.f	Move bwr & pwr time histories and percentages to a data file.	code	Menchaca	testing	295	Improve flexibility of code.

65E/EC

Change #	Effort Level	Description	Implementer	Module	Work Outline	Area of Change	Tester	Status	SCR #	Rationale
Bug Fix		Modify qlhitsa to handle starting point outside and ending point inside quadrilateral	Janetzke	subarea.f		code	Rice	testing	289	
Bug Fix		The equation for 'average radius' in seismo was mistyped.	McCartin/ Janetzke	seismo.f	As a minimum rerun the importance analysis run that revealed the inconsistency.	Code	Pensado	testing	302	

(28/2 (28/

.

25/397

# END OF TESTING FOR SCRS 304, 293, AND 289. AS PRESENTED ABOVE, THE TPA

.

.

VERSION 4.0 CODE PASSAS ALL OF THE TESTS DESCRIBED IN THE TEST PLANS FOR THESE SCRS.

26/ /387

# SOFTWARE CHANGE REPORT (SCR)

SCR No. (Software Developer Assigns): PA-SCR-290	Software Title and Version: TPA 3.3	<b>/Project No:</b> 20-1402-762
Affected Software Module(s), I	Description of Problem(s):	
szft.f, tpanames.dbs		
The input parameters for tuff diff small calculation in the code.	fusion could be made more user freind	ily by performing a
Change Requested by: T. McCartin Date: 1-19-00	Change Authorized by (Software L R. Janetzke Date: 1-19-00	Developer):
<b>Description of Change(s) or Pro</b> <i>justify</i> ):	oblem Resolution (If changes not imp	plemented, please
The porosity of the tuff layer was constant value of 0.8.	adjusted by a new PenetrationFractic	on parameter with a
A new code variable PenetrationI FracturesPerMeter with a constant	Distance is calculated with a new input at value of 10.0, and the PenetrationFr	it parameter called raction.
The final diffusion rate was chang penetration distance.	ged to be a function of porosity, input	diffusion rate, and
Implemented by: Tim McCartin In McCart	Date: 3/14/2000 1-24-00	
Description of Acceptance Tests	3: (see attached test plan)	<u> </u>
1) Spreadsheet calculation of the The code passed the acceptant	diffusion rate to verify the equations we test.	were coded properly.
<ol> <li>Verification that the new input NEFIRAN.</li> <li>The code passed the acceptar</li> </ol>	t in TPA40 results in the appropriate on the appropriate of the second	liffusion rate used by
Tested by: David Esh David V. R	Date: 3-14-00 3/14/2000	
WRA Form TOP-5 (01/99)		
		MAR 1 4 200

· · · ·'

## TPA Test Plan

21/257

# Test name: Matrix Diffusion parameter calculation

Anticipated start date: 3-8-00

Anticipated completion date: 3-14-00

Amount of your time available to perform this test: 20%

Percent of testing time to be spent in process level testing and system level testing (e.g. 50/50):

Because the code change was simply a new presentation of data that is used to calculate a previous TPA 3.3 input parameter (DiffusionRate\_STFF) a simplified driver for process testing was not constructed. The code was tested by running various mean value problems at the system-level.

system-level testing = 100%

## Output files to be checked: neflisz.inp

# Input files to be checked for proper data transfer to the program: tpa.inp

**Disposition of documentation (storage medium, physical location, and access method):** files and documentation provided via e-mail message to R. Janetzke on 3-14-00. Files and documentation to reside permanently on C:\TPA\_OUT\SZTest2, including:

MatDiff_test_plan_TPA40.wpd	This document
scr_290_Esh.wpd	SCR for this code change
MatDiffTest.xls	Spreadsheet calculations for the code change
tpa.sztest.001	tpa.inp file with DiffusionRate_STFF=0.0
tpa.sztest.002	tpa.inp file with DiffusionRate_STFF=1.0E-14
tpa.sztest.003	tpa.inp file with DiffusionRate_STFF=1.0E-1
nefiisz.inp.001	Created NEFTRAN input file resulting from tpa.sztest.001
nefiisz.inp.002	Created NEFTRAN input file resulting from tpa.sztest.002
nefiisz.inp.003	Created NEFTRAN input file resulting from tpa.sztest.003

## Functional Test Descriptions:

# - Hand Calculations: The code delivers the same result as the equations given below:

The spreadsheet MatDiffTest.xls was created to perform calculation of the diffusion rate parameter (DiffusionRate\_STFF = rold) using the new input parameters (FracturesPerMeter\_STFF = z, ImmobilePorosityPenetrationFraction\_STFF = n) and the old input parameters (TPA40 DiffusionRate\_STFF = rnew, ImmobilePorosity\_STFF = q).

Penetration distance = x = n/(2 \* z)

Immobile porosity = y = q \* n

DiffusionRate\_STFF = rold = (y \* rnew)/(0.28 \* x^2)

The spreadsheet calculations, for similar input, resulted in identical values to those created in nefiisz.inp. Therefore the code passes the acceptance test.

## - Process-level tests: not applicable

- System-level tests: The code properly reads input from the tpa.inp file and generates nefiisz.inp file.

28 ban

Three input files were generated to test three different diffusion rate values (tpa.sztest.001, tpa.sztest.002, tpa.sztest.003) and the generated NEFTRAN output files were examined to verify the correct transfer of data (nefiisz.001, nefiisz.002, nefiisz.003). The values in the input files generated for use by NEFTRAN were correct.

# Therefore the code passes the acceptance test.

# Reasonableness Test Description: not applicable or covered above

Final Checklist (completed during testing):

2 1

3

- Did the modification substantially change the results? No, no performance metric needed for this code change.

- Were TPA 3.3 and TPA 4.0beta compared using corresponding mean values in tpa.inp? No, no performance metric needed for this code change.

- Which nuclides were monitored to determine reasonableness of results in term of dose? Not applicable

Math. If Jest. XIS

## Parameters

¢

3.1

I diamotoro		
Fracturespermeter	10	B3
Penetration Fraction	0.8	B4
ImmobilePorosity_STFF	0.01	B5
Matirx Porosity		
DiffusionRate_STFF	1.00E-14	B7
Penetration distance	0.04	B9
Immobile porosity	0.008	B10
Diffusion rate	1.786E-13	

Equations Used (B4/(2\*B3) (B5\*B4) (B10\*B7)/(0.28\*(B9)^2) 29/357

Calculation of old Diffusion rate

		-touteted uptue Doput
File	code value c	alculated value Result
tpa.sztest.001	0	d exact to round-off
tpa.sztest.002	1.79E-13	1.78571E-13 exact to round-off
tpa.sztest.003	1.79E+00	1.78571E+00 exact to round-off
•		

code values taken from the nefiisz.inp file

# SOFTWARE CHANGE REPORT (SCR)

۳ ٦

SCR No. (Software Developer Assigns): PA-SCR-291	<b>Software Title and Version:</b> TPA 3.3	<b>/Project No:</b> 20-1402-762
Affected Software Module(s), I	Description of Problem(s):	
-	of preprocessor that mimics uzfl ver and simulated TPA routines uzflow	.OW
	or identical to released version mr.i, uz_climz.i, uz_flowi.i, u	z_flowr.i,
new data file (other data maiDTBL.dat output from th	the simulated TPA routines in t	
<b>Change Requested by:</b> S. Mohanty Date: 1-19-00	Change Authorized by (Software Developer): R. Janetzke Date: 1-19-00	
<b>Description of Change(s) o</b> please justify):	r Problem Resolution (If change.	s not implemented,
and initchar, which initia	clude 3 new routines, initr, in: lize a vector with an input valu ent in zeroi was corrected.	
<b>Implemented by:</b> S. Stothoff	<b>Date:</b> 1-26-00	
Description of Acceptance Test	s: Note: Testing for 5.	CR 291
is superceded by t SCR 312. Pro	he modifications and T	esting for
Tested by:	Date:	
NWRA Form TOP-5 (01/99)	SCR PA-SCR-312 1 Evidner Sim	for objective

30/397



SOFTWARE CHANGE REPORT (SCK)			
SCR No.	PA-SCR-291	Software Title and Version: TPA 4.0beta	<b>/Project No:</b> 20-1402-762
Affected Soft	ware Module(s), I	Description of Problem(s):	
shallow infiltra estimates preparegression equi- change report. inclusion of ve	ation. The TPA 4.0 ared by the ITYM ation for shallow i Regression equation getation model ne	is on the UZFLOW module. The a	a table of infiltration only had TPA 3.2 sitating this software bedrock types and the
Change Require R. Fedors Date: 3-8-00	ested by:	Change Authorized by (Software Developer): R. Janetzke Date: 3-8-00	
<b>Description of</b> <i>justify</i> ):	f Change(s) or Pro	oblem Resolution (If changes not in	mplemented, please
	escription of ITYM ocumentation Appe	1 preprocessor. A more complete de endix H.	escription is included in
<b>Implemented</b> Janetzke/Stothe		<b>Date:</b> March 17, 2000	
Description of	f Acceptance Test	s:	
See attached te	st plan.		
Tested by: R. Fedors	Fedors	<b>Date:</b> March 28, 2000	

CNWRA Form TOP-5 (01/99)

v

Test name: Randy Fedors

\* 1

Anticipated start date: March 17, 2000

Anticipated completion date: March 27, 2000

#### Amount of your time available to perform this test: 20 hrs

## Percent of testing time to be spent in process level testing and system level testing (e.g. 50/50):

[Process level testing tests the subroutine in standalone mode outside of the TPA code, usually with the aid of a special purpose driver of trivial construction. System level testing tests the subroutine in a fully integrated environment with the TPA code.]

For checking the itym preprocessor and the linkage to UZFLOW, a 50:50 split was done; note that itym runs as a separate program and does not need a special purpose driver. Tests will also be performed to make sure that the output from ITYM is correctly handled by the UZFLOW module.

Only a system level check is needed for the comment lines being added to the top of the external input file *maidtbl.dat*. UZFLOW was modified to properly read in the comment lines at the top *maidtbl.dat*.

#### **Output files to be checked:**

screen output maidtbl.dat uzflow.rlt infilt.res

Input files to be checked for proper data transfer to the program:

itym.inp maidtbl.dat

## Disposition of documentation (storage medium, physical location, and access method):

[Documentation should include test driver source code, and input, intermediate and output files. Also include any plot files or plot hard copies that are used to display the results.]

Scientific notebook #277 contains the entries and the zip diskette with the test files.

#### **Functional Test Descriptions:**

A driver will be coded that produces *maidtbl.dat* tables that will enable the easy evaluation of two items below: (i) a hand calculation of a check on the interpolation between climates in UZFLOW, and (ii) a check on the subarea averaging done in UZFLOW. Other tests will be run using the ITYM preprocessor to create *maidtbl.dat* files and using the TPA 4.0 executable to make sure the *maidtbl.dat* file lead to acceptable TPA 4.0 results.

### Hand Calculations:

1. Using hand calculations, check the interpolation between climates scheme in UZFLOW module.

#### **Process-level tests:**

2. Check the input options in the *itym.dat* file to make sure that available options produce maidtbl.dat files

PA-SCR-312 & PA-SCR-29

PA-SCR-312 & PA-SCR-29

33j e *1*39

that can be properly read by the UZFLOW module. Specifically, test the aggregation number for pixels, the input range for precipitation and temperature, and the number of DEMs.

3. Evaluate the subarea averaging in UZFLOW by setting all values of infiltration in *maidtbl.dat* to the same value except for values in one subarea, which will have a different value.

### System-level tests:

· :

4. Check to make sure that the UZFLOW module can now read *maidtbl.dat* file with comment lines. This is a simple check to ensure that multiple comment lines are handled. This test will also check to make sure that UZFLOW stops if there are an unexpected number of records in the *maidtbl.dat* file, something that could happen if the comment lines are not properly handled or if the *maidtbl.dat* file is modified by hand.

### **Reasonableness Test Description:**

5. Check the output of ITYM preprocessor to make sure that it is reasonable in terms of magnitude and in terms of distribution across the *maidtbl.dat* output domain. This will be done by tabulating the expected mean values of the entire modeling domain and by plotting the distribution within specific climatic conditions.

6. Compare TPA 3.2 output for subarea averages with TPA 4.0 subarea average when the flag in itym.inp is set to either TPA3 or TPA4. The TPA3 flag option in the ITYM preprocessor uses the same regression as was implemented directly in UZFLOW of TPA 3.2.

## Final Checklist (completed during testing):

### - Did the modification substantially change the results?

Infiltration estimates for future climates were reduced magnitude in TPA 4.0 over that of TPA 3.2.3 as expected. Percolation values for present-day remained unchanged because there are *tpa.inp* parameters to constrain the present-day infiltration values. This change in the UZFLOW module does, however, add higher quality estimates of both the magnitude and spatial distribution of both present-day and future infiltration.

- Were TPA 3.3 and TPA 4.0beta compared using corresponding mean values in tpa.inp? Yes, comparison was reasonable given the changes in subarea delineation.

- Which nuclides were monitored to determine reasonableness of results in term of dose?  $N\!/\!A$ 

TEST RESULTS PA-SCR-312 and PA-SCR-291

34/397

All entries were made in Scientific Notebook #227 and were referenced to each specific Test listed below. The scientific notebook contains the directory paths for each component of each Test.

#### Test 1

• •

Interpolation between climate states was done with spatially uniform infiltration but temporally varying between 1 and 2 and between 1 and 20 mm/yr. The *tpa.inp* file parameters for UZFLOW were set to constant values to control the output. Hand calculations eventually confirmed that UZFLOW was properly calculating the interpolated values. The average infiltration over time reported in *infilper.res* was confirmed by the hand calculations. The interpolation is done in log10 space in UZFLOW, not in standard linear space as initially suspected by the tester.

This series of tests successfully passed.

#### <u>Test 2</u>

Available options in the input file *itym.dat* for ITYM were checked to make sure that they produced *maidtbl.dat* files that could be properly read by UZFLOW. The num\_pixel\_merge option produced maidtble.dat files of the expected size and structure for values of 1, 4, and 8; all resulting maidtble.dat files were successfully read by UZFLOW. The input values for the range of precipitation and temperature were adjusted to something smaller than what the TPA simulation was expecting from the climate parameters in the *tpa.inp* file; UZFLOW properly rejected the *maidtbl.dat* file and stopped. The number of DEMSs for different temperatures (num\_MAT\_table) was changed from 4 to 2 to 1. ITYM produced the proper *maidtbl.dat* file and UZFLOW successfully read in the DEMs for num\_MAT\_table values of 4 and 2; ITYM did not produce a table with num\_MAT\_table set to 1. A *maidtbl.dat* file was created with *maid.f* with only one temperature; UZLOW properly rejected that *maidtbl.dat* (tpa.e stopped) when num\_MAT\_table was set to 1 (we do not presently allow for UZFLOW to interpolate between 1 value for temperature or 1 value for precipitation since this does not make sense).

This series of tests successfully passed.

#### Test 3

A maidtbl.dat file was created that only had non-zero values of infiltration in one subarea (subarea 8) using the fortran code maidSA8.f. Initially, UZFLOW did not properly read in the maidtble.dat, and hence, it did not calculate the expected subarea averages. This was corrected during testing; a new version of uzflow.f with 4 corrections (presented in Scientific Notebook #227) successfully corrected this problem. When UZFLOW calculates subarea averages, it stops after calculating subarea averages when the average equals zero and prints messages to the screen. The captured screen output was inspected to make sure that only subarea 8 had a non-zero average.

This test successfully passed.

#### Test 4

Tests were made using manipulated *maidtbl.dat* files that contained unusual or garbage information to check UZFLOW ability to bomb-out when passed bad information. As part of this check, it was shown that the comment lines added to the top of *maidtbl.dat* were properly read in by UZFLOW. Some values of zero as infiltration are okay (some pixels may have evaporation equal to or greater than precipitation), however, subarea averages of zero infiltration are not likely. TPA 4.0 properly ran to completion when some entries

were zero, and it properly bolmoed when a subarea average was zero for a feast one climate state DEM. Screen capture of the simulation were checked to determine when the code bombed (stopped before completing a simulation). The TPA 4.0 code also stopped when gibberish entries (non-numeric entries for infiltration) and keyword errors (CELLSIZE) were manually put into the *maidtbl.dat* file. This part of the check was done in case someone manually alters the *maidtbl.dat* file instead of using ITYM to create it.

This test successfully passed.

### Test 5

. .

The ITYM software output was evaluated for reasonableness by tracking averages for each climate state and by plotting particular climate states. The averages were tabulated for climate states for values of precipitation of 100, 200, and 800 and temperatures of 0, 14.7, and 22 degrees celcius. Both precipitation increases and temperature decreases led to increased infiltration, just as expected by our background in hydrology. The plots of separate climate states (precipitation = 200 mm/yr and temperature of 0 degrees celcius, and precipitation = 200 mm/yr and temperature = 14.67 degrees celcius) properly reflect our knowledge of the spatial variation of shallow infiltration across Yucca Mountain.

This test successfully passed.

### <u>Test 6</u>

Output were compared from *infilper.res* and *uzflow.rlt* files for simulations using (i) TPA 3.2.3, (ii) TPA 4.0 (TPA3 option), and (iii) TPA 4.0 (TPA4 option). The standard deviations in *itym.dat* were set to zero when creating the *maidtbl.dat* file to get consistency in this test. A reasonableness check indicated that certain subareas had higher averages than other subareas, when it should have been reversed. Once the corrections noted in Test 3 were implemented into UZFLOW, the subareas over the crest of Yucca Mountain had the expected higher averages than subareas further east.

This test successfully passed.

ITYM PREPROCESSOR

36

Prepared by: Stuart Stothoff and Randall Fedors March 9, 2000

# **1. Software Function**

. .

The Infiltration Tabulator for Yucca Mountain (ITYM) preprocessor software is intended to estimate expected mean annual infiltration (EMAI) for each grid block ("pixel") of a Digital Elevation Model (DEM) for a set of climate states. EMAI will be estimated for several values of expected mean annual precipitation (EMAP) and expected mean annual temperature (EMAT), providing as output a table of EMAI as a function of EMAP and EMAT. The table can be at the native scale of the DEM, or blocks of pixels can be aggregated to reduce the size of the output table.

The output table will be used as input to the TPA 4.0 code (Mohanty et al., 1999) to estimate EMAI as a function of climate change for each of the subareas in the repository. The TPA 4.0 code has been modified to accept a table of EMAI as a function of EMAP and EMAT, rather than calculating EMAI during each realization. The UZFLOW routines used in TPA 3.2 (Mohanty and McCartin, 1998) to estimate EMAI are placed in the ITYM preprocessor software, providing the option of reproducing the mean annual infiltration (MAI) estimates used in TPA 3.2.

The primary option of the ITYM preprocessor incorporates an enhanced description of the bedrock and soil properties relative to TPA 3.2 (Mohanty and McCartin, 1998). The abstraction used in TPA 3.2 is based on simulations describing MAI through shallow soil on bedrock with open fractures. Two additional abstractions have been developed describing MAI through shallow soils over bedrock with carbonate and soil filled fractures. At its base level, ITYM is a Fortran implementation of a set of Matlab routines developed over the last few years to estimate the spatial distribution of MAI in the vicinity of the repository. The ITYM preprocessor, in addition, enhances the algorithms used in the Matlab routines by adding the capability of explicitly accounting for uncertainty and decade scale temporal variability.

A future modification to the ITYM preprocessor software is considered crucial, and thus worth noting in this SRD. The modification could not be implemented in this version of ITYM. The standard deviation of simulated MAI could be calculated concurrently with the calculation of the mean of MAI during the Monte Carlo simulations in ITYM. The standard deviation could be passed to the UZFLOW module so that it could be used along with the calculated expected mean to define a distribution for TPA sampling to account for uncertainty in hydraulic parameters during future climates. Currently, the uncertainty in hydraulic properties (e.g., soil texture, soil thickness, fracture filling) during future climates is lumped with the uncertainty in future climate conditions in the TPA 3.2 and 4.0 codes.

# 2. Technical Basis

The ITYM code is based on abstracted equations (Stothoff, 1999) relating mean annual infiltration (MAI) to climatic parameters on a decadal scale, soil and bedrock hydraulic properties, and soil thickness. The abstractions are based on numerous one-dimensional (1D) bare-soil simulations of heat and mass flow with various combinations of climatic and hydraulic parameters. These abstracted equations appropriate for bare soil are modified to account for vegetation using a heuristic relationship.

The DEM structure will be used to independently estimate each of the parameters for each pixel. Hydraulic properties will be assigned according to bedrock maps (Day et al., 1998) and soil cover maps (TRW, 1997) obtained from the DOE as ArcInfo coverages and mapped to the DEM pixels. Climatic properties will be estimated for each pixel according to the local elevation, slope, and aspect. Soil thickness will be provided

for each pixel of the DEM as an input file.

• •

Each soil unit is assumed to consist of a soil matrix with some proportion of rock fragments. The rock fragments reduce the permeability and porosity of the soil matrix. The hydraulic properties of the soil and the proportion of rock fragments are uncertain and variable.

37/37

Each bedrock unit is assumed to consist of several pathways for water to infiltrate, including a bedrock pathway and various fracture pathways. The fracture pathways are user-defined, but typically would include soil-filled, carbonate-filled, and unfilled fractures. The permeability and porosity of each pathway are multiplied by the volume fraction of the pathway to account for the reduced area for flow. The volume fraction of each pathway is uncertain and variable, as are all bedrock hydraulic properties. The user decides if the pathways are summed to provide MAI or whether just the largest is used (the pathways compete for water, which is not accounted for in the abstracted equations).

The effects of vegetative transpiration, which extracts water through a larger portion of the soil column than evaporation, are incorporated using a simple heuristic relationship. For this relationship, enhanced water extraction to account for transpiration is constrained to soil columns of intermediate thickness and the amount transpired is calibrated so that the site-wide average shallow infiltration estimate is brought in line with current estimates based on other approaches. Noting that the root-mass distribution of a plant in deep soil tends to be approximately exponentially decreasing with depth, a simple model for plant scavenging is

$$f_{scav} = E_0 + [1 - \exp(-\alpha B)](E_1 - E_0)$$

where  $f_{scav}$  is the fraction of MAI scavenged, B is the soil moisture capacity,  $\alpha$  is an uptake decay factor with soil moisture capacity, and  $E_0$  and  $E_1$  are the efficiencies with zero and infinite soil capacity. The efficiencies and uptake decay factors are dependent on the vegetation type and density, which in turn is dependent on the climate. The three parameters are assumed to be of the form

$$E_{0}(MAI) = E_{00} + G_{0} \log_{10}(MAI)$$
$$E_{1}(MAI) = E_{10} + G_{1} \log_{10}(MAI)$$
$$\alpha(MAI) = \alpha_{0} + G_{\alpha} \log_{10}(MAI)$$

For calculation of present-day infiltration, the parameters could be set so that simulated MAI matches current estimates based on other approaches. The parameters are consider uncertain in ITYM, thus are sampled. As a replacement for the heuristic approach, an alternative approach for root-water extraction can readily be incorporated at some later time.

Each of the parameters used to estimate MAI is either spatially or temporally variable, and the variability descriptions are themselves uncertain. Each of the parameters is sampled from a distribution to account for variability. Uncertainty in the statistical distribution is accounted for by sampling the parameters describing the statistical distribution. Correlation between the various hydraulic properties for a soil or bedrock unit is allowed, as is correlation between the various climatic inputs.

#### 3. Computational Approach

#### 3.1 Data Flow and the User Interface

Primary input to ITYM is through a command file with keyword commands that supply control parameters, descriptions of the sampled parameters, and descriptions of the soil and bedrock units. Several additional files are used to provide the DEMs of elevation, soil thickness, bedrock unit, soil unit, and mean annual wind speed. An additional file is used to provide a table of mean annual solar radiation as a function of ground orientation.

The program structure is straightforward.

- Read the command file to obtain parameters
- Read the DEM files and tables

• :

Loop over the output climatic states to estimate EMAI as a function of EMAP and EMAT. For each climatic state, loop over the number of realizations

38/397

- A. For each realization
  - 1. Sample all properties
  - 2. Estimate all properties for each pixel of the DEM
  - 3. Calculate MAI for each pixel of the DEM
  - 4. Keep a running tally of MAI for each pixel
- B. Calculate mean of MAI over all realizations for each pixel
- C. Output the DEM for mean MAI as part of the output table of EMAI

The parameters sampled during the Monte Carlo process are listed in table 1 along with the sampled parameters in TPA 4.0 (Mohanty et al., 1999). The basis for the sampling distributions for the parameters in ITYM will be presented in the user's guide and program documentation. The simulations of MAI use a 10 year record from the Desert Rock meteorologic station (Stothoff, 1999) that is scaled for the different climatic conditions. The ITYM considers uncertainty in the scaling of the 10 year Desert Rock record, hence addresses uncertainty on the decadal scale. The TPA 4.0 samples climatic factors relevant to uncertainty on a larger time scale. Table 1 does not include the TPA 4.0 parameters sampled for perturbations of climate on a century scale since this capability of the code is not currently used.

#### 3.2 Hardware and Software Requirements

The software is to be written in standard FORTRAN 77/90. The software is to be used in conjunction with the TPA code, thus must run on the platforms and operating systems that the TPA code runs on. The code will link to the modules in the TPA code that handle system-dependent calls to maintain portability.

#### **3.3 Graphics Requirements**

The program does not use graphics.

#### **3.4 Pre- and Post-Processors**

The command file may be generated using a Matlab preprocessor or may be created using an ascii editor. The six external files (5 DEMs and 1 table) are static and have been created as follows:

- The elevation DEM with 30-m pixels is generated by the USGS.
- The soil thickness DEM is created using a preprocessor code, as is the wind speed distribution.
- The bedrock-unit map and the soil-unit map are both converted from the ArcInfo coverages into DEMs using a preprocessor code.
- The table of mean annual solar radiation as a function of ground-surface orientation is created using a preprocessor code.

No post-processing is necessary for the code to be used for the TPA code. Visual verification of the predicted results may require a post-processor to plot the results.

# Table 1. Parameters sampled in the ITYM and the TPA 4.0 codes. The parameters for the unsaturated zone constitutive relations are described in van Genuchten (1980).

•

. -

.

	Sampled in ITYM	Sampled in TPA 4.0
permeability (for each soil and bedrock type)	X	
van Genuchten $\alpha$ (for each soil and bedrock type)	X	
van Genuchten m (for each soil and bedrock type)	X	
porosity (for each soil and bedrock type)	X	
soil thickness multiplier	X	
decadal precipitation multiplier	X	
decadal temperature increase	X	
decadal vapor density	X	
decadal cloud cover	X	
decadal wind speed	X	
efficiency parameter $E_{00}$ (vegetation)	X	
efficiency parameter $E_{10}$ (vegetation)	X	
efficiency parameter $\alpha_0$ (vegetation)	X	
efficiency parameter $G_0$ (vegetation)	X	
efficiency parameter $G_i$ (vegetation)	X	
efficiency parameter $G_{\alpha}$ (vegetation)	X	
ArealAverageMeanAnnualInfiltrationAtStart		X
MeanAveragePrecipitationMultiplierAtGlacialMaximum	1	X
MeanAverageTemperatureIncreaseAtGlacialMaximum		X

#### **4 References**

· •,

Day, W., C. Potter, D. Sweetkind, and C. San Juan. 1998. Bedrock Geologic Map of the Central Block Area, Yucca Mountain, Nye County, Nevada. USGS Miscellaneous Investigations Series I-2601, Denver, CO: U.S. Geological Survey.

40/397

- Mohanty, S. and T.J. McCartin. 1998. Total-System Performance Assessment (TPA) Version 3.2: Module Descriptions and User's Guide. CNWRA Predecisional Report, San Antonio, TX: Center for Nuclear Waste Regulatory Analyses.
- Mohanty, S., R.W. Janetzke, and R.W. Rice. 1999. Software Requirements Description for Total-System Performance Code Version 4.0. CNWRA Report, San Antonio, TX: Center for Nuclear Waste Regulatory Analyses.
- Stothoff, S. 1999. Infiltration Abstractions for Shallow Soil over Fractured Bedrock in a Semiarid Climate. CNWRA Letter Report, San Antonio, TX: Center for Nuclear Waste Regulatory Analyses.
- TRW. 1997. Site Atlas 1997, Part 1, Yucca Mountain, Nye County, Nevada. Yucca Mountain Site Characterization Project, Las Vegas, NV: TRW Environmental Safety Systems Technical Data Management. (pages 1.6 to 1.11).
- van Genuchten, M.Th. 1980. A Closed-Form Equation for Predicting the Hydraulic Conductivity of Unsaturated Soils. Soil Science Society of America Journal, Volume 44, p. 892-898.

\*\*\* TRANSMISSION REPORT \*\*\*

41/357

1

• • •

MAR-27-00 10:55 ID:2105225155 CTR NUC WASTE REG ANA

START TIME	MAR-27-00 10:54
TELEPHONE NUMBER	1520#717135209622
NAME(ID NUMBER)	7135209622
TRANSMISSION MODE	G3
RESOLUTION	STD
PAGES TRANSMITTED	02
MAILBOX	OFF
SECURITY	OFF
INFORMATION CODE	ок
REDIALING TIMES	00
MACHINE ENGAGED	01'16

# **CNWRA** A center of excellence in earth sciences and engineering

42/397

A Division of Southwest Research Institute 6220 Culebra Road • San Antonio, Texas, U.S.A. 78228-5166 (210) 522-5160 • Fax (210) 522-5155

. . . .

# FACSIMILE TRANSMITTAL SHEET

DATE:	3-27-00
TO:	Stu Stothofs
	TELEPHONE NO.:
	TELEPHONE NO. OF FAX MACHINE: 713-520-9622
FROM:	Kon Jonetzke
	TELEPHONE NO.:
	NUMBER OF PAGES (including this cover sheet):
********	***************************************
SOUTHWES	T RESEARCH INSTITUTE TELEPHONE NUMBER IS (210) 684-5111.
PLEASE SEI	ND RETURN TRANSMISSION TO (210) 522-5155 (Fax machine on 2nd floor).
THE MACH	INE IS A XEROX-7041 AND WILL AUTOMATICALLY ANSWER AND RECEIVE.
IF YOU NEE	ED <u>MANUAL</u> ASSISTANCE, PLEASE CALL <u>(210) 522-5472.</u>
******	***************************************
FOR OPERA	TOR USE:
Date/Time Re	eceived or Sent:
Person Recei	ving or Sending:
Comments:	Please Sign + ReTurn "Implemented by "box
by F	Ax today. Theuks.
FA	X-210-522-5155
	SENT BY: EXT
G	
	Washington Office • Twinbrook Metro Plaza #210 12300 Twinbrook Parkway • Rockville, Maryland 20852-1606



SCR No.	PA-SCR-312	<b>Software Title and Version:</b> TPA 4.0beta	<b>/Project No:</b> 20-1402-762
Affected Soft	tware Module(s), I	Description of Problem(s):	
module did no allow for com described the creates the ma (PA-SCR) #2	ot have the capability ment lines at the to contents of the <i>mai</i> <i>uidtbl.dat</i> file are de	e is on the UZFLOW module. The The ty of reading the <i>maidtbl.dat</i> externa op of the file. The comment lines incl <i>dtbl.dat</i> file. The revisions to the pre- escribed in Performance Assessment linkage between PA-SCR #291 and I one package.	l file because it did not uded a date stamp and processor ITYM that Software Change Report
<b>Change Requ</b> R. Fedors Date: 3-8-00	·	Change Authorized by (Software R. Janetzke Date: 3-8-00	Developer):
maidtbl.dat w	ould be ignored wh	fied so that comment lines at the top en UZFLOW was reading in the file	
	by: Fringhe	<b>Date:</b> March 17, 2000	
<b>Implemented</b> Janetzke/Stotł	nott '		
Janetzke/Stotr	of Acceptance Test	s:	
Description o	of Acceptance Test	s: R-291 where testing was done to esta	ablish that the file could

CNWRA Form TOP-5 (01/99)

.

ĸ

• •

### SOFTWARE CHANGE REPORT (SCR)

2.1

SCR No. (Software Developer Assigns): ドムーシンパー292	<b>Software Title and Version:</b> TPA 3.3	<b>Project No:</b> 20-1402-762				
Affected Software Module(s), Description of Problem(s): 1) DCAGS does not currently account for the reduction in the mass loading factor after deposition of the ash blanket. This yields excessively high estimations of dose at long times after the volcanic event.						
Change Requested by: J. Weldy Date: 2/4/00	J. Weldy R. Janetzke Danehus					
<b>Description of Change(s) or Problem Resolution</b> ( <i>If changes not implemented, please justify</i> ): 1) Implement a model that calculates the mass load as an exponentially decreasing function of time. 2) Add two new parameter values - one that represents the mass load at long times after the event and a second that represents the rate of reduction of the mass load parameter.						
Implemented by: J. Weldy Jam f. Welly	<b>Date:</b> 2/14/00					
<ul> <li>Description of Acceptance Tests:</li> <li>1. Set the rate of reduction of the mass loading factor to 0 and the airborne mass load above fresh ash blanket to the same value as was set in TPA 3.3 (loguniform 1e-4, 1e-2). The results should match the results in TPA 3.3.</li> <li>2. Run a single realization with very small time steps (a few years at most) and a relatively large initial mass load (~1e-2) with the base rate of reduction of the mass loading factor (0.0693). The dose should fall only very slightly faster than the formula D=D<sub>0</sub>exp(-0.0693t) would predict over time frames of 10-20 years.</li> </ul>						
Tested by: Mihla Aust Date: WIICHAEL A. Smith 3-27-00						

44 1397

CNWRA Form TOP-5 (01/99)

#### Attachment 1 PA-SCR-292 TPA Test Plan

**DCAGS Test 1:** Perform hand calculations to confirm code calculation of time dependent mass loading factor (tmassload).

45/397

Anticipated start date: 3/15/00

: . .\* .

.

Anticipated completion date: 3/24/00

Amount of your time available to perform this test: 4 h

**Percent of your time to be spent in process level testing and system level testing:** 100/0 **Output files to be checked:** dcagstest,dat

Input files to be checked for proper data transfer to the program: tpa.inp

**Disposition of documentation (storage medium, physical location, and access method):** 250 Mb zip disk #mas1, stored with scientific notebook # 377, with files stored in /testtpa40beta/testdcags/test1.

**Functional Test Descriptions:** 

-Hand Calculations: postprocessing in dcagsrlt\_test1.xls

-Process-level tests: Write dcags.f parameter values to new file called dcagstest.dat to confirm values are processed correctly. These stored values are also used to confirm calculations by hand. Stored parameters are: it, itoe, massload, soilmassload, reductionrate, tmassload, dmassload, tim(it), and tim(itoe). Repeat test using minimum and maximum values for DCAGS parameters.

-System-level tests: none

Reasonableness Test Description: none

Final Checklist (completed during testing):

-Did the modification substantially change the results? No

-Were TPA 3.3 and TPA 4.0beta compared using corresponding mean values in tpa.inp? No, this function is not available in TPA 3.3.

-Which nuclides were monitored to determine reasonableness of results in terms of dose? Not applicable, testing calculation of time-dependent mass loading factor.

DCAGS Test 2: Compare results between TPA 3.3 and TPA 4.0betak for reasonableness.

Anticipated start date: 3/15/00

Anticipated completion date: 3/24/00

Amount of your time available to perform this test: 4 h

Percent of your time to be spent in process level testing and system level testing: 100/0

Output files to be checked: dcags.rlt

Input files to be checked for proper data transfer to the program: tpa.inp

Disposition of documentation (storage medium, physical location, and access method): 250

Mb zip disk #mas1, stored with scientific notebook # 377, with files stored in

/testtpa40beta/testpluvial/test2.

**Functional Test Descriptions:** 

-Hand Calculations: none

-Process-level tests: none

-System-level tests: Using as similar as possible parameter values for both tpa.inp files, run TPA 3.3 and TPA 4.0betak codes to compare results produced in dcags.rlt for reasonableness.

Reasonableness Test Description: Results in dcags.rlt were compared to results from TPA 3.3 Final Checklist (completed during testing):

-Did the modification substantially change the results? No

**:**-:^

- -Were TPA 3.3 and TPA 4.0beta compared using corresponding mean values in tpa.inp? Yes
- -Which nuclides were monitored to determine reasonableness of results in terms of dose? All base case radionuclides.

46/397

### SOFTWARE CHANGE REPORT (SCR)

- 1<sup>1</sup>

2

SCR No. (Software Developer Assigns): PA-SCR- 293	Software Title and Version: TPA 3.3	/Project No: 20-1402-762				
Affected Software Module(s),	Description of Problem(s):					
volcano.f						
number of failed canisters remain the volcanic event. It is desired	The current volcano module calculates the amount of waste entrained by the magma and the number of failed canisters remaining in the drift, by using the geometry of the repository and the volcanic event. It is desired to provide a mechanism to invoke a second volcano model that would permit the user to specify directly the number of canisters in each category, with no consideration for geometry.					
Change Requested by: B. Hill Date: 1-4-00	Change Authorized by (Software De R. Janetzke Date: 1-4-00 R. Jeweyne	veloper):				
<b>Description of Change(s) or Pr</b> <i>justify</i> ):	roblem Resolution (If changes not impl	emented, please				
Four new input parameters were created to accommodate the desired changes. VolcanoModel(1=Geometric,2=Distribution), SubareaOfVolcanicEvent[], NumberOfWPsEntrainedByEjecta[], and NumberOfMagmaInducedMechanicalFailuresRemainingInDrift[]. The old geometric model was not removed and may be selected by the user.						
Implemented by: R. Janetzke K. Juntha 1-11-00						
Description of Acceptance Tes	ts:					
The TPA code was tested to verify that the number of WPs ejected and failed within the dike associated with an igneous event for the specified subarca was correctly transferred from the VOLCANO module to the EBSREL and ASHPLUMO modules and to the screen print and system-level files (i.e., <i>wpsfail.res</i> ). A complete description of the test is included on the following pages.						
Tested by: Rob Rice	Date: 3/15/00					
CNWRA Form TOP-5 (01/99)						

47/397

48/35,7

# SCR-293: Number of magma induced mechanical failures remaining in drift

3/13/00 through 3/15/00

The test plan for SCR-293 is listed below:

#### **TPA Test Plan SCR-293**

Tester: Rob Rice

Test name: Number of magma induced mechanical failures remaining in drift

Anticipated start date: March 13, 2000

Anticipated completion date: March 15, 2000

#### Amount of your time available to perform this test: 24 hours

Percent of testing time to be spent in process level testing and system level testing (e.g. 50/50): 50% system-level and 50% process-level testing will be performed. The TPA code reads information from the *tpa.inp* file, which is sampled and written to *sp.tpa*, and uses these values to determine the number of WPs ejected and the number of WPs failed from magma within the drift during an igneous event. These values are written to the screen and to *wpsfail.res*. However, the fraction of WPs failed by an igneous event is also contained in the *volcano.rlt* file and the number of WPs failed from igneous activity are contained in the *ebsrel.ech* file and the *ebsrel.inp* file. Thus, in this testing, which will be sufficient to evaluate the correct application of this change, both system level and process level testing will be performed.

Output files to be checked: screen print, sp.tpa, wpsfail.res, ebsrel.ech, and volcano.rlt

Input files to be checked for proper data transfer to the program: tpa.inp

#### Disposition of documentation (storage medium, physical location, and access method):

All tests will be archived on a CD-ROM and described in a scientific notebook that will be submitted to the TPA code custodian, Ron Janetzke, upon completion of the testing. On the CD-ROM, the \testing\_4.0\volcano subdirectory will contain all testing output files.

#### **Functional Test Descriptions:**

- **Test 1**: The values specified in *tpa.inp* that are sampled and written to *sp.tpa* for the number of WPs failed by the dike and ejected from the volcano will be checked against the values in the screen print, *wpsfail.res, ebsrel.ech,* and *ebsrel.inp* files, and the fraction of failed WPs in *volcano.rlt* file. The values examined should be consistent. These results are archived in the \testing 4.0\volcano\basecase subdirectory.
- **Test 2**: Test 1 will be repeated, except for the activation of the direct release only flag in the *tpa.inp* file. These results for ground surface releases and doses in *tpa.out* and *dcags.rlt* should be the same as the Test 1 results. These results are archived in the \testing\_4.0\volcano\directreleaseonly subdirectory.
  - Hand calculations: Hand calculations for this testing are limited to verification that the total number of WPs failed in an igneous event is consistent with the sum of

	47, 397
	the WPs ejected and the WPs failed within the dike. These values can be checked in the screen print and the <i>sp.tpa</i> , <i>wpsfail.res</i> , and <i>ebsrel.ech</i> files. Also, the fraction of WPs failed in an igneous events will be checked to ensure the total number of failed WPs is correctly computed. These values are available in the <i>volcano.rlt</i> file.
- Process level:	The process-level checks will be performed by examining the <i>ebsrel.inp, ebsrel.ech</i> , and <i>volcano.rlt</i> files as described in the "Hand calculations" section above.
- System level:The s sp.tpa	stem-level checks will be performed by examining the screen print and the and <i>wpsfail.res</i> files as described in the "Hand calculations" section above.
anablanasa Tast Desa	ntion: Based on the hand calculations and checks described above, the

**Reasonableness Test Description:** Based on the hand calculations and checks described above, the reasonableness of the determination of WPs ejected and failed within the dike will be verified and evident in the results for Tests 1 and 2.

#### Final Checklist (completed during testing):

- Did the modification substantially change the results? No. Because only the number of WPs ejected and failed within the dike are changed, but are within the range of WPs failures used in the previous version of the TPA code, the ground surface doses from DCAGS did not change significantly with this modification (see the *tpa.out* files in the following sampled and mean value directories). These results are archived in the \testing\_4.0bkk\volcano\basecase and \testing\_4.0bkk\volcano\_meanvalue subdirectories and the \tpa33\volcano and \tpa33\volcano\_meanvalue subdirectories.

- Were TPA 3.3 and TPA 4.0beta compared using corresponding mean values in *tpa.inp*? Yes. The results for versions 3.3 and 4.0 were not significantly different. Refer to the previous question.

- Which nuclides were monitored to determine reasonableness of results in term of dose? The radionuclides with the highest dose rates in version 3.3 (i.e., I-129 and CI-36) were monitored for purposes of evaluating the reasonableness of the results in terms of dose. This two radionuclides also appear in the version 4.0 results together with Tc-99. Again, the differences in the version 3.3 and 4.0 doses were reasonable. These results are also archived in the \testing 4.0bkk\basecase\_meanvalue and \tpa33\basecase\_meanvalue subdirectories.

#### **Discussion of test results for SCR-293:**

**Test 1 Results**: The following values were specified in the tpa.inp file for Test 1. For the files in Test1, refer to the \testing\_4.0\volcano subdirectory.

(file: *tpa.inp*)

\*\*

```
**
        ***>>> Disruptive Scenario flags <<<***
**
iflag
VolcanismDismetiveScenerioElag(yes=1,no=0)
1
**
. . .
**
**
**
        ***>>> VOLCANO <<<***
**
iconstant
VolcanoModel(1=Geometric,2=Distribution)
2
**
. . .
** For Distribution model only.
iconstant
SubareaOfVolcanicEvent[]
2
**
uniform
NumberOfWPsEntrainedByEjecta[]
1.0, 10.
**
uniform
NumberOfMagmaInducedMechanicalFailuresRemainingInDrift[]
1.0, 150.0
```

All of the other *tpa.inp* file parameters were not changed.

Using the above parameters, the following error message from the TPA code was written to *tpa.out*.

exec: calling dcags Highest annual dose from GS Pu239 2.0785E+03 [mrem/yr] at 6.407E+03 yr Pu240 2.0336E+03 [mrem/yr] at 6.407E+03 yr Am243 1.2088E+02 [mrem/yr] at 6.407E+03 yr Pu242 1.6480E+01 [mrem/yr] at 6.407E+03 yr Np237 1.4925E+01 [mrem/yr] at 6.407E+03 yr U234 5.3939E+00 [mrem/yr] at 6.407E+03 yr exec: end realizations \*\*\*>>>> Error in igetunitnumber <<<\*\*\* iopen .gt. maxunit iopen = 128 127 maxunit = need to increase size of maxunit

As a result of this error message, Test 1 testing was stopped. To address this error, it was recommended that the number of file units in fu2.i (i.e., parameter (maxunit = 127)) should be increased from 127 to a larger value (e.g., 150).

51/257

**Test 2 Results**: For Test 2, the same parameters as shown in the *tpa.inp* file for Test 1 were used and additionally, the direct release only flag was activitated (see below).

```
(file: tpa.inp)
```

```
**
iflag
DirectReleaseOnlyFlag(yes=1,no=0)
1
**
```

With these parameters in the tpa.inp file, the following screen print was written to the tpa.out file.

subarea	1 of	8	realization	1 of	1
exec: calling	g volc	ano			
subarea	2 of	8	realization	1 of	1
subarea	3 of	8	realization	1 of	1
subarea	4 of	8	realization	1 of	1
subarea	5 of	8	realization	1 of	1
subarea	6 of	8	realization	1 of	1
subarea	7 of	8	realization	1 of	1
				_	
subarea	8 of	8	realization	1 of	1

File specified STATUS= "OLD" doesn't exist (see "Input/Output" in the Lahey Fortran 90 Language Reference), FILE=ebsflo.dat, UNIT

The above error occurred because during the direct release calculations the *ebsflo.dat* file was not written, although the EXEC was expecting the file to exist.

The two problems (number of file units in Test 1 and no *ebsflo.dat* in Test 2) were communicated to the TPA code custodian, Ron Janetzke, who made the modifications and sent an email attachment with the modified files. Tests 1 and 2 were then conducted again using these files (see the \testing\_4.0bkk [version k] subdirectory for these repeated tests - note that the second k was

added to the subdirectory name because of a bug in the NT system which doesn't allow for 16 characters in the path designation [i.e., set TPA\_DATA = c:\testing\_4.0bk and set TPA\_TEST = c:\testing\_4.0bk both have 16 characters]).

57/257

Test 1 Results (repeated - see the Vesting 4.0bkk/basecase subdirectory):

Using the same parameters shown above for the original Test 1, the following output files were generated. These files are intended to show the correct implementation of specifying the number of WPs in the dike and the subarea for the igneous activity, instead of using geometric considerations.

(file: *sp.tpa*) - shows the sampled values used in the calculations (note: ejected WPs range from 1 to 10 and dike failed WPs range from 1 to 150 - see previous Test 1)

. . .

NumberOfWPsEntrainedByEjecta[] NumberOfMagmaInducedMechanicalFailuresRemainingInDrift[] WindSpeed[cm/s] VolcanicEventDuration[s] VolcanicEventPower[W] AshMeanParticleLogDiameter[d\_in\_cm] AirborneMassLoadAboveFreshAshBlanket[g/m3]

• • •

0.7844329E+01 0.6950236E+02 0.1026452E+04 0.3789644E+06 0.1729527E+12 0.3606378E+00 0.7010928E-02

Using the above values, the number of WPs ejected and failed within the dike should be 8 and 69, respectively, from subarea 2.

From the screen print in *tpa.out*, the number of WPs failed within each subarea are listed below.

subarea 1 of 8 realization 1 of 1 exec: calling uzflow exec: calling nfenv exec: calling ebsfail \*\*\* No Corrosion WP Failure \*\*\* exec: calling seismo exec: calling volcano exec: failed WPs from INITIAL event = 11 at time = 0.0 yr \*\*\* failed WPs: 11 out of 1394 \*\*\*

subarea 2 of 8 realization 1 of 1

53/297

exec: calling uzflow exec: calling nfenv oxec: calling obsfail \*\*\* No Corrosion WP Failure \*\*\* 0.0 yr exec: failed WPs from INITIAL event = 12 at time = exec: failed WPs from VOLCANIC event = 77 at time = 6407.3 yr (includes ejected WPs) 1542 \*\*\* \*\*\* failed WPs: 89 out of \*\*\* ejected WPs: 8 . . . subarea 3 of 8 realization 1 of 1 exec: calling uzflow exec: calling nfenv exec: calling ebsfail \*\*\* No Corrosion WP Failure \*\*\* exec: failed WPs from INITIAL event = 6 at time = 0.0 yr 802 \*\*\* 6 out of \*\*\* failed WPs: subarea 4 of 8 realization 1 of 1 exec: calling uzflow exec: calling nfenv exec: calling ebsfail \*\*\* No Corrosion WP Failure \*\*\* exec: failed WPs from INITIAL event = 3 at time = 0.0 yr 400 \*\*\* 3 out of \*\*\* failed WPs: . . . subarea 5 of 8 realization 1 of 1 exec: calling uzflow exec: calling nfenv exec: calling ebsfail \*\*\* No Corrosion WP Failure \*\*\* exec: failed WPs from INITIAL event = 6 at time = 0.0 yr 6 out of \*\*\* failed WPs: 776 \*\*\* . . . subarea 6 of 8 realization 1 of 1 exec: calling uzflow exec: calling nfenv exec: calling ebsfail \*\*\* No Corrosion WP Failure \*\*\* exec: failed WPs from INITIAL event = 7 at time = 0.0 yr

۰.

*** failed WPs:	7 out of	866 ***	
subarea 7 of 8	realization	1 of 1	
exec: calling uzflow exec: calling nfenv exec: calling ebsfail *** No Corrosion W exec: failed WPs from *** failed WPs:	INITIAL even		0.0 yr
subarea 8 of 8	realization	1 of 1	
exec: calling uzflow exec: calling nfenv exec: calling ebsfail *** No Corrosion W exec: failed WPs from *** failed WPs:	INITIAL ever		0.0 yr

•

· .

...

Note that from the above results, only subarea 2 exhibited WP failure from VOLCANO with 77 total WPs (7 ejected and the remaining WPs within the dike). These results are expected given the sampled values in *sp.tpa* given above.

54/257

To verify the correct assignment of failed WPs from igneous activity, the *wpsfail.res* file is provided below (note that there are 77 WPs failing from igneous activity).

Input file tpa.inp as supplied with TPA Version 4.0beta Code. Base case TPA 4.0beta, Job started: Mon Mar 20 12:10:40 2000 Number of Failed WPs by Type of Disruptive Event

Including Time of Event - Values for Each Vector

vector	time	#corrode	#sei	smic	#fau	it <b>#igact</b>	
unitless	yr	unitless	unitles	SS	unitless	unitless	
1	6.4073E+03	0.0000E+	+00	0.000	0E+00	0.0000E+00	7.7000E+01

To further verify the correct data transfer of failed WPs from igneous activity to the EBSREL module, the values in the *ebsrel.ech* are given below.

Input file tpa.inp as supplied with TPA Version 4.0beta Code. Base case TPA 4.0beta, Job started: Mon Mar 20 12:10:40 2000 Echo of EBSREL Input Values with the output mode specified in "tpa.inp"

#### REALIZATION 1

#### SUBAREA I

.

type of event	number wps failed	time of event
INITIAL	1.1000E+01	0.0000E+00
FAULTING	0.0000E+00	0.0000E+00
VOLCANO	0.0000E+00	0.0000E+00
SEISMO 1	0.0000E+00	9.9639E+02
SEISMO 2	0.0000E+00	3.4659E+03
SEISMO 3	0.0000E+00	7.3763E+03
SEISMO 4	0.0000E+00	1.0000E+04
CORROSION	0.0000E+00	1.0000E+04
EXTRUSIVE	8.0000E+00	0.0000E+00

55/397

. . .

#### SUBAREA 2

type of event	number wps failed	l time of event
INITIAL	1.2000E+01	0.0000E+00
FAULTING	0.0000E+00	0.0000E+00
VOLCANO	6.9000E+01	6.4073E+03
SEISMO 1	0.0000E+00	9.9639E+02
SEISMO 2	0.0000E+00	3.4659E+03
SEISMO 3	0.0000E+00	7.3763E+03
SEISMO 4	0.0000E+00	1.0000E+04
CORROSION	0.0000E+00	1.0000E+04
EXTRUSIVE	8.0000E+00	6.4073E+03

. . .

#### SUBAREA 3

type of event	number wps failed	l time of event
INITIAL	6.0000E+00	0.0000E+00
FAULTING	0.0000E+00	0.0000E+00
VOLCANO	0.0000E+00	0.0000E+00
SEISMO 1	0.0000E+00	9.9639E+02
SEISMO 2	0.0000E+00	3.4659E+03
SEISMO 3	0.0000E+00	7.3763E+03
SEISMO 4	0.0000E+00	1.0000E+04
CORROSION	0.0000E+00	1.0000E+04
EXTRUSIVE	8.0000E+00	0.0000E+00

. . .

#### SUBAREA 4

type of event	number wps failed	d time of event
INITIAL	3.0000E+00	0.0000E+00
FAULTING	0.0000E+00	0.0000E+00
VOLCANO	0.0000E+00	0.0000E+00
SEISMO 1	0.0000E+00	9.9639E+02

SEISMO 2	0.0000E+00	3.4659E+03
SEISMO 3	0.0000E+00	7.3763E+03
SEISMO 4	0.0000E+00	1.0000E+04
CORROSION	0.00009:00	1.0000E+04
EXTRUSIVE	8.0000E+00	0.0000E+00

56/357

. . .

•

#### SUBAREA 5

type of event	number wps failed	I time of event
INITIAL	6.0000E+00	0.0000E+00
FAULTING	0.0000E+00	0.0000E+00
VOLCANO	0.0000E+00	0.0000E+00
SEISMO 1	0.0000E+00	9.9639E+02
SEISMO 2	0.0000E+00	3.4659E+03
SEISMO 3	0.0000E+00	7.3763E+03
SEISMO 4	0.0000E+00	1.0000E+04
CORROSION	0.0000E+00	1.0000E+04
EXTRUSIVE	8.0000E+00	0.0000E+00

. . .

#### SUBAREA 6

type of event	number wps failed	l time of event
INITIAL	7.0000E+00	0.0000E+00
FAULTING	0.0000E+00	0.0000E+00
VOLCANO	0.0000E+00	0.0000E+00
SEISMO 1	0.0000E+00	9.9639E+02
SEISMO 2	0.0000E+00	3.4659E+03
SEISMO 3	0.0000E+00	7.3763E+03
SEISMO 4	0.0000E+00	1.0000E+04
CORROSION	0.0000E+00	1.0000E+04
EXTRUSIVE	8.0000E+00	0.0000E+00

. . .

#### SUBAREA 7

type of event	number wps failed	time of event
INITIAL	3.0000E+00	0.0000E+00
FAULTING	0.0000E+00	0.0000E+00
VOLCANO	0.0000E+00	0.0000E+00
SEISMO 1	0.0000E+00	9.9639E+02
SEISMO 2	0.0000E+00	3.4659E+03
SEISMO 3	0.0000E+00	7.3763E+03
SEISMO 4	0.0000E+00	1.0000E+04
CORROSION	0.0000E+00	1.0000E+04
EXTRUSIVE	8.0000E+00	0.0000E+00

. . .

#### SUBAREA 8

type of event number wps failed time of event

0.0000E+00 INITIAL 7.0000E+00 FAULTING 0.0000E+00 0.0000E+00 VOLCANO 0.0000E+00 0.0000E+00 SPIGMO I 9.0000100 0,06691,02 0.0000E+00 3.4659E+03 SEISMO 2 SEISMO 3 0.0000E+00 7.3763E+03 SEISMO 4 0.0000E+00 1.0000E+04 0.0000E+00 1.0000E+04 CORROSION **EXTRUSIVE** 8.0000E+00 0.0000E+00

Note in the above values from *ebsrel.ech*, the extrusive failures are reported as 8 WPs for each subarea and only subarea 2 show VOLCANO failures (69) at the time (6.4073E+03 yr) which corresponds to the time for the volcanic event (see the screen print from *tpa.out* above).

To verify that the correct fraction of WPs failed by the volcanic event is correctly transferred out of the VOLCANO module, the *volcano.rlt* is provided below.

Input file tpa.inp as supplied with TPA Version 4.0beta Code. Base case TPA 4.0beta, Job started: Mon Mar 20 12:10:40 2000 VOLCANO Results

with the output mode specified in "tpa.inp"

**REALIZATION** 1

÷ 4

ALL SUBAREAS

amtuejected = 7.6561E+01

subarea volcanicamtufailed

- 1 0.0000E+00
- 2 6.7834E+02
- 3 0.0000E+00
- 4 0.0000E+00
- 5 0.0000E+00
- 6 0.0000E+00
- 7 0.0000E+00
- 8 0.0000E+00

Fraction of Waste Packages Failed by Volcanism

	time	sub	area1	suba	rea2	subare	ea3	subarea	4 9	subarea5	
1	0.0000E	+00	0.000	)E+00	0.000	0E+00	0.00	00E+00	0.00	000E+00	0.0000E+00
2	2.3102E	+00	0.0000	)E+00	0.000	0E+00	0.00	00E+00	0.00	000E+00	0.0000E+00

. . .

 179
 5.9709E+03
 0.0000E+00
 0.0000E+00
 0.0000E+00
 0.0000E+00
 0.0000E+00

 180
 6.1130E+03
 0.0000E+00
 0.0000E+00
 0.0000E+00
 0.0000E+00
 0.0000E+00

 181
 6.2584E+03
 0.0000E+00
 0.0000E+00
 0.0000E+00
 0.0000E+00
 0.0000E+00

 182
 6.4073E+03
 0.0000E+00
 5.0160E-02
 0.0000E+00
 0.0000E+00
 0.0000E+00

 183
 6.5596E+03
 0.0000E+00
 5.0160E-02
 0.0000E+00
 0.0000E+00
 0.0000E+00

184 6.7154E+03 0.0000E+00 5.0160E-02 0.0000E+00 0.0000E+00 0.0000E+00 185 6.8750E+03 0.0000E+00 5.0160E-02 0.0000E+00 0.0000E+00 0.0000E+00 186 7.0382E+03 0.0000E+00 5.0160E-02 0.0000E+00 0.0000E+00 0.0000E+00 187 7.2053E+03 0.0000E+00 5.0160E-02 0.0000E+00 0.0000E+00 0.0000E+00 188 7.3763E+03 0.0000E+00 5.0160E-02 0.0000E+00 0.0000E+00 0.0000E+00 189 7.5513E+03 0.0000E+00 5.0160E-02 0.0000E+00 0.0000E+00 0.0000E+00 190 7.7304E+03 0.0000E+00 5.0160E-02 0.0000E+00 0.0000E+00 0.0000E+00 191 7.9137E+03 0.0000E+00 5.0160E-02 0.0000E+00 0.0000E+00 0.0000E+00 192 8.1013E+03 0.0000E+00 5.0160E-02 0.0000E+00 0.0000E+00 0.0000E+00 193 8.2933E+03 0.0000E+00 5.0160E-02 0.0000E+00 0.0000E+00 0.0000E+00 194 8.4897E+03 0.0000E+00 5.0160E-02 0.0000E+00 0.0000E+00 0.0000E+00 195 8.6908E+03 0.0000E+00 5.0160E-02 0.0000E+00 0.0000E+00 0.0000E+00 196 8.8966E+03 0.0000E+00 5.0160E-02 0.0000E+00 0.0000E+00 0.0000E+00 197 9.1072E+03 0.0000E+00 5.0160E-02 0.0000E+00 0.0000E+00 0.0000E+00 198 9.3227E+03 0.0000E+00 5.0160E-02 0.0000E+00 0.0000E+00 0.0000E+00 199 9.5433E+03 0.0000E+00 5.0160E-02 0.0000E+00 0.0000E+00 0.0000E+00 200 9.7690E+03 0.0000E+00 5.0160E-02 0.0000E+00 0.0000E+00 0.0000E+00 201 1.0000E+04 0.0000E+00 5.0160E-02 0.0000E+00 0.0000E+00 0.0000E+00 subarea6 subarea7 subarea8 time 1 0.0000E+00 0.0000E+00 0.0000E+00 0.0000E+00 2 2.3102E+00 0.0000E+00 0.0000E+00 0.0000E+00 179 5.9709E+03 0.0000E+00 0.0000E+00 0.0000E+00 180 6.1130E+03 0.0000E+00 0.0000E+00 0.0000E+00 181 6.2584E+03 0.0000E+00 0.0000E+00 0.0000E+00 182 6.4073E+03 0.0000E+00 0.0000E+00 0.0000E+00 183 6.5596E+03 0.0000E+00 0.0000E+00 0.0000E+00 184 6.7154E+03 0.0000E+00 0.0000E+00 0.0000E+00 185 6.8750E+03 0.0000E+00 0.0000E+00 0.0000E+00 186 7.0382E+03 0.0000E+00 0.0000E+00 0.0000E+00 187 7.2053E+03 0.0000E+00 0.0000E+00 0.0000E+00 188 7.3763E+03 0.0000E+00 0.0000E+00 0.0000E+00 189 7.5513E+03 0.0000E+00 0.0000E+00 0.0000E+00 190 7.7304E+03 0.0000E+00 0.0000E+00 0.0000E+00 191 7.9137E+03 0.0000E+00 0.0000E+00 0.0000E+00 192 8.1013E+03 0.0000E+00 0.0000E+00 0.0000E+00 193 8.2933E+03 0.0000E+00 0.0000E+00 0.0000E+00 194 8.4897E+03 0.0000E+00 0.0000E+00 0.0000E+00 195 8.6908E+03 0.0000E+00 0.0000E+00 0.0000E+00 196 8.8966E+03 0.0000E+00 0.0000E+00 0.0000E+00 197 9.1072E+03 0.0000E+00 0.0000E+00 0.0000E+00 198 9.3227E+03 0.0000E+00 0.0000E+00 0.0000E+00 199 9.5433E+03 0.0000E+00 0.0000E+00 0.0000E+00 200 9.7690E+03 0.0000E+00 0.0000E+00 0.0000E+00 201 1.0000E+04 0.0000E+00 0.0000E+00 0.0000E+00

58/397

Note that only subarea 2 shows WP failure from the igneous activity. Also note that amtuejected = 7.6561E+01, using 9.76 MTUs/WP, this corresponds to 7.8 (or 8) WPs. Additionally, amtuejected in subarea 2 = 6.7834E+02, and using 9.76 MTUs/WP, this corresponds to 69.5 (or 69) WPs. These values are consistent with the values reported above.

Moreover, the fraction of Wps failed by the igneous activity above (5.0160E-02) for subarea 2,

55/357

which has 1542 WPs, corresponds to a total of 77 WPs (i.e., 69 + 8 by dike and ejected, respectively).

Thus, based on the above results for Test 1, using the Mesting\_4.0bkk files, the input data is correctly transferred within the TPA code and the modifications were implemented correctly.

#### Test 2 Results (repeated - see the \testing\_4.0bkk\directreleaesonly subdirectory):

The above description of the *tpa.inp* file parameters for Test 2 in the \testing\_4.0\directreleaseonly subdirectory was repeated in the \testing\_4.0bkk\directreleaseonly subdirectory. The tpa.out files were compared to verify the results were consistent when all calculations (groundwater and ground surface in Test 1) are performed and when only direct release (ground surface in this test) calculations are performed.

(file: tpa.out from Test 1 [groundwater and ground surface])

exec: calling ashplumo exec: calling ashrmovo exec: calling dcags Highest annual dose from GS Pu239 5.6412E+02 [mrem/yr] at 7.730E+03 yr Pu240 4.9782E+02 [mrem/yr] at 7.730E+03 yr Am243 3.3735E+01 [mrem/yr] at 7.730E+03 yr Np237 8.2473E+00 [mrem/yr] at 7.730E+03 yr Tc99 7.6886E+00 [mrem/yr] at 7.730E+03 yr Nb94 6.5254E+00 [mrem/yr] at 7.730E+03 yr exec: end realizations

(file: tpa.out from Test 2 [ground surface only]

exec: calling ashplumo exec: calling ashrmovo exec: calling dcags Highest annual dose from GS Pu239 5.6412E+02 [mrem/yr] at 7.730E+03 yr Pu240 4.9782E+02 [mrem/yr] at 7.730E+03 yr Am243 3.3735E+01 [mrem/yr] at 7.730E+03 yr Np237 8.2473E+00 [mrem/yr] at 7.730E+03 yr Tc99 7.6886E+00 [mrem/yr] at 7.730E+03 yr Nb94 6.5254E+00 [mrem/yr] at 7.730E+03 yr exec: end realizations

Note that the above results for the ground surface doses are consistent, which indicate that the modifications tested in SCR-293 were correctly implemented. Thus, the TPA Version 4.0 code **PASSES** the testing for SCR-293.

As an extra check on the TPA code results, the *ashout.res* values were checked for Tests 1 and 2. As a result of this comparison, it was discovered that when the direct release only flag was activiated, the time for the volcanic event was set equal to zero, instead of the actual time of the volcanic event (refer to the *ashout.res* files in the \testing\_4.0bkk\volcano\basecase and

\testing\_4.0bkk\volcano\directreleaseonly subdirectories). The code custodian, Ron Janetzke, was contacted concerning this problem, modifications were accomplished to correct this problem in *exec.f*, and a new *exec.f* was tested in the \testing\_4.0bkk2 subdirectory. The test results (which are actually the same tests as Tests 1 and 2) are archived in the \testing\_4.0bkk2\volcano\basecase and \testing\_4.0bkk2\volcano\directreleaseonly subdirectories and show the same files (and time for the volcanic event) in each file.

#### **Testing Notes and Recommendations**

Other testing was conducted to examine the robustness of the implemented changes that were not a part of the SCR-293 test plan. These tests examined acceptable ranges for the number of WPs ejected and failed within the dike. Through testing, it was discovered that when more WPs failures than the number of WPs in the subarea was specified, the TPA correctly provided an error message and code execution stopped. However, there was no similar check on specifying the number of failed or ejected WPs at less than zero or on specifying a non-existent subarea for the location of the volcanic event. It is recommended that simple error checks be introduced into the TPA code to check for ranges of failed WPs (i.e., greater than zero and less than the number of WPs in the subarea exists (i.e., if 8 subareas are specified in the *tpa.inp* file, the volcanic event can not occur in subarea 0 or 9).

Furthermore, it could be useful to easily allow certain users the capability to eject or fail all WPs in the repository by introducing a flag in the *tpa.inp* file, for example.

# **TESTING TPA VERSION 4.0 CODE**

61/397

•

۰.

SCRs 304, 293, and 289

**Testing Performed by** 

**Robert W. Rice** 

March 23, 2000

#### **TESTING TPA VERSION 4.0 CODE**

۰,

. •

Three SCRs were identified in the following table for testing by R. Rice (SCRs 304, 293, and 289). The testing for these three SCRs is described in the following pages. See the \testing\_4.0 subdirectory on the CD accompanying the test results (submitted to R. Janetzke on 3/24/00) for the source code, executables, data, and output files. The test plans, the test results, and the scientific notebook are available in the \testing\_4.0\testplan subdirectory.

1397

The TPA Version 4.0beta code was received from R. Janetzke on a CD dated 2/18/00. Installation tests were conducted in the \testing\_4.0\install\_test subdirectory on an NT PC and the results compared to the results included on the CD. The output of the installation test was entirely consistent with the output files included on the CD (except for the expected differences in the time and date of the run).

The results from the TPA Version 4.0beta code were compared to the results from the TPA Version 3.3 code, which was available from R. Janetzke on a CD dated 11/29/99. The TPA Version 3.3 code files are located in the \tpa33 subdirectory.

The following pages provide the test plans and results of testing conducted for SCRs 304, 293, and 289.

<b>TPA 4.0 Development</b>	Task	List
----------------------------	------	------

Change #	Effort Level	Description	implementer	Module	Work Outline	Area of Change	Tester	Status	SCR #	Rationale
0	м	Different corrosion rate for welds	Pensado/ Mohanty	faitt.f	Weld corrosion built into overall corrosion calculation	code	Brossia	testing	294	Potential early failure mechanism
				ebsfail.f	Convert 6 hardwired values to input parameters.	code				
1	н	Flexibility in defining the exposure pathways	Muller	gentoo.f	Incorporate stand-alone GENII into TPA	code	LaPlante	testing	301	Capability to address concern of stakeholders
			LaPiante							
2	н	Stochastic biosphere and receptor group	Muller	gentoo.f	Incorporate stand-alone GENII into TPA, incorporate parameter for pluvial transition.	code	Weldy	testing		Capability to address concern of stakeholders
			Smith/ Janetzke/ LaPlante/ Mohanty							
4	н	Include drip shield	Pensado/ Mohanty	ebsrel.f, failt.f	New factor DRIP failure time given by CLST KTI.	code	Codell	testing	294	EDA-II Design
				tpa.inp	Add 2 new parameters.	data				
			Codell	releaset.f	Pre-exponential term.	code	Mohanty	testing		
19	L	Time-dependent mass loading (resuspension ash)	Weldy/ Esh	dcags.f	modify distribution (make time- dependent)	code	Smith	testing	292	Reduce excess conservatism
6	М	Alluvium length variation,	Menchaca/ Janetzke	szft.f	Modify hardwired minimum Tuff length	code	Menchaca	testing	300	Remove feature inconsistent with stochastic
			Winterle	strmtube.dat		data		testing		PA
	_	Clarify diffusion parameter	McCartin	szft.f	Add penetration distance and tractures per meter parameters.	code	Esh	testing	290	
11	L	# packages entrained in conduit and expelled to surface.	Janetzke	volcano.f	remove geometric consideration in volcano.f. Add/modify # packages distribution	code	Weldy	testing	293	Address possible non- conservatism
12	L	Number of magma induced mechanical failures remaining in drift.	Janetzke	volcano.f	Accommodate new sampled parameter.	code	Rice	testing		Improved information.
				tpa.inp	Add new sampled parameter.	data				

63/87

•

# TPA 4.0 Development Task List

Change #	Effort Level	Description	Implementer	Module	Work Outline	Area of Change	Tester	Status	SCR #	Rationala
27	М	Temporal variability of flow rate.	Rice/ Esh	ebsrel.f	FMULT, FOW	code	Mohanty	testing	303	
			ESH	ebsrel.def						of code
			Codell	releaset.f		code				
30	н	WP Temperature	Mohanty	nfenv.f	Modify existing model based on EDA-II design	code	McCartin	testing	304	EDA-II Design
43	м	Repository layout	Janetzke	exec.f	Reflect EDA-II design	code	Rice	testing		EDA-II Design
40	М	SEISMO generate seismic events in a repeatable manner	Muller/ Janetzke	seismo.f	system -level code change	code	Janetzke	testing	298	improve interpretation.
42	М	Enable logbeta and iuniform sampled parameter distributions	Codell	snllhs.f	Add logbeta and iuniform distributions to snllhs.f.	code	Janetzke	testing	299	With these additional features the original internal Monte Carlo sampling scheme can be fully replaced with the LHS method.
8	М	Failure type dependent water contact model	Rice	ebsrel.f	Bathtub or flowthru based on failure type.	code	Pensado	testing	296	Remove potential code inconsistency
				ebsrel.def	Add new controls for failure types	data				
				tpa.inp	Add 8 flags to map failure type to model	data				
			Codell	releaset.f	Accommodate new ebsrel.inp file.	code	Mohanty	testing		
32	L	Radiolysis effects via H2O2.	Pensado/ Mohanty	failt.f ebsfail.f	New range of values for models 1 and 2 parameters.	code	Codell	testing	294	Improved infromation.
38		Variable times steps for reflux models 2 & 3.	Esh	nfenv.f	Use larger time steps after 10k years	code	Mayer	testing	305	Improve code execution.
35	L	Update mean infiltration.	Stohoff	uzflow.f	Move some of the precipitation and temperature modelling to a preprocessor .	code	Fedor	testing	291	Incorporate new theory and data, and reduce TPA run times.
45	I	Use data files for invent.f information	Rice	invent.f	Move bwr & pwr time histories and percentages to a data file.	code	Menchaca	testing	295	Improve flexibility of code.

CAE/ ha

• .

÷ •

Change #	Effort Level	Description	Implementer	Module	Work Outline	Area of Change	Tester	Status	SCR #	Rationale
Bug Fix		Modify qlhitsa to handle starting point outside and ending point inside quadrilateral	Janetzke	subarea.f		code	Rice	testing	289	
Bug Fix		The equation for 'average radius' in seismo was mistyped.	McCartin/ Janetzke	seismo.f	As a minimum rerun the importance analysis run that revealed the inconsistency.	Code	Pensado	testing	302	

65/20)

•.

· •

66/357

# END OF TESTING FOR SCRS 304, 293, AND 289. AS PRESENTED ABOVE, THE TPA

٠

۰.

. 2

VERSION 4.0 CODE PASSES ALL OF THE TESTS DESCRIBED IN THE TEST PLANS FOR **THESE SCRS.** 

## SOFTWARE CHANGE REPORT (SCR)

67/357

. Maan waxaa ku waxaa Maanaa ku waxaa ku wa		n an thair anns ann an thairte an t-chuire ann ann an t-chuir a suid anns anns anns ann an teacharaige an A thairteachar ann anns an t-chuir an t-chuir an t-chuir anns anns anns anns anns anns anns ann							
SCR No. (Software Developer Assigns): PA-SCR-293	Software Title and Version:/Project NoTPA 3.320-1402-762								
Affected Software Module(s), Description of Problem(s):									
volcano.f									
number of failed canisters remain the volcanic event. It is desired	culates the amount of waste entrained by ning in the drift, by using the geometry o to provide a mechanism to invoke a second cify directly the number of canisters in e	f the repository and nd volcano model							
<b>Change Requested by:</b> B. Hill Date: 1-4-00	R. Janetzke								
	oblem Resolution (If changes not imple	mented, please							
VolcanoModel(1=Geometric,2=I NumberOfWPsEntrainedByEject	nicalFailuresRemainingInDrift[]. The old	,							
<b>Implemented by:</b> R. Janetzke	<b>Date:</b> 1-11-00								
<b>Description of Acceptance Tests:</b> See attached Software Test Plan									
Tested by: James Weldy Juny L. Willy	<b>Date:</b> 3-7-00								

CNWRA Form TOP-5 (01/99)

48/397

#### TPA Test Plan

Tester: James Weldy

Test name: Test of implementation of the user specified number of waste packages extruded by an igneous event and number of waste packages failed by an igneous event.

Anticipated start date: 3/7/00

Anticipated completion date: 3/7/00

Amount of your time available to perform this test: 6 hours

Percent of testing time to be spent in process level testing and system level testing (e.g. 50/50): Testing will consist of 100% system level testing, utilizing the intermediate output files produced by the TPA code to ensure that the changes are functioning properly.

Output files to be checked: rgssa.tpa, uzft.ech, screen output

Input files to be checked for proper data transfer to the program: tpa.inp

Disposition of documentation (storage medium, physical location, and access method): All tests will be archived on a floppy disk and described in a scientific notebook that will be submitted to the TPA code custodian, Ron Janetzke, upon completion of the testing. On the floppy disks, the tests will be contained in the folders test 1 through test 4.

Functional Test Descriptions:

- System-level tests:

Test 1: This test will make sure that the switch that was put in the volcano module properly switches between a geometric method to calculate the number of WPs ejected by a volcano based on the diameter of the cone and a user specified distribution of WPs ejected. Two single realizations were run for this test. For both realizations, the number of WPs ejected based on the geometric method is very small (1) and the number of WPs ejected based on the user input method is higher (75) to tell the difference between the two.

The screen output will be examined to ensure that the proper number of WPs are reported as having been ejected by the volcanic event. Additionally, the rgssa.tpa files generated will be compared to each other to ensure that the realization with the higher number of WPs ejected has an appropriately higher dose associated with it.

Files needed for testing include tpa.inp, rgssa.tpa, and screen.out (a capture of the screen output) for each realization. Files associated with the geometric model will be labeled with a 1 while files associated with the user input method will be labeled with a 2.

Test 2: This test will make sure that the code properly uses the input values for number of WPs failed and ejected by a volcanic event when user specified parameters are used. One single realization was run for this test. For the realization, the number of WPs ejected is 10 and the number of WPs failed is 30. The screen output will be examined to ensure that the proper number of WPs are reported as having been failed and ejected by the volcanic event. Files needed for testing include tpa.inp and screen.out (a capture of the screen output) for the realization.

Test 3: This test will make sure that the code puts the volcanic event in the correct subarea as specified in the input tile when user specified parameters are used. Two single realizations were run for this test. For the first realization, the number of WPs ejected is 10 and the number of WPs failed is 30. The subarea in which the event occurs is changed from the base value of 2 to the test value of 3. The second realization is the same as the first, but the switch is returned to the geometric value to ensure that the code does not place the volcano in subarea 3 using this model. The screen output will be examined to ensure that the WPs are failed in the proper subarea. Additionally, the file uzft.ech will be examined to ensure that the release of radionuclides to subarea 3 is larger than the other subareas, since more WPs have failed in that subarea. Files needed for testing include tpa.inp and screen.out (a capture of the screen output) for the realization.

69/397

Test 4: This test is to ensure that the code returns an error if more WPs are released from a subarea than the total number of WPs in the subarea. This will be checked by setting the number of WPs ejected in subarea 2 to 2000 and then setting the number of WPs failed by magma in subarea 2 to 2000. Since there are only ~1500 WPs in subarea 2, this should result in an error. The screen output will be checked for this test.

**Reasonableness Test Description:** 

Test 5: This test is to compare the magnitude of the doses between a mean values run with TPA 3.3 and TPA 4.0 for the direct release only run. Both cases were run for a single realization with all parameters at their mean values. The results in rgssa.tpa were then compared to ensure that the change in dose was reasonable.

Final Checklist (completed during testing):

- Did the modification substantially change the results? The modification to the code did not substantially change the results of the calculation. Using the same input data as the data used in TPA 3.3 results in the same dose being calculated in TPA 4.0 as was calculated in TPA 3.3. However, the new input parameters increased the dose calculated by almost an order of magnitude in the first year following the eruption.
- Were TPA 3.3 and TPA 4.0beta compared using corresponding mean values in tpa.inp? Yes. Using the new input data in TPA 4.0beta led to an increase in dose by almost an order of magnitude in the first year following the eruption. This is primarily due to the increase in the number of waste packages failed due to the eruption.
- Which nuclides were monitored to determine reasonableness of results in term of dose? The total dose as calculated in rgssa.tpa was monitored, which is dominated (at 5000 years postclosure) by Pu-239 and Pu-240.

# SOFTWARE CHANGE REPORT (SCR)

76/397

			4			
		/Project No:				
N 294	Software Title and Version:	20-1402-762				
COD NA (NORWHEDCOCT)	TPA 3.3	20-1402-702				
Assigns): PA-SCR-5						
Module(s), D	escription of Problem(s): ebsfail.f	f module associated				
Affected Software mecessary to inc	escription of Problem(s): ebstall.r slude ten new input variables to the failu anced Design Alternative (EDA) II.					
Changes are necessary -	anced Design Alternative (EDA) II.					
to drip shield, radiolysis, and		veloper):	1			
Change Requested by:	Change Authorized of the					
Change Requests a	R. Janetzke Mon Kon		-			
R. Janetzke	Change Authorized by (Satiware De R. Janetzke Hon Jonific Date: 1-4-00	1 -1-000				
Date: 1-4-00	oblem Resolution (If changes not impl	lemented, please				
Description of Change(s) or PI	oblem Resolution ()					
justify):	le were implemented to incorporate the ten ner ables are defined in the tpa.inp file. The name	w input variables to the				
Changes to the ebsfail.inp modu	le were implemented to intering file. The name	s selected for mese				
failt f module, provided that these var						
il '-1-1-an and	Ipterser.	1 nome				
	InterOverDack					
			h			
Chloride Mult Factor	Inticumponiene DSPailTi					
	Imp[YI] OO Denty					
DensityInnerOver	oo-EqWei		A A			
EquivalentWeight	DuterOverpack[kg/mol] OO-EqWei innerOverpack[kg/mol] IO-EqWei DelPRadi					
DeltaPotentialDueToRadiolysis[V] DeltaPotentialDueToRadiolysis[V] DeltaPotentialDueToRadiolysis[1/y]						
DeltaPotentialDus (okaciolycut 1) DecCRadi DecayingConstantRadiolysis[1/yr] DecayingConstantRadiolysis[1/yr] hav hean deleted because its information is The variable I ocalizedContRateOfinnerOverpack.						
The variable i or antiful further overpack. redundant with CoefForLocCorrOfInnerOverpack.						
redundant with CoefforLocCortOninnerCouples. Related changes were also required in the template file ebsfail.def, and the file defining the short names						
Related changes were also re-	juired in the template fue contained.					
Related changes were also re- tpanames.dbs. The tpa.inp require the	he inclusion of the above		N.			
	Date:					
Implemented by:	1-19-00		1			
Osvaldo Pensado			N I			
	Cests:					
Description of Acceptance	<b>-</b> • •		N I			
See attached						
see and the						
	C V P L	1. O directe	Aromedel2			
(001-1	In the Presponen	h Loon	h			
	1	parame				
		, V	l			
Tested by: Osvaldo Pensad		,	11			
I Tested/Qy: USVALUD A VILL	o Date: $1-21-00$ $7(21)$	12m ·				
TINT SEAN BROSSIA		mi				
JUN SEAN SROW	3/22/00	2.				
Rickand Call	3/24/00 100	200				
Rickand Call	3/24/00 100	2m				
Richard Call	3/24/00 100	2				
JUN SEAN SROW	3/24/00 100	200				

Scient fi Northouse # 170/357

The code was also tested by changing several values in columms 3 and 4 of the wpflow.def file while keeping all other values were made same. The code interpolated the values correctly while mapping data from the wpflow.def time steps to the TPA time steps.

Based on the above tests the code appears to be using the newly implemented time dependent fmult and fow correctly.

3/30/2000

Testing SCR # 294 incorporation of the pre-exponential coefficient in the release model 2.

Files tpa.inp, EBSREL, releaset.f, ebsflo.dat. Ebsnef.dat should be tested to ensure that the change is implemented correctly.

The EBSREL file appears to be getting the Preexponential\_SFdissolutionModel2 correctly. This was checked in ebsrel.inp. The following is the output file ebsflo.dat created by EBSREL.f. Note that the flow factor is 1. Also, the drip-shield failure time was specified at time = 0. Therefore the second column is not zero at the beginning.

1.0	! flowfactr: f	low factor		
201	! number of	rows of data to	follow	
0.00000E+00	1.01418E+01	4.47210E-02	1.73205E-01	! t(yr),drip/wp(m^3/yr),fmult,fow
2.31016E+01	1.01418E+01	4.47210E-02	1.73205E-01	
4.67440E+01	1.01418E+01	4.47210E-02	1.73205E-01	
7.09399E+01	1.01418E+01	4.47210E-02	1.73205E-01	
9.57023E+01	1.01418E+01	4.47210E-02	1.73205E-01	
1.21044E+02	1.01418E+01	4.47210E-02	1.73205E-01	
1.46980E+02	1.01418E+01	4.47210E-02	1.73205E-01	
1.73522E+02	1.01418E+01	4.47210E-02	1.73205E-01	
2.00686E+02	1.01418E+01	4.47210E-02	1.73205E-01	
2.28486E+02	1.01418E+01	4.47210E-02	1.73205E-01	
2.56937E+02	1.01418E+01	4.47210E-02	1.73205E-01	
2.86054E+02	1.01418E+01	4.47210E-02	1.73205E-01	
3.15852E+02	1.01418E+01	4.47210E-02	1.73205E-01	
3.46349E+02	1.01418E+01	4.47210E-02	1.73205E-01	
3.77559E+02	1.01418E+01	4.47210E-02	1.73205E-01	
4.09499E+02	1.01418E+01	4.47210E-02	1.73205E-01	
4.42188E+02	1.01418E+01	4.47210E-02	1.73205E-01	
4.75642E+02	1.01418E+01	4.47210E-02	1.73205E-01	
5.09879E+02	1.01418E+01	4.47210E-02	1.73205E-01	
5.44917E+02	1.01418E+01	4.47210E-02	1.73205E-01	
5.80776E+02	1.01418E+01	4.47210E-02	1.73205E-01	
6.17474E+02	1.01418E+01	4.47210E-02	1.73205E-01	

6.55032E+02	1.01418E+01	4.47210E-02	1.73205E-01
6.93469E+02	1.01418E+01	4.47210E-02	1.73205E-01
7.32805E+02	1.01418E+01	4.47210E-02	1.73205E-01
7.73063E+02	1.01418E+01	4.47210E-02	1.73205E-01
8.14263E+02	1.01418E+01	4.47210E-02	1.73205E-01
8.56428E+02	1.01418E+01	4.47210E-02	1.73205E-01
8.99579E+02	1.01418E+01	4.47210E-02	1.73205E-01
9.43741E+02	1.01418E+01	4.47210E-02	1.73205E-01
9.43741E+02 9.88937E+02	1.01418E+01	4.47210E-02	1.73205E-01
1.03519E+02	1.01418E+01	4.47210E-02	1.73205E-01
	1.01418E+01	4.47210E-02	1.73205E-01
1.08253E+03	1.01418E+01	4.47210E-02	1.73205E-01
1.13097E+03	1.01418E+01	4.47210E-02	1.73205E-01
1.18055E+03	1.01418E+01	4.47210E-02	1.73205E-01
1.23129E+03	1.01418E+01	4.47210E-02	1.73205E-01
1.28322E+03	1.01418E+01	4.47210E-02	1.73205E-01
1.33636E+03	1.01418E+01	4.47210E-02	1.73205E-01
1.39075E+03	1.01418E+01	4.47210E-02	1.73205E-01
1.44641E+03	1.01418E+01	4.47210E-02	1.73205E-01
1.50338E+03	1.01418E+01	4.47210E-02	1.73205E-01
1.56167E+03	1.01418E+01	4.47210E-02	1.73205E-01
1.62134E+03	1.01418E+01	4.47210E-02	1.73205E-01
1.68240E+03	1.01418E+01	4.47210E-02	1.73205E-01
1.74489E+03	1.01418E+01	4.47210E-02	1.73205E-01
1.80884E+03	1.01418E+01	4.47210E-02	1.73205E-01
1.87429E+03	1.01418E+01	4.47210E-02	1.73205E-01
1.94127E+03	1.01418E+01	4.47210E-02 4.47210E-02	1.73205E-01
2.00982E+03	1.01418E+01	4.47210E-02	1.73205E-01
2.07997E+03	1.01418E+01	4.47210E-02 4.47210E-02	1.73205E-01
2.15177E+03	1.01418E+01	4.47210E-02 4.47210E-02	1.73205E-01
2.22524E+03		4.47210E-02 4.47210E-02	1.73205E-01
2.30044E+03	1.01418E+01 1.01418E+01	4.47210E-02 4.47210E-02	1.73205E-01
2.37740E+03	1.01418E+01 1.01418E+01	4.47210E-02 4.47210E-02	1.73205E-01
2.45616E+03	1.01418E+01	4.47210E-02 4.47210E-02	1.73205E-01
2.53676E+03	1.01418E+01	4.47210E-02	1.73205E-01
2.61926E+03	1.01418E+01 1.01418E+01	4.47210E-02 4.47210E-02	1.73205E-01
2.70368E+03	1.01418E+01	4.47210E-02 4.47210E-02	1.73205E-01
2.79008E+03		4.47210E-02 4.47210E-02	1.73205E-01
2.87850E+03	1.01418E+01	4.47210E-02 4.47210E-02	1.73205E-01
2.96899E+03	1.01418E+01	4.47210E-02 4.47210E-02	1.73205E-01
3.06160E+03	1.01418E+01	4.47210E-02 4.47210E-02	1.73205E-01
3.15638E+03	1.01418E+01		1.73205E-01
3.25337E+03	1.01418E+01	4.47210E-02	1.73205E-01
3.35264E+03	1.01418E+01	4.47210E-02	1.73205E-01
3.45423E+03	1.01418E+01	4.47210E-02	1.73205E-01 1.73205E-01
3.55820E+03	1.01418E+01	4.47210E-02	1./3203E-01

72/ /357

3.66461E+03	1.01418E+01	4.47210E-02	1.73205E-01
3.77350E+03	1.01418E+01	4.47210E-02	1.73205E-01
3.88495E+03	1.01418E+01	4.47210E-02	1.73205E-01
3.99900E+03	1.01418E+01	4.47210E-02	1.73205E-01
4.11572E+03	1.01418E+01	4.47210E-02	1.73205E-01
4.23518E+03	1.01418E+01	4.47210E-02	1.73205E-01
4.35743E+03	1.01418E+01	4.47210E-02	1.73205E-01
4.48255E+03	1.01418E+01	4.47210E-02	1.73205E-01
4.61059E+03	1.01418E+01	4.47210E-02	1.73205E-01
4.74163E+03	1.01418E+01	4.47210E-02	1.73205E-01
4.87574E+03	1.01418E+01	4.47210E-02	1.73205E-01
5.01299E+03	1.01418E+01	4.47210E-02	1.73205E-01
5.15346E+03	1.01418E+01	4.47210E-02	1.73205E-01
5.29721E+03	1.01418E+01	4.47210E-02	1.73205E-01
5.44432E+03	1.01418E+01	4.47210E-02	1.73205E-01
5.59488E+03	1.01418E+01	4.47210E-02	1.73205E-01
5.74897E+03	1.01418E+01	4.47210E-02	1.73205E-01
5.90666E+03	1.01418E+01	4.47210E-02	1.73205E-01
6.06805E+03	1.01418E+01	4.47210E-02	1.73205E-01
6.23321E+03	1.01418E+01	4.47210E-02	1.73205E-01
6.40224E+03	1.01418E+01	4.47210E-02	1.73205E-01
6.57523E+03	1.01418E+01	4.47210E-02	1.73205E-01
6.75226E+03	1.01418E+01	4.47210E-02	1.73205E-01
6.93345E+03	1.01418E+01	4.47210E-02	1.73205E-01
7.11887E+03	1.01418E+01	4.47210E-02	1.73205E-01
7.30863E+03	1.01418E+01	4.47210E-02	1.73205E-01
7.50284E+03	1.01418E+01	4.47210E-02	1.73205E-01
7.70159E+03	1.01418E+01	4.47210E-02	1.73205E-01
7.90500E+03	1.01418E+01	4.47210E-02	1.73205E-01
8.11317E+03	1.01418E+01	4.47210E-02	1.73205E-01
8.32621E+03	1.01418E+01	4.47210E-02	1.73205E-01
8.54424E+03	1.01418E+01	4.47210E-02	1.73205E-01
8.76738E+03	1.01418E+01	4.47210E-02	1.73205E-01
8.99573E+03	1.01418E+01	4.47210E-02	1.73205E-01
9.22944E+03	1.01418E+01	4.47210E-02	1.73205E-01
9.46861E+03	1.01418E+01	4.47210E-02	1.73205E-01
9.71339E+03	1.01418E+01	4.47210E-02	1.73205E-01
9.96390E+03	1.01418E+01	4.47210E-02	1.73205E-01
1.02203E+04	1.01418E+01	4.47210E-02	1.73205E-01
1.04826E+04	1.01418E+01	4.47210E-02	1.73205E-01
1.07512E+04	1.01418E+01	4.47210E-02	1.73205E-01
1.10260E+04	1.01418E+01	4.47210E-02	1.73205E-01
1.13072E+04	1.01418E+01	4.47210E-02	1.73205E-01
1.15950E+04	1.01418E+01	4.47210E-02	1.73205E-01
1.18896E+04	1.01418E+01	4.47210E-02	1.73205E-01

73 | 1357

.

			1 200055 01
1.21910E+04	1.01418E+01	4.47210E-02	1.73205E-01
1.24995E+04	1.01418E+01	4.47210E-02	1.73205E-01
1.28153E+04	1.01418E+01	4.47210E-02	1.73205E-01
1.31384E+04	1.01418E+01	4.47210E-02	1.73205E-01
1.34691E+04	1.01418E+01	4.47210E-02	1.73205E-01
1.38075E+04	1.01418E+01	4.47210E-02	1.73205E-01
1.41539E+04	1.01418E+01	4.47210E-02	1.73205E-01
1.45083E+04	1.01418E+01	4.47210E-02	1.73205E-01
1.48711E+04	1.01418E+01	4.47210E-02	1.73205E-01
1.52423E+04	1.01418E+01	4.47210E-02	1.73205E-01
1.56223E+04	1.01418E+01	4.47210E-02	1.73205E-01
1.60111E+04	1.01418E+01	4.47210E-02	1.73205E-01
1.64091E+04	1.01418E+01	4.47210E-02	1.73205E-01
1.68163E+04	1.01418E+01	4.47210E-02	1.73205E-01
1.72331E+04	1.01418E+01	4.47210E-02	1.73205E-01
1.76597E+04	1.01418E+01	4.47210E-02	1.73205E-01
1.80962E+04	1.01418E+01	4.47210E-02	1.73205E-01
1.85430E+04	1.01418E+01	4.47210E-02	1.73205E-01
1.90002E+04	1.01418E+01	4.47210E-02	1.73205E-01
1.94681E+04	1.01418E+01	4.47210E-02	1.73205E-01
1.99470E+04	1.01418E+01	4.47210E-02	1.73205E-01
2.04371E+04	1.01418E+01	4.47210E-02	1.73205E-01
2.09387E+04	1.01418E+01	4.47210E-02	1.73205E-01
2.14520E+04	1.01418E+01	4.47210E-02	1.73205E-01
2.19773E+04	1.01418E+01	4.47210E-02	1.73205E-01
2.25149E+04	1.01418E+01	4.47210E-02	1.73205E-01
2.30651E+04	1.01418E+01	4.47210E-02	1.73205E-01
2.36282E+04	1.01418E+01	4.47210E-02	1.73205E-01
2.42045E+04	1.01418E+01	4.47210E-02	1.73205E-01
2.47942E+04	1.01418E+01	4.47210E-02	1.73205E-01
2.53978E+04	1.01418E+01	4.47210E-02	1.73205E-01
2.60155E+04	1.01418E+01	4.47210E-02	1.73205E-01
2.66477E+04	1.01418E+01	4.47210E-02	1.73205E-01
2.72946E+04	1.01418E+01	4.47210E-02	1.73205E-01
2.79567E+04	1.01418E+01	4.47210E-02	1.73205E-01
2.86343E+04	1.01418E+01	4.47210E-02	1.73205E-01
2.93278E+04	1.01418E+01	4.47210E-02	1.73205E-01
3.00375E+04	1.01418E+01	4.47210E-02	1.73205E-01
3.07638E+04	1.01418E+01	4.47210E-02	1.73205E-01
3.15072E+04	1.01418E+01	4.47210E-02	1.73205E-01
3.22679E+04	1.01418E+01	4.47210E-02	1.73205E-01
3.30464E+04	1.01418E+01	4.47210E-02	1.73205E-01
3.38432E+04	1.01418E+01	4.47210E-02	1.73205E-01
3.46586E+04	1.01418E+01	4.47210E-02	1.73205E-01
3.54931E+04	1.01418E+01	4.47210E-02	1.73205E-01

74 | 1357

3.63472E+04	1.01418E+01	4.47210E-02	1.73205E-01
3.72212E+04	1.01418E+01	4.47210E-02	1.73205E-01
3.81157E+04	1.01418E+01	4.47210E-02	1.73205E-01
3.90311E+04	1.01418E+01	4.47210E-02	1.73205E-01
3.99680E+04	1.01418E+01	4.47210E-02	1.73205E-01
4.09268E+04	1.01418E+01	4.47210E-02	1.73205E-01
4.19081E+04	1.01418E+01	4.47210E-02	1.73205E-01
4.29123E+04	1.01418E+01	4.47210E-02	1.73205E-01
4.39401E+04	1.01418E+01	4.47210E-02	1.73205E-01
4.49919E+04	1.01418E+01	4.47210E-02	1.73205E-01
4.60683E+04	1.01418E+01	4.47210E-02	1.73205E-01
4.71699E+04	1.01418E+01	4.47210E-02	1.73205E-01
4.82973E+04	1.01418E+01	4.47210E-02	1.73205E-01
4.94511E+04	1.01418E+01	4.47210E-02	1.73205E-01
5.06319E+04	1.01418E+01	4.47210E-02	1.73205E-01
5.18404E+04	1.01418E+01	4.47210E-02	1.73205E-01
5.30772E+04	1.01418E+01	4.47210E-02	1.73205E-01
5.43429E+04	1.01418E+01	4.47210E-02	1.73205E-01
5.56382E+04	1.01418E+01	4.47210E-02	1.73205E-01
5.69639E+04	1.01418E+01	4.47210E-02	1.73205E-01
5.83206E+04	1.01418E+01	4.47210E-02	1.73205E-01
5.97091E+04	1.01418E+01	4.47210E-02	1.73205E-01
6.11301E+04	1.01418E+01	4.47210E-02	1.73205E-01
6.25843E+04	1.01418E+01	4.47210E-02	1.73205E-01
6.40726E+04	1.01418E+01	4.47210E-02	1.73205E-01
6.55957E+04	1.01418E+01	4.47210E-02	1.73205E-01
6.71545E+04	1.01418E+01	4.47210E-02	1.73205E-01
6.87498E+04	1.01418E+01	4.47210E-02	1.73205E-01
7.03824E+04	1.01418E+01	4.47210E-02	1.73205E-01
7.20533E+04	1.01418E+01	4.47210E-02	1.73205E-01
7.37632E+04	1.01418E+01	4.47210E-02	1.73205E-01
7.55132E+04	1.01418E+01	4.47210E-02	1.73205E-01
7.73042E+04	1.01418E+01	4.47210E-02	1.73205E-01
7.91371E+04	1.01418E+01	4.47210E-02	1.73205E-01
8.10129E+04	1.01418E+01	4.47210E-02	1.73205E-01
8.29327E+04	1.01418E+01	4.47210E-02	1.73205E-01
8.48973E+04	1.01418E+01	4.47210E-02	1.73205E-01
8.69080E+04	1.01418E+01	4.47210E-02	1.73205E-01
8.89657E+04	1.01418E+01	4.47210E-02	1.73205E-01
9.10716E+04	1.01418E+01	4.47210E-02	1.73205E-01
9.32269E+04	1.01418E+01	4.47210E-02	1.73205E-01
9.54325E+04	1.01418E+01	4.47210E-02	1.73205E-01
9.76898E+04	1.01418E+01	4.47210E-02	1.73205E-01
1.00000E+05	1.01418E+01	4.47210E-02	1.73205E-01

75, 1387

· · · · ·

The following is the output file ebsnef.dat from ebsrel. The value for I-129 is highlighted. The value presented below are for a pre-exponential coefficient in model 2 of 1.0.

76/357

I129

..

129	
2.3102E+01	0.0000E+00
4.6744E+01	3.9650E-04
7.0940E+01	3.1061E-06
9.5702E+01	2.9750E-08
1.2104E+02	7.0513E-09
1.4698E+02	6.1460E-09
1.7352E+02	5.5529E-09
2.0069E+02	5.0757E-09
2.2849E+02	4.6888E-09
2.5694E+02	4.3691E-09
2.8605E+02	4.0997E-09
3.1585E+02	3.8682E-09
3.4635E+02	3.6662E-09
3.7756E+02	3.4875E-09
4.0950E+02	3.3275E-09
4.4219E+02	3.1828E-09
4.7564E+02	3.0509E-09
5.0988E+02	2.9298E-09
5.4492E+02	2.8178E-09
5.8078E+02	2.7137E-09
6.1747E+02	2.6165E-09
6.5503E+02	2.5254E-09
6.9347E+02	2.4395E-09
7.3281E+02	2.3583E-09
7.7306E+02	2.2813E-09
8.1426E+02	2.2079E-09
8.5643E+02	2.1380E-09
8.9958E+02	2.0710E-09
9.4374E+02	2.0067E-09
9.8894E+02	1.9449E-09
1.0352E+03	1.8853E-09
1.0825E+03	1.8277E-09
1.1310E+03	1.7720E-09
1.1806E+03	1.7181E-09
1.2313E+03	1.6700E-09
1.2832E+03	1.6192E-09
1.3364E+03	1.5700E-09
1.3908E+03	1.5221E-09
1.4464E+03	1.4754E-09
1.5034E+03	1.4300E-09
1.5617E+03	1.3858E-09
1.6213E+03	1.3427E-09
1.6824E+03	1.3008E-09
1.7449E+03	1.2599E-09

1.8088E+03	1.2201E-09
1.8743E+03	1.1813E-09
1.9413E+03	1.1435E-09
2.0098E+03	1.1066E-09
2.0800E+03	1.0706E-09
2.1518E+03	1.0391E-09
2.2252E+03	1.0045E-09
2.3004E+03	9.7091E-10
2.3774E+03	9.3913E-10
2.4562E+03	9.0837E-10
2.5368E+03	8.7855E-10
2.6193E+03	8.4965E-10
2.7037E+03	8.2171E-10
2.7901E+03	7.9470E-10
2.8785E+03	7.6856E-10
2.9690E+03	7.4375E-10
3.0616E+03	7.1924E-10
	6.9602E-10
3.1564E+03	6.7911E-10
3.2534E+03	
3.3526E+03	6.5035E-10 6.3406E-10
3.4542E+03	
3.5582E+03	6.1358E-10
3.6646E+03	5.9339E-10
3.7735E+03	5.7064E-10
3.8849E+03	5.5077E-10 5.3408E-10
3.9990E+03	
4.1157E+03	5.1675E-10
4.2352E+03	4.9747E-10
4.3574E+03	4.8151E-10
4.4825E+03	4.6453E-10
4.6106E+03	4.4950E-10
4.7416E+03	4.3548E-10
4.8757E+03	4.2185E-10
5.0130E+03	4.0873E-10 3.9608E-10
5.1535E+03	3.8382E-10
5.2972E+03	3.7258E-10
5.4443E+03	
5.5949E+03	3.6134E-10
5.7490E+03	3.5061E-10
5.9067E+03	3.4023E-10
6.0680E+03	3.3021E-10
6.2332E+03	3.2043E-10
6.4022E+03	3.1125E-10
6.5752E+03	3.0468E-10
6.7523E+03	2.9626E-10
6.9334E+03	2.8760E-10
7.1189E+03	2.7771E-10
7.3086E+03	2.6989E-10
7.5028E+03	2.6275E-10

77/357

алан алан Алан алан Алан алан

7.7016E+03	2.5780E-10
7.9050E+03	2.4814E-10
8.1132E+03	2.4157E-10
8.3262E+03	2.3644E-10
8.5442E+03	2.3035E-10
8.7674E+03	2.2344E-10
8.9957E+03	2.1786E-10
9.2294E+03	2.1261E-10
9.4686E+03	2.0743E-10
9.7134E+03	2.0407E-10
9.9639E+03	1.9924E-10
1.0220E+04	1.9290E-10
1.0483E+04	1.8921E-10
	1.8488E-10
1.0751E+04	
1.1026E+04	1.7982E-10
1.1307E+04	1.7745E-10
1.1595E+04	1.7170E-10
1.1890E+04	1.6983E-10
1.2191E+04	1.6571E-10
1.2500E+04	1.6235E-10
1.2815E+04	1.5759E-10
1.3138E+04	1.5432E-10
1.3469E+04	1.5136E-10
1.3808E+04	1.4855E-10
1.4154E+04	1.4564E-10
1.4508E+04	1.4381E-10
1.4871E+04	1.3972E-10
1.5242E+04	1.3735E-10
1.5622E+04	1.3614E-10
1.6011E+04	1.3224E-10
1.6409E+04	1.2984E-10
1.6816E+04	1.2913E-10
1.7233E+04	1.2563E-10
1.7660E+04	1.2429E-10
1.8096E+04	1.2247E-10
1.8543E+04	1.2023E-10
1.9000E+04	1.1831E-10
1.9468E+04	1.1576E-10
1.9947E+04	1.1363E-10
2.0437E+04	1.1281E-10
2.0939E+04	1.1032E-10
2.1452E+04	1.0942E-10
2.1977E+04	1.0724E-10
2.2515E+04	1.0524E-10
2.3065E+04	1.0382E-10
2.3628E+04	1.0228E-10
2.4204E+04	1.0117E-10
2.4794E+04	1.0037E-10
2.5398E+04	9.8380E-11

78 | 1397

2.6015E+04	9.7105E-11
2.6648E+04	9.5835E-11
2.7295E+04	9.4623E-11
2.7957E+04	9.3457E-11
2.8634E+04	9.3435E-11
2.9328E+04	9.1979E-11
3.0038E+04	9.0793E-11
3.0764E+04	8.8942E-11
3.1507E+04	8.8801E-11
3.2268E+04	8.7299E-11
3.3046E+04	8.6168E-11
3.3843E+04	8.4995E-11
	8.4298E-11
3.4659E+04	
3.5493E+04	8.4165E-11
3.6347E+04	8.3276E-11
3.7221E+04	8.2378E-11
3.8116E+04	8.0840E-11
3.9031E+04	7.9975E-11
3.9968E+04	7.9307E-11
4.0927E+04	7.8666E-11
4.1908E+04	7.7722E-11
4.2912E+04	7.6938E-11
4.3940E+04	7.6417E-11
4.4992E+04	7.5614E-11
4.6068E+04	7.4896E-11
4.7170E+04	7.4561E-11
4.8297E+04	7.3714E-11
4.9451E+04	7.3756E-11
5.0632E+04	7.2581E-11
5.1840E+04	7.2107E-11
5.3077E+04	7.2102E-11
5.4343E+04	7.0744E-11
5.5638E+04	7.0260E-11
5.6964E+04	6.9920E-11
5.8321E+04	6.9363E-11
5.9709E+04	6.8922E-11
6.1130E+04	6.8238E-11
6.2584E+04	6.7950E-11
6.4073E+04	6.7941E-11
6.5596E+04	6.7546E-11
6.7154E+04	6.7034E-11
6.8750E+04	6.6128E-11
7.0382E+04	6.6177E-11
7.2053E+04	6.5850E-11
7.3763E+04	6.4799E-11
7.5513E+04	6.4464E-11
7.7304E+04	6.4025E-11
7.9137E+04	6.3677E-11
8.1013E+04	6.3345E-11
0.101010101	

79/357

· · · ·

80	/	
/	39	?)

8.2933E+04	6.2919E-11
8.4897E+04	6.2576E-11
8.6908E+04	6.2676E-11
8.8966E+04	6.1736E-11
9.1072E+04	6.1581E-11
9.3227E+04	6.1227E-11
9.5433E+04	6.0793E-11
9.7690E+04	6.1096E-11
1.0000E+05	6.0079E-11

When the value was changes to 1000, the activity released from the WP (i.e., ebsnef.dat file) changed as shown below for I-129.

I129

2.3102E+01 0.0000E+00 4.6744E+01 9.2828E-04 7.0940E+01 7.3221E-06 9.5702E+01 7.1810E-06 1.2104E+02 6.8633E-06 1.4698E+02 6.1440E-06 1.7352E+02 5.5530E-06 2.0069E+02 5.0758E-06 2.2849E+02 4.6889E-06 2.5694E+02 4.3692E-06 2.8605E+02 4.0997E-06 3.1585E+02 3.8683E-06 3.4635E+02 3.6663E-06 3.7756E+02 3.4876E-06 4.0950E+02 3.3276E-06 4.4219E+02 3.1829E-06 4.7564E+02 3.0510E-06 5.0988E+02 2.9299E-06 5.4492E+02 2.8179E-06 5.8078E+02 2.7138E-06 6.1747E+02 2.6166E-06 6.5503E+02 2.5254E-06 6.9347E+02 2.4396E-06 7.3281E+02 2.3584E-06 7.7306E+02 2.2813E-06 8.1426E+02 2.2080E-06 8.5643E+02 2.1380E-06 8.9958E+02 2.0710E-06 9.4374E+02 2.0068E-06 9.8894E+02 1.9449E-06 1.0352E+03 1.8853E-06 1.0825E+03 1.8278E-06

1 12105.02	1.7721E-06
1.1310E+03	
1.1806E+03	1.7182E-06
1.2313E+03	1.6711E-06
1.2832E+03	1.6201E-06
1.3364E+03	1.5708E-06
1.3908E+03	1.5228E-06
1.4464E+03	1.4761E-06
1.5034E+03	1.4307E-06
1.5617E+03	1.3864E-06
1.6213E+03	1.3433E-06
1.6824E+03	1.3012E-06
1.7449E+03	1.2603E-06
1.8088E+03	1.2205E-06
1.8743E+03	1.1816E-06
1.9413E+03	1.1438E-06
2.0098E+03	1.1069E-06
2.0800E+03	1.0710E-06
2.1518E+03	1.0359E-06
2.2252E+03	1.0066E-06
2.3004E+03	9.7281E-07
2.3774E+03	9.3754E-07
2.4562E+03	9.0955E-07
2.5368E+03	8.7962E-07
2.6193E+03	8.5055E-07
2.7037E+03	8.2240E-07
2.7901E+03	7.9221E-07
2.8785E+03	7.6346E-07
2.9690E+03	7.3793E-07
3.0616E+03	7.1523E-07
3.1564E+03	6.9709E-07
3.2534E+03	6.7083E-07
3.3526E+03	6.5169E-07
3.4542E+03	6.2445E-07
3.5582E+03	6.0292E-07
3.6646E+03	5.8309E-07
3.7735E+03	5.6427E-07
3.8849E+03	5.4580E-07
3.9990E+03	5.2796E-07
4.1157E+03	5.1080E-07
4.2352E+03	4.9378E-07
4.3574E+03	4.7787E-07
4.4825E+03	4.6279E-07
4.6106E+03	4.4781E-07
4.7416E+03	4.3385E-07
4.8757E+03	4.2020E-07

\$1/397

5.0130E+03 4.0678E-07 5.1535E+03 3.9424E-07 5.2972E+03 3.8200E-07 5.4443E+03 3.7040E-07 5.5949E+03 3.5908E-07 5.7490E+03 3.4827E-07 5.9067E+03 3.3788E-07 6.0680E+03 3.2790E-07 6.2332E+03 3.1829E-07 6.4022E+03 3.0904E-07 6.5752E+03 3.0016E-07 6.7523E+03 2.9162E-07 6.9334E+03 2.8340E-07 7.1189E+03 2.7550E-07 7.3086E+03 2.6791E-07 7.5028E+03 2.6060E-07 7.7016E+03 2.5357E-07 7.9050E+03 2.4681E-07 8.1132E+03 2.4030E-07 8.3262E+03 2.3404E-07 8.5442E+03 2.2802E-07 8.7674E+03 2.2222E-07 8.9957E+03 2.1664E-07 9.2294E+03 2.1127E-07 9.4686E+03 2.0609E-07 9.7134E+03 2.0111E-07 9.9639E+03 1.9631E-07 1.0220E+04 1.9169E-07 1.0483E+04 1.8723E-07 1.0751E+04 1.8294E-07 1.1026E+04 1.7880E-07 1.1307E+04 1.7481E-07 1.1595E+04 1.7097E-07 1.1890E+04 1.6726E-07 1.2191E+04 1.6368E-07 1.2500E+04 1.6023E-07 1.2815E+04 1.5690E-07 1.3138E+04 1.5369E-07 1.3469E+04 1.5058E-07 1.3808E+04 1.4759E-07 1.4154E+04 1.4470E-07 1.4508E+04 1.4191E-07 1.4871E+04 1.3921E-07 1.5242E+04 1.3660E-07 1.5622E+04 1.3408E-07

82/397

1.6011E+04	1.3165E-07
1.6409E+04	1.2930E-07
1.6816E+04	1.2702E-07
1.7233E+04	1.2482E-07
1.7660E+04	1.2269E-07
1.8096E+04	1.2063E-07
1.8543E+04	1.1864E-07
1.9000E+04	1.1671E-07
1.9468E+04	1.1485E-07
1.9947E+04	1.1304E-07
2.0437E+04	1.1129E-07
2.0939E+04	1.0959E-07
2.1452E+04	1.0795E-07
2.1977E+04	1.0636E-07
2.2515E+04	1.0482E-07
2.3065E+04	1.0332E-07
2.3628E+04	1.0188E-07
2.4204E+04	1.0047E-07
2.4794E+04	9.9109E-08
2.5398E+04	9.7788E-08
2.6015E+04	9.6506E-08
2.6648E+04	9.5263E-08
2.7295E+04	9.4055E-08
2.7957E+04	9.2884E-08
2.8634E+04	9.1746E-08
2.9328E+04	9.0642E-08
3.0038E+04	8.9569E-08
3.0764E+04	8.8527E-08
3.1507E+04	8.7515E-08
3.2268E+04	8.6531E-08
3.3046E+04	8.5575E-08
3.3843E+04	8.4645E-08
3.4659E+04	8.3742E-08
3.5493E+04	8.2863E-08
3.6347E+04	8.2009E-08
3.7221E+04	8.1178E-08
3.8116E+04	8.0369E-08
3.9031E+04	7.9582E-08
3.9968E+04	7.8815E-08
4.0927E+04	7.8070E-08
4.1908E+04	7.7344E-08
4.2912E+04	7.6637E-08
4.3940E+04	7.5948E-08
4.4992E+04	7.5277E-08
4.6068E+04	7.4623E-08

83 | 1357

1

,

4.7170E+04 7.3986E-08 4.8297E+04 7.3365E-08 4.9451E+04 7.2760E-08 5.0632E+04 7.2169E-08 5.1840E+04 7.1594E-08 5.3077E+04 7.1032E-08 5.4343E+04 7.0484E-08 5.5638E+04 6.9949E-08 5.6964E+04 6.9428E-08 5.8321E+04 6.8919E-08 5.9709E+04 6.8421E-08 6.1130E+04 6.7936E-08 6.2584E+04 6.7462E-08 6.4073E+04 6.6999E-08 6.5596E+04 6.6546E-08 6.7154E+04 6.6104E-08 6.8750E+04 6.5673E-08 7.0382E+04 6.5250E-08 7.2053E+04 6.4838E-08 7.3763E+04 6.4435E-08 7.5513E+04 6.4040E-08 7.7304E+04 6.3654E-08 7.9137E+04 6.3277E-08 8.1013E+04 6.2908E-08 8.2933E+04 6.2547E-08 8.4897E+04 6.2194E-08 8.6908E+04 6.1849E-08 8.8966E+04 6.1511E-08 9.1072E+04 6.1180E-08 9.3227E+04 6.0856E-08 9.5433E+04 6.0539E-08 9.7690E+04 6.0228E-08 1.0000E+05 5.9925E-08

Note that the values are different for these two cases.

I had also tried to print from inside the releaset.f code. It indicated that the value got passed on correctly from tpa.inp file to ebsrel.inp and finally to model 2 inside the code.

Note that the parameter aaa on releaset.f was assigned the value of pre-exponential coefficient read from the tpa.inp file. This parameter was originally specified as approximately 3.54. But a factor of 1E4 was multiplied in the equation to assign proper unit. This resulted in an improper attribution of unit to this parameter. Therefore, the value of 1E4 was brought to the TPA code to specify the parameter. Therefore, now the parameter is specified as 3.54E4 (for example) instead of 3.54.

MAR-24-2000 14:46	ISS	P.0	1/05 \$5/397
	UNITED STATES R REGULATORY COM WASHINGTON, D.C. 20555-0001 FAXED FROM THE SION OF WASTE MANAGEMI (DWM/NMSS)		
FAX NUMBER: (301) 415-5399	VERIFICA	TION: (301) 415-7208	
LOCAL:		LONG DISTANCE:	
	* * * * * * * * * *	*	
1. <u>Kon Janetske</u> LOCATION:	FAX #:	VERIFY:	
2		VERIFY:	
3.	FAX #:	VERIFY:	
	PLUS COVER SHEET	DECEIV MAR 2 4 2000	
FRON: Kula	I Codell		
PHONE:		MAIL STOP:	_

.

١

# SOFTWARE CHANGE REPORT (SCR)

N 294	Software Title and Version:	/Project No:
SCR No. (Software Developer	TPA 3.3	20-1402-762
Assigns): PA-SCR-		
A Wested Software Module(s), I	Description of Problem(s): ebsfail.f	
*- !	aluda Jan naw Innut Varianies IO UIC Iau	1.f module associated
y the dissolution model (		
Change Requested by:		coefficient.
R. Janetzke	R. Janetzke Ron Janifie	2011
Date: 1-4-00	Date: 1-4-00	
Description of Change(e) or Pi	oblem Resolution (If changes not impl	emented, please
		4
justify):	le wore implemented to incorporate the ten new	v input variables to the
Changes to the costanting mo-	ables are defined in the tpa.inp file. The name:	s selected for these
variables are		
tpa.ing nam	e tpanames.dbs	INALITY C
CoefForLooCorrOff ExponentForLocCo		
ExponentPorLocCo ChlarideMultFactor	IntaciDripShield ChloriDS	
DripShieldFailureTi	me[yr] DSrauli	
DensityOuterOverp	ick[kg/m^3] OO-Densy	
DensityInnerOvcrps	ck[kg/m^3] [O-Densy	
EquivalentWeightO	The conception of the second sec	k
Equivalent Weightin DeltaPotential Due T		
The variable I ocalized Court an	eOffinnerOverpack[mijir] has hean deleted terri	me in information 19
redundant with CoefForLocCorrOfIn	nerOverpack.	
	ired in the template file ebsfail.dcf, and the file	defining the short names
Related changes were also require the tpanames.dbs. The tpa.inp require the	inclusion of the above variables.	
tpanames.dos. The tpa.inp require un		
Implemented by:	Date:	
Osvaldo Pensado	1-19-00	
Description of Acceptance Te	5(3;	
See attached		
Lee unainen		
Tested by: Osvaldo Pensado	Date:1-21-00	
I IN JEAN BROSSIA	3 22 /00	
Richwed Colld		
Carlon Colld	3/24/00	
CAMPY LOUR TOL 2 (2 MAN)	Λ.	
Pres drament al SETS	BSREL, and released.	in infraduced +
	REAL Quil value	1
TPainty file, E	sate, any recourse	す・

#### **TPA Test Plan**

Test Name: Effects of radiolysis on waste package failure

Anticipated Completion Date: March 24, 2000

Amount of time available to perform this test: as needed in week of March 20-24, 2000

Percent of testing time to be spent in process level and system level testing:

100% system level

#### Output files to be checked:

corrode.out wpsfail.res

Input files to be checked for proper data transfer to the program:

tpa.inp

# **Disposition of documentation**

Scientific notebook 3/2000 pages 9 and 10 from Richard Codell, and directory /home/nmss2/rbc/tpa40betaF/radio

#### Functional Test Description:

1. Set up the tpa.inp file for the mean-value data set, but change the values of the parameters:

CritChlorideConcForSecondLayer =  $10^{-5}$  mol/L. DeltaPotentialDueToRadiolysis[V] = 0.1 to 5.0 volts

Examine file wpsfail.res to determine if failure time of waste packages is sensitive to the imposed radiolysis voltage, characterized by the parameters

2. Set up a mean value run to determine when waste packages fail by corrosion by inspecting the file corrode.out. Use the default value of DeltaPotentialDueToRadiclysis[V]  $E_0$ , of zero volts. Then repeat run, setting 5 volts, and CritChlorideConcForSecondLayer to low value of  $10^{-6}$  moles/liter. Inspect the new failure time and the output in file corrode.out to see if the corrosion potential listed has changed in the correct direction.

#### Reasonableness Test Description:

See above.

88/257

#### **Final Checklist:**

# - Did the modification substantially change the result?

No. Under anticipated conditions, radiolysis is not expected to make any difference in corrosion of the waste packages. The functional testing forced a set of unreasonable conditions in terms of artificially low critical chloride concentration for the inner barrier, and high radiolysis potential to demonstrate that the mechanism was working.

# - Were TPA 3.3 and TPA 4.0beta compared using corresponding mean values in tpa.inp?

Not applicable. There was no similar radiolysis effect included in TPA 3.3.

# - Which nuclides were monitored to determine reaonable ness of results in terms of dose?


No radionuclides were checked. I determined that the only check necessary was the response of the waste package failure time to the changes in the parameters.

#### **Results of test**

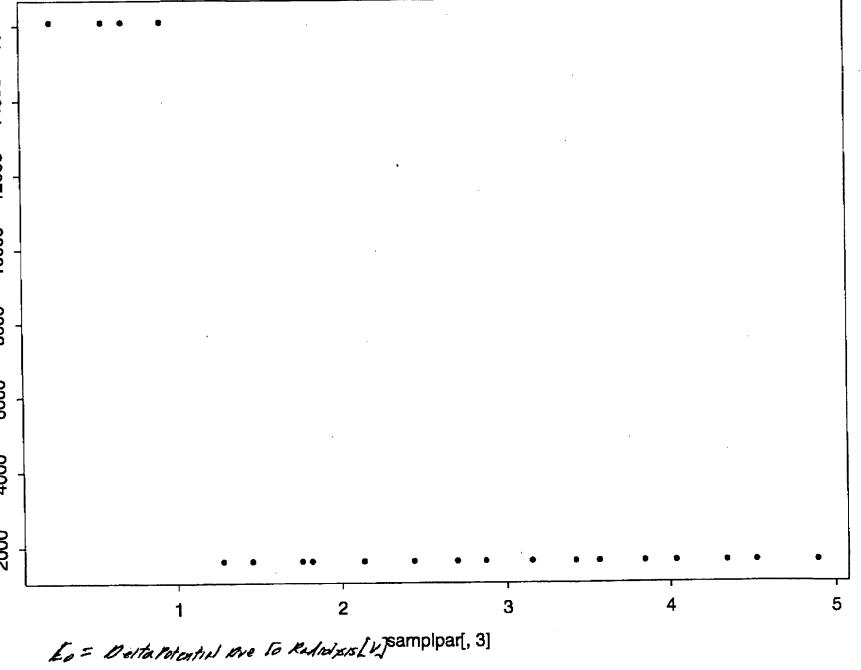
- 1. Under expected conditions, the potential added by radiolysis, as determined by the parameter DeltaPotentialDueToRadiolysis[V] is not expected to exceed 1 volt. The decay constant is expected to be not critical. I artificially boosted DeltaPotentialDueToRadiolysis[V] up to 10 volts, and finally 1000 volts, both of which were unreasonably large, but saw no effect on the corrosion failure time. After consulting with Osvaldo Pensado, I reduced the parameter CritChlorideConcForSecondLayer, to an unreasonably low10<sup>-5</sup>. This allowed a demonstration of the effect of radiolysis. Figure 1 shows a plot of corrosion time in subarea 1 to E<sub>0</sub>. There is a step decrease in lifetime at about E<sub>0</sub> = 1.0 volts. The decay parameter is not sensitive. The input file tpa.inp and all of the .res files are stored in the directory /home/nmss2/rbc/tpa40betaF/radio.
- 2. Using the mean-value case, but setting the radiolysis potential to either 5 volts and the critical chloride concentration for the second layer to 10<sup>-5</sup> molar, the code clearly led to early corrosion failure. The changes had the effect of drastically changing the value of Ecorr in file corrode.out by about 4.5 volts. These results are stored in files corrode.out.base and corrode.out.5volts in directory /home/nmss2/rbc/tpa40betaF/radio.

On the basis of these tests, I conclude that the radiolysis sections of the tpa.40 Beta F version are working correctly.

Ruhand Codell 3/24/00



# correlation between E0 potential and failure time RBC 3/24/00



MAR-28-2000 09:55			P.01/03 901	
NUCLEAR RE WAS	UNITED STATES EGULATORY CON HINGTON, D.C. 20555-0001 FAXED FROM THE OF WASTE MANAGEM		1397	7
D1443104	(DWM/NMSS)			
FAX NUMBER: (301) 415-5399	VERIFIC	ATION: (301) 415	- 7208	
LOCAL:		ONG DISTAN	CE:	
<b>*</b> •				
1. Lon anetyke	FAX #:			
LOCATION:		VERIF		
2	FAX #:			
LOCATION:		VERISE		
	FAX #:			
3		VERIF =		
Partial regults for a	ang #4, "	Bulato But	Midd "	
I descover an own	in the fus	ectional test	and meet	
to resure it the mor part in / pub/incoming,	ning . 2. Il	France file	- for this	
NUMBER OF PAGES PLU		e mento s	- prives.	
	,	ł		
FROM:	~ unil			
PHONE:		MAIL STOP: _		
			BEIVE R 2 8 2000	
ŧ				

٠.

٦

•

P.02/03

Amy H4, Include Drip Shield

#### **TPA Test Plan**

Test Name: Effects of drip shield failure time on waste package failure time and peak dose

Anticipated Completion Date: March 27, 2000

Amount of time available to perform this test: as needed March 20-27, 2000

Percent of testing time to be spent in process level and system level testing:

100% system level

Output files to be checked:

gwpkdos.res wpsfail.res

Input files to be checked for proper data transfer to the program:

tpa.inp

#### Disposition of documentation

Scientific notebook and directory /home/nmss2/rbc/tpa40betaF/testdrip for the reasonableness test and and /home/nmss2/rbc/tpa40betaF/dripmc for the functional test.

#### Functional Test Description:

Set up the tpa.inp file for the full Monte-Carlo data set, but change the values of the parameters:

Examine file gwpkdos.res and gwpkds\_c.res to determine if the drip shield is having an effect on the peak doses.

#### Reasonableness Test Description:

Make a single run with the mean value data set with subarea 1 only for 100,000 years, setting the drip shield failure time to either 1000 or 9000 years. There are no waste package corrosion failures prior to 10,000 years, so only the initial juvenile failures will contribute dose. If the drip shield is working, there will be no doses for 10,000 years, and reduced doses at the 100,000 years time period of interest.

Final Checklist:

#### - Did the modification substantially change the result?

Yes. There was no drip shield in tpa 3.3. Drip shield appears to reduced doses in the tests.

#### - Were TPA 3.3 and TPA 4.0beta compared using corresponding mean values in tpa.inp?

NRC NMSS

Not applicable. There was no drip shield model in TPA 3.3.

- Which nuclides were monitored to determine reasonableness of results in terms of dose?

No individual radionuclides were checked, but the overall dose response was checked.

#### **Results of test**

#### **Functional Test**

Not yet completed. Anticipated 3/29/00.

#### Reasonableness test

Peak doses for the 10,000 and 100,000 year time periods of interest (tpi), with 1000 and 9000 year drip shield lifetime are presented in the table below. As expected, the drip shield lifetime of 9000 years eliminated dose for the 10,000 year tpi and slightly reduces the dose for the 100,000 year tpi.

	Peak Dose, rem 10,000 yr time period of interest	Peak Dose, rem 100,000 yr time period of interest
1000-yr Drip Shield Lifetime	1,08E-6	1.0932E-3
9000-yr Drip Shield Lifetime	0	1.0931E-3

Files for the reasonableness test are stored in the directory

datax/home/nmss2/rbc/tpa40betaF/testdrip. The input files are tpa.inp.meanbase and tpa.inp.meanDS for the 1000 and 9000 year drip shield lifetime, respectively. The output files examined are gwpkdos.res and gwpkds\_c.res for the 100,000 and 10,000 year time periods of interest respectively. Appended to these files are the suffix meanbase and meanDS for the 1000 year and 9000 year lifetimes, respectively.

Reduced Codel 3/28/00

# SOFTWARE CHANGE REPORT (SCR)

93 (35)

K ay								
SCR No. (Software Developer	Software Title and Version:		/Project No:					
Assigns): PA-SCR-4	TPA 3.3		20-1402-762					
Affected Software Module(s), Description of Problem(s): ebsfail.f Changes are necessary to include ten new input variables to the failt.f module associated to drip shield, radiolysis, and Enhanced Design Alternative (EDA) II.								
Change Requested by: R. Janetzke Date:1-4-00	Change Requested by:Change Authorized by (Software Developer):R. JanetzkeR. JanetzkeR. JanetzkeRon Janetzke							
<i>justify</i> ): Changes to the ebsfail.inp modul	<b>Description of Change(s) or Problem Resolution</b> ( <i>If changes not implemented, please justify</i> ): Changes to the ebsfail.inp module were implemented to incorporate the ten new input variables to the failt.f module, provided that these variables are defined in the tpa.inp file. The names selected for these							
variables aretpanames.dbs nametpa.inp nametpanames.dbs nameCoefForLocCorrOfInnerOverpackIO-CofLCExponentForLocCorrOfInnerOverpackIO-ExpLCChlorideMultFactorIntactDripShieldChloriDSDripShieldFailureTime[yr]DSFailTiDensityOuterOverpack[kg/m^3]IO-DensyDensityInnerOverpack[kg/m^3]IO-DensyEquivalentWeightOuterOverpack[kg/mol]OO-EqWeiEquivalentWeightInnerOverpack[kg/mol]IO-EqWeiDeltaPotentialDueToRadiolysis[V]DelPRadiDecayingConstantRadiolysis[1/yr]DecCRadiThe variable LocalizedCorrRateOfInnerOverpack[m/yr] has been deleted because its information isredundant with CoefForLocCorrOfInnerOverpack.U								
Related changes were also requir tpanames.dbs. The tpa.inp require the in	ed in the template file ebsfail.def, and a neuron of the above variables.	the file de	fining the short names					
Implemented by: Osvaldo Pensado	<b>Date:</b> 1-19-00							
Description of Acceptance Tests:								
Tested by: Osvaldo Pensado SEAN BROSSIA	Date:1-21-00 3 22 / いひ							

CNWRA Form TOP-5 (01/99)

\* 1 - , - \* , - \*

# SOFTWARE CHANGE REPORT (SCR)

	~~~~~~~~~~~~~~~~~~~~~~~~~~~~~~~~~~~~~~~		
SCR No. (Soft	ware Developer	Software Title and Version:	/Project No:
Assigns):	PA-SCR-4294	TPA 3.3	20-1402-762

## Affected Software Module(s), Description of Problem(s): failt.f

Changes are necessary to incorporate the presence of the drip shield, and to allow the user to incorporate the new materials considered in the Enhanced Design Alternative (EDA) II. The computation of the corrosion potential must be modified to account for the presence of radiolysis.

Change Requested by:	Change Authorized by (Software Developer):
R. Janetzke	R. Janetzke Ron Jane The
Date:1-4-00	Date: 1-4-00

**Description of Change(s) or Problem Resolution** (*If changes not implemented, please justify*):

With respect to the drip shield (DS), a failure time is defined in the input file that affects the selection of the chloride concentration factor. Two different chloride multiplication factors are used depending on whether the DS is intact or has failed. Two new input parameters are associated with this change.

With respect to the EDA II, old "hard-wired" parameters used to convert current densities into corrosion rates (alloy densities and equivalent molecular weights) are now defined by the user. A single equation for localized corrosion is used in the description of the degradation of the inner and outer layer (before, the penetration rate of the inner layer was defined as constant). Each layer may have associated its own localized-corrosion parameters. The new approach is more general and allows for the reproduction of prior results. In total, six new input parameters are associated with the EDA II change. A variable in failt has been deleted (crate2) since it provides redundant information with one of the new variables.

With respect to the radiolysis, the computed corrosion potential is increased by a term described by a decreasing-in-time exponential function. Two user-defined parameters describe this exponential function.

Thus, a total of ten new input parameters have been introduced.

Implemented by:	Date:
Osvaldo Pensado	1-19-00

## **Description of Acceptance Tests:**

The testing phase is thoroughly documented in the Scientific Notebook # 170, in the failt part maintained by Osvaldo Pensado. Similar testing documentation (without plots) can be found in Vulcan, at the directory /home/opensado/tpa4/testfailt/ in the readme files. Here we summarize the main results.

95/397

**DS tests**: testing of whether the appropriate chloride multiplication factor is selected as function of the DS failure time. The file corrode.out contains a flag (named chloride flag), that equals one when the chloride concentration is above a critical concentration during wet conditions, and zero otherwise. The chloride flag can be forced to be zero or one at a given time by changing the chloride multiplication factors and the failure time of the drip shield. The value of this chloride flag versus time has been compared with our expectations, and complete agreement was found. See the Scientific Notebook # 170 for visual display of the comparisons.

**Radiolysis tests**: verifying that the corrosion potential is increased by the exponential function, and that the corrosion potential controls the degradation mode under aqueous conditions. A reference run was selected that did not include the presence of radiolysis. A second run with consideration of radiolysis and the corrosion potential was compared to the corrosion potential of the reference run. The difference in these corrosion potentials versus time was compared to an exponential function generated with the mathematical software Matlab. One hundred percent agreement was found. It was also verified that the corrosion potential controls the corrosion potential.

**EDA II tests**: verifying that the conversion factor between current density and corrosion rate is well implemented within the failt module, and verify that the equation for localized corrosion is also well implemented. A reference run was selected for comparison purposes. In alternative runs, the densities and equivalent molecular weights were modified in such a manner that the same corrosion rate of the reference run would be produced. A consistent implementation would imply equivalent results (i.e., same corrode.out output files) for these runs, and we found this to be the case.

With respect to the formula for localized corrosion, since it is a simple mathematical formula, the expected result was plotted using Matlab, and the expected result was compared to the computed result by the failt module. Consistent results were produced after further minor adjustments to the failt module.

Tested by: Osvaldo Pensado Date:1-21-00

CNWRA Form TOP-5 (01/99)

# The Test Plan and Results for SCR 294

96/397

**Test name:** Evaluation of New WP Corrosion Parameters and Overall Performance of TPA 4.0 on WP Corrosion

Anticipated start date: March 13, 2000

ì

Anticipated completion date: March 21, 2000

Amount of your time available to perform this test: 20 hrs

**Percent of testing time to be spent in process level testing and system level testing (e.g. 50/50):** 25/75

Output files to be checked: corrode.out/wpsfail.res

Input files to be checked for proper data transfer to the program: ebsfail.inp/tpa.inp

# Disposition of documentation (storage medium, physical location, and access method):

Documentation contained in Scientific Notebook #298 in addition to zip disk electronic file storage in notebook.

# **Functional Test Descriptions**:

#### Parameters Examined:

tpa.inp name	tpanames.dbs name	name in this analysis
CoefForLocCorrOfInnerOverpack	IO-CofLC	A <sub>C22</sub>
ExponentForLocCorrOfInnerOverpack	IO-ExpLC	n <sub>C22</sub>
DensityOuterOverpack	OO-Densy	316 density
DensityInnerOverpack	IO-Densy	C22 density
EquivalentWeightOuterOverpack	OO-EqWei	EW <sub>316</sub>
EquivalentWeightInnerOverpack	IO-EqWei	EW <sub>C22</sub>
AA_2_1	AA_2_1	C22 passive current density
CoefForLocCorrOfOuterOverpack	OO-CofLC	A <sub>316</sub>
ExponentForLocCorrOfOuterOverpack	OO-ExpLC	n <sub>316</sub>

- Hand Calculations: Hand calculations using an Excel spreadsheet were performed to analyze the output from process level modeling of failt.e. The parameters examined were the EW and density for both 316 stainless steel (SS) and alloy C22. The predicted time to failure and remaining thickness at 100,000 yr (if no failure had occurred) were calculated. Several assumptions were made in these calculations: (1) the initial humid-air corrosion/dry period was neglected for simplicity, (2) the

corrosion rate current density (i) in Equation 1 (EW is Equivalent Weight, F is Faraday's constant,  $\frac{7}{397}$  and  $\rho$  is density), was determined based on the calculating the corrosion rate from the basecase time

$$CR = \frac{iEW}{F\rho}$$
(1)

to failure and using the basecase parameters and was assumed to be constant for all simulations. This second assumption also allowed for a check of the Excel spreadsheet to ensure that it was performing properly.

- **Process-level tests:** The parameters examined were the EW and density for both 316SS and alloy C22. Each parameter was examined at 5 different levels: basecase, and 1/10, 1/2, 2x, and 10x of the basecase value. The predicted time to failure and remaining thickness at 100,000 yr (if no failure had occurred) were determined. For these simulations, only the corresponding material was analyzed. That is, for analysis of 316SS the thickness of the alloy C22 barrier was set to zero. Similarly the thickness of the 316SS was set to zero for the alloy C22 analyses.

- System-level tests: The analyses performed were aimed at examining the new corrosion parameters inserted into TPA 4.0 (EW and density for 316SS and alloy C22), parameters associated with localized corrosion (A and n from Equation 2, where D is the pit depth, A is a multiplication factor and t is time) which were already present but applied to carbon steel, and to gage the performance of TPA 4.0 as compared to TPA 3.2 from a WP corrosion perspective. For the analysis of A and n for alloy C22, the localized corrosion parameters associated with calculation of  $E_{p}$  as

$$D = At^{n}$$
(2)

well as the critical chloride concentration were assigned the values observed for alloy 625 to ensure that localized corrosion of alloy C22 would take place. In addition, given the long WP lifetimes expected with alloy C22, the simulations were run out to 100,000 y and each simulation consisted of 100 vectors.

**Reasonableness Test Description:** The results from the simulations were compared to hand calculations as well as to the direction of expected change (increasing or decreasing time to WP corrosion failures) to determine reasonableness.

# Final Checklist (completed during testing):

ĉ

# - Did the modification substantially change the results?

No. There did not appear to be a significant change in the results from the modifications.

# - Were TPA 3.3 and TPA 4.0beta compared using corresponding mean values in tpa.inp?

No, but TPA 3.2 and TPA 4.0beta were compared using identical parameters. No significant differences observed.

- Which nuclides were monitored to determine reasonableness of results in term of dose? No radionuclides were monitored, only WP corrosion was examined in this test.

#### **Results of Test Plan:**



#### System-level tests:

Overall the modifications to the TPA 4.0 code as compared to TPA 3.2 were implemented correctly without significant effects on the functionality of the code. All the system level results are shown in the accompanying figures in the form of the probability of a WP corrosion failure as a function of time. As can be seen, there was no significant difference between the results obtained for the TPA 4.0 and TPA 3.2 basecase. When the EW for 316SS was increased, a decrease in time to corrosion failure would have been expected. No change was observed and was attributed to the likelihood that corrosion failure of 316 was dominated by localized corrosion rather than passive dissolution (where EW would influence the results). Similar results were found for changes in the density of 316SS. Changes in the localized corrosion propagation parameters for 316SS did result in noticeable changes in predicted performance and the changes were in accordance with what was expected (i.e., increasing A resulted in a decrease in time to WP corrosion failure and increasing n resulted in delaying WP corrosion failure).

Examination of the corrosion parameters for alloy C22 yielded similar results. For further comparison of TPA 4.0 to TPA 3.2, the passive dissolution rate was modified to reflect the values measured in CNWRA experimental work (lower than that used in the TPA basecase). Only a slight deviation was noticed in comparing the two versions. This deviation is likely caused by the observation that the values used in the TPA 4.0 basecase for EW of 316SS and alloy C22 were reversed. That is, the value for EW for alloy C22 was lower than it should have been as the EW was assumed to be that of 316 and vise-versa. The net effect is that the EW for alloy C22 used in TPA 4.0 would cause an increase in the time to WP corrosion failure as was observed. This was further confirmed when EW was examined in which an increase in EW resulted in a decrease in the time to WP corrosion failure. Decreasing the density of alloy C22 by a factor of 10 also resulted in a significant decrease in time to first WP corrosion failure. When the localized corrosion parameters associated with Erp and the critical chloride concentration for alloy C22 were assigned the values used for alloy 625, a significant change in predicted performance was observed (similar to what has been seen with TPA 3.2). When the localized corrosion propagation terms (A and n) where then varied, the expected results were observed.

# Summary of Observations from System-level tests:

Given the simplifying assumptions that went into these analyses and the observation that the changes made to various parameters had the appropriate effect on the end result of predicted WP corrosion performance, it appears that the modifications made to TPA 4.0 are satisfactory and have been correctly implemented.

#### **Process-level tests:**

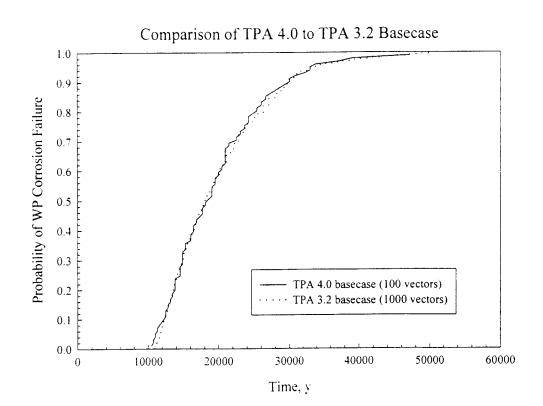
Lastly, to examine the failt.e module, a series of simulations were run to calculate the corrosion rate and thus the effective time to failure for each of the WP barrier component materials considering the new EW and density parameters. When examining 316SS, the alloy C22 thickness was set to zero and the corrosion rates/time to failure from the code were compared to those determined through a simple hand calculation (see tables below). Based on the simplifying assumptions as outlined above, the hand calculations and the simulations agreed well (< 6% difference). The only exception to this were cases in which the time to failure was very short in which case the initial humid air corrosion/dry period would play a more significant role in determining the time to failure which was not considered in the hand calculations.

99/397

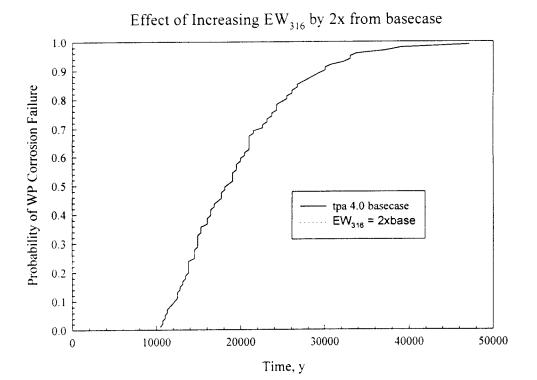
Similar results were observed when examining alloy C22 with the 3105S thickness set to zero. In this case, however, the time to failure was not always used as in some simulations it was > 100,000 y (the end of the simulation). In these instances, the remaining thickness determined from the simulation and the hand calculation were compared. Again there was some deviation between the results, with the calculated thickness always being larger than the thickness determined from the simulation. At most the differences between these was 21 %.

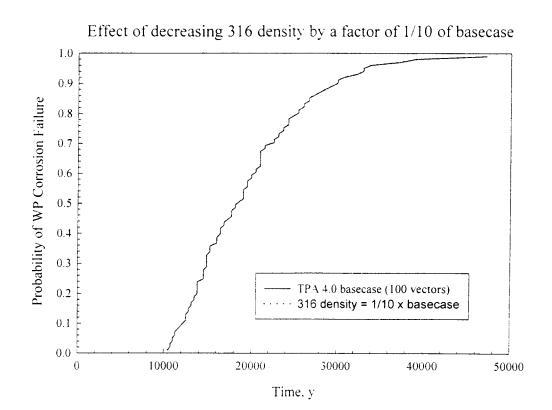
# Summary of Observations from Process-level tests:

Given the simplifying assumptions that went into these analyses and calculations and the observation that the changes made to various parameters had the appropriate effect on the end result of predicted WP corrosion performance, it appears that the modifications made to failt.e are satisfactory and have been correctly implemented.

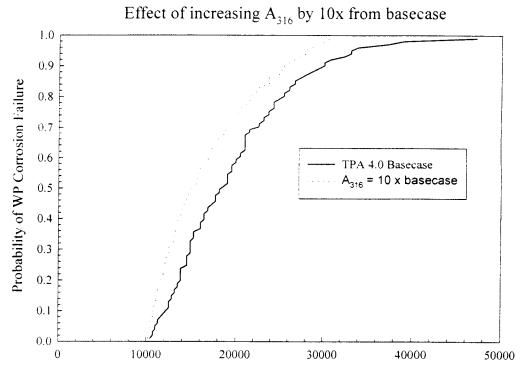


- ,

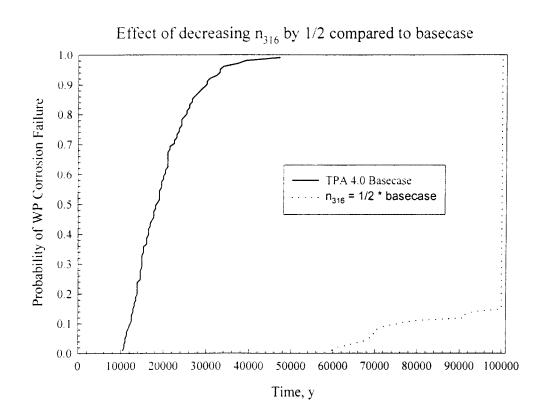


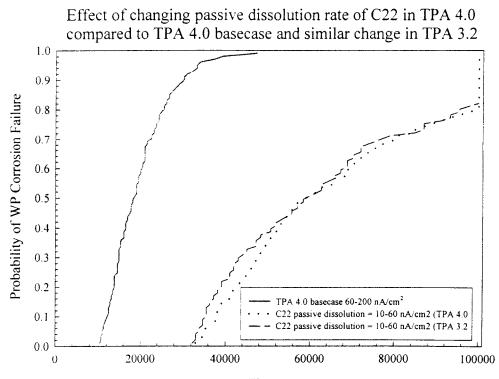


.-

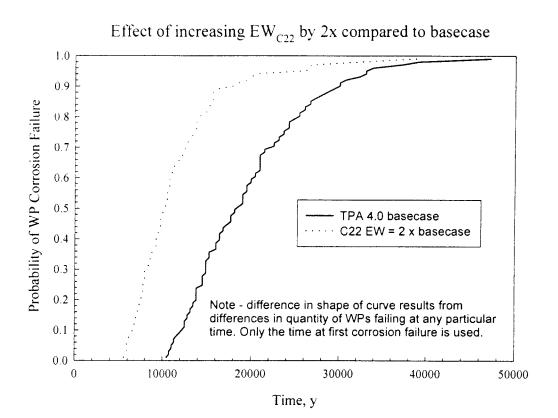


Time, y

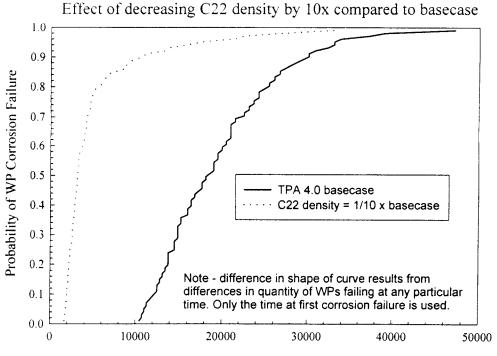




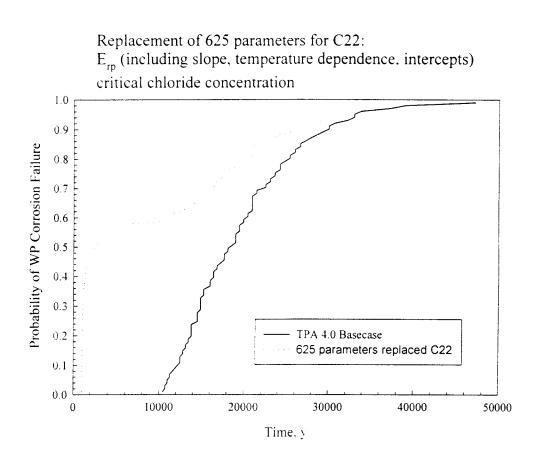
Time, y



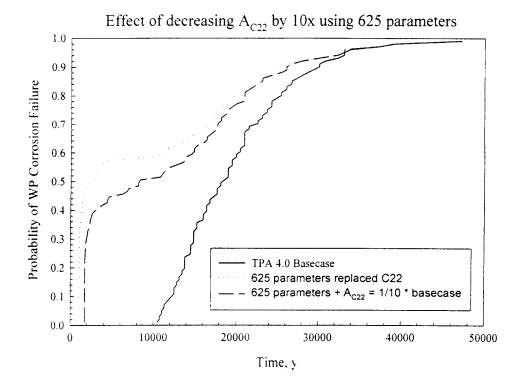
.-

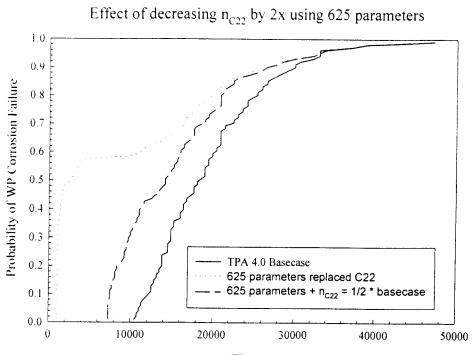


Time, y



... \*





105, 1357

•

.

; '



316 Analysis

Case	EW	density	1	CR	time to failure (0.1m) yrs	failt.e time to failure yrs	% difference
EW1	2.79E-02	7.86E+03	9.57E-03				
EW2	2.79E-03	7.86E+03	9.57E-03	3.52E-14			
EW3	1.40E-02	7.86E+03	9.57E-03	1.76E-13		0.001.02	
EW4	5.59E-02	7.86E+03	9.57E-03	7.05E-13			
EW5	2.79E-01	7.86E+03	9.57E-03	3.52E-12			
p1	2.79E-02	7.86E+03	9.57E-03	3.52E-13			
p2	2.79E-02	7.86E+02	9.57E-03	3.52E-12			
р3	2.79E-02	3.93E+03	9.57E-03	7.05E-13			
p4	2.79E-02	1.57E+04	9.57E-03	1.76E-13			
p5	2.79E-02	7.86E+04	9.57E-03				

note: assumed the same value for all runs based on basecase; also cannot account for initial dry/humid corrosion period in calculation

#### C22 Analysis 0.2 m

Case	E14/	al a sa a thui	: / A / 2)	00 4 4 1						
Case		density	i (A/m²)	CR (m/s)	time to failure (yr)	failt.e ttf (yr)	% diff	thickness at 100kyr (m)	failt.e thickness at 100kyr (m)	%diff
EW1			2.84E-04			68749.78				
EW2	2.55E-03	8.14E+03	2.84E-04	9.22E-16	687497.7999	100000	-588			
EW3	1.28E-02	8.14E+03	2.84E-04	4.61E-15	137499.56	100000	-37.50			
EW4	5.11E-02	8.14E+03	2.84E-04	1.84E-14	34374.89				0.0010	
EW5	2.54E-01	8.14E+03	2.84E-04	9.18E-14				0.000E		
			2.84E-04					0.2000		
			2.84E-04					0.0001	0.0000	
			2.84E-04					0.2100	0.0000	
			2.84E-04					0.000E		
			2.84E-04						0.0045	-21.05
ња	2.JJE-02	0.14E+04	2.04E-04	9.22E-16	687497.7999	100000	-588	0.0171	0.0151	-13.18

note: assumed the same value for all runs based on basecase; also cannot account for initial dry/humid corrosion period in calculation

106/357

.

, <sup>1</sup>.

٠.

# SOFTWARE CHANGE REPORT (SCR)

1011

An SCR must be filled up for reporting any problems found in a developed code or any necessary modifications that must be brought into the code. A revised Software Requirement Document (SRD) is needed if extensive modifications to the code are expected. If one SCR description of a group of small changes, it will be considered acceptable if specific changes are clearly identified with the modified modules.

SCR No. (Software Developer Software Title and Version: **Project No:** 70-1402-762 TPA 4.0-3.3 Assigns): PA-SCR-295 Affected Software Module(s), Description of Problem(s); invent. f (invalified) inventoir (new include file) burnup dat (new date file) Change Requested by: Change Authorized by (Software Developer): A. Janetzke M. Janetzke M. Janetzke 1-27-00 R. Janptzke 1/27/00 Date: Date: Description of Implemented Change(s) (If changes not implemented, please justify): The dute for the SF burnup were removed for from invest of a placed into a data file. Implemented by: RR 1/27/00 **Completed Date:** 

CNWRA TOP-5 Form

•. •

# TPA Version 4.0 Test Plan: PA-SCR-295

Task Description:Test the invent.f module, the invento.i, include file and new burnup.dat,<br/>input file.

**Reason for Change:** The burnup.dat file provides burnup rate data. This data used to reside in the invent.f module but has now been extracted into its own file.

Analyst: R. Janetzke, R. Fedors

Date: 02/07/00

Controlled Version: Version 3.3 Modified Version: Version 4.0beta

**Anticipated Completion:** 

Time available for testing:

Percent of Hours for process-level testing:

**Output files to be checked:** 

tpa.out (with modified output lines)

# Input files to be checked for correct data transfer:

burnup.dat

· • •

# Mode of documentation

# **Functional Testing**

# **Process-level testing:**

**Test 1** Testing for correct burnup data transfer.

The burnup data used to be embedded in data statements in the invent.f module. The burnup data is now in a separate file named burnup.dat and resides in the data subdirectory. The first test is to see that no changes in output occurred because of the transfer of data to an external file.

One of the recent tpa versions that first began to use an external burnup.dat file was tpa3.31.

A new subdirectory named tpa3.3lWithOldInvent was created and all the necessary files were copied over to it from tpa3.3l. Additionally a tpa3.3a invent.f file (that still had the burnup data embedded within the code) was substituted for the tpa3.3l invent.f module. After compiling and running the code, a comparison was made with the normal output of an identical tpa3.3l run (i.e. an identical tpa.inp file was used). The only differences between the two runs was the time stamp in the header information of each output file.

### PASSED.

**Test 2** Testing for proper reading of current burnup.dat file.

The burnup.dat file has changed since the burnup data embedded in the invent module was first extracted to an external file. A test needs to be executed to assure that the data is being properly read in.

Using a current version of the tpa code, the invent.f module is slightly modified to print the burnup.dat data to the screen as it is being read in from the file. The screen output was then redirected to an output file named tpa.out. A comparison of the tpa.out output file and the burnup.dat shows that the data is being read in properly.

Below is portion of the screen output showing the burnup.dat data as read in and below that is the contents of the burnup.dat file.

File:	tpa.out

exec: Welcome to TPA Version 4.0beta			
Job started: Sat Mar 25 10:29:34 2000			
	started. Sat Mar 25 10.27.	34 2000	
bwrblend	d = 0.3500000000000000000000000000000000000		
pwrbler	nd = 0.6500000000000000000000000000000000000		
time =	1.0010005000000 bwr =	4429.246000000 pwr =	9036.769000000
time =	1.0100501670000 bwr =	4402.999000000 pwr =	8982.422000000
time =	1.1051709180000 bwr =	4148.927000000 pwr =	8456.606000000
time =	2.7182818280000 bwr =	2289.858000000 pwr =	4626.182000000
time =	7.3890560990000 bwr =	1183.043000000 pwr =	2366.689000000
time =	20.085536920000 bwr =	611.2127000000 pwr =	1210.764000000
time =	54.598150030000 bwr =	315.7798000000 pwr =	619.4099000000
time =	148.41315910000 bwr =	163.1459000000 pwr =	316.8813000000
time =	403.42879350000 bwr =	84.28847000000 pwr =	162.1120000000
time =	1096.6331580000 bwr =	43.54719000000 pwr =	82.93418000000
time =	2980.9579870000 bwr =	22.49842000000 pwr =	42.42794000000
time =	8103.0839280000 bwr =	11.62369000000 pwr =	21.705530000000
time =	22026.465790000 bwr =	6.005316000000 pwr =	11.10424000000
time =	59874.141720000 bwr =	3.102614000000 pwr =	5.6807720000000
time =	162754.79140000 bwr =	$1.6029490000000 \mathrm{pwr} =$	2.9062020000000
time =	442413.39200000 bwr =	0.8281550000000 pwr =	1.4867720000000
		1	

time = 1202604.2840000 bwr = 0.4278620000000 pwr = 0.76061100000000**REPOSITORY DESIGN INFORMATION** Waste Number of WP Subarea Area # [m^2] [MTU] 1 723591.3 14200.8 1455 2 784763.0 15303.7 1568 . . File: burnup.dat TITLE: New data introduced for TPA Version 4.0 (rwr 2/24/00) 0.35 ! bwr blend 0.65 ! pwr blend times (yr) bwr (W/MTU) pwr (W/MTU) 1.0010005 4429.246 9036.769 1.010050167 4402.999 8982.422 1.105170918 4148.927 8456.606 2.718281828 2289.858 4626.182 7.389056099 1183.043 2366.689 20.08553692 611.2127 1210.764 54.59815003 315.7798 619.4099 148.4131591 163.1459 316.8813 403.4287935 84.28847 162.112 1096.633158 43.54719 82.93418 2980.957987 22.49842 42.42794 8103.083928 11.62369 21.70553 22026.46579 6.005316 11.10424 59874.14172 3.102614 5.680772 162754.7914 1.602949 2.906202 442413.3920 0.828155 1.486772 1202604.284 0.427862 0.760611

PASSED.

Hand calculations:

System-level testing:

### **Reasonableness testing:**

### Final checklist:

. . .

•

.

• Did the modification substantially change the results?

There was absolutely no "data" difference in any of the output files when the old invent.f file was substituted into a new tpa that used the burnup.dat. The only differences were related to the time stamp header information.

- Were TPA 3.3 and 4.0beta compared using corresponding mean values in tpa.inp? (If NO, please state reason).
  - Which nuclides were monitored to determine reasonableness of results in terms of dose.

Jose Menchaca Jan Mar

3/27/00

111 1257

## SOFTWARE CHANGE REPORT (SCR)

112 /397

SCR No. (Software Developer Assigns): PA-SCR- 49 296 29	<b>Software Title and Version:</b> TPA 3.3	/ <b>Project No:</b> 20-1402-762
Affected Software Module(s), Description of Problem(s): (ebsrel.f. ebsrel.def, and +pa, inp) Enhance that cold capabilities to model Failure type dependent water unfact modes (batthab) failure type dependent water unfact modes (or fluxtly		
Change Requested by: Date: (o.lell/Esh	Change Authorized by Software Dev R. Janetzke & Janetho Date: 1-4-00	
Description of Change(s) or Problem Resolution (If changes not implemented, please justify): To madel failure type dependent water contact mades [either harthtub or flowithm), 8 new parameters (one for each of the 8 failure type) were added to Traing and elwstellst was matified to write these new values to the released of input file, elsstelling. The ebsrelling theydate, elssrelded, was also Implemented by: Robert W. Rice Date: 1/13/00		
Description of Acceptance Tests: See affached test.		
Tested by: Osvalds Pensado	Date: 3/14/00	

CNWRA Form TOP-5 (01/99)

,\* 1 <sup>1</sup> **1** 

113 1397

### **TPA Test Plan**

Osvaldo Pensado 3/2/00

Test name: Test of changes described in PA-SCR-296 to the releaset module. Code version to test: TPA 4.0beta

Anticipated start date: 3/2/00

• 5 • 5

Anticipated completion date: 3/6/00

Amount of your time available to perform this test: 20 hr

Percent of testing time to be spent in process level testing and system level testing (e.g. 50/50): 80/20

Output files to be checked: trelease.out, ebsnef.dat, relcum.out, relfrac.out, maxrel.dat, inv1000.out

Input files to be checked for proper data transfer to the program: ebsrel.inp

# Disposition of documentation (storage medium, physical location, and access method):

/home/opensado/tpa4/testreleaset/? Also located on attached disfs. /home/opensado/tpa4/testreleaset/?

Multiple readme files are included therein for the easy reading of the computations.

### **Functional Test Descriptions:**

#### **Process-level tests:**

The radionuclide release is only function of the number of waste packages failed, the wet fraction, and the failure time. It is not function of the failure type. It is also function of the water contact mode. With that in mind, several runs having the same number of waste packages failed, the same wet fraction, and the same failure time, must have the same output files.

### System-level tests:

The TPA code will be run to determine that the flags defining the water contact mode for each failure type are appropriately mapped into the file ebsrel.inp. The output files trelease.out, ebsnef.dat, relcum.out, relfrac.out, maxrel.dat, and inv1000.out produced by a TPA run must coincide with runs of the isolated module releaset.f

### **Reasonableness Test Description:**

Runs of the releaset.f module for TPA 3.3 and TPA 4.0beta having the same numbers in the ebsrel.inp files (with the exception of the new flags), must produce identical output files, if all of the water contact flags are adequately selected.

114/397

### **Test Results**

. .

•

Osvaldo Pensado 3/15/00

Several runs of the releaset module were completed. The runs were selected in such a manner that the same number of WP failed, the same spent fuel wet fraction, and the same failure time were chosen. The only output data file used by the tpa system is ebsnef.dat. This file displayed always identical (and, therefore, consistent) results for all of the realizations. The same output file is generated with the releaset module for tpa 3.3, when the input data in ebsrel.inp is adequately selected.

Other output files did not display consistent data, such as relfrac.out, maxrel.dat, inv1000.out (these files are not used by the tpa system), specially when the WP are failed due to corrosion. I found that the releaset.e module for TPA 3.3 had that same problem. Thus, this problem was not generated by the addition of the flags by R. Rice. This problem needs to be addressed.

With respect to the system level testing, no problem was found. The flags in tpa.inp are well mapped into ebsrel.inp. Results of a single module realization are identical to the results of the TPA run.

### SOFTWARE CHANGE REPORT (SCR)

115/29

SCR No. (Software Developer Software Title and Version: /Project No: PA-SCR-Assigns): **TPA 3.3** 20-1402-762 Re 48 296 Affected Software Module(s), Description of Problem(s): (ebsrel.f. ebsrel.det, and trainp) Enhance the code capabilities to model Failure type dependent mater unfact modes for flowing **Change Authorized by** (Software Developer): **Change Requested by:** In Janette R. Janetzke Date: (olell/Esh Date: 1-4-00 **Description of Change(s) or Problem Resolution** (If changes not implemented, please justify): To madel failure type dependent water contact mules leither hathtab or flow Hru), 8 new parameters (some for each of the 8 failure type) were added to typing and elwstell to was malified to write these new values to the receivent f input file, elsstellipp. The ebsrelling tendate, elssrel def, was also Implemented by: Date: 1/12/00 1/13/00 Implemented by: Date: Robert W. Rice **Description of Acceptance Tests:** Please see attached. Tested by: Date: 3/30/200, noha 5

CNWRA Form TOP-5 (01/99)

SCR # 296:

•

Failure-type dependent water contact model:

For the test, tpa.inp, EBSREL, releaset.f, ebsnef.dat, ebsrel.inp files should be verified to ensure that the bathtub vs. flow-through choices are transmitted properly to these files from the tpa.inp.

116 1397

The test was conducted by specifying tpa.inp parameters at 1 as shown below.

\*\* \*\* \*\*\*>>> EBSREL <<<\*\*\* \*\* \*\* \*\* rwr 1/12/00 modified to allow for failure type-specific \*\* water contact modes (added a flag for each of \*\* the 8 failure types) \*\* \*\* rwr 7/8/98 modify flow model flag \*\* iflag \*\* FlowModelFlag(0=BathTub,1=FlowThrough) \*\* 0 iflag WaterContactMode\_Initial(0=BathTub,1=FlowThrough) 1 \*\* iflag WaterContactMode\_Faulting(0=BathTub,1=FlowThrough) 1 \*\* iflag WaterContactMode\_Volcanic(0=BathTub,1=FlowThrough) 1 \*\* iflag WaterContactMode\_SeismicInterval1(0=BathTub,1=FlowThrough) 1 \*\* iflag WaterContactMode\_SeismicInterval2(0=BathTub,1=FlowThrough) 1 \*\* iflag WaterContactMode\_SeismicInterval3(0=BathTub,1=FlowThrough) 1 \*\* iflag

```
WaterContactMode_SeismicInterval4(0=BathTub,1=FlowThrough)

1

**

iflag

WaterContactMode_Corrosion(0=BathTub,1=FlowThrough)

1

**
```

Below is the ebsrel.inp file that shows that all parameters have been transferred properly from tpa.inp through EBSREL to the ebsrel.inp file for use by the releaset.f program.

117/ 397

\input data file for ebspac release code in tpa: releaset.f

•

.

.

Cell information 1.45500E+03 5.59224E-01 ! xcon: # of WP; sawetfrac: wetted subarea			
0.00000E+00 7.00000E+00 ! defect, idefect: initially defective time [yr] & WPs affected			
0.00000E+00 0.00000E+00 ! sftimef, is conf: faulting fail time [yr] & WPs affected			
0.00000E+00 0.00000E+00 ! sftimev, is conv: volcano fail time [yr] & WPs affected			
9.88937E+02 0.00000E+00 ! seismt1, seismp1: first seismic failure time [yr] & WP affected			
3.45423E+03 0.00000E+00 ! seismt2, seismp2: second seismic failure time [yr] & WP affected			
7.30863E+03 0.00000E+00 ! seismt3, seismp3: third seismic failure time [yr] & WP affected			
5.43429E+04 0.00000E+00 ! seismt4, seismp4: fourth seismic failure time [yr] & WP affected			
ł			
\WP information			
1.57900E+00, 5.27500E+00 ! dintl: wp ID, xintl: internal length [m]			
4.83000E+00 ! xvol: wp internal vol[m3]			
Thermal data			
'ebstrh.dat' ! temfil: temp. file (output from ebspac_fail.f)			
9.99000E+02 ! ctemp: BP of water at atm. condition [C]			
Flow parameters			
'ebsflo.dat' ! hydfil: flow parameters file			
\SF materials			
0.97600E+04 ! amassc: SF mass per WP [kg]			
1.06000E+04, 1 ! fueden, ileach (1:particle, 2:grain)			
$\langle$			
\Fuel leaching model parameters and water contact mode (bathtub=0, flowthru=1)			
8.08114E-011! wetfrac(1),iwatcont(1): init def ht fract of wet SF and water contact7.34925E-011! wetfrac(2),iwatcont(2): fau fail ht fract of wet SF and water contact			
$7.54925$ $\pm 01$ $1$ $\pm$ wethac(2), watcom(2). Tau tan in fract of wet SF and water contact			

```
! wetfrac(3), iwatcont(3): vol fail ht fract of wet SF and water contact
3.85743E-01 1
                      ! wetfrac(4), iwatcont(4): seim1 fail ht fract of wet SF and water contact
1.02991E-01 1
                      ! wetfrac(5), iwatcont(5): seim2 fail ht fract of wet SF and water contact
2.44644E-01 1
                      ! wetfrac(6), iwatcont(6): seim3 fail ht fract of wet SF and water contact
2.17325E-01 1
                      ! wetfrac(7), iwatcont(7): seim4 fail ht fract of wet SF and water contact
6.93125E-01 1
                      ! wetfrac(8), iwatcont(8): cor fail ht fract of wet SF and water contact
8.81843E-01 1
                     ! imodel: leaching model
2
9.000E+00 2.100E-01 3.710E+00 ! phvalue, oxgnovpr [atm]; cco3 [mol/L]: used if imodel=1
                          ! usrlrate: [kg/yr/m2]: used if imodel=3
 2.500E-06
                          ! preexpo: preexponential term for imodel=2
  1.000E+03
L
\Radionuclide inventory
'ebspac.nuc'
                         ! elefil: nuclide names, halflife, inventory
C-14 generation
                           ! r0z: initial radius of SF particle [m]
 2.02438E-03
                           ! radu: radius of the SF grain [m]
  1.25000E-05
                           ! radsg: subgrain fragment radius after trans. frac. [m]
  1.05014E-06
                           ! claddingcorfact: cladding correction factor
  1.00000E+00
                           ! thclad: thickness of cladding [m]
  6.10000E-04
                           ! cfuel: C-14 [ci] /kg SF
  7.20000E-04
                           ! czmetal: C-14 [ci] /kg SF in Zyr. clad & other metals
  4.89000E-04
                           ! czoxide: C-14/kg SF in initial Zry oxide & crud
  2.48000E-05
                           ! cgap: C-14/kg SF in grain and gap
  6.2000E-06
1
NUMERICAL
\backslash
\Grids
10, 10
                       ! imax, jmax: # of grid nodes in i, j directions
\X-COOR of grid nodes
.1, .5, 1.0, 2.0, 4.0, 5.0, 6.0, 7.0, 8.0, 9.0
\Y-COOR of grid nodes
.1, .5, 1.0, 2.0, 4.0, 5.0, 6.0, 7.0, 8.0, 9.0
\Note: zones apply to the above grid, zones are the same for all cell
\ZONES
                     ! nzones: no. of zones for material types
4
    1 1
                        ! iz,ib,jb,ie,je: for zone 1
1
         1 1
                        ! iz,ib,jb,ie,je: for zone 2
          2 1
2
   2 1
                        ! iz,ib,jb,ie,je: for zone 3
3
   3 1
          3 1
                         ! iz,ib,jb,ie,je: for zone 4
   4 1 10 1
4
I
\Rock parameters
0.14, 0.14, 0.14, 0.14
                            ! rpor(1..nzones): rock porosity
T
```

118/397

```
\Radionuclide transport
5.6e-5, 5.6e-5, 5.6e-5, 5.6e-5 ! rdiff(1..nzones):diffusion coef. [m2/yr]
                           ! driftdia [m]
  5.50000E+00
L
\Solution algorithm control parameters (Runge-Kutta)
                        ! dtinit [yr], dtmin [yr], dtmax [yr]
25., 0.0, 10.
                           ! eps, tiny
1.0e-2, 1.0e-10
1
\output parameters
                       ! nbt: number of time intervals for output
200
Т
\END
```

A value of 1 assigned to the water contact mode parameter makes the code use flow-through model which implies that as soon as water contact the failed WP, the nuclides will immediately come out of the WP. This is evident in the following ebsnef.dat file. This file was created by specifying drip-shield failure time at 0. \*lognormal

117 /397

constant DripShieldFailureTime[yr] 000.0 \*\*3700.0, 27300.0

That means, for initially defective failure, the nuclides will be released from the WP instranteneously.

elease rate [ci/yr]

20 200 ! num nucs, ntemp CM246 2.3102E+01 0.0000E+00 4.6744E+01 2.2344E-05 7.0940E+01 1.9568E-05 9.5702E+01 3.5373E-05 1.2104E+02 3.3836E-05 1.4698E+02 3.0131E-05 1.7352E+02 2.7129E-05 2.0069E+02 2.4700E-05 2.2849E+02 2.2725E-05 2.5694E+02 2.1088E-05 2.8605E+02 1.9704E-05 3.1585E+02 1.8512E-05 3.4635E+02 1.7468E-05 3.7756E+02 1.6542E-05 4.0950E+02 1.5710E-05 4.4219E+02 1.4957E-05 4.7564E+02 1.4268E-05 5.0988E+02 1.3634E-05 5.4492E+02 1.3047E-05

5.8078E+02 1.2500E-05 6.1747E+02 1.1989E-05 6.5503E+02 1.1509E-05 6.9347E+02 1.1057E-05 7.3281E+02 1.0628E-05 7.7306E+02 1.0222E-05 8.1426E+02 9.8353E-06 8.5643E+02 9.4662E-06 8.9958E+02 9.1131E-06 9.4374E+02 8.7746E-06 9.8894E+02 8.4494E-06 1.0352E+03 8.1365E-06 1.0825E+03 7.8349E-06 1.1310E+03 7.5439E-06 1.1806E+03 7.2628E-06 1.2313E+03 6.9910E-06 1.2832E+03 6.7274E-06 1.3364E+03 6.4733E-06 1.3908E+03 6.2268E-06 1.4464E+03 5.9879E-06 1.5034E+03 5.7563E-06 1.5617E+03 5.5317E-06 1.6213E+03 5.3140E-06 1.6824E+03 5.1030E-06 1.7449E+03 4.8985E-06 1.8088E+03 4.7004E-06 1.8743E+03 4.5085E-06 1.9413E+03 4.3226E-06 2.0098E+03 4.1426E-06 2.0800E+03 3.9682E-06 2.1518E+03 3.7993E-06 2.2252E+03 3.6434E-06 2.3004E+03 3.4827E-06 2.3774E+03 3.3201E-06 2.4562E+03 3.1842E-06 2.5368E+03 3.0442E-06 2.6193E+03 2.9090E-06 2.7037E+03 2.7790E-06 2.7901E+03 2.6446E-06 2.8785E+03 2.5123E-06 2.9690E+03 2.3991E-06 3.0616E+03 2.2906E-06 3.1564E+03 2.2018E-06 3.2534E+03 2.0900E-06 3.3526E+03 2.0014E-06

. .

120/357

121, 121

3.4542E+03 1.8909E-06 3.5582E+03 1.7949E-06 3.6646E+03 1.7094E-06 3.7735E+03 1.6281E-06 3.8849E+03 1.5499E-06 3.9990E+03 1.4749E-06 4.1157E+03 1.4034E-06 4.2352E+03 1.3311E-06 4.3574E+03 1.2658E-06 4.4825E+03 1.2033E-06 4.6106E+03 1.1439E-06 4.7416E+03 1.0870E-06 4.8757E+03 1.0328E-06 5.0130E+03 9.7887E-07 5.1535E+03 9.2902E-07 5.2972E+03 8.8256E-07 5.4443E+03 8.3723E-07 5.5949E+03 7.9284E-07 5.7490E+03 7.5220E-07 5.9067E+03 7.1341E-07 6.0680E+03 6.7641E-07 6.2332E+03 6.4128E-07 6.4022E+03 6.0644E-07 6.5752E+03 5.7449E-07 6.7523E+03 5.4421E-07 6.9334E+03 5.1541E-07 7.1189E+03 4.8688E-07 7.3086E+03 4.6057E-07 7.5028E+03 4.3574E-07 7.7016E+03 4.1114E-07 7.9050E+03 3.8895E-07 8.1132E+03 3.6726E-07 8.3262E+03 3.4701E-07 8.5442E+03 3.2695E-07 8.7674E+03 3.0873E-07 8.9957E+03 2.9101E-07 9.2294E+03 2.7401E-07 9.4686E+03 2.5831E-07 9.7134E+03 2.4326E-07 9.9639E+03 2.2857E-07 1.0220E+04 2.1531E-07 1.0483E+04 2.0243E-07 1.0751E+04 1.9000E-07 1.1026E+04 1.7843E-07 1.1307E+04 1.6718E-07

122/ 1397

1 150517 .04	1 56070 07
1.1595E+04	
1.1890E+04	1.4709E-07
1.2191E+04	1.3763E-07
1.2500E+04	1.2890E-07
1.2815E+04	1.2034E-07
1.3138E+04	1.1258E-07
1.3469E+04	1.0491E-07
1.3808E+04	9.8061E-08
1.4154E+04	9.1265E-08
1.4508E+04	8.5023E-08
1.4871E+04	7.9165E-08
1.5242E+04	7.3396E-08
1.5622E+04	6.8206E-08
1.6011E+04	6.3318E-08
1.6409E+04	5.8594E-08
1.6816E+04	5.4327E-08
1.7233E+04	5.0182E-08
1.7660E+04	4.6379E-08
1.8096E+04	4.2775E-08
1.8543E+04	3.9356E-08
1.9000E+04	3.6249E-08
1.9468E+04	3.3290E-08
1.9947E+04	3.0524E-08
2.0437E+04	2.8007E-08
2.0939E+04	2.5626E-08
2.1452E+04	2.3397E-08
2.1977E+04	2.1357E-08
2.2515E+04	1.9421E-08
2.3065E+04	1.7694E-08
2.3628E+04	1.6052E-08
2.4204E+04	1.4536E-08
2.4794E+04	1.3152E-08
2.5398E+04	1.1873E-08
2.6015E+04	1.0705E-08
2.6648E+04	9.6527E-09
2.7295E+04	8.6561E-09
2.7957E+04	7.7585E-09
2.8634E+04	6.9422E-09
2.9328E+04	6.1949E-09
3.0038E+04	5.5215E-09
3.0764E+04	4.9043E-09
3.1507E+04	4.3478E-09
3.2268E+04	3.8465E-09
3.3046E+04	3.3945E-09
3.3843E+04	2.9888E-09

3.4659E+04 2.6204E-09 3.5493E+04 2.2946E-09 3.6347E+04 2.0048E-09 3.7221E+04 1.7469E-09 3.8116E+04 1.5180E-09 3.9031E+04 1.3133E-09 3.9968E+04 1.1337E-09 4.0927E+04 9.7707E-10 4.1908E+04 8.3756E-10 4.2912E+04 7.1660E-10 4.3940E+04 6.0999E-10 4.4992E+04 5.1929E-10 4.6068E+04 4.3923E-10 4.7170E+04 3.7082E-10 4.8297E+04 3.1155E-10 4.9451E+04 2.6074E-10 5.0632E+04 2.1788E-10 5.1840E+04 1.8091E-10 5.3077E+04 1.5002E-10 5.4343E+04 1.2344E-10 5.5638E+04 1.0144E-10 5.6964E+04 8.2896E-11 5.8321E+04 6.7404E-11 5.9709E+04 5.4623E-11 6.1130E+04 4.4067E-11 6.2584E+04 3.5340E-11 6.4073E+04 2.8230E-11 6.5596E+04 2.2408E-11 6.7154E+04 1.7754E-11 6.8750E+04 1.3949E-11 7.0382E+04 1.0912E-11 7.2053E+04 8.4954E-12 7.3763E+04 6.5643E-12 7.5513E+04 5.0550E-12 7.7304E+04 3.8595E-12 7.9137E+04 2.9323E-12 8.1013E+04 2.2177E-12 8.2933E+04 1.6634E-12 8.4897E+04 1.2419E-12 8.6908E+04 9.1846E-13 8.8966E+04 6.7699E-13 9.1072E+04 4.9451E-13 9.3227E+04 3.5868E-13 9.5433E+04 2.5833E-13

9.7690E+04 1.8433E-13

1237

1.0000E+05 1.3074E-13 U238 2.3102E+01 0.0000E+00 4.6744E+

•

It should be verified why the first row gives zero. It could be an artifact of the interpolation.

When the flow mode was changes from flow-through to bathtub, for all cases: the following results in ebsnef.dat clearly indicates that the release takes place at a later time compared to the bathtub model.

release rate [ci/	/yr]
20 20	00 ! num nucs, ntemp
CM246	
2.3102E+01	0.0000E+00
4.6744E+01	0.0000E+00
7.0940E+01	0.0000E+00
9.5702E+01	2.5738E-05
1.2104E+02	2.9261E-05
1.4698E+02	2.9503E-05
1.7352E+02	2.8521E-05
2.0069E+02	2.6970E-05
2.2849E+02	2.5235E-05
2.5694E+02	2.3519E-05
2.8605E+02	2.1918E-05
3.1585E+02	2.0467E-05
3.4635E+02	1.9170E-05
3.7756E+02	
4.0950E+02	1.6990E-05
4.4219E+02	1.6071E-05
4.7564E+02	1.5245E-05
5.0988E+02	1.4497E-05
5.4492E+02	1.3814E-05
5.8078E+02	1.3188E-05
6.1747E+02	1.2609E-05
6.5503E+02	1.2071E-05
6.9347E+02	1.1569E-05
7.3281E+02	
7.7306E+02	
	1.0235E-05
8.5643E+02	9.8369E-06
8.9958E+02	9.4582E-06
9.4374E+02	9.0968E-06
9.8894E+02	8.7511E-06
1.0352E+03	8.4198E-06
1.0825E+03	8.1015E-06
1.1310E+03	7.7953E-06

1.1806E+03	7.5003E-06
1.2313E+03	7.2157E-06
1.2832E+03	6.9408E-06
1.3364E+03	6.6751E-06
1.3908E+03	6.4182E-06
1.4464E+03	6.1695E-06
1.5034E+03	5.9288E-06
1.5617E+03	5.6957E-06
1.6213E+03	5.4700E-06
1.6824E+03	5.2514E-06
1.7449E+03	5.0398E-06
1.8088E+03	4.8349E-06
1.8743E+03	4.6366E-06
1.9413E+03	4.4448E-06
2.0098E+03	4.2593E-06
2.0800E+03	4.0800E-06
2.1518E+03	3.9067E-06
2.2252E+03	3.7393E-06
2.3004E+03	3.5778E-06
2.3774E+03	3.4220E-06
2.4562E+03	3.2717E-06
2.5368E+03	3.1269E-06
2.6193E+03	2.9875E-06
2.7037E+03	2.8533E-06
2.7901E+03	2.7242E-06
2.8785E+03	2.6000E-06
2.9690E+03	2.4807E-06
3.0616E+03	2.3662E-06
3.1564E+03	2.2562E-06
3.2534E+03	2.1507E-06
3.3526E+03	2.0495E-06
3.4542E+03	1.9526E-06
3.5582E+03	1.8597E-06
3.6646E+03	1.7707E-06
3.7735E+03	1.6856E-06
3.8849E+03	1.6041E-06
3.9990E+03	1.5262E-06
4.1157E+03	1.4518E-06
4.2352E+03	1.3806E-06
4.3574E+03	1.3126E-06
4.4825E+03	1.2477E-06
4.6106E+03	1.1857E-06
4.7416E+03	1.1265E-06
4.8757E+03	1.0700E-06
5.0130E+03	1.0162E-06

125/397

· •

126/357

5.1535E+03 9.6479E-07 5.2972E+03 8.8824E-07 5.4443E+03 8.3833E-07 5.5949E+03 8.0093E-07 5.7490E+03 7.5417E-07 5.9067E+03 7.1966E-07 6.0680E+03 6.7829E-07 6.2332E+03 6.4628E-07 6.4022E+03 6.0941E-07 6.5752E+03 5.7955E-07 6.7523E+03 5.4691E-07 6.9334E+03 5.1925E-07 7.1189E+03 4.9025E-07 7.3086E+03 4.6466E-07 7.5028E+03 4.3906E-07 7.7016E+03 4.1529E-07 7.9050E+03 3.9278E-07 8.1132E+03 3.7184E-07 8.3262E+03 3.4795E-07 8.5442E+03 3.3127E-07 8.7674E+03 3.0982E-07 8.9957E+03 2.9224E-07 9.2294E+03 2.7784E-07 9.4686E+03 2.6024E-07 9.7134E+03 2.4443E-07 9.9639E+03 2.2943E-07 1.0220E+04 2.1678E-07 1.0483E+04 2.0321E-07 1.0751E+04 1.9132E-07 1.1026E+04 1.7961E-07 1.1307E+04 1.6877E-07 1.1595E+04 1.5862E-07 1.1890E+04 1.4734E-07 1.2191E+04 1.3793E-07 1.2500E+04 1.2902E-07 1.2815E+04 1.2090E-07 1.3138E+04 1.1266E-07 1.3469E+04 1.0581E-07 1.3808E+04 9.8553E-08 1.4154E+04 9.1715E-08 1.4508E+04 8.5762E-08 1.4871E+04 7.9952E-08 1.5242E+04 7.3594E-08 1.5622E+04 6.8434E-08 1.6011E+04 6.3471E-08

	<b>.</b>
1.6409E+04	5.8885E-08
1.6816E+04	5.4512E-08
1.7233E+04	5.0455E-08
1.7660E+04	4.6641E-08
1.8096E+04	4.3115E-08
1.8543E+04	3.9489E-08
1.9000E+04	3.6297E-08
1.9468E+04	3.3375E-08
1.9947E+04	3.0648E-08
2.0437E+04	2.8110E-08
2.0939E+04	2.5769E-08
2.1452E+04	2.3579E-08
2.1977E+04	2.1384E-08
2.2515E+04	1.9478E-08
2.3065E+04	1.7746E-08
2.3628E+04	1.6080E-08
2.4204E+04	1.4541E-08
2.4794E+04	1.3181E-08
2.5398E+04	1.1907E-08
2.6015E+04	1.0759E-08
2.6648E+04	9.6771E-09
2.7295E+04	8.7159E-09
2.7957E+04	7.8288E-09
2.8634E+04	6.9598E-09
2.9328E+04	6.2181E-09
3.0038E+04	5.5561E-09
3.0764E+04	4.9389E-09
3.1507E+04	4.3896E-09
3.2268E+04	3.8622E-09
3.3046E+04	3.4077E-09
3.3843E+04	3.0050E-09
3.4659E+04	2.6437E-09
3.5493E+04	
3.6347E+04	
3.7221E+04	
3.8116E+04	1.5309E-09
3.9031E+04	1.3219E-09
3.9968E+04	1.1380E-09
4.0927E+04	
4.1908E+04	8.4135E-10
4.2912E+04	7.1852E-10
4.3940E+04	6.1520E-10
4.4992E+04	5.1939E-10
4.6068E+04	
4.7170E+04	3.7312E-10

•\_4

127/ 397

4.8297E+04 3.1440E-10 4.9451E+04 2.6291E-10 5.0632E+04 2.1986E-10 5.1840E+04 1.8206E-10 5.3077E+04 1.5036E-10 5.4343E+04 1.2459E-10 5.5638E+04 1.0191E-10 5.6964E+04 8.3440E-11 5.8321E+04 6.7558E-11 5.9709E+04 5.5034E-11 6.1130E+04 4.4035E-11 6.2584E+04 3.5636E-11 6.4073E+04 2.8476E-11 6.5596E+04 2.2550E-11 6.7154E+04 1.7876E-11 6.8750E+04 1.3989E-11 7.0382E+04 1.1008E-11 7.2053E+04 8.5361E-12 7.3763E+04 6.6189E-12 7.5513E+04 5.0765E-12 7.7304E+04 3.8594E-12 7.9137E+04 2.9597E-12 8.1013E+04 2.2216E-12 8.2933E+04 1.6766E-12 8.4897E+04 1.2431E-12 8.6908E+04 9.2802E-13 8.8966E+04 6.8204E-13 9.1072E+04 4.9585E-13 9.3227E+04 3.6114E-13 9.5433E+04 2.5926E-13 9.7690E+04 1.8443E-13 1.0000E+05 1.3108E-13

The code appears to be correctly using the bathtub vs. flow through model depending on how they are selected.

128, 1357

### SOFTWARE CHANGE REPORT (SCR)

127/287

**SCR No.** (*Software Developer* **Software Title and Version:** /Project No: Assigns): PA-SCR-297 **TPA 3.3** 20-1402-762 Affected Software Module(s), Description of Problem(s): nfenv.f, reader.f, tpa.inp, repdes.dat (new), subarea.f, and volcano.f Use new reposition law out consistent with DOT'S EDA-II design basis. Change Authorized by (Software Developer): Change Requested by: S. Mohanty R. Janetzke p. pine the 5 Date: 1-4-00 Date: 1-4-00 Description of Change(s) or Problem Resolution (If changes not implemented, please *justify*): New intermediate file drifts.dat. -New republicition coordinates were introduced. - New subarcas (Subarca 8, 9, and 10) were created) - New algorithm was introduced to determine drift lengths based intersected by a subarea - Although the design of the algorithm was a general, the TPA 4. 0 will use all a fixed repetiton lay and to avoid complications associated with interestion between line Implemented by: Dructor Date: M. Mutter h. Janetzke 1 - 20 - 00The Jesting for This SCR has been supereded by SCR-304. See test plant test report for SCR-304. R. Janetphe **Description of Acceptance Tests:** Date: **Tested by:** CNWRA Form TOP-5 representing drift and pentagmal

### **SOFTWARE CHANGE REPORT (SCR)**

130/397

SCR No. (Software Developer Assigns): PA-SCR-298 Affected Software Module(s), I	Description of Problem(s):	<b>/Project No:</b> 20-1402-762
SEISMORUSes random number which is also used by other modules. This causes uncontrolled serves of numbers depending on run parameters. Make a separate soled and random call just for seismore. changes to modudes: ran. f, reader. f, sampler. f, tpainp, tpanames. dbs		
<b>Change Requested by:</b> R. Janetzke Date: 1-19-00	Change Authorized by (Software Dev R. Janetzke R Janeffer Date: 1-19-00	veloper):
Description of Change(s) or Problem Resolution (If changes not implemented, please justify): SEISMO is given own seed and vandon calls following current code processes: seed is get once in reader. I as is current the seed, then calls to new vontimes ' set vanseis, rankers, and raneseis are make as is currently done withold vontines ran. I setvan, rank, rane copied to setvansels, rankers, raneseis and commut block changed reader. I seed for Random Mumber For SETS MO read in and sared by call to setvansels (seed) sampler. I sample hazzard curve() changed to call rankers and raneseis that inp added seed for Random Number For SETS MO as a constrant transels added "		
Implemented by: Michael Muller Muller	Date: Jan 11, 2000	
Description of Acceptance Tests: Jest Plan + Regults Attachel,		
Tested by: honformition Date: 3-6-02		

CNWRA Form TOP-5 (01/99)

### Test Plan for SCR #298

131/257

Test name: Repeatable seismic events

Anticipated start date: 3-6-00

**Anticipated completion date: 3-7-00** 

Amount of time available to perform this test: 1 day

Percent of time to be spent in process and system level testing: 50/50

Output files to be checked: screen output captured in tpa.out, wpsfail.res, seismo.ech.

Input files to be checked for proper data transfer to the program: None, all input comes from argument lists.

Disposition of documentation: Hard copy attached.

**Functional tests descriptions:** 

Hand calculations: None

**Process-level test 1**: Check output of setranseis() routine with test driver against setran(). Output should be the same for both routines if both seeds are the same. This routine is only called once and produces only one output value in common block aseedseis. Routine setran uses common block aseed.

### PASSED

**Process-level test 2**: Check output of ran1seis() function with test driver. The output of ran1seis() should match the output of ran1() when started with the same seed. Only the first few values of a random sequence need to be checked.

### PASSED

**Process-level test 3:** Check output of raneseis() function with test driver. The output from raneseis() should be the same as rane() when both are started with the same seed. Checks are be made for zero value, negative and positive arguments.

### PASSED

**Process-level test 4:** Check output of samplehazardcurve routine with test driver. Runs with longer time periods of interest should produce more events. Output plots show number of events vs. time period of interest, type of events vs. time period of interest, and type of events vs. time of

events.

### PASSED

**System-level test 5:** Check TPA output files for two vectors for several time periods of interest. The first 10,000 years of each run for the second vector should be the same.

132/357

### PASSED

**Reasonableness test description**: Do the seismic events appear in the time range specified in tpa.inp?

YES

Did the modification substantially change the results?

NO

### Was TPA 4.0beta output compared to TPA3.3 output?

NO, proper behavior is determined from TPA 4.0beta output alone.

### Which nuclides were monitored to determine reasonableness of results in terms of dose?

I129 and Cl36.

Thu Mar 2 14:38:05 2000

133

129

Page

1

```
Listing for Ron Janetzke
```

```
С
         Test driver 1 for testing SCR #298
         implicit double precision (a-h,o-z)
      common / aseedseis / aseedseis
common / aseed / aseed
   100 continue
        print *, ' '
         print *, 'Begin test 298_1, enter seed'
        read (5,*) rseed
print *, 'rseed = ', rseed
         call setranseis (rseed)
        print *, 'After call setranseis rseed = ', rseed
         call setran (rseed)
        print *, 'After call setran rseed = ', rseed
print *, 'After both calls aseedseis = ', aseeds
print *, 'After both calls aseed = ', aseed
                                               = ', aseedseis
= ', aseed
        if (aseedseis .eq. aseed) then
           print *, '
          print *, 'aseedseis equals aseed'
          print *, 'Test 298_1 result: PASSED'
        else
          print *, ′ ′
          print *, 'aseedseis does not equal aseed'
          print *, 'Test 298_1 result: FAILED'
        end if
        go to 100
        stop
        end
subroutine setran( aseed1 )
c set seed for random number generator
С
c aseed1 = input, double precision, seed value
           recommend value for aseed be between 1.0d8 and 1.0d9 when
С
С
           working in double precision.
С
           if changed to single precision, recommend 1.e3 to 1.e5
С
      implicit double precision (a-h,o-z)
      common / iset / iset
      common / aseed / aseed
      if( (aseed1 .lt. 1.0d8) .or. (aseed1 .gt. 1.0d9) ) then
  print *, ' ***>> Error in setran <<<*** '
  print *, ' (aseed1 .lt. 1.0d8) .or. (aseed1 .gt. 1.0d9)'
  print *, ' aseed1 = ', aseed1
  cross</pre>
        STOP
      endif
      aseed = aseed1
      iset = 99233
      return
      end
function ran1( )
c random number generator.
c based on congruential generator described in "Stochastic Simulation"
c by Brian D. Ripley, 1987, John Wiley & Sons
c see page 20, equation (1) and Table 2-4 on pg 39. Used 4th alogorithm
c in table.
\mathbf{C}
c ran1 = output, double precision, random number between 0.0 and 1.0 \,
\mathbf{C}
```

Listing for Ron Janetzke

implicit double precision (a-h,o-z) common / iset / iset
common / aseed / aseed  $cc a = 7^{5}$ data a / 16807.d0 cc m = 2\*\*31 - 1 СС data m / 2147483647 cc am = dble( m ) data am / 2.147483647d9 if( iset .ne. 99233 ) then iset = 99233 aseed = 5.05187067d8endif aseed = dmod( aseed \* a, am ) ran1 = aseed/am return end С cc mam 01/14/00 Copied setran, ran1 and rane and renamed them to setranseis, ranlseis, and raneseis. Changed name of CC CC common block to hold new seed. Deleted a few unused lines. CC Now random numbers are based on seed from tpa which is CC only modified here and only called by samplehazardcurve.  $\mathbf{C}$ С setranseis, ranlseis, raneseis are for use in setting С hazzard curve time and magnitude/type of events based С one seed in tpa.inp. С C subroutine setranseis( aseed1 ) c set seed for random number generator C c aseed1 = input, double precision, seed value recommend value for aseed be between 1.0d8 and 1.0d9 when С  $\mathbf{C}$ working in double precision. if changed to single precision, recommend 1.e3 to 1.e5 C $\mathbf{C}$ implicit double precision (a-h,o-z) common / aseedseis / aseed if( (aseed1 .lt. 1.0d8) .or. (aseed1 .gt. 1.0d9) ) then
 print \*, ' \*\*\*>>> Error in setranseis <<<\*\*\* '</pre> print \*, ' \*\*\*>>> Error in setransels <<<----print \*, ' (aseed1 .lt. 1.0d8) .or. (aseed1 .gt. 1.0d9)'</pre> print \*, ' aseed1 = ', aseed1 STOP endif aseed = aseed1 return end function ran1seis( ) c random number generator. c based on congruential generator described in "Stochastic Simulation" c by Brian D. Ripley, 1987, John Wiley & Sons

298 1.f

Pagé

2

Thu Mar 2 14:38:05 2000

Thu Mar 2 14:38:05 2000

135

Page

3

357

```
c see page 20, equation (1) and Table 2-4 on pg 39. Used 4th alogorithm
c in table.
\mathbf{C}
c ranlseis = output, double precision, random number between 0.0 and 1.0
С
      implicit double precision (a-h,o-z)
      common / aseedseis / aseed
cc a = 7^{5}
data a / 16807.d0
cc m = 2**31 - 1
^{\rm CC}
       data m / 2147483647
cc am = dble( m )
      data am / 2.147483647d9
      aseed
              = dmod( aseed * a, am )
      ran1seis = aseed/am
      return
      end
function raneseis(alam)
c random sample from exponential
С
  pdf = alam* EXP( - alam * t )
С
 alam = input, double precision, input parameter for exponential pdf
raneseis = output, double precision, sampled parameter from exponential pdf
c alam
\mathbf{C}
С
                     Note:
                             0.0 < raneseis < Infinity
С
      implicit double precision (a-h,o-z)
      external ran1seis
      if( alam .le. 0.0d0 ) then
         print *,
        print *, ' ***>>> Error in raneseis <<<*** '
print *, ' alam .le. 0.0d0 '</pre>
```

Listing for Ron Janetzke

С С

 $\mathbf{C}$ 

С

return end

```
print *, ' alam = ', alam
      STOP
    endif
    raneseis = - dlog( 1.0d0 - ran1seis() ) / alam
    return
    end
function rane(alam)
c random sample from exponential
 pdf = alam* EXP( - alam * t )
c alam = input, double precision, input parameter for exponential pdf
c rane = output, double precision, sampled parameter from exponential pdf
                  0.0 < rane < Infinity
             Note:
    implicit double precision (a-h,o-z)
    external ran1
    if( alam .le. 0.0d0 ) then
      print *,
      print *, ' ***>>> Error in rane <<<*** '
      print *, ' alam .le. 0.0d0 '
      print *, ' alam = ', alam
      STOP
    endif
    rane = - dlog( 1.0d0 - ran1() ) / alam
```

298 1.f

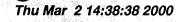
Listing for Ron Janetzke

Thu Mar 2 14:38:12 2000



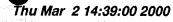
Begin test 298_1, enter see rseed = 123456789.00000 After call setranseis rseed After call setran rseed After both calls aseedseis After both calls aseed	= = =	123456789.00000 123456789.00000 123456789.00000 123456789.00000 123456789.00000	
aseedseis equals aseed Test 298_1 result: PASSED			
Begin test 298_1, enter see rseed = 987654321.00000 After call setranseis rseed After call setran rseed After both calls aseedseis After both calls aseed	=	987654321.00000	
aseedseis equals aseed Test 298_1 result: PASSED			
<pre>Begin test 298_1, enter seed rseed = 0. ***&gt;&gt;&gt; Error in setranseis &lt;&lt;&lt;*** (aseed1 .lt. 1.0d8) .or. (aseed1 .gt. 1.0d9) aseed1 = 0.</pre>			

## 298\_1.out



137 Page 1

Begin test 298\_1, enter seed rseed = -199999999.00000 \*\*\*>>> Error in setranseis <<<\*\*\* (aseed1 .lt. 1.0d8) .or. (aseed1 .gt. 1.0d9) aseed1 = -199999999.00000 Listing for Ron Janetzke



138 Page 1

Begin test 298\_1, enter seed
rseed = 9999999999.0000
\*\*\*>>> Error in setranseis <<<\*\*\*
(aseed1 .lt. 1.0d8) .or. (aseed1 .gt. 1.0d9)
aseed1 = 9999999999.0000</pre>

Thu Mar 2 14:50:40 2000

139

Page

1

397

```
Listing for Ron Janetzke
```

```
Test driver 2 for testing SCR #298
С
         implicit double precision (a-h,o-z)
       common / aseedseis / aseedseis
      common / aseed / aseed
print *, ' '
         print *, 'Begin test 298_2, enter seed'
        read (5,*) rseed
print *, 'rseed = ', rseed
         call setranseis (rseed)
         call setran (rseed)
         do i = 1, 10
          s = ran1seis()
          print *, 'After call #',i,' s = ', s
          a = ran1()
print *, 'After call #',i,' a = ', a
           if (a.eq. s) then
            print *, ' '
print *, 'a equals s'
print *, 'Test 298_2 result: PASSED'
print *, ' '

            print *, ' '
          else
            print *, ' '
print *, 'a does not equal s'
print *, 'Test 298_2 result: FAILED'
print *, ' '
print *, ' '
          end if
        end do
        end
subroutine setran( aseed1 )
\ensuremath{\mathsf{c}} set seed for random number generator
С
c aseed1 = input, double precision, seed value
С
           recommend value for aseed be between 1.0d8 and 1.0d9 when
           working in double precision.
С
           if changed to single precision, recommend 1.e3 to 1.e5
\mathbf{C}
С
      implicit double precision (a-h,o-z)
      common / iset / iset
      common / aseed / aseed
      if( (aseed1 .lt. 1.0d8) .or. (aseed1 .gt. 1.0d9) ) then
  print *, ' ***>>> Error in setran <<<*** '
  print *, ' (aseed1 .lt. 1.0d8) .or. (aseed1 .gt. 1.0d9)'</pre>
        print *, ' aseed1 = ', aseed1
        STOP
      endif
      aseed = aseed1
      iset = 99233
      return
      end
function ran1( )
c random number generator.
c based on congruential generator described in "Stochastic Simulation"
c by Brian D. Ripley, 1987, John Wiley & Sons
c see page 20, equation (1) and Table 2-4 on pg 39. Used 4th alogorithm
c in table.
```

298\_2.f

Listing for Ron Janetzke

Thu Mar 2 14:50:40 2000

Page

2

```
\mathbf{C}
c ran1 = output, double precision, random number between 0.0 and 1.0
С
      implicit double precision (a-h,o-z)
      common / iset / iset
common / aseed / aseed
cc a = 7^{5}
data a / 16807.d0 cc m = 2**31 - 1
сс
       data m / 2147483647
cc am = dble( m )
     data am / 2.147483647d9
     if( iset .ne. 99233 ) then
        iset = 99233
        aseed = 5.05187067d8
     endif
     aseed = dmod( aseed * a, am )
     ran1 = aseed/am
     return
     end
\mathbf{C}
cc mam 01/14/00 Copied setran, ran1 and rane and renamed them to
^{\rm cc}
              setranseis, ranlseis, and raneseis. Changed name of
^{\rm CC}
              common block to hold new seed. Deleted a few unused lines.
              Now random numbers are based on seed from tpa which is
CC
              only modified here and only called by samplehazardcurve.
cc
С
С
              setranseis, ranlseis, raneseis are for use in setting
              hazzard curve time and magnitude/type of events based
С
С
              one seed in tpa.inp.
С
С
C ------
     subroutine setranseis( aseed1 )
c set seed for random number generator
\mathbf{C}
c aseed1 = input, double precision, seed value
          recommend value for aseed be between 1.0d8 and 1.0d9 when
С
          working in double precision.
С
          if changed to single precision, recommend 1.e3 to 1.e5
С
С
     implicit double precision (a-h,o-z)
     common / aseedseis / aseed
     if( (aseed1 .lt. 1.0d8) .or. (aseed1 .gt. 1.0d9) ) then
  print *, ' ***>>> Error in setranseis <<<*** '
  print *, ' (aseed1 .lt. 1.0d8) .or. (aseed1 .gt. 1.0d9)'</pre>
       print *, ' aseed1 = ', aseed1
       STOP
     endif
     aseed = aseed1
     return
     end
function ran1seis()
```

298 2.f

Thu Mar 2 14:50:40 2000

```
| Y | /
Page
3
```

c random number generator. c based on congruential generator described in "Stochastic Simulation" c by Brian D. Ripley, 1987, John Wiley & Sons c see page 20, equation (1) and Table 2-4 on pg 39. Used 4th alogorithm c in table. С c ranlseis = output, double precision, random number between 0.0 and 1.0  $\mathbf{C}$ implicit double precision (a-h,o-z) common / aseedseis / aseed  $cca = 7^{5}$ data a / 16807.d0 / ccm = 2\*\*31 - 1CC data m / 2147483647 cc am = dble(m)data am / 2.147483647d9 1 aseed = dmod( aseed \* a, am ) ran1seis = aseed/am return end function raneseis(alam) c random sample from exponential pdf = alam\* EXP( - alam \* t )  $\mathbf{C}$  $\mathbf{C}$ c alam = input, double precision, input parameter for exponential pdf c raneseis = output, double precision, sampled parameter from exponential pdf  $\mathbf{C}$ Note: 0.0 < raneseis < Infinity С implicit double precision (a-h,o-z) external ran1seis if( alam .le. 0.0d0 ) then print \*, ' '
print \*, ' \*\*\*>>> Error in raneseis <<<\*\*\* '</pre> print \*, ' alam .le. 0.0d0 print \*, ' alam = ', alam STOP endif raneseis = - dlog( 1.0d0 - ranlseis() ) / alam return end function rane(alam) c random sample from exponential pdf = alam\* EXP( - alam \* t ) С  $\mathbf{C}$ c alam = input, double precision, input parameter for exponential pdf c rane = output, double precision, sampled parameter from exponential pdf 0.0 < rane < Infinity  $\mathbf{C}$ Note: С implicit double precision (a-h,o-z) external ran1 if( alam .le. 0.0d0 ) then print \*, print \*, ' \*\*\*>>> Error in rane <<<\*\*\* ' print \*, ' alam .le. 0.0d0 ' print \*, ' alam = ', alam STOP endif

Listing for Ron Janetzke

298 2.f

# Listing for Ron Janetzke

rane = - dlog( 1.0d0 - ran1() ) / alam
return
end

Thu Mar 2 14:50:40 2000

142 / 397 Page

4

Thu Mar 2 14:50:46 2000

143 397 Page 1

Begin test 298\_2, enter seed rseed = 123456789.00000After call # 1 s = 0.21841829699390After call # 1 a = 0.21841829699390a equals s Test 298\_2 result: PASSED After call # 2 s = 0.95631757655941 After call # 2 a = 0.95631757655941 a equals s Test 298\_2 result: PASSED After call # 3 s = 0.82950923397649After call # 3 a = 0.82950923397649 a equals s Test 298\_2 result: PASSED After call # 4 s = 0.56169544279654After call # 4 a = 0.56169544279654 a equals s Test 298\_2 result: PASSED After call # 5 s = 0.41530708149788After call # 5 a = 0.41530708149788a equals s Test 298\_2 result: PASSED After call # 6 s = 6.6118734919521D-02After call # 6 a = 6.6118734919521D-02 a equals s Test 298\_2 result: PASSED After call # 7 s = 0.25757779239564 After call # 7 a = 0.25757779239564 a equals s Test 298\_2 result: PASSED 0.10995679353827 After call # 8 s =After call # 8 a =0.10995679353827 a equals s Test 298\_2 result: PASSED After call # 9 s = 4.3828997781421D-02 After call # 9 a = 4.3828997781421D-02 a equals s Test 298\_2 result: PASSED



After call # 10 s = 0.63396571233588 After call # 10 a = 0.63396571233588

a equals s Test 298\_2 result: PASSED

Thu Mar 2 15:12:47 2000



Test driver 3 for testing SCR #298  $\mathbf{C}$ implicit double precision (a-h,o-z) common / aseedseis / aseedseis common / aseed / aseed print \*, ' ' print \*, 'Begin test 298\_3, enter seed' read (5,\*) rseed
print \*, 'rseed = ', rseed call setranseis (rseed) call setran (rseed) print \*, ' '
print \*, 'Enter lambda' read (5,\*) alam
print \*, 'alam = ', alam do i = 10, -1, -1s = raneseis(alam) print \*, 'After call #',i,' s = ', s a = rane(alam) print \*, 'After call #',i,' a = ', a if (a .eq. s) then print \*, 7 print \*, 'a equals s'
print \*, 'Test 298\_3 result: PASSED'
print \*, ' print \*, ' ' else print \*, ' ' print \*, 'a does not equal s'
print \*, 'Test 298\_3 result: FAILED'
print \*, ' ' print \*, end if alam = dble(i) print \*, 'alam = ', alam end do end subroutine setran( aseed1 ) c set seed for random number generator  $\mathbf{C}$ c aseed1 = input, double precision, seed value С recommend value for aseed be between 1.0d8 and 1.0d9 when  $\mathbf{C}$ working in double precision. С if changed to single precision, recommend 1.e3 to 1.e5 С implicit double precision (a-h,o-z) common / iset / iset common / aseed / aseed if( (aseed1 .lt. 1.0d8) .or. (aseed1 .gt. 1.0d9) ) then
 print \*, ' \*\*\*>>> Error in setran <<<\*\*\* '
 print \*, ' (aseed1 .lt. 1.0d8) .or. (aseed1 .gt. 1.0d9)'</pre> print \*, ' aseed1 = ', aseed1 STOP endif aseed = aseed1 iset = 99233 return end function ran1()

Thu Mar 2 15:12:47 2000

146 Page

2

```
Listing for Ron Janetzke
```

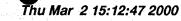
c random number generator. c based on congruential generator described in "Stochastic Simulation" c by Brian D. Ripley, 1987, John Wiley & Sons c see page 20, equation (1) and Table 2-4 on pg 39. Used 4th alogorithm c in table.  $\mathbf{C}$ c ran1 = output, double precision, random number between 0.0 and 1.0 С implicit double precision (a-h,o-z) common / iset / iset
common / aseed / aseed  $cc a = 7^{5}$ data a / 16807.d0 cc m = 2 \* \* 31 - 1data m / 2147483647 CC cc am = dble( m ) data am / 2.147483647d9 if( iset .ne. 99233 ) then iset = 99233 aseed = 5.05187067d8endif aseed = dmod( aseed \* a, am ) ran1 = aseed/am return enđ C==== С cc mam 01/14/00 Copied setran, ran1 and rane and renamed them to setranseis, ranlseis, and raneseis. Changed name of CC common block to hold new seed. Deleted a few unused lines. СC Now random numbers are based on seed from tpa which is cc only modified here and only called by samplehazardcurve. CC С setranseis, ranlseis, raneseis are for use in setting С hazzard curve time and magnitude/type of events based С С one seed in tpa.inp.  $\mathbf{C}$ С C= \_\_\_\_\_\_\_\_\_\_\_\_\_\_\_\_\_\_\_\_\_\_\_\_\_\_\_\_\_\_ subroutine setranseis( aseed1 ) C==== c set seed for random number generator С c aseed1 = input, double precision, seed value recommend value for aseed be between 1.0d8 and 1.0d9 when С С working in double precision. if changed to single precision, recommend 1.e3 to 1.e5 С С implicit double precision (a-h,o-z) common / aseedseis / aseed if( (aseed1 .lt. 1.0d8) .or. (aseed1 .gt. 1.0d9) ) then print \*, ' \*\*\*>>> Error in setranseis <<<\*\*\* '
print \*, ' (aseed1 .lt. 1.0d8) .or. (aseed1 .gt. 1.0d9)'</pre> print \*, ' aseed1 = ', aseed1 STOP endif aseed = aseed1

298\_3.f

Thu Mar 2 15:12:47 2000

Page

```
return
     end
function ran1seis( )
c random number generator.
c based on congruential generator described in "Stochastic Simulation"
c by Brian D. Ripley, 1987, John Wiley & Sons
c see page 20, equation (1) and Table 2-4 on pg 39. Used 4th alogorithm
c in table.
С
c ranlseis = output, double precision, random number between 0.0 and 1.0
С
     implicit double precision (a-h,o-z)
     common / aseedseis / aseed
cc a = 7^{5}
data a / 16807.d0
cc m = 2**31 - 1
                       1
      data m / 2147483647
CC
cc am = dble(m)
    data am / 2.147483647d9
          = dmod( aseed * a, am )
    aseed
    ran1seis = aseed/am
     return
    end
function raneseis(alam)
                        _____
c random sample from exponential
 pdf = alam* EXP( - alam * t )
С
C
        = input, double precision, input parameter for exponential pdf
c alam
c raneseis = output, double precision, sampled parameter from exponential pdf
                      0.0 < ranese is < Infinity
\mathbf{C}
                Note:
\mathbf{C}
    implicit double precision (a-h,o-z)
    external ran1seis
    if( alam .le. 0.0d0 ) then
       print *, ' '
print *, ' ***>>> Error in raneseis <<<*** '
       print *, ' alam .le. 0.0d0 '
print *, ' alam = ', alam
       STOP
    endif
    raneseis = - dlog( 1.0d0 - ran1seis() ) / alam
    return
    end
function rane(alam)
c random sample from exponential
 pdf = alam * EXP( - alam * t)
С
С
c alam = input, double precision, input parameter for exponential pdf
c rane = output, double precision, sampled parameter from exponential pdf
                    0.0 < rane < Infinity
              Note:
С
С
    implicit double precision (a-h,o-z)
    external ran1
    if( alam .le. 0.0d0 ) then
```





```
print *, ' '
print *, ' ***>>> Error in rane <<<*** '
print *, ' alam .le. 0.0d0 '
print *, ' alam = ', alam
STOP
endif
rane = - dlog( 1.0d0 - ran1() ) / alam
return
end</pre>
```

Thu Mar 2 15:12:56 2000



Begin test 298\_3, enter seed rseed = 987654321.00000 Enter lambda alam = 111111111.00000After call # 10 s = 1.2384131701701D-08After call # 10 a = 1.2384131701701D-08a equals s Test 298\_3 result: PASSED alam = 10.000000000000 After call # 9 s = 0.17980635327295After call # 9 a = 0.17980635327295a equals s Test 298\_3 result: PASSED alam = 9.0000000000000 After call # 8 s = 6.3736286952249D-02 After call # 8 a = 6.3736286952249D-02 a equals s Test 298\_3 result: PASSED alam = 8.000000000000 After call # 7 s = 0.12141424332814 After call # 7 a = 0.12141424332814 a equals s Test 298\_3 result: PASSED alam = 7.0000000000000 After call # 6 s = 1.7834269865396D-021.7834269865396D-02 After call # 6 a = a equals s Test 298\_3 result: PASSED alam = 6.00000000000000 After call # 5 s = 0.11538544025042After call # 5 a = 0.11538544025042a equals s Test 298\_3 result: PASSED 5.0000000000000 alam = After call # 4 s = 0.13233896070334After call # 4 a = 0.13233896070334a equals s Test 298\_3 result: PASSED alam = 4.00000000000000 After call # 3 s = 1.1375947569417 After call # 3 a = 1.1375947569417

Thu Mar 2 15:12:56 2000



a equals s Test 298\_3 result: PASSED alam = 3.000000000000 After call # 2 s = 0.20806009811164 After call # 2 a = 0.20806009811164 a equals s Test 298\_3 result: PASSED 2.00000000000000 alam = After call # 1 s = 0.33078720594717After call # 1 a = 0.33078720594717a equals s Test 298\_3 result: PASSED alam = 1.000000000000 After call # 0 s = 2.9065596164068 After call # 0 a = 2.9065596164068 a equals s Test 298\_3 result: PASSED alam = 0. \*\*\*>>> Error in raneseis <<<\*\*\* alam .le. 0.0d0 alam = 0.

298 3.out



Thu Mar 2 15:13:27 2000



Begin test 298\_3, enter seed rseed = 987654321.00000

Enter lambda alam = -1.00000000000000

\*\*\*>>> Error in raneseis <<<\*\*\* alam .le. 0.0d0 alam = -1.0000000000000

```
constant
      DripShieldFailureTime[yr]
      1000.0
      **ENDOPR
      constant
      ReferencepH
      9.0
      **
     constant
     WPsurfaceScaleThickness[m]
     0.0
     **
     constant
     TortuosityOfScaleonWP
     1.0
     **
     constant
    PorosityOfScaleonWP
    1.0
    **
    constant
    YieldStrength[MPa]
    205.0
           actor
    1 . <u>1</u>
    **
   consta
            Popularss[MPa-m**0. ]
   Fract
   250.0
   **
   **OPR
   constant
   DensityOuterOverpack[kg/m^3]
   7860.0
   **
  constant
  DensityInnerOverpack[kg/m^3]
  8140.0
  **
  constant
  EquivalentWeightOuterOverpack[kg/mol]
  0.027925
  **
 constant
 EquivalentWeightInnerOverpack[kg/mol]
 0.025542222222222222222
 constant
 DeltaPotentialDueToRadiolysis[V]
 **
 constant
DecayingConstantRadiolysis[1/yr]
**ENDOPR
**
**
             ***>>> SEISMO <<<***
**
  mam 01/14/00 Seed only for random numbers used by samplehazardcurve().
**
**
                It should be constant as it is used only once.
constant
SeedForRandomNumberForSEISMO
505187067.0
```

Mar 3 08:38:11 2000



ri Mar 3 08:38:11 2000

153 1397 Page 15

\* \* hazardcurve SeismicHazardCurveforSEISMO 1.00 180.0 2.00 500.0 3.00 1200.0 4.00 2400.0 5.00 4400.0 6.00 7800.0 7.00 11000.0 8.00 20000.0 9.00 30000.0 10.00 44000.0 \*\* constant WeightPercentageOfRockFallThatHitsWPforSEISMO constant WeightOfWPforSEISMO[N] 1.27D05 \*\* constant WPModulusOfElasticityforSEISMO[Pa] \*\* ∵mal ModulusOfElasticityforSEISM( Pa] ν - <sup>η</sup> 4.14D10 ż \*\* constant WPPoissonRatioforSEISM0[] \* \* normal RockPoissonRatioforSEISMO[] 0.15, 0.25 \* \* constant RockFallingDistanceforSEISMO[m] \*\* constant WPFallingDistanceforSEISMO[m] \* \* iconstant WPNumberofSupportPairforSEISMO \*\* constant WPSupportStiffnessforSEISMO[pa\*m] constant DistributionJointSpacinglforSEISMO constant DistributionJointSpacing2forSEISMO constant DistributionJointSpacing3forSEISMO

\*\*

\*\*

\* \*

i Mar 3 08:38:11 2000



5.0D-03 \*\* constant DistributionJointSpacing4forSEISMO 0.629D0 \*\* constant DistributionJointSpacing5forSEISMO 0.356D0 \*\* normal SEISMOJointSpacing1[m] 0.466, 0.600 \*\* normal SEISMOJointSpacing2[m] 0.333 0.466 \*\* normal SEISMOJointSpacing3[m] 0.20, 0.333 \*\* normal SEISMOJointSpacing4[m] 0.06, 0.20 \*\* normal SEISMOJointSpacing5[m] 0.03, 0.06 \*\* \* \* 5/28/1998 tpa3.2 new value (smh) \*\* constantWPUltimateStrength[N/m^2] 4.5D08 \* \* constant GrainDensityforTSw2SEISMO[] 2.55 \*\* \*\* 5/28/1998 tpa3.2 new values next 60 parameters(replacing seismo.dat) \*\* constant FractionAreaForGroundMotion1 0.05 \*\* constantFractionAreaForGroundMotion2 0.12 \*\* constant FractionAreaForGroundMotion3 0.17 \* \* constant FractionAreaForGroundMotion4 0.23 \* \* constant FractionAreaForGroundMotion5 0.28 \*\* constant FractionAreaForGroundMotion6 0.34



\*\*

ri Mar 3 08:38:11 2000



constant FractionAreaForGroundMotion7 0.4 \*\* constant FractionAreaForGroundMotion8 0.46 \*\* constant FractionAreaForGroundMotion9 0.5 \*\* constant FractionAreaForGroundMotion10 0.54 \*\* \*\* rwr 7/8/98 modify the VerticalExtentOfRockFall names by adding "\_" constant VerticalExtentOfRockFall1\_1[m] 0.0 \*\* constant. VerticalExtentOfRockFall1\_2[m] 0.0 \* \* constantVerticalExtentOfRockFall1\_3[m] 0.0 \*\* constantVerticalExtentOfRockFall1\_4[m] 0.0 \*\* constantVerticalExtentOfRockFall1\_5[m] 0.0 \*\* constant VerticalExtentOfRockFall1\_6[m] 0.0 \*\* constant VerticalExtentOfRockFall1\_7[m] 0.0 \*\* constant VerticalExtentOfRockFall1\_8[m] 0.0 constantVerticalExtentOfRockFall1\_9[m] 0.0 \*\* constant VerticalExtentOfRockFall1\_10[m] 0.0 \*\* uniform VerticalExtentOfRockFall2\_1[m] 0.5 0.6 \*\* uniform VerticalExtentOfRockFall2\_2[m] 0.5 1.0 \* \*



VerticalExtentOfRockFall2\_3[m]

uniform

uniform

156

Page

18

397

0.5 1.1 \*\* uniform VerticalExtentOfRockFall2\_4[m] 0.5 1.2 \*\* uniform VerticalExtentOfRockFall2\_5[m] 0.5 1.3 \*\* uniform VerticalExtentOfRockFall2\_6[m] 0.5 1.4 \* \* uniform VerticalExtentOfRockFall2\_7[m] 0.5 1.45 \*\* uniform VerticalExtentOfRockFall2\_8[m] 0.5 1.5 \*\* uniform VerticalExtentOfRockFall2\_9[m] 0.5 1.65 \*\* uniform VerticalExtentOfRockFall2\_10[m]  $0.5 \ 1.8$ \*\* uniform VerticalExtentOfRockFall3\_1[m] 0.5 1.0 \* \* uniform VerticalExtentOfRockFall3\_2[m] 0.5 2.0 \*\* uniform VerticalExtentOfRockFall3\_3[m] 0.5 2.5 \*\* uniform VerticalExtentOfRockFall3\_4[m] 0.5 3.0 \* \* uniform VerticalExtentOfRockFall3\_5[m] 0.5 3.5 \*\* uniform VerticalExtentOfRockFall3\_6[m] 0.5 4.0 \*\* uniform VerticalExtentOfRockFall3\_7[m] 0.5 4.5 \*\* uniform VerticalExtentOfRockFall3\_8[m] 0.5 5.0 \* \*

VerticalExtentOfRockFall3\_9[m] 0.5 5.7 \*\* uniform VerticalExtentOfRockFall3\_10[m] \*\* uniform VerticalExtentOfRockFall4\_1[m] \*\* uniform VerticalExtentOfRockFall4\_2[m] 0.5 5.5 \*\* uniform VerticalExtentOfRockFall4\_3[m] \*\* uniform VerticalExtentOfRockFall4\_4[m] 0.5 6.5 \*\* uniform VerticalExtentOfRockFall4\_5[m] \*\* uniform VerticalExtentOfRockFall4\_6[m] \* \* 11 form calExtentC ockFall4 7[m] uniform "ticalF" utOfRockFall4\_8[m] 0.5 8.5 \*\* uniform VerticalExtentOfRockFall4\_9[m] \* \* uniform VerticalExtentOfRockFall4\_10[m] uniform VerticalExtentOfRockFall5\_1[m] \*\* uniform VerticalExtentOfRockFall5\_2[m] \* \* uniform VerticalExtentOfRockFal \_3[m] 0.5 9.7 uniform VerticalExtentOfRockFall5\_4[m] uniform VerticalExtentOfRockFall5\_5[m]

\*\*

ri Mar 3 08:38:11 2000

157 1397 Page 19

```
Janetzke
                                                                                                       158
                                                                              ri Mar  3 08:38:11 2000
                                                                                                      Page
           0.5 10.7
           **
                                                                                                       20
          uniform
          VerticalExtentOfRockFall5_6[m]
          0.5 11.33
          **
         uniform
         VerticalExtentOfRockFall5_7[m]
         0.5 12.0
         uniform
        VerticalExtentOfRockFall5_8[m]
        0.5 12.66
        uniform
        VerticalExtentOfRockFall5_9[m]
       uniform
       VerticalExtentOfRockFall5_10[m]
       0.5 14.0
          5/28/1998 tpa3.2 two now parameters introduced
       **
      **
      constant
      WPYieldPoint[]
      0.002
      * *
     constant
     WPPlasticElongation[]
     **
     **
     **
                 ***>>> EBSREL <<<***
     **
    ** rwr 1/12/00 modified to allow for failure type-specific
                   water contact modes (added a flag for each of
       ** rwr 7/8/98 modify flow model flag
    **
    ** iflag
   ** FlowModelFlag(0=BathTub,1=Flog(hrough)
   iflag
   Water
           ActMode_Initial(0=B)
   0
                                  ub,1=FlowThrough)
  * *
  iflag
  WaterContactMode_Faulting(0=BathTub,1=Pl Through)
 iflag
 WaterC
          ^ 'Mode_Volcanic(0=BathTub,1=FlowThrough)
 1
 **
 iflag
WaterContactMode_SeismicInterval1(0=BathTub,1=FlowThrough)
iflag
WaterContactMode_SeismicInterval2(0=BathTub,1=FlowThrough)
WaterContactMode_SeismicInterval3(0=BathTub,1=FlowThrough)
```

Thu Mar 2 17:21:53 2000

1551

Page

1

exec: We	lcome to TPA Version 4.0beta
	d: Thu Mar 2 17:06:18 2000
REPOSITORY DESIGN	
Subarea Area	Waste Number of WP
# [m^2] 1 723591.3	[MTU] 14200.8 1455
2 784763.0	15303.7 1568
3 390372.0	7564.0 775
4 207581.3	4157.8 426
5 378972.8 6 424872.5	7417.6 760 8305.8 851
$ \begin{array}{rrrrrrrrrrrrrrrrrrrrrrrrrrrrrrrrrrrr$	8305.8 851 3152.5 323
8 393468.9	7944.6 814
Total Area [acre] Total Buried Waste Repository AML [M]	
Specified Global H	Parameters:
Maximum S Number ( Numb Volc Fau Se	<pre>mpliance Period = 10000.0 (yr) Simulation Time = 10000.0 (yr) Of Realizations = 1 per Of Subareas = 8 canism scenario = 1 (yes=1, no=0) alting scenario = 1 (yes=1, no=0) eismic scenario = 1 (yes=1, no=0) Receptor Group = 20.0 (km)</pre>
<pre>**&gt;&gt;&gt; in the inver **&gt;&gt;&gt; (see "CheckN ***&gt;&gt;&gt; NOTE: When ***&gt;&gt;&gt; the maximum ***&gt;&gt;&gt; TimeOfNextV</pre>	<pre>be using the standard chains specified &lt;&lt;&lt;** nt module.</pre>
	n for data = \$TPA_DATA/ n for codes = \$TPA_TEST/
**To modify global	parameters or the path, stop code execution using control-C*
numberofseismiceve	type of event 00 3.00000000000 1.00000000000 2.1.00000000000 2.1.00000000000 2.2.00000000000 2.2.0000000000

298\_4.out

2205.5132215353

		5.0000000			
		1.000000			
		1.0000000			
		2.0000000			
		1.0000000			
		1.0000000			
		2.000000			
		1.0000000			
		1.0000000			
4508.82	13236165	1.0000000	000000		
4561.33	36461503	1.0000000	000000		
4801.29	62062834	1.0000000	000000		
5092.17	74433065	5.0000000	000000		
5260.992	26106975	1.0000000	000000		
5458.73	51798655 :	2.0000000	000000		
5559.53	38707518	1.0000000	000000		
5733.434	48662364 2	2.0000000	000000		
6319.402	24203679	1.0000000	000000		
6623.57	94207524	1.0000000	000000		
6710.812	27184080	1.0000000	000000		
6738.348	87347777	1.0000000	000000		
6756.233	12284267	4.0000000	000000		
6869.342	22126669	2.0000000	000000		
6945.644		1.0000000			
		1.0000000	000000		
		2.0000000	000000		
		2.0000000			
8246.409		2.0000000			
		4.0000000			
8390.123		L.0000000			
8447.394		1.0000000			
8512.848		L.0000000			
8719.564		3.0000000			
9094.972		L.0000000			
9098.450		L.0000000			
9288.951		L.00000000			
9392.997		L.0000000			
9445.084		L.00000000			
9449.866		L.0000000			
9670.270		L.0000000			
9704.995		L.0000000			
9960.234	43120756 4	L.000000C			
	ec: Welcome t started: Thu		7:07:14 20		
	started: Thu		· · · · ·		 
	DESIGN INFORM				 
	rea Wast		er of WP		
subarea Ar # [m^			EI OI WP		
		-	1455		
			1455		
	763.0 1530		1568		
		54.0	775		
		57.8	426		
		7.6	760		
		5.8	851		
		52.5	323		
8 3934	68.9 794	4.6	814		
Total Area [			356.822384		
	Waste [MTU]		58046.7200		
Repository A	ML [MTU/acre	e] = .	79.4175329	92367	
a					
Specified Cl	obal Paramet	erg			

5.0000000000000

140

Page

2

Thu Mar 2 17:21:53 2000

Specified Global Parameters:

Compliance Period = 10000.0 (yr)

298\_4.out

Thu Mar 2 17:21:53 2000



20000.0 (yr) Maximum Simulation Time = Number Of Realizations = 1 Number Of Subareas = 8 Volcanism scenario = 1 (yes=1, no=0) Faulting scenario = 1 (yes=1, no=0)Seismic scenario = 1 (yes=1, no=0) Distance to Receptor Group = 20.0 (km) \*\*>>> CAUTION: CHECKING OF NUCLIDES AND CHAINS IS DISABLED <<<\*\* \*\*>>> You may not be using the standard chains specified <<<\*\* <<<\*\* \*\*>>> in the invent module. \*\*>>> (see "CheckNuclidesAndChains(yes=1,no=0)" in tpa.inp)<<<\*\* \*\*\*>>> NOTE: When running with volcanism, verify that <<<\*\*\* \*\*\*>>> the maximum value of the PDF for parameter <<<\*\*\* \*\*\*>>> TimeOfNextVolcanicEventinRegionOfInterest[yr] is <<<\*\*\* \*\*\*>>> equal to the parameter MaximumTime[yr]. <<<\*\*\* The specified path for data = \$TPA\_DATA/ The specified path for codes = \$TPA\_TEST/ \*\*To modify global parameters or the path, stop code execution using control-C\* Begin test 298\_4 timemax = 20000.000000000 102 numberofseismicevents = type of event time of event, 272.97832275400 3.0000000000000 362.45800399540 1.0000000000000 498.09373914336 1.0000000000000 965.71605478642 1.0000000000000 977.22673617891 1.0000000000000 1003.08068657299 2.000000000000000 1210.1794339875 2.0000000000000 1251.3587029011 1.0000000000000 1.0000000000000 1645.8106397230 1.0000000000000 1832.7753093646 2059.0448563356 2.00000000000000 2205.5132215353 5.0000000000000 2920.2966930581 1.0000000000000 2942.7691542551 1.00000000000000 2.00000000000000 3110.0422874438 3121.2418605975 1.00000000000000 3476.2235306517 1.0000000000000 3497.8539453465 2.00000000000000 3506.4742071487 1.00000000000000 3969.6745230919 1.00000000000000 4508.8213236165 1.00000000000000 1.00000000000000 4561.3336461503 4801.2962062834 1.0000000000000 5092.1774433065 5.0000000000000 5260.9926106975 1.00000000000000 5458.7351798655 2.00000000000000 5559.5338707518 1.0000000000000 5733.4348662364 2.0000000000000 6319.4024203679 1.00000000000000 6623.5794207524 1.0000000000000 6710.8127184080 1.00000000000000 6738.3487347777 4.00000000000000 6756.2312284267 6869.3422126669 2.0000000000000

298 4.out

	and a second	an a
	気ががく 日本 定論論 おえ しつせつ	Thu Mar 2 17:21:53 2000
	있는 동안에 가지 것을 알았을 것 동생 문화하는 것이다.	
: 		그는 것 같은 것 같은 것을 하는 것 같아. 가지 않는 것 같아.

	162	h-
$\left( \right)$	Page	577
	4	i

298\_4.out

Thu Mar 2 17:21:53 2000

163

Page

5

\$97

Listing for Ron Janetzke Thu Mar 2 17:21:
19030.372730702 2.00000000000 19156.785127639 2.00000000000 19997.477746333 4.00000000000
exec: Welcome to TPA Version 4.0beta Job started: Thu Mar 2 17:08:05 2000
REPOSITORY DESIGN INFORMATION         Subarea       Area       Waste       Number of WP         #       [m^2]       [MTU]         1       723591.3       14200.8       1455         2       784763.0       15303.7       1568         3       390372.0       7564.0       775         4       207581.3       4157.8       426         5       378972.8       7417.6       760         6       424872.5       8305.8       851         7       163938.3       3152.5       323         8       393468.9       7944.6       814
Total Area [acre] = 856.82238463061 Total Buried Waste [MTU] = 68046.720000000 Repository AML [MTU/acre] = 79.417532992367
Specified Global Parameters:
Compliance Period = 10000.0 (yr) Maximum Simulation Time = 40000.0 (yr) Number Of Realizations = 1 Number Of Subareas = 8 Volcanism scenario = 1 (yes=1, no=0) Faulting scenario = 1 (yes=1, no=0) Seismic scenario = 1 (yes=1, no=0) Distance to Receptor Group = 20.0 (km)
<pre>**&gt;&gt;&gt; CAUTION: CHECKING OF NUCLIDES AND CHAINS IS DISABLED &lt;&lt;&lt;** **&gt;&gt;&gt; You may not be using the standard chains specified &lt;&lt;&lt;** **&gt;&gt;&gt; in the invent module. </pre>
***>>> NOTE: When running with volcanism, verify that <<<*** ***>>> the maximum value of the PDF for parameter <<<*** ***>>> TimeOfNextVolcanicEventinRegionOfInterest[yr] is <<<*** ***>>> equal to the parameter MaximumTime[yr]. <<<***
The specified path for data = \$TPA_DATA/ The specified path for codes = \$TPA_TEST/
**To modify global parameters or the path, stop code execution using control-C* $\star$
Begin test 298_4 timemax = 40000.000000000 numberofseismicevents = 217 time of event, type of event 272.97832275400 3.00000000000 362.45800399540 1.00000000000 498.09373914336 1.00000000000

498.09373914336 1.0000000000000 965.71605478642 1.0000000000000 977.22673617891 1.00000000000000 1003.08068657299 2.0000000000000 2.0000000000000 1210.17943398751251.3587029011 1.0000000000000

298\_4.out

$\begin{array}{l} 1645.8106397230\\ 1832.7753093646\\ 2059.0448563356\\ 2205.5132215353\\ 2920.2966930581\\ 2942.7691542551\\ 3110.0422874438\\ 3121.2418605975\\ 3476.2235306517\\ 3497.8539453465\\ 3506.4742071487\\ 3969.6745230919\\ 4508.8213236165\\ 4561.3336461503\\ 4801.2962062834\\ 5092.1774433065\\ 5260.9926106975\\ 5458.7351798655\\ 5559.5338707518\\ 5733.4348662364\\ 6319.4024203679\\ 6623.5794207524\\ 6710.8127184080\\ 6738.3487347777\\ 6756.2312284267\\ 6869.3422126669\\ 6945.6440455501\\ 7736.7108489231\\ 7893.8014272904\\ 8230.3626344728\\ 8246.4099730172\\ 8380.6207929396\\ 8390.1234786947\\ 8447.3947587895\\ 8512.8487937838\\ 8719.5645594142\\ 9094.9721925817\\ 9098.4504295357\\ 9288.9515003996\\ 9392.9972727062\\ 9445.0841218737\\ 9449.8669910619\\ 9670.2708083417\\ 9704.9955634218\\ 9960.2343120756\\ 10038.0839700093\\ 10071.9593835673\\ 10114.9093561105\\ 10378.2531034265\\ 10533.5408916117\\ 10565.369746256\\ 11747.434371838\\ 11830.547045304\\ 11931.762617686\\ 12248.897842403\\ 12559.656707622\\ 12808.480084429\\ 12998.936815836\\ 12999.312532375\\ 13007.581710428\\ 13193.830171520\\ 13193.92764902\\ 13379.541473932\\ 1339.631182236\\ \end{array}$	$\begin{array}{c} 1.000000000000\\ 1.000000000000\\ 2.0000000000000\\ 3.0000000000000\\ 1.0000000000000\\ 3.0000000000000\\ 1.0000000000000\\ 3.0000000000000\\ 1.0000000000000\\ 1.0000000000$
13392.633182236 13393.829024841	3.0000000000000000000000001.00000000000

298\_4.out

Thu Mar 2 17:21:53 2000

164,

Page

13455.071089581 13468.417300285 13484.891972432 14189.579287419 14514.538826096 14675.912483313 15278.787405602 15750.829297722 15843.523182201 15956.554363771 16039.641423227 16500.731884403 16824.099079180 16830.974435082 17186.755536702 17303.723880599 17405.992041175 17608.420931993 17703.390404059 17880.621501628 17921.667985543 17925.588267543 17925.588267543 17925.588267543 17925.588267543 17925.68006019 18558.150441573 18909.127140987 19030.372730702 19156.785127639 19997.477746333 20145.785506184 20371.109040860 20451.770731438 20497.157208918 20760.994248007 20807.541220307 21028.204733707 21091.706111548 21143.772146482 21296.103462087 21513.597692592 21717.264144356 22017.070098507 22045.006233886 22067.893890786 22343.227470293 22418.532186233 22805.628653739 22869.752220660 22870.800643252 23039.832016080 23189.507432405 23323.361216116 23367.882325927 23681.374160940 23978.006028840 24147.052675623 24170.516301882 24182.781427895 24196.991588917 24497.888275908	$\begin{array}{c} 1.00000000000\\ 3.00000000000\\ 1.00000000000\\ 1.0000000000$
24170.516301882 24182.781427895 24196.991588917 24497.888275908	$\begin{array}{c} 1,000000000000\\ 2,000000000000\\ 2,000000000000\\ 1,000000000000\end{array}$

298\_4.out

Thu Mar 2 17:21:53 2000

165/

Page

Thu Mar 2 17:21:53 2000

166 Page

8

, 397

25755.925030897 25828.324633371 26270.090312603 26578.744871481 26737.517370866 26767.894552853 27357.006504444 27364.389039957 27450.159166000 27639.871584176 27956.853387504 28037.473973738 28002.616403646 28359.284402162 28412.888571859 28605.874278123 28696.572261488 2818.351670868 29201.738933273 29349.621652918 29409.414271779 29494.192064442 30062.052188191 30106.226818583 30245.181318294 3052.860306781 30546.157532280 30657.241972090 30855.274829212 30965.135562367 31694.907985741 31797.997093813 31799.068782464 32062.559755975 32319.115916529 3225.575258263 32426.686595311 32485.840239341 32610.688909091 32684.302070650 32790.774525350 32920.127215301 33347.810078637 3410.178734075 33622.709183970 33688.891590496 34047.984807566 34047.984807566 34047.984807566 34047.984807566 34047.984807566 34047.984807566 34047.984807566 34047.984807566 34047.984807566 34047.984807566 34047.984807566 34047.984807566 34047.984807566 34047.984807566 34047.984807566 34047.984807566 34047.984807566 34047.984807566 34047.984807566 34047.984807566 34047.984807566 34047.984807566 34047.984807566 34047.984807566 34047.984807566 34047.984807566 34047.984807566 34047.984807566 34047.984807566 34047.984807566 34047.984807566 34047.984807566 34047.984807566 34047.984807566 34047.984807566 34047.984807566 34047.984807566 34047.984807566 34047.984807566 34047.984807566 34047.984807566 34047.984807566 34047.984807566 34047.984807566 34047.984807566 34047.984807566 34047.984807566 34047.984807566 34047.984807566 34047.984807566 34047.984807566 34047.984807566 34047.984807566 34047.984807566 34047.984807566 34047.984807566 34047.984807566 34047.984807566 34047.984807566 34047.984807566 34047.984807566 34047.984807566	2.000000000000000000000000000000000000
35391.291392619 35580.982109675 35604.363676961 35678.808264553	$\begin{array}{c} 1.0000000000000\\ 1.0000000000000\\ 1.0000000000$

298\_4.out

Thu Mar 2 17:21:53 2000



36742.790457036       4.000000000000         37526.631882676       1.00000000000         37542.989426298       5.0000000000         38576.804793533       1.00000000000         38606.86237777       1.00000000000         38844.054316736       1.00000000000         38856.568323120       10.0000000000         39120.098073723       1.00000000000         39283.736054082       2.00000000000         39552.013959204       1.00000000000         39588.308872263       3.00000000000         39726.035213143       2.00000000000			
exec: Welcome to TPA Version 4.0beta Job started: Thu Mar 2 17:08:25 2000			
REPOSITORY DESIGN INFORMATION         Subarea       Area       Waste       Number of WP         #       [m^2]       [MTU]         1       723591.3       14200.8       1455         2       784763.0       15303.7       1568         3       390372.0       7564.0       775         4       207581.3       4157.8       426         5       378972.8       7417.6       760         6       424872.5       8305.8       851         7       163938.3       3152.5       323         8       393468.9       7944.6       814    Total Area [acre] = 856.82238463061 Total Buried Waste [MTU] = 68046.720000000			
Repository AML [MTU/acre] = 79.417532992367			
Specified Global Parameters:			
Compliance Period = 10000.0 (yr) Maximum Simulation Time = 70000.0 (yr) Number Of Realizations = 1 Number Of Subareas = 8 Volcanism scenario = 1 (yes=1, no=0) Faulting scenario = 1 (yes=1, no=0) Seismic scenario = 1 (yes=1, no=0) Distance to Receptor Group = 20.0 (km)			
<pre>**&gt;&gt;&gt; CAUTION: CHECKING OF NUCLIDES AND CHAINS IS DISABLED &lt;&lt;&lt;** **&gt;&gt;&gt; You may not be using the standard chains specified &lt;&lt;&lt;** **&gt;&gt;&gt; in the invent module. &lt;&lt;&lt;&lt;** **&gt;&gt;&gt; (see "CheckNuclidesAndChains(yes=1,no=0)" in tpa.inp)&lt;&lt;&lt;**</pre>			
***>>> NOTE: When running with volcanism, verify that <<<*** ***>>> the maximum value of the PDF for parameter <<<*** ***>>> TimeOfNextVolcanicEventinRegionOfInterest[yr] is <<<*** ***>>> equal to the parameter MaximumTime[yr]. <<<***			
The specified path for data = \$TPA_DATA/ The specified path for codes = \$TPA_TEST/			
**To modify global parameters or the path, stop code execution using control-C* $\star$			
Begin test 298_4			

timemax = 70000.00 numberofseismicevents	0000000 = 381
time of event, type 272.97832275400	of event 3.000000000000000000000000000000000000
362.45800399540 498.09373914336	1.0000000000000000000000000000000000000
965.71605478642	1.00000000000000
977.22673617891 1003.08068657299	1.00000000000000000002.0000000000000000
1210.1794339875 1251.3587029011	$\begin{array}{c} 2.000000000000\\ 1.000000000000 \end{array}$
1645.8106397230 1832.7753093646	$\begin{array}{c} 1.0000000000000\\ 1.00000000000000 \end{array}$
2059.0448563356 2205.5132215353	2.0000000000000 5.000000000000000
2920.2966930581 2942.7691542551	$\begin{array}{c} 1.0000000000000\\ 1.000000000000000 \end{array}$
3110.0422874438 3121.2418605975	2.000000000000 1.00000000000000
3476.2235306517 3497.8539453465	$\begin{array}{c} 1.0000000000000\\ 2.000000000000000 \end{array}$
3506.4742071487 3969.6745230919	1.0000000000000000000000000000000000000
4508.8213236165 4561.3336461503	$\begin{array}{c} 1.0000000000000\\ 1.0000000000000000 \end{array}$
4801.2962062834 5092.1774433065	1.0000000000000000005.00000000000000000
5260.9926106975 5458.7351798655	1.0000000000000000002.00000000000000000
5559.5338707518 5733.4348662364	1.0000000000000000000000000000000000000
6319.4024203679 6623.5794207524	1.0000000000000000000000000000000000000
6710.8127184080 6738.3487347777	1.0000000000000000000000000000000000000
6756.2312284267 6869.3422126669	4.0000000000000000000000000000000000000
6945.6440455501 7736.7108489231	$\begin{array}{c} 1.00000000000000\\ 1.0000000000000000\\ \end{array}$
7893.8014272904 8230.3626344728	2.0000000000000000000000000000000000000
8246.4099730172 8380.6207929396	2.0000000000000000000000000000000000000
8390.1234786947 8447.3947587895	1.000000000000000000000000000000000000
8447.3947387895 8512.8487937838 8719.5645594142	$\begin{array}{c} 1.000000000000000000000000000000000000$
9094.9721925817 9098.4504295357	1.0000000000000000000000000000000000000
9288.9515003996 9392.9972727062	1.0000000000000000000000000000000000000
9392.9972727082 9445.0841218737 9449.8669910619	1.000000000000000000000000000000000000
9670.2708083417 9704.9955634218	$\begin{array}{c} 1.000000000000000000000000000000000000$
9704.9953034218 9960.2343120756 10038.0839700093	4.00000000000000
10071.9593835673	1.0000000000000000000000000000000000000
10114.9093561105 10378.2531034265 10523.5408916117	3.000000000000000000000000000000000000
10533.5408916117 10565.369746256 11747.424271028	1.0000000000000000000000000000000000000
11747.434371838 11830.547045304 11931.762617686	1.0000000000000 2.0000000000000 1.0000000000
11,01,0201,000	T.000000000000000000000000000000000000

298\_4.out

Thu Mar 2 17:21:53 2000

168

Page

10

12248.897842403 1.0000000000000 12559.656707622 1.0000000000000 12808.480084429 1.0000000000000 12998.936815836 1.0000000000000 12999.312532375 1.00000000000000 13007.581710428 2.0000000000000 2,00000000000000 13193.830171520 13193.922764902 1.0000000000000 13379.541473932 1.0000000000000 13392.633182236 3.0000000000000 13393.829024841 1.0000000000000 13455.071089581 1.0000000000000 13468.417300285 3.0000000000000 13484.891972432 1 00000000000000 14189.579287419 1.00000000000000 14514.538826096 1.0000000000000 14675.912483313 1.0000000000000 15278.787405602 3.0000000000000 15750.829297722 10.0000000000000 15843.523182201 4.00000000000000 15956.554363771 6.0000000000000 16039.641423227 1.0000000000000 2.00000000000000 16500.731884403 16824.099079180 2.00000000000000 16830.974435082 1.0000000000000 17186.755536702 1.0000000000000 17303.723880599 2.0000000000000 17405.992041175 7.0000000000000 17608.420931993 1.00000000000000 17703.390404059 1.0000000000000 17880.621501628 1.0000000000000 17921.667985543 1.0000000000000 17925.588267543 3.0000000000000 17942.190457179 3.0000000000000 18273.663006019 1.0000000000000 18558.150441573 1.0000000000000 18909.127140987 1,0000000000000 2.0000000000000 19030.372730702 19156.785127639 2.00000000000000 19997.477746333 4.00000000000000 20145.785506184 2.0000000000000 20371.109040860 1.0000000000000 20451.770731438 1.0000000000000 20497.157208918 1.0000000000000 20760.994248007 1.0000000000000 20807.541220307 1.0000000000000 21028.204733707 2.0000000000000 21091.706111548 2.0000000000000 21143.772146482 3.0000000000000 21296.103462087 1.0000000000000 21513.597692592 1.0000000000000 21717.264144356 1.0000000000000 22017.070098507 3.0000000000000 22045.006233886 1.0000000000000 22067.893890786 1.00000000000000 22343.227470293 1.0000000000000 22418.532186233 2.0000000000000 22805.628653739 1.0000000000000 22869.752220660 1.0000000000000 22870.800643252 1.0000000000000 23039.832016080 23189.507432405 6.0000000000000 23323.361216116 1.0000000000000 23367.882325927 1.0000000000000 23681.374160940 1.0000000000000

298 4.out

Thu Mar 2 17:21:53 2000

169

Page

23978.006028840 24147.052675623 24170.516301882 24182.781427895 24196.991588917 24497.88275908 24573.269356308 24727.385996645 25085.108824224 25196.518990564 25243.013757026 25755.925030897 25828.324633371 2677.090312603 26578.744871481 26737.517370866 26767.894552853 27357.006504444 27364.389039957 27450.159166000 27639.871584176 27956.853387504 28037.473973738 28302.616403646 28359.284402162 28412.888571859 28605.874278123 28696.572261488 28818.351670868 29201.738933273 29349.621652918 29409.414271779 29494.192064442 30062.052188191 30106.226818583 30245.181318294 3052.860306781 30546.157532280 30621.776518389 30657.241972090 30855.274829212 30965.135562367 31694.907985741 31797.997093813 31799.06878246 32062.559755975 32319.115916529 32325.575258263 32426.686595311 32485.840239341 3264.302070650 32790.774525350 32920.127215301 33347.810078637 33410.178734075 33622.70918370 3262.70918370 3347.810078637 33410.178734075 33622.70918370 33688.891590496 34047.984807566 34532.852232807 34609.699328872	$\begin{array}{c} 1.000000000000\\ 1.000000000000\\ 1.0000000000$
33688.891590496 34047.984807566 34532.852232807	2.00000000000000000001.0000000000000000

Thu Mar 2 17:21:53 2000

298\_4.out

170

Page

1*2* 

| 39)

Thu Mar 2 17:21:54 2000

171/397

Page

13

298\_4.out

Thu Mar 2 17:21:54 2000

298\_4.out

59851.517744438	1.000000000000		
59917.873890297	1.000000000000		
59934.845181132	1.00000000000		
59983.408488031	2.000000000000		
60038.863288037	1.000000000000		
60101.476196796	1.000000000000		
60400.338634237	3.000000000000		
60505.499949589	1.00000000000		
60632.029418181	2.00000000000		
60725.406470970	2.00000000000		
60853.553527868	2.000000000000		
61198.166783443	1.000000000000		
61300.023361179	1.00000000000		
61676.980587037	1.00000000000		
62125.196887954	2.000000000000		
62318.526701774	1.000000000000		
62405.333875728	1.00000000000		
62573.127830340	1.000000000000		
62620.957722428	1.00000000000		
62989.805365712	1.000000000000		
63122.044421111	1.00000000000		
63167.379464683	1.000000000000		
63174.053151838	3,00000000000		
63407.562664300	3.000000000000		
63418.651730315	1.00000000000		
63450.464981391	1.00000000000		
63721.164433885	3.00000000000		
63811.805657421	1.000000000000		
63873.221588152	1.000000000000		
64046.557835563	1.00000000000		
64403.593336938	1.000000000000		
64591.873292556	1.00000000000		
64595.889595548	2.00000000000		
64947.625867328	1.00000000000		
65095.674596012	2.000000000000		
65113.792563608	1.000000000000		
65194.388924016	1,00000000000		
65265.216223738	3.000000000000		
65327.604665974	4.00000000000		
66658.223805364	1.00000000000		
66845.941536231	2.00000000000		
66989.355039547	1.000000000000		
67107.613729049	1.000000000000		
67129,990027629	1.000000000000		
67333.950896896	1.000000000000		
67533.977635743	3.00000000000		
67548.064752741	4.000000000000		
67586.363003015	1.00000000000		
67619.692075372	1.00000000000		
68010.878449956	1.000000000000		
68064.584550875	1.000000000000		
68295.020293615	3.000000000000		
68852.877407896	1.00000000000		
68906.297263692	1.000000000000		
69278.851259359	1.000000000000		
69469.609190003	2.00000000000		
69723.603738666	2.00000000000		
69745.881857773	1.00000000000		
69902.094050183	4.0000000000000		
exec: Welcome to TPA Version 4.0beta			
oversion 4.0Deta Job started: Thu Mar 2 17:08:50 2000			
JOD Started: Thu Mar 2 1/:08:50 2000			
REPOSITORY DESIGN INFO			

REPOSITORY DESIGN INFORMATION Subarea Area Waste Number of WP

298\_4.out

Thu Mar 2 17:21:54 2000

173

Page

15

Thu Mar 2 17:21:54 2000



# [m^2] [MTU] 723591.3 14200.8 1455 1 1568 2 784763.0 15303.7 3 390372.0 7564.0 775 207581.3 4 4157.8 426 5 378972.8 7417.6 760 6 8305.8 424872.5 851 7 163938.3 3152.5 323 8 393468.9 7944.6 814 Total Area [acre] 856.82238463061 Total Buried Waste [MTU] = 68046.72000000 Repository AML [MTU/acre] = 79.417532992367 Specified Global Parameters: Compliance Period = 10000.0 (yr) Maximum Simulation Time = 100000.0 (yr) Number Of Realizations = 1 Number Of Subareas = 8 Volcanism scenario = 1 (yes=1, no=0)Faulting scenario = 1 (yes=1, no=0)1 (yes=1, no=0) Seismic scenario = Distance to Receptor Group = 20.0 (km) \*\*>>> CAUTION: CHECKING OF NUCLIDES AND CHAINS IS DISABLED <<<\*\* \*\*>>> You may not be using the standard chains specified <<<\*\* \*\*>>> in the invent module. <<<\*\* \*\*>>> (see "CheckNuclidesAndChains(yes=1,no=0)" in tpa.inp)<<<\*\* \*\*\*>>> NOTE: When running with volcanism, verify that <<<\*\*\* \*\*\*>>> the maximum value of the PDF for parameter <<<\*\*\* \*\*\*>>> TimeOfNextVolcanicEventinRegionOfInterest[yr] is <<<\*\*\* \*\*\*>>> equal to the parameter MaximumTime[yr]. <<<\*\*\* The specified path for data = \$TPA\_DATA/ The specified path for codes = \$TPA\_TEST/ \*\*To modify global parameters or the path, stop code execution using control-C\* Begin test 298\_4  $1\overline{0}0000.000000000$ timemax = numberofseismicevents = 557 type of event time of event, 272.97832275400 3.0000000000000 362.45800399540 1.00000000000000 498.09373914336 1.0000000000000 965.71605478642 1.0000000000000 977.22673617891 1.0000000000000 1003.08068657299 2.0000000000000 1210.1794339875 2.00000000000000 1251.3587029011 1.0000000000000 1645.8106397230 1.0000000000000 1832.7753093646 1.0000000000000 2059.0448563356 2.0000000000000 2205.5132215353 5.0000000000000 2920.2966930581 2942.7691542551 1.000000000000000 3110.0422874438 2.0000000000000 3121.2418605975 1.0000000000000 3476.2235306517 

298\_4.out

298\_4.out

Thu Mar 2 17:21:54 2000

175 Page

Thu Mar 2 17:21:54 2000

176

Page

18

657

298\_4.out

298\_4.out

Thu Mar 2 17:21:54 2000

177/397

Page

39490.634717115 39552.013959204 39588.308872263 39611.095473936 39726.035213143 40377.249967715 40790.136239534 40911.778904322 41000.100672722 41144.340185401 41177.908692378 41285.998062378 41285.998062378 41503.525295499 41667.481795737 41858.938723429 41930.929839211 42055.506255705 42058.051167615 42571.147460899 42643.353035409 42924.613342218 42979.576208349 43102.042192112 43196.690003374 43593.952159207 43839.094761058 43965.656485633 44372.782165557 4450.815422835 44512.408517256 44596.310217205 44550.539543899 44961.184962699 45173.601691949 45182.116288754 45596.529349446 45705.44187295 45596.529349446 45705.44187295 45967.165873490 46059.811687894 46335.690071477 46411.674931063 46576.598827828 46965.837773297 47073.962503037 47203.189967022 47244.679051787 4762.158953290 47854.558863465 8040.423925206 48906.240400298 48112.274919854 48213.668758122 48280.323447221	$\begin{array}{c} 2.0000000000000\\ 1.0000000000000\\ 3.0000000000000\\ 2.0000000000000\\ 2.0000000000$
47627.941355150 47662.158953290 47854.558863465 48040.423925206 48096.240400298 48112.274919854 48213.668758122	$\begin{array}{c} 1.000000000000\\ 1.000000000000\\ 2.000000000000\\ 2.000000000000\\ 1.000000000000\\ 3.000000000000\\ 3.0000000000000\\ \end{array}$

298\_4.out

Thu Mar 2 17:21:54 2000

178/397

Page

Thu Mar 2 17:21:54 2000

397

ାମ୍ମ Page

21

298\_4.out

71458.402435146         1.00000000000           71488.343689411         1.0000000000000	71632.1197123331.00000000000071702.7421085811.00000000000071787.9133805431.00000000000072158.2725302823.00000000000072336.4073866361.000000000000	71632.1197123331.00000000000071702.7421085811.00000000000071787.9133805431.00000000000072158.2725302823.000000000000	71488.343689411	1.00000000000000
	71488.3436894111.00000000000071627.2420306801.00000000000071632.1197123331.00000000000071702.7421085811.00000000000071787.9133805431.00000000000072158.2725302823.0000000000072336.4073866361.000000000000	$\begin{array}{llllllllllllllllllllllllllllllllllll$	69902.094050183 70024.902391656 70182.119490131 70454.586555059 70869.030505667 70888.092994324	$\begin{array}{c} 4 \\ . 00000000000000 \\ 1 \\ . 000000000000$

180

Page

22

Thu Mar 2 17:21:54 2000

Thu Mar 2 17:21:54 2000

181

Page

23

$74588.919463774 \\74662.014489123 \\74716.159192225 \\74729.905109912 \\74948.681173181 \\75013.304199157 \\75187.277748475 \\75326.665658710 \\75351.379985542 \\75395.852341666 \\75452.389256115 \\75521.908380152 \\75677.961473335 \\75730.860635174 \\75940.421329009 \\76050.327319253 \\76108.873190116 \\76263.743961355 \\76486.944475398 \\76559.929655662 \\76659.309155106 \\76836.844077305 \\77120.382656299 \\77272.157554409 \\77563.064712991 \\77756.3064712991 \\77756.37529493 \\7756.3054719106 \\77759.514783320 \\77796.37529493 \\77840.758730509 \\78115.610922354 \\78277.135437655 \\78499.560991818 \\78576.685587346 \\78606.557782596 \\78620.911505945 \\78659.801730584 \\78929.095652921 \\78950.471467355 \\78499.560991818 \\78576.685587346 \\78606.557782596 \\78620.911505945 \\78659.801730584 \\78950.471467355 \\79493.377662148 \\79672.525710137 \\79899.457775091 \\79923.141547137 \\79941.737500513 \\80138.25633603 \\80180.646224607 \\80308.832874736 \\80506.466104716 \\80510.936094229 \\80558.712581034 \\80567.495466080 \\80656.948584823 \\80660.679821051 \\80957.442389455 \\81522.666651511 \\81708.606419417 \\81958.120754561 \\82398.566549287 \\82646.833631144$	$\begin{array}{c} 1.000000000000\\ 3.000000000000\\ 1.000000000000\\ 1.0000000000$
81708.606419417 81958.120754561 82261.495709681 82398.566549287	$\begin{array}{c} 2.000000000000\\ 1.0000000000000\\ 2.0000000000000\\ 1.00000000000000\\ \end{array}$

298\_4.out

Thu Mar 2 17:21:54 2000

182/357 (Page)

*2*4

298\_4.out

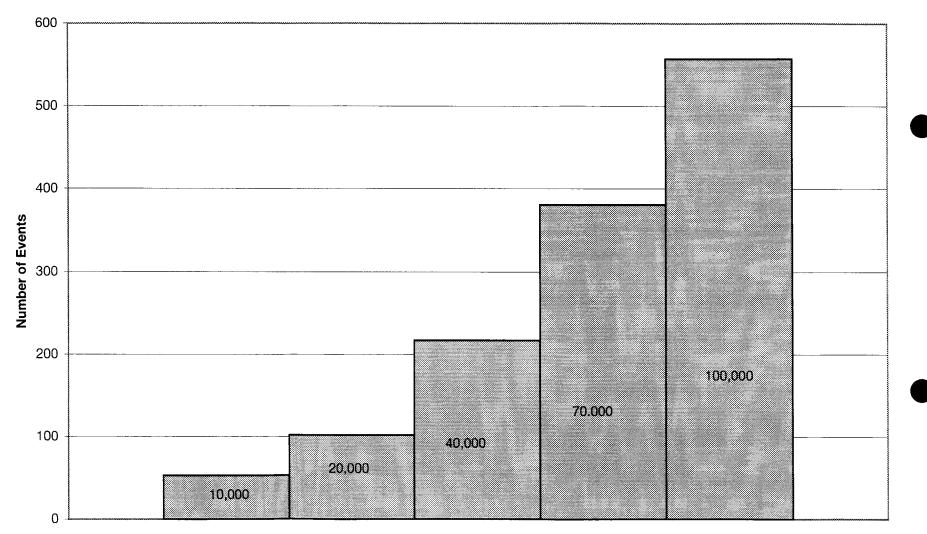
Thu Mar 2 17:21:54 2000

183 age 397

Page

	1 0000000000000000000000000000000000000
96665.765890515	1.00000000000000
96984.238805632	2.0000000000000
97022.510729934	1.00000000000000
97058.645821090	1.0000000000000
97503.710084431	2.00000000000000
97511.855669798	2.00000000000000
97685.510891860	1.0000000000000
97730.757880691	1.0000000000000
97916.436291866	2.0000000000000
97927.104684347	1.0000000000000
97964.234356099	2.0000000000000
98170.174254800	2.0000000000000
98513.299700959	1.000000000000000000000000000000000000
98878.696121260	1.00000000000000
99043.627308201	1.000000000000000000000000000000000000
99074.421095191	1.000000000000000000000000000000000000
99349.233086917	2.0000000000000
99619.341172723	1.00000000000000
99638,826672845	2.00000000000000
99726.631911713	2.00000000000000

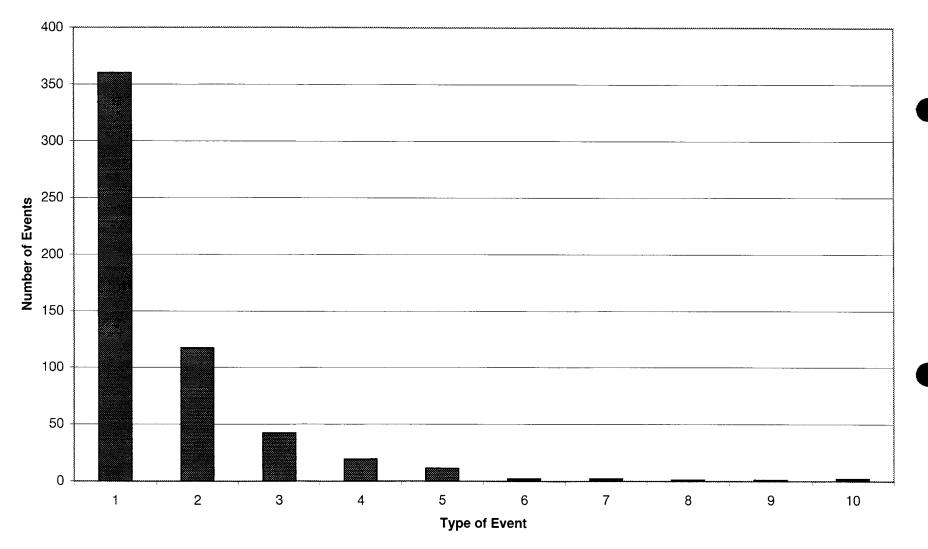
TPA Test 298\_4



Time of Simulation

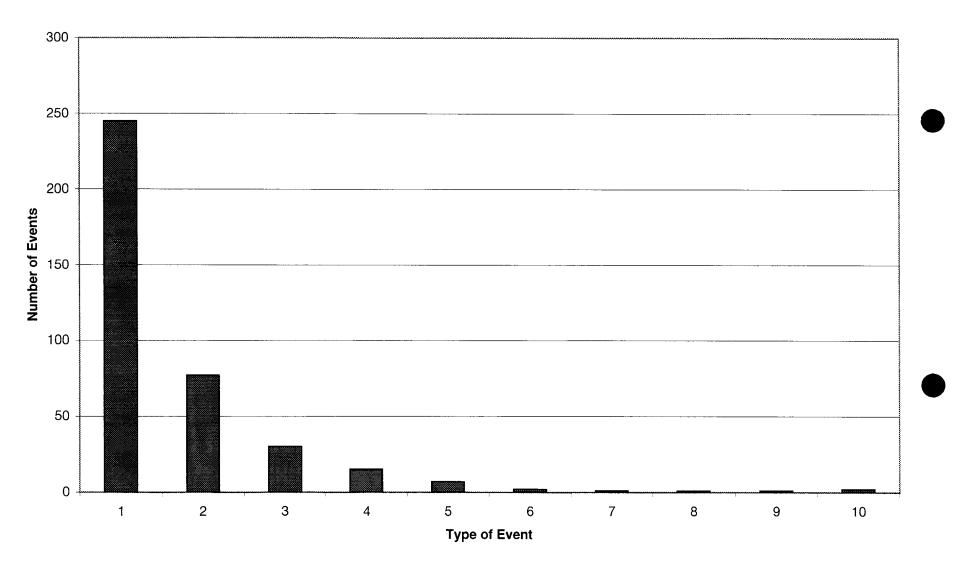
6.56 N.81

## TPA SCR 298\_4 Test TPI = 100,000

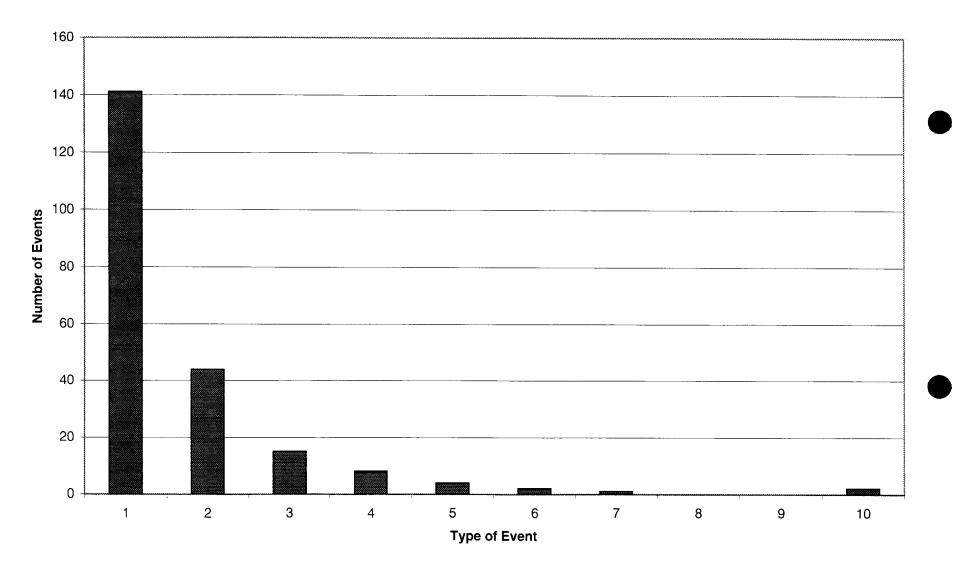


656/581

TPA SCR 298\_4 Test TPI = 70,000

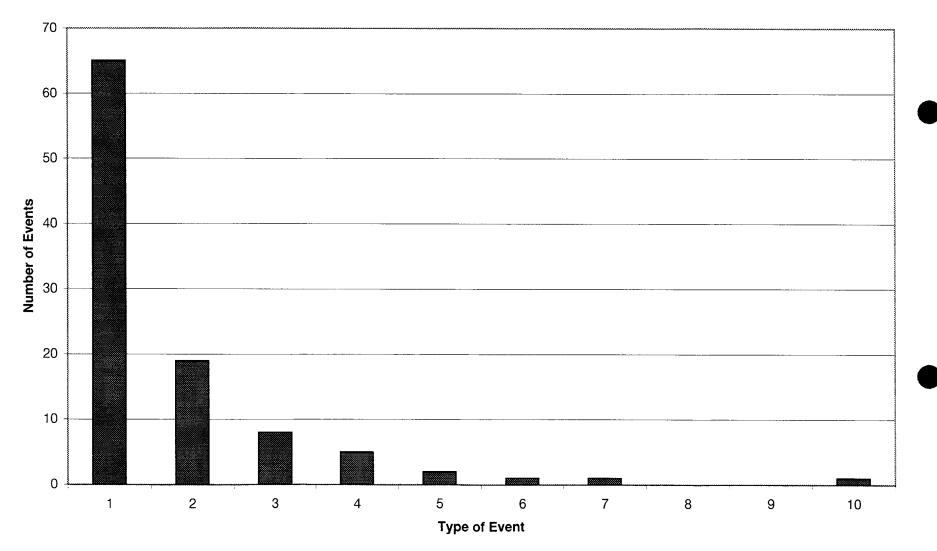


TPA SCR 298\_4 Test TPI = 40,000



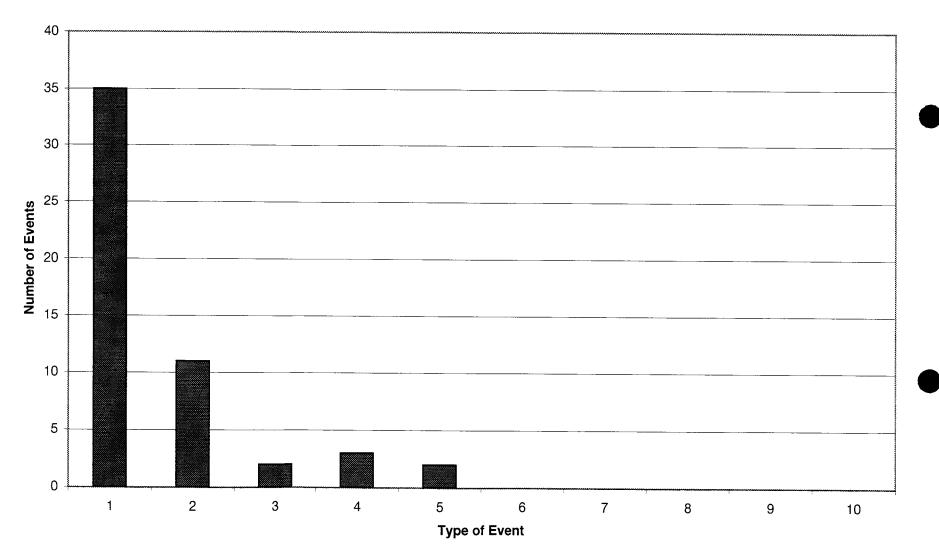
187/281

TPA SCR 298\_4 Test TPI = 20,000



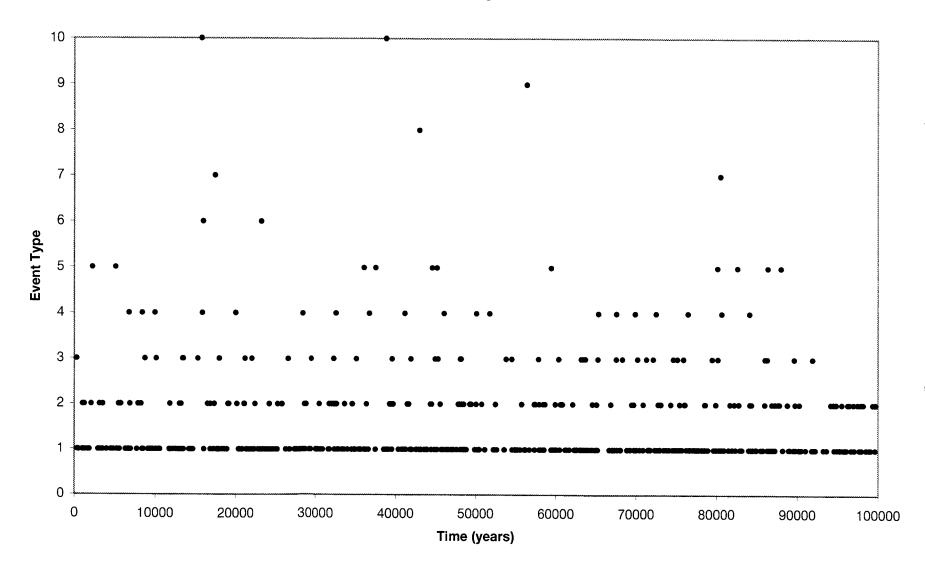
65E/ 581

TPA SCR 298\_4 Test TPI = 10,000



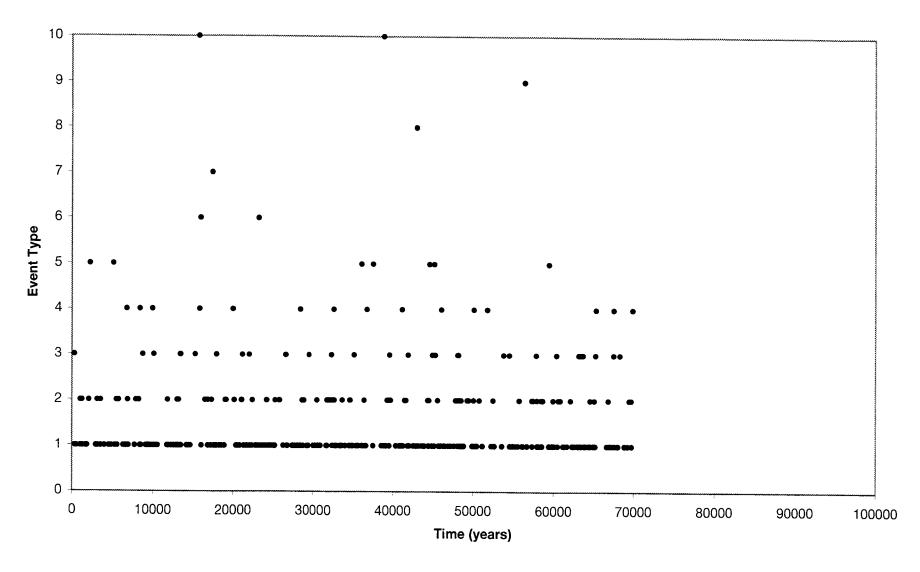
656/581

## Sample Hazard Curve of Event Type for 100,000 years



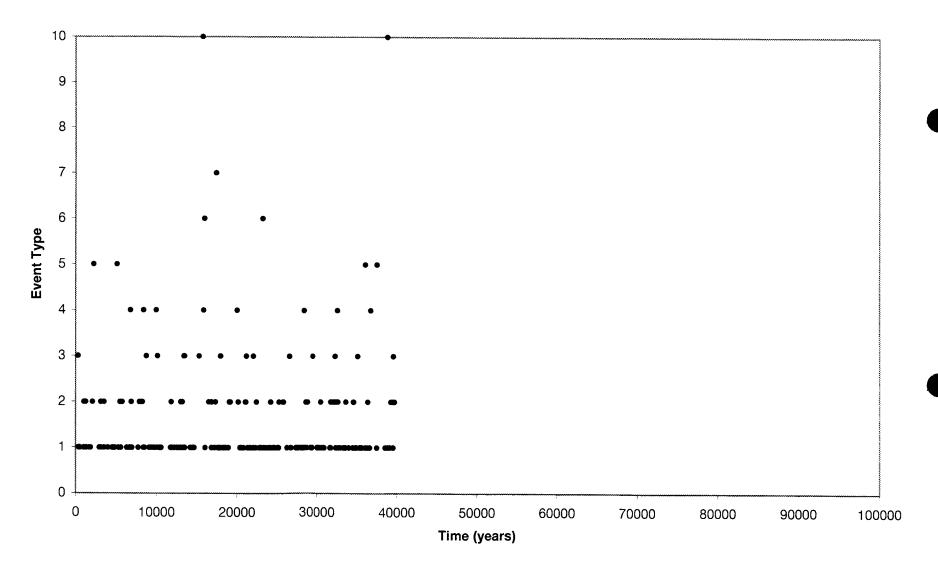
190/201

# Sample Hazard Curve of Event Type for 70,000 years



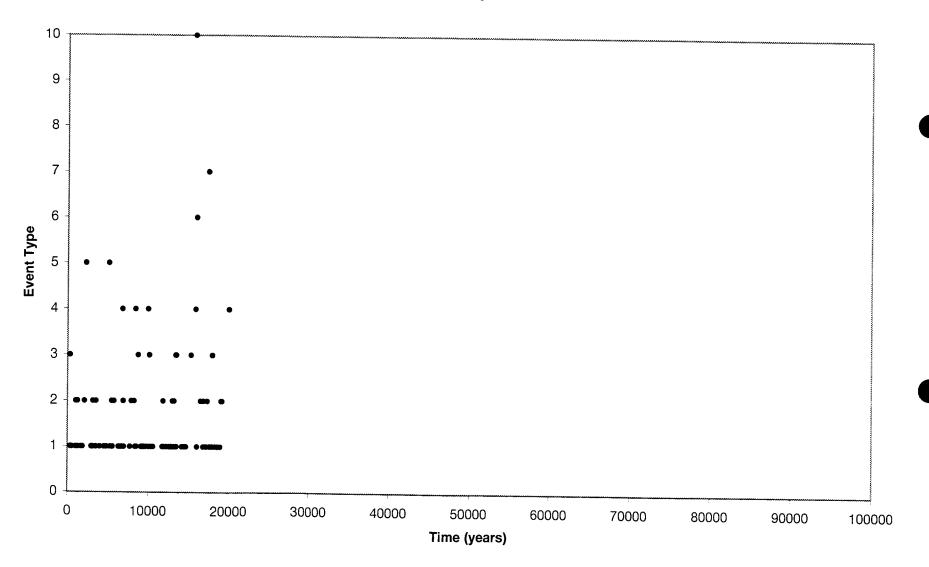
638/ 151

## Sample Hazard Curve of Event Type for 40,000 years



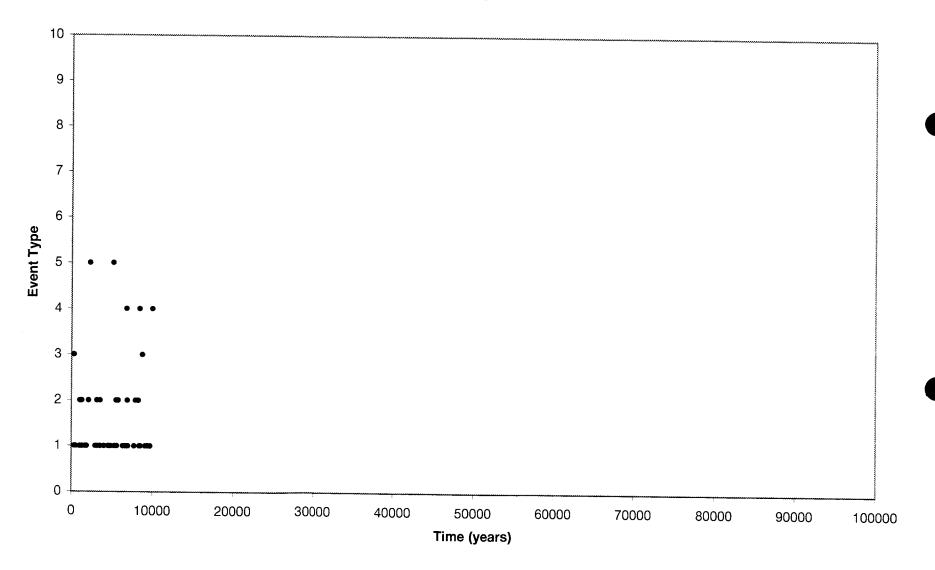
626 261

### Sample Hazard Curve of Event Type for 20,000 years



656/ ES)

# Sample Hazard Curve of Event Type for 10,000 years



(36/ 121

ri Mar 3 13:23:04 2000

Page

4

exec: Welcome to TPA Version 4.0beta Job started: Fri Mar 3 11:09:16 2000 REPOSITORY DESIGN INFORMATION Waste Number of WP Subarea Area [m^2] [MTU] # 723591.3 1 14200.8 1455 15303.7 2 784763.0 1568 3 390372.0 7564.0 775 4157.8 207581.3 4 426 5 378972.8 7417.6 760 424872.5 6 8305.8 851 7 163938.3 3152.5 323 393468.9 7944.6 8 814 Total Area [acre] 856.82238463061 22.2 Total Buried Waste [MTU] = 68046.720000000 Repository AML [MTU/acre] = 79.417532992367 Specified Global Parameters: 10000.0 (yr) Compliance Period = Maximum Simulation Time = 10000.0 (yr) Number Of Realizations = 2 Number Of Subareas = 8 Volcanism scenario = 1 (yes=1, no=0) 1 (yes=1, no=0) Faulting scenario = Seismic scenario = 1 (yes=1, no=0) Distance to Receptor Group = 20.0 (km) \*\*>>> CAUTION: CHECKING OF NUCLIDES AND CHAINS IS DISABLED <<<\*\* \*\*>>> You may not be using the standard chains specified <<<\*\* \*\*>>> in the invent module. <<<\*\* \*\*>>> (see "CheckNuclidesAndChains(yes=1,no=0)" in tpa.inp)<<<\*\* \*\*\*>>> NOTE: When running with volcanism, verify that <<<\*\*\* \*\*\*>>> the maximum value of the PDF for parameter <<<\*\*\* \*\*\*>>> TimeOfNextVolcanicEventinRegionOfInterest[yr] is <<<\*\*\* \*\*\*>>> equal to the parameter MaximumTime[yr]. <<<\*\*\* The specified path for data = \$TPA\_DATA/ The specified path for codes = \$TPA\_TEST/ \*\*To modify global parameters or the path, stop code execution using control-C\* \*\*\*>>> WARNING: THE APPEND OPTION IS SELECTED <<<\*\*\* (see "OutputMode(0=None,1=All,2=UserDefined)" in tpa.inp) For "SelectAppendFiles", a value of 4 (seismo.ech and seismo.rlt only) was set in tpa.inp. By selecting this option, files are written which may require 1 meg of disk space. (more disk space could be needed) -----subarea 1 of 8 realization 1 of 2 \_ \_ \_ \_ \_ \_ exec: calling uzflow exec: calling nfenv exec: calling ebsfail \*\*\* No Corrosion WP Failure \*\*\*

Listing for Ron Janetzke

298\_5\_10k.out

fi Mar 3 13:23:04 2000

196

Page

5

357

exec: calling seismo exec: calling faulto exec: calling volcano exec: failed WPs from INITIAL event = 4 at time = 0.0 yr 1455 \*\*\* \*\*\* failed WPs: 4 out of exec: calling ebsrel Highest release rates from Sub Area 1 Tc99 2.2429E-02 [Ci/yr/SA] at 3.384E+03 yr Ni59 4.7014E-03 [Ci/yr/SA] at 3.384E+03 yr 2.7528E-03 [Ci/yr/SA] at C14 3.384E+03 yr 1.0090E-03 [Ci/yr/SA] at 3.384E+03 yr Cs135 9.3571E-04 [Ci/yr/SA] at 3.384E+03 yr Se79 2.9810E-04 [Ci/yr/SA] at 1.000E+04 yr Am243 exec: calling uzft \*\*\* NEFTRAN is skipped for this UZ path since no layers have significant ground water travel time. \*\*\* Highest release rates from UZ TC99 2.2429E-02 [Ci/yr/SA] at 3.384E+03 yr 4.7014E-03 [Ci/yr/SA] at 3.384E+03 yr Ni 59 Cs135 1.0090E-03 [Ci/yr/SA] at 3.384E+03 yr 9.3571E-04 [Ci/yr/SA] at 3.384E+03 yr Se79 2.9810E-04 [Ci/yr/SA] at 1.000E+04 yr Am243 2.8595E-04 [Ci/yr/SA] at Cm245 6.875E+03 yr exec: calling szft Highest release rates from SZ 5.8922E-05 [Ci/yr/SA] at 1.000E+04 yr 2.7146E-05 [Ci/yr/SA] at 6.407E+03 yr T129 C136 18 nuclide(s) have zero release The remaining exec: calling dcagw Highest annual dose GW pathway 1129 1.1364E-02 [mrem/yr] at 1.000E+04 yr C136 1.8226E-04 [mrem/yr] at 6.407E+03 yr emaining 18 nuclide(s) have zero release At end of TPI, annual dose GW pathway The remaining I129 1.1364E-02 [mrem/yr] 36 6.9994E-05 [mrem/yr] sum 1.1434E-02 [mrem/yr] C136 18 nuclide(s) have zero release The remaining exec: calling ashplumo exec: calling ashrmovo exec: calling dcags Highest annual dose from GS 1.682E+03 yr 8.4854E+02 [mrem/yr] at Pu240 1.682E+03 yr 6.7192E+02 [mrem/yr] at Am241 Pu239 5.9676E+02 [mrem/yr] at 1.682E+03 yr 1.682E+03 yr 1.682E+03 yr Am243 4.7546E+01 [mrem/yr] at Pu242 4.2009E+00 [mrem/yr] at Np237 3.5436E+00 [mrem/yr] at 1.682E+03 yr \_ \_ \_ \_ \_ \_ \_ \_ \_ \_ \_ \_ 2 of 2 subarea 1 of 8 realization exec: calling uzflow exec: calling nfenv exec: calling ebsfail \*\*\* No Corrosion WP Failure \*\*\* exec: calling seismo exec: calling faulto exec: calling volcano exec: failed WPs from INITIAL event = 11 at time = 0.0 yr 6258.4 yr exec: failed WPs from SEISMIC event = 4 at time ≃ \*\*\* failed WPs: 15 out of 1455 \*\*\* exec: calling ebsrel Highest release rates from Sub Area 1 TC99 2.3224E-03 [Ci/yr/SA] at 4.607E+03 yr 4.8168E-04 [Ci/yr/SA] at 4.607E+03 yr Ni59

Listing for Ron Janetzke

298\_5\_10k.out

Listing for Ron Janetzke

**Fri Mar 3 13:23:04 2000** 

Pagé

6

C14 2.5210E-04 [Ci/yr/SA] at 4.607E+03 yr Cs135 1.0630E-04 [Ci/yr/SA] at 4.607E+03 yr Se79 9.7338E-05 [Ci/yr/SA] at 4.607E+03 yr 3.5547E-05 [Ci/yr/SA] at Cm245 8.293E+03 yr exec: calling uzft \*\*\* NEFTRAN is skipped for this UZ path since no layers have significant ground water travel time. \*\*\* Highest release rates from UZ TC99 4.607E+03 yr 2.3224E-03 [Ci/yr/SA] at Ni59 4.8168E-04 [Ci/yr/SA] at 4.607E+03 yr 1.0630E-04 [Ci/yr/SA] at Cs135 4.607E+03 yr Se79 9.7338E-05 [Ci/yr/SA] at 4.607E+03 yr 8.293E+03 yr Cm245 3.5547E-05 [Ci/yr/SA] at Np237 1.9814E-05 [Ci/yr/SA] at 1.000E+04 yr exec: calling szft Highest release rates from SZ TC99 2.2748E-03 [Ci/yr/SA] at 5.696E+03 yr 1.9838E-05 [Ci/yr/SA] at Ni59 1.000E+04 yr 1129 7.6979E-06 [Ci/yr/SA] at 5.696E+03 yr 5.564E+03 yr C136 3.3962E-06 [Ci/yr/SA] at 1.7716E-09 [Ci/yr/SA] at Np237 1.000E+04 yr Se79 1.5446E-20 [Ci/yr/SA] at 1.000E+04 yr exec: calling dcagw Highest annual dose GW pathway 1.1150E-03 [mrem/yr] at 5.696E+03 yr I129 TC99 3.5386E-04 [mrem/yr] 5.696E+03 yr at 5.564E+03 yr C136 1.6958E-05 [mrem/yr] at 3.0015E-06 [mrem/yr] at 1.000E+04 yr Ni59 Np237 6.2871E-07 [mrem/yr] at 1.000E+04 yr 3.4609E-20 [mrem/yr] at 1.000E+04 yr Se79 At end of TPI, annual dose GW pathway 1129 7.3930E-04 [mrem/yr] 2.4739E-04 [mrem/yr] Tc99 C136 1.0166E-05 [mrem/yr] 3.0015E-06 [mrem/yr] Ni59 Np237 6.2871E-07 [mrem/yr] Se79 3.4609E-20 [mrem/yr] sum 1.0005E-03 [mrem/yr] exec: calling ashplumo exec: calling ashrmovo exec: calling dcags Highest annual dose from GS Pu239 7.0818E+03 [mrem/yr] at 8.101E+03 yr Pu240 6.0633E+03 [mrem/yr] at 8.101E+03 yr 3.6760E+02 [mrem/yr] at Am243 8.101E+03 yr Pu242 5.8635E+01 [mrem/yr] at 8.101E+03 yr Np237 5.2928E+01 [mrem/yr] at 8.101E+03 yr Ū234 1.9235E+01 [mrem/yr] at 8.101E+03 yr exec: end realizations exec: Run Successfully Completed

298\_5\_10k.out



**V**ri Mar 3 13:51:52 2000

35-7

Page

1

Input file tpa.inp as supplied with TPA Version 4.0beta Code. Test 298\_5 TPI=10,000. TPA 4.0beta, Job started: Fri Mar 3 13:48:13 2000 Number of Failed WPs by Type of Disruptive Event

Including Time of Event - Values for Each Vector

vector #igact	time	#corrode	#seismic	#fault
unitless unitless	yr	unitless	unitless	unitless
1 0.0000E+00	1.0000E+04	0.0000E+00	0.0000E+00	0.0000E+00
0.0000E+00 2 0.0000E+00	6.2584E+03	0.0000E+00	4.0000E+00	0.0000E+00

wpsfail.res

Page

1

Input file tpa.inp as supplied with TPA Version 4.0beta Code. Test 298\_5 TPI=10,000. TPA 4.0beta, Job started: Fri Mar 3 13:48:13 2000 Echo of SEISMO Input Values

with the output mode specified in "tpa.inp"

REALIZATION 1

Listing for Ron Janetzke

ALL SUBAREAS

(same values and times for all subareas and vectors)

ntim 201

	time
1	0.0000E+00
2	2.3102E+00
3	4.6744E+00 7.0940E+00
4 5	9.5702E+00
3 4 5 6 7	1.2104E+01
7	1.4698E+01
8	1.7352E+01
9 10	2.0069E+01 2.2849E+01
$11 \\ 11$	2.2849E+01 2.5694E+01
12	2.8605E+01
13	3.1585E+01 3.4635E+01
$14\\15$	3.4635E+01 3.7756E+01
$16^{15}$	4.0950E+01
17	4.4219E+01
18	4.7564E+01
18 19 20	5.0988E+01 5.4492E+01
$\frac{20}{21}$	5.4492E+01 5.8078E+01
22	6.1747E+01
23	5.0988E+01 5.4492E+01 5.8078E+01 6.1747E+01 6.5503E+01 6.9347E+01
24 25	
$\frac{25}{26}$	7.3281E+01 7.7306E+01
27	8.1426E+01
28	8.5643E+01
29 30	8.9958E+01 9.4374E+01
31	9.8894E+01
32	1.0352E+02
33	1.0825E+02
34 35	1.1310E+02 1.1806E+02
36	1.1806E+02 1.2313E+02
37	1.2832E+02
38	1.3364E+02
39 40	1.3908E+02 1.4464E+02
41	1.5034E+02
42	1.5617E+02
43 44	1.6213E+02 1.6824E+02
44 45	1.6824E+02 1.7449E+02
46	1.8088E+02

seismo.ech

**Tri Mar 3 13:52:00 2000** 

200%	
Page 197	
2	

$\begin{array}{c} 47\\ 489\\ 5512\\ 535\\ 555\\ 560\\ 123\\ 456\\ 666\\ 666\\ 667\\ 772\\ 77\\ 77\\ 77\\ 789\\ 812\\ 88\\ 88\\ 889\\ 912\\ 34\\ 567\\ 89\\ 999\\ 999\\ 999\\ 990\\ 1012\\ 10\\ 101\\ 103\\ 103\\ 103\\ 103\\ 103\\ 103\\$	$\begin{array}{c} 1.8743E+02\\ 1.9413E+02\\ 2.0098E+02\\ 2.0800E+02\\ 2.1518E+02\\ 2.2252E+02\\ 2.3004E+02\\ 2.3774E+02\\ 2.4562E+02\\ 2.4562E+02\\ 2.6193E+02\\ 2.7901E+02\\ 2.7901E+02\\ 2.7901E+02\\ 2.7901E+02\\ 3.0616E+02\\ 3.0616E+02\\ 3.2534E+02\\ 3.2534E+02\\ 3.2534E+02\\ 3.5582E+02\\ 3.4542E+02\\ 4.3574E+02\\ 4.3574E+02\\ 4.3574E+02\\ 4.3574E+02\\ 4.3574E+02\\ 4.3574E+02\\ 4.6106E+02\\ 4.7416E+02\\ 4.7416E+02\\ 4.8757E+02\\ 5.1535E+02\\ 5.5949E+02\\ 5.5949E+02\\ 5.5949E+02\\ 5.7490E+02\\ 5.9067E+02\\ 5.9067E+02\\ 5.9067E+02\\ 6.0680E+02\\ 6.2332E+02\\ 6.9334E+02\\ 7.5028E+02\\ 7.5028E+02\\ 7.5028E+02\\ 7.5028E+02\\ 7.5028E+02\\ 8.3262E+02\\ 8.3262E+02\\$
98	8.3262E+02
99	8.5442E+02
100	8.7674E+02
101	8.9957E+02
102	9.2294E+02

Page Listing for Ron Janetzke **Y**ri Mar 3 13:52:00 2000 3

177 178 179 180 181 182 183 184	5.6964E+03 5.8321E+03 5.9709E+03 6.1130E+03 6.2584E+03 6.4073E+03 6.5596E+03 6.7154E+03
185	6.8750E+03
186	7.0382E+03
187	7.2053E+03
188	7.3763E+03
189	7.5513E+03
190	7.7304E+03
191	7.9137E+03
192	8.1013E+03
193	8.2933E+03
194	8.4897E+03
195	8.6908E+03
196	8.8966E+03
197	9.1072E+03
198	9.3227E+03
199	9.5433E+03
200	9.7690E+03
201	1.0000E+04

(the following values are for each vector)

number	ofevents = 53	
event	timeofseismicevents	typeofseismicevents
1	2.7298E+02	1.5000E-01
2	3.6246E+02	5.0000E-02
3	4.9809E+02	5.0000E-02
4	9.6572E+02	5.0000E-02
5	9.7723E+02	5.0000E-02
6	1.0031E+03	1.0000E-01
7	1.2102E+03	1.0000E-01
8	1.2514E+03	5.0000E-02
9	1.6458E+03	5.0000E-02
10	1.8328E+03	5.0000E-02
11	2.0590E+03	1.0000E-01
12	2.2055E+03	2.5000E-01
13	2.9203E+03	5.0000E-02
14	2.9428E+03	5.0000E-02
15	3.1100E+03	1.0000E-01
16	3.1212E+03	5.0000E-02
17	3.4762E+03	5.0000E-02
18	3.4979E+03	1.0000E-01
19	3.5065E+03	5.0000E-02
20	3.9697E+03	5.0000E-02
21	4.5088E+03	5.0000E-02
22	4.5613E+03	5.0000E-02
23	4.8013E+03	5.0000E-02
24	5.0922E+03	2.5000E-01
25	5.2610E+03	5.0000E-02
26	5.4587E+03	1.0000E-01
27	5.5595E+03	5.0000E-02
28	5.7334E+03	1.0000E-01
29	6.3194E+03	5.0000E-02
30	6.6236E+03	5.0000E-02
31	6.7108E+03	5.0000E-02
32	6.7383E+03	5.0000E-02
33	6.7562E+03	2.0000E-01

seismo.ech

20 4 Page 157

4

ri Mar 3 13:52:00 2000

34 6.8693E+03 1.0000E-01 5.0000E-02 6.9456E+03 35 7.7367E+03 5.0000E-02 36 7.8938E+03 1.0000E-01 37 1.0000E-01 38 8.2304E+03 39 8.2464E+03 1.0000E-01 2.0000E-01 40 8.3806E+03 41 8.3901E+03 5.0000E-02 5.0000E-02 8.4474E+03 42 43 8.5128E+03 5.0000E-02 1.5000E-01 8.7196E+03 44 5.0000E-02 9.0950E+03 45 469.0985E+03 5.0000E-02 5.0000E-02 47 9.2890E+03 5.0000E-02 48 9.3930E+03 5.0000E-02 9.4451E+03 49 9.4499E+03 5.0000E-02 50 51 9.6703E+03 5.0000E-02 9.7050E+03 5.0000E-02 52 53 9.9602E+03 2.0000E-01

2

#### ALL SUBAREAS

REALIZATION

number	ofevents = 67	
event	timeofseismicevents	typeofseismicevents
1	1,2527E+01	5.0000E-02
2	3,9924E+02	5.0000E-02
3	4.1373E+02	5.0000E-02
4	4.6255E+02	5.0000E-02
5	7.3680E+02	1.5000E-01
6	8.1708E+02	5.0000E-02
7	8.2961E+02	5.0000E-02
8	9.6140E+02	5.0000E-02
9	1.0032E+03	5.0000E-02
10	1.1745E+03	5.0000E-02
11	1.3062E+03	5.0000E-02
12	1.3894E+03	5.0000E-02
13	1.4566E+03	1.0000E-01
14	1.5558E+03	1.5000E-01
15	1.5909E+03	5.0000E-02
16	1.7819E+03	1.0000E-01
17	2.4110E+03	5.0000E-02
18	2.4258E+03	5.0000E-02
19	2.6411E+03	5.0000E-02
20	2.6501E+03	1.0000E-01
21	2.9539E+03	1.0000E-01
22	3.3314E+03	5.0000E-02
23	3.6335E+03	5.0000E-02
24	3.6865E+03	5.0000E-02
25	3.7051E+03	3.0000E-01
26	3.9448E+03	1.0000E-01
27	3.9595E+03	5.0000E-02
28	4.0632E+03	3.0000E-01
29	4.1099E+03	1.0000E-01
30	4.3373E+03	1.0000E-01
31	4.5935E+03	1.5000E-01
32	4.6667E+03	5.0000E-02
33	4.9332E+03	5.0000E-02
34	5.1303E+03	5.0000E-02
35	5.2975E+03	1.0000E-01
36	5.4241E+03	5.0000E-02

seismo.ech

203 Page

5

Ti Mar 3 13:52:00 2000

37	5.5428E+03	1.5000E-01
38	5.8311E+03	5.0000E-02
39	6.0744E+03	1.0000E-01
40	6.1510E+03	5.0000E-02
41	6.3262E+03	4.5000E-01
42	6.6136E+03	5.0000E-02
43	6.6610E+03	5.0000E-02
44	6.7401E+03	5.0000E-02
45	6.8756E+03	2.5000E-01
46	6.9212E+03	5.0000E-02
47	7.1608E+03	5.0000E-02
48	7.2093E+03	5.0000E-02
49	7.3820E+03	5.0000E-02
50	7.4428E+03	1.5000E-01
51	7.4735E+03	5.0000E-02
52	7.6353E+03	5.0000E-02
53	7.8756E+03	5.0000E-02
54	7.9252E+03	5.0000E-02
55	7.9709E+03	5.0000E-02
56	8.0213E+03	2.0000E-01
57	8.0659E+03	5.0000E-02
58	8.2442E+03	1.0000E-01
59	8.4413E+03	5.0000E-02
60	8.4479E+03	5.0000E-02
61	8.6398E+03	1.0000E-01
62	9.1217E+03	5.0000E-02
63	9.1770E+03	5.0000E-02
64	9.2414E+03	1.0000E-01
65	9.2961E+03	5.0000E-02
66	9.3155E+03	1.0000E-01
67	9.7329E+03	1.0000E-01

**F**i Mar 3 13:52:00 2000

2-04 Page 757

6

seismo.ech

Listing for Ron Janetzke

**F**ri Mar 3 13:23:04 2000

7

exec: Welcome to TPA Version 4.0beta Job started: Fri Mar 3 11:14:36 2000 REPOSITORY DESIGN INFORMATION Waste Number of WP Subarea Area [m^2] [MTU] # 723591.3 14200.8 1 1455 15303.7 2 784763.0 1568 3 390372.0 7564.0 775 207581.3 4157.8 4 426 378972.8 5 7417.6 760 424872.5 8305.8 851 6 7 163938.3 3152.5 323 8 393468.9 7944.6 814 856.82238463061 Total Area [acre] Total Buried Waste [MTU] = 68046.720000000 79.417532992367 Repository AML [MTU/acre] = Specified Global Parameters: 10000.0 (yr) Compliance Period = Maximum Simulation Time = 20000.0 (yr) Number Of Realizations = 2 Number Of Subareas = 8 1 (yes=1, no=0) 1 (yes=1, no=0) Volcanism scenario = Faulting scenario = Seismic scenario = 1 (yes=1, no=0) Distance to Receptor Group = 20.0 (km) \*\*>>> CAUTION: CHECKING OF NUCLIDES AND CHAINS IS DISABLED <<<\*\* \*\*>>> You may not be using the standard chains specified <<<\*\* <<<\*\* \*\*>>> in the invent module. \*\*>>> (see "CheckNuclidesAndChains(yes=1,no=0)" in tpa.inp)<<<\*\* \*\*\*>>> NOTE: When running with volcanism, verify that <<<\*\*\* \*\*\*>>> the maximum value of the PDF for parameter <<<\*\*\* \*\*\*>>> TimeOfNextVolcanicEventinRegionOfInterest[yr] is <<<\*\*\* <<<\*\*\* \*\*\*>>> equal to the parameter MaximumTime[yr]. The specified path for data = \$TPA\_DATA/ The specified path for codes = \$TPA\_TEST/ \*\*To modify global parameters or the path, stop code execution using control-C\* \*\*\*>>> WARNING: THE APPEND OPTION IS SELECTED <<<\*\*\* (see "OutputMode(0=None,1=All,2=UserDefined)" in tpa.inp) For "SelectAppendFiles", a value of 4 (seismo.ech and seismo.rlt only) was set in tpa.inp. By selecting this option, files are written which may require 1 meg of disk space. (more disk space could be needed) subarea 1 of 8 realization 1 of 2 exec: calling uzflow exec: calling nfenv exec: calling ebsfail \*\*\* No Corrosion WP Failure \*\*\*

298 5 20k.out

Vi Mar 3 13:23:04 2000

<u>206</u> Page

8

exec: calling seismo exec: calling faulto exec: calling volcano exec: failed WPs from INITIAL event = 4 at time = 0.0 yr 1455 \*\*\* \*\*\* failed WPs: 4 out of exec: calling ebsrel Highest release rates from Sub Area 1 Tc99 2.2429E-02 [Ci/yr/SA] at 3.384E+03 yr 4.7014E-03 [Ci/yr/SA] at 2.7528E-03 [Ci/yr/SA] at Ni59 3.384E+03 yr C14 3.384E+03 yr Cs135 1.0090E-03 [Ci/yr/SA] at 3.384E+03 yr 3.384E+03 yr Se79 9.3571E-04 [Ci/yr/SA] at 5.6580E-04 [Ci/yr/SA] at 2.000E+04 yr Am243 exec: calling uzft \*\*\* NEFTRAN is skipped for this UZ path since no layers have significant ground water travel time. \*\*\* Highest release rates from UZ Tc99 2.2429E-02 [Ci/yr/SA] at 3.384E+03 yr 3.384E+03 yr Ni59 4.7014E-03 [Ci/yr/SA] at Cs135 1.0090E-03 [Ci/yr/SA] at 3.384E+03 yr 9.3571E-04 [Ci/yr/SA] at Se79 3.384E+03 yr 5.6580E-04 [Ci/yr/SA] at 2.000E+04 yr Am243 2.8595E-04 [Ci/yr/SA] at 6.875E+03 yr Cm245 exec: calling szft Highest release rates from SZ 5.3303E-05 [Ci/yr/SA] at 9.769E+03 yr 2.4264E-05 [Ci/yr/SA] at 6.875E+03 yr I129 C136 U234 2.4027E-08 [Ci/yr/SA] at 2.000E+04 yr 5.6910E-09 [Ci/yr/SA] at 1.6658E-12 [Ci/yr/SA] at 2.000E+04 yr U238 Se79 2.000E+04 yr 2.0065E-13 [Ci/yr/SA] at Th230 2.000E+04 yr exec: calling dcagw Highest annual dose GW pathway 1.0280E-02 [mrem/yr] at 9.769E+03 yr T129 C136 1.6291E-04 [mrem/yr] at 6.875E+03 yr 1.2523E-06 [mrem/yr] 2.6898E-07 [mrem/yr] at 2.000E+04 yr U234 U238 at 2.000E+04 yr at 2.000E+04 yr at 2.000E+04 yr Pb210 6.8647E-11 [mrem/yr] 1.8244E-11 [mrem/yr] Th230 At end of TPI, annual dose GW pathway 1.2205E-03 [mrem/yr] I129 1.0491E-05 [mrem/yr] C136 U234 1.2523E-06 [mrem/yr] 2.6898E-07 [mrem/yr] U238 Pb210 6.8647E-11 [mrem/yr] 1.8244E-11 [mrem/yr] Th230 sum 1.2325E-03 [mrem/yr] exec: calling ashplumo exec: calling ashrmovo exec: calling dcags Highest annual dose from GS 8.4854E+02 [mrem/yr] at 1.682E+03 yr Pu240 Am241 6.7192E+02 [mrem/yr] at 1.682E+03 yr 5.9676E+02 [mrem/yr] at Pu239 1.682E+03 yr Am243 4.7546E+01 [mrem/yr] at 1.682E+03 yr 4.2009E+00 [mrem/yr] at Pu242 1.682E+03 yr Np237 3.5436E+00 [mrem/yr] at 1.682E+03 yr subarea 1 of 8 realization 2 of 2 exec: calling uzflow exec: calling nfenv exec: calling ebsfail ebsfail: time of WP failure = 14191.9 yr exec: calling seismo

Listing for Ron Janetzke

298 5 20k.out

ri Mar 3 13:23:04 2000

i di sasi s

207

35

Page

9

exec: calling faulto exec: calling volcano 11 at time = 0.0 yr exec: failed WPs from INITIAL event = 6258.4 yr exec: failed WPs from SEISMIC event = 4 at time = exec: failed WPs from CORROSION event = 1441 at time = 14191.9 yr \*\*\* failed WPs: all WPs failed ( 1455) \*\*\* Total WPs may not equal sum of event WPs due to roundoff. exec: calling ebsrel Highest release rates from Sub Area - 1 TC99 2.3224E-03 [Ci/yr/SA] at 4.607E+03 yr Ni59 4.8168E-04 [Ci/yr/SA] at 4.607E+03 yr 2.5210E-04 [Ci/yr/SA] at C14 4.607E+03 yr 1.0630E-04 [Ci/yr/SA] at 9.7338E-05 [Ci/yr/SA] at Cs135 4.607E+03 yr Se79 4.607E+03 yr Np237 6.3970E-05 [Ci/yr/SA] at 2.000E+04 yr exec: calling uzft \*\*\* NEFTRAN is skipped for this UZ path since no layers have significant ground water travel time. \*\*\* Highest release rates from UZ 4.607E+03 yr Tc99 2.3224E-03 [Ci/yr/SA] at Ni59 4.8168E-04 [Ci/yr/SA] at 4.607E+03 yr Cs135 1.0630E-04 [Ci/yr/SA] at 4.607E+03 yr 4.607E+03 yr Se79 9.7338E-05 [Ci/yr/SA] at 6.3970E-05 [Ci/yr/SA] at Np237 2.000E+04 yr Ra226 5.2280E-05 [Ci/yr/SA] at 2.000E+04 yr exec: calling szft Highest release rates from SZ 2.2748E-03 [Ci/yr/SA] at 5.696E+03 yr TC99 1.218E+04 yr Ni 59 4.2627E-04 [Ci/yr/SA] at Se79 7.9328E-05 [Ci/yr/SA] at 1.419E+04 yr Np237 3.2281E-05 [Ci/yr/SA] at 2.000E+04 yr I129 7.6979E-06 [Ci/yr/SA] at 5.696E+03 yr C136 3.3962E-06 [Ci/yr/SA] at 5.564E+03 yr exec: calling dcagw Highest annual dose GW pathway 2.000E+04 yr 1.1456E-02 [mrem/yr] at Np237 1129 1.1150E-03 [mrem/yr] at 5.696E+03 yr 3.5386E-04 [mrem/yr] TC99 at 5.696E+03 yr Se79 1.7775E-04 [mrem/yr] at 1.419E+04 yr Ni59 6.4495E-05 [mrem/yr] 1.218E+04 yr at 1.6958E-05 [mrem/yr] at 5.564E+03 yr C136 At end of TPI, annual dose GW pathway Np237 1.1456E-02 [mrem/yr] 4.2280E-04 [mrem/yr] I129 Tc99 1.2532E-04 [mrem/yr] 7.7743E-05 [mrem/yr] Se79 3.1708E-05 [mrem/yr] Ni59 6.0493E-06 [mrem/yr] C136 1.2120E-02 [mrem/yr] sum exec: calling ashplumo exec: calling ashrmovo exec: calling dcags Highest annual dose from GS Pu239 7.0818E+03 [mrem/yr] at 8.101E+03 yr Pu240 6.0633E+03 [mrem/yr] at 8.101E+03 yr 8.101E+03 yr Am243 3.6760E+02 [mrem/yr] at 5.8635E+01 [mrem/yr] at 8.101E+03 yr Pu242 Np237 5.2928E+01 [mrem/yr] at 8.101E+03 yr U234 1.9235E+01 [mrem/yr] at 8.101E+03 yr exec: end realizations exec: Run Successfully Completed

Listing for Ron Janetzke

298\_5\_20k.out

Page

1

497

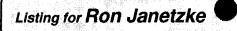
Input file tpa.inp as supplied with TPA Version 4.0beta Code. Test 298\_5 TPI=20,000. TPA 4.0beta, Job started: Fri Mar 3 13:52:22 2000 Number of Failed WPs by Type of Disruptive Event

Including Time of Event - Values for Each Vector

Listing for Ron Janetzke

vector #igact	time	#corrode	#seismic	#fault
unitless unitless	yr	unitless	unitless	unitless
1 0.0000E+00	2.0000E+04	0.0000E+00	0.0000E+00	0.0000E+00
2 0.0000E+00	6.2584E+03	0.0000E+00	4.0000E+00	0.0000E+00
2 0.0000E+00	1.4192E+04	1.4410E+03	0.0000E+00	0.0000E+00

## wpsfail.res



**F**ri Mar 3 13:56:03 2000

09

Page

1

Input file tpa.inp as supplied with TPA Version 4.0beta Code. Test 298\_5 TPI=20,000. TPA 4.0beta, Job started: Fri Mar 3 13:52:22 2000 Echo of SEISMO Input Values

with the output mode specified in "tpa.inp"  $% \left[ \left( {{{\left[ {{{\left[ {{{c_{i}}} \right]}}} \right]}} \right)$ 

REALIZATION 1

ALL SUBAREAS

(same values and times for all subareas and vectors)

ntim 211

seismo.ech

210

Pagé

2

Fri Mar 3 13:56:03 2000

211	/
Page	187
3	

13.31.994/E+0313.42.0437E+0313.52.0939E+0313.62.1452E+0313.72.1977E+0313.82.2515E+0313.92.3065E+031402.3628E+031412.4204E+031422.4794E+031432.5398E+031442.6015E+031452.6648E+031462.7295E+031472.7957E+031482.8634E+031503.0038E+031513.0764E+031523.1507E+031533.2268E+031543.3046E+031553.843E+031563.4659E+031573.5493E+031583.6347E+031593.7221E+031603.8116E+031613.9968E+031623.9968E+031634.0927E+031644.1908E+031654.2912E+031664.3940E+031674.4992E+031684.6068E+031694.7170E+031704.8297E+031714.9451E+031725.0632E+031735.1840E+031745.3077E+031755.4343E+031765.4343E+03
176 5.5638E+03

seismo.ech

🖵 i Ma	r 3.1	3:56:	03 2	000
		1 Stander		

57

Page

4

177	5.6964E+03
178	5.8321E+03
179	5.9709E+03
180	6.1130E+03
181	6.2584E+03
182	6.4073E+03
183	6.5596E+03
184	6.7154E+03
185	6.8750E+03
186	7.0382E+03
187	7.2053E+03
188	7.3763E+03
189	7.5513E+03
190	7.7304E+03
191	7.9137E+03
192	8.1013E+03
193	8.2933E+03
194	8.4897E+03
195	8.6908E+03
196	8.8966E+03
197	9.1072E+03
198	9.3227E+03
199	9.5433E+03
200	9.7690E+03
201	1.0000E+04
202	1.0245E+04
203	1.0561E+04
204	1.0969E+04
205	1.1496E+04
206	1.2177E+04
207	1.3056E+04 1.4192E+04
208	
209 210	1.5659E+04 1.7553E+04
211	2.0000E+04

(the following values are for each vector)

,	C 100	
	ofevents = 102	
event		typeofseismicevents
1	2.7298E+02	1.5000E-01
2	3.6246E+02	5.0000E-02
3	4.9809E+02	5.0000E-02
4	9.6572E+02	5.0000E-02
5	9.7723E+02	5.0000E-02
6	1.0031E+03	1.0000E-01
7	1.2102E+03	1.0000E-01
8	1.2514E+03	5.0000E-02
9	1.6458E+03	5.0000E-02
10	1.8328E+03	5.0000E-02
11	2.0590E+03	1.0000E-01
12	2.2055E+03	2.5000E-01
13	2.9203E+03	5.0000E-02
14	2.9428E+03	5.0000E-02
15	3.1100E+03	1.0000E-01
16	3.1212E+03	5.0000E-02
17	3.4762E+03	5.0000E-02
18	3.4979E+03	1.0000E-01
19	3.5065E+03	5.0000E-02
20	3.9697E+03	5.0000E-02
21	4.5088E+03	5.0000E-02
22	4.5613E+03	5.0000E-02
23	4.8013E+03	5.0000E-02
20	4.00100100	5.0000L 0Z

seismo.ech

24 25	5.0922E+03 5.2610E+03	2.5000E-01 5.0000E-02
26	5.4587E+03	1.0000E-01
27 28	5.5595E+03 5.7334E+03	5.0000E-02 1.0000E-01
29	6.3194E+03	5.0000E-02
30	6.6236E+03	5.0000E-02
31 32	6.7108E+03 6.7383E+03	5.0000E-02 5.0000E-02
33	6.7562E+03	2.0000E-01
34 35	6.8693E+03 6.9456E+03	1.0000E-01 5.0000E-02
36	7.7367E+03	5.0000E-02
37 38	7.8938E+03 8.2304E+03	1.0000E-01 1.0000E-01
39	8.2464E+03	1.0000E-01
40	8.3806E+03	2.0000E-01
41 42	8.3901E+03 8.4474E+03	5.0000E-02 5.0000E-02
43	8.5128E+03	5.0000E-02
44 45	8.7196E+03 9.0950E+03	1.5000E-01 5.0000E-02
46	9.0985E+03	5.0000E-02
47 48	9.2890E+03 9.3930E+03	5.0000E-02 5.0000E-02
40	9.4451E+03	5.0000E-02
50	9.4499E+03	5.0000E-02
51 52	9.6703E+03 9.7050E+03	5.0000E-02 5.0000E-02
53	9.9602E+03	2.0000E-01
54 55	1.0038E+04 1.0072E+04	5.0000E-02 5.0000E-02
56	1.0115E+04	1.5000E-01
57 58	1.0378E+04 1.0534E+04	5.0000E-02 5.0000E-02
59	1.0565E+04	5.0000E-02
60 61	1.1747E+04 1.1831E+04	5.0000E-02 1.0000E-01
62	1.1932E+04	5.0000E-02
63 64	1.2249E+04 1.2560E+04	5.0000E-02 5.0000E-02
65	1.2808E+04	5.0000E-02
66 67	1.2999E+04 1.2999E+04	5.0000E-02 5.0000E-02
68	1.3008E+04	1.0000E-01
69 70	1.3194E+04 1.3194E+04	1.0000E-01 5.0000E-02
71	1.3380E+04	5.0000E-02
72 73	1.3393E+04 1.3394E+04	1.5000E-01 5.0000E-02
74	1.3455E+04	5.0000E-02
75 76	1.3468E+04 1.3485E+04	1.5000E-01 5.0000E-02
77	1.4190E+04	5.0000E-02
78 79	1.4515E+04 1.4676E+04	5.0000E-02 5.0000E-02
80	1.5279E+04	1.5000E-02
81 82	1.5751E+04	5.0000E-01
82 83	1.5844E+04 1.5957E+04	2.0000E-01 3.0000E-01
84	1.6040E+04	5.0000E-02
85 86	1.6501E+04 1.6824E+04	1.0000E-01 1.0000E-01
87	1.6831E+04	5.0000E-02
88	1.7187E+04	5.0000E-02

**Fri Mar 3 13:56:03 2000** 

seismo.ech

213

Page'

5

이 같은 것은 것은 것을 받았다.

89	1.7304E+04	1.0000E-01
90	1.7406E+04	3.5000E-01
91	1.7608E+04	5.0000E-02
92	1.7703E+04	5.0000E-02
93	1.7881E+04	5.0000E-02
94	1.7922E+04	5.0000E-02
95	1.7926E+04	1.5000E-01
96	1.7942E+04	1.5000E-01
97	1.8274E+04	5.0000E-02
98	1.8558E+04	5.0000E-02
99	1.8909E+04	5.0000E-02
100	1.9030E+04	1.0000E-01
101	1.9157E+04	1.0000E-01
102	1.9997E+04	2.0000E-01

seismo.ech

### REALIZATION

#### ALL SUBAREAS

number	ofevents = 120	
event	timeofseismicevents	typeofseismicevents
1	1.2527E+01	5.0000E-02
$\overline{2}$	3.9924E+02	5.0000E-02
3	4.1373E+02	5.0000E-02
4	4.6255E+02	5.0000E-02
5	7.3680E+02	1.5000E-01
6	8.1708E+02	5.0000E-02
7	8.2961E+02	5.0000E-02
8	9.6140E+02	5.0000E-02
9	1.0032E+03	5.0000E-02
10	1.1745E+03	5.0000E-02
11	1.3062E+03	5.0000E-02
12	1.3894E+03	5.0000E-02
13	1.4566E+03	1.0000E-01
14	1.5558E+03	1.5000E-01
15	1.5909E+03	5.0000E-02
16	1.7819E+03	1.0000E-01
17	2.4110E+03	5.0000E-02
18	2.4258E+03	5.0000E-02
19	2.6411E+03	5.0000E-02
20	2.6501E+03	1.0000E-01
21	2.9539E+03	1.0000E-01
22	3.3314E+03	5.0000E-02
23	3.6335E+03	5.0000E-02
24	3.6865E+03	5.0000E-02
25	3.7051E+03	3.0000E-01
26	3.9448E+03	1.0000E-01
27	3.9595E+03	5.0000E-02
28	4.0632E+03	3.0000E-01
29	4.1099E+03	1.0000E-01
30	4.3373E+03	1.0000E-01
31	4.5935E+03	1.5000E-01
32	4.6667E+03	5.0000E-02
33	4.9332E+03	5.0000E-02
34	5.1303E+03	5.0000E-02
35	5.2975E+03	1.0000E-01
36	5.4241E+03	5.0000E-02
37	5.5428E+03	1.5000E-01
38	5.8311E+03	5.0000E-02
39	6.0744E+03	1.0000E-01
40	6.1510E+03	5.0000E-02
41	6.3262E+03	4.5000E-01
42	6.6136E+03	5.0000E-02

**P**ri Mar 3 13:56:03 2000

214/357 Page

- Tri	Mar	31	13:50	6:03	2000

215	1
Page	577
7	

$\begin{array}{c} 43\\ 44\\ 45\\ 47\\ 48\\ 49\\ 51\\ 52\\ 53\\ 55\\ 55\\ 55\\ 55\\ 55\\ 55\\ 55$	$\begin{array}{c} 6.\ 6610 \pm +03\\ 6.\ 7401 \pm +03\\ 6.\ 7401 \pm +03\\ 6.\ 9212 \pm +03\\ 7.\ 1608 \pm +03\\ 7.\ 2093 \pm +03\\ 7.\ 3820 \pm +03\\ 7.\ 4428 \pm +03\\ 7.\ 4735 \pm +03\\ 7.\ 4735 \pm +03\\ 7.\ 9756 \pm +03\\ 8.\ 9252 \pm +03\\ 8.\ 0213 \pm +03\\ 8.\ 0479 \pm +03\\ 8.\ 0479 \pm +03\\ 8.\ 0479 \pm +03\\ 9.\ 1217 \pm +03\\ 9.\ 100 \pm 100 \pm 100\\ 1.\ 590 \pm \pm 104\\ 1.\ 590 \pm 104\\ 1.\ $	5.0000E-02 5.0000E-02 2.5000E-01 5.0000E-02 5.0000E-02 5.0000E-02 5.0000E-02 5.0000E-02 5.0000E-02 5.0000E-02 5.0000E-02 5.0000E-02 5.0000E-02 1.0000E-01 5.0000E-02 1.0000E-01 5.0000E-02 1.0000E-01 5.0000E-02 1.0000E-01 1.0000E-01 1.0000E-01 1.0000E-01 1.0000E-01 1.0000E-01 1.0000E-01 1.0000E-01 1.0000E-01 1.0000E-01 1.0000E-01 1.0000E-01 1.0000E-01 1.0000E-01 1.0000E-02 2.0000E-02 1.0000E-02 1.0000E-02 1.0000E-01 5.0000E-02 1.0000E-01 5.0000E-02 1.0000E-01 5.0000E-02 1.0000E-01 5.0000E-02 1.0000E-01 5.0000E-02 1.0000E-01 5.0000E-02 1.0000E-01 5.0000E-02 1.0000E-01 5.0000E-02 1.0000E-01 5.0000E-02 1.0000E-01 5.0000E-02 1.0000E-01 5.0000E-02 1.0000E-01 5.0000E-02 1.0000E-01 5.0000E-02 1.0000E-01 5.0000E-02 5.0000E-02 5.0000E-02 5.0000E-02 5.0000E-02 5.0000E-02 5.0000E-02 5.0000E-02 5.0000E-02 5.0000E-02 5.0000E-02 5.0000E-02 5.0000E-02 5.0000E-02 5.0000E-02 5.0000E-02 5.0000E-02 5.0000E-02 5.0000E-02 5.0000E-02 5.0000E-02 5.0000E-02 5.0000E-02 5.0000E-02 5.0000E-02 5.0000E-02 5.0000E-02 5.0000E-02 5.0000E-02 5.0000E-02 5.0000E-02 5.0000E-02 5.0000E-02 5.0000E-02 5.0000E-02 5.0000E-02 5.0000E-02 5.0000E-02 5.0000E-02 5.0000E-02 5.0000E-02 5.0000E-02 5.0000E-02 5.0000E-02 5.0000E-02 5.0000E-02 5.0000E-02 5.0000E-02 5.0000E-02 5.0000E-02 5.0000E-02 5.0000E-02 5.0000E-02 5.0000E-02 5.0000E-02 5.0000E-02 5.0000E-02 5.0000E-02 5.0000E-02 5.0000E-02 5.0000E-02 5.0000E-02 5.0000E-02 5.0000E-02 5.0000E-02 5.0000E-02 5.0000E-02 5.0000E-02 5.0000E-02 5.0000E-02 5.0000E-02 5.0000E-02 5.0000E-02 5.0000E-02 5.0000E-02 5.0000E-02 5.0000E-02 5.0000E-02 5.0000E-02 5.0000E-02 5.0000E-02 5.0000E-02

Listing for Ron Janetzke

108 1.7637E+04 5.0000E-02 5.0000E-02 109 1.8229E+04 110 1.8516E+04 5.0000E-02 1.8545E+04 5.0000E-02 1111.8755E+04 5.0000E-02 112113 1.9105E+04 5.0000E-02 1.0000E-01 1141.9319E+041151.9371E+04 1.5000E-01 1.9496E+04 5.0000E-02 116 117 1.9699E+04 5.0000E-02 1.9738E+04 1.0000E-01 118 1.9768E+04 5.0000E-02 119 120 1.9785E+04 5.0000E-02

seismo.ech

216

Page

8

ri Mar 3 13:56:03 2000

(35)

Listing for Ron Janetzke

a farmatur barre

i Mar 3 13:23:04 2000

Page

10

exec: Welcome to TPA Version 4.0beta Job started: Fri Mar 3 13:16:28 2000 REPOSITORY DESIGN INFORMATION Waste Number of WP Subarea Area [m^2] # [MTU] 723591.3 1 14200.8 1455 15303.7 2 784763.0 1568 3 390372.0 7564.0 775 4157.8 4 207581.3 426 5 378972.8 7417.6 760 424872.5 8305.8 851 6 7 163938.3 3152.5 323 393468.9 7944.6 814 8 856.82238463061 Total Area [acre] Total Buried Waste [MTU] = 68046.720000000 Repository AML [MTU/acre] = 79.417532992367 Specified Global Parameters: 10000.0 (yr) Compliance Period = Maximum Simulation Time = 40000.0 (yr) Number Of Realizations = 2 Number Of Subareas = 8 Volcanism scenario = 1 (yes=1, no=0) 1 (yes=1, no=0) Faulting scenario = Seismic scenario = 1 (yes=1, no=0) Distance to Receptor Group = 20.0 (km) \*\*>>> CAUTION: CHECKING OF NUCLIDES AND CHAINS IS DISABLED <<<\*\* \*\*>>> You may not be using the standard chains specified <<<\*\* <<<\*\* \*\*>>> in the invent module. \*\*>>> (see "CheckNuclidesAndChains(yes=1,no=0)" in tpa.inp)<<<\*\* \*\*\*>>> NOTE: When running with volcanism, verify that <<<\*\*\* \*\*\*>>> the maximum value of the PDF for parameter <<<\*\*\* \*\*\*>>> TimeOfNextVolcanicEventinRegionOfInterest[yr] is <<<\*\*\* <<<\*\*\* \*\*\*>>> equal to the parameter MaximumTime[yr]. The specified path for data = \$TPA\_DATA/ The specified path for codes = \$TPA\_TEST/ \*\*To modify global parameters or the path, stop code execution using control-C\* \*\*\*>>> WARNING: THE APPEND OPTION IS SELECTED <<<\*\*\* (see "OutputMode(0=None,1=All,2=UserDefined)" in tpa.inp) For "SelectAppendFiles", a value of 4 (seismo.ech and seismo.rlt only) was set in tpa.inp. By selecting this option, files are written which may require 1 meg of disk space. (more disk space could be needed) \_\_\_\_\_\_ \_ \_ \_ \_ \_ \_ subarea 1 of 8 realization 1 of 2 exec: calling uzflow exec: calling nfenv exec: calling ebsfail ebsfail: time of WP failure = 26976.1 yr

298 5 40k.out

ti Mar 3 13:23:04 2000

218 Page

11

Listing for Ron Janetzke

exec: calling seismo exec: calling faulto exec: calling volcano exec: failed WPs from INITIAL event = 4 at time = 0.0 yr exec: failed WPs from CORROSION event = 1451 at time = 26976.1 yr \*\*\* failed WPs: all WPs failed ( 1455) \*\*\* Total WPs may not equal sum of event WPs due to roundoff. exec: calling ebsrel Highest release rates from Sub Area Tc99 8.6460E-02 [Ci/yr/SA] at 3.266E+04 yr Ni59 1.6764E-02 [Ci/yr/SA] at 3.266E+04 yr Am243 9.3187E-03 [Ci/yr/SA] at 3.266E+04 yr 3.266E+04 yr Np237 7.4597E-03 [Ci/yr/SA] at 5.9839E-03 [Ci/yr/SA] at 4.000E+04 yr Pu239 Th230 3.3643E-03 [Ci/yr/SA] at 4.000E+04 yr exec: calling uzft \*\*\* NEFTRAN is skipped for this UZ path since no layers have significant ground water travel time. \*\*\* Highest release rates from UZ 8.6460E-02 [Ci/yr/SA] at 3.266E+04 yr 1.6764E-02 [Ci/yr/SA] at 3.266E+04 yr Tc99 Ni59 Am243 9.3187E-03 [Ci/yr/SA] at 3.266E+04 yr 7.4597E-03 [Ci/yr/SA] at Np237 3.266E+04 yr Pu239 5.9839E-03 [Ci/yr/SA] at 4.000E+04 yr 3.3643E-03 [Ci/yr/SA] at Th230 4.000E+04 yr exec: calling szft Highest release rates from SZ 9.9170E-03 [Ci/yr/SA] at 3.266E+04 yr TC99 Se79 2.5765E-04 [Ci/yr/SA] at 3.266E+04 yr 2.1895E-04 [Ci/yr/SA] at 4.000E+04 yr I129 6.3493E-05 [Ci/yr/SA] at C136 4.000E+04 yr U234 2.6122E-07 [Ci/yr/SA] at 4.000E+04 yr U238 6.5447E-08 [Ci/yr/SA] at 4.000E+04 yr exec: calling dcagw Highest annual dose GW pathway 4.2227E-02 [mrem/yr] at 4.000E+04 yr 3.1281E-03 [mrem/yr] at 3.266E+04 yr 8.5232E-04 [mrem/yr] at 3.266E+04 yr T129 TC99 Se79 4.2629E-04 [mrem/yr] C136 at 4.000E+04 yr 1.3614E-05 [mrem/yr] at 4.000E+04 yr 3.0933E-06 [mrem/yr] at 4.000E+04 yr U234 U238 At end of TPI, annual dose GW pathway 4.2227E-02 [mrem/yr] I129 1.0423E-03 [mrem/yr] TC99 C136 4.2629E-04 [mrem/yr] 2.0356E-04 [mrem/yr] Se79 U234 1.3614E-05 [mrem/yr] U238 3.0933E-06 [mrem/yr] sum 4.3915E-02 [mrem/yr] exec: calling ashplumo exec: calling ashrmovo exec: calling dcags Highest annual dose from GS Pu240 8.4854E+02 [mrem/yr] at 1.682E+03 yr Am241 6.7192E+02 [mrem/yr] at 1.682E+03 yr 1.682E+03 yr 1.682E+03 yr Pu239 5.9676E+02 [mrem/yr] at 4.7546E+01 [mrem/yr] at Am243 4.2009E+00 [mrem/yr] at 1.682E+03 yr Pu242 Np237 3.5436E+00 [mrem/yr] at 1.682E+03 yr - - - - -\_ \_ \_ \_ \_ \_ \_ \_ \_ \_ \_ \_ \_ \_ \_ \_ \_ \_ realization 2 of 2 subarea 1 of 8 exec: calling uzflow exec: calling nfenv exec: calling ebsfail

🖵ri Mar 3 13:23:04 2000

Page

12

ebsfail: time of WP failure = 14488.0 yr exec: calling seismo exec: calling faulto exec: calling volcano exec: failed WPs from INITIAL event = 11 at time = 0.0 yr 6258.4 yr exec: failed WPs from SEISMIC event = 4 at time = exec: failed WPs from CORROSION event = 1441 at time = 14488.0 yr \*\*\* failed WPs: all WPs failed ( 1455) \*\*\* Total WPs may not equal sum of event WPs due to roundoff. exec: calling ebsrel Highest release rates from Sub Area TC99 3.7482E-01 [Ci/yr/SA] at 2.258E+04 yr 2.258E+04 yr Ni59 5.5232E-02 [Ci/yr/SA] at Cs135 3.1499E-02 [Ci/yr/SA] at 2.258E+04 yr 2.3933E-02 [Ci/yr/SA] at Se79 2.258E+04 yr Pb210 1.4049E-02 [Ci/yr/SA] at 4.000E+04 yr 1.2515E-02 [Ci/yr/SA] at Ra226 4.000E+04 yr exec: calling uzft \*\*\* NEFTRAN is skipped for this UZ path since no layers have significant ground water travel time. \*\*\* Highest release rates from UZ Tc99 3.7482E-01 [Ci/yr/SA] at 2.258E+04 yr 5.5232E-02 [Ci/yr/SA] at Ni 59 2.258E+04 yr Cs135 3.1499E-02 [Ci/yr/SA] at 2.258E+04 yr 2.3933E-02 [Ci/yr/SA] at 2.258E+04 yr Se79 Pb210 1.4049E-02 [Ci/yr/SA] at 4.000E+04 yr Ra226 1.2515E-02 [Ci/yr/SA] at 4.000E+04 yr exec: calling szft Highest release rates from SZ TC99 3.0656E-01 [Ci/yr/SA] at 2.258E+04 yr 4.5029E-02 [Ci/yr/SA] at Ni59 3.266E+04 yr Se79 1.7484E-02 [Ci/yr/SA] at 3.266E+04 yr 9.4481E-03 [Ci/yr/SA] at 1.9242E-03 [Ci/yr/SA] at 4.000E+04 yr Np237 I129 2.258E+04 yr 1.0827E-03 [Ci/yr/SA] at 2.258E+04 yr C136 exec: calling dcagw Highest annual dose GW pathway Np237 3.3530E+00 [mrem/yr] at 4.000E+04 yr I129 2.7872E-01 [mrem/yr] at 2.258E+04 yr 4.7686E-02 [mrem/yr] 3.9175E-02 [mrem/yr] at 2.258E+04 yr Tc99 Se79 at 3.266E+04 yr Ni59 6.8129E-03 [mrem/yr] at 3.266E+04 yr 5.4060E-03 [mrem/yr] C136 at 2.258E+04 yr At end of TPI, annual dose GW pathway 3.3530E+00 [mrem/yr] Np237 7.1146E-02 [mrem/yr] T129 Tc99 2.5514E-02 [mrem/yr] 1.7127E-02 [mrem/yr] Se79 Ni59 5.1855E-03 [mrem/yr] 8.1764E-04 [mrem/yr] C136 sum 3.4728E+00 [mrem/yr] exec: calling ashplumo exec: calling ashrmovo exec: calling dcags Highest annual dose from GS 7.0818E+03 [mrem/yr] at 8.101E+03 yr Pu239 Pu240 6.0633E+03 [mrem/yr] at 8.101E+03 yr 3.6760E+02 [mrem/yr] at Am243 8.101E+03 yr 5.8635E+01 [mrem/yr] at Pu242 8.101E+03 yr 5.2928E+01 [mrem/yr] at Np237 8.101E+03 yr U234 1.9235E+01 [mrem/yr] at 8.101E+03 yr exec: end realizations exec: Run Successfully Completed

Listing for Ron Janetzke



**Tri Mar 3 14:16:55 2000** 

a National National



Input file tpa.inp as supplied with TPA Version 4.0beta Code. Test 298\_5 TPI=40,000. TPA 4.0beta, Job started: Fri Mar 3 13:56:25 2000 Number of Failed WPs by Type of Disruptive Event

Including Time of Event - Values for Each Vector

vector #igact	time	#corrode	#seismic	#fault
unitless unitless	yr	unitless	unitless	unitless
1	2.6976E+04	1.4510E+03	0.0000E+00	0.0000E+00
0.0000E+00 2 0.0000E+00	6.2584E+03	0.0000E+00	4.0000E+00	0.0000E+00
0.0000E+00 2 0.0000E+00	1.4488E+04	1.4410E+03	0.0000E+00	0.0000E+00

wpsfail.res



Input file tpa.inp as supplied with TPA Version 4.0beta Code. Test 298\_5 TPI=40,000. TPA 4.0beta, Job started: Fri Mar 3 13:56:25 2000 Echo of SEISMO Input Values

with the output mode specified in "tpa.inp"

REALIZATION 1

ALL SUBAREAS

(same values and times for all subareas and vectors)

ntim 211

Listing for Ron Janetzke

44455555555556666666666667777777777788888888	$\begin{array}{c} 1.8743E+02\\ 2.9413E+02\\ 2.0098E+02\\ 2.0800E+02\\ 2.1518E+02\\ 2.2252E+02\\ 2.3004E+02\\ 2.3774E+02\\ 2.4562E+02\\ 2.5368E+02\\ 2.6193E+02\\ 2.7037E+02\\ 2.7037E+02\\ 2.7037E+02\\ 2.7037E+02\\ 2.7037E+02\\ 3.0616E+02\\ 3.0616E+02\\ 3.5582E+02\\ 3.5582E+02\\ 3.5582E+02\\ 3.5582E+02\\ 3.4542E+02\\ 3.5582E+02\\ 3.5582E+02\\ 3.4542E+02\\ 3.5582E+02\\ 3.6646E+02\\ 3.7735E+02\\ 3.8849E+02\\ 3.5582E+02\\ 3.6646E+02\\ 3.7735E+02\\ 3.8849E+02\\ 3.574E+02\\ 4.2352E+02\\ 4.6106E+02\\ 4.3574E+02\\ 4.825E+02\\ 4.6106E+02\\ 4.7416E+02\\ 4.8757E+02\\ 5.0130E+02\\ 5.1535E+02\\ 5.5949E+02\\ 5.5949E+02\\ 5.5949E+02\\ 5.5949E+02\\ 5.5949E+02\\ 5.5949E+02\\ 5.5949E+02\\ 5.5949E+02\\ 5.9067E+02\\ 6.0680E+02\\ 6.2332E+02\\ 6.7522E+02\\ 8.542E+02\\ 8.362E+02\\ 8.542E+02\\ 8.7674E+02\\ 8.9957E+02\\ 9.2294E+02\\ 8.9957E+02\\ 9.2294E+02\\ 8.7674E+02\\ 8.9957E+02\\ 9.2294E+02\\ 8.542E+02\\ 8$
98	8.3262E+02
99	8.5442E+02
100	8.7674E+02
101	8.9957E+02
102	9.2294E+02

## **F**i Mar 3 14:16:59 2000

222 Page 397 **2** 

## Listing for Ron Janetzke

seismo.ech

223

Page

3

ri Mar 3 14:16:59 2000

$177 \\ 178 \\ 179 \\ 180 \\ 181 \\ 182 \\ 183 \\ 184 \\ 185 \\ 186 \\ 187 \\ 188 \\ 189 \\ 190 \\ 191 \\ 192 \\ 193 \\ 194 \\ 195 \\ 196 \\ 197 \\ 198 \\ 199 \\ 200 \\ 201 \\ 202 \\ 203 \\ 300 \\ 201 \\ 200 \\ 201 \\ 200 \\ 200 \\ 200 \\ 200 \\ 200 \\ 200 \\ 200 \\ 200 \\ 200 \\ 200 \\ 200 \\ 200 \\ 200 \\ 200 \\ 200 \\ 200 \\ 200 \\ 200 \\ 200 \\ 200 \\ 200 \\ 200 \\ 200 \\ 200 \\ 200 \\ 200 \\ 200 \\ 200 \\ 200 \\ 200 \\ 200 \\ 200 \\ 200 \\ 200 \\ 200 \\ 200 \\ 200 \\ 200 \\ 200 \\ 200 \\ 200 \\ 200 \\ 200 \\ 200 \\ 200 \\ 200 \\ 200 \\ 200 \\ 200 \\ 200 \\ 200 \\ 200 \\ 200 \\ 200 \\ 200 \\ 200 \\ 200 \\ 200 \\ 200 \\ 200 \\ 200 \\ 200 \\ 200 \\ 200 \\ 200 \\ 200 \\ 200 \\ 200 \\ 200 \\ 200 \\ 200 \\ 200 \\ 200 \\ 200 \\ 200 \\ 200 \\ 200 \\ 200 \\ 200 \\ 200 \\ 200 \\ 200 \\ 200 \\ 200 \\ 200 \\ 200 \\ 200 \\ 200 \\ 200 \\ 200 \\ 200 \\ 200 \\ 200 \\ 200 \\ 200 \\ 200 \\ 200 \\ 200 \\ 200 \\ 200 \\ 200 \\ 200 \\ 200 \\ 200 \\ 200 \\ 200 \\ 200 \\ 200 \\ 200 \\ 200 \\ 200 \\ 200 \\ 200 \\ 200 \\ 200 \\ 200 \\ 200 \\ 200 \\ 200 \\ 200 \\ 200 \\ 200 \\ 200 \\ 200 \\ 200 \\ 200 \\ 200 \\ 200 \\ 200 \\ 200 \\ 200 \\ 200 \\ 200 \\ 200 \\ 200 \\ 200 \\ 200 \\ 200 \\ 200 \\ 200 \\ 200 \\ 200 \\ 200 \\ 200 \\ 200 \\ 200 \\ 200 \\ 200 \\ 200 \\ 200 \\ 200 \\ 200 \\ 200 \\ 200 \\ 200 \\ 200 \\ 200 \\ 200 \\ 200 \\ 200 \\ 200 \\ 200 \\ 200 \\ 200 \\ 200 \\ 200 \\ 200 \\ 200 \\ 200 \\ 200 \\ 200 \\ 200 \\ 200 \\ 200 \\ 200 \\ 200 \\ 200 \\ 200 \\ 200 \\ 200 \\ 200 \\ 200 \\ 200 \\ 200 \\ 200 \\ 200 \\ 200 \\ 200 \\ 200 \\ 200 \\ 200 \\ 200 \\ 200 \\ 200 \\ 200 \\ 200 \\ 200 \\ 200 \\ 200 \\ 200 \\ 200 \\ 200 \\ 200 \\ 200 \\ 200 \\ 200 \\ 200 \\ 200 \\ 200 \\ 200 \\ 200 \\ 200 \\ 200 \\ 200 \\ 200 \\ 200 \\ 200 \\ 200 \\ 200 \\ 200 \\ 200 \\ 200 \\ 200 \\ 200 \\ 200 \\ 200 \\ 200 \\ 200 \\ 200 \\ 200 \\ 200 \\ 200 \\ 200 \\ 200 \\ 200 \\ 200 \\ 200 \\ 200 \\ 200 \\ 200 \\ 200 \\ 200 \\ 200 \\ 200 \\ 200 \\ 200 \\ 200 \\ 200 \\ 200 \\ 200 \\ 200 \\ 200 \\ 200 \\ 200 \\ 200 \\ 200 \\ 200 \\ 200 \\ 200 \\ 200 \\ 200 \\ 200 \\ 200 \\ 200 \\ 200 \\ 200 \\ 200 \\ 200 \\ 200 \\ 200 \\ 200 \\ 200 \\ 200 \\ 200 \\ 200 \\ 200 \\ 200 \\ 200 \\ 200 \\ 200 \\ 200 \\ 200 \\ 200 \\ 200 \\ 200 \\ 200 \\ 200 \\ 200 \\ 200 \\ 200 \\ 200 \\ 200 \\ 200 \\ 200 \\ 200 \\ 200 \\ 200 \\ 200 \\ 200 \\ 200 \\ 200 \\ 200 \\ 200 \\ 200 \\ 200 \\ 200 \\ 200 \\ 200 \\ 200 \\ 200 $	5.6964E+03 5.8321E+03 5.9709E+03 6.1130E+03 6.2584E+03 6.5596E+03 6.7154E+03 6.7154E+03 7.0382E+03 7.2053E+03 7.2053E+03 7.3763E+03 7.3763E+03 7.9137E+03 8.1013E+03 8.2933E+03 8.4897E+03 8.8966E+03 9.1072E+03 9.3227E+03 9.5433E+03 9.7690E+03 1.0000E+04 1.0734E+04
199	9.5433E+03
201	1.0000E+04
203	1.1682E+04
204	1.2907E+04
205	1.4488E+04
206	1.6531E+04
207	1.9169E+04
208	2.2576E+04
209	2.6976E+04
210	3.2660E+04
211	4.0000E+04

(the following values are for each vector)

	_	
	ofevents = 217	
event	timeofseismicevents	typeofseismicevents
1	2.7298E+02	1.5000E-01
2 3	3.6246E+02	5.0000E-02
3	4.9809E+02	5.0000E-02
4	9.6572E+02	5.0000E-02
5	9.7723E+02	5.0000E-02
6	1.0031E+03	1.0000E-01
7	1.2102E+03	1.0000E-01
8	1.2514E+03	5.0000E-02
9	1.6458E+03	5.0000E-02
10	1.8328E+03	5.0000E-02
11	2.0590E+03	1.0000E-01
12	2.2055E+03	2.5000E-01
13	2.9203E+03	5.0000E-02
14	2.9428E+03	5.0000E-02
15	3.1100E+03	1.0000E-01
16	3.1212E+03	5.0000E-02
17	3.4762E+03	5.0000E-02
18	3.4979E+03	1.0000E-01
19	3.5065E+03	5.0000E-02
20	3.9697E+03	5.0000E-02
21	4.5088E+03	5.0000E-02
22	4.5613E+03	5.0000E-02
23	4.8013E+03	5.0000E-02

## seismo.ech

22.4/ Page 357

4

i Mar 3 14:16:59 2000

24 25 26 27 28 30 31 32 33 34 35 36 78 39 41 42 43 44 50 52 53 54 55 56 75 89 61 62 63 64 56 67 68 970 71 273 74 75 76 77 89 80 81 82 83	5.0922E+03 5.2610E+03 5.2595E+03 5.7334E+03 6.3194E+03 6.236E+03 6.7108E+03 6.7383E+03 6.7562E+03 6.9456E+03 7.7367E+03 7.367E+03 8.2304E+03 8.2304E+03 8.2464E+03 8.3806E+03 8.3901E+03 8.4474E+03 8.5128E+03 8.7196E+03 9.0950E+03 9.0950E+03 9.0985E+03 9.2890E+03 9.2890E+03 9.2890E+03 9.2890E+03 9.2890E+03 9.2890E+03 9.2890E+03 9.2930E+03 9.9451E+03 9.2990E+03 9.3930E+03 9.24451E+03 9.4451E+03 9.505E+03 9.505E+03 9.2890E+03 9.2890E+03 9.3930E+03 9.2451E+04 1.0072E+04 1.0072E+04 1.0072E+04 1.0534E+04 1.0534E+04 1.054E+04 1.2249E+04 1.2249E+04 1.2299E+04 1.2999E+04 1.2999E+04 1.2999E+04 1.3194E+04 1.3194E+04 1.3194E+04 1.3393E+04 1.3455E+04 1.3485E+04 1.3485E+04 1.3485E+04 1.3485E+04 1.3485E+04 1.3485E+04 1.3485E+04 1.3485E+04 1.3485E+04 1.3485E+04 1.5751E+04 1.5957E+04 1.5957E+04	$\begin{array}{c} 2.5000E-01\\ 5.0000E-02\\ 1.0000E-02\\ 1.0000E-02\\ 5.0000E-02\\ 5.0000E-02\\ 5.0000E-02\\ 5.0000E-02\\ 5.0000E-02\\ 5.0000E-02\\ 5.0000E-01\\ 1.0000E-01\\ 1.0000E-01\\ 1.0000E-01\\ 1.0000E-01\\ 1.0000E-01\\ 1.0000E-02\\ 5.0000E-02\\ 5.0000E-02\\$
80 81 82	1.5279E+04 1.5751E+04 1.5844E+04	1.5000E-01 5.0000E-01 2.0000E-01
88	1.7187E+04	5.0000E-02

ri Mar 3 14:16:59 2000

225 age 35-

Page

	1. S. M. C	
89	1.7304E+0	4 1.0000E-01
90	1.7406E+0	
91	1.7608E+0	
92	1.7703E+0	
93	1.7881E+0	4 5.0000E-02
94	1.7922E+0	4 5.0000E-02
95	1.7926E+0	4 1.5000E-01
96	1.7942E+0	4 1.5000E-01
97	1.8274E+0	
98	1.8558E+0	
99	1.8909E+0	
100	1.9030E+0	
101	1.9157E+0	
102	1.9997E+0	
103	2.0146E+0	
104	2.0371E+0	
105	2.0452E+0	
106	2.0497E+0	
107	2.0761E+0	
108	2.0808E+0	
109	2.1028E+0	
110	2.1092E+0	
111	2.1144E+0 2.1296E+0	
$\begin{array}{c} 112 \\ 113 \end{array}$	2.1296E+0	
$113 \\ 114$	2.1314E+0 2.1717E+0	
114	2.2017E+0	
115	2.2017E+0	
117	2.2068E+0	
118	2.2343E+0	-
119	2.2419E+0	
120	2.2806E+0	-
121	2.2870E+0	
		F 0000 0 00

02 02 02 01 02 5.0000E-02 2.2870E+04 5.0000E-02 2.2871E+04 5.0000E-02 2.3040E+042.3190E+04 3.0000E-01 5.0000E-02 2.3323E+04 5.0000E-02 2.3368E+04 5.0000E-02 2.3681E+04 5.0000E-02 2.3978E+042.4147E+04 5.0000E-02 2.4171E+04 5.0000E-02 1.0000E-01 2.4183E+04 2.4197E+04 1.0000E-01 5.0000E-02 2.4498E+04 2.4573E+04 5.0000E-02 2.4727E+04 5.0000E-02 5.0000E-02 2.5085E+04 2.5197E+04 5.0000E-02 1.0000E-01 2.5243E+04 1.0000E-01 2.5756E+04 2.5828E+04 1.0000E-01 5.0000E-02 2.6270E+04 2.6579E+04 1.5000E-01 2.6738E+04 5.0000E-02 5.0000E-02 2.6768E+04 2.7357E+04 5.0000E-02 5.0000E-02 2.7364E+04 2.7450E+04 5.0000E-02 2.7640E+04 5.0000E-02 5.0000E-02 2.7957E+04 2.8037E+04 5.0000E-02 5.0000E-02 2.8303E+04 2.8359E+04 2.0000E-01 5.0000E-02 2.8413E+04

seismo.ech

226

Page⁄

6

ri Mar 3 14:16:59 2000

397

je.

122

123 124

125

126

127

128 129

130

131

132

 $\frac{133}{134}$ 

135

136 137

138

139 140

 $\frac{141}{142}$ 

143

144

145

 $\begin{array}{c} 146 \\ 147 \end{array}$ 

148

149

150

151

152

Listing for Ron Janetzke

154	2.8606E+04	1.0000E-01
155	2.8697E+04	5.0000E-02
156	2.8818E+04	1.0000E-01
157	2.9202E+04	5.0000E-02
158	2.9350E+04	5.0000E-02
159	2.9409E+04	5.0000E-02
		1 5000E 02
160	2.9494E+04	1.5000E-01
161	3.0062E+04	5.0000E-02
162	3.0106E+04	5.0000E-02
163	3.0245E+04	5.0000E-02
164	3.0353E+04	5.0000E-02
165	3.0546E+04	1.0000E-01
166	3.0622E+04	5.0000E-02
167	3.0657E+04	5.0000E-02
168	3.0855E+04	5.0000E-02
169	3.0965E+04	5.0000E-02
170	3.1695E+04	5.0000E-02
171	3.1798E+04	5.0000E-02
172	3.1799E+04	1.0000E-01
173	3.2063E+04	1.0000E-01
174	3.2319E+04	1.0000E-01
175	3.2326E+04	1,5000E-01
176	3.2427E+04	5.0000E-02
177	3.2486E+04	1.0000E-01
178	3.2611E+04	2.0000E-01
179	3.2684E+04	1.0000E-01
	3.2791E+04	
180		5.0000E-02
181	3.2920E+04	5.0000E-02
182	3.3348E+04	5.0000E-02
183	3.3410E+04	5.0000E-02
184	3.3623E+04	5.0000E-02
185	3.3689E+04	1.0000E-01
186	3.4048E+04	5.0000E-02
187	3.4533E+04	5.0000E-02
188	3.4610E+04	1.0000E-01
189		
	3.4664E+04	1.0000E-01
190	3.4832E+04	5.0000E-02
191	3.4974E+04	5.0000E-02
192	3.5139E+04	1.5000E-01
193	3.5391E+04	5.0000E-02
194	3.5581E+04	5.0000E-02
195	3.5604E+04	5.0000E-02
196	3.5679E+04	5.0000E-02
197	3.6096E+04	2.5000E-01
198	3.6099E+04	5.0000E-02
199	3.6114E+04	5.0000E-02
200	3.6119E+04	5.0000E-02
201	3.6344E+04	5.0000E-02
202	3.6410E+04	1.0000E-01
203	3.6652E+04	5.0000E-02
204	3.6743E+04	2.0000E-01
205	3.7527E+04	5.0000E-02
206	3.7543E+04	2.5000E-01
207	3.8577E+04	5.0000E-02
208	3.8607E+04	5.0000E-02
209	3.8844E+04	5.0000E-02
210	3.8857E+04	5.0000E-01
211	3.9120E+04	5.0000E-02
212	3.9284E+04	1.0000E-01
213	3.9491E+04	1.0000E-01
214	3.9552E+04	5.0000E-02
215	3.9588E+04	1.5000E-01
216	3.9611E+04	1.0000E-01
217	3.9726E+04	1.0000E-01
1	0.07200104	T.00000 01

Fri Mar 3 14:17:00 2000

seismo.ech

22/35

Page 7 Listing for Ron Janetzke

2

Fri Mar 3 14:17:00 2000

228

Pagé

8

497

REALIZATION

ALL SUBAREAS

number	ofevents = 238	
event	timeofseismicevents	typeofseismicevents
1	1.2527E+01	5.0000E-02
2	3.9924E+02	5.0000E-02
3 4	4.1373E+02	5.0000E-02
4 5	4.6255E+02 7.3680E+02	5.0000E-02 1.5000E-01
6	8.1708E+02	5.0000E-02
7	8.2961E+02	5.0000E-02
8	9.6140E+02	5.0000E-02
9	1.0032E+03	5.0000E-02
10	1.1745E+03	5.0000E-02
$\begin{array}{c} 11 \\ 12 \end{array}$	1.3062E+03	5.0000E-02
$12 \\ 13$	1.3894E+03 1.4566E+03	5.0000E-02 1.0000E-01
$13 \\ 14$	1.5558E+03	1.5000E-01
15	1.5909E+03	5.0000E-02
16	1.7819E+03	1.0000E-01
17	2.4110E+03	5.0000E-02
18	2.4258E+03	5.0000E-02
19	2.6411E+03	5.0000E-02
20 21	2.6501E+03 2.9539E+03	1.0000E-01 1.0000E-01
22	3.3314E+03	5.0000E-02
23	3.6335E+03	5.0000E-02
24	3.6865E+03	5.0000E-02
25	3.7051E+03	3.0000E-01
26	3.9448E+03	1.0000E-01
27 28	3.9595E+03 4.0632E+03	5.0000E-02
28 29	4.1099E+03	3.0000E-01 1.0000E-01
30	4.3373E+03	1.0000E-01
31	4.5935E+03	1.5000E-01
32	4.6667E+03	5.0000E-02
33	4.9332E+03	5.0000E-02
34	5.1303E+03	5.0000E-02
35 36	5.2975E+03 5.4241E+03	1.0000E-01
37	5.5428E+03	5.0000E-02 1.5000E-01
38	5.8311E+03	5.0000E-02
39	6.0744E+03	1.0000E-01
40	6.1510E+03	5.0000E-02
41	6.3262E+03	4.5000E-01
42 43	6.6136E+03	5.0000E-02
43 44	6.6610E+03 6.7401E+03	5.0000E-02 5.0000E-02
45	6.8756E+03	2.5000E-01
46	6.9212E+03	5.0000E-02
47	7.1608E+03	5.0000E-02
48	7.2093E+03	5.0000E-02
49	7.3820E+03	5.0000E-02
50 51	7.4428E+03 7.4735E+03	1.5000E-01 5.0000E-02
52	7.6353E+03	5.0000E-02
53	7.8756E+03	5.0000E-02
54	7.9252E+03	5.0000E-02
55	7.9709E+03	5.0000E-02
56	8.0213E+03	2.0000E-01
57	8.0659E+03	5.0000E-02

$\begin{array}{c} 58\\ 59\\ 60\\ 61\\ 62\\ 63\\ 64\\ 65\\ 667\\ 68\\ 69\\ 70\\ 71\\ 72\\ 73\\ 74\\ 75\\ 76\\ 77\\ 78\\ 79\\ 801\\ 82\\ 83\\ 84\\ 85\\ 868\\ 87\\ 88\\ 8990\\ 91\\ 922\\ 93\\ 94\\ 95\\ 96\\ 97\\ 98\\ 990\\ 100\\ 101\\ 102\\ 103\\ 104\\ 105\\ 106\\ 107\\ 108\\ 109\\ 110\\ 111\\ 112\\ 113\\ 114\\ 115\\ 116\end{array}$	8.2442E+03 8.4413E+03 8.4479E+03 8.6398E+03 9.1217E+03 9.2414E+03 9.2961E+03 9.2961E+03 9.7329E+03 1.0267E+04 1.0486E+04 1.0840E+04 1.0964E+04 1.1392E+04 1.1578E+04 1.2014E+04 1.2014E+04 1.22510E+04 1.22510E+04 1.2250E+04 1.3269E+04 1.3269E+04 1.3558E+04 1.3558E+04 1.3545E+04 1.3545E+04 1.3545E+04 1.3558E+04 1.3578E+04 1.4142E+04 1.4142E+04 1.4142E+04 1.5738E+04 1.5902E+04 1.5902E+04 1.5902E+04 1.593E+04 1.5902E+04 1.593E+04 1.593E+04 1.593E+04 1.593E+04 1.593E+04 1.593E+04 1.593E+04 1.593E+04 1.593E+04 1.593E+04 1.593E+04 1.593E+04 1.593E+04 1.5932E+04 1.5932E+04 1.5932E+04 1.5932E+04 1.5932E+04 1.5932E+04 1.5932E+04 1.5932E+04 1.5932E+04 1.5932E+04 1.5932E+04 1.5932E+04 1.5932E+04 1.5932E+04 1.5932E+04 1.5932E+04 1.5932E+04 1.5932E+04 1.5932E+04 1.5932E+04 1.5932E+04 1.5932E+04 1.5932E+04 1.5932E+04 1.5932E+04 1.5932E+04 1.5932E+04 1.9105E+04 1.9319E+04 1.9371E+04 1.9371E+04 1.9496E+04	$\begin{array}{c} 1.0000E-01\\ 5.0000E-02\\ 5.0000E-02\\ 5.0000E-02\\ 1.0000E-01\\ 5.0000E-02\\ 1.0000E-01\\ 1.0000E-02\\ 1.0000E-02\\ 1.0000E-02\\ 1.0000E-02\\ 1.0000E-01\\ 1.0000E-01\\ 1.0000E-01\\ 1.0000E-01\\ 1.0000E-01\\ 1.0000E-01\\ 1.0000E-01\\ 1.0000E-01\\ 1.0000E-02\\ 1.000E-02\\ 1.0000E-02\\ 1.000E-02\\ 1.000E-02$
$     111 \\     112 \\     113 \\     114 \\     115   $	1.8545E+04 1.8755E+04 1.9105E+04 1.9319E+04	5.0000E-02 5.0000E-02 5.0000E-02 1.0000E-01

seismo.ech

ri Mar 3 14:17:00 2000

225

Page

9

$\begin{array}{c} 123\\ 124\\ 125\\ 126\\ 127\\ 128\\ 129\\ 130\\ 131\\ 132\\ 133\\ 134\\ 135\\ 136\\ 137\\ 138\\ 139\\ 140\\ 141\\ 142\\ 143\\ 149\\ 150\\ 151\\ 152\\ 156\\ 157\\ 158\\ 159\\ 160\\ 161\\ 162\\ 163\\ 166\\ 167\\ 168\\ 169\\ 171\\ 172\\ 173\\ 174\\ 175\\ 176\\ 177\\ 178\\ 179\\ 180\\ 181\\ 182\\ 183\\ 142\\ 183\\ 142\\ 183\\ 142\\ 183\\ 142\\ 183\\ 142\\ 143\\ 142\\ 143\\ 142\\ 143\\ 142\\ 143\\ 142\\ 143\\ 142\\ 143\\ 142\\ 143\\ 142\\ 143\\ 142\\ 143\\ 142\\ 143\\ 142\\ 143\\ 142\\ 143\\ 142\\ 143\\ 142\\ 143\\ 142\\ 143\\ 142\\ 143\\ 142\\ 143\\ 142\\ 143\\ 142\\ 143\\ 142\\ 143\\ 142\\ 143\\ 142\\ 143\\ 142\\ 143\\ 142\\ 143\\ 142\\ 143\\ 142\\ 143\\ 142\\ 143\\ 142\\ 143\\ 142\\ 143\\ 142\\ 143\\ 142\\ 143\\ 142\\ 143\\ 142\\ 143\\ 142\\ 143\\ 142\\ 143\\ 142\\ 143\\ 142\\ 143\\ 142\\ 143\\ 142\\ 143\\ 142\\ 143\\ 142\\ 143\\ 142\\ 143\\ 142\\ 143\\ 142\\ 143\\ 142\\ 143\\ 142\\ 143\\ 142\\ 143\\ 142\\ 143\\ 142\\ 143\\ 142\\ 143\\ 142\\ 143\\ 142\\ 143\\ 142\\ 143\\ 142\\ 143\\ 142\\ 143\\ 142\\ 143\\ 1422\\ 1432\\ 1422\\ 1422222222$	2.0755E+04 2.0978E+04 2.0994E+04 2.1018E+04 2.1220E+04 2.1287E+04 2.1287E+04 2.1509E+04 2.1565E+04 2.1565E+04 2.1711E+04 2.1825E+04 2.2191E+04 2.2278E+04 2.2191E+04 2.2278E+04 2.2518E+04 2.2714E+04 2.2714E+04 2.2781E+04 2.2884E+04 2.4294E+04 2.4294E+04 2.4528E+04 2.4606E+04 2.4606E+04 2.4606E+04 2.4606E+04 2.5338E+04 2.5338E+04 2.5348E+04 2.5348E+04 2.5718E+04 2.5718E+04 2.5718E+04 2.5982E+04 2.6200E+04 2.6200E+04 2.6200E+04 2.6200E+04 2.6764E+04 2.6916E+04 2.6916E+04 2.6925E+04 2.6764E+04 2.6925E+04 2.6764E+04 2.6916E+04 2.6925E+04 2.7382E+04 2.8606E+04 2.8606E+04 2.8606E+04 2.8606E+04 2.8606E+04 2.8606E+04 2.8606E+04 2.8606E+04 2.8606E+04 2.8606E+04 2.8606E+04 2.8606E+04 2.8606E+04 2.8606E+04 2.8606E+04 2.8606E+04 2.8606E+04 2.8606E+04 2.8606E+04 2.8606E+04 2.8606E+04 2.8606E+04 2.8606E+04 2.8606E+04 2.8606E+04 2.8606E+04 2.8606E+04 2.8606E+04 2.8606E+04 2.8606E+04 2.8606E+04 2.8606E+04 2.8606E+04 2.8606E+04 2.8606E+04 2.8606E+04 2.8606E+04 2.8606E+04 2.8606E+04 2.8606E+04 2.8606E+04 2.8606E+04 2.8606E+04 2.8606E+04 2.8606E+04 2.8606E+04 2.8606E+04 2.8606E+04 2.8606E+04 2.8606E+04 2.8606E+04 2.8606E+04 2.8606E+04 2.8606E+04 2.8606E+04 2.8606E+04 2.8606E+04 2.8606E+04 2.8606E+04 2.8606E+04 2.8606E+04 2.8606E+04 2.8606E+04 2.8606E+04 2.8606E+04 2.8606E+04 2.8606E+04 2.8606E+04 2.8606E+04 2.8606E+04 2.8606E+04 2.8606E+04 2.8606E+04 2.8606E+04 2.8606E+04 2.8606E+04 2.8606E+04 2.8606E+04 2.8606E+04 2.8606E+04 2.8606E+04 2.8606E+04 2.8606E+04 2.8606E+04 2.8606E+04 2.8606E+04 2.8606E+04 2.8606E+04 2.8606E+04 2.8606E+04 2.8606E+04 2.8606E+04 2.8606E+04 2.8606E+04 2.8606E+04 2.8606E+04 2.8606E+04 2.8606E+04 2.8606E+04 2.8606E+04 2.8606E+04 2.8606E+04 2.8606E+04 2.8606E+04 2.8606E+04 2.8606E+04 2.8606E+04 2.8606E+04 2.8606E+04 2.8606E+04 2.8606E+04 2.8606E+04 2.8606E+04 2.8606E+04 2.8606E+04 2.8606E+04 2.8606E+04 2.8606E+04 2.8606E+04 2.8606E+04 2.8606E+04 2.8606E+04 2.8606E+04 2.8606E+04 2.8606E+04 2.8606E+04 2.8606E+04 2.8606E+04 2.8606E+04 2.8606E+04 2.8606E+04 2.8606E+04 2.8606E+04 2.8606E+04 2.8606E+04 2.8606E+04	$\begin{array}{c} 1.0000E-01\\ 5.0000E-02\\ 5.0000E-02\\ 5.0000E-02\\ 5.0000E-02\\ 5.0000E-02\\ 5.0000E-02\\ 5.0000E-02\\ 1.0000E-01\\ 1.0000E-01\\ 1.0000E-01\\ 1.0000E-01\\ 1.0000E-01\\ 1.0000E-01\\ 1.0000E-01\\ 1.0000E-02\\ 1.0000E-02\\ 1.0000E-02\\ 1.0000E-02\\ 1.0000E-02\\ 1.5000E-01\\ 5.0000E-02\\ 1.5000E-01\\ 5.0000E-02\\ 1.5000E-01\\ 1.0000E-01\\ 1.0000E-02\\ 5.0000E-02\\ 5.000E-02\\ 5.000E-02\\ 5.000E-02\\ 5.000E-02\\ 5.000E-02\\ 5.00$
180	3.0818E+04	5.0000E-02
181	3.1343E+04	5.0000E-02
182	3.1768E+04	5.0000E-02

30/39

2 Page

10

**F**ri Mar 3 14:17:00 2000

188	3.2157E+04	1.5000E-01
189	3.2229E+04	1.0000E-01
190	3.2251E+04	5.0000E-02
191	3.2300E+04	1.5000E-01
192	3.2325E+04	5.0000E-02
193	3.2720E+04	5.0000E-02
194	3.2792E+04	1.5000E-01
195	3.2820E+04	1.0000E-01
196	3.2889E+04	5.0000E-02
197	3.3010E+04	2.0000E-01
198	3.3129E+04	5.0000E-02
199 200 201 202 203	3.3374E+04 3.3443E+04 3.3770E+04 3.3778E+04 3.3836E+04 2.2007E+04	5.0000E-02 1.0000E-01 5.0000E-02 5.0000E-02 5.0000E-02
204 205 206 207 208 209	$\begin{array}{c} 3.3990 \pm +04 \\ 3.4093 \pm +04 \\ 3.4223 \pm +04 \\ 3.4275 \pm +04 \\ 3.4624 \pm +04 \\ 3.4624 \pm +04 \\ 3.4764 \pm +04 \end{array}$	5.0000E-02 5.0000E-02 1.5000E-01 1.0000E-01 3.5000E-01 5.0000E-02
210	3.4822E+04	5.0000E-02
211	3.4841E+04	1.0000E-01
212	3.5037E+04	5.0000E-02
213	3.5101E+04	5.0000E-02
214	3.5171E+04	2.0000E-01
215 216 217 218 219 220	$\begin{array}{c} 3.5214 \pm +04 \\ 3.5266 \pm +04 \\ 3.5535 \pm +04 \\ 3.5559 \pm +04 \\ 3.5683 \pm +04 \\ 3.5695 \pm +04 \\ 3.5695 \pm +04 \end{array}$	5.0000E-02 1.0000E-01 5.0000E-02 5.0000E-02 1.0000E-01 1.0000E-01
221	3.6137E+04	2.5000E-01
222	3.6185E+04	5.0000E-02
223	3.6333E+04	1.5000E-01
224	3.6517E+04	5.0000E-02
225	3.6622E+04	5.0000E-02
226 227 228 229 230 231	3.6634E+04 3.7347E+04 3.7440E+04 3.7579E+04 3.8282E+04 2.8564E+04	2.0000E-01 1.0000E-01 5.0000E-02 5.0000E-02 5.0000E-02
231	3.8564E+04	3.5000E-01
232	3.8686E+04	5.0000E-02
233	3.8918E+04	5.0000E-02
234	3.9107E+04	5.0000E-02
235	3.9149E+04	3.5000E-01
236	3.9445E+04	5.0000E-02
237	3.9470E+04	5.0000E-02
238	3.9760E+04	5.0000E-02

**T**ri Mar 3 14:17:00 2000



Listing for Ron Janetzke eri Mar 3 13:23:04 2000

232 Page

1

Job started: Fri Mar 3 10:59:38 2000 \_\_\_\_\_ ------REPOSITORY DESIGN INFORMATION Number of WP Subarea Area Waste [m^2] [MTU] # 723591.3 14200.8 1 1455 15303.7 2 784763.0 1568 3 390372.0 7564.0 775 207581.3 4157.8 426 4 5 378972.8 7417.6 760 6 424872.5 8305.8 851 7 163938.3 3152.5 323 8 393468.9 7944.6 814 

 Total Area [acre]
 =
 856.82238463061

 Total Buried Waste [MTU]
 =
 68046.720000000

 Repository AML [MULL Court]
 =

 79.417532992367 Repository AML [MTU/acre] = Specified Global Parameters: Compliance Period = 10000.0 (yr) Maximum Simulation Time = 100000.0 (yr) Number Of Realizations = 2 Number Of Subareas = 8 Volcanism scenario = 1 (yes=1, no=0) 1 (yes=1, no=0) Faulting scenario = Seismic scenario = 1 (yes=1, no=0) Distance to Receptor Group = 20.0 (km) \*\*>>> CAUTION: CHECKING OF NUCLIDES AND CHAINS IS DISABLED <<<\*\* \*\*>>> You may not be using the standard chains specified <<<\*\* <<<\*\* \*\*>>> in the invent module. \*\*>>> (see "CheckNuclidesAndChains(yes=1,no=0)" in tpa.inp)<<<\*\* <<<\*\*\* \*\*\*>>> NOTE: When running with volcanism, verify that \*\*\*>>> the maximum value of the PDF for parameter <<<\*\*\* \*\*\*>>> TimeOfNextVolcanicEventinRegionOfInterest[yr] is <<<\*\*\* <<<\*\*\* \*\*\*>>> equal to the parameter MaximumTime[yr]. The specified path for data = \$TPA\_DATA/ The specified path for codes = \$TPA\_TEST/ \*\*To modify global parameters or the path, stop code execution using control-C\* \*\*\*>>> WARNING: THE APPEND OPTION IS SELECTED <<<\*\*\* (see "OutputMode(0=None,1=All,2=UserDefined)" in tpa.inp) For "SelectAppendFiles", a value of 4 (seismo.ech and seismo.rlt only) was set in tpa.inp. By selecting this option, files are written which may require 1 meg of disk space. (more disk space could be needed) realization 1 of 2 subarea 1 of 8 realization 1 exec: calling uzflow exec: calling nfenv exec: calling ebsfail ebsfail: time of WP failure = 23464.0 yr

298\_5\_100k.out

exec: calling seismo exec: calling faulto exec: calling volcano exec: failed WPs from INITIAL event = 4 at time = 0.0 yr exec: failed WPs from CORROSION event = 1451 at time = 23464.0 yr \*\*\* failed WPs: all WPs failed ( 1455) \*\*\* Total WPs may not equal sum of event WPs due to roundoff. exec: calling ebsrel Highest release rates from Sub Area 1 9.2530E-02 [Ci/yr/SA] at 2.959E+04 yr 1.8244E-02 [Ci/yr/SA] at 2.959E+04 yr Tc99 Ni59 Am243 1.2853E-02 [Ci/yr/SA] at 2.959E+04 yr Np237 7.8961E-03 [Ci/yr/SA] at 2.959E+04 yr 7.1906E-03 [Ci/yr/SA] at Th230 1.000E+05 yr Pu239 6.0218E-03 [Ci/yr/SA] at 4.773E+04 yr exec: calling uzft \*\*\* NEFTRAN is skipped for this UZ path since no layers have significant ground water travel time. \*\*\* Highest release rates from UZ 9.2530E-02 [Ci/yr/SA] at 2.959E+04 yr 1.8244E-02 [Ci/yr/SA] at 2.959E+04 yr TC99 1.8244E-02 [Ci/yr/SA] at Ni59 Am243 1.2853E-02 [Ci/yr/SA] at 2.959E+04 yr 2.959E+04 yr 7.8961E-03 [Ci/yr/SA] at 7.1906E-03 [Ci/yr/SA] at Np237 Th230 1.000E+05 yr Pu239 6.0218E-03 [Ci/yr/SA] at 4.773E+04 yr exec: calling szft Highest release rates from SZ Tc99 7.5643E-02 [Ci/yr/SA] at 6.093E+04 yr Se79 1.4790E-03 [Ci/yr/SA] at 6.093E+04 yr 2.2579E-04 [Ci/yr/SA] at 3.751E+04 yr 9.7808E-05 [Ci/yr/SA] at 6.093E+04 yr I129 U234 6.093E+04 yr C136 6.5573E-05 [Ci/yr/SA] at 3.751E+04 yr 2.6022E-05 [Ci/yr/SA] at 6.093E+04 yr U238 exec: calling dcagw Highest annual dose GW pathway 4.3545E-02 [mrem/yr] at 3.751E+04 yr 2.3860E-02 [mrem/yr] at 6.093E+04 yr I129 TC99 5.0976E-03 [mrem/yr] at 6.093E+04 yr U234 Se79 4.8926E-03 [mrem/yr] at 6.093E+04 yr 1.2299E-03 [mrem/yr] at 6.093E+04 yr 4.4026E-04 [mrem/yr] at 3.751E+04 yr U238 1.2299E-03 [mrem/yr] C136 At end of TPI, annual dose GW pathway 3.2462E-02 [mrem/yr] I129 Tc99 2.3368E-02 [mrem/yr] Se79 2.8984E-03 [mrem/yr] 1.5150E-03 [mrem/yr] U234 4.0841E-04 [mrem/yr] U238 2.7373E-04 [mrem/yr] C136 sum 6.0952E-02 [mrem/yr] exec: calling ashplumo exec: calling ashrmovo exec: calling dcags Highest annual dose from GS Pu240 8.4854E+02 [mrem/yr] at 1.682E+03 yr Am241 6.7192E+02 [mrem/yr] at 1.682E+03 yr 5.9676E+02 [mrem/yr] at 1.682E+03 yr 4.7546E+01 [mrem/yr] at 1.682E+03 yr Pu239 Am243 Pu242 4.2009E+00 [mrem/yr] at 1.682E+03 yr Np237 3.5436E+00 [mrem/yr] at 1.682E+03 yr -----. subarea 1 of 8 realization 2 of 2 -----exec: calling uzflow exec: calling nfenv

Page 397

2

i Mar 3 13:23:04 2000

exec: calling nfenv exec: calling ebsfail

Listing for Ron Janetzke

298\_5\_100k.out

Fri Mar 3 13:23:04 2000

23

Page

3

ebsfail: time of WP failure = 15046.3 yr exec: calling seismo exec: calling faulto exec: calling volcano exec: failed WPs from INITIAL event = 11 at time = 0.0 yr 6258.4 yr exec: failed WPs from SEISMIC event = 4 at time = exec: failed WPs from CORROSION event = 1441 at time = 15046.3 yr\*\*\* failed WPs: all WPs failed ( 1455) \*\*\* Total WPs may not equal sum of event WPs due to roundoff. exec: calling ebsrel Highest release rates from Sub Area TC99 3.5539E-01 [Ci/yr/SA] at 2.346E+04 yr 2.346E+04 yr 5.2978E-02 [Ci/yr/SA] at Ni59 Pb210 3.1128E-02 [Ci/yr/SA] at 6.093E+04 yr 2.9196E-02 [Ci/yr/SA] at 2.346E+04 yr Cs135 Se79 2.1998E-02 [Ci/yr/SA] at 2.346E+04 yr Ra226 1.2496E-02 [Ci/yr/SA] at 4.773E+04 yr exec: calling uzft \*\*\* NEFTRAN is skipped for this UZ path since no layers have significant ground water travel time. Highest release rates from UZ TC99 3.5539E-01 [Ci/yr/SA] at 2.346E+04 yr 2.346E+04 yr Ni59 5.2978E-02 [Ci/yr/SA] at Pb210 3.1128E-02 [Ci/yr/SA] at 6.093E+04 yr Cs135 2.9196E-02 [Ci/yr/SA] at 2.346E+04 yr Se79 2.1998E-02 [Ci/yr/SA] at 2.346E+04 yr Ra226 1.2496E-02 [Ci/yr/SA] at 4.773E+04 yr exec: calling szft Highest release rates from SZ 3.0874E-01 [Ci/yr/SA] at TC99 2.346E+04 yr Ni59 4.3481E-02 [Ci/yr/SA] at 2.959E+04 yr Se79 1.1809E-02 [Ci/yr/SA] at 2.959E+04 yr 9.4299E-03 [Ci/yr/SA] at 4.773E+04 yr Np237 1.8961E-03 [Ci/yr/SA] at I129 2.346E+04 yr C136 1.0471E-03 [Ci/yr/SA] at 2.346E+04 yr exec: calling dcagw Highest annual dose GW pathway 3.3465E+00 [mrem/yr] at 4.773E+04 yr Np237 I129 2.7464E-01 [mrem/yr] at. 2.346E+04 yr 4.8025E-02 [mrem/yr] 2.6461E-02 [mrem/yr] TC99 2.346E+04 yr at Se79 at 2.959E+04 yr Ni59 6.5787E-03 [mrem/yr] 2.959E+04 yr at C136 5.2285E-03 [mrem/yr] at 2.346E+04 yr At end of TPI, annual dose GW pathway 7.4423E-01 [mrem/yr] Np237 3.2116E-02 [mrem/yr] I129 Tc99 1.4318E-02 [mrem/yr] Se79 1.9327E-03 [mrem/yr] Ni59 1.0762E-03 [mrem/yr] C136 2.7349E-04 [mrem/yr] sum 7.9395E-01 [mrem/yr] exec: calling ashplumo exec: calling ashrmovo exec: calling dcags Highest annual dose from GS Pu239 7.0818E+03 [mrem/yr] at 8.101E+03 yr Pu240 6.0633E+03 [mrem/yr] at 8.101E+03 yr 3.6760E+02 [mrem/yr] at Am243 8.101E+03 yr 5.8635E+01 [mrem/yr] at Pu242 8.101E+03 yr Np237 5.2928E+01 [mrem/yr] at 8.101E+03 yr U234 1.9235E+01 [mrem/yr] at 8.101E+03 yr exec: end realizations exec: Run Successfully Completed

Listing for Ron Janetzke

298\_5\_100k.out



**F**ri Mar 3 11:08:39 2000

2.3 > Page

1

Input file tpa.inp as supplied with TPA Version 4.0beta Code. Test 298\_5 TPI=100,000. TPA 4.0beta, Job started: Fri Mar 3 10:59:38 2000 Number of Failed WPs by Type of Disruptive Event

Including Time of Event - Values for Each Vector

vector #igact	time	#corrode	#seismic	#fault
unitless unitless	yr	unitless	unitless	unitless
1 0.0000E+00	2.3464E+04	1.4510E+03	0.0000E+00	0.0000E+00
2 0.0000E+00	6.2584E+03	0.0000E+00	4.0000E+00	0.0000E+00
2 0.0000E+00	1.5046E+04	1.4410E+03	0.0000E+00	0.0000E+00
2 0.0000E+00	4.7727E+04	0.0000E+00	0.0000E+00	0.0000E+00
2 0.0000E+00	6.0928E+04	0.0000E+00	0.0000E+00	0.0000E+00

wpsfail.res



Input file tpa.inp as supplied with TPA Version 4.0beta Code. Test 298\_5 TPI=100,000. TPA 4.0beta, Job started: Fri Mar 3 10:59:38 2000 Echo of SEISMO Input Values

23 k

> 35 7

Page

1

i Mar 3 11:08:49 2000

with the output mode specified in "tpa.inp"

REALIZATION 1

ALL SUBAREAS

(same values and times for all subareas and vectors)

ntim 211

$\begin{array}{c} 47\\ 489\\ 551\\ 553\\ 556\\ 558\\ 566\\ 666\\ 666\\ 666\\ 667\\ 77\\ 77\\ 77\\ 77\\ $	$\begin{array}{c} 1.8743E+02\\ 2.9098E+02\\ 2.0098E+02\\ 2.0800E+02\\ 2.1518E+02\\ 2.2252E+02\\ 2.3774E+02\\ 2.3774E+02\\ 2.3774E+02\\ 2.5368E+02\\ 2.5368E+02\\ 2.5368E+02\\ 2.7901E+02\\ 2.7901E+02\\ 2.9690E+02\\ 3.0616E+02\\ 3.1564E+02\\ 3.2534E+02\\ 3.2534E+02\\ 3.3526E+02\\ 3.4542E+02\\ 3.3526E+02\\ 3.4542E+02\\ 3.5582E+02\\ 3.4542E+02\\ 3.5582E+02\\ 3.4542E+02\\ 3.5582E+02\\ 3.4542E+02\\ 3.5582E+02\\ 4.2352E+02\\ 4.2352E+02\\ 4.2352E+02\\ 4.2352E+02\\ 4.825E+02\\ 4.825E+02\\ 4.825E+02\\ 4.825E+02\\ 4.825E+02\\ 4.825E+02\\ 5.9990E+02\\ 4.7416E+02\\ 4.8757E+02\\ 5.9990E+02\\ 4.6106E+02\\ 4.7416E+02\\ 4.8757E+02\\ 5.9990E+02\\ 5.1535E+02\\ 5.7490E+02\\ 5.949E+02\\ 5.949E+02\\ 5.949E+02\\ 5.949E+02\\ 5.949E+02\\ 5.949E+02\\ 5.9067E+02\\ 6.2332E+02\\ 6.7522E+02\\ 6.2332E+02\\ 7.7016E+02\\ 7.3086E+02\\ 7.5028E+02\\ 7.5028E+02\\ 7.5028E+02\\ 8.3262E+02\\ 8.3262E+02\\ 8.3262E+02\\ 8.7674E+02\\ 8.9957E+02\\ 9.2294E+02\\ 9.4686E+02\\ 9.7134E+02\\ 9.9639E+02\\ 1.020E+03\\ 1.1026E+03\\ 1.1026E+03\\ 1.1307E+03\\ 1.1595E+03\\ \end{array}$	
$\mathbf{T} \top \mathbf{T}$	1.10000+00	

seismo.ech

23 Page

2

ri Mar 3 11:08:49 2000

39-

Fri Mar 3 11:08:49 2000

••



$\begin{array}{c} 112\\ 113\\ 114\\ 115\\ 116\\ 117\\ 118\\ 119\\ 120\\ 121\\ 122\\ 123\\ 124\\ 125\\ 126\\ 127\\ 128\\ 129\\ 130\\ 131\\ 132\\ 133\\ 136\\ 137\\ 138\\ 139\\ 140\\ 141\\ 142\\ 143\\ 144\\ 145\\ 146\\ 147\\ 152\\ 153\\ 156\\ 157\\ 158\\ 159\\ 160\\ 161\\ 162\\ 163\\ 164\\ 165\\ 167\end{array}$	1. $1890E+03$ 1. $2191E+03$ 1. $2191E+03$ 1. $2815E+03$ 1. $3138E+03$ 1. $3469E+03$ 1. $3408E+03$ 1. $4154E+03$ 1. $4508E+03$ 1. $4508E+03$ 1. $4508E+03$ 1. $4508E+03$ 1. $5622E+03$ 1. $6011E+03$ 1. $6409E+03$ 1. $6409E+03$ 1. $6816E+03$ 1. $7233E+03$ 1. $7660E+03$ 1. $8096E+03$ 1. $8096E+03$ 1. $9000E+03$ 1. $9000E+03$ 1. $9047E+03$ 2. $0939E+03$ 2. $0939E+03$ 2. $1452E+03$ 2. $1977E+03$ 2. $2515E+03$ 2. $3628E+03$ 2. $4794E+03$ 2. $4794E+03$ 2. $4794E+03$ 2. $6648E+03$ 2. $6015E+03$ 2. $6648E+03$ 2. $7295E+03$ 2. $6648E+03$ 2. $72957E+03$ 2. $6648E+03$ 3. $72957E+03$ 2. $634E+03$ 3. $0764E+03$ 3. $0764E+03$ 3. $0764E+03$ 3. $3046E+03$ 3. $9968E+03$ 4. $2912E+03$ 4. $3940E+03$ 4. $2912E+03$ 4. $3940E+03$ 4. $2912E+03$ 4. $3940E+03$ 4.
$   \begin{array}{r}     160 \\     161 \\     162 \\     163 \\     164 \\     165 \\     166 \\     167 \\     168 \\     169 \\   \end{array} $	$\begin{array}{c} 3.9031E+03\\ 3.9968E+03\\ 4.0927E+03\\ 4.1908E+03\\ 4.2912E+03\\ 4.3940E+03\\ 4.4992E+03\\ 4.6068E+03\\ 4.7170E+03\\ \end{array}$
170 171 172 173 174 175 176	$\begin{array}{c} 4.8297E+03\\ 4.9451E+03\\ 5.0632E+03\\ 5.1840E+03\\ 5.3077E+03\\ 5.4343E+03\\ 5.5638E+03\\ \end{array}$

239

Page

4

39

7

$177 \\ 178 \\ 179 \\ 180 \\ 181 \\ 182 \\ 183 \\ 184 \\ 185 \\ 186 \\ 187 \\ 188 \\ 189 \\ 190 \\ 191 \\ 192 \\ 193 \\ 194 \\ 195 \\ 196 \\ 197 \\ 198 \\ 199 \\ 200 \\ 201 \\ 202 \\ 203 \\ 204 \\ 205 \\ 206 \\ 207 \\ 208 \\ 209 \\ 209 \\ 209 \\ 209 \\ 209 \\ 209 \\ 209 \\ 209 \\ 209 \\ 209 \\ 209 \\ 209 \\ 209 \\ 209 \\ 209 \\ 209 \\ 209 \\ 209 \\ 209 \\ 209 \\ 209 \\ 209 \\ 209 \\ 209 \\ 209 \\ 209 \\ 209 \\ 209 \\ 209 \\ 209 \\ 209 \\ 209 \\ 209 \\ 209 \\ 209 \\ 209 \\ 209 \\ 209 \\ 200 \\ 209 \\ 209 \\ 200 \\ 209 \\ 200 \\ 209 \\ 200 \\ 209 \\ 200 \\ 200 \\ 200 \\ 200 \\ 200 \\ 200 \\ 200 \\ 200 \\ 200 \\ 200 \\ 200 \\ 200 \\ 200 \\ 200 \\ 200 \\ 200 \\ 200 \\ 200 \\ 200 \\ 200 \\ 200 \\ 200 \\ 200 \\ 200 \\ 200 \\ 200 \\ 200 \\ 200 \\ 200 \\ 200 \\ 200 \\ 200 \\ 200 \\ 200 \\ 200 \\ 200 \\ 200 \\ 200 \\ 200 \\ 200 \\ 200 \\ 200 \\ 200 \\ 200 \\ 200 \\ 200 \\ 200 \\ 200 \\ 200 \\ 200 \\ 200 \\ 200 \\ 200 \\ 200 \\ 200 \\ 200 \\ 200 \\ 200 \\ 200 \\ 200 \\ 200 \\ 200 \\ 200 \\ 200 \\ 200 \\ 200 \\ 200 \\ 200 \\ 200 \\ 200 \\ 200 \\ 200 \\ 200 \\ 200 \\ 200 \\ 200 \\ 200 \\ 200 \\ 200 \\ 200 \\ 200 \\ 200 \\ 200 \\ 200 \\ 200 \\ 200 \\ 200 \\ 200 \\ 200 \\ 200 \\ 200 \\ 200 \\ 200 \\ 200 \\ 200 \\ 200 \\ 200 \\ 200 \\ 200 \\ 200 \\ 200 \\ 200 \\ 200 \\ 200 \\ 200 \\ 200 \\ 200 \\ 200 \\ 200 \\ 200 \\ 200 \\ 200 \\ 200 \\ 200 \\ 200 \\ 200 \\ 200 \\ 200 \\ 200 \\ 200 \\ 200 \\ 200 \\ 200 \\ 200 \\ 200 \\ 200 \\ 200 \\ 200 \\ 200 \\ 200 \\ 200 \\ 200 \\ 200 \\ 200 \\ 200 \\ 200 \\ 200 \\ 200 \\ 200 \\ 200 \\ 200 \\ 200 \\ 200 \\ 200 \\ 200 \\ 200 \\ 200 \\ 200 \\ 200 \\ 200 \\ 200 \\ 200 \\ 200 \\ 200 \\ 200 \\ 200 \\ 200 \\ 200 \\ 200 \\ 200 \\ 200 \\ 200 \\ 200 \\ 200 \\ 200 \\ 200 \\ 200 \\ 200 \\ 200 \\ 200 \\ 200 \\ 200 \\ 200 \\ 200 \\ 200 \\ 200 \\ 200 \\ 200 \\ 200 \\ 200 \\ 200 \\ 200 \\ 200 \\ 200 \\ 200 \\ 200 \\ 200 \\ 200 \\ 200 \\ 200 \\ 200 \\ 200 \\ 200 \\ 200 \\ 200 \\ 200 \\ 200 \\ 200 \\ 200 \\ 200 \\ 200 \\ 200 \\ 200 \\ 200 \\ 200 \\ 200 \\ 200 \\ 200 \\ 200 \\ 200 \\ 200 \\ 200 \\ 200 \\ 200 \\ 200 \\ 200 \\ 200 \\ 200 \\ 200 \\ 200 \\ 200 \\ 200 \\ 200 \\ 200 \\ 200 \\ 200 \\ 200 \\ 200 \\ 200 \\ 200 \\ 200 \\ 200 \\ 200 \\ 200 \\ 200 \\ 200 \\ 200 \\ 200 \\ 200 \\ 200 \\ 200 \\ 200 \\ 200 \\ 200 \\ 200 \\ 200 \\ 200 \\ 200 \\ 200 \\ 200 \\ 200 \\ 200 \\ 200 \\ 200 \\ 200 \\ 200 \\ 200 \\ 200 \\ 200 \\ 200 \\ 200 \\ 200 $	5.6964E+03 5.8321E+03 5.9709E+03 6.1130E+03 6.2584E+03 6.5596E+03 6.7154E+03 6.8750E+03 7.0382E+03 7.0382E+03 7.2053E+03 7.3763E+03 7.3763E+03 7.3763E+03 7.9137E+03 8.1013E+03 8.2933E+03 8.4897E+03 8.2933E+03 8.4897E+03 8.966E+03 9.1072E+03 9.3227E+03 9.3227E+03 9.5433E+03 9.5433E+03 9.7690E+03 1.0000E+04 1.2202E+04 1.5046E+04 1.8720E+04 2.3464E+04 2.9592E+04 4.7727E+04 6.0928E+04
207	3.7506E+04
208 209 210 211	4.7727E+04 6.0928E+04 7.7979E+04 1.0000E+05
411	T'0000F+00

(the following values are for each vector)

number	ofevents = 557	
event	timeofseismicevents	typeofseismicevents
1	2.7298E+02	1.5000E-01
2	3.6246E+02	5.0000E-02
3	4.9809E+02	5.0000E-02
4	9.6572E+02	5.0000E-02
5	9.7723E+02	5.0000E-02
6	1.0031E+03	1.0000E-01
7	1.2102E+03	1.0000E-01
8	1.2514E+03	5.0000E-02
9		5.0000E-02
10	1.8328E+03	5.0000E-02
11		1.0000E-01
12	2.2055E+03	2.5000E-01
13	2.9203E+03	5.0000E-02
14	2.9428E+03	5.0000E-02
15	3.1100E+03	1.0000E-01
16	3.1212E+03	5.0000E-02
17	3.4762E+03	5.0000E-02
18	3.4979E+03	1.0000E-01
19	3.5065E+03	5.0000E-02
20	3.9697E+03	5.0000E-02
21	4.5088E+03	5.0000E-02
22	4.5613E+03	5.0000E-02
23	4.8013E+03	5.0000E-02

24	5.0922E+03	2.5000E-01
25	5.2610E+03	5.0000E-02
26	5.4587E+03	1.0000E-01
27	5.5595E+03	5.0000E-02
28	5.7334E+03	1.0000E-01
29		
	6.3194E+03	5.0000E-02
30	6.6236E+03	5.0000E-02
31	6.7108E+03	5.0000E-02
32	6.7383E+03	5.0000E-02
33	6.7562E+03	
		2.0000E-01
34	6.8693E+03	1.0000E-01
35	6.9456E+03	5.0000E-02
36	7.7367E+03	5.0000E-02
37	7.8938E+03	1.0000E-01
38	8.2304E+03	1.0000E-01
39	8.2464E+03	1.0000E-01
40	8.3806E+03	2.0000E-01
41	8.3901E+03	5.0000E-02
42	8.4474E+03	
		5.0000E-02
43	8.5128E+03	5.0000E-02
44	8.7196E+03	1.5000E-01
45	9.0950E+03	5.0000E-02
46	9.0985E+03	5.0000E-02
47	9.2890E+03	5.0000E-02
48	9.3930E+03	5.0000E-02
49	9.4451E+03	5.0000E-02
50	9.4499E+03	5.0000E-02
51	9.6703E+03	
		5.0000E-02
52	9.7050E+03	5.0000E-02
53	9.9602E+03	2.0000E-01
54	1.0038E+04	5.0000E-02
55	1.0072E+04	5.0000E-02
56		
	1.0115E+04	1.5000E-01
57	1.0378E+04	5.0000E-02
58	1.0534E+04	5.0000E-02
59	1.0565E+04	5.0000E-02
60	1.1747E+04	5.0000E-02
61	1.1831E+04	1.0000E-01
62	1.1932E+04	5.0000E-02
63	1.2249E+04	5.0000E-02
64	1.2560E+04	5.0000E-02
65	1.2808E+04	5.0000E-02
		5.0000E-02
66	1.2999E+04	5.0000E-02
67	1.2999E+04	5.0000E-02
68	1.3008E+04	1.0000E-01
69	1.3194E+04	1.0000E-01
70	1.3194E+04	5.0000E-02
	1.3380E+04	
71		5.0000E-02
72	1.3393E+04	1.5000E-01
73	1.3394E+04	5.0000E-02
74	1.3455E+04	5.0000E-02
75	1.3468E+04	1.5000E-01
76	1.3485E+04	
		5.0000E-02
77	1.4190E+04	5.0000E-02
78	1.4515E+04	5.0000E-02
79	1.4676E+04	5.0000E-02
80	1.5279E+04	1.5000E-01
81	1.5751E+04	5.0000E-01
82	1.5844E+04	2.0000E-01
83	1.5957E+04	3.0000E-01
84	1.6040E+04	5.0000E-02
85	1.6501E+04	1.0000E-01
86	1.6824E+04	1.0000E-01
87	1.6831E+04	5.0000E-02
88	1.7187E+04	5.0000E-02

**P**ri Mar 3 11:08:49 2000

2.401 Page 897

$         \  \  \  \  \  \  \  \  \  \  \$	1.7304E+04 1.7406E+04 1.7608E+04 1.7608E+04 1.7703E+04 1.7922E+04 1.7922E+04 1.7942E+04 1.8274E+04 1.8558E+04 1.8909E+04 1.9030E+04 1.9030E+04 1.9997E+04 2.0146E+04 2.0371E+04 2.0452E+04 2.0497E+04 2.0497E+04 2.1028E+04 2.1028E+04 2.1028E+04 2.1092E+04 2.1514E+04 2.2017E+04 2.2017E+04 2.2017E+04 2.2017E+04 2.2045E+04 2.2343E+04 2.2343E+04 2.2343E+04 2.2870E+04 2.3040E+04 2.3323E+04 2.3368E+04 2.3323E+04 2.3368E+04 2.3323E+04 2.3368E+04 2.3368E+04 2.3368E+04 2.3368E+04 2.4197E+04 2.4197E+04 2.4197E+04 2.4197E+04 2.4197E+04 2.4197E+04 2.4197E+04 2.4197E+04 2.4197E+04 2.4197E+04 2.4197E+04 2.4197E+04 2.4197E+04 2.4197E+04 2.4197E+04 2.4197E+04 2.4197E+04 2.4197E+04 2.4197E+04 2.4197E+04 2.4197E+04 2.4197E+04 2.5197E+04 2.5197E+04 2.5756E+04 2.5756E+04 2.5756E+04 2.5736E+04 2.5736E+04 2.5736E+04 2.5736E+04 2.5736E+04 2.5736E+04 2.5736E+04 2.5736E+04 2.5736E+04 2.5736E+04 2.5736E+04 2.5736E+04 2.5736E+04 2.5736E+04 2.5736E+04 2.5736E+04 2.5736E+04 2.5736E+04 2.5736E+04 2.5736E+04 2.5736E+04 2.5736E+04 2.5736E+04 2.5736E+04 2.5736E+04 2.5736E+04 2.5736E+04 2.5736E+04 2.5736E+04 2.5736E+04 2.5736E+04 2.5736E+04 2.5736E+04 2.5736E+04 2.5736E+04 2.5736E+04 2.5736E+04 2.5736E+04 2.5736E+04 2.5736E+04 2.5736E+04 2.5736E+04 2.5736E+04 2.5736E+04 2.5736E+04 2.5736E+04 2.5736E+04 2.5736E+04 2.5736E+04 2.5736E+04 2.5736E+04 2.5736E+04 2.5736E+04 2.5736E+04 2.5736E+04 2.5736E+04 2.5736E+04 2.5736E+04 2.5736E+04 2.5736E+04 2.5736E+04 2.5736E+04 2.5736E+04 2.5736E+04 2.5736E+04 2.5736E+04 2.5736E+04 2.5736E+04 2.5736E+04 2.5736E+04 2.5736E+04 2.5736E+04 2.5736E+04 2.5736E+04 2.5736E+04 2.5736E+04 2.5736E+04 2.5736E+04 2.5736E+04 2.5736E+04 2.5736E+04 2.5736E+04 2.5736E+04 2.5736E+04 2.5736E+04 2.5736E+04 2.5736E+04 2.5736E+04 2.5736E+04 2.5736E+04 2.5736E+04 2.5736E+04 2.5736E+04 2.5736E+04 2.5736E+04 2.5736E+04 2.5736E+04 2.5736E+04 2.5736E+04 2.5736E+04 2.573	1.0000E-01 3.5000E-02 5.0000E-02 5.0000E-02 5.0000E-02 1.5000E-01 1.5000E-01 5.0000E-02 5.0000E-02 5.0000E-02 1.0000E-01 1.0000E-01 1.0000E-01 1.0000E-01 1.0000E-02 5.0000E-02 5.0000E-02 5.0000E-02 5.0000E-02 5.0000E-02 5.0000E-02 5.0000E-02 5.0000E-02 5.0000E-02 5.0000E-02 5.0000E-02 5.0000E-02 5.0000E-02 5.0000E-02 5.0000E-02 5.0000E-02 5.0000E-02 5.0000E-02 5.0000E-02 5.0000E-02 5.0000E-02 5.0000E-02 5.0000E-02 5.0000E-02 5.0000E-02 5.0000E-02 5.0000E-02 5.0000E-02 5.0000E-02 5.0000E-02 5.0000E-02 5.0000E-02 5.0000E-02 5.0000E-02 5.0000E-02 5.0000E-02 5.0000E-02 5.0000E-02 5.0000E-02 5.0000E-02 5.0000E-02 5.0000E-02 5.0000E-02 5.0000E-02 5.0000E-02 5.0000E-02 5.0000E-02 5.0000E-02 5.0000E-02 5.0000E-02 5.0000E-02 5.0000E-02 5.0000E-02 5.0000E-02 5.0000E-02 5.0000E-02 5.0000E-02 5.0000E-02 5.0000E-02 5.0000E-02 5.0000E-02 5.0000E-02 5.0000E-02 5.0000E-02 5.0000E-02 5.0000E-02 5.0000E-02 5.0000E-02 5.0000E-02 5.0000E-02 5.0000E-02 5.0000E-02 5.0000E-02 5.0000E-02 5.0000E-02 5.0000E-02 5.0000E-02 5.0000E-02 5.0000E-02 5.0000E-02 5.0000E-02 5.0000E-02 5.0000E-02 5.0000E-02 5.0000E-02 5.0000E-02 5.0000E-02 5.0000E-02 5.0000E-02 5.0000E-02 5.0000E-02 5.0000E-02 5.0000E-02 5.0000E-02 5.0000E-02 5.0000E-02 5.0000E-02 5.0000E-02 5.0000E-02 5.0000E-02 5.0000E-02 5.0000E-02 5.0000E-02 5.0000E-02 5.0000E-02 5.0000E-02 5.0000E-02 5.0000E-02 5.0000E-02 5.0000E-02 5.0000E-02 5.0000E-02 5.0000E-02 5.0000E-02 5.0000E-02 5.0000E-02 5.0000E-02 5.0000E-02 5.0000E-02 5.0000E-02 5.0000E-02 5.0000E-02 5.0000E-02 5.0000E-02 5.0000E-02 5.0000E-02 5.0000E-02 5.0000E-02 5.0000E-02 5.0000E-02 5.0000E-02
142 143 144 145	2.6579E+04 2.6738E+04 2.6768E+04 2.7357E+04	1.5000E-01 5.0000E-02 5.0000E-02 5.0000E-02

**F**ri Mar 3 11:08:49 2000

24/ Page<sup>3</sup>87

154 155 156 157 158 159 160 161 162 163 164 165 166 167 168 169 170 171 172 173	2.8606E+04 2.8697E+04 2.8818E+04 2.9202E+04 2.9350E+04 2.9499E+04 3.0062E+04 3.0106E+04 3.0245E+04 3.0245E+04 3.0546E+04 3.0546E+04 3.0657E+04 3.0655E+04 3.1695E+04 3.1695E+04 3.1798E+04 3.2063E+04	$\begin{array}{c} 1 . 0000 \pm -01 \\ 5 . 0000 \pm -02 \\ 1 . 0000 \pm -01 \\ 5 . 0000 \pm -02 \\ 5 . 0000 \pm -02 \\ 5 . 0000 \pm -02 \\ 1 . 5000 \pm -01 \\ 5 . 0000 \pm -02 \\ 1 . 0000 \pm -01 \\ 5 . 0000 \pm -02 \\ 1 . 0000 \pm -01 \\ 1 . 0000 \pm -01 \end{array}$
174	3.2319E+04	1.0000E-01
175	3.2326E+04	1.5000E-01
176	3.2427E+04	5.0000E-02
177	3.2486E+04	1.0000E-01
178	3.2611E+04	2.0000E-01
179	3.2684E+04	1.0000E-01
180	3.2791E+04	5.0000E-02
181	3.2920E+04	5.0000E-02
182	3.3348E+04	5.0000E-02
183	3.3410E+04	5.0000E-02
184	3.3623E+04	5.0000E-02
185	3.3689E+04	1.0000E-01
186	3.4048E+04	5.0000E-02
187	3.4533E+04	5.0000E-02
188	3.4610E+04	1.0000E-01
189	3.4664E+04	1.0000E-01
190	3.4832E+04	5.0000E-02
191	3.4974E+04	5.0000E-02
192	3.5139E+04	1.5000E-01
193	3.5391E+04	5.0000E-02
194	3.5581E+04	5.0000E-02
195	3.5604E+04 3.5679E+04	5.0000E-02
196 197	3.6096E+04	5.0000E-02 2.5000E-01
198	3.6099E+04	5.0000E-02
199	3.6114E+04	5.0000E-02
200	3.6119E+04	5.0000E-02
201	3.6344E+04	5.0000E-02
202	3.6410E+04	1.0000E-01
203	3.6652E+04	5.0000E-02
204	3.6743E+04	2.0000E-01
205	3.7527E+04	5.0000E-02
206	3.7543E+04	2.5000E-01
207	3.8577E+04	5.0000E-02
208	3.8607E+04	5.0000E-02
209	3.8844E+04	5.0000E-02
210	3.8857E+04	5.0000E-01
211	3.9120E+04	5.0000E-02
212	3.9284E+04	1.0000E-01
213	3.9491E+04 3.9552E+04	1.0000E-01
214 215	3.9588E+04	5.0000E-02 1.5000E-01
216	3.9611E+04	1.0000E-01
217	3.9726E+04	1.0000E-01
218	4.0377E+04	5.0000E-02

ri Mar 3 11:08:49 2000



# Listing for Ron Janetzke

219	4.0790E+04	5.0000E-02
220	4.0912E+04	5.0000E-02
221	4.1000E+04	5.0000E-02
222	4.1144E+04	5.0000E-02
223	4.1178E+04	2.0000E-01
224	4.1286E+04	5.0000E-02
225	4.1504E+04	1.0000E-01
226	4.1667E+04	1.0000E-01
227	4.1859E+04	5.0000E-02
228	4.1931E+04	1.5000E-01
229	4.2016E+04	5.0000E-02
230	4.2058E+04	5.0000E-02
231	4.2571E+04	5.0000E-02
232	4.2643E+04	5.0000E-02
233	4.2925E+04	5.0000E-02
234	4.2980E+04	4.0000E-01
235	4.3102E+04	5.0000E-02
236	4.3197E+04	5.0000E-02
237	4.3594E+04	5.0000E-02
238	4.3839E+04	5.0000E-02
239	4.3966E+04	5.0000E-02
240	4.4373E+04	1.0000E-01
241	4.4451E+04	5.0000E-02
242	4.4512E+04	1.0000E-01
243	4.4596E+04	2.5000E-01
244	4.4851E+04	5.0000E-02
245	4.4961E+04	1.5000E-01
246	4.5174E+04	5.0000E-02
247	4.5182E+04	2.5000E-01
248	4.5313E+04	1.5000E-01
249	4.5597E+04 4.5705E+04	1.0000E-01
250		5.0000E-02
251 252	4.5967E+04 4.6060E+04	5.0000E-02 2.0000E-01
252	4.6336E+04	5.0000E-01
254	4.6412E+04	5.0000E-02
255	4.6577E+04	5.0000E-02
255	4.6966E+04	5.0000E-02
257	4.7074E+04	5.0000E-02
258	4.7203E+04	5.0000E-02
259	4.7245E+04	5.0000E-02
260	4.7628E+04	5.0000E-02
261	4.7662E+04	5.0000E-02
262	4.7855E+04	1.0000E-01
263	4.8040E+04	1.0000E-01
264	4.8096E+04	5.0000E-02
265	4.8112E+04	1.5000E-01
266	4.8214E+04	1.5000E-01
267	4.8280E+04	1.0000E-01
268	4.8359E+04	5.0000E-02
269	4.8494E+04	5.0000E-02
270	4.8522E+04	1.0000E-01
271	4.8550E+04	5.0000E-02
272	4.8723E+04	5.0000E-02
273	4.8854E+04	5.0000E-02
274	4.9287E+04	1.0000E-01
275	4.9418E+04	1.0000E-01
276	4.9467E+04	1.0000E-01
277	4.9908E+04	5.0000E-02
278	5.0081E+04	1.0000E-01
279	5.0126E+04	2.0000E-01
280	5.0173E+04	5.0000E-02
281	5.0392E+04	5.0000E-02
282	5.0492E+04	5.0000E-02
283	5.0796E+04	1.0000E-01

**F**ri Mar 3 11:08:49 2000



	100 C		

284 285 286 287 288 289 290 291 292 293 294 295 296 297 298 299 300 301 302 303 304 305 306 307 308 309 310 311 312 313 314 315 316 317 318 320 321 322 323 324 325 326 327 328 329 330 331 332 3334 335 336 337 338 339	5.1176E+04 5.1202E+04 5.2269E+04 5.2269E+04 5.2351E+04 5.2496E+04 5.2496E+04 5.3582E+04 5.3589E+04 5.3589E+04 5.4539E+04 5.4576E+04 5.576E+04 5.576E+04 5.5730E+04 5.5730E+04 5.5730E+04 5.6121E+04 5.6721E+04 5.6424E+04 5.6721E+04 5.7346E+04 5.7346E+04 5.77329E+04 5.7984E+04 5.7984E+04 5.7984E+04 5.7984E+04 5.8130E+04 5.8450E+04 5.8450E+04 5.8450E+04 5.9432E+04 5.9439E+04 5.9439E+04 5.9439E+04 5.9935E+04 5.9935E+04 5.9935E+04 5.9935E+04 6.0101E+04 6.032E+04 6.032E+04 6.032E+04 6.032E+04 6.032E+04 6.032E+04 6.032E+04 6.032E+04 6.032E+04 6.032E+04 6.032E+04 6.032E+04 6.032E+04 6.032E+04 6.032E+04 6.032E+04 6.032E+04 6.055E+04 6.032E+04 6.032E+04 6.055E+04 6.032E+04 6.032E+04 6.032E+04 6.032E+04 6.032E+04 6.032E+04 6.032E+04 6.032E+04 6.032E+04 6.032E+04 6.032E+04 6.032E+04 6.032E+04 6.032E+04 6.032E+04 6.032E+04 6.032E+04 6.032E+04 6.032E+04 6.032E+04 6.032E+04 6.032E+04 6.032E+04 6.032E+04 6.032E+04 6.032E+04 6.032E+04 6.032E+04 6.032E+04 6.032E+04 6.032E+04 6.032E+04 6.032E+04 6.032E+04 6.032E+04 6.032E+04 6.032E+04 6.032E+04 6.032E+04 6.032E+04 6.032E+04 6.032E+04 6.032E+04 6.032E+04 6.032E+04 6.032E+04 6.032E+04 6.032E+04 6.032E+04 6.032E+04 6.032E+04 6.032E+04 6.032E+04 6.032E+04 6.032E+04 6.032E+04 6.032E+04 6.032E+04 6.032E+04 6.032E+04 6.032E+04 6.032E+04 6.032E+04 6.032E+04 6.032E+04 6.032E+04 6.032E+04 6.032E+04 6.032E+04 6.032E+04 6.032E+04 6.032E+04 6.032E+04 6.032E+04 6.032E+04 6.032E+04 6.032E+04 6.032E+04 6.032E+04 6.032E+04 6.032E+04 6.032E+04 6.032E+04 6.032E+04 6.032E+04 6.032E+04 6.032E+04 6.032E+04 6.032E+04 6.032E+04 6.032E+04 6.032E+04 6.	5.0000E-02 5.0000E-02 2.0000E-01 5.0000E-02 1.0000E-02 5.0000E-02 5.0000E-02 1.5000E-01 1.5000E-01 1.5000E-01 1.5000E-02 5.0000E-02 5.0000E-02 5.0000E-02 5.0000E-02 1.0000E-01 1.0000E-01 1.0000E-01 1.0000E-01 1.0000E-01 1.0000E-01 1.0000E-01 1.0000E-01 1.0000E-01 1.0000E-01 1.0000E-02 1.0000E-02 1.0000E-02 1.0000E-02 1.0000E-02 1.0000E-02 1.0000E-02 1.0000E-02 1.0000E-02 1.0000E-02 5.0000E-02 5.0000E-02 5.0000E-02 5.0000E-02 5.0000E-02 5.0000E-02 5.0000E-02 5.0000E-02 5.0000E-02 5.0000E-02 5.0000E-02 5.0000E-02 5.0000E-02 5.0000E-02 5.0000E-02 5.0000E-02 5.0000E-02 5.0000E-02 5.0000E-02 5.0000E-02 5.0000E-02 5.0000E-02 5.0000E-02 5.0000E-02 5.0000E-02 5.0000E-02 5.0000E-02 5.0000E-02 5.0000E-02 5.0000E-02 5.0000E-02 5.0000E-02 5.0000E-02 5.0000E-02 5.0000E-02 5.0000E-02 5.0000E-02 5.0000E-02 5.0000E-02 5.0000E-02 5.0000E-02 5.0000E-02 5.0000E-02 5.0000E-02 5.0000E-02 5.0000E-02 5.0000E-02 5.0000E-02 5.0000E-02 5.0000E-02 5.0000E-02 5.0000E-02 5.0000E-02 5.0000E-02 5.0000E-02 5.0000E-02 5.0000E-02 5.0000E-02 5.0000E-02 5.0000E-02 5.0000E-02 5.0000E-02 5.0000E-02 5.0000E-02 5.0000E-02 5.0000E-02 5.0000E-02 5.0000E-02 5.0000E-02 5.0000E-02 5.0000E-02 5.0000E-02 5.0000E-02 5.0000E-02 5.0000E-02 5.0000E-02 5.0000E-02 5.0000E-02 5.0000E-02 5.0000E-02 5.0000E-02 5.0000E-02 5.0000E-02 5.0000E-02 5.0000E-02 5.0000E-02 5.0000E-02 5.0000E-02 5.0000E-02 5.0000E-02 5.0000E-02 5.0000E-02 5.0000E-02 5.0000E-02 5.0000E-02 5.0000E-02 5.0000E-02 5.0000E-02 5.0000E-02 5.0000E-02 5.0000E-02 5.0000E-02 5.0000E-02 5.0000E-02 5.0000E-02 5.0000E-02 5.0000E-02 5.0000E-02 5.0000E-02 5.0000E-02 5.0000E-02
334	6.1198E+04	5.0000E-02
335	6.1300E+04	5.0000E-02
336	6.1677E+04	5.0000E-02
337	6.2125E+04	1.0000E-01
338	6.2319E+04	5.0000E-02

### **T**i Mar 3 11:08:49 2000

374       6.8295E+04       1.5000E-01         375       6.8853E+04       5.0000E-02         376       6.8906E+04       5.0000E-02         377       6.9279E+04       5.0000E-02         378       6.9470E+04       1.0000E-01         379       6.9724E+04       1.0000E-01         380       6.9746E+04       5.0000E-02         381       6.9902E+04       2.0000E-01	3756.8853E+045.0000E-023766.8906E+045.0000E-023776.9279E+045.0000E-023786.9470E+041.0000E-013796.9724E+041.0000E-013806.9746E+045.0000E-02	$\begin{array}{cccccccccccccccccccccccccccccccccccc$	349 350 351 352 353 355 355 356 361 362 363 364 365 366 365 366 366 366 367 368 367 368 367 368 371 372 373	$\begin{array}{c} 6.3721\pm04\\ 6.3812\pm04\\ 6.3873\pm04\\ 6.4047\pm04\\ 6.4047\pm04\\ 6.4042\pm04\\ 6.4592\pm04\\ 6.4592\pm04\\ 6.4596\pm04\\ 6.596\pm04\\ 6.5114\pm04\\ 6.5114\pm04\\ 6.5194\pm04\\ 6.5194\pm04\\ 6.5265\pm04\\ 6.5285\pm04\\ 6.658\pm04\\ 6.6658\pm04\\ 6.6658\pm04\\ 6.66889\pm04\\ 6.6989\pm04\\ 6.7130\pm04\\ 6.7130\pm04\\ 6.7334\pm04\\ 6.7534\pm04\\ 6.7534\pm04\\ 6.7548\pm04\\ 6.7548\pm04\\ 6.7548\pm04\\ 6.7586\pm04\\ 6.8011\pm04\\ 6.8065\pm04\\ \end{array}$	$\begin{array}{c} 1.5000 \pm -01\\ 5.0000 \pm -02\\ 1.0000 \pm -01\\ 5.0000 \pm -02\\ 1.0000 \pm -01\\ 5.0000 \pm -02\\ 1.5000 \pm -02\\ 1.5000 \pm -02\\ 1.5000 \pm -01\\ 5.0000 \pm -02\\ 1.0000 \pm -01\\ 5.0000 \pm -02\\ 1.5000 \pm -01\\ 5.0000 \pm -02\\ 5.0000 \pm $
	383       7.0182E+04       1.5000E-01         384       7.0455E+04       5.0000E-02         385       7.0869E+04       5.0000E-02         386       7.0888E+04       1.0000E-01         387       7.1301E+04       1.5000E-02         388       7.1458E+04       5.0000E-02         389       7.1488E+04       5.0000E-02	$\begin{array}{rrrrrrrrrrrrrrrrrrrrrrrrrrrrrrrrrrrr$	375 376 377 378 379 380 381	6.8853E+04 6.8906E+04 6.9279E+04 6.9470E+04 6.9724E+04 6.9746E+04 6.9902E+04	5.0000E-02 5.0000E-02 5.0000E-02 1.0000E-01 1.0000E-01 5.0000E-02 2.0000E-01
$\begin{array}{cccccccccccccccccccccccccccccccccccc$	$\begin{array}{ccccccc} 400 & 7.2990 \pm +04 & 5.0000 \pm -02 \\ 401 & 7.3089 \pm +04 & 1.0000 \pm -01 \\ 402 & 7.3121 \pm +04 & 1.0000 \pm -01 \\ 403 & 7.3469 \pm +04 & 5.0000 \pm -02 \\ 404 & 7.3814 \pm +04 & 5.0000 \pm -02 \\ 405 & 7.4141 \pm +04 & 5.0000 \pm -02 \\ 406 & 7.4145 \pm +04 & 5.0000 \pm -02 \\ 407 & 7.4353 \pm +04 & 1.0000 \pm -01 \\ 408 & 7.4589 \pm +04 & 5.0000 \pm -02 \\ 409 & 7.4662 \pm +04 & 1.5000 \pm -01 \\ 410 & 7.4716 \pm +04 & 5.0000 \pm -02 \end{array}$		$411 \\ 412 \\ 413$	7.4730E+04 7.4949E+04 7.5013E+04	5.0000E-02 5.0000E-02 5.0000E-02

Page

10

Mar 3 11:08:49 2000

4728.4118E+042.0000E-014738.4154E+041.0000E-014748.4252E+045.0000E-024758.4360E+041.0000E-014768.4494E+045.0000E-024778.4838E+045.0000E-02	$\begin{array}{c} 414\\ 415\\ 416\\ 417\\ 418\\ 419\\ 420\\ 421\\ 4220\\ 421\\ 4223\\ 423\\ 424\\ 425\\ 426\\ 427\\ 428\\ 429\\ 430\\ 431\\ 432\\ 433\\ 434\\ 435\\ 436\\ 437\\ 438\\ 439\\ 440\\ 441\\ 442\\ 443\\ 445\\ 446\\ 447\\ 448\\ 449\\ 450\\ 451\\ 452\\ 453\\ 456\\ 457\\ 458\\ 459\\ 460\\ 461\\ 462\\ 463\\ 466\\ 467\\ 468\\ 469\\ 470\\ \end{array}$	7.5187E+04 7.5327E+04 7.5351E+04 7.5351E+04 7.5452E+04 7.5522E+04 7.55731E+04 7.55731E+04 7.6050E+04 7.6050E+04 7.6264E+04 7.6264E+04 7.6659E+04 7.6659E+04 7.6659E+04 7.7272E+04 7.7272E+04 7.72563E+04 7.7563E+04 7.7760E+04 7.7760E+04 7.7760E+04 7.7760E+04 7.7760E+04 7.7760E+04 7.8116E+04 7.8577E+04 7.8507E+04 7.8507E+04 7.8607E+04 7.8607E+04 7.8607E+04 7.8607E+04 7.8607E+04 7.8607E+04 7.8607E+04 7.8929E+04 7.9923E+04 7.9932E+04 7.9942E+04 8.0138E+04 8.0506E+04 8.0506E+04 8.0559E+04 8.0559E+04 8.0559E+04 8.0559E+04 8.0559E+04 8.0559E+04 8.0559E+04 8.0559E+04 8.0559E+04 8.0559E+04 8.0559E+04 8.0559E+04 8.0559E+04 8.0559E+04 8.0557E+04 8.0557E+04 8.0557E+04 8.0557E+04 8.0557E+04 8.0557E+04 8.0557E+04 8.0557E+04 8.0557E+04 8.0557E+04 8.0557E+04 8.0557E+04 8.0557E+04 8.0557E+04 8.0557E+04 8.0557E+04 8.0557E+04 8.0557E+04 8.0557E+04 8.0557E+04 8.0557E+04 8.0557E+04 8.0557E+04 8.0557E+04 8.0557E+04 8.0557E+04 8.0557E+04 8.0557E+04 8.0557E+04 8.0557E+04 8.0557E+04 8.0557E+04 8.0557E+04 8.0557E+04 8.0557E+04 8.0557E+04 8.0557E+04 8.0557E+04 8.0557E+04 8.0557E+04 8.0557E+04 8.0557E+04 8.0557E+04 8.0557E+04 8.0557E+04 8.0557E+04 8.0557E+04 8.0557E+04 8.0557E+04 8.0557E+04 8.0557E+04 8.0557E+04 8.0557E+04 8.0557E+04 8.0557E+04 8.0557E+04 8.0557E+04 8.0557E+04 8.0557E+04 8.0557E+04 8.0557E+04 8.0557E+04 8.0557E+04 8.0557E+04 8.0557E+04 8.0557E+04 8.0557E+04 8.0557E+04 8.0557E+04 8.0557E+04 8.0557E+04 8.0557E+04 8.0557E+04 8.0557E+04 8.0557E+04 8.0557E+04 8.0557E+04 8.0557E+04 8.0557E+04 8.0557E+04 8.0557E+04 8.0557E+04 8.0557E+04 8.0557E+04 8.0557E+04 8.0557E+04 8.0557E+04 8.0557E+04 8.0557E+04 8.0557E+04 8.0557E+04 8.0557E+04 8.0557E+04 8.0557E+04 8.0557E+04 8.0557E+04 8.0557E+04 8.0557E+04 8.0557E+04 8.0557E+04 8.0557E+04 8.0557E+04 8.0557E+04 8.0557E+04 8.0557E+04 8.0557E+04 8.0557E+04 8.0557E+04 8.0557E+04 8.0557E+04 8.0557E+04 8.0557E+04 8.0557E+04 8.0557E+04 8.0557E+04 8.0557E+04 8.0557E+04 8.0557E+04 8.0557E+04 8.0557E+04 8.0557E+04 8.0557E+04 8.0557E+04 8.0557E+04 8.0557E+04 8.0557E+04 8.0557E+04 8.0557E+04 8.0557E	$\begin{array}{c} 1.5000E-01\\ 5.0000E-02\\ 5.0000E-02\\ 5.0000E-02\\ 5.0000E-02\\ 5.0000E-02\\ 5.0000E-02\\ 5.0000E-02\\ 1.5000E-01\\ 1.0000E-01\\ 1.0000E-01\\ 5.0000E-02\\ 2.0000E-02\\ 5.0000E-02\\ 1.0000E-01\\ 5.0000E-01\\ 5.0000E-02\\ 5.000E-02\\ 5.000E-02\\ 5.000E-02\\ 5.000E-02\\ 5.000E-02\\ 5.00$
4718.4013E+045.0000E-024728.4118E+042.0000E-014738.4154E+041.0000E-014748.4252E+045.0000E-024758.4360E+041.0000E-014768.4494E+045.0000E-024778.4838E+045.0000E-02	467	8.2647E+04	2.5000E-01
	468	8.2810E+04	1.0000E-01
	469	8.2971E+04	5.0000E-02
470 0,4900匹+04 つ,000世-02	471	8.4013E+04	5.0000E-02
	472	8.4118E+04	2.0000E-01
	473	8.4154E+04	1.0000E-01
	474	8.4252E+04	5.0000E-02
	475	8.4360E+04	1.0000E-01
	476	8.4494E+04	5.0000E-02

seismo.ech

ri Mar 3 11:08:49 2000

246

Page,

)

479	8.4963E+04	5.0000E-02
480	8.5523E+04	5.0000E-02
481	8.5610E+04	5.0000E-02
482	8.5739E+04	5.0000E-02
483	8.5793E+04	5.0000E-02
484	8.6000E+04	1.0000E-01
485	8.6049E+04	1.5000E-01
486	8.6326E+04	1.5000E-01
487	8.6328E+04	5.0000E-02
488	8.6367E+04	5.0000E-02
489 490 491 492	8.6411E+04 8.6587E+04 8.6680E+04 8.6706E+04	2.5000E-01 5.0000E-02 5.0000E-02 5.0000E-02 5.0000E-02
493 494 495 496	8.6913E+04 8.6964E+04 8.7003E+04 8.7257E+04	1.0000E-01 5.0000E-02 5.0000E-02 5.0000E-02 5.0000E-02
497	8.7297E+04	1.0000E-01
498	8.7682E+04	1.0000E-01
499	8.7827E+04	1.0000E-01
500	8.8018E+04	2.5000E-01
501	8.8220E+04	5.0000E-02
502	8.8792E+04	1.0000E-01
503	8.8946E+04	5.0000E-02
504	8.9111E+04	5.0000E-02
505	8.9542E+04	5.0000E-02
506	8.9649E+04	1.5000E-01
507	8.9746E+04	1.0000E-01
508 509 510 511	8.9772E+04 9.0209E+04 9.0290E+04	5.0000E-02 5.0000E-02 1.0000E-01 5.0000E-02
512 513 514	9.0345E+04 9.0485E+04 9.0509E+04 9.1038E+04	5.0000E-02 5.0000E-02 5.0000E-02
515	9.1818E+04	5.0000E-02
516	9.1901E+04	5.0000E-02
517	9.1905E+04	1.5000E-01
518	9.2001E+04	5.0000E-02
519	9.2229E+04	5.0000E-02
520	9.3215E+04	5.0000E-02
521	9.3612E+04	5.0000E-02
522	9.4157E+04	1.0000E-01
523	9.4492E+04	1.0000E-01
524	9.4524E+04	1.0000E-01
525	9.4571E+04	5.0000E-02
526	9.4839E+04	1.0000E-01
527	9.4912E+04	5.0000E-02
528	9.5165E+04	5.0000E-02
529	9.5320E+04	5.0000E-02
530	9.5531E+04	1.0000E-01
531	9.5695E+04	5.0000E-02
532	9.5905E+04	5.0000E-02
533	9.6042E+04	5.0000E-02
534	9.6086E+04	5.0000E-02
535	9.6093E+04	5.0000E-02
536	9.6256E+04	1.0000E-01
537	9.6458E+04	1.0000E-01
538 539 540 541	9.6666E+04 9.6984E+04 9.7023E+04	5.0000E-02 1.0000E-01 5.0000E-02
541	9.7059E+04	5.0000E-02
542	9.7504E+04	1.0000E-01
543	9.7512E+04	1.0000E-01

ri Mar 3 11:08:49 2000

	an an an taon an an taon an tao Taon an taon an t			ng trik digi
	n sa	- <b>H</b> i	Mar 3 11:08:49	2000
a de la construcción Servicio de la construcción de la c				



544	9.7686E+04	5.0000E-02
545	9.7731E+04	5.0000E-02
546	9.7916E+04	1.0000E-01
547	9.7927E+04	5.0000E-02
548	9.7964E+04	1.0000E-01
549	9.8170E+04	1.0000E-01
550	9.8513E+04	5.0000E-02
551	9.8879E+04	5.0000E-02
552	9.9044E+04	5.0000E-02
553	9.9074E+04	5.0000E-02
554	9.9349E+04	1.0000E-01
555	9.9619E+04	5.0000E-02
556	9.9639E+04	1.0000E-01
557	9.9727E+04	1.0000E-01

2

#### REALIZATION

ALL SUBAREAS

number	ofevents = 545	
event	timeofseismicevents	typeofseismicevents
1	1.2527E+01	5.0000E-02
2	3.9924E+02	5.0000E-02
3	4.1373E+02	5.0000E-02
4	4.6255E+02	5.0000E-02
5	7.3680E+02	1.5000E-01
6	8.1708E+02	5.0000E-02
7	8.2961E+02	5.0000E-02
8	9.6140E+02	5.0000E-02
9	1.0032E+03	5.0000E-02
10	1.1745E+03	5.0000E-02
$\overline{11}$	1.3062E+03	5.0000E-02
12	1.3894E+03	5.0000E-02
13	1.4566E+03	1.0000E-01
14	1.5558E+03	1.5000E-01
15	1.5909E+03	5.0000E-02
16	1.7819E+03	1.0000E-01
17	2.4110E+03	5.0000E-02
18	2.4258E+03	5.0000E-02
$19^{-10}$	2.6411E+03	5.0000E-02
20	2.6501E+03	1.0000E-01
$\overline{21}$	2.9539E+03	1.0000E-01
22	3.3314E+03	5.0000E-02
23	3.6335E+03	5.0000E-02
24	3.6865E+03	5.0000E-02
25	3.7051E+03	3.0000E-01
26	3.9448E+03	1.0000E-01
27	3.9595E+03	5.0000E-02
28	4.0632E+03	3.0000E-01
29	4.1099E+03	1.0000E-01
30	4.3373E+03	1.0000E-01
31	4,5935E+03	1.5000E-01
32	4.6667E+03	5.0000E-02
33	4.9332E+03	5.0000E-02
34	5.1303E+03	5.0000E-02
35	5.2975E+03	1.0000E-01
36	5.4241E+03	5.0000E-02
37	5.5428E+03	1.5000E-01
38	5.8311E+03	5.0000E-02
39	6.0744E+03	1.0000E-01
40	6.1510E+03	5.0000E-02
41	6.3262E+03	4.5000E-01
42	6.6136E+03	5.0000E-02

전 같은 것은 것은 것을 많은 것을 얻는 것을 가장을 했다.

seismo.ech

1.1392E+04 $1.1543E+04$ $1.2014E+04$ $1.2014E+04$ $1.2060E+04$ $1.2510E+04$ $1.2550E+04$ $1.2550E+04$ $1.2568E+04$ $1.3269E+04$ $1.3269E+04$ $1.3526E+04$ $1.3558E+04$ $1.3558E+04$ $1.4116E+04$ $1.4116E+04$ $1.4142E+04$ $1.4333E+04$ $1.4375E+04$ $1.4375E+04$ $1.439E+04$ $1.597E+04$ $1.597E+04$ $1.5264E+04$ $1.5738E+04$ $1.5783E+04$	$\begin{array}{c} 2.0000 \pm 01\\ 2.5000 \pm 01\\ 1.0000 \pm 01\\ 1.5000 \pm 01\\ 5.0000 \pm 02\\ 5.0000 \pm 02\\ 1.0000 \pm 02\\ 1.0000 \pm 01\\ 5.0000 \pm 02\\ 1.0000 \pm 02\\ 5.0000 \pm 02\\ 1.5000 \pm 01\\ 2.5000 \pm 01\\ 5.0000 \pm 02\\ 1.0000 \pm 02$
1.4901E+04 1.5097E+04 1.5264E+04 1.5738E+04 1.5738E+04 1.5732E+04 1.5902E+04 1.6516E+04 1.6516E+04 1.6800E+04 1.6996E+04 1.7294E+04 1.7294E+04	1.5000E-01 2.5000E-01 5.0000E-02 5.0000E-02 1.0000E-01
	1.1543E+04 1.2014E+04 1.2014E+04 1.2060E+04 1.2432E+04 1.2510E+04 1.2568E+04 1.259E+04 1.259E+04 1.3269E+04 1.3269E+04 1.3545E+04 1.3545E+04 1.3558E+04 1.4116E+04 1.4116E+04 1.4142E+04 1.4335E+04 1.4375E+04 1.4489E+04 1.5097E+04 1.5264E+04 1.5738E+04 1.5738E+04 1.5738E+04 1.5738E+04 1.5930E+04 1.6516E+04 1.6721E+04 1.6996E+04 1.6996E+04 1.7294E+04

ri Mar 3 11:08:49 2000

94 Page

153         2.5400E+04         1.0000E-01           154         2.5718E+04         5.0000E-02	155         2.5982E+04         1.5000E-01           156         2.6200E+04         5.0000E-02	156       2.6200E+04       5.0000E-02         157       2.6200E+04       1.0000E-01         158       2.6609E+04       5.0000E-02         159       2.6764E+04       2.5000E-01         160       2.6916E+04       1.0000E-01         161       2.6925E+04       5.0000E-02         162       2.7066E+04       5.0000E-02         163       2.7382E+04       5.0000E-02	156       2.6200E+04       5.0000E-02         157       2.6200E+04       1.0000E-01         158       2.6609E+04       5.0000E-02         159       2.6764E+04       2.5000E-01         160       2.6916E+04       1.0000E-01         161       2.6925E+04       5.0000E-02         162       2.7066E+04       5.0000E-02	154	2.5718E+04	5.0000E-02
	1532.5400E+041.0000E-011542.5718E+045.0000E-021552.5982E+041.5000E-01	1532.5400E+041.0000E-011542.5718E+045.0000E-021552.5982E+041.5000E-011562.6200E+045.0000E-021572.6200E+041.0000E-021582.6609E+045.0000E-021592.6764E+042.5000E-011602.6916E+041.0000E-011612.6925E+045.0000E-021622.7066E+045.0000E-021632.7382E+045.0000E-02	153 $2.5400E+04$ $1.0000E-01$ $154$ $2.5718E+04$ $5.0000E-02$ $155$ $2.5982E+04$ $1.5000E-01$ $156$ $2.6200E+04$ $5.0000E-02$ $157$ $2.6200E+04$ $1.0000E-01$ $158$ $2.6609E+04$ $5.0000E-02$ $159$ $2.6764E+04$ $2.5000E-01$ $160$ $2.6916E+04$ $1.0000E-01$ $161$ $2.6925E+04$ $5.0000E-02$ $162$ $2.7382E+04$ $5.0000E-02$ $163$ $2.7382E+04$ $5.0000E-02$ $164$ $2.8268E+04$ $1.0000E-01$ $165$ $2.8370E+04$ $5.0000E-02$ $166$ $2.892E+04$ $5.0000E-02$ $166$ $2.8648E+04$ $1.0000E-01$ $168$ $2.8677E+04$ $5.0000E-02$ $169$ $2.8677E+04$ $5.0000E-02$ $170$ $2.9052E+04$ $5.0000E-02$	150 151	2.5333E+04 2.5348E+04	1.5000E-01 1.0000E-01

**F**ri Mar 3 11:08:49 2000

$\begin{array}{cccccccccccccccccccccccccccccccccccc$	80E+04 90E+04 91E+04 85E+04 06E+04 57E+04 29E+04 51E+04 20E+04 20E+04 20E+04 20E+04 20E+04 20E+04 20E+04 20E+04 20E+04 20E+04 20E+04 20E+04 20E+04 20E+04 20E+04 20E+04 20E+04 20E+04 20E+04 20E+04 20E+04 22E+04 21E+04 22E+04 11E+04 12E+04 22E+04 11E+04 5E+04 5E+04 5E+04 5E+04 5E+04 5E+04 5E+04 5E+04 5E+04 5E+04 5E+04 7E+04 2E+04 4E+04 5E+04 5E+04 7E+04 2E+04 4E+04 5E+04 7E+04 2E+04 7E+04 2E+04 7E+04 2E+04 7E+04 2E+04 7E+04 2E+04 7E+04 2E+04 7E+04 2E+04 7E+04 2E+04 7E+04 2E+04 7E+04 2E+04 7E+04 2E+04 7E+04 2E+04 7E+04 2E+04 7E+04 2E+04 7E+04 2E+04 7E+04 2E+04 7E+04 3E+04 7E+04 3E+04 7E+04 3E+04 7E+04 3E+04 7E+04 3E+04 7E+04 3E+04 7E+04 3E+04 7E+04 3E+04 7E+04 3E+04 7E+04 3E+04 7E+04 3E+04 7E+04 3E+04 7E+04 3E+04 7E+04 3E+04 7E+04 3E+04 7E+04 3E+04 7E+04 3E+04 7E+04 3E+04 7E+04 3E+04 7E+04 3E+04 7E+04 3E+04 7E+04 3E+04 7E+04 3E+04 7E+04 3E+04 7E+04 3E+04 7E+04 3E+04 7E+04 3E+04 7E+04 3E+04 7E+04 3E+04 7E+04 3E+04 7E+04 3E+04 7E+04 3E+04 7E+04 3E+04 7E+04 3E+04 7E+04 3E+04 7E+04 3E+04 7E+04 3E+04 7E+04 3E+04 7E+04 3E+04 7E+04 3E+04 7E+04 3E+04 7E+04 3E+04 7E+04 3E+04 7E+04 3E+04 7E+04 3E+04 7E+04 3E+04 7E+04 3E+04 7E+04 3E+04 7E+04 3E+04 7E+04 3E+04 7E+04 3E+04 7E+04 3E+04 7E+04 3E+04 7E+04 3E+04 7E+04 3E+04 3E+04 7E+04 3E+04 3E+04 3E+04 3E+04 3E+04 3E+04 3E+04 3E+04 3E+04 3E+04 3E+04 3E+04 3E+04 3E+04 3E+04 3E+04 3E+04 3E+04 3E+04 3E+04 3E+04 3E+04 3E+04 3	5.0000E-02 5.0000E-02 2.0000E-01 1.5000E-01 1.5000E-01 5.0000E-02 1.5000E-01 5.0000E-02 1.5000E-01 5.0000E-02 2.0000E-01 5.0000E-02 1.0000E-01 5.0000E-02 1.0000E-02 5.0000E-02 5.0000E-02 5.0000E-02 5.0000E-02 5.0000E-02 5.0000E-02 5.0000E-02 5.0000E-02 5.0000E-02 5.0000E-02 5.0000E-02 5.0000E-02 5.0000E-02 5.0000E-02 5.0000E-02 1.0000E-01 5.0000E-02 1.0000E-01 5.0000E-02 1.0000E-01 5.0000E-02 1.0000E-01 5.0000E-02 1.0000E-01 5.0000E-02 1.0000E-01 5.0000E-02 1.0000E-01 5.0000E-02 1.0000E-01 5.0000E-02 1.0000E-01 5.0000E-02 1.0000E-01 5.0000E-02 1.0000E-01 5.0000E-02 1.0000E-01 5.0000E-02 1.0000E-01 5.0000E-02 1.0000E-01 5.0000E-02 5.0000E-02 5.0000E-02 5.0000E-02 5.0000E-02 5.0000E-02 5.0000E-02 5.0000E-02 5.0000E-02 5.0000E-02 5.0000E-02 5.0000E-02 5.0000E-02 5.0000E-02 5.0000E-02 5.0000E-02 5.0000E-02 5.0000E-02 5.0000E-02 5.0000E-02 5.0000E-02 5.0000E-02 5.0000E-02 5.0000E-02 5.0000E-02 5.0000E-02 5.0000E-02 5.0000E-02 5.0000E-02 5.0000E-02 5.0000E-02 5.0000E-02 5.0000E-02 5.0000E-02 5.0000E-02 5.0000E-02 5.0000E-02 5.0000E-02 5.0000E-02 5.0000E-02 5.0000E-02 5.0000E-02 5.0000E-02 5.0000E-02 5.0000E-02 5.0000E-02 5.0000E-02 5.0000E-02 5.0000E-02 5.0000E-02 5.0000E-02 5.0000E-02 5.0000E-02 5.0000E-02 5.0000E-02 5.0000E-02 5.0000E-02 5.0000E-02 5.0000E-02 5.0000E-02 5.0000E-02 5.0000E-02 5.0000E-02 5.0000E-02 5.0000E-02 5.0000E-02 5.0000E-02 5.0000E-02 5.0000E-02 5.0000E-02 5.0000E-02 5.0000E-02 5.0000E-02 5.0000E-02 5.0000E-02 5.0000E-02 5.0000E-02 5.000E-02 5.000E-02 5.000E-02 5.000E-02 5.000E-02 5.000E-02 5.000E-02 5.000E-02 5.000E-02 5.000E-02 5.000E-02 5.000E-02 5.000E-02
2243.6512253.6622263.6632273.7342283.7442293.757	7E+04 2E+04 4E+04 7E+04 9E+04 2E+04 4E+04 6E+04 8E+04	5.0000E-02 5.0000E-02 2.0000E-01 1.0000E-01

i Mar 3 11:08:49 2000



seismo.ech

238	3.9760E+04	5.0000E-02
239	4.0091E+04	5.0000E-02
240	4.0093E+04	5.0000E-02
241	4.0188E+04	5.0000E-02
242	4.0194E+04	1.5000E-01
243	4.0698E+04	1.0000E-01
244	4.0871E+04	5.0000E-02
245	4.1147E+04	
		1.0000E-01
246	4.1169E+04	5.0000E-02
247	4.1244E+04	1.0000E-01
248	4.1345E+04	5.0000E-02
249	4.1395E+04	5.0000E-02
250	4.1811E+04	5.0000E-02
251	4.1815E+04	5.0000E-02
252	4.1960E+04	1.0000E-01
253	4.1988E+04	1.0000E-01
254	4.2184E+04	1.0000E-01
255		5.0000E-02
	4.2198E+04	
256	4.2460E+04	5.0000E-02
257	4.2532E+04	2.0000E-01
258	4.2936E+04	5.0000E-02
259	4.3081E+04	1.0000E-01
260	4.3356E+04	5.0000E-02
261	4.3618E+04	5.0000E-02
262	4.3871E+04	5.0000E-02
263	4.3911E+04	5.0000E-02
264	4.4144E+04	5.0000E-02
265	4.4239E+04	1.5000E-01
266	4.4292E+04	5.0000E-02
267	4.4423E+04	5.0000E-02
268	4.4536E+04	5.0000E-02
269	4.4639E+04	5.0000E-02
270	4.5007E+04	5.0000E-02
271	4.5273E+04	5.0000E-02
272	4.5275E+04	1.0000E-01
273	4.5763E+04	1.5000E-01
274	4.6068E+04	5.0000E-02
275	4.6752E+04	5.0000E-02
276	4.6804E+04	5.0000E-02
277	4.7070E+04	5.0000E-02
278	4.7182E+04	5.0000E-02
279	4.7305E+04	5.0000E-02
280	4.7437E+04	5.0000E-02
281	4.8174E+04	5.0000E-02
282	4.8185E+04	5.0000E-02
283	4.8456E+04	1.5000E-01
284	4.8463E+04	5.0000E-02
285	4.8682E+04	5.0000E-02
286	4.8713E+04	5.0000E-02
287	4.8784E+04	1.0000E-01
288	4.9449E+04	5.0000E-02
289	4.9470E+04	5.0000E-02
290	4.9770E+04	
		5.0000E-02
291	5.0042E+04	5.0000E-02
292	5.0066E+04	1.0000E-01
293	5.0441E+04	5.0000E-02
294	5.0594E+04	5.0000E-02
295	5.0659E+04	1.0000E-01
296	5.1030E+04	5.0000E-02
297	5.1170E+04	5.0000E-02
298	5.1365E+04	5.0000E-02
299	5.1928E+04	5.0000E-02
300	5.2083E+04	5.0000E-02
301	5.2290E+04	5.0000E-02
302	5.2405E+04	5.0000E-02
	5.44050104	J.0000E 0Z

252

303 304 305 306 307 308 309 310 311 312 313 314 315 316 317 318 319 320 321 322 323 324 325 326 327 328 329 330 331 332 333 334 335 336 337	5.2553E+04 5.2710E+04 5.2802E+04 5.2845E+04 5.3120E+04 5.3120E+04 5.3123E+04 5.3273E+04 5.3273E+04 5.3535E+04 5.3535E+04 5.4030E+04 5.5402E+04 5.5928E+04 5.5978E+04 5.5978E+04 5.6012E+04 5.6012E+04 5.6029E+04 5.6447E+04 5.6645E+04 5.732E+04 5.7816E+04 5.7816E+04 5.7816E+04 5.78109E+04 5.8109E+04 5.8109E+04 5.8109E+04 5.823E+04 5.8253E+04 5.8562E+04 5.8953E+04 5.8953E+04	5.0000E-02 1.0000E-01 5.0000E-02 1.0000E-01 5.0000E-02 1.0000E-01 4.0000E-01 4.0000E-01 5.0000E-02 5.0000E-02 5.0000E-02 5.0000E-02 5.0000E-02 5.0000E-02 5.0000E-02 5.0000E-02 1.0000E-01 2.0000E-01 1.0000E-01 1.0000E-01 5.0000E-02 1.0000E-01 5.0000E-02 1.0000E-01 5.0000E-02 1.0000E-01 5.0000E-02 1.0000E-01 5.0000E-02 5.0000E-02 5.0000E-02 5.0000E-02 5.0000E-02 5.0000E-02 5.0000E-02 5.0000E-02 5.0000E-02 5.0000E-02 5.0000E-02 5.0000E-02 5.0000E-02 5.0000E-02 5.0000E-02 5.0000E-02 5.0000E-02 5.0000E-02 5.0000E-02 5.0000E-02 5.0000E-02 5.0000E-02 5.0000E-02 5.0000E-02 5.0000E-02 5.0000E-02 5.0000E-02 5.0000E-02 5.0000E-02 5.0000E-02 5.0000E-02 5.0000E-02 5.0000E-02 5.0000E-02 5.0000E-02 5.0000E-02 5.0000E-02 5.0000E-02 5.0000E-02 5.0000E-02 5.0000E-02 5.0000E-02 5.0000E-02 5.0000E-02 5.0000E-02 5.0000E-02 5.0000E-02 5.0000E-02 5.0000E-02 5.0000E-02 5.0000E-02 5.0000E-02 5.0000E-02 5.0000E-02 5.0000E-02 5.0000E-02 5.0000E-02 5.0000E-02 5.0000E-02 5.0000E-02 5.0000E-02 5.0000E-02 5.0000E-02 5.0000E-02 5.0000E-02 5.0000E-02 5.0000E-02 5.0000E-02 5.0000E-02 5.0000E-02 5.0000E-02 5.0000E-02 5.0000E-02 5.0000E-02 5.0000E-02 5.0000E-02 5.0000E-02 5.0000E-02 5.0000E-02 5.0000E-02 5.0000E-02 5.0000E-02 5.0000E-02 5.0000E-02 5.0000E-02 5.0000E-02 5.0000E-02 5.0000E-02 5.0000E-02 5.0000E-02 5.0000E-02 5.0000E-02 5.0000E-02 5.0000E-02 5.0000E-02 5.0000E-02 5.0000E-02 5.0000E-02 5.0000E-02 5.0000E-02 5.0000E-02 5.0000E-02 5.0000E-02 5.000E-02 5.000E-02 5.000E-02 5.000E-02 5.000E-02 5.000E-02 5.000E-02 5.000E-02 5.000E-02 5.000E-02 5.000E-02 5.000E-02 5.000E-02 5.000E-02 5.000E-02 5.000E-02 5.
338	5.9202E+04	1.5000E-01
339	5.9281E+04	5.0000E-02
340	5.9903E+04	5.0000E-02
341	5.9945E+04	1.0000E-01
342	6.0159E+04	2.0000E-01
343	6.0318E+04	5.0000E-02
344	6.0429E+04	5.0000E-02
345	6.0539E+04	1.0000E-01
346	6.0838E+04	1.0000E-01
347	6.1185E+04	5.0000E-02
348	6.1290E+04	2.5000E-01
349	6.1303E+04	5.0000E-02
350	6.1493E+04	5.0000E-02
351	6.1659E+04	1.0000E-01
352	6.2439E+04	1.0000E-01
353	6.2593E+04	5.0000E-02
354	6.2714E+04	5.0000E-02
355	6.3182E+04	1.0000E-01
356	6.3221E+04	5.0000E-02
357	6.3278E+04	5.0000E-02
358	6.3649E+04	1.0000E-01
359	6.3667E+04	5.0000E-02
360	6.3758E+04	5.0000E-02
361	6.3776E+04	1.0000E-01
362	6.3976E+04	1.0000E-01
363	6.4033E+04	5.0000E-02
364	6.4231E+04	5.0000E-02
365	6.4553E+04	5.0000E-02
366	6.5035E+04	5.0000E-02
367	6.5946E+04	1.0000E-01

**S**ri Mar 3 11:08:49 2000

253 Page 57 18

368 369 370 371 372 373 374 375 376 377 378 380 381 382 383 384 385 386 387 388 389 390 391 392 393 394 395 396 397 398 399 391 392 393 394 395 396 397 398 399 400 401 402 403 404 402 403 404 405 406 407 408 409 411 412 413 416 417 418 416 417 418 422 423 424 425 426 77 397 397 397 397 397 399 399 399 399 399 399 399 399 399 390 391 392 393 394 395 397 398 399 400 401 402 403 404 405 406 407 411 412 413 416 417 418 422 423 424 425 426 427 426 427 427 427 427 427 427 427 427 427 427 427 427 427 427 427 427 427 427 427 427 427 427 427 427 427 427 427 427 427 427 427 427 427 427 427 427 427 427 427 427 427 427 427 427 427 427 427 427 427 427 427 427 427 427 427 427 427 427 427 427 427 427 427 427 427 427 427 427 427 427 427 427 427 427 427 427 427 427 427 427 427 427 427 427 427 427 427 427 427 427 427 427 427 427 427 427 427 427 427 427 427 427 427 427 427 427 427 427 427 427 427 427 427 427 427 427 427 427 427 427 427 427 427 427 427 427 427 427 427 427 427 427 427 427 427 427 427 427 427 427 427 427 427 427 427 427 427 427 427 427 427 427 427 427 427 427 427 427 427 427 427 427 427 427 427 427 427 427 427 427 427 427 427 427 427 427 427 427 427 427 4	6.5950E+04 6.6300E+04 6.6412E+04 6.6516E+04 6.7043E+04 6.7253E+04 6.7469E+04 6.7469E+04 6.8523E+04 6.8667E+04 6.8708E+04 6.8708E+04 6.9046E+04 6.9296E+04 6.9296E+04 6.9296E+04 7.0142E+04 7.0142E+04 7.0408E+04 7.0408E+04 7.121E+04 7.121E+04 7.121E+04 7.1218E+04 7.1218E+04 7.12417E+04 7.2194E+04 7.2194E+04 7.2194E+04 7.2194E+04 7.2194E+04 7.2194E+04 7.2194E+04 7.2194E+04 7.2194E+04 7.2194E+04 7.2194E+04 7.2194E+04 7.2194E+04 7.2194E+04 7.2194E+04 7.2194E+04 7.2194E+04 7.3435E+04 7.3298E+04 7.3998E+04 7.4172E+04 7.4274E+04 7.4274E+04 7.4274E+04 7.4274E+04 7.4274E+04 7.4985E+04 7.5202E+04 7.5219E+04 7.5219E+04 7.5731E+04 7.573E+04 7.573E+04 7.573E+04 7.573E+04 7.573E+04 7.573E+04 7.573E+04 7.573E+04 7.573E+04 7.573E+04 7.573E+04 7.573E+04 7.573E+04 7.573E+04 7.573E+04 7.573E+04 7.573E+04 7.5984E+04 7.573E+04 7.5984E+04 7.573E+04 7.5984E+04 7.573E+04 7.5984E+04 7.573E+04 7.5984E+04 7.573E+04 7.5984E+04 7.573E+04 7.5984E+04 7.573E+04 7.5984E+04 7.573E+04 7.5984E+04 7.573E+04 7.5984E+04 7.5984E+04 7.5984E+04 7.5984E+04 7.5984E+04 7.5984E+04 7.5984E+04 7.5984E+04 7.5984E+04 7.5984E+04 7.5984E+04 7.5984E+04 7.5984E+04 7.5984E+04 7.5984E+04 7.5984E+04 7.5984E+04 7.5984E+04 7.5984E+04 7.5984E+04 7.5984E+04 7.5984E+04 7.5984E+04 7.5984E+04 7.5984E+04 7.5984E+04 7.5984E+04 7.5984E+04 7.5984E+04 7.5984E+04 7.5984E+04 7.5984E+04 7.5984E+04 7.5984E+04 7.5984E+04 7.5984E+04 7.5984E+04 7.5984E+04 7.5984E+04 7.5984E+04 7.5984E+04 7.5984E+04 7.5984E+04 7.5984E+04 7.5984E+04 7.5984E+04 7.5984E+04 7.5984E+04 7.5984E+04 7.5984E+04 7.5984E+04 7.5984E+04 7.5984E+04 7.5984E+04 7.5984E+04 7.5984E+04	5.0000E-02 1.0000E-01 1.0000E-01 2.0000E-01 2.5000E-01 5.0000E-02 5.0000E-02 5.0000E-02 5.0000E-02 5.0000E-02 5.0000E-02 5.0000E-02 5.0000E-02 5.0000E-02 1.0000E-01 5.0000E-02 1.0000E-01 5.0000E-02 1.0000E-01 5.0000E-02 5.0000E-02 5.0000E-02 5.0000E-02 5.0000E-02 5.0000E-02 5.0000E-02 5.0000E-02 5.0000E-02 5.0000E-02 5.0000E-02 5.0000E-02 5.0000E-02 5.0000E-02 5.0000E-02 5.0000E-02 5.0000E-02 5.0000E-02 5.0000E-02 5.0000E-02 5.0000E-02 5.0000E-02 5.0000E-02 5.0000E-02 5.0000E-02 5.0000E-02 5.0000E-02 5.0000E-02 5.0000E-02 5.0000E-02 5.0000E-02 5.0000E-02 5.0000E-02 5.0000E-02 5.0000E-02 5.0000E-02 5.0000E-02 5.0000E-02 5.0000E-02 5.0000E-02 5.0000E-02 5.0000E-02 5.0000E-02 5.0000E-02 5.0000E-02 5.0000E-02 5.0000E-02 5.0000E-02 5.0000E-02 5.0000E-02 5.0000E-02 5.0000E-02 5.0000E-02 5.0000E-02 5.0000E-02 5.0000E-02 5.0000E-02 5.0000E-02 5.0000E-02 5.0000E-02 5.0000E-02 5.0000E-02 5.0000E-02 5.0000E-02 5.0000E-02 5.0000E-02 5.0000E-02 5.0000E-02 5.0000E-02 5.0000E-02 5.0000E-02 5.0000E-02 5.0000E-02 5.0000E-02 5.0000E-02 5.0000E-02 5.0000E-02 5.0000E-02 5.0000E-02 5.0000E-02 5.0000E-02 5.0000E-02 5.0000E-02 5.0000E-02 5.0000E-02 5.0000E-02 5.0000E-02 5.0000E-02 5.0000E-02 5.0000E-02 5.0000E-02 5.0000E-02 5.0000E-02 5.0000E-02 5.0000E-02 5.0000E-02 5.0000E-02 5.0000E-02 5.0000E-02 5.0000E-02 5.0000E-02 5.0000E-02 5.0000E-02 5.0000E-02 5.0000E-02 5.0000E-02 5.0000E-02 5.0000E-02 5.0000E-02 5.0000E-02 5.0000E-02 5.0000E-02 5.0000E-02 5.0000E-02 5.0000E-02 5.0000E-02 5.0000E-02 5.0000E-02 5.0000E-02 5.0000E-02 5.0000E-02 5.0000E-02 5.0000E-02 5.0000E-02 5.0000E-02 5.0000E-02 5.0000E-02
422 423 424 425	7.5731E+04 7.5737E+04 7.5739E+04 7.5984E+04	5.0000E-02 5.0000E-02 5.0000E-02 5.0000E-02 5.0000E-02

ri Mar 3 11:08:49 2000



seismo.ech

**F**i Mar 3 11:08:49 2000



seismo.ech

498	9.0263E+04	5.0000E-02
499	9.0434E+04	5.0000E-02
500 501	9.0517E+04 9.0838E+04	2.0000E-01 1.0000E-01
502	9.1315E+04	5.0000E-02
503	9.1321E+04	5.0000E-02
504	9.1572E+04	2.0000E-01
505	9.1936E+04	5.0000E-02
506	9.1967E+04	5.0000E-02
507	9.2293E+04 9.2373E+04	5.0000E-02 5.0000E-02
508 509	9.2805E+04	1.0000E-02
510	9.2970E+04	1.0000E-01
511	9.3572E+04	5.0000E-02
512	9.3880E+04	1.5000E-01
513	9.4161E+04	1.0000E-01
514	9.4249E+04	5.0000E-02
515 516	9.4425E+04 9.4683E+04	5.0000E-02 5.0000E-02
517	9.4752E+04	5.0000E-02
518	9.4828E+04	1.0000E-01
519	9.4897E+04	1.0000E-01
520	9.4939E+04	5.0000E-02
521	9.5023E+04	1.5000E-01
522 523	9.5052E+04 9.5077E+04	5.0000E-02 5.0000E-02
523	9.5993E+04	5.0000E-02
525	9.6026E+04	5.0000E-02
526	9.6162E+04	5.0000E-02
527	9.6289E+04	5.0000E-02
528	9.6376E+04	2.0000E-01
529	9.6784E+04	1.5000E-01 5.0000E-02
530 531	9.7024E+04 9.7247E+04	5.0000E-02
532	9.7554E+04	2.5000E-01
533	9.7730E+04	1.0000E-01
534	9.7942E+04	5.0000E-02
535	9.8038E+04	1.0000E-01
536	9.8053E+04	1.0000E-01
537 538	9.8114E+04 9.8361E+04	1.0000E-01 5.0000E-02
539	9.8479E+04	5.0000E-02
540	9.8519E+04	1.0000E-01
541	9.8739E+04	5.0000E-02
542	9.8901E+04	5.0000E-02
543	9.8907E+04	1.5000E-01
544 545	9.9178E+04 9.9741E+04	5.0000E-02 5.0000E-02
J#J	J. J/416TU4	J.0000E-02

seismo.ech

250 Page 35

21

ri Mar 3 11:08:49 2000

, e



257

SOFTWARE CHANGE REPORT (SCR)

/Project No: Software Title and Version: SCR No. (Software Developer 20-1402-762 **TPA 3.3** PA-SCR-299 Assigns): Affected Software Module(s), Description of Problem(s): It is desired that the LHS module be able to duplicate The functionality of the internal Monte (arlo sumpler the functionality of the internal Monte (arlo sumpler in the TPA code. Two distributions will need to be added; iuniform and log beta. Change Authorized by (Software Developer): Change Requested by: R. Janeizke Kon Jawithe S. Mohanty Date: 1-4-00 Description of Change(s) or Problem Resolution (If changes not implemented, please New pdfs, logbeta, iuniform. Logbeta and iuniform were implemented following The example of other distributions celready The example of other distributions celready included in the Sniths. I file. justify): Date: Implemented by: R. Codell Ruhand Call 1-20-00 Description of Acceptance Tests: See Attached. Tested by: Ron Janerzke Date: 3-17.00 hon

CINWRA Form TOP-5 (01/99)

# Test Plan for SCR #299

258

Test name: Logbeta and iuniform PDFs for SNLLHS

Anticipated start date: 3-14-00

1 .

Anticipated completion date: 3-16-00

Amount of time available to perform this test: 2 days

Percent of time to be spent in process and system level testing: 60/40

Output files to be checked: lhs.out, lhse.out

Input files to be checked for proper data transfer to the program: lhs.inp.

**Disposition of documentation**: Hard copy and Windows/NT floppy disk attached (all files are Unix files except \*.xls).

Functional tests descriptions: Hand calculations: None

**Process-level test 1**: Test the logbeta distribution with 1000 realizations using the snllhs.f standalone code. A single parameter input for lhs.inp is sufficient and may make post processing for generating plots simpler. Plots can be compared with Figure 3-6 in the users guide.

**Process-level test 2**: Test the iuniform distribution with 1000 realizations using the snllhs.f standalone code. A single parameter input for lhs.inp is sufficient and may make post processing for generating plots simpler. Plots can be compared with Figure 3-6 in the users guide.

**System-level test 3:** Test the TPA codes ability to accept the logbeta and iuniform keywords in the tpa.inp file, and create a properly formatted lhs.inp file.

**Reasonableness test description**: None required since no TPA input parameters use these distributions at this time.

# Did the modification substantially change the results?

NO

# Was TPA 4.0beta output compared to TPA3.3 output?

NO, proper behavior is determined from TPA 4.0beta output alone.

Which nuclides were monitored to determine reasonableness of results in terms of dose? None

# **Test Results for SCR #299**

259/357

**Process-level test 1**: Plot of the frequency distribution compare favorably with Figure 3-6 of the user's guide.

# PASSED

, · · ·

**Process-level test 2**: Plot of the frequency distribution compare favorably with Figure 3-6 of the user's guide.

## PASSED

System-level test 3: Properly formatted lhs.inp was created, see \systemleveNhs.inp on floppy, and produced expected output,, see \systemleveNhs.out on floppy.

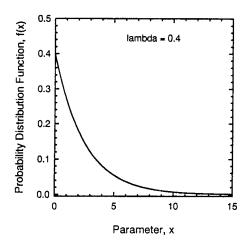
## PASSED



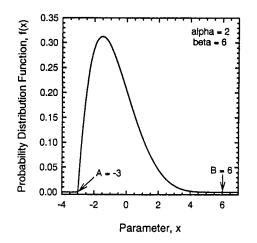
(a) Example of Exponential Distribution

۰ <sup>1</sup>

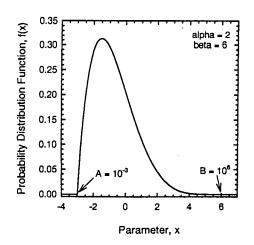
.



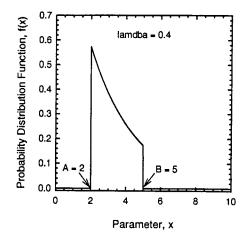
(c) Example of Beta Distribution



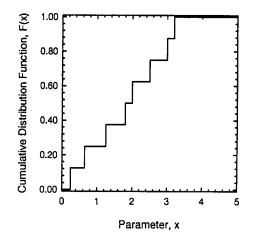
(e) Example of Log-beta Distribution



(b) Example of Finite Exponential Distribution



(d) Example of User-Defined Distribution



(f) Example of Integer-uniform Distribution

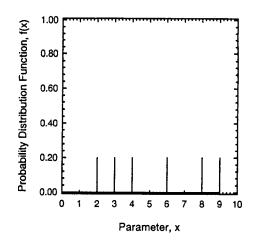
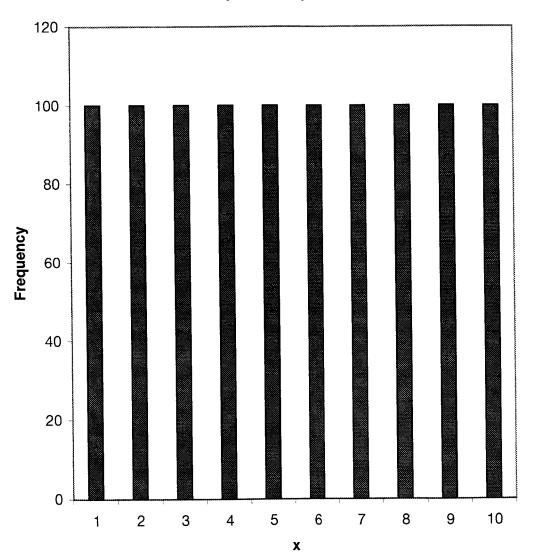


Fig. 3-6

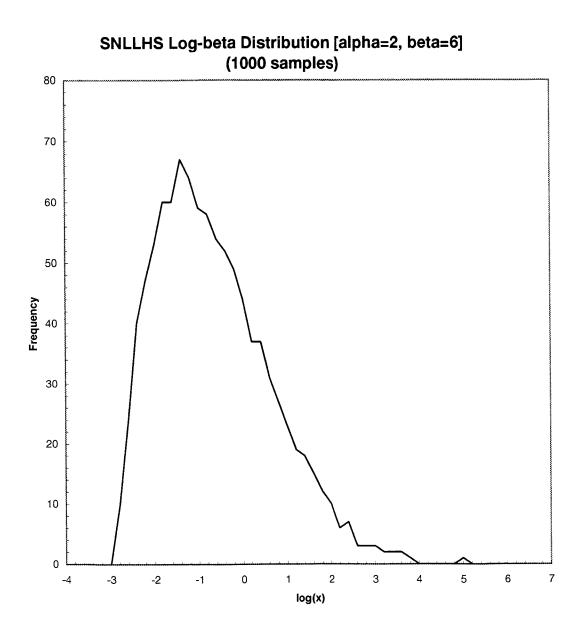


# SNLLHS luniform Distribution [0 - 10] (1000 samples)

26/357

·-.

• •



264397

•••

. .

# SOFTWARE CHANGE REPORT (SCR)

263

line interesting	T	
SCR No. (Software Developer Assigns): PA-SCR-300	<b>Software Title and Version:</b> TPA 3.3	<b>/Project No:</b> 20-1402-762
Affected Software Module(s),	Description of Problem(s):	
szft.f, strmtube.dat, dcagw.f, tpa	.inp, szft.i, and tpanames.dbs	
In TPA 3.3 the tuff/alluvium into sampled parameter through tpa.i	erface was fixed at about 5km. It is desir np.	ed to proved this as a
Change Requested by: T. McCartin Date: 1-4-00	Change Authorized by (Software Dev R. Janetzke Date: 1-4-00 Mon anit the	veloper):
<b>Description of Change(s) or Pr</b> <i>justify</i> ):	oblem Resolution (If changes not imple	mented, please
A new strmtube.dat file was created to indicate the stream tube widths and lengths at equidistant contours from the repository boundary in 1km increments starting at 2km and going to 20km. The new parameter would be sampled from 5 to 20 with widths and lengths being interpolated from the strmtube.dat table. The near field stream tube centerline points are now assumed to be within the repository boundary, and the far field points begin at the repository boundary and continue to 20km.		
Implemented by: M. Muller Thul Mulle	<b>Date:</b> 1-20-00	
Description of Acceptance Tests: see attached Test Plan and report		
Tested by: Jose Menchaca	Date: 3/27/00	

CNWRA Form TOP-5 (01/99)

· · · · ·

264/ 1397

# TPA Version 3.3 Test Plan: PA-SCR-300

. . . .

Task Description:	<ul> <li>Test the dcagw.f and szft.f modules and strmtube.dat input file to accommodate new stream tube parameters.</li> <li>The strmtube.dat file provides streamtube information for generating nefmks.f input files. The strmtube.dat file contains information about each stream tube including its flow rate, its x and y centerline coordinates in UTM units for the length of stream tube that is under the repository (i.e. the subareas) and stream tube lengths and widths for points up to 20 km beyond the repository in 1 km increments.</li> </ul>	
Analyst: R. Jane	etzke, R. Fedors	Date: 02/07/00
Controlled Version: Modified Version:		
Anticipated Complet	ion:	
Time available for te	sting:	
Percent of Hours for process-level testing:		
Output files to be che	ecked:	
Test 1: screen.out (for	Test 1)	
Test 2: tpa.out cumulative_ne: nefiisz.inp	fii.inp	
Input files to be check strmtube.dat	ked for correct data transfer:	
Mode of documentati	on	
Functional Testing		
Process-level t	esting:	

## **Test 1** Testing of new interpolate subroutine.

A new interpolation subroutine was introduced because of changes made to the strmtube.dat file and the addition of a new sampled parameter determining the distance to the tuff alluvium interface (DTTAI1). To define each stream tube length and width, the new strmtube.dat file has a table with 3 columns of data consisting of Tuff to Alluvium Interface Distance, Stream Tube Width and Stream Tube Length. When the Latin hypercube sampler selects a DTTAI1 value, the length and width of the stream tube is determined by interpolating the value of the width and length based upon where the DTTAI1 parameter falls within the Tuff to Alluvium Interface Distance index within the table. An interpolation routine was developed to return the interpolated tuff/alluvium width and length when passed the following seven parameters:

sampled tuff/alluvium distance low distance value of table high distance value of table low width value of table high width value of table low length value of table high length value of table

The six high and low values listed under the sampled distance are from the table data read from the strmtube.dat file.

To test this new subroutine, a standalone program, called interpolate, was created that reads the strmtube.dat file table data and requests the user to input a distance to be used. Using this information as input, the interpolate routine is invoked and the results printed to the screen for each streamtube. The user can then check his/her hand calculated results with those printed out on the screen. A sample of the output is given in screen.out

PASSED.

1.1.1

**Test 2** Testing of strmtube.dat and stream tube calculations

Most of the changes made to the strmtube.dat file affect the szft.f module. The data values of the strmtube.dat file are read in by a subroutine of szft.f called getszunits. The input parameters to the subroutine are the subarea (isa) and the distance to critical group (distocg). The returned parameters are the subarea mixing zone length (samixlength), the subarea mixing zone width (widthmix), the mixing zone unit abbreviation (mixsalayernam), the zone of origin for mixing zone layer name (czone), flow rate in the stream tube (flowrate), the number of units returned (numsalayers), an array of unit abbreviations (szsalayernam), an array of lengths for each unit (salength), and an array of stream tube widths for each unit (sawidth). Some of these parameters are available for viewing in some of the output files, but many are not. In order to verify that the strmtube.dat file is being read properly and that the parameters in getszunits are being properly calculated, it is necessary to output these values for the users inspection. In the getszunits module of szft.f, write statements were added right before the return statement of getszunits

subroutine to display the parameters listed above.

Because the nefii.inp file is replaced for each subarea, a mechanism for saving the results of nefii.inp for each subarea is needed. Before the nefii.inp file is replaced, it will be appended to a cumulative file named cumulative\_nefii.inp. In the "main" area of szft.f, i.e. before the subroutines, the few lines of code shown below were added after the 'cp nefii.inp nefiisz.inp' shell script to append the contents of the nefii.inp file to the cumulative\_nefii.inp file.. This allows comparison between the lines just added to the tpa.out file in the paragraph above and the cumulative\_nefii.inp files.

266

```
inquire( file='nefii.inp', EXIST=lexist)
if (lexist) then
    istatus = zportsh( 'cat nefii.inp >> cumulative_nefii.inp')
else
    istatus = zportsh( 'cat nefii.inp > cumulative_nefii.inp')
endif
```

Please note that in order for this to work properly the lexist parameter must be declared as logical in the declaration area before any lines of code are executed..

# Hand calculations:

Several hand calculation and/or ballpark checks may be made with the assistance of write statements of pertinent parameters interspersed in the szft.f code and with a map of the current subareas and stream tubes.

A write statement displaying the centroid of a subarea allows for a ballpark estimate of which streamtube should be selected by the subroutine. Knowing the centroid location allows the user to draw a line on the current map through the centroid of the specified subarea that is parallel to the streamtube chosen allowing him/her to estimate the length of the subarea mix length. The subarea mix length should indeed be proportional to the cross-section of the subarea. Large subareas such as 1, 2, and 8 should have large subarea mix lengths while subareas such as subarea 7 should have small mix lengths.

Each salength listed as making up the alluvium zone may be calculated by taking the difference between its own length listed and the length of the previous salength.

PASS

· · · ·

# **System-level testing:**

Write statements strategically spaced throughout the code will provide system level analysis of the reading of the input file, strmtube.dat.

## **Reasonableness testing:**

Given a base case run with only the DistanceToTuffAlluviumInterface parameter allowed to

vary, the pktede in the output file totaldos.res should increase as the distance to tuff alluvium interface increase. As the alluvium length decreases, flow retardation decreases allowing a greater percentage of the nuclides to reach the critical group.

267/297

PASS

# Final checklist:

# • Did the modification substantially change the results?

Because of significant changes to the strmtube.dat file, the modifications are expected to be very different than the previous version of the tpa code.

- Were TPA 3.3 and 4.0beta compared using corresponding mean values in tpa.inp? (If NO, please state reason).
- No. Instead of mean value run comparisons, multiple runs using different ranges of the DistanceToTuffAlluviumInterface value were used to assess the reasonableness of the output.
- Which nuclides were monitored to determine reasonableness of results in terms of dose.

# SOFTWARE CHANGE REPORT (SCR)

SCR No. (Software Developer Assigns): PA-SCR-301	Software Title and Version: TPA 3.3	/Project No: 20-1402-762
Affected Software Module(s), Des	scription of Problem(s): The DCAGW mo- elated to incorporating GENII v.1.485 into T	dule of TPA 3.3 was TPA 3.3.
biosphere characteristics and create files. Previously, the biosphere cha	defining the exposure scenario,' allows TPA e automated biosphere-dependent dose-conv aracteristics were fixed and then used exterr _cb_ad.dat, gw_cb_ci.dat, gw_pb_ad.dat, ar	ally by GENII-S to
The second change (II), 'stochastic stochastically sample up to 113 bic and TPA 4.0 to create DCF files.	biosphere and receptor group,' allows TPA sphere- and age-dependent parameters that	4.0 users to will be used by GEN
The third change (III), 'build-up of select a time period, prior to expos	radionuclides in soil from irrigation,' allow ure, during which irrigation of soil occurred	vs TPA 4.0 users to I.
The fourth change (IV), 'age-speci groups for analysis.	fic doses,' allows TPA 4.0 users to select or	ne of 6 available age
groups for analysis.		
Change Requested by: P. LaPlante, M. Smith	Change Authorized by (Software Devel R. Janetzke SEL Signa The Date: 1-4-00 One Division	oper): $N \in X^T$ $x \in ON  3 31 _2$ M = S = S =
Change Requested by: P. LaPlante, M. Smith Date:1-4-00	R. Janetzke SEC Signatu	oper): NEXT <b>12</b> N <b>3/3</b> 1/2 <b>14</b> N <b>3/3</b> 1/2 <b>14</b> N <b>3</b> <b>15</b> N <b>3</b> <b>15</b> N <b>3</b> <b>15</b> N <b>3</b> <b>15</b> N <b>15</b> N <b>15</b> <b>15</b> N <b>15</b>
Change Requested by: P. LaPlante, M. Smith Date: 1-4-00	Change Authorized by (Software Devel R. Janetzke SEL Sig AM The Date: 1-4-00 One give L	oper): M = M = 3/31/2 M = 5 = 5 ed, please justify):
Change Requested by: P. LaPlante, M. Smith Date:1-4-00 Description of Change(s) or Prol	A- Date:	oper):
Change Requested by: P. LaPlante, M. Smith Date:1-4-00 Description of Change(s) or Prol (See Attachment 1) Implemented by: M.Ma.Ma.	Date: 2-11-00	oper): NEXT MGE N 3/31/2 MGE - General ed, please justify):
Change Requested by: P. LaPlante, M. Smith Date:1-4-00 Description of Change(s) or Prol (See Attachment 1) Implemented by: M. M. Wuller M. Smith, P. LaPlante, M. Muller	Date: 2-11-00 : (See Attachments 2 and 3)	oper): NEXT

U CNWRA Form TOP-5 (01/99)

,

f t a

268/357

# SOFTWARE CHANGE REPORT (SCR)

269, 1397

SCR No. (Software Developer Assigns): PA-SCR-301	<b>Software Title and Version:</b> TPA 3.3	/Project No: 20-1402-762	
Affected Software Module(s), Description of Problem(s): The DCAGW module of TPA 3.3 was modified with four code changes related to incorporating GENII v.1.485 into TPA 3.3.			
The first change (I), 'flexibility in defining the exposure scenario,' allows TPA 4.0 users to modify biosphere characteristics and create automated biosphere-dependent dose-conversion-factor (DCF) files. Previously, the biosphere characteristics were fixed and then used externally by GENII-S to create a set of fixed DCF files (gw_cb_ad.dat, gw_cb_ci.dat, gw_pb_ad.dat, and gw_pb_ci.dat) for later use by TPA.			
The second change (II), 'stochastic b stochastically sample up to 113 biosp and TPA 4.0 to create DCF files.	biosphere and receptor group,' allows TPA 4 phere- and age-dependent parameters that wi	.0 users to Il be used by GENII	
The third change (III), 'build-up of radionuclides in soil from irrigation,' allows TPA 4.0 users to select a time period, prior to exposure, during which irrigation of soil occurred.			
The fourth change (IV), 'age-specific doses,' allows TPA 4.0 users to select one of 6 available age groups for analysis.			
Change Requested by: P. LaPlante, M. Smith Date:1-4-00	Change Authorized by (Software Develo R. Janetzke Date: 1-4-00 R Jaucy Jee	per):	
<b>Description of Change(s) or Problem Resolution</b> (If changes not implemented, please justify):			
(See Attachment 1)			
Implemented by: M. Smith, P. LaPlante, M. Muller	<b>Date:</b> 2-11-00		
Description of Acceptance Tests:			
Tested by:	Date:		

CNWRA Form TOP-5 (01/99)

270/357

# ATTACHMENT 1: GENII-Related Modifications to TPA 3.3 SCR No. PA-SCR-301

page 1 of 2

# Description of Change(s) or Problem Resolution (If changes not implemented, please justify):

Code change I was made by (i) invoking GENII v1.485 modules genvin.e and genv.e (formerly called envin.e and env.e) from dcagw.f, and (ii) adding a new section to dcagw.f, called 'gentodcf,' to calculate dose-conversion factors (DCF). For part (i), genvin.e and genv.e were modified only to allow them to be run on the UNIX platform, since the original versions were only PC compatible. Genvin.e and genv.e are called twice from dcagw.f to calculate exposure rates for non-pluvial and pluvial conditions. The exposure rates are saved in a file called genv.out (formerly env.out). For part (ii), gentodcf is used twice: to calculate non-pluvial DCFs (gw\_cb\_ad.dat and gw\_cb\_ci.dat) and pluvial DCFs (gw\_pb\_ad.dat and gw\_pb\_ci.dat). A new column was added to the DCF output files gw\_cb\_ad.dat and gw\_pb.ad.dat to store milk-pathway DCF values. Previously, these files contained DCFs for the following 5 pathways: direct exposure, inhalation, animal product ingestion, crop and soil ingestion, and drinking water ingestion. Changes were made to the summation of DCFs done in dcagw.f to account for the new milkpathway DCF. Additionally, the following GENII data files were modified: filename.dat, ggamen.dat, grmdlib.dat, ggrdf.dat, gnewdf.dat, gftrans.dat, gdefault.dat (formerly called filename.dat, gamen.dat, rmdlib.dat, grdf.dat, ftrans.dat, default.dat). Filename.dat was modified to tell GENII the locations and names of modified files. Ggamen.dat, grmdlib.dat, ggrdf.dat, and gnewdf.dat were modified (1/26/00, MAS) to permit exposure calculations for 108m Ag. Ggrdf.dat was also modified to use Federal Guidance Report No. 12 values for air-submersion exposure and ground-surface dose coefficients (6/28/97, SJM/PAL; 1/28/00, MAS). Gftrans.dat was modified (3/19/95, SJM) to use IAEA food transfer factors. Gdefault.dat was modified (7/16/97, PAL) to use Yucca Mountain biosphere characteristics.

Code change II was made by adding 113 biosphere-related parameters to tpa.inp that are used to modify the GENII input files: ggenii.inp, gdefault.inp, and gftrans.dat (formerly called genii.in, default.in, and ftrans.dat). These parameters include the following 2 soil-related parameters written to gdefault.inp: InterceptionFraction/Irrigate, DepthOfSurfaceSoil[cm]; 1 soil-related parameter written to ggenii.inp: MassLoadingFactor[g/m3]; 36 climate-dependent parameters written to ggenii.inp: LeafyVegetableIrrigationRatePB[in/yr], OtherVegetableIrrigationRateCB[in/yr], FruitIrrigationRatePB[in/yr], GrainIrrigationRatePB[in/yr], HomeIrrigationRatePB[in/yr], PoultryFeedIrrigationRatePB[in/yr], HenFeedIrrigationRatePB[in/yr], LeafyVegetableIrrigationTimePB[mo/yr], OtherVegetableIrrigationTimePB[mo/yr], FruitIrrigationTimePB[mo/yr], GrainIrrigationTimePB[mo/yr], HomeIrrigationTimePB[mo/yr], PoultryFeedIrrigationTimePB[mo/yr], HenFeedIrrigationTimePB[mo/yr], LeafyVegetableIrrigationRateCB[in/yr], OtherVegetableIrrigationRateCB[in/yr], FruitIrrigationRateCB[in/yr], GrainIrrigationRateCB[in/yr], HomeIrrigationRateCB[in/yr], PoultryFeedIrrigationRateCB[in/yr], HenFeedIrrigationRateCB[in/yr], LeafyVegetableIrrigationTimeCB[mo/yr], OtherVegetableIrrigationTimeCB[mo/yr], FruitIrrigationTimeCB[mo/yr], GrainIrrigationTimeCB[mo/yr], HomeIrrigationTimeCB[mo/yr], PoultryFeedIrrigationTimeCB[mo/yr], HenFeedIrrigationTimeCB[mo/yr], BeefFreshForageIrrigationRatePB[in/yr], MilkFreshForageIrrigationRatePB[in/yr], BeefFreshForageIrrigationTimePB[mo/yr], MilkFreshForageIrrigationTimePB[mo/yr], BeefFreshForageIrrigationRateCB[mo/yr], MilkFreshForageIrrigationRateCB[in/yr], BeefFreshForageIrrigationTimeCB[mo/yr], and MilkFreshForageIrrigationTimeCB[mo/yr]; 6 biosphererelated parameters written to ggenii.inp: PoultryFcedGrowTime[day], HenFeedGrowTime[day], BeefFreshForageDietFraction, MilkFreshForageDietFraction, BeefFreshForageGrowTime[day], and MilkFreshForageGrowTime[day]; 66 age-dependent parameters written to ggenii.inp:

## ATTACHMENT 1: GENII-Related Modifications to TPA 3.3 SCR No. PA-SCR-301

page 2 of 2

271/357

DrinkingWaterConsumptionRate1[L/yr], LeafyVegetableConsumptionRate1[kg/yr], OtherVegetableConsumptionRate1[kg/yr], FruitConsumptionRate1[kg/yr], GrainConsumptionRate1[kg/yr], BeefConsumptionRate1[kg/yr], PoultryConsumptionRate1[kg/yr], MilkConsumptionRate1[kg/yr], EggConsumptionRate1[kg/yr], InhalationExposureTime1[hr], SoilContaminationExposureTime1[hr], DrinkingWaterConsumptionRate2[L/yr], LeafyVegetableConsumptionRate2[kg/yr], OtherVegetableConsumptionRate2[kg/yr]. FruitConsumptionRate2[kg/yr], GrainConsumptionRate2[kg/yr], BeefConsumptionRate2[kg/yr], PoultryConsumptionRate2[kg/yr], MilkConsumptionRate2[kg/yr], EggConsumptionRate2[kg/yr], InhalationExposureTime2[hr], SoilContaminationExposureTime2[hr], DrinkingWaterConsumptionRate3[L/yr], LeafyVegetableConsumptionRate3[kg/yr], OtherVegetableConsumptionRate3[kg/yr], FruitConsumptionRate3[kg/yr], GrainConsumptionRate3[kg/yr], BeefConsumptionRate3[kg/yr], PoultryConsumptionRate3[kg/yr], MilkConsumptionRate3[kg/yr], EggConsumptionRate3[kg/yr], InhalationExposureTime3[hr], SoilContaminationExposureTime3[hr], DrinkingWaterConsumptionRate4[L/yr], LeafyVegetableConsumptionRate4[kg/yr], OtherVegetableConsumptionRate4[kg/yr], FruitConsumptionRate4[kg/yr], GrainConsumptionRate4[kg/yr], BeefConsumptionRate4[kg/yr], PoultryConsumptionRate4[kg/yr], MilkConsumptionRate4[kg/yr], EggConsumptionRate4[kg/yr], InhalationExposureTime4[hr], SoilContaminationExposureTime4[hr], DrinkingWaterConsumptionRate5[L/yr], LeafyVegetableConsumptionRate5[kg/yr], OtherVegetableConsumptionRate5[kg/yr], FruitConsumptionRate5[kg/yr], GrainConsumptionRate5[kg/yr], BeefConsumptionRate5[kg/yr], PoultryConsumptionRate5[kg/yr], MilkConsumptionRate5[kg/yr], EggConsumptionRate5[kg/yr], InhalationExposureTime5[hr], SoilContaminationExposureTime5[hr], DrinkingWaterConsumptionRate6[L/yr], LeafyVegetableConsumptionRate6[kg/yr], OtherVegetableConsumptionRate6[kg/yr]. FruitConsumptionRate6[kg/yr], GrainConsumptionRate6[kg/yr], BeefConsumptionRate6[kg/yr], PoultryConsumptionRate6[kg/yr], MilkConsumptionRate6[kg/yr], EggConsumptionRate6[kg/yr], InhalationExposureTime6[hr], SoilContaminationExposureTime6[hr]; and 2 scaling factors used to scale the plant- and animal-related columns of gftrans.dat: PlantUptakeScaleFactor and AnimalUptakeScaleFactor.

Code change III was made by adding 1 parameter to tpa.inp, to be written to the GENII input file: ggenii.inp. Radionuclide build-up in soil due to irrigation is already a function of GENII, and this change just allows the TPA 4.0 user to set or sample for this parameter value called YearsOfIrrigationPriorToIntakePeriod[yr].

Code change IV was made by (i) modifying the GENII data file: dosinc.dat (now called gnewdf.dat) and (ii) adding a parameter to tpa.inp called

ReceptorAgeGroup(1=Nfnt,2Tod,3PTeen,4Teen,5Adlt,6AdltFGR11). As supplied, GENII does not calculate age-specific doses. For part (i), a new data file called gnewdf.dat was created (1/24/00 PAL) to replace dosinc.dat that contains inhalation and ingestion dose coefficients for 6 age groups and 74 radionuclides. The data for age groups 1 to 5 (infant, toddler, preteen, teen, and adult) are based on ICRP 72 values and the data for age group 6 (adult) are based on Federal Guidance Report No. 11 values. For part (ii), the ReceptorAgeGroup parameter was added to tpa.inp. The TPA user can choose one of six age groups for analysis and the choice is used in dcagw.f to read the corresponding age group data from gnewdf.dat.

# Southwest Research Institute, Div. 20

TWINBROOK METRO PLAZA, #210 12300 TWINBROOK PARKWAY ROCKVILLE, MD 20852-1606

FAX/TELECOPIER NO: (301) 881-0294

# FAX (TELECOPY) COVER SHEET

DATE:

3/27/00

NO. OF PAGES (INCLUDING COVER PAGE)

FAX NO. CALLED:

IF ALL PAGES NOT RECEIVED, CALL

(301) 881-0289 Brenda Roberson

Ron Janetzke P. LaPlante

**TO:** 

COMPANY:

FROM:

**COMPANY:** 

## SOUTHWEST RESEARCH INSTITUTE, DIVISION 20

**MESSAGE:** 

Syned SCR -I sent you the Machunt via ermil-Nolebook done this atternoorn Call if you have forker Q's. ECEIV MAR 2 7 2000 P.F

272

## ATTACHMENT 1: GENII-Related Modifications to TPA 3.3 SCR No. PA-SCR-301

### **Description of Change(s) or Problem Resolution** (If changes not implemented, please justify):

Code change I was made by (i) invoking GENII v1.485 modules genvin.e and genv.e (formerly called envine and env.e) from dcagw.f, and (ii) adding a new section to dcagw.f, called 'gentodcf,' to calculate dose-conversion factors (DCF). For part (i), genvin.e and genv.e were modified only to allow them to be run on the UNIX platform, since the original versions were only PC compatible. Genvin.e and genv.e are called twice from dcagw.f to calculate exposure rates for non-pluvial and pluvial conditions. The exposure rates are saved in a file called genv.out (formerly env.out). For part (ii), gentodcf is used twice: to calculate non-pluvial DCFs (gw cb ad.dat and gw cb ci.dat) and pluvial DCFs (gw\_pb\_ad.dat and gw\_pb\_ci.dat). A new column was added to the DCF output files gw\_cb\_ad.dat and gw\_pb.ad.dat to store milk-pathway DCF values. Previously, these files contained DCFs for the following 5 pathways: direct exposure, inhalation, animal product ingestion, crop and soil ingestion, and drinking water ingestion. Changes were made to the summation of DCFs done in dcagw.f to account for the new milk-pathway DCF. Additionally, the following GENII data files were modified: filename.dat, ggamen.dat, grmdlib.dat, ggrdf.dat, gnewdf.dat, gftrans.dat, gdefault.dat (formerly called filename.dat, gamen.dat, rmdlib.dat, grdf.dat, ftrans.dat, default.dat). Filename.dat was modified to tell GENII the locations and names of modified files. Ggamen.dat, grmdlib.dat, ggrdf.dat, and gnewdf.dat were modified (1/26/00, MAS) to permit exposure calculations for <sup>108m</sup>Ag. Ggrdf,dat was also modified to use Federal Guidance Report No. 12 values for airsubmersion exposure and ground-surface dose coefficients (6/28/97, SJM/PAL; 1/28/00, MAS). Gftrans.dat was modified (3/19/95, SJM) to use IAEA food transfer factors. Gdefault.dat was modified (7/16/97, PAL) to use Yucca Mountain biosphere characteristics.

Code change II was made by adding 113 biosphere-related parameters to tpa.inp that are used to modify the GENII input files: ggenii.inp, gdefault.inp, and gftrans.dat (formerly called genii.in, default.in, and ftrans.dat). These parameters include the following 2 soil-related parameters written to gdefault.inp: InterceptionFraction/Irrigate, DepthOfSurfaceSoil[cm]; 1 soil-related parameter written to ggenii.inp: MassLoadingFactor[g/m3]; 36 climate-dependent parameters written to ggenii.inp: LeafyVegetableIrrigationRatePB[in/yr], OtherVegetableIrrigationRateCB[in/yr], FruitIrrigationRatePB[in/yr], GrainIrrigationRatePB[in/yr], HomeIrrigationRatePB[in/yr], PoultryFeedIrrigationRatePB[in/yr], HenFeedIrrigationRatePB[in/yr], LeafyVegetableIrrigationTimePB[mo/yr], OtherVegetableIrrigationTimePB[mo/yr], FruitIrrigationTimePB[mo/yr], GrainIrrigationTimePB[mo/yr], HomeIrrigationTimePB[mo/yr], PoultryFeedIrrigationTimePB[mo/yr], HenFeedIrrigationTimePB[mo/yr], LeafyVegetableIrrigationRateCB[in/yr], OtherVegetableIrrigationRateCB[in/yr], FruitIrrigationRateCB[in/yr], GrainIrrigationRateCB[in/yr], HomeIrrigationRateCB[in/yr], PoultryFeedIrrigationRateCB[in/yr], HenFeedIrrigationRateCB[in/yr], LeafyVegetableIrrigationTimeCB[mo/yr], OtherVegetableIrrigationTimeCB[mo/yr], FruitIrrigationTimeCB[mo/yr], GrainIrrigationTimeCB[mo/yr], HomeIrrigationTimeCB[mo/yr], PoultryFeedIrrigationTimeCB[mo/yr], HenFeedIrrigationTimeCB[mo/yr], BeefFreshForageIrrigationRatePB[in/yr], MilkFreshForageIrrigationRatePB[in/yr], BeefFreshForageIrrigationTimePB[mo/yr], MilkFreshForageIrrigationTimePB[mo/yr], BeefFreshForageIrrigationRateCB[mo/yr], MilkFreshForageIrrigationRateCB[in/yr], BeefFreshForageIrrigationTimeCB[mo/yr], and MilkFreshForageIrrigationTimeCB[mo/yr]; 6 biosphererelated parameters written to ggenii.inp: PoultryFeedGrowTime[day], HenFeedGrowTime[day], BeefFreshForageDietFraction, MilkFreshForageDietFraction, BeefFreshForageGrowTime[day], and MilkFreshForageGrowTime[day]; 66 age-dependent parameters written to ggenii.inp:

## ATTACHMENT 1: GENII-Related Modifications to TPA 3.3 SCR No. PA-SCR-301

DrinkingWaterConsumptionRate1[L/yr], LeafyVegetableConsumptionRate1[kg/yr], OtherVegetableConsumptionRate1[kg/yr], FruitConsumptionRate1[kg/yr], GrainConsumptionRate1[kg/yr], BeefConsumptionRate1[kg/yr], PoultryConsumptionRate1[kg/yr], MilkConsumptionRate1[kg/yr], EggConsumptionRate1[kg/yr], InhalationExposureTime1[hr], SoilContaminationExposureTime1[hr], DrinkingWaterConsumptionRate2[L/yr], LeafyVegetableConsumptionRate2[kg/yr], OtherVegetableConsumptionRate2[kg/yr], FruitConsumptionRate2[kg/yr], GrainConsumptionRate2[kg/yr], BeefConsumptionRate2[kg/yr], PoultryConsumptionRate2[kg/yr], MilkConsumptionRate2[kg/yr], EggConsumptionRate2[kg/yr], InhalationExposureTime2[hr], SoilContaminationExposureTime2[hr], DrinkingWaterConsumptionRate3[L/yr], LeafyVegetableConsumptionRate3[kg/yr], OtherVegetableConsumptionRate3[kg/yr], FruitConsumptionRate3[kg/yr], GrainConsumptionRate3[kg/yr], BeefConsumptionRate3[kg/yr], PoultryConsumptionRate3[kg/yr], MilkConsumptionRate3[kg/yr], EggConsumptionRate3[kg/yr], InhalationExposureTime3[hr], SoilContaminationExposureTime3[hr], DrinkingWaterConsumptionRate4[L/yr], LeafyVegetableConsumptionRate4[kg/yr], OtherVegetableConsumptionRate4[kg/yr], FruitConsumptionRate4[kg/yr], GrainConsumptionRate4[kg/yr], BeefConsumptionRate4[kg/yr], PoultryConsumptionRate4[kg/yr], MilkConsumptionRate4[kg/yr], EggConsumptionRate4[kg/yr], InhalationExposureTime4[hr], SoilContaminationExposureTime4[hr], DrinkingWaterConsumptionRate5[L/yr], LeafyVegetableConsumptionRate5[kg/yr], OtherVegetableConsumptionRate5[kg/yr], FruitConsumptionRate5[kg/yr], GrainConsumptionRate5[kg/yr], BeefConsumptionRate5[kg/yr], PoultryConsumptionRate5[kg/yr], MilkConsumptionRate5[kg/yr], EggConsumptionRate5[kg/yr], InhalationExposureTime5[hr], SoilContaminationExposureTime5[hr], DrinkingWaterConsumptionRate6[L/yr], LeafyVegetableConsumptionRate6[kg/yr], OtherVegetableConsumptionRate6[kg/yr], FruitConsumptionRate6[kg/yr], GrainConsumptionRate6[kg/yr], BeefConsumptionRate6[kg/yr], PoultryConsumptionRate6[kg/yr], MilkConsumptionRate6[kg/yr], EggConsumptionRate6[kg/yr], InhalationExposureTime6[hr], SoilContaminationExposureTime6[hr]; and 2 scaling factors used to scale the plant- and animal-related columns of gftrans.dat: PlantUptakeScaleFactor and AnimalUptakeScaleFactor.

Code change III was made by adding 1 parameter to tpa.inp, to be written to the GENII input file: ggenii.inp. Radionuclide build-up in soil due to irrigation is already a function of GENII, and this change just allows the TPA 4.0 user to set or sample for this parameter value called YearsOfIrrigationPriorToIntakePeriod[yr].

Code change IV was made by (i) modifying the GENII data file: dosinc.dat (now called gnewdf.dat) and (ii) adding a parameter to tpa.inp called ReceptorAgeGroup(1=Nfnt,2Tod,3PTeen,4Teen,5Adlt,6AdltFGR11). As supplied, GENII does not calculate age-specific doses. For part (i), a new data file called gnewdf.dat was created (1/24/00 PAL) to replace dosinc.dat that contains inhalation and ingestion dose coefficients for 6 age groups and 74 radionuclides. The data for age groups 1 to 5 (infant, toddler, preteen, teen, and adult) are based on ICRP 72 values and the data for age group 6 (adult) are based on Federal Guidance Report No. 11 values. For part (ii), the ReceptorAgeGroup parameter was added to tpa.inp. The TPA user can choose one of six age groups for analysis and the choice is used in dcagw.f to read the corresponding age group data from gnewdf.dat.

# Attachment 2

## TPA Test Plan

Tester: James Weldy

Test name: Test of implementation of GENII in the TPA code - stochastic receptor group, age-dependent doses, pluvial changes

Anticipated start date: 2/24/00

Anticipated completion date: 3/27/00

Amount of your time available to perform this test: 32 hours

Percent of testing time to be spent in process level testing and system level testing (e.g. 50/50): Testing will consist of 100% system level testing, utilizing the intermediate output files produced by the TPA code to ensure that the changes are functioning properly.

Output files to be checked: gw\_cb\_ad.dat, gw\_pb\_ad.dat, rgwna.tpa, sp.tpa

Input files to be checked for proper data transfer to the program: gdefault.def, gftrans.inp, gdefault.inp, ggenii.inp

Disposition of documentation (storage medium, physical location, and access method): All tests will be archived on two floppy disks and described in a scientific notebook that will be submitted to the TPA code custodian, Ron Janetzke, upon completion of the testing. On the floppy disks, the tests will be contained in the folders test 1 through test 5.

## Functional Test Descriptions:

- System-level tests:

- Test 2: This test is for whether the DCFs are properly switching to the pluvial DCFs at the proper time. The test will consist of running a case of adult dose for 100,000 years (so that the pluvial DCFs will kick in and return to current conditions). Then an Excel spreadsheet will be used to multiply the releases from SZFT (in dcagw.ech) by the DCF (in gw\_cb\_ad.dat and gw\_pb\_ad.dat) and divide by the proper pumping rate (from tpa.inp) to check that both are switching at the pluvial time.
- Test 3: This test is to ensure that the parameters in tpa.inp for the GENII code are being sampled properly. This test will consist of running a series of 100 realizations of the TPA code and checking to see that the distribution of values generated by the sampling routine is appropriate for the distribution sampled. The tpa.inp file will be used to set up the distributions of the parameters that are sampled and the sp.tpa file will be checked to ensure that the values are sampled properly.
- Test 4: This test is to ensure that the appropriate GENII files are updated between realizations based on new values that are sampled for the GENII code. This test will consist of running a single realization run and a two realization run. For both runs, it will be confirmed that the values written to ggenii.inp and gftrans.inp are correctly being transferred from the sampled value contained in sp.tpa to these GENII input files.

Reasonableness Test Description:

Test1: This test is for whether the age-specific DCFs are implemented properly in the TPA

code. The test will consist of running a base case of adult DCFs which will be compared to the DCFs for the other age groups. The results will be compared to age-specific dose calculations performed earlier using an Excel spreadsheet by Weldy. This spreadsheet only indicates the changes to pathway specific dose, not overall dose.

Test 5: This test is to ensure that the pluvial DCFs calculated in the current implementation of the TPA code match the DCFs calculated for TPA 3.3 when the same input data is used. This test will consist of setting all the gentpa values in tpa.inp to constant values that match the values used in Laplante, et al. (1997) and ensure that the pluvial DCFs match those in the same reference. Files used in the test include tpa.inp, for the input data, and gw\_pb\_ad.dat to check the DCF.

Final Checklist (completed during testing):

- Did the modification substantially change the results? The modification to the code did not substantially change the results of the calculation. Using the same input data as the data used in TPA 3.3 results in the same dose conversion factors as were developed for TPA 3.3.
- Were TPA 3.3 and TPA 4.0beta compared using corresponding mean values in tpa.inp? The pluvial DCFs were recalculated using the mean values used to calculate the pluvial DCFs for TPA 3.3 and were shown to not change.
- Which nuclides were monitored to determine reasonableness of results in term of dose? The DCFs of all 43 nuclides were monitored to ensure that results were reasonable.

ATTACHMENT 3: Description of Acceptance Tests for GENII-Related Modifications to TPA 3.3 SCR No. PA-SCR-301

Test Plan for SCR #301

Test name: GENTPA Setup Test

Anticipated start date: 3/9/00

•

.

.

Anticipated completion date: 3/10/00

#### Amount of your time available to perform this test: 2 hours

**Percent of testing time to be spent in process level testing and system level testing:** This test is primarily a process level test, however, execution of GENTPA occur by executing TPA.

## Output files to be checked:

ggenii.out

## Input files to be checked for proper data transfer to program:

ggamen.dat grmdlib.dat ggrdf.dat gdefault.def/inp gftrans.def/inp gnewdf.dat ggenii.def/inp tpa.inp

# Disposition of documentation (storage medium, physical location, and access method):

-TPA input and output files used for the test will be archived on zip disks and referenced in the scientific notebook (#194)

-data file comparisons will be documented on marked printouts that will be included in the scientific notebook (#194)

## **Functional test descriptions:**

## -Hand calculations: none

#### -Process-level tests:

Note: Tests involving parameters and data that are radionuclide or element specific should include checking values for the following radionuclides and elements that have been shown in TPA sensitivity analyses to be important to dose: <sup>245</sup>Cm, <sup>241</sup>Am, <sup>237</sup>Np, <sup>239</sup>Pu, <sup>234</sup>U, <sup>230</sup>Th, <sup>129</sup>I, <sup>99</sup>Tc, <sup>14</sup>C, <sup>79</sup>Se, and <sup>36</sup>Cl.

278

<u>Setup Test #1</u>: Confirm data input to files is correct by checking all values in ggamen.dat, grmdlib.dat, ggrdf.dat, gdefault.def, gftrans.def, and gnewdf.dat. Correct values for these files are available from GENII-S data files used for TPA 3.3 DCI/s. The proper comparison data for dose coefficients in gnewdf.dat and ggrdf.dat are Federal Guidance Report #11 (U.S. Environmental Protection Agency, 1988), and Federal Guidance Report #12 (U.S. Environmental Protection Agency, 1993), respectively. Also, confirm all adult parameter values in ggenii.def and tpa.inp are same as those listed in appendix B of CNWRA 97-009.

<u>Setup Test #2</u>: Test the routines that create the input file for GENTPA (ggenii.def/inp) and write to GENTPA data files to ensure correct transfer of information

- are parameters in tpa.inp being correctly written to ggenii.inp?

- are fixed parameters in ggenii.def transferred correctly to ggenii.inp?

- does GENTPA input echo in ggenii.out confirm parameters transferred correctly?

- check gdefault.inp and tpa.inp after TPA run to confirm values from tpa.inp have been passed correctly to gdefault.inp

- check gftrans.inp after TPA run to ensure values are same as gftrans.def

## -System-level tests:

TPA runs used to execute GENTPA for aforementioned tests will be done for the total system. This will provide some assurance that GENTPA setup and input parameter and data transfers are operating as intended when TPA is executed.

Reasonableness Test Description: None for this test (emphasis is on checking data transfer)

Final checklist (completed during testing):

Setup Test #1:

- a) confirm that all parameter and data files contain the correct information?
- b) ggamen.dat, grmdlib.dat contain the same data used for DCF calculations for TPA 3.3 (consistent with gamen.dat, and grmdlib.dat from GENII-S except <sup>108</sup>Ag added)
- c) ggrdf.dat contains external dose coefficients from Federal Guidance 12 (U.S. Environmental Protection Agency, 1993) (ground surface and air submersion exposure values have been correctly entered into column1 and 3 in ggrdf.dat)
- d) gdefault.def contains the same data used for DCF calculations for TPA 3.3 (consistent with the default.ip3 file used for GENII-S runs for TPA 3.3)
- e) gftrans.def contains the same food transfer factors use for TPA 3.3 DCFs (documented in CNWRA 97-009 and provided in ftrans.ip3)
- f) gnewdf.dat contains internal dose coefficients for adult receptor consistent with values used for TPA 3.3 DCFs reported in Federal Guidance 11 (U.S. Environmental Protection Agency, 1988).
- g) ggenii.def contains fixed input parameter values for GENTPA consistent with values used for TPA 3.3 DCFs (documented in CNWRA 97-009, Appendix B)
- h) tpa.inp contains the same values used for TPA 3.3 DCF calculations (consistent with values reported in CNWRA 97-009, Appendix B)

Setup Test #2:

- a) confirm that all parameters and data transfers are operating as intended
- b) parameters in tpa.inp being correctly written to ggenii.inp
- c) fixed parameters in ggenii.def transferred correctly to ggenii.inp

- 279, 1397
- d) the GENTPA input echo in ggenii.out confirms parameters transferred correctly
- e) gdefault.inp contains the parameter values from tpa.inp after TPA was run
- f) gitrans.inp contains the correct parameter values from gftrans.def after TPA run

## Did the modification substantially change results?

-not applicable to this set of tests that are focussed on confirming data and input operations (see Verification Tests for DCF Calculations plan and results described below).

## Was TPA4.0beta output compared to TPA 3.3 output?

-not in this round of tests (see Verification Tests for DCF Calculations plan and results described below).

# Which radionuclides were monitored to determine reasonableness of results in terms of dose?

- input data for all radionuclides checked

### **Test Results for GENTPA Setup Test**

#### Setup Test #1 Results:

a) confirm that all parameter and data files contain the correct information

#### PASSED

b) ggamen.dat, grmdlib.dat contain the same data used for DCF calculations for TPA 3.3 (consistent with gamen.dat, and grmdlib.dat from GENII-S except <sup>108</sup>Ag added)

## PASSED

 c) ggrdf.dat contains external dose coefficients from Federal Guidance 12 (U.S. Environmental Protection Agency, 1993)(ground surface and air submersion exposure values have been correctly entered into column1 and 3 in ggrdf.dat)

#### PASSED

d) gdefault.def contains the same data used for DCF calculations for TPA 3.3 (consistent with the default.ip3 file used for GENII-S runs for TPA 3.3)

## PASSED

e) gftrans.def contains the same food transfer factors use for TPA 3.3 DCFs (documented in CNWRA 97-009 and provided in ftrans.ip3)

#### PASSED

 f) gnewdf.dat contains internal dose coefficients for adult receptor consistent with values used for TPA 3.3 DCFs reported in Federal Guidance 11 (U.S. Environmental Protection Agency, 1988).

280

PASSED (the inhalation dose coefficient for Ag-108m was corrected)

g) ggenii.def contains fixed input parameter values for GENTPA consistent with values used for TPA 3.3 DCFs (documented in CNWRA 97-009, Appendix B)

## PASSED

•

h) tpa.inp contains the same values used for TPA 3.3 DCF calculations (consistent with values reported in CNWRA 97-009, Appendix B)

PASSED (constant soil Kd values for Cl and Se were changed from 0 and 150 to 0.25 and 55 to be consistent with source data for GENTPA tests. These soil Kds were subsequently formally changed to correct values specified in Appendix A of the user manual.

## Setup Test #2 Results:

a) confirm that all parameters and data transfers are operating as intended

PASSED

b) parameters in tpa.inp being correctly written to ggenii.inp

PASSED

c) fixed parameters in ggenii.def transferred correctly to ggenii.inp

PASSED

d) the GENTPA input echo in ggenii.out confirms parameters transferred correctly

#### PASSED

e) gdefault.inp contains the parameter values from tpa.inp after TPA was run

PASSED

f) gftrans.inp contains the correct parameter values from gftrans.def after TPA run

PASSED

#### Test Plan for SCR #301

Test name: GENTPA Execution Test

Anticipated start date: 3/9/00

Anticipated completion date: 3/10/00

## Amount of your time available to perform this test: 4 hours

**Percent of testing time to be spent in process level testing and system level testing:** This test is primarily a process level test, however, execution of GENTPA occurs by executing TPA.

## Output files to be checked:

.

env.out (from GENII) genv.out ggenii.out ggenii.cum ggenii.cum dcf.cum

**Input files to be checked for proper data transfer to program:** The GENTPA execution test (of intake calculations) requires that the following data files in TPA and GENII v1.485 need to be synchronized prior to running the test (this will be done by copying the verified TPA data data files from the GENTPA setup test to the GENII code directory):

ggamen.dat (TPA) should have the same data as gamen.dat (GENII) grmdlib.dat (TPA) should have the same data as rmdlib.dat (GENII) ggrdf.dat (TPA) should have the same data as grdf.dat (GENII) gdefault.def (TPA) should have the same data as default.dat (GENII) gftrans.def (TPA) should have the same data as gftrans.dat (GENII) ggenii.def (TPA) should have the same data as genii.inp (GENII) tpa.inp (TPA) should have the same data as genii.inp (GENII)

# Disposition of documentation (storage medium, physical location, and access method):

-TPA and GENII input and output files used for the test will be archived on zip disks and referenced in the scientific notebook (#194)

## **Functional test descriptions:**

-Hand calculations: the reasonableness test of the drinking water intakes (discussed below).

#### -Process-level tests:

Execution Test #1: Test that GENTPA provides intake results in genv.out that are consistent with intakes calculated from GENII v1.485 using the same set of input parameters

- run GENII v1.485 with same parameter set as GENTPA and compare output in env.out and genv.out. Must ensure data files such as ggrdf.dat, ggenii.def, gdefault.def, gftrans.def for TPA are used for input data in GENII runs (e.g. grdf.dat, genii.dat, default.dat) to ensure consistency.

Execution Test #2: Confirm GENTPA uses the correct data files for running envin.exe and env.exe (check the data file echo in ggenii.out after a TPA run has been completed to see if it lists the correct versions of data files (i.e., ggrdf.dat, ggamen.dat, grmdlib.dat, gdefault.inp, gftrans.inp, gbioac1.dat)

<u>Execution Test #3</u>: Check that the \*.cum files contain the same values for all TPA realizations when fixed values are used in GENTPA and a stochastic TPA code run is executed

**-System-level tests:** TPA runs used to execute GENTPA for aforementioned tests will be done for the total system. This will provide some assurance that GENTPA setup and input parameter and data transfers are operating as intended when TPA is executed.

**Reasonableness Test Description:** If GENTPA calculates intakes that are the same as the GENII code, then they are expected to be reasonable. Drinking water intakes will be checked to ensure they are the product of groundwater concentration and consumption rate.

#### Final checklist (completed during testing):

#### Execution Test #1:

-GENTPA provides intake results in genv.out that are consistent with intakes calculated from GENII v1.485 using the same set of input parameters

## Execution Test #2:

-the ggenii.out file indicates that GENTPA uses the correct data files for running envin.exe and env.exe to generate intakes for the TPA code?

## Execution Test #3:

-the files genv.cum, ggenii.cum, dcf.cum contain the same values for all TPA realizations when fixed values are used in GENTPA and a stochastic TPA code run is executed

## Did the modification substantially change results?

Test results indicate the code modification will allow reproduction of DCF calculations consistent with prior DCF calculations in TPA 3.2 and 3.3 if the same data are used. One exception is that the modification has implemented the leaching factor calculation (leaching factor in gftrans.inp) in a manner that does not allow calculation of leaching factors based on pluvial conditions. Previous DCF calculations for TPA 3.2 and 3.3 used leach factors in pluvial DCF calculations that were based on pluvial conditions (wetter). Thus, pluvial DCFs calculated in TPA 4.0 are slightly higher than the same for prior TPA versions, however, the difference is not considered to be significant in relation to the uncertainty of the PA calculations. The difference is in the conservative direction (elevating dose). Also, the subset of Kds that is provided in tpa.inp allows for user input to modify the calculation of leach factors, however, the remaining leach factors cannot be modified by the user unless calculated by hand and input to the gftrans.def file. Because the subset of the Kd's provided in tpa.inp are variable and the leach factors are calculated during tpa execution, this variation propagated to the leach factors calculated by TPA4.0 can lead to DCF variations from the constant DCF's used in TPA 3.2 and 3.3. However, this variation is not expected to be significant when compared with the total variation provided by other GENTPA sampled parameters and important sampled parameters from other modules.

## Was TPA4.0beta output compared to TPA 3.3 output?

No. This test compared intermediate outputs from TPA4.0beta (radionuclide intakes) with similar intakes calculated with the GENII v1.485 code (code similar to the code used for TPA 3.3 DCF calculations).

# Which radionuclides were monitored to determine reasonableness of results in terms of dose?

All radionuclides in the code were checked during the tests

## **Test Results for GENTPA Execution Test**

Execution Test #1:

۰.

Ι.

-GENTPA provides intake results in genv.out that are consistent with intakes calculated from GENII v1.485 using the same set of input parameters

PASSED

Execution Test #2:

-the ggenii.out file indicates that GENTPA uses the correct data files for running envin.exe and env.exe to generate intakes for the TPA code?

PASSED

Execution Test #3:

-the files genv.cum, ggenii.cum, dcf.cum contain the same values for all TPA realizations when fixed values are used in GENTPA and a stochastic TPA code run is executed

PASSED

#### Test Plan for SCR #301

Test name: Verification Tests for DCF Calculations

Anticipated start date: 3/10/00

Anticipated completion date: 3/13/00

Amount of your time available to perform this test: 8 hours

Percent of testing time to be spent in process level testing and system level testing: 50/50

**Output files to be checked:** 

genv.out





gw\_cb\_ad.dat gw\_cb\_ci.dat rgwnr.tpa rgwna.tpa rgwsr.tpa

## Input files to be checked for proper data transfer to program:

The TPA results from the GENTPA execution test will be used, therefore the input data will already have been confirmed from that test.

The system level tests involving the TPA 3.3 mean data set will utilize the same data files for GENTPA that were checked (and confirmed to have the appropriate TPA 3.3 data) in the GENTPA setup test. Other system level tests involve either the TPA 4.0beta tpa.inp files that was checked in the GENTPA setup test, versions of that file that contain known modifications necessary for the test, or data files that have been previously checked (e.g., mean value tpa.inp files from TPA 3.2.3 and 3.3).

## Disposition of documentation (storage medium, physical location, and access method):

-TPA input and output files, and excel spreadsheet files for DCF calculations used for the tests will be archived on floppy or zip disks and referenced in the scientific notebook (#194)

## **Functional test descriptions:**

## -Hand calculations:

The DCF calculation test (discussed under 'process level tests' below) will involve using a spreadsheet program to calculate the DCFs for comparison with TPA generated DCFs

#### -Process-level tests:

<u>DCF Verification Test #1</u>: Confirm TPA DCF calculations by hand (spreadsheet) using intakes (genv.out) and dose coefficients (ggrdf.dat for external dose and gnewdf.dat for internal) from TPA intermediate and data files. Confirm daughter product DCFs are summed correctly prior to writing DCF tables gw\_cb\_ad.dat, gw\_cb\_ci.dat.

DCF Verification Test #2: Run a mean value tpa.inp file for TPA4.0beta and compare DCF outputs (gw\_cb\_ad.dat) with the same from a mean value TPA3.2.3 run. Given the prior testing has shown the TPA4.0beta can reproduce intakes (and thereby DCFs) calculated with models used for TPA 3.2.3 DCFs when comparable data are used as inputs, this test should identify any differences in DCFs due to data changes from TPA3.2.3 to 4.0beta.

#### -System-level tests:

<u>DCF Verification System Test #1</u>: Run a single realization of TPA 4.0 with TPA 3.3 mean value parameters and data file inputs and compare radionuclide specific dose curves over 10,000 and 100,000 yrs (from rgwnr.tpa) with TPA 3.3 results using the same data. Consider the following radionuclides for comparison of results: <sup>245</sup>Cm, <sup>241</sup>Am, <sup>237</sup>Np, <sup>239</sup>Pu, <sup>234</sup>U, <sup>230</sup>Th, <sup>129</sup>I, <sup>99</sup>Tc, <sup>14</sup>C,

285/357

<sup>79</sup>Se, and <sup>36</sup>Cl (radionuclides important to dose from TPA 3.2 sensitivity analyses). Both sets of runs (TPA 3.3 and 4.0) should use the mean value data set from TPA 3.3 and the 4.0 runs should additionally use DCAGW parameter values consistent with those confirmed in the GENTPA setup testing to be the same used for DCFs in TPA 3.3. Dose coefficients from TPA 3.3 DCF calculations in GENII-S will be added to gnewdf.dat to ensure consistency in the TPA4.0 DCF calculations. This comparison could provide insight into any changes that have occurred to results due to 4.0 code changes in DCF calculations (note that module changes unrelated to DCAGW in 4.0 may change overall results in 4.0 when compared with 3.3, however, the test is still expected to be informative because there is general interest in identifying system changes and large deviations from past results can be indications of areas that need more focussed testing).

DCF Verification System Test #2: Run TPA 4.0 stochastically (100 realizations) using the most current tpa.inp with TPA 4.0 user manual (Appendix A) variable parameters for GENTPA and compare results with a TPA 3.2.3 base case run (3.2.3 used constant DCF tables). This is a general system test that may provide insight to potential problems with DCF calculations when executed stochastically along with the rest of the modules. (Note that module changes unrelated to DCAGW in 4.0 may change overall results in 4.0 when compared with 3.2.3, however, the test is still expected to be informative because there is general interest in identifying system changes and large deviations from past results can be indications of areas that need more focussed testing). An additional run of TPA4.0beta stochastically for 100 realizations with the constant GENTPA parameter set will allow presentation of differences in expected dose results (from TPA4.0beta) from the introduction of GENTPA parameter ranges and stochastic DCF calculations.

**Reasonableness Test Description:** If conclusions from the process level testing indicate that TPA 4.0 results based on TPA 3.3 parameters and data are similar to TPA 3.3 results, then the DCAGW calculations are considered reasonable. If differences noted the results of system tests are attributable to parameter or model changes in other modules, then GENTPA can still be considered to be producing reasonable results (DCFs).

### Final checklist (completed during testing):

### DCF Verification Test #1:

-confirm spreadsheet DCF calculations using intakes (genv.out) and dose coefficients (ggrdf.dat for external dose and gnewdf.dat for internal) from TPA are the same as DCFs calculated by DCAGW (in gw\_cb\_ad.dat, gw\_cb\_ci.dat) from the same information.

-confirm daughter product DCFs are summed correctly prior to writing DCF tables gw\_cb\_ad.dat, gw\_cb\_ci.dat

DCF Verification Test #2:

-verify that model changes related to DCF calculations are not contributing to significant changes to DCF results in TPA4.0beta. Verify that data changes relevant to DCF calculations in TPA4.0beta explain any significant differences in DCF results when TPA4.0 beta and TPA 3.2.3 DCFs are compared.

## DCF Verification System Test #1:

-deterministic system level testing using TPA 3.3 data in TPA 4.0 runs confirmed DCF calculations in DCAGW are producing similar results to TPA 3.3 when the same input parameters and data are used in the calculations

#### DCF Verification System Test #2:

-stochastic system level testing comparing TPA 3.2.3 and TPA 4.0beta 160 realization runs confirm the GENTPA modifications to DCAGW TPA 4.0 (coding and data modifications) are producing similar results to TPA 3.2.3 or different results that can be explained by intentional changes. The tests added confidence that stochastic calculations in TPA 4.0 are not adversely affecting implementation of DCF calculations in DCAGW.

#### Did the modification substantially change results?

No. The tested calculation of DCFs (from the intakes) was shown to be implemented in a manner that does not change the results from prior TPA 3.2 DCF calculation methods. The system level tests show expected dose results can increase by about an order of magnitude in the early (first 5000 yr) period when the expected dose is more unstable and subject to influence by sampled extremes (when variable biosphere parameters are introduced). The effect of such extremes is expected to diminish when a larger number of realizations is run causing greater convergence of results to the expected value. Beyond the 5000 yr period, the use of variable biosphere parameters does not significantly change the magnitude of the expected dose.

System level results showed significant differences between TPA 4.0beta and 3.3 and 3.2.3 regarding the time of radionuclide release/transport and the quantity/type of contaminants reaching the biosphere. These aspects of the code are not related to DCAGW modifications associated with SCR #301 and are being investigated under the relevant SCRs for release and transport models.

## Was TPA4.0beta output compared to TPA 3.3 output?

Yes. See the answer to the previous question. For comparison purposes, the DCFs used for 3.2.3 were the same as 3.3, therefore both can be used as a point of comparison with TPA 4.0beta.

#### Which radionuclides were monitored to determine reasonableness of results in terms of dose?

All radionuclide-specific tests emphasized those radionuclides that were found to be important in TPA 3.2 sensitivity analyses (Mohanty et al., 1999). These include: <sup>245</sup>Cm, <sup>241</sup>Am, <sup>237</sup>Np, <sup>239</sup>Pu, <sup>234</sup>U, <sup>230</sup>Th, <sup>129</sup>I, <sup>99</sup>Tc, <sup>14</sup>C, <sup>79</sup>Se, and <sup>36</sup>Cl. For 10,000 yr system level tests, the only radionuclides that break through the SZ are <sup>129</sup>I, <sup>99</sup>Tc, and <sup>36</sup>Cl. The DCF calculation test also considered additional radionuclides (those with daughter chains) to confirm products were being summed in DCFs correctly.

## **Results of Verification Tests for DCF Calculations**

## DCF Verification Test #1:

-confirm spreadsheet DCF calculations using intakes (genv.out) and dose coefficients (ggrdf.dat for external dose and gnewdf.dat for internal) from TPA are the same as DCFs calculated by DCAGW (in gw\_cb\_ad.dat, gw\_cb\_ci.dat) from the same information.

28

#### PASSED

-confirm daughter product DCFs are summed correctly prior to writing DCF tables gw\_cb\_ad.dat, gw\_cb\_ci.dat

#### PASSED

## DCF Verification Test #2:

-verify that model changes related to DCF calculations are not contributing to significant changes to DCF results in TPA4.0beta. Verify that data changes relevant to DCF calculations in TPA4.0beta explain any significant differences in DCF results when TPA4.0 beta and TPA 3.2.3 DCFs are compared.

#### PASSED

### DCF Verification System Test #1:

-deterministic system level testing using TPA 3.3 data in TPA 4.0 runs confirmed DCF calculations in DCAGW are producing similar results to TPA 3.3 when the same input parameters and data are used in the calculations

#### PASSED (see Did the modification substantially change results? above)

### DCF Verification System Test #2:

-stochastic system level testing comparing TPA 3.2.3 and TPA 4.0beta 100 realization runs confirm the GENTPA modifications to DCAGW TPA 4.0 (coding and data modifications) are either producing similar results to TPA 3.2.3 or different results that can be explained by intentional changes. The tests added confidence that stochastic calculations in TPA 4.0 are not adversely affecting implementation of DCF calculations in DCAGW.

PASSED (see **Did the modification substantially change results?** above). The test results are interpreted in light of the other test results that coding modifications to DCAGW do not explain differences in results between TPA4.0beta and TPA 3.2.3 or 3.3. The data modifications to GENTPA parameters in TPA4.0 are shown to contribute to changes in results, however, the changes are the result of intended parameter and data changes (i.e., improvements).

## **References:**

- Mohanty, S., R. Codell, R. Rice, J. Weldy, Y. Lu, R.M. Byrne, T.J. McCartin, M.S. Jarzemba, and G.W. Wittmeyer. System-Level Repository Sensitivity Analysis Using TPA Version 3.2 Code. CNWRA 99-002. San Antonio, TX: Center for Nuclear Waste Regulatory Analyses. 1999.
- U.S. Environmental Protection Agency. 1988. *Limiting Values of Radionuclide Intake and Air Concentration and Dose Conversion Factors for Inhalation, Submersion, and Ingestion.* Federal Guidance Report No. 11.Washington DC: U.S. Environmental Protection Agency.



U.S. Environmental Protection Agency. 1993. External Exposure to Radionuclides in Air, Water, and Soil: Exposure-to-Dose Coefficients for General Application, Based on the 1987 Federal Radiation Protection Guidance. Federal Guidance Report No. 12. Washington DC: U.S. Environmental Protection Agency.

•

.

.

.

.

# TPA 4.0 Beta Testing Ideas for DCAGW (flexibility of exposure scenarios)

## Constraints:

- limited to adult dose calculations (other tests cover age-dependent calculations)
- test deterministic capabilities of GENTPA (other tests cover stochastic capabilities)
- climate change not tested here (other tests cover climate change)

## Test GENTPA setup:

- confirm data input to files is correct by spot checking 10% of values in ggamen.dat, grmdlib.dat, ggrdf.dat, gdefault.def, gftrans.def, and gnewdf.dat. Correct values for these files are available from GENII-S data files used for TPA 3.3 DCFs. Also, confirm 100% of values in ggenii.def are same as those listed in Appendix B of CNWRA 97-009. Confirm 100% of tpa.inp DCAGW parameters are same as Appendix A of TPA4.0 user manual.
- test the routine that creates the primary input file for GENTPA (ggenii.def/inp)
  - are parameters in tpa.inp being correctly written to ggenii.inp?
  - are fixed parameters in ggenii.def transferred correctly to ggenii.inp?
  - does the GENTPA input echo in ggenii.out confirm parameters transferred correctly?
- test the routine that writes parameters from tpa.inp to GENTPA data files other than ggenii.def/inp (i.e., gdefault.def/inp, gftrans.def/inp)
  - check gdefault.inp and tpa.inp after TPA run to confirm values from tpa.inp have been passed correctly to gdefault.inp
  - check gftrans.inp after TPA run to ensure values are same as gftrans.def

### Test GENTPA execution:

- test that GENTPA provides intake results in genv.out that are consistent with GENII intakes calculated from the same set of input parameters
  - run GENII with same parameter set as GENTPA and compare output in env.out and genv.out. Must ensure data files such as ggrdf.dat, ggenii.def, gdefault.def, gftrans.def, newdf.dat for TPA and grdf.dat, genii.dat, default.dat, and dosinc.dat for GENII have same values prior to executing runs.
- confirm GENTPA uses the correct data files for running envin.exe and env.exe (check the data file echo in ggenii.out after a run has been completed to see if it lists the correct versions of data files, i.e., ggrdf.dat, ggamen.dat, grmdlib.dat, gdefault.inp, gftrans.inp, gbioac1.dat)
- check that \*.cum files contain the same values for all TPA realizations when fixed values are used in GENTPA

Test Creation of DCF Tables following GENTPA execution:

 confirm DCF calculations by hand using intakes (genv.out) and dose coefficients (ggrdf.dat for external dose and gnewdf.dat for internal). Confirm daughter product DCFs are summed prior to writing DCF tables gw\_cb\_ad.dat, gw\_cb\_ci.dat System Level Tests:

•

ŧ

• Run TPA 4.0 with 3.3 parameters and data file inputs and compare radionuclide specific dose curves over 10,000 and 100,000 yrs. (note that module changes unrelated to DCAGW in 4.0 may change overall results in 4.0 when compared with 3.2)

290

291/397

# TPA Test Plan

**Test name:** GENTPA Execution Test

Anticipated start date: 3/9/00

Anticipated completion date: 3/10/00

Amount of your time available to perform this test: 4 hours

**Percent of testing time to be spent in process level testing and system level testing:** This test is primarily a process level test, however, execution of GENTPA occurs by executing TPA.

#### Output files to be checked:

env.out (from GENII) genv.out ggenii.out genv.cum ggenii.cum dcf.cum

**Input files to be checked for proper data transfer to program:** The GENTPA execution test (of intake calculations) requires that the following data files in TPA and GENII v1.485 need to be synchronized prior to running the test:

ggamen.dat (TPA) should have the same data as gamen.dat (GENII) grmdlib.dat (TPA) should have the same data as rmdlib.dat (GENII) ggrdf.dat (TPA) should have the same data as grdf.dat (GENII) gdefault.def (TPA) should have the same data as default.dat (GENII) gftrans.def (TPA) should have the same data as gftrans.dat (GENII) gnewdf.dat (TPA) should have the same data as dosinc.dat (GENII) ggenii.def (TPA) should have the same data as genii.inp (GENII) ggenii.def (TPA) should have the same data as genii.inp (GENII) tpa.inp (TPA) should have the same data as genii.inp (GENII)

## Disposition of documentation (storage medium, physical location, and access method):

-TPA and GENII input and output files used for the test will be archived on zip disks and referenced in the scientific notebook (#194)

-data file comparisons will be documented on marked printouts that will be included in the scientific notebook (#194)

#### Functional test descriptions:

-Hand calculations: the reasonableness test of the drinking water intakes (discussed below).

#### -Process-level tests:

Test that GENTPA provides intake results in genv.out that are consistent with intakes calculated from GENII v1.485 using the same set of input parameters

- run GENII v1.485 with same parameter set as GENTPA and compare output in env.out and genv.out. Must ensure data files such as ggrdf.dat, ggenii.def, gdefault.def, gftrans.def, newdf.dat for TPA have the same parameter values as the corresponding input files in GENII (e.g. grdf.dat, genii.dat, default.dat, and dosinc.dat) prior to executing runs. Because the internal dose factors used for GENII (in dosinc.dat) cannot be modified by the user, the values used in dosinc.dat (as reported in the code documentation package provided by RSICC) will be input to newdf.dat for this test.

Confirm GENTPA uses the correct data files for running envin.exe and env.exe (check the data file echo in ggenii.out after a TPA run has been completed to see if it lists the correct versions of data files (i.e., ggrdf.dat, ggamen.dat, grmdlib.dat, gdefault.inp, gftrans.inp, gbioac1.dat)

Check that the \*.cum files contain the same values for all TPA realizations when fixed values are used in GENTPA and a stochastic TPA code run is executed

-System-level tests: TPA runs used to execute GENTPA for aforementioned tests will be done for the total system. This will provide some assurance that GENTPA setup and input parameter and data transfers are operating as intended when TPA is executed.

**Reasonableness Test Description:** If GENTPA calculates intakes that are the same as the GENII code, then they are expected to be reasonable. Drinking water intakes will be checked to ensure they are the product of groundwater concentration and consumption rate.

### Final checklist (completed during testing):

- Does GENTPA provide intake results in genv.out that are consistent with intakes calculated from GENII v1.485 using the same set of input parameters?

- Does the ggenii.out file indicate that GENTPA uses the correct data files for running envin.exe and env.exe to generate intakes for the TPA code?

- Do the files genv.cum, ggenii.cum, dcf.cum contain the same values for all TPA realizations when fixed values are used in GENTPA and a stochastic TPA code run is executed?

-Which radionuclides were monitored to determine reasonableness of results in terms of dose?

# TPA Test Plan

**Test name:** GENTPA Setup Test

Anticipated start date: 3/9/00

·

Anticipated completion date: 3/10/00

Amount of your time available to perform this test: 2 hours

**Percent of testing time to be spent in process level testing and system level testing:** This test is primarily a process level test, however, execution of GENTPA occur by executing TPA.

# Output files to be checked:

ggenii.out

# Input files to be checked for proper data transfer to program:

ggamen.dat grmdlib.dat ggrdf.dat gdefault.def/inp gftrans.def/inp gnewdf.dat ggenii.def/inp tpa.inp

# Disposition of documentation (storage medium, physical location, and access method):

-TPA input and output files used for the test will be archived on zip disks and referenced in the scientific notebook (#194)

-data file comparisons will be documented on marked printouts that will be included in the scientific notebook (#194)

# Functional test descriptions:

## -Hand calculations: none

## -Process-level tests:

Note: Tests involving parameters and data that are radionuclide or element specific should include checking values for the following radionuclides and elements that have been shown in TPA sensitivity analyses to be important to dose: <sup>245</sup>Cm, <sup>241</sup>Am, <sup>237</sup>Np, <sup>239</sup>Pu, <sup>234</sup>U, <sup>230</sup>Th, <sup>129</sup>I, <sup>99</sup>Tc, <sup>14</sup>C, <sup>79</sup>Se, and <sup>36</sup>CI.

Confirm data input to files is correct by spot checking 10% of values in ggamen.dat, grmdlib.dat, ggrdf.dat, gdefault.def, gftrans.def, and gnewdf.dat. Correct values for these

14/ 357

files are available from GENII-S data files used for TPA 3.3 DCFs. Also, confirm 100% of values in ggenii.def are same as those listed in Appendix B of CNWRA 97-009. Confirm 100% of tpa.inp DCAGW parameters are same as Appendix A of TPA4.0 user manual.

Test the routine that creates the primary input file for GENTPA (ggenii.def/inp)

- are parameters in tpa.inp being correctly written to ggenii.inp?
- are fixed parameters in ggenii.def transferred correctly to ggenii.inp?
- does GENTPA input echo in ggenii.out confirm parameters transferred correctly?

Test the routine that writes parameters from tpa.inp to GENTPA data files other than ggenii.def/inp (i.e., gdefault.def/inp, gftrans.def/inp)

- check gdefault.inp and tpa.inp after TPA run to confirm values from tpa.inp have been passed correctly to gdefault.inp
- check gftrans.inp after TPA run to ensure values are same as gftrans.def

-**System-level tests:** TPA runs used to execute GENTPA for aforementioned tests will be done for the total system. This will provide some assurance that GENTPA setup and input parameter and data transfers are operating as intended when TPA is executed.

Reasonableness Test Description: None for this test (emphasis is on checking data transfer)

## Final checklist (completed during testing):

.

did the tests confirm that all parameter and data files contain the correct information?
 -ggamen.dat, grmdlib.dat contain the same data used for DCF calculations for TPA 3.3 (consistent with gamen.dat, and grmdlib.dat from GENII-S except <sup>108</sup>Ag added)
 -ggrdf.dat contains external dose coefficients from Federal Guidance 12 (ground surface and air submersion exposure values have been correctly entered into column1 and 3 in ggrdf.dat)

-gdefault.def contains the same data used for DCF calculations for TPA 3.3 (consistent with the default.ip3 file used for GENII-S runs for TPA 3.3)

-gftrans.def contains the same food transfer factors use for TPA 3.3 DCFs (documented in CNWRA 97-009 and provided in ftrans.ip3)

- gnewdf.dat contains internal dose coefficients for adult receptor consistent with values used for TPA 3.3 DCFs (reported in Federal Guidance 11)

- ggenii.def contains fixed input parameter values for GENTPA consistent with values used for TPA 3.3 DCFs (documented in CNWRA 97-009, Appendix B)

- tpa.inp contains the same values used for TPA 3.3 DCF calculations (consistent with values reported in CNWRA 97-009, Appendix B)

- did the tests confirm that all parameters and data transfers are operating as intended?

- are parameters in tpa.inp being correctly written to ggenii.inp?
- are fixed parameters in ggenii.def transferred correctly to ggenii.inp?
- did the GENTPA input echo in ggenii.out confirm parameters transferred correctly?
- did gdefault.inp contain the parameter values from tpa.inp after TPA was run?
- did gftrans.inp contain the correct parameter values from gftrans.def after TPA run?

- Which radionuclides were monitored to determine reasonableness of results in terms of dose?

## <u>TPA Test Plan</u>

295/397

**Test name:** Verification Tests for DCF Calculations

Anticipated start date: 3/10/00

•

Anticipated completion date: 3/13/00

Amount of your time available to perform this test: 8 hours

**Percent of testing time to be spent in process level testing and system level testing:** 50/50

#### Output files to be checked:

genv.out gw\_cb\_ad.dat gw\_cb\_ci.dat rgwnr.tpa rgwna.tpa

#### Input files to be checked for proper data transfer to program:

The TPA results from the GENTPA execution test will be used, therefore the input data will already have been confirmed from that test.

The system level tests involving the TPA 3.3 mean data set will utilize the same data files for GENTPA that were checked (and confirmed to have the appropriate TPA 3.3 data) in the GENTPA setup test. A similar test will be conducted with the *base case* TPA 3.3 data set and the GENTPA setup test files (fixed values for the intake calculations that match the parameters used for calculating DCFs for TPA 3.3)

#### Disposition of documentation (storage medium, physical location, and access method):

-TPA input and output files, and excel spreadsheet files for DCF calculations used for the tests will be archived on floppy or zip disks and referenced in the scientific notebook (#194)

#### Functional test descriptions:

#### -Hand calculations:

The DCF calculation test (discussed under 'process level tests' below) will involve using a spreadsheet program to calculate the DCFs for comparison with TPA generated DCFs

#### -Process-level tests:

Confirm TPA DCF calculations by hand (spreadsheet) using intakes (genv.out) and dose coefficients (ggrdf.dat for external dose and gnewdf.dat for internal) from TPA intermediate

and data files. Confirm daughter product DCFs are summed correctly prior to writing DCF tables gw\_cb\_ad.dat, gw\_cb\_ci.dat

2961

## -System-level tests:

.

Run a single realization of TPA 4.0 with TPA 3.3 mean value parameters and data file inputs and compare radionuclide specific dose curves over 10,000 and 100,000 yrs (from rgwnr.tpa) with TPA 3.3 results using the same data. Consider the following radionuclides for comparison of results: <sup>245</sup>Cm, <sup>241</sup>Am, <sup>237</sup>Np, <sup>239</sup>Pu, <sup>234</sup>U, <sup>230</sup>Th, <sup>129</sup>I, <sup>99</sup>Tc, <sup>14</sup>C, <sup>79</sup>Se, and <sup>36</sup>CI (radionuclides important to dose from TPA 3.2 sensitivity analyses). Both sets of runs (TPA 3.3 and 4.0) should use the mean value data set from TPA 3.3 and the 4.0 runs should additionally use DCAGW parameter values consistent with those confirmed in the GENTPA setup testing to be the same used for DCFs in TPA 3.3. This comparison should provide insight into any changes that have occurred to results due to 4.0 code changes (note that module changes unrelated to DCAGW in 4.0 may change overall results in 4.0 when compared with 3.2, however, the test is still expected to be informative because major changes in results are not expected and potential problems could be detected if major changes are noted).

Run TPA 4.0 stochastically using TPA 3.3 data for all parameters and compare with TPA 3.3 results using the same data (and constant DCF tables). DCAGW will be run with the data files that contain the same constant parameter values used for TPA 3.3 DCF calculations. Results presented in grwna.tpa (time history of dose by nuclide averaged over all vectors) for both sets of runs should be compared graphically for <sup>245</sup>Cm, <sup>241</sup>Am, <sup>237</sup>Np, <sup>239</sup>Pu, <sup>234</sup>U, <sup>230</sup>Th, <sup>129</sup>I, <sup>99</sup>Tc, <sup>14</sup>C, <sup>79</sup>Se, and <sup>36</sup>Cl (radionuclides important to dose). The comparisons will test if stochastic operation of TPA (for modules other than DCAGW) introduces any problems with DCAGW execution and calculation results. Because the models used to calculate DCFs have not been changed since TPA 3.3, results of running TPA 4.0 with the same data are expected to produce similar results. However, results may also change due to other TPA 4.0 module updates unrelated to DCAGW, nonetheless, the test is expected to be informative.

**Reasonableness Test Description:** If conclusions from the process level testing indicate that TPA 4.0 results based on TPA 3.3 parameters and data are similar to TPA 3.3 results, then the DCAGW calculations are considered reasonable.

## Final checklist (completed during testing):

-Did the testing confirm spreadsheet DCF calculations using intakes (genv.out) and dose coefficients (ggrdf.dat for external dose and gnewdf.dat for internal) from TPA are the same as DCFs calculated by DCAGW (in gw\_cb\_ad.dat, gw\_cb\_ci.dat) from the same information.

-Did the testing confirm daughter product DCFs are summed correctly prior to writing DCF tables gw\_cb\_ad.dat, gw\_cb\_ci.dat

-Did the deterministic system level testing using TPA 3.3 data in TPA 4.0 runs confirm DCF calculations in DCAGW are producing similar results to TPA 3.3 when the same input parameters and data are used in the calculations?



-Did the stochastic system level testing using TPA 3.3 data in TPA 4.0 runs confirm DCF calculations in DCAGW are producing similar results to TPA 3.3 when the same input parameters and data are used in the calculations? Did the tests add confidence that stochastic calculations in TPA 4.0 are not adversely affecting implementation of DCF calculations in DCAGW?

• •

•

-Which radionuclides were monitored to determine reasonableness of results in terms of dose?

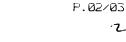
# SOFTWARE CHANGE REPORT (SCR)

298/

	T			
SCR No. (Software Developer Assigns): PA-SCR-302	Software Title and Version: TPA 3.3	<b>/Project No:</b> 20-1402-762		
Affected Software Module(s), l	Description of Problem(s):			
seismo.f				
	O.Pensado show fewer failures wit ion run. This pointed to an error in by T. McCartin.			
Change Requested by: T. McCartin Date: 2-8-00	Change Authorized by (Software Dev R. Janetzke Date: 2-8-00 Rareffue	veloper):		
<b>Description of Change(s) or Pr</b> <i>justify</i> ):	<b>roblem Resolution</b> ( <i>If changes not imple</i>	mented, please		
The correct form verified by	S. Hsiung :			
Rave = (WPDiameter - W	IPWall)/2.0d0			
was originally implemented	without the parenthesis.			
Implemented by: R. JanetzkeDate: 2-9-00				
Description of Acceptance Test Sec a Hached Icst	ts:			
Tested by: Svalle Pansado	Date: 3/16/00			

٩.

۰.



2.93

From:Timothy McCartinTo:David Esh, Gordon Wittmeyer, James Firth, Rich...Subject:Update on seismo

A couple of interesting items:

1) The importance calculation that removes the outer container leaves an inner container, however, the WP diameter remains the same thus the inner container now has the diameter of the WP.

2) A calculation of Package\_Stiffnesss (based on WP radius, wall thickness and are all affected by the assumptions in 1 above) is performed and the base case package is about 5 time larger than the value for the WP without the outer container - this translates into a larger impact load for the base case WP versus the importance WP.



300/397

From:Timothy McCartinTo:David Esh, Gordon Wittmeyer, James Firth, Rich...Date:Mon, Feb 7, 2000 7:50 AMSubject:Update on Importance Analysis Bug

#### Fellow PAers:

I have narrowed the importance analysis bug that Osvaldo was experiencing (please pass this note on to him - he is not on our email menu). In the 50 vector run, realization #14 is an espicially good vector to examine (with no outer container the peak dose is about 20 times smaller than the base case with the outer container). How can this happen? The sampled variables for both realizations are EXACTLY the same - it seems it's our old friend seismicity at it again! The base case has THOUSANDS of WPs failed due to seicmicity (around 3,000 failed WPs) while when the outer container is removed for importance analysis this number drops to 26 failed WPs. Why - as of yet I have not started to look at it but I believe this isolates the source of the problem. I believe it would be more efficient if whoever did the original work on removing the outer container take a quick look at it - let me know if this is possible. This also raises the issue of testing for the Importance Analysis in the code - we probably need to add this to our planning and budgeting on testing if this options remains in the code.

Thanks, Tim

301/397

# **Test Plan**

Osvaldo Pensado 3/6/00

Test name: Test of changes described in PA-SCR-302 to the seismo module.

Code version to test: TPA 4.0beta

Anticipated start date: 3/6/00

Anticipated completion date: 3/11/00

Amount of your time available to perform this test: 20 hr

**Percent of testing time to be spent in process level testing and system level testing (e.g. 50/50):** 0/100

**Output files to be checked**: wpsfail.res **Input files to be checked for proper data transfer to the program**: tpa.inp

Disposition of documentation (storage medium, physical location, and access method):

Electronic files are located in vulcan, at /home/opensado/tpa4/testseismo/ Multiple *readme* files are included therein for the easy reading of the computations.

#### **Functional Test Descriptions:**

**Process-level tests**: N/A

## System-level tests:

Equations (4-43) and (4-47) in the TPA manual for version 3.2 can be made invariant for several choices of the WPDiameter. The average radius,  $R_{ave}$ , is function of the WP diameter. If the average radius is well computed, the output of several realizations having identical values of  $P_{dyn}$  and p, as defined by Equations (4-43) and (4-47), must be identical, provided that the only failure mode is seismicity. Another restriction is that the WPModulusOfElasticityforSEISMO is kept constant. The failure criterion for the WP in the SEISMO mudule is that if the impact energy exceeds a constant, then failure of the WP is produced. The impact energy is function of the impact stress, p, and the WP Young modulus,  $E_{wp}$  Therefore, if several runs have the same value of p and  $E_{wp}$ , the number of WPs failed for these runs must be identical.

#### **Reasonableness Test Description:**

A run TPA 3.3 code having exactly the same SEISMO parameters as a run of the TPA 4.0beta code must produce similar results. The results are not necessarily identical because of the different way in which the average radius is computed, and because the subarea geometry and number of WPs is different. However, the results are not expected to display significant differences.

302 1297

# **Test Results**

.

Osvaldo Pensado, 3/15/00

The results were consistent with the expectations. Several runs were completed with different values of the WP diameter, Poisson ratio, support stiffness, and rock fall height distance, selected in such a manner that the impact energy was the same for all of the runs. The number of WPs failed due to seismicity for these runs was the same, as expected. This indicates that the implementation of the SEISMO equations is adequate, in particular the equation for the computation of the average radius.

A comparison with a run of tpa 3.3 revealed similar results. The results cannot be identical because of the different way in which the average radius is computed, and because the subarea geometry and number of WPs is different.

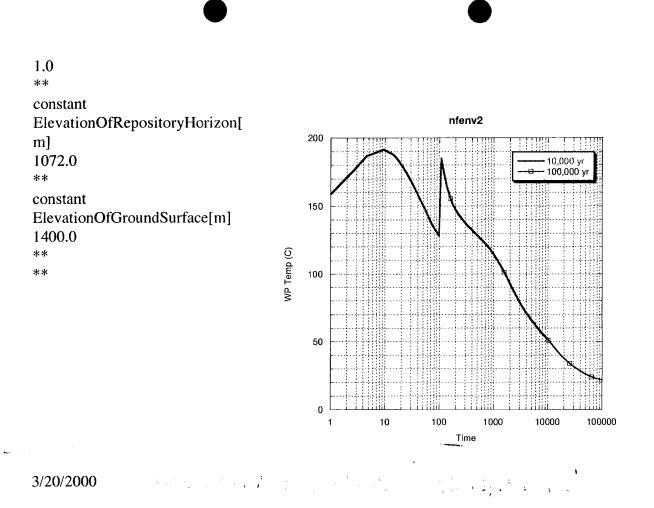
# SOFTWARE CHANGE REPORT (SCR)

4

SCR No. (Software Developer Software Title and Version: /Project No: Assigns): PA-SCR-**TPA 3.3** 20-1402-762 4xx 303 RA Affected Software Module(s), Description of Problem(s): EbSrel.f., #pa.inp, new Lata file (upfile upflow. dat), Hpanames. Jbs, ebsrel. de f (add to the Jata Subdirectory) **Change Requested by:** Change Authorized by (Software Developer): D. Esh R. Janetzke A participle Date: Date: 1-4-00 Description of Change(s) or Problem Resolution (If changes not implemented, please allow for temporal variability in the Fow + Fluit parameters. justify): a WP Flow Multiplication Factor. allow for Also Implemented by: L. Rich 1/17/00 Date: Description of Acceptance Tests: Sec. All of 4 .6 Hand Alt a Walder & A. C. C. C. at water to at the and the sta a change a start and the second start as 学習を発言していた とうれい Tested by: Adampa Date: 3/20/2000 Mohart CNWRA Form TOP-5 (01/99)

dept de l'ant de l'ante de l'ante

301



TESTS TO SUPPORT SCR # 303.

Default file that is read for the Flult and Fow factors. Note that only two rows of data are given, and both rows have same fmult and fow values. This should reflect in the output file infilper.res.

data/wpflw.def file:

Time history of the factors for flow diversion (Fmult) and flow contacting waste packages (Fow) used in releaset (rwr 1/17/00)

time (yr) Fmult Fow 0.0000 1. 1. 100000.0000 1. 1.

Parameters changes in the tpa.inp file to obtain flow rates constant with time:

\*\*
\*\*
\*\*
\*\*
uniform
constant
ArealAverageMeanAnnualInfiltrationAtStart[mm/yr]

```
305
```

```
1.0, 10.0
**
**uniform
constant
MeanAveragePrecipitationMultiplierAtGlacialMaximum
1.0
                1.5, 2.5
**
**uniform
constant
MeanAverageTemperatureIncreaseAtGlacialMaximum[degC]
0.0
                  -10, -5
**
constant
TimeStepForClimate[yr]
500.0
**
constant
StandardDeviationOfMAPAboutMeanInOneTimePeriod[mm/yr]
0.0
**
constant
StandardDeviationOfMATAboutMeanInOneTimePeriod[degC]
0.0
**
constant
CorrelationBetweenMAPAndMAT
-0.8
**
iconstant
ClimatePerturbationSet
1
**
**
**
       ***>>> NFENV <<<***
*
```

Additionally, REFLUX effects were suppressed to emulate constant flow condition. This was achieved by sqitching to reflux 1 model and specifying the length of reflux zone as zero as shown below.

```
**
iconstant
SelectRefluxModel(1,2,3)
1
**3
```

.

```
306/
```

```
**
constant
LengthOfRefluxZone[m]
0
**20
**
constant
MaximumFluxInRefluxZone[m/s]
1.0e-9
**
constant
PerchedBucketVolumePerSAarea[m3/m2]
0.0
**
```

.

Output file infilper.res file:

Input file tpa.inp as supplied with TPA Version 4.0betaJ Code. Base case TPA 4.0betaJ, Job started: Fri Mar 17 17:47:37 2000 Subarea Averaged Infiltration/Deep Percolation Including

After Reflux and Diversion - Values for Each Vector

vector	time	avinfil	avreflux	avdive	ert
unitless	yr	mm/yr	mm/yr	mm/	yr
1	0.0000E+00	9.7327E-	01 9.732	27E-01	9.7327E-01
1	2.5694E+02	9.7327E-	01 9.732	27E-01	9.7327E-01
1	5.8078E+02	9.7327E-	01 9.732	27E-01	9.7327E-01
1	9.8894E+02	9.7327E-	01 9.732	27E-01	9.7327E-01
1	1.5034E+03	9.7327E-	01 9.732	27E-01	9.7327E-01
1	2.1518E+03	9.7327E-	01 9.732	27E-01	9.7327E-01
1	2.9690E+03	9.7327E-	01 9.732	27E-01	9.7327E-01
1	3.9990E+03	9.7327E-	01 9.732	27E-01	9.7327E-01
1	5.2972E+03	9.7327E-	01 9.732	27E-01	9.7327E-01
1	6.9334E+03	9.7327E-	01 9.732	27E-01	9.7327E-01
1	8.9957E+03	9.7327E-	01 9.732	27E-01	9.7327E-01
1	1.1595E+04	9.7327E-	01 9.732	27E-01	9.7327E-01
1	1.4871E+04	9.7327E-	01 9.732	27E-01	9.7327E-01
1	1.9000E+04	9.7327E-	01 9.732	27E-01	9.7327E-01
1	2.4204E+04	9.7327E-	01 9.732	27E-01	9.7327E-01

1	3.0764E+04	9.7327E-01	9.7327E-01	9.7327E-01
1	3.9031E+04	9.7327E-01	9.7327E-01	9.7327E-01
1	4.9451E+04	9.7327E-01	9.7327E-01	9.7327E-01
1	6.2584E+04	9.7327E-01	9.7327E-01	9.7327E-01
1	7.9137E+04	9.7327E-01	9.7327E-01	9.7327E-01
1	1.0000E+05	9.7327E-01	9.7327E-01	9.7327E-01

Based on the wpflow.def and the tpa.inp file, the last two colums were expected to be 1.0 and the second colums was expected to be 9.7327E-01. because the three terms (flow rate, fmult, fow are multiplied with eachother.

ebsflo.dat:

ан албан Алтариянан албанан алба

1.0	! flowfactr:	flow factor		
201	! number of	rows of data to	follow	
0.00000E+00	9.96532E-03	1.00000E+00	1.00000E+00	! t(yr),drip/wp(m^3/yr),fmult,fow
2.31016E+01	9.96532E-03	1.00000E+00	1.00000E+00	
4.67440E+01	9.96532E-03	1.00000E+00	1.00000E+00	
7.09399E+01	9.96532E-03	1.00000E+00	1.00000E+00	
9.57023E+01	9.96532E-03	1.00000E+00	1.00000E+00	
1.21044E+02	9.96532E-03	1.00000E+00	1.00000E+00	
1.46980E+02	9.96532E-03	1.00000E+00	1.00000E+00	
1.73522E+02	9.96532E-03	1.00000E+00	1.00000E+00	
2.00686E+02	9.96532E-03	1.00000E+00	1.00000E+00	
2.28486E+02	9.96532E-03	1.00000E+00	1.00000E+00	
2.56937E+02	9.96532E-03	1.00000E+00	1.00000E+00	
2.86054E+02	9.96532E-03	1.00000E+00	1.00000E+00	
3.15852E+02	9.96532E-03	1.00000E+00	1.00000E+00	
3.46349E+02	9.96532E-03	1.00000E+00	1.00000E+00	
3.77559E+02	9.96532E-03	1.00000E+00	1.00000E+00	
4.09499E+02	9.96532E-03	1.00000E+00	1.00000E+00	
4.42188E+02	9.96532E-03	1.00000E+00	1.00000E+00	
4.75642E+02	9.96532E-03	1.00000E+00	1.00000E+00	
5.09879E+02	9.96532E-03	1.00000E+00	1.00000E+00	
5.44917E+02	9.96532E-03	1.00000E+00	1.00000E+00	
5.80776E+02	9.96532E-03	1.00000E+00	1.00000E+00	
6.17474E+02	9.96532E-03	1.00000E+00	1.00000E+00	
6.55032E+02	9.96532E-03	1.00000E+00	1.00000E+00	
6.93469E+02	9.96532E-03	1.00000E+00	1.00000E+00	
7.32805E+02	9.96532E-03	1.00000E+00	1.00000E+00	
7.73063E+02	9.96532E-03	1.00000E+00	1.00000E+00	
8.14263E+02	9.96532E-03	1.00000E+00	1.00000E+00	
8.56428E+02	9.96532E-03	1.00000E+00	1.00000E+00	

307

9.005705.00	0.0(5200.02		1.0000000.00
8.99579E+02	9.96532E-03	1.00000E+00	1.00000E+00
9.43741E+02	9.96532E-03	1.00000E+00	1.00000E+00
9.88937E+02	9.96532E-03	1.00000E+00	1.00000E+00
1.03519E+03	9.96532E-03	1.00000E+00	1.00000E+00
1.08253E+03	9.96532E-03	1.00000E+00	1.00000E+00
1.13097E+03	9.96532E-03	1.00000E+00	1.00000E+00
1.18055E+03	9.96532E-03	1.00000E+00	1.00000E+00
1.23129E+03	9.96532E-03	1.00000E+00	1.00000E+00
1.28322E+03	9.96532E-03	1.00000E+00	1.00000E+00
1.33636E+03	9.96532E-03	1.00000E+00	1.00000E+00
1.39075E+03	9.96532E-03	1.00000E+00	1.00000E+00
1.44641E+03	9.96532E-03	1.00000E+00	1.00000E+00
1.50338E+03	9.96532E-03	1.00000E+00	1.00000E+00
1.56167E+03	9.96532E-03	1.00000E+00	1.00000E+00
1.62134E+03	9.96532E-03	1.00000E+00	1.00000E+00
1.68240E+03	9.96532E-03	1.00000E+00	1.00000E+00
1.74489E+03	9.96532E-03	1.00000E+00	1.00000E+00
1.80884E+03	9.96532E-03	1.00000E+00	1.00000E+00
1.87429E+03	9.96532E-03	1.00000E+00	1.00000E+00
1.94127E+03	9.96532E-03	1.00000E+00	1.00000E+00
2.00982E+03	9.96532E-03	1.00000E+00	1.00000E+00
2.07997E+03	9.96532E-03	1.00000E+00	1.00000E+00
2.15177E+03	9.96532E-03	1.00000E+00	1.00000E+00
2.22524E+03	9.96532E-03	1.00000E+00	1.00000E+00
2.30044E+03	9.96532E-03	1.00000E+00	1.00000E+00
2.37740E+03	9.96532E-03	1.00000E+00	1.00000E+00
2.45616E+03	9.96532E-03	1.00000E+00	1.00000E+00
2.53676E+03	9.96532E-03	1.00000E+00	1.00000E+00
2.61926E+03	9.96532E-03	1.00000E+00	1.00000E+00
2.70368E+03	9.96532E-03	1.00000E+00	1.00000E+00
2.79008E+03	9.96532E-03	1.00000E+00	1.00000E+00
2.87850E+03	9.96532E-03	1.00000E+00	1.00000E+00
2.96899E+03	9.96532E-03	1.00000E+00	1.00000E+00
3.06160E+03	9.96532E-03	1.00000E+00	1.00000E+00
3.15638E+03	9.96532E-03	1.00000E+00	1.00000E+00
3.25337E+03	9.96532E-03	1.00000E+00	1.00000E+00
3.35264E+03	9.96532E-03	1.00000E+00	1.00000E+00
3.45423E+03	9.96532E-03	1.00000E+00	1.00000E+00
3.55820E+03	9.96532E-03	1.00000E+00	1.00000E+00
3.66461E+03	9.96532E-03	1.00000E+00	1.00000E+00
3.77350E+03	9.96532E-03	1.00000E+00	1.00000E+00
3.88495E+03	9.96532E-03	1.00000E+00	1.00000E+00
3.99900E+03	9.96532E-03	1.00000E+00	1.00000E+00
4.11572E+03	9.96532E-03	1.00000E+00	1.00000E+00
4.23518E+03	9.96532E-03	1.00000E+00	1.00000E+00

.

•

308/397

4.35743E+03	9.96532E-03	1.00000E+00	1.00000E+00
4.48255E+03	9.96532E-03	1.00000E+00	1.00000E+00
4.61059E+03	9.96532E-03	1.00000E+00	1.00000E+00
4.74163E+03	9.96532E-03	1.00000E+00	1.00000E+00
4.87574E+03	9.96532E-03	1.00000E+00	1.00000E+00
5.01299E+03	9.96532E-03	1.00000E+00	1.00000E+00
5.15346E+03	9.96532E-03	1.00000E+00	1.00000E+00
5.29721E+03	9.96532E-03	1.00000E+00	1.00000E+00
5.44432E+03	9.96532E-03	1.00000E+00	1.00000E+00
5.59488E+03	9.96532E-03	1.00000E+00	1.00000E+00
5.74897E+03	9.96532E-03	1.00000E+00	1.00000E+00
5.90666E+03	9.96532E-03	1.00000E+00	1.00000E+00
6.06805E+03	9.96532E-03	1.00000E+00	1.00000E+00
6.23321E+03	9.96532E-03	1.00000E+00	1.00000E+00
6.40224E+03	9.96532E-03	1.00000E+00	1.00000E+00
6.57523E+03	9.96532E-03	1.00000E+00	1.00000E+00
6.75226E+03	9.96532E-03	1.00000E+00	1.00000E+00
6.93345E+03	9.96532E-03	1.00000E+00	1.00000E+00
7.11887E+03	9.96532E-03	1.00000E+00	1.00000E+00
7.30863E+03	9.96532E-03	1.00000E+00	1.00000E+00
7.50284E+03	9.96532E-03	1.00000E+00	1.00000E+00
7.70159E+03	9.96532E-03	1.00000E+00	1.00000E+00
7.90500E+03	9.96532E-03	1.00000E+00	1.00000E+00
8.11317E+03	9.96532E-03	1.00000E+00	1.00000E+00
8.32621E+03	9.96532E-03	1.00000E+00	1.00000E+00
8.54424E+03	9.96532E-03	1.00000E+00	1.00000E+00
8.76738E+03	9.96532E-03	1.00000E+00	1.00000E+00
8.99573E+03	9.96532E-03	1.00000E+00	1.00000E+00
9.22944E+03	9.96532E-03	1.00000E+00	1.00000E+00
9.46861E+03	9.96532E-03	1.00000E+00	1.00000E+00
9.71339E+03	9.96532E-03	1.00000E+00	1.00000E+00
9.96390E+03	9.96532E-03	1.00000E+00	1.00000E+00
1.02203E+04	9.96532E-03	1.00000E+00	1.00000E+00
1.04826E+04	9.96532E-03	1.00000E+00	1.00000E+00
1.07512E+04	9.96532E-03	1.00000E+00	1.00000E+00
1.10260E+04	9.96532E-03	1.00000E+00	1.00000E+00
1.13072E+04	9.96532E-03	1.00000E+00	1.00000E+00
1.15950E+04	9.96532E-03	1.00000E+00	1.00000E+00
1.18896E+04	9.96532E-03	1.00000E+00	1.00000E+00
1.21910E+04	9.96532E-03	1.00000E+00	1.00000E+00
1.24995E+04	9.96532E-03	1.00000E+00	1.00000E+00
1.28153E+04	9.96532E-03	1.00000E+00	1.00000E+00
1.31384E+04	9.96532E-03	1.00000E+00	1.00000E+00
1.34691E+04	9.96532E-03	1.00000E+00	1.00000E+00
1.38075E+04	9.96532E-03	1.00000E+00	1.00000E+00

•

309/397

	~ ~ ~ ~ ~ ~ ~ ~ ~ ~ ~ ~		
	9.96532E-03	1.00000E+00	
1.45083E+04		1.00000E+00	1.00000E+00
1.48711E+04		1.00000E+00	1.00000E+00
1.52423E+04		1.00000E+00	1.00000E+00
1.56223E+04	9.96532E-03	1.00000E+00	1.00000E+00
1.60111E+04	9.96532E-03	1.00000E+00	1.00000E+00
1.64091E+04	9.96532E-03	1.00000E+00	1.00000E+00
1.68163E+04	9.96532E-03	1.00000E+00	1.00000E+00
1.72331E+04	9.96532E-03	1.00000E+00	1.00000E+00
1.76597E+04	9.96532E-03	1.00000E+00	1.00000E+00
1.80962E+04	9.96532E-03	1.00000E+00	1.00000E+00
1.85430E+04	9.96532E-03	1.00000E+00	1.00000E+00
1.90002E+04	9.96532E-03	1.00000E+00	1.00000E+00
1.94681E+04	9.96532E-03	1.00000E+00	1.00000E+00
1.99470E+04	9.96532E-03	1.00000E+00	1.00000E+00
2.04371E+04	9.96532E-03	1.00000E+00	1.00000E+00
2.09387E+04	9.96532E-03	1.00000E+00	1.00000E+00
2.14520E+04	9.96532E-03	1.00000E+00	1.00000E+00
2.19773E+04	9.96532E-03	1.00000E+00	1.00000E+00
2.25149E+04	9.96532E-03	1.00000E+00	1.00000E+00
2.30651E+04	9.96532E-03	1.00000E+00	1.00000E+00
2.36282E+04	9.96532E-03	1.00000E+00	1.00000E+00
2.42045E+04	9.96532E-03	1.00000E+00	1.00000E+00
2.47942E+04	9.96532E-03	1.00000E+00	1.00000E+00
2.53978E+04	9.96532E-03	1.00000E+00	1.00000E+00
2.60155E+04	9.96532E-03	1.00000E+00	1.00000E+00
2.66477E+04	9.96532E-03	1.00000E+00	1.00000E+00
2.72946E+04	9.96532E-03	1.00000E+00	1.00000E+00
2.79567E+04	9.96532E-03	1.00000E+00	1.00000E+00
2.86343E+04	9.96532E-03	1.00000E+00	1.00000E+00
2.93278E+04	9.96532E-03	1.00000E+00	1.00000E+00
3.00375E+04	9.96532E-03	1.00000E+00	1.00000E+00
3.07638E+04	9.96532E-03	1.00000E+00	1.00000E+00
3.15072E+04	9.96532E-03	1.00000E+00	1.00000E+00
3.22679E+04	9.96532E-03	1.00000E+00	1.00000E+00
3.30464E+04	9.96532E-03	1.00000E+00	1.00000E+00
3.38432E+04	9.96532E-03	1.00000E+00	1.00000E+00
3.46586E+04	9.96532E-03	1.00000E+00	1.00000E+00
3.54931E+04	9.96532E-03	1.00000E+00	1.00000E+00
3.63472E+04	9.96532E-03	1.00000E+00	1.00000E+00
3.72212E+04	9.96532E-03	1.00000E+00	1.00000E+00
3.81157E+04	9.96532E-03	1.00000E+00	1.00000E+00
3.90311E+04	9.96532E-03	1.00000E+00	1.00000E+00
3.99680E+04	9.96532E-03	1.00000E+00	1.00000E+00
4.09268E+04	9.96532E-03	1.00000E+00	1.00000E+00

,

•

310 / 397

4 100010.04	0.065205.02	1.000005.00	1 000005 00
4.19081E+04		1.00000E+00	1.00000E+00
4.29123E+04	9.96532E-03	1.00000E+00	1.00000E+00
4.39401E+04	9.96532E-03	1.00000E+00	1.00000E+00
4.49919E+04	9.96532E-03	1.00000E+00	1.00000E+00
4.60683E+04	9.96532E-03	1.00000E+00	1.00000E+00
4.71699E+04	9.96532E-03	1.00000E+00	1.00000E+00
4.82973E+04	9.96532E-03	1.00000E+00	1.00000E+00
4.94511E+04	9.96532E-03	1.00000E+00	1.00000E+00
5.06319E+04	9.96532E-03	1.00000E+00	1.00000E+00
5.18404E+04	9.96532E-03	1.00000E+00	1.00000E+00
5.30772E+04	9.96532E-03	1.00000E+00	1.00000E+00
5.43429E+04	9.96532E-03	1.00000E+00	1.00000E+00
5.56382E+04	9.96532E-03	1.00000E+00	1.00000E+00
5.69639E+04	9.96532E-03	1.00000E+00	1.00000E+00
5.83206E+04	9.96532E-03	1.00000E+00	1.00000E+00
5.97091E+04	9.96532E-03	1.00000E+00	1.00000E+00
6.11301E+04	9.96532E-03	1.00000E+00	1.00000E+00
6.25843E+04	9.96532E-03	1.00000E+00	1.00000E+00
6.40726E+04	9.96532E-03	1.00000E+00	1.00000E+00
6.55957E+04	9.96532E-03	1.00000E+00	1.00000E+00
6.71545E+04	9.96532E-03	1.00000E+00	1.00000E+00
6.87498E+04	9.96532E-03	1.00000E+00	1.00000E+00
7.03824E+04	9.96532E-03	1.00000E+00	1.00000E+00
7.20533E+04	9.96532E-03	1.00000E+00	1.00000E+00
7.37632E+04	9.96532E-03	1.00000E+00	1.00000E+00
7.55132E+04	9.96532E-03	1.00000E+00	1.00000E+00
7.73042E+04	9.96532E-03	1.00000E+00	1.00000E+00
7.91371E+04	9.96532E-03	1.00000E+00	1.00000E+00
8.10129E+04	9.96532E-03	1.00000E+00	1.00000E+00
8.29327E+04	9.96532E-03	1.00000E+00	1.00000E+00
8.48973E+04	9.96532E-03	1.00000E+00	1.00000E+00
8.69080E+04	9.96532E-03	1.00000E+00	1.00000E+00
8.89657E+04	9.96532E-03	1.00000E+00	1.00000E+00
9.10716E+04	9.96532E-03	1.00000E+00	1.00000E+00
9.32269E+04	9.96532E-03	1.00000E+00	1.00000E+00
9.54325E+04	9.96532E-03	1.00000E+00	1.00000E+00
9.76898E+04	9.96532E-03	1.00000E+00	1.00000E+00
1.00000E+05	9.96532E-03	1.00000E+00	1.00000E+00

· .

•\*

.

The interpolation of the file wpflow.def data is correct. If the TPA time goes to 100,000 yr and if data in the wpflow.def file is provided only up to 50,000 yr, then the code will use the last value from 50,000 to 100,000 yr.

3111 1397

312/397

. •

The code was also tested by changing several values in columms 3 and 4 of the wpflow.def file while keeping all other values were made same. The code interpolated the values correctly while mapping data from the wpflow.def time steps to the TPA time steps.

.

Based on the above tests the code appears to be using the newly implemented time dependent fmult and fow correctly. 

#### SOFTWARE CHANGE REPORT (SCR)

313

SCR No. (Software Developer Software Title and Version: /Project No: PA-SCR-3 04 | TPA 3.3 Assigns): 20-1402-762 Affected Software Module(s), Description of Problem(s): Temperature Calculations were mad fied to be unosfent with the EDA II despronguirements. Change Requested by: Change Authorized by (Software Developer): Sitalanta Mohant R. Janetzke 2/15/20W Date: Date: 1-4-00 Description of Change(s) or Problem Resolution (If changes not implemented, please justi/y): D'The rectangular hunveeneous trimal sources were replaced by with line sources representing ) WP spacing and drift spacing mere recalculated ) Code was modified to address ventillation prior to backfilling drifts medifications were made to accommodate doip child Implemented by: Date: Sitakanta Mohorit 2/15/20m For calculations related to determining the drift coordinates and the number of Lifs in each drift and in each subarco, **Description of Acceptance Tests:** tests were conducted to use that data (including represented) and tester-supplied date the correctness of these computations was verified. A complete description of the test is included on the following pages. Tested by: Rob Rice Date: 3/10/00 Alt heles 3/10/00 CNWRA Form TOP 5 (01/99

..... -----

\*\*\*\*\*\*\*\*\*\*\*\*\*

# **SCR-304: Repository Layout**

3/6/00 through 3/10/00

The test plan for SCR-304 is listed below:

# **TPA Test Plan SCR-304**

Tester: Rob Rice

Test name: Repository Layout

Anticipated start date: March 6, 2000

Anticipated completion date: March 10, 2000

#### Amount of your time available to perform this test: 32 hours

Percent of testing time to be spent in process level testing and system level testing (e.g. 50/50): 90% system-level and 10% process-level testing will be performed. The TPA code reads information from the *tpa.inp* file and also uses the data in *repdes.dat* to compute the number of WPs in each drift. These values are written to the screen and to *drifts.dat*. Thus, the major effort in this testing, which will be sufficient to evaluate the correct application of this change, will be at the system level.

#### Output files to be checked: screen print and drifts.dat

# Input files to be checked for proper data transfer to the program: tpa.inp and repdes.dat

Disposition of documentation (storage medium, physical location, and access method): All tests will be archived on a CD-ROM and described in a scientific notebook that will be submitted to the TPA code custodian, Ron Janetzke, upon completion of the testing. On the CD-ROM, the \testing\_4.0\ subdirectory will contain all testing output files.

#### **Functional Test Descriptions:**

- **Test 1**: Using the repository area and the WP and drift spacing in the *tpa.inp* file and the coordinates in *repdes.dat*, hand calculations (EXCEL spreadsheet) will verify the correct determination of the drift location, the number drifts, and the number of WPs in each drift, in addition to the correct assignment of WPs to each subarea, which are available in the screen print and *drifts.dat*. Plots will show the location of the drifts relative to the repository outline as specified in *repdes.dat* and the subarea coordinates specified in the *tpa.inp* file. These results are archived in the \testing\_4.0\basecase subdirectory. Plots and EXCEL spreadsheets are archived in the \testing\_4.0\data\_plots subdirectory.
- **Test 2**: Hand calculations similar to those in Test 1 will be performed using modified (tester-supplied) data for 1 subarea at 0 degrees using a 0 degree angle for the drifts. Because of the simplified geometry, the correct implementation of the changes in the TPA code will be evident by inspection of the results or by straight-forward calculations. These results are archived in the \testing\_4.0\tester subdirectory.

Test 3: Hand calculations similar to those in Test 1 will be performed using modified (tester-supplied) data

for 2 subareas at 0 degrees using a 0 degree angle for the drifts. Because of the simplified geometry, the correct implementation of the changes in the TPA code will be evident by inspection of the results or by straight-forward calculations. These results are archived in the \testing\_4.0\testar2 subdirectory.

- **Test 4**: Hand calculations similar to those in Test 1 will be performed using modified (tester-supplied) data for 1 subarea at -45 degrees using a -45 degree angle for the drifts. Because of the simplified geometry, the correct implementation of the changes in the TPA code will be evident by inspection of the results or by straight-forward calculations. These results are archived in the \testing 4.0\tester3 subdirectory.
- **Test 5**: Hand calculations similar to those in Test 1 will be performed using modified (tester-supplied) data for 1 subarea at -45 degrees using a 0 degree angle for the drifts. Because of the simplified geometry, the correct implementation of the changes in the TPA code will be evident by inspection of the results or by straight-forward calculations. These results are archived in the \testing\_4.0\tester4 subdirectory.
- Hand calculations: Hand calculations verify whether the computations are correct for determining the number of WPs in each subarea and each drift using an EXCEL spreadsheet or by inspection. - Process-level: Process-level values written to the *drifts.dat* file in READER will be documented in the Tests 1 through 5 results and these values for the orientation, length, and number of WPs in each drift will be checked using the hand calculations described previously. Tests 1 through 5, as described above, will be performed using the TPA - System-level: Version 4.0beta code. System-level results in the screen print and wpsfail.res file will be examined and analyzed using hand calculations to verify the WPs were correctly assigned to each subarea. **Reasonableness Test Description:** Based on Tests 1 through 5 described above using TPA Version 4.0beta data and tester-supplied data, the reasonableness of the WP calculations will be verified and will be evident in the results

#### Final Checklist (completed during testing):

- Did the modification substantially change the results? No. Because one subarea was added and the coordinates of the original seven subareas were modified slightly, there are a different number of WPs in the repository (6,920 compared to 6,427 in v3.3). This difference is attributable to the increased spent fuel emplaced in the repository (68,030 MTUs compared to about 63,000 MTUs in v3.3). These results are available in the *tpa.out* files in the \testing\_4.0bkk\basecase and \tpa33\basecase subdirectories.

for Tests 1 through 5.

- Were TPA 3.3 and TPA 4.0beta compared using corresponding mean values in *tpa.inp*? Yes. A comparison in the EBS releases (*cumrel.res*) shows that the results are consistent for the mean value parameters for versions 3.3 and 4.0. These are differences can be attributed to changes introduced into version 4.0 (e.g., different number of WPs for each subarea. These results are archived in the \testing\_4.0bkk\basecase\_meanvalue and \tpa33\basecase\_meanvalue

subdirectories.

- Which nuclides were monitored to determine reasonableness of results in term of doso? The radionuclides with the highest dose rates in version 3.3 (i.e., I-129 and CI-36) were monitored for purposes of evaluating the reasonableness of the results in terms of dose. This two radionuclides also appear in the version 4.0 results together with Tc-99. Again, the differences in the version 3.3 and 4.0 doses were reasonable. These results are also archived in the \testing 4.0bkk\basecase\_meanvalue and \tpa33\basecase\_meanvalue subdirectories.

316

1357

## **Discussion of test results for SCR-304:**

## Test 1 Results:

The TPA Version 4.0beta code was run in the \testing\_4.0\basecase subdirectory using the basecase *tpa.inp* file, except the append option was activated to generate the intermediate data transfer files (i.e., the \*.*rlt*, \*.*ech*, and \*.*cum* files) which are useful for process-level testing.

The following information provides the 8 subarea coordinates in the *tpa.inp* file:

subarea 8 edaii 1-cw 547514.88,4079310.61 548069.2,4079136.5 547847.3,4077816.2 547370.95,4077922.04 547514.88,4079310.61 edaii 2-cw 548069.2,4079136.5 548569.32,4078981. 548504.06,4077664.24 547847.3,4077816.2 548069.2,4079136.5 edaii 3-cw 547370.95,4077922.04 547847.3,4077816.2 548322.7,4077192.2 547474.7,4077281.6 547370.95,4077922.04 edaii 4-cw 547847.3,4077816.2 548504.06.4077664.24 548479.71,4077173.06 548322.7,4077192.2 547847.3,4077816.2 edaii 5-cw 547474.7,4077282.6 547887.3,4077238.1 547897.79,4076045.46 547655.97,4076123.07 547474.7,4077282.6 edaii 6-c

547887.3,4077238.1 548322.7,4077192.2 548155.7,4075962.63 547897.79,4076045.46 547887.3,4077238.1 edaii 7-cw 548322.7,4077192.2 548479.71,4077173.06 548455,4076674.51 548155.7,4075962.63 548322.7,4077192.2 edaii 8-cw 547645.27,4079656.06 548588.98,4079377.55 548569.32,4078981 547514.88,4079310.61 547645.27,4079656.06

The TPA code uses these coordinates and the repository outline coordinates (including the emplacement block coordinates) in *repdes.dat* to compute the drift beginning and ending points and the number of WPs in each drift, which are available in the *drifts.dat* file. A listing of these files from the \testing\_4.0\basecase subdirectory is given below:

```
Listing of repdes.dat:
```

```
TITLE: test file for rep design.
** angle - radians
-.304d0
** rep outline vertices.
13
547645.27,4079656.06
548588.98,4079377.55
548569.32,4078981.
548504.06,4077664.24
548479.71,4077173.06
548455,4076674.51
548155.7,4075962.63
547897.79,4076045.46
547655.97,4076123.07
547474.7,4077282.6
547370.95,4077922.04
547514.88,4079310.61
547645.27,4079656.06
** emplacement blocks
**
2
547504.18, 4079276.1, 548155.70, 4075962.6
547504.18, 4079276.1, 547732.82, 4081208.1
```

Listing of *drifts.dat*:

TITLE:

\*\*

Emplacement Block

1 **Drift Endpoints** \*\* x1 y1 х2 y2 numWP 5.48565342E+05 4.07890074E+06 5.47506817E+05 4.07923283E+06 180 5.48561199E+05 4.07881715E+06 5.47498295E+05 4.07915061E+06 181 5.48557056E+05 4.07873356E+06 5.47489773E+05 4.07906839E+06 182 5.48552913E+05 4.07864996E+06 5.47481251E+05 4.07898617E+06 182 5.48548770E+05 4.07856637E+06 5.47472728E+05 4.07890395E+06 183 5.48544628E+05 4.07848278E+06 5.47464206E+05 4.07882173E+06 184 5.48540485E+05 4.07839918E+06 5.47455684E+05 4.07873951E+06 185 5.48536342E+05 4.07831559E+06 5.47447162E+05 4.07865729E+06 185 5.48532199E+05 4.07823200E+06 5.47438639E+05 4.07857507E+06 186 5.48528056E+05 4.07814841E+06 5.47430117E+05 4.07849286E+06 187 5.48523913E+05 4.07806481E+06 5.47421595E+05 4.07841064E+06 188 5.48519770E+05 4.07798122E+06 5.47413072E+05 4.07832842E+06 188 5.48515627E+05 4.07789763E+06 5.47404550E+05 4.07824620E+06 189 5.48511484E+05 4.07781403E+06 5.47396028E+05 4.07816398E+06 190 5.48507341E+05 4.07773044E+06 5.47387506E+05 4.07808176E+06 191 5.48503198E+05 4.07764685E+06 5.47378983E+05 4.07799954E+06 191 5.48499054E+05 4.07756326E+06 5.47371783E+05 4.07791691E+06 192 5.48494910E+05 4.07747966E+06 5.47386295E+05 4.07782746E+06 189 5.48490766E+05 4.07739607E+06 5.47400808E+05 4.07773802E+06 186 5.48486622E+05 4.07731248E+06 5.47415321E+05 4.07764857E+06 182 5.48482478E+05 4.07722889E+06 5.47429833E+05 4.07755913E+06 179 5.48478334E+05 4.07714529E+06 5.47444346E+05 4.07746968E+06 176 5.48474191E+05 4.07706170E+06 5.47458859E+05 4.07738023E+06 173 5.48470047E+05 4.07697811E+06 5.47473371E+05 4.07729079E+06 170 5.48465904E+05 4.07689451E+06 5.47487378E+05 4.07720150E+06 167 5.48461761E+05 4.07681092E+06 5.47501334E+05 4.07711223E+06 163 5.48457618E+05 4.07672733E+06 5.47515290E+05 4.07702296E+06 160 5.48443392E+05 4.07664690E+06 5.47529245E+05 4.07693369E+06 156 5.48411859E+05 4.07657190E+06 5.47543201E+05 4.07684442E+06 148 5.48380326E+05 4.07649690E+06 5.47557157E+05 4.07675515E+06 140 5.48348794E+05 4.07642190E+06 5.47571113E+05 4.07666588E+06 132 5.48317261E+05 4.07634690E+06 5.47585068E+05 4.07657661E+06 124 5.48285728E+05 4.07627190E+06 5.47599024E+05 4.07648734E+06 117 5.48254195E+05 4.07619690E+06 5.47612980E+05 4.07639806E+06 109 5.48222663E+05 4.07612190E+06 5.47626936E+05 4.07630879E+06 101 5.48191130E+05 4.07604690E+06 5.47640891E+05 4.07621952E+06 93 5.48159597E+05 4.07597190E+06 5.47654847E+05 4.07613025E+06 86 **Emplacement Block** 2 \*\* Drift Endpoints \*\* x1 y1 х2 y2 numWP 5.48569485E+05 4.07898433E+06 5.47516426E+05 4.07931470E+06 179 5.48573630E+05 4.07906793E+06 5.47545076E+05 4.07939061E+06 175 5.48577774E+05 4.07915152E+06 5.47573726E+05 4.07946651E+06 171 5.48581918E+05 4.07923511E+06 5.47602376E+05 4.07954242E+06 167

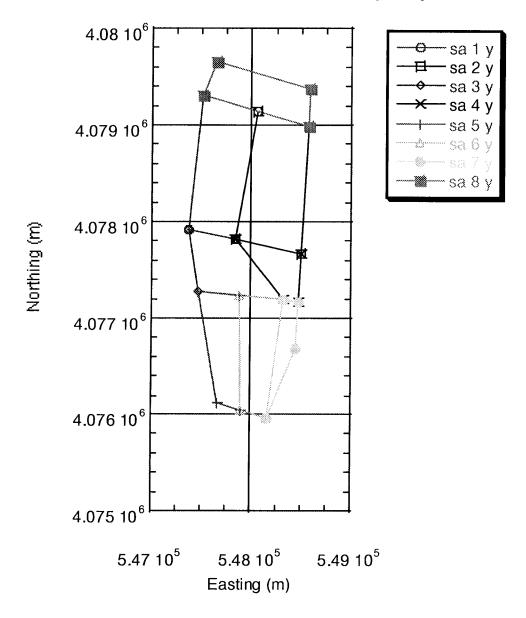
5.48586063E+05 4.07931870E+06 5.47631026E+05 4.07961832E+06

163

318<sub>1</sub> 1357 To verify that the subarea coordinates in the *tpa.inp* file are consistent with the coordinates for both the repository outline in *repdes.dat* and the drift end points in *drifts.dat*, several plots using these coordinates were generated. These plots are present below. The plots were created using Kaleidagraph and are available in the \testing\_4.0\data\_plots subdirectory.

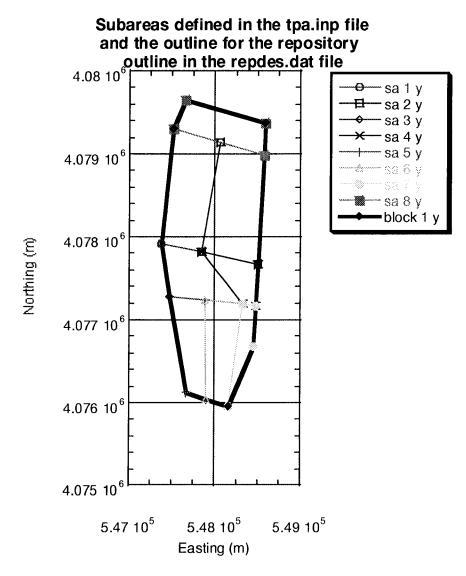
315/

(file: tpa\_inp\_coord.qpc)

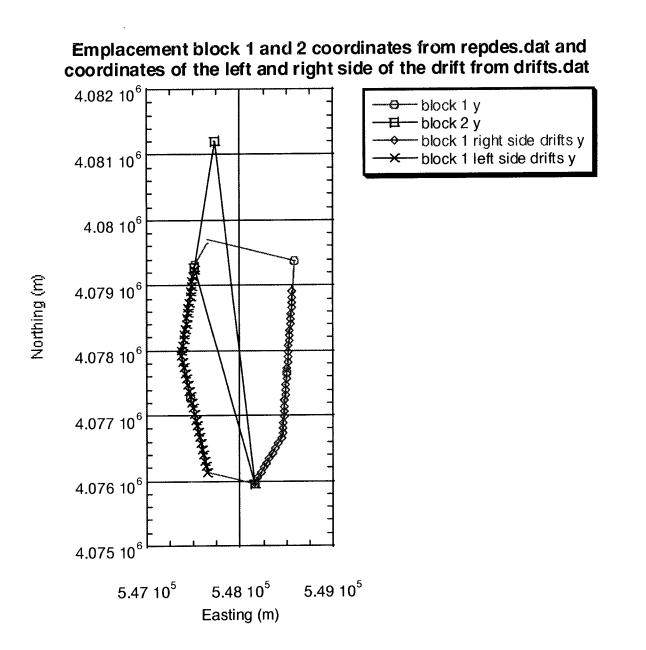


# Subareas Defined in the tpa.inp file

320,

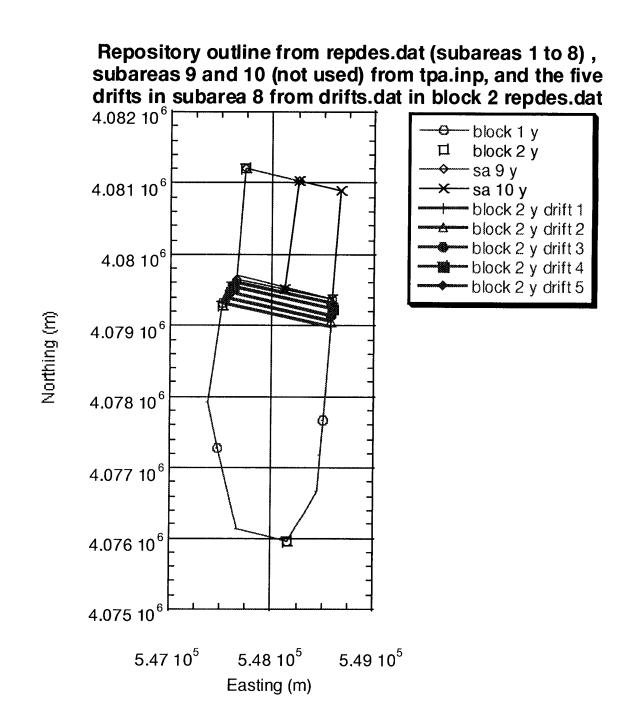


(file: block1\_drifts.qpc)



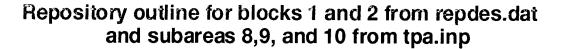
321/

(file: block2\_drifts.qpc)



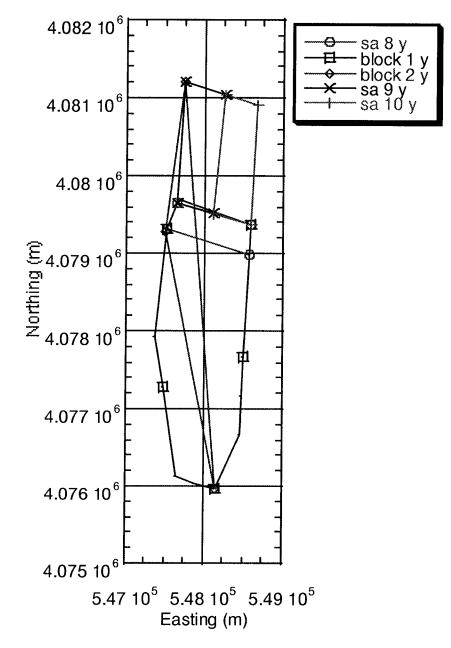
(file: sa8910\_blk12.qpc)

322



323,

•



The titles for each of these graphs describe the plotted coordinates. The coordinates for the

subareas from *tpa.inp* are consistent with the coordinates for the repository outline in *repdes.dat* and the drift end points in *drifts.dat*. Additionally, emplacement block 1 and 2 coordinates are at the upper left hand corner of subarea 1 and subarea 8, respectively. (note that the coordinates plotted in the lower right part of subarea 7 are only place holders and are not used in calculations)

324,

To verify the number of WPs in each drift (*drifts.dat*) is consistent with the total number of WPs in the repository, the number of WPs in *drifts.dat* was summed (6970) and compared to the sum of the number of WPs listed for each subarea in the screen print (6921). These results are consistent, even though there is a difference of 1 WP, with the difference being attributed to rounding. Moreover, the fraction of the total repository area occupied by one subarea (which was used in TPA Version 3.3 to determine the number of WPs in each subarea) roughly corresponds to the number of WPs computed using the drift coordinates (see below and \testing\_4.0\data\_plots\tpaout.xls) and the number of WPs based on fraction of the total area correspond (see below). This verifies that reasonableness of the assignment of WPs to each subarea.

Subar	ea /	Area	Waste	Number of	WP		#WPs
							based on
#	1	m^2]	[MTU]		fract of area fra	ict of total wps	fract area
	1	723591.3	13605.4	1394	0.20867448	0.19997131	1454.67
	2	784763	15049.9	1542	0.226315616	0.221202123	1577.646
	3	390372	7827.5	802	0.112578294	0.115048056	784.7833
	4	207581.3	3904	400	0.059863793	0.057380577	417.3105
	5	378972.8	7573.8	776	0.10929091	0.111318319	761.8669
	6	424872.5	8452.2	866	0.122527797	0.124228949	854.1413
	7	163938.3	3279.4	336	0.04727771	0.048199684	329.5729
	8	393468.9	8344.8	855	0.1134714	0.122650983	791.0091
tota	a I (	3467560	total wps	6971			
area							

To verify that the angle (-0.304 radians) and the drift and WP spacing (81 m and 6.1392 m, respectively, as specified in the tpa.inp file) computed in READER and written to the *drifts.dat* file were correctly used to determine the drift endpoints and the number of WPs in each drift, EXCEL spreadsheet analysis was performed. The file *data.xls* in the \testing\_4.0\data\_plots subdirectory contains the analysis. This analysis verifies that the WPs spacing was 6.1392 m, the drift spacing was 81 m and the drift angle was -0.304 radians.

Furthermore, the total MTUs emplacement in the repository (specified in tha *tpa.inp* file as 68,030 MTUs using 9.76 MTU/WP) was consistent with the repository MTUs in tpa.out (see the \testing\_4.0\basecase subdirectory).

Thus, from the Test 1 results, the modifications are correctly implemented and are reasonable.

## **Test 2 through Test 5 Results:**

Test 2 through Test 5 utilize tester-supplied data to check the correct implementation of determining drift locations, number of WPs in each drift, and the assignment of WPs to subareas. In these tests, data were modified, including the subarea coordinates in *tpa.inp* and the repository

outline, drift angle, and emplacement block coordinates in *repdes.dat*. For each of the four tests, the following data and output files will be provided: *tpa.inp* subarea coordinates, *repdes.dat*, *drifts.dat*, and the screen print from *tpa.out* showing the number of WPs in each subarea. The following list summarizes the tests and location of the input/output files from these tests.

325

Test	Test Description	Location of Test Files
Test 2	1 horizontal subarea and horizontal drifts	\testing_4.0\tester
Test 3	2 horizontal subareas and horizontal drifts	\testing_4.0\tester2
Test 4	1 subarea and drifts at -45 degrees	\testing_4.0\tester3
Test 5	1 subarea at -45 degrees and horizontal drifts	\testing_4.0\tes ter4

## Test 2

٦

.

¢

(file: *tpa.inp*)

#### subarea

0.0
2000.0
2000.0
0.0
0.0

```
(file: repdes.dat)
```

```
TITLE: test file for rep design.
**
** angle - radians
**
0.0d0
**
** rep outline vertices.
**
5
0.0, 0.0
0.0, 2000.0
2000.0, 2000.0
2000.0, 0.0
0.0, 0.0
**
** emplacement blocks
**
2
```

0.0, 1000.0, 2000.0, 0.0 0.0, 1000.0, 0.0, 4000.0

(file: *drifts.dat*)

```
TITLE:
```

\*\*

\*\*

Emplacement Block

1

```
** Drift Endpoints
** x1
                                     numWP
                              y2
                     x2
            v1
1.21430643E-16 9.59500000E+02 2.00000000E+03 9.59500000E+02
                                                              325
1.21430643E-16 8.78500000E+02 2.00000000E+03 8.78500000E+02
                                                              325
1.21430643E-16 7.97500000E+02 2.00000000E+03 7.97500000E+02
                                                              325
                                                              325
1.21430643E-16 7.16500000E+02 2.00000000E+03 7.16500000E+02
1.21430643E-16 6.35500000E+02 2.00000000E+03 6.35500000E+02
                                                              325
                                                              325
1.21430643E-16 5.54500000E+02 2.00000000E+03 5.54500000E+02
1.21430643E-16 4.73500000E+02 2.00000000E+03 4.73500000E+02
                                                              325
                                                              325
1.21430643E-16 3.92500000E+02 2.00000000E+03 3.92500000E+02
1.21430643E-16 3.11500000E+02 2.00000000E+03 3.11500000E+02
                                                              325
1.21430643E-16 2.30500000E+02 2.00000000E+03 2.30500000E+02
                                                              325
1.21430643E-16 1.49500000E+02 2.00000000E+03 1.49500000E+02
                                                              325
1.21430643E-16 6.8500000E+01 2.0000000E+03 6.85000000E+01
                                                              325
Emplacement Block
     2
**
  Drift Endpoints
**
                                     numWP
  x1
            v1
                     x2
                              y2
1.21430643E-16 1.04050000E+03 2.00000000E+03 1.04050000E+03
                                                              325
1.21430643E-16 1.12150000E+03 2.0000000E+03 1.12150000E+03
                                                              325
1.21430643E-16 1.20250000E+03 2.0000000E+03 1.20250000E+03
                                                              325
1.21430643E-16 1.28350000E+03 2.00000000E+03 1.28350000E+03
                                                              325
1.21430643E-16 1.36450000E+03 2.00000000E+03 1.36450000E+03
                                                              325
                                                              325
1.21430643E-16 1.44550000E+03 2.0000000E+03 1.44550000E+03
1.21430643E-16 1.52650000E+03 2.0000000E+03 1.52650000E+03
                                                              325
```

326,

1.21430643E-16 1.60750000E+03 2.0000000E+03 1.60750000E+03 325 1.21430643E-16 1.68850000E+03 2.00000000E+03 1.68850000E+03 325

1.21430643E-16 1.76950000E+03 2.0000000E+03 1.76950000E+03 145

(file: tpa.out)

Subarea Area Waste Number of WP # [m^2] [MTU] 1 4000000.0 68027.2 6970

Test 3

(file: tpa.inp)

subarea

327

0.0
2000.0
2000.0
0.0
0.0
0.0
2000.0
2000.0
0.0
0.0

.

0

```
(file: repdes.dat)
```

TITLE: test file for rep design. \*\* angle - radians 0.0d0 \*\* \*\* rep outline vertices. \*\* 5 0.0, 0.0 0.0, 2000.0 2000.0, 2000.0 2000.0, 0.0 0.0, 0.0 \*\* \*\* emplacement blocks \*\* 2 0.0, 1000.0, 2000.0, 0.0 0.0, 1000.0, 0.0, 4000.0 (file: drifts.dat) TITLE: \*\* \*\* **Emplacement Block** 1 \*\* Drift Endpoints \*\* x1 x2 y2 y1

```
** x1 y1 x2 y2 numWP
1.21430643E-16 9.5950000E+02 2.0000000E+03 9.59500000E+02 325
1.21430643E-16 8.7850000E+02 2.0000000E+03 8.78500000E+02 325
1.21430643E-16 7.9750000E+02 2.0000000E+03 7.97500000E+02 325
1.21430643E-16 7.1650000E+02 2.0000000E+03 7.16500000E+02 325
1.21430643E-16 6.3550000E+02 2.0000000E+03 6.3550000E+02 325
1.21430643E-16 5.54500000E+02 2.0000000E+03 5.54500000E+02 325
1.21430643E-16 4.7350000E+02 2.0000000E+03 4.7350000E+02 325
```

 1.21430643E-16
 3.92500000E+02
 2.0000000E+03
 3.92500000E+02
 325

 1.21430643E-16
 3.11500000E+02
 2.00000000E+03
 3.11500000E+02
 325

 1.21430643E-16
 2.30500000E+02
 2.00000000E+03
 2.30500000E+02
 325

 1.21430643E-16
 1.49500000E+02
 2.00000000E+03
 1.49500000E+02
 325

 1.21430643E-16
 1.49500000E+01
 2.0000000E+03
 6.85000000E+01
 325

**Emplacement Block** 

2 \*\* Drift Endpoints

\*\* x1 y1 x2 y2 numWP 1.21430643E-16 1.04050000E+03 2.0000000E+03 1.04050000E+03 325 1.21430643E-16 1.12150000E+03 2.0000000E+03 1.12150000E+03 325 1.21430643E-16 1.20250000E+03 2.00000000E+03 1.20250000E+03 325 1.21430643E-16 1.28350000E+03 2.00000000E+03 1.28350000E+03 325 1.21430643E-16 1.36450000E+03 2.0000000E+03 1.36450000E+03 325 1.21430643E-16 1.44550000E+03 2.0000000E+03 1.44550000E+03 325 1.21430643E-16 1.52650000E+03 2.0000000E+03 1.52650000E+03 325 1.21430643E-16 1.60750000E+03 2.00000000E+03 1.60750000E+03 325 1.21430643E-16 1.68850000E+03 2.00000000E+03 1.68850000E+03 325 1.21430643E-16 1.76950000E+03 2.00000000E+03 1.76950000E+03 145

(file: *tpa.out*)

Subarea Area Waste Number of WP # [m^2] [MTU] 1 2000000.0 34013.6 3485 2 2000000.0 34013.6 3485

#### <u>Test 4</u>

(file: tpa.inp)

(file: *repdes.dat*)

TITLE: test file for rep design. \*\*
\*\* angle - radians
\*\*
-.7853982d0
\*\*0.0d0
\*\*
\*\* rep outline vertices.

```
**
5
0.0, 0.0
 1414.2, 1414.2
0.0, 2828.427
1414.2, 1414.2
0.0, 0.0
** emplacement blocks
**
2
-1414.2, 1414.2, -2828.4, 2828.4
-1414.2, 1414.2, -5656.8, 5656.8
(file: drifts.dat)
TITLE:
**
**
Emplacement Block
      1
  Drift Endpoints
**
                     x2
                                      numWP
   x1
            y1
                               y2
-1.38556245E+03 1.44283810E+03 2.86377729E+01 2.86377729E+01
-1.32828735E+03 1.50011429E+03 8.59134222E+01 8.59134222E+01
-1.27101224E+03 1.55739049E+03 1.43189071E+02 1.43189071E+02
-1.21373714E+03 1.61466669E+03 2.00464721E+02 2.00464721E+02
-1.15646204E+03 1.67194288E+03 2.57740370E+02 2.57740370E+02
-1.09918694E+03 1.72921908E+03 3.15016019E+02 3.15016019E+02
-1.04191183E+03 1.78649527E+03 3.72291669E+02 3.72291669E+02
-9.84636731E+02 1.84377147E+03 4.29567318E+02 4.29567318E+02
-9.27361629E+02 1.90104767E+03 4.86842967E+02 4.86842967E+02
-8.70086526E+02 1.95832386E+03 5.44118616E+02 5.44118616E+02
-8.12811423E+02 2.01560006E+03 6.01394266E+02 6.01394266E+02
-7.55536321E+02 2.07287625E+03 6.58669915E+02 6.58669915E+02
-6.98261218E+02 2.13015245E+03 7.15945564E+02 7.15945564E+02
-6.40986116E+02 2.18742865E+03 7.73221213E+02 7.73221213E+02
-5.83711013E+02 2.24470484E+03 8.30496863E+02 8.30496863E+02
-5.26435911E+02 2.30198104E+03 8.87772512E+02 8.87772512E+02
-4.69160808E+02 2.35925723E+03 9.45048161E+02 9.45048161E+02
-4.11885706E+02 2.41653343E+03 1.00232381E+03 1.00232381E+03
-3.54610603E+02 2.47380963E+03 1.05959946E+03 1.05959946E+03
-2.97335501E+02 2.53108582E+03 1.11687511E+03 1.11687511E+03
-2.40060398E+02 2.58836202E+03 1.17415076E+03 1.17415076E+03
-1.82785296E+02 2.64563821E+03 1.23142641E+03 1.23142641E+03
(file: tpa.out)
```

325

325

325

325

325

325

325

325

325

325

325

325

325

325

325

325

325

325

325

325

325

145

Subarea Area Waste Number of WP # [m^2] [MTU] 1 3999923.3 68027.2 6970



### Test 5

(file: *tpu.inp*)

subarea 1 *	
0.0	0.0
1414.2	1414.2
0.0	2828.4
-1414.2	1414.2
0.0	0.0

(file: *repdes.dat*)

TITLE: test file for rep design. \*\* \*\* angle - radians \*\* \*\*-.7853982d0 0.0d0 \*\* \*\* rep outline vertices. \*\* 5 0.0, 0.0 -1414.2, 1414.2 0.0, 2828.427 1414.2, 1414.2 0.0, 0.0 \*\* \*\* emplacement blocks \*\* 2 -1414.2, 1414.2, -2828.4, 2828.4 -1414.2, 1414.2, -5656.8, 5656.8 (file: drifts.dat) TITLE: \*\* \*\* **Emplacement Block** 1 \*\* Drift Endpoints \*\* x1 x2 y2 numWP y1 -1.37370077E+03 1.45470000E+03 1.37370077E+03 1.45470000E+03 447 -1.29270232E+03 1.53570000E+03 1.29270232E+03 1.53570000E+03 421 -1.21170387E+03 1.61670000E+03 1.21170387E+03 1.61670000E+03 394 -1.13070541E+03 1.69770000E+03 1.13070541E+03 1.69770000E+03 368 -1.04970696E+03 1.77870000E+03 1.04970696E+03 1.77870000E+03 341

-9.68708505E+02 1.85970000E+03 9.68708505E+02 1.85970000E+03 315 -8.87710052E+02 1.94070000E+03 8.87710052E+02 1.94070000E+03 289 -8.06711598E+02 2.02170000E+03 8.06711598E+02 2.02170000E+03 262 -7.25713145E+02.2.10270000E+03.7.25713145E+02.2.10270000E+03 236 -6.44714691E+02 2.18370000E+03 6.44714691E+02 2.18370000E+03 210 -5.63716237E+02 2.26470000E+03 5.63716237E+02 2.26470000E+03 183 -4.82717784E+02 2.34570000E+03 4.82717784E+02 2.34570000E+03 157 -4.01719330E+02 2.42670000E+03 4.01719330E+02 2.42670000E+03 130 -3.20720877E+02 2.50770000E+03 3.20720877E+02 2.50770000E+03 104 -2.39722423E+02 2.58870000E+03 2.39722423E+02 2.58870000E+03 78 -1.58723970E+02 2.66970000E+03 1.58723970E+02 2.66970000E+03 51 -7.77255161E+01 2.75070000E+03 7.77255161E+01 2.75070000E+03 25 Emplacement Block 2 \*\* **Drift Endpoints** \*\* x1 y1 x2 y2 numWP -1.37370077E+03 1.45470000E+03 1.37370077E+03 1.45470000E+03 447 -1.29270232E+03 1.53570000E+03 1.29270232E+03 1.53570000E+03 421 -1.21170387E+03 1.61670000E+03 1.21170387E+03 1.61670000E+03 394 -1.13070541E+03 1.69770000E+03 1.13070541E+03 1.69770000E+03 368 -1.04970696E+03 1.77870000E+03 1.04970696E+03 1.77870000E+03 341 -9.68708505E+02 1.85970000E+03 9.68708505E+02 1.85970000E+03 315 -8.87710052E+02 1.94070000E+03 8.87710052E+02 1.94070000E+03 289 -8.06711598E+02 2.02170000E+03 8.06711598E+02 2.02170000E+03 262 -7.25713145E+02 2.10270000E+03 7.25713145E+02 2.10270000E+03 122

(file: *tpa.out*)

Subarea Area Waste Number of WP # [m^2] [MTU] 1 3999923.3 68027.2 6970

Note that from this testing, all of the results are reasonable and correct for the number of WPs in each drift and the allocation of WPs to subareas (Test 3). These results are consistent for the different angles (0 and -45 degrees) in *repdes.dat*. Also note the expected symmetry in the number of WPs in each drift (*drifts.dat*) for Test 5 for horizontal drifts and a subarea at -45 degrees.

In summary, the results from Test 1 through Test 5 suggest that the modifications for the repository layout in SCR-304 were implemented correctly in the TPA Version 4.0 code. Thus, the code **PASSES** the tests outlined in the TSCR-304 test plan.

# 332 /397

## **TESTING TPA VERSION 4.0 CODE**

بە ب

· •

SCRs 304, 293, and 289

**Testing Performed by** 

**Robert W. Rice** 

March 23, 2000

## **TESTING TPA VERSION 4.0 CODE**

Three SCRs were identified in the following table for testing by R. Rice (SCRs 304, 293, and 289). The testing for these three SCRs is described in the following pages. See the \testing\_4.0 subdirectory on the CD accompanying the test results (submitted to R. Janetzke on 3/24/00) for the source code, executables, data, and output files. The test plans, the test results, and the scientific notebook are available in the \testing\_4.0\testplan subdirectory.

The TPA Version 4.0beta code was received from R. Janetzke on a CD dated 2/18/00. Installation tests were conducted in the \testing\_4.0\install\_test subdirectory on an NT PC and the results compared to the results included on the CD. The output of the installation test was entirely consistent with the output files included on the CD (except for the expected differences in the time and date of the run).

The results from the TPA Version 4.0beta code were compared to the results from the TPA Version 3.3 code, which was available from R. Janetzke on a CD dated 11/29/99. The TPA Version 3.3 code files are located in the \tpa33 subdirectory.

The following pages provide the test plans and results of testing conducted for SCRs 304, 293, and 289.

<b>TPA 4.0 Developme</b>	ent Task List
--------------------------	---------------

Change #	Effort Level	Description	Implementer	Module	Work Outline	Area of Change	Tester	Status	SCR #	Rationale
0	М	Different corrosion rate for welds	Pensado/ Mohanty	failt.f	Weld corrosion built into overall corrosion calculation	code	Brossia	testing	294	Potential early failure mechanism
			<u>.</u>	ebsfail.f	Convert 6 hardwired values to input parameters.	code				
1	н	Flexibility in defining the exposure pathways	Muller	gentoo.f	Incorporate stand-alone GENII into TPA	code	LaPlante	testing	301	Capability to address concern of stakeholders
			LaPlante							
2	н	Stochastic biosphere and receptor group	Muller	gentoo.f	Incorporate stand-alone GENII into TPA, incorporate parameter for pluvial transition.	code	Weldy	testing		Capability to address concern of stakeholders
			Smith/ Janetzke/ LaPlante/ Mohanty							
4	н	Include drip shield	Pensado/ Mohanty	ebsrel.f, failt.f	New factor DRIP failure time given by CLST KTI.	code	Codell	testing	294	EDA-II Design
				tpa.inp	Add 2 new parameters.	data				
			Codell	releaset.f	Pre-exponential term.	code	Mohanty	testing		
19	L	Time-dependent mass loading (resuspension ash)	Weldy/ Esh	dcags.f	modify distribution (make time- dependent)	code	Smith	testing	292	Reduce excess conservatism
6	м	Alluvium length variation,	Menchaca/ Janetzke	szft.f	Modify hardwired minimum Tuff length	code	Menchaca	testing	300	Remove feature inconsistent with stocnastic
			Winterle	strmtube.dat		data		testing		PA
		Clarify diffusion parameter	McCartin	szít.f	Add penetration distance and fractures per meter parameters.	code	Esh	testing	290	
11	L	# packages entrained in conduit and expelled to surface.	Janetzke	volcano.f	remove geometric consideration in volcano.f. Add/modify # packages distribution	code	Weldy	testing	293	Address possible non- conservatism
12	L	Number of magma induced mechanical failures remaining in drift.	Janetzke	volcano.f	Accommodate new sampled parameter.	code	Rice	testing		Improved information.
				tpa.inp	Add new sampled parameter.	data				

(55/ 1455)

# **TPA 4.0 Development Task List**

Change #	Effort Level	Description	Implementer	Module	Work Outline	Area of Change	Tester	Status	SCR #	Rationale
27	М	Temporal variability of flow rate.	Rice/ Esh	ebsrel.f	FMULT, FOW	code	Mohanty	testing	303	Improve dynamic features
			ESTI	ebsrel.def						of code
			Codell	releaset.f		code	1			
30	н	WP Temperature	Mohanty	nfenv.f	Modify existing model based on EDA-II design	code	McCartin	testing	304	EDA-II Design
43	М	Repository layout	Janetzke	exec.f	Reflect EDA-II design	code	Rice	testing		EDA-II Design
40	М	SEISMO generate seismic events in a repeatable manner	Muller/ Janetzke	seismo.f	system -level code change	code	Janetzke	testing	298	improve interpretation.
42	м	Enable logbeta and iuniform sampled parameter distributions	Codell	snllhs.f	Add logbeta and iuniform distributions to snilhs.f.	code	Janetzke	testing	299	With these additional features the original internal Monte Carlo sampling scheme can be fully replaced with the LHS method.
8	М	Failure type dependent water contact model	Rice	ebsrel.f	Bathtub or flowthru based on failure type.	code	Pensado	testing	296	Remove potentia! code inconsistency
				ebsrel.def	Add new controls for failure types	data				
				tpa.inp	Add 8 flags to map failure type to model	data				
			Codell	releaset.f	Accommodate new ebsrel.inp file.	code	Mohanty	testing		
32	L	Radiolysis effects via H2O2.	Pensado/ Mohanty	failt.f ebsfail.f	New range of values for models 1 and 2 parameters.	code	Codell	testing	294	Improved infromation.
38		Variable times steps for reflux models 2 & 3.	Esh	nfenv.f	Use larger time steps after 10k years	code	Mayer	testing	305	Improve code execution.
35	L	Update mean infiltration.	Stohoff	uzflow.f	Move some of the precipitation and temperature modelling to a preprocessor.	code	Fedor	testing	291	Incorporate new theory and data, and reduce TPA run times.
45	1	Use data files for invent.f information	Rice	invent.f	Move bwr & pwr time histories and percentages to a data file.	code	Menchaca	testing	295	Improve flexibility of code.

USE/ SEE

Change #	Effort Level	Description	Implementer	Module	Work Outline	Area of Change	Tester	Status	SCR #	Rationale
Bug Fix		Modify qlhitsa to handle starting point outside and ending point inside quadrilateral	Janetzke	subarea.f		code	Rice	testing	289	
Bug Fix		The equation for 'average radius' in seismo was mistyped.	McCartin/ Janetzke	seismo.f	As a minimum rerun the importance analysis run that revealed the inconsistency.	Code	Pensado	testing	302	

1336 236E

337 1397

•

• •

P.03/07

338/ /397

# SOFTWARE CHANGE REPORT (SCR)

/Project No: Software Title and Version: SCR No. (Software Developer 20-1402-762 PA-SCR- 7 04 TPA 3.3 Assigns): Affected Software Module(s), Description of Problem(s): Temperature Calculations were madified to be untrafent with the EDAIL design requirements. Change Authorized by (Software Developer): Change Requested by: Sitaleanta mohanty R. Janeizke R Janethe Date: 1-4-00 11STron Date: Description of Change(s) or Problem Resolution (If changes not implemented, please D'The rectangular humageneous thimal sources were replaced by with line sources representing WP spacing and drift spacing mere recalculated ) WP spacing and drift spacing mere recalculated code was modified to address ventillation prior to bockfilling drifts. madifications intermode to accommodate dripschild Date: Implemented by: 2/15/200 Sitakanta Mahavit Description of Acceptance Tests: See attached Date: 3/27/00 Tested by: and lodel

CNWRA Form TDP 5 (0)/991

MAR-28-2000 17:45 NRC NM	55 P.07/07
NUCLEAR REGULADOR NUCLEA	UNITED STATES R REGULATORY COMMISSION WASHINGTON, D.C. 20335-0001 FAXED FROM THE
DIVI	SION OF WASTE MANAGEMENT (DWM/NMSS)
FAX NUMBER: (301) 415-5399	VERIFICATION: (301) 415-7208
LOCAL:	LONG DISTANCE:
	* * * * * * * * * *
1. Ron Janetzk	E FAX #: 2105225135
LOCATION:	VERIFY:
	FAX #:
2.	VERIFY:
	· · ·
3.	FAX #:
LOCATION:	VERIFY:
Revin 1 Tert 1	
levices Test for Sent down dr.	n and anour DECEIVEN
Sent Ronn ar	mc. tar. Z.
	Once U
NUMBER OF PAGES	PLUS COVER SHEET
FROM: Kuka	I Codell
PHONE:	MAIL STOP:
• • • • •	

•

۰. ۲

\*

٢

F. WE/WI

340/357

#### TPA Test Plan

Test Name: Effects of drip shield failure time on waste package failure time and peak dose

Anticipated Completion Date: March 27, 2000

Amount of time available to perform this test: as needed March 20-27, 2000

Percent of testing time to be spent in process level and system level testing:

100% system level

Output files to be checked:

gwpkdos.res wpsfail.res

Input files to be checked for proper data transfer to the program:

tpa.inp

## Disposition of documentation

Scientific notebook and directory /home/nmss2/rbc/tpa40betaF/testdrip for the reasonableness test and and /home/nmss2/rbc/tpa40betaF/dripmc for the functional test.

#### Functional Test Description:

Set up the tpa.inp file for the full Monte-Carlo data set, but change the values of the parameters from the base case to ones that will artificially cause the waste package failure by corrosion to much shorter times. Since failure times due to corrosion are normally greater than 10,000 years, there would normally be no failures for the 10,000 year time period of interest. These changes will better show the effect of the drip shield in offering protection. Drip shield failure times are taken to be uniformly distributed between 1000 and 9000 years. There are 300 vectors in the Monte Carlo run. Changes in the input are contained in the input file tpa.inp stored in the tar file dripmc.tar.Z, which was sent to CNWRA.

Examine file gwpkds\_c.res to determine if the drip shield failure time is having an effect on the peak doses.

#### Reasonableness Test Description:

Make a single run with the mean value data set with subarea 1 only for 100,000 years, setting the drip shield failure time to either 1000 or 9000 years. There are no waste package corrosion failures prior to 10,000 years, so only the initial juvenile failures will contribute dose. If the drip shield is working, there will be no doses for 10,000 years, and reduced doses at the 100,000 years time period of interest.

**Final Checklist:** 

NRC NMSS

F.U. 341/ 341/ 35

# - Did the modification substantially change the result?

Yes. There was no drip shield in tpa 3.3. Drip shield appears to reduced doses in the tests.

- Were TPA 3.3 and TPA 4.0beta compared using corresponding mean values in tpa.inp?

Not applicable. There was no drip shield model in TPA 3.3.

# - Which nuclides were monitored to determine reasonableness of results in terms of dose?

No individual radionuclides were checked, but the overall dose response was checked.

#### **Results of tests**

### **Functional Test**

Figure 1 shows a scatter plot of peak dose for the 10,000 year time period of interest versus the drip shield failure time. There is a weak negative correlation, but nothing dramatic. However, Tim McCartin, Dave Esh and I (Richard Codell) reasoned that only the non-retarded radionuclides are important for 10,000 years, and that there travel times are short relative to 10,000 years. Therefore, only drip shield failure times close to 10,000 years are more likely to have any effect on doses. Figure 2 is a histogram of the 100 out of 300 drip shield failure times that lead to the 100 lowest peak doses( most of which were zero). This histogram shows that the highest drip shield failure times have a pronounced effect on peak doses. Figure 3 is a Kolmogorov-Smirnov plot showing the cumulative distribution of the original drip shield failure times leading to the lowest doses. I did not perform the K-S statistical test formally, but this figure clearly shows that the drip shield failure time is significant with respect to peak doses.

4

F. 04/07

342/397

## **Reasonableness test**

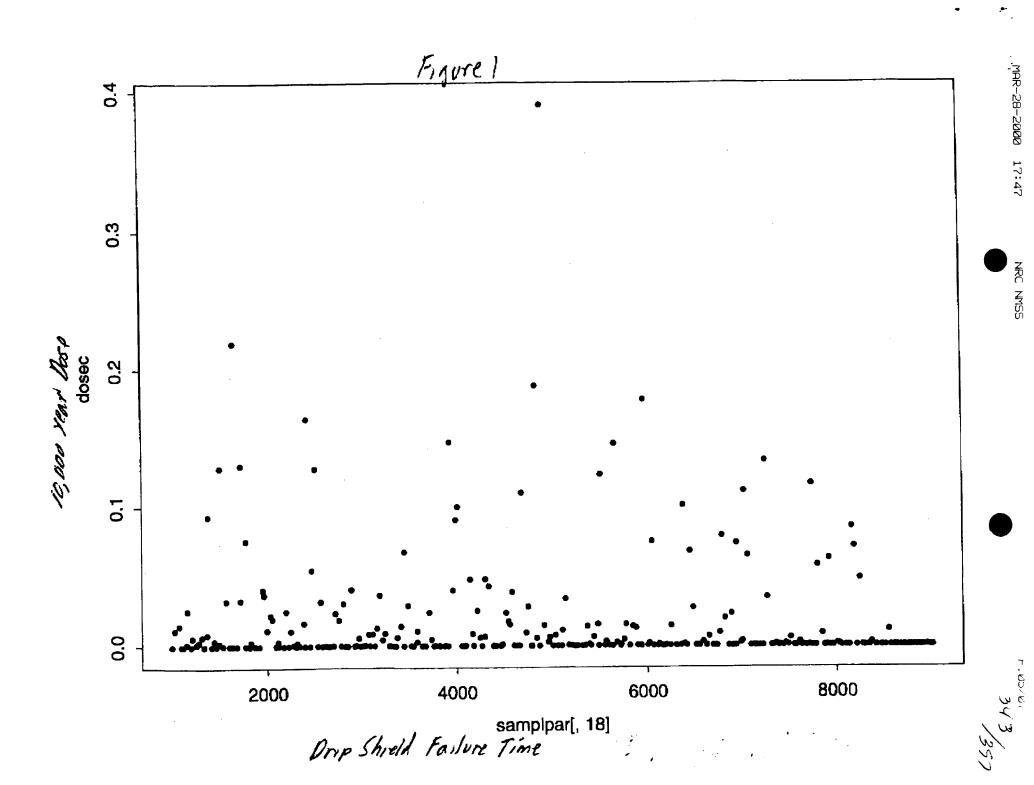
Peak doses for the 10,000 and 100,000 year time periods of interest (tpi), with 1000 and 9000 year drip shield lifetime are presented in the table below. As expected, the drip shield lifetime of 9000 years eliminated dose for the 10,000 year tpi and slightly reduces the dose for the 100,000 year tpi.

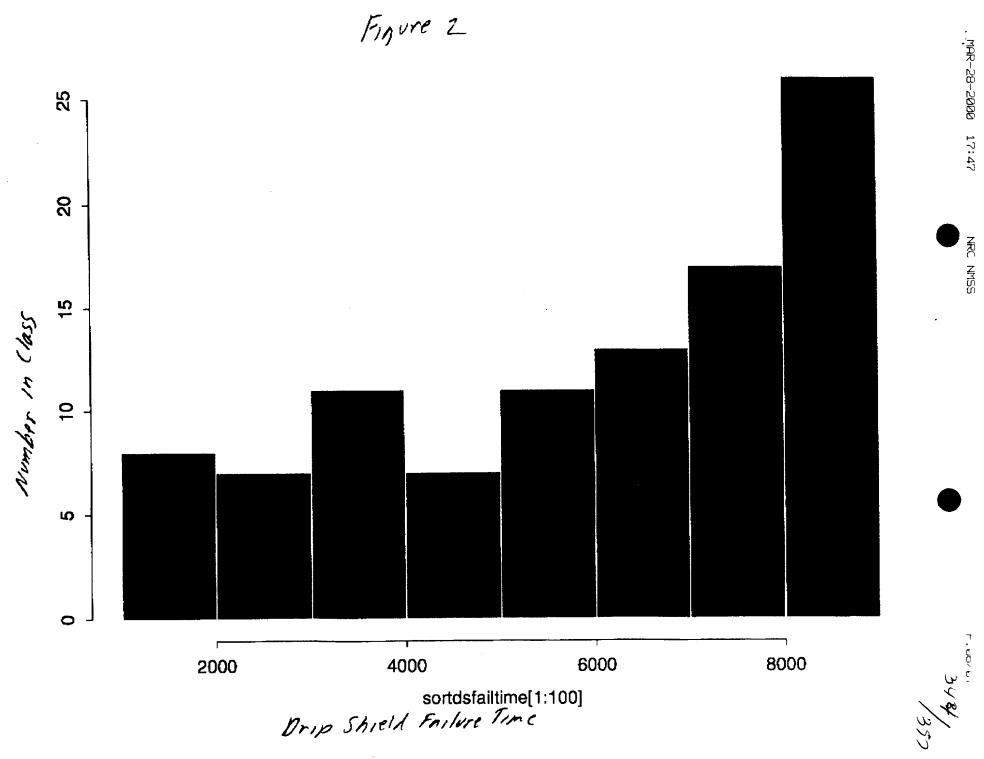
	Peak Dose, rem 10,000 yr time period of interest	Peak Dose, rem 100,000 yr time period of interest
1000-yr Drip Shield Lifetime	1.08E-6	1.0932E-3
9000-yr Drip Shield Lifetime	0	1.0931E-3

Files for the reasonableness test are stored in the directory

datax/home/nmss2/rbc/tpa40betaF/testdrip. The input files are tpa.inp.meanbase and tpa.inp.meanDS for the 1000 and 9000 year drip shield lifetime, respectively. The output files examined are gwpkdos.res and gwpkds\_c.res for the 100,000 and 10,000 year time periods of interest respectively. Appended to these files are the suffix meanbase and meanDS for the 1000 year and 9000 year lifetimes, respectively.

Richard Codell 3/28/00

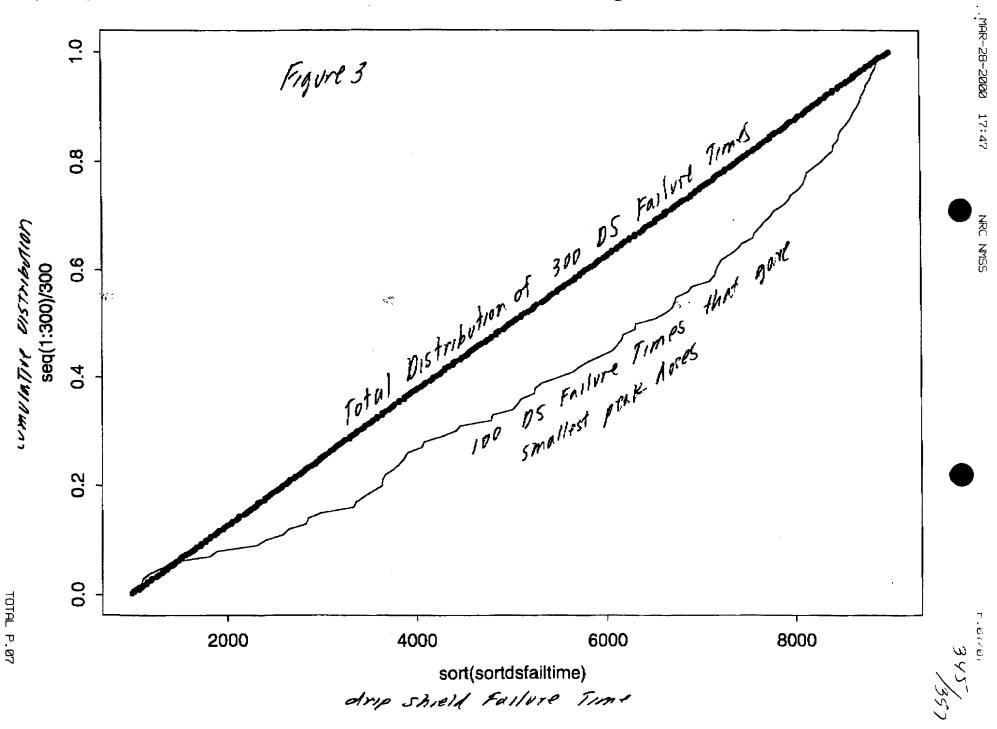




÷-

, MAR-28-2000 17:47

NRC NMSS



# Drip shield failure time and 100 fail times leading to lowest dose RBC 3/28/00

MAR-27-2000 18:11 NRC NMSS	F.01/0	ວ
	3	461
UNITED STATES UNITED STATES NUCLEAR REGULATORY COM WASHINGTON, D.C. 20555-0001 FAXED FROM THE	IMISSION	1357
THE DIVISION OF WASTE NANAGEME	FNT	
(DWM/NMSS)		
FAX NUMBER: (301) 415-5399 VERIFICA	ATION: (301) 415-7208	
LOCAL:	LONG DISTANCE:	
* * * * * * * * * * * *	*	
Ron Janetsky FAX #:	1	
	VERIFY:	
LOCATION:		
2 FAX #:		
LOCATION:	VERIFY:	
3 FAX #:		
LOCATION:	VERIFY:	
Q 1 com soll		
Revised SCR 304		
d	Junk	
NUMBER OF PAGES PLUS COVER SHEET		
R L I Catall		
FROM:		
DUONE +	MAIL STOP:	
PHONE:		
NECEIVEN		
DECEIVE MIL		
MAR 2 8 2000		

4-



341/200

# SOFTWARE CHANGE REPORT (SCR)

/Project No: Software Title and Version: SCR No. (Software Developer 20-1402-762 **TPA 3.3** PA-SCR-JPf Assigns): Affected Software Module(s), Description of Problem(s): Temperature calculations were madified to be unorstent with the EDAIL design requirements. Change Authorized by (Software Developer): Change Requested by: Sitakanta Moharty R. Janeizke Date: 1-4-00 Description of Change(s) or Problem Resolution (If changes not implemented, please D'The rectangular humseeneous thing sources drifts. DWP spacing and drift spacing mere recalculated DWP spacing and drift spacing mere recalculation DWP space was modified to address ventillation medifications intrimade to accommodate dripschille 4-) Date: Implemented by: 2/15/2000 Silakanta Mohant Description of Acceptance Tests: See attached Date: 3/27/00 Tested by: 1 Codet Kahan

CNWRA Form TOP 5 (01/99)

Ruhard Codell 3/27/00

1 :

1 :

1 .

P.03/06

## **TPA Test Plan**

Test Name: Changes to thermal module for EDA-II

Anticipated Completion Date: March 27, 2000

Amount of time available to perform this test: as needed March 20-27, 2000

Percent of testing time to be spent in process level and system level testing:

70% system level 30% module debugging with DBX

## Output files to be checked:

gwpkdos.res nfenv.rch

Input files to be checked for proper data transfer to the program:

tpa.inp

# Disposition of documentation

Scientific notebook 3/2000 and directory /home/nmss2/rbc/tpa40betaF/temperature which contains the input files tpa.inp.dripshield1,tpa.inp.dripshield2, tpa.inp.dripshielde, tpa.inp.noventloss and output files nfenv.rlt.dripshield1, nfenv.rlt.dripshield2, nfenv.rlt.dripshielde, and nfenv.rlt.noventloss. Also, plots of output files to show effects of changes to parameters.

## Functional Test Description:

- 1. Set up the tpa.inp file to perform a single run with only subarea 1. Run a base run to generate the temperature of the rock and the waste package contained in file nfenv.rlt. Change the parameters that deal with the heat transfer from the drip shield so that their effects on waste package temperature can be demonstrated:
  - a. Effect of thermal conductivity of drip shield
  - b. Effect of emissivity of drip shield
  - c. Effect of ventilation heat removal

# Reasonableness Test Description:

2. Set up a single run with only subarea 1. Increase the heat loading by 10% by increasing the total waste emplaced in the repository by 10% and the waste package payload by 10%. Temperature of rock and waste package should increase about 10%. Small differences might be expected because of radiative heat transfer.



3. Set up a single run with only subarea 1. Temperature of subarea is normally determined at the center of the subarea because this is expected to maximize temperature. Using the system debugger DBX on the Sun workstation, go into the code nferv and alter the position of the two variables that express the location of the approximate center of the subarea, xyisa(1) and xyisa(2), by adding 200 meters to each. Temperature at the new point should be suboptimal for temperature and therefore lower.

Final Checklist:

- Did the modification substantially change the result?

Yes.

- Were TPA 3.3 and TPA 4.0beta compared using corresponding mean values in tpa.inp?

No.

- Which nuclides were monitored to determine reaonableness of results in terms of dose?

Analysis checked only temperature responses, not radionuclide release.

### **Results of tests**

1.a Effect of thermal conductivity of drip shield:

Made two runs. Input files saved as tpa.inp.dripshield1 and tpa.inp.dripshield2, stored in /home/nmss2/rbc/tpa40betaF/temperature. The files were identical except the values of the thermal conductivity of the drip shield was 0.00015 w/m-C in the former and 15 w//m-C in the latter. Output files nfenv.rlt for these two runs was saved in same directory, and called nfenv.rlt.dripshield1 and nfenv.rlt.dripshield2. Attached figure shows results of two runs in fenv.rlt.dripshield1 and nfenv.rlt.dripshield2. Attached figure shows results of two runs in the case with the higher thermal conductivity has a lower temperature after backfill emplacement at 200 years.

1.b Effect of Ventilation loss.

Another run was made that was the same as tpa.inp.dripshield1, but the ventilation heat removal was 30% in the original and zero removal in the new run. The input file is saved in the same directory as above, and called tpa.inp.noventioss. The output file is called nfenv.rlt.noventloss. As expected, the run with no ventilation removal produces higher temperature. This is also plotted in the above figure.

1.c Effect of emissivity of the drip shield

Another run was made, increasing the emissivity of the drip shield from 0.1 to 0.9. The input file for this run is stored in the above directory as tpa.inp.dripshielde. The output file is stored in

350/357

the same directory as nfeny.rlt.dripshielde. As expected, the run with higher emissivity gives lower waste package temperature. This is also plotted in the above-mentioned figure.

2. Effect of increase in heat load

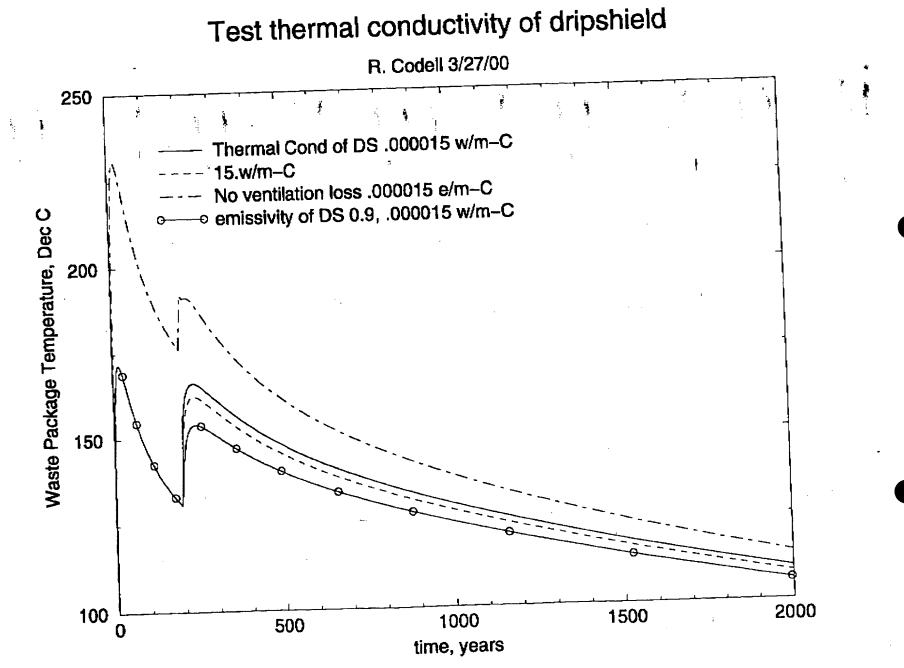
The heat load was increased 10%. Output from the debugging session was recorded in the file rbcqa2.txt and also Scientific Notebook 3/2000 page 4. As expected, temperature of the rock and waste package increased about 10% from the 20 degrees C initial temperature. Results are presented in the table below.

	Base Case T, Deg C	New T', Deg C	(T'-20)/(T-20)
Time, yr	70.123	75.156	1.1
0	180.17	195.19	1.094
25.69	120.48	130.31	1.098
399.9 1159.5	97.978	105.68	1.099
4945.1	61.132	65.226	1.1
10000	45.607	48.161	1.1

3. Effect of non-optimal location for maximum temperature

Using the DBX debugger, the variables xyisa(1) and xyisa(2) were modified by adding 200 meters to each. As expected, the temperature for the modified run was lower than for the original run. The output for the debugging session was stored in file rbcqa1.txt and also in Scientific Notebook 3/2000 page 5. The table below shows the comparison of the original and modified run.

Timestep	Temperature of repository rock, °C - Original run	Temperature of repository rock, °C - modified run	
2	119.82	119.82	
5	157.68	157.68	
10	164.95	164.86	
20	153.58	152.23	
50	122.51	112.60	
100	92.77	75.19	
150	62.039	49.14	
201	29.66	29.40	
peak	165.086	165.038	



TOTAL P.06

35/357

MAR-27-2000

18:13

NRC NMSS

luhard Coll. 3/27/00

35

#### TPA Test Plan

Test Name: Changes to thermal module for EDA-II

Anticipated Completion Date: March 27, 2000

Amount of time available to perform this test: as needed March 20-27, 2000

Percent of testing time to be spent in process level and system level testing:

70% system level 30% module debugging with DBX

Output files to be checked:

gwpkdos.res nfenv.rch

# Input files to be checked for proper data transfer to the program:

tpa.inp

# Disposition of documentation

Scientific notebook 3/2000 and directory /home/nmss2/rbc/tpa40betaF/temperature which contains the input files tpa.inp.dripshield1,tpa.inp.dripshield2, tpa.inp.dripshielde, tpa.inp.noventloss and output files nfenv.rlt.dripshield1, nfenv.rlt.dripshield2, nfenv.rlt.dripshielde, and nfenv.rlt.noventloss. Also, plots of output files to show effects of changes to parameters.

## Functional Test Description:

- Set up the tpa.inp file to perform a single run with only subarea 1. Run a base run to generate the temperature of the rock and the waste package contained in file nfenv.rlt. Change the parameters that deal with the heat transfer from the drip shield so that their effects on waste package temperature can be demonstrated:
  - a. Effect of thermal conductivity of drip shield
  - b. Effect of emissivity of drip shield
  - c. Effect of ventilation heat removal

# Reasonableness Test Description:

2. Set up a single run with only subarea 1. Increase the heat loading by 10% by increasing the total waste emplaced in the repository by 10% and the waste package payload by 10%. Temperature of rock and waste package should increase about 10%. Small differences might be expected because of radiative heat transfer.



P.05/07

353

3. Set up a single run with only subarea 1. Temperature of subarea is normally determined at the center of the subarea because this is expected to maximize temperature. Using the system debugger DBX on the Sun workstation, go into the code nfenv and alter the position of the two variables that express the location of the approximate center of the subarea, xyisa(1) and xyisa(2), by adding 200 meters to each. Temperature at the new point should be suboptimal for temperature and therefore lower.

Final Checklist:

- Did the modification substantially change the result?

Yes.

- Were TPA 3.3 and TPA 4.0beta compared using corresponding mean values in tpa.inp?

No.

# - Which nuclides were monitored to determine reaonableness of results in terms of dose?

Analysis checked only temperature responses, not radionuclide release.

## **Results of tests**

1.a Effect of thermal conductivity of drip shield:

Made two runs. Input files saved as tpa.inp.dripshield1 and tpa.inp.dripshield2, stored in /home/nmss2/rbc/tpa40betaF/temperature. The files were identical except the values of the thermal conductivity of the drip shield was 0.00015 w/m-C in the former and 15 w//m-C in the latter. Output files nfenv.rit for these two runs was saved in same directory and called nfenv.rit.dripshield1 and nfenv.rit.dripshield2. Attached figure shows results of two runs in terms of temperature of the waste package in subarea 1 for the first realization. As expected, the case with the higher thermal conductivity has a lower temperature after backfill emplacement at 200 years.

1.b Effect of Ventilation loss.

Another run was made that was the same as tpa.inp.dripshield1, but the ventilation heat removal was 30% in the original and zero removal in the new run. The input file is saved in the same directory as above, and called tpa.inp.dripshelde. The output file is called nfenv.rlt.dripshielde. As expected, the run with no ventilation removal produces higher temperature. This is also plotted in the above figure.

## 1.c Effect of emissivity of the drip shield

Another run was made, increasing the emissivity of the drip shield from 0.1 to 0.9. The input file for this run is stored in the above directory as tpa.inp.emmissivity. The output file is stored

354 /397

in the same directory as nfenv.rlt.emmisivity. As expected, the run with higher emissivity gives lower waste package temperature. This is also plotted in the above-mentioned figure.

## 2. Effect of increase in heat load

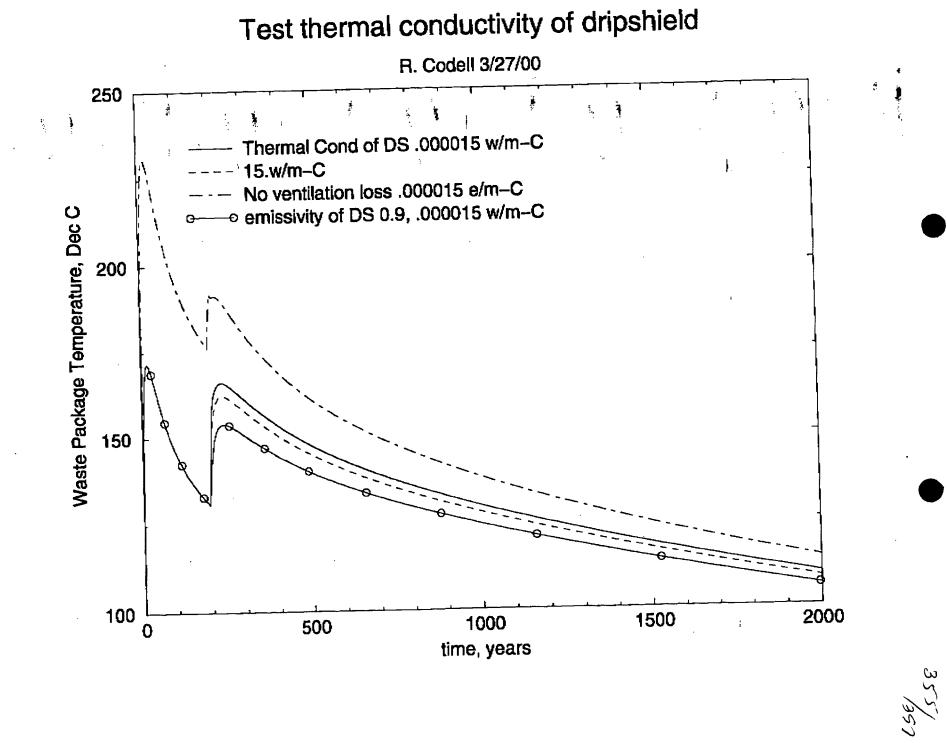
The heat load was increased 10%. Output from the debugging session was recorded in the file rbcqa2.txt and also Scientific Notebook 3/2000 page 4. As expected, temperature of the rock and waste package increased about 10% from the 20 degrees C initial temperature. Results are presented in the table below.

	Base Case T, Deg C	New T', Deg C	(T'-20)/(T-20)
Time, yr	70.123	75.156	1.1
<u> </u>	180.17	195.19	1.094
<u> </u>	120.48	130.31	1.098
 1159.5	97.978	105.68	1.099
4945.1	61.132	65.226	1.1
10000	45.607	48.161	1.1

# 3. Effect of non-optimal location for maximum temperature

Using the DBX debugger, the variables xyisa(1) and xyisa(2) were modified by adding 200 meters to each. As expected, the temperature for the modified run was lower than for the original run. The output for the debugging session was stored in file rbcqa1.txt and also in Scientific Notebook 3/2000 page 5. The table below shows the comparison of the original and modified run.

Timestep	Temperature of repository rock, °C - Original run	Temperature of repository rock, °C - modified run
2	119.82	119.82
5	157.68	157.68
10	164.95	164.86
20	153.58	152.23
50	122.51	112.60
100	92.77	75.19
150	62.039	49.14
201	29.66	29.40
peak	165.086	165.038



P.07/07

, MAR-27-2000

14:16

NRC NMSS

	NRC NMSS		P.01/07
NUCI			356/35
a b a a a a a a a a a a a a a a a a a a	UNITED ST		, -,
	LEAR REGULATO		
C FIRST NOT	FAXED FR		
`****` [	THE DIVISION OF WASTE	MANAGEMENT	
	(DWM/NM	SS)	
FAX NUMBER: (301) 415-53	399	ERIFICATION: (301) 415-7208	
LOCAL:		LONG DISTANCE: _	<u></u>
	* * * * * * *	* * * *	
_		210 522 5155	
1. Kon Janen	the !	AX #: 30+4-	
LOCATION:	<b>f</b>	VERIFY:	_
2		FAX #:	
LOCATION:		VERIFY:	<u> </u>
3.		AX #:	. <u>4486674</u> ,
LOCATION:		VERIFY:	
Signal	Str p > 10		
- marine -	ica zri, p	not result of SCR	2. 304
		Dur	
		win	
/			
NUMBER OF PAGES	PLUS COVER SH	EET	
CROM- D.	the I Cali	/	
	many conce	1	
PHONE:		MAIL STOP:	

.

NRCAN	MS	S/D	WΜ	
BT 14 75	1. 1			

392

IEL:301-415-5398

Mar 24 UU

10:41 No.002 P.01

18 4 11

3571

SOFTWARE CHANGE REPORT (SCR)

/Project No: Software Title and Version: SCR No. (Software Developer 20-1402-762 PA-SCR-305 TPA 33 Assigns): Affected Saftware Module(s), Description of Problem(s): nfews.f Reflux 2 and Reflux 3 subroutines used howr time steps to the maximum simulations trime, creating excess computational burder. Change Authorized by (Software Developer): Change Requested by: R. Inneuke Hon Jawetho D. Esh Date: 1-4-00 Date: 1-4-00 Description of Change(s) or Problem Resolution (If changes not implemented, please justify): stop reflux calculation for Errefluxend where refluxend is currently set to to,000 yr. 1) trouided logic to calculate the # of the steps in the first 10,000 2) Changed associated subcentimes to only perform calculations (new to of time steps) to logoo yrs. 3) After loses yer the flow is not madified for the antient perceletion Date z/1/4 Dail du Zu Implemented by: D. Esh 1) Rue 10,000 yr eul Sayoon yr simulations far bath Reflux 2 + Reflux 3. 2) Compute Flow-rates. 3) Conpure a Flow-rate subject to Reflue 2 4 Reflux 3 Flow-rate output to verify that values are the same for T710,000 years. Test Plan (531, 3/13/00) hed See attac Date: Tested by: S. Rout ECEIVE CRIMER PART TOP 5 (01/PH) <u>.</u> MAR 2 4 2000

.350

392

## SOFTWARE CHANGE REPORT (SCR)

SCR No. (Software Developer Software Title and Version: /Project No: PA-SCR-305 | TPA 3.3 Assigns): 20-1402-762 Affected Software Module(s), Description of Problem(s): nfenv.f Reflux 2 and Reflux 3 subroutines used hoyr time staps to the maximum simulation time, creating excess computational burder. Change Requested by: Change Authorized by (Software Developer): D. ESh R. Janetzke Datc: 1-4-00 non putto Date: 1-4-00 Description of Change(s) or Problem Resolution (If changes not implemented, please justify): Stop reflux calculation for Errefluxend where refluxend is currently set to lo,000 yr. 1) Provided logic to calculate the # of the steps in the first 10,000 years. 2) changed associated subractimes to only perform calculations ( new # of time steps) to 10,000 yrs. 3) After 10,000 yrs the flow is not modified from the ambient percolation Implemented by: D. Esh Date:  $z/i/\phi\phi$ **Description of Acceptance Tests:** 1) Run 10,000 yr and 50,000 yr simulations for both Reflux 2 4 Reflux 3. 2) Compare flow-rates. antient 3) Computer A Flow-rate output to Reflux 2 & Reflux 3 Flow-rate output to verify that values are the same for T710,000 years. Test Plan (5]1, 3/13/00) See Tested by: J. R. Date: 3/13/00 CNWRA Rum TOP 5 (01/99)



Test name: TPA4.0beta - nfenv.f software change test (refer to SCR #305)

Anticipated start date: 03-06-00

Anticipated completion date: 03-10-00

Amount of your time available to perform this test: 33%

# Percent of testing time to be spent in process level testing and system level testing (e.g. 50/50): 0/100

[Process level testing tests the subroutine in standalone mode outside of the TPA code, usually with the aid of a special purpose driver of trivial construction. System level testing tests the subroutine in a fully integrated environment with the TPA code.]

Output files to be checked: infilper.res, nearfid.res, nfenv.ech, nfenv.rlt

Input files to be checked for proper data transfer to the program: tpa.inp, driftsa.i, maxntime.i, ia.i, path.i, reflux2.i Rectedge.dat, drifts.dat, multiflo.dat, drythick.dat, tefkti.inp

#### Disposition of documentation (storage medium, physical location, and access method):

[Documentation should include test driver source code, and input, intermediate and output files. Also include any plot files or plot hard copies that are used to display the results.]

Test work performed on vulcan

Results stored on attached floppy

#### Detailed change documentation:

A line by line comparison of nfenv.f in TPA 3.3 and in TPA 4.0beta will be performed to establish the effective changes in code.

#### **Consistency test:**

Modified parameter names will be checked for consistency among nfenv.f and tpa.inp files.

#### Change objective achievement test:

The original motivation to perform software change will be compared to the actual influence of the software change.

#### **Reasonableness test:**

Actual modifications in code logic (beyond name changes) will be checked.

#### **Functional test:**

System-level tests:

The outputs of flow rates of test runs of version 4.0beta are compared to each other. The major changes are based on the assumption that flow rates can be estimated directly for times greater then 10000 years. This assumption will be checked. Test runs for the different Reflux models over a compliance time of 50000 years will be performed.

#### Final Checklist (completed during testing):

- Did the modification substantially change the results?

- Were TPA 3.3 and TPA 4.0beta compared using corresponding mean values in tpa.inp?

- Which nuclides were monitored to determine reasonableness of results in term of dose?



### **TPA Test Results**

Details of the test and test results can be read in the attached copy of a scientific notebook #392. The input files, code generated output files, and code performance testing files that were used for this test are documented in attached floppy disk.

**Detailed change documentation** was performed using standard code performance analysis tools as described in scientific notebook # 392. DONE

**Consistency test** was performed within nfenv.f and tpa.inp. All modifications, additions and removals were found to be consistent. PASSED

**Change objective achievement test** was performed using the code performance test utility prof. The major objective, to increase numerical efficiency, was achieved. PASSED

**Reasonableness test** was performed. Changes were checked and revealed no inconsistencies. Modified code is logically structured and appropriate for the task. PASSED

**Functional test** was performed. 50000 year simulations for reflux1, reflux2 and reflux3 were generated using version 3.3, new version 4.0beta, and a comparison case to test assumptions for version 4.0beta.

A comparison between qualitative results obtained for infiltrating and reflux flow rates for version 3.3 and 4.0beta shows that both codes generate similar relative flow rate distributions. However, changes between versions 3.3 and 4.0 modify the computed infiltrating flow rates, which are input into module nferv.f. Therefore, these results could not be quantified.

For this purpose of quantifying the comparison, a simple comparison case is generated. It is identical to version 4.0beta, except that the parameter refluxed in reflux2 and reflux3 is set to the duration of compliance (in this case 50000 years). Comparison of results show that flow rate values agree to within 1/10th of a percent, which is deemed sufficient accuracy. PASSED

### Did the modification substantially change the results?

Changes specific to nfenv.f did not substantially change results of relative flow rate distributions.

Were TPA 3.3 and TPA 4.0beta compared using corresponding mean values in tpa.inp? No. However, both codes were compared with comparable tpa.inp (i.e., where all parameters present in both versions of the code were assigned the same values).

Which nuclides were monitored to determine reasonableness of results in term of dose? None.

[Stefan Mayer, March 14, 2000]

## Copy from Scientific Notebook # 392

# 361 /397

#### **INITIAL ENTRIES**

Scientific Note Book	: # 392
Issued to:	Stefan Mayer
Issue Date:	March 1, 2000
Printing Period:	
Project Title:	Test of software change in module nfenv.f for TPA 4.0beta version
Project Staff:	Stefan Mayer

By agreement with the CNWRA QA, this notebook is to be printed at approximate semi-annual intervals. This computerized Scientific Notebook is intended to address the criteria of CNWRA QAP-001.

[Stefan Mayer, March 1, 2000]

Objectives

The objective of this project is to test the software changes performed during the upgrade from TPA 3.3 version to TPA 4.0beta version. The focus of this test is limited to the subroutine nfenv.f and all subroutines and functions called from within nfenv.f. It is assumed that TPA 3.3 version was tested and accepted. Where appropriate, results of the TPA 4.0beta version will therefore be compared to results obtained with TPA 3.3 version.

Specific objectives are:

1) Test that the original objectives motivating the software change were achieved (see PA-SCR-305 for objectives: reduce excess computational burden, improve code execution).

2) Perform acceptance tests as outlined in PA-SCR-305.

3 Establish the actual text modifications (additions, changes, removals) done in file nfenv.f, with the exception of all modified (added, changed, or removed) comment lines.

4) Test that all parameter and variable name changes (additions, removals, modifications) as well as changes of types (integer, real, etc) are consistent within the nfenv.f subroutine, as well as consistent with input, output, and common shared parameters throughout TPA4.0beta version.
5) Test that changed (added, removed, modified) code is consistent, reasonable, and technically sound.

6) Test that measures were taken to protect code against run time errors (underflow, overflow, out of bounds, etc.).

7) Test that the input of parameters and variables ranging within accepted bounds yields output of parameters and variables within accepted bounds.8) Test that proper measures are taken to protect code against unreasonable input, resulting either from user defined input or from intermediate results obtained from other modules, which might generate unreasonable output (GIGO). [Stefan Mayer, March 1, 2000]

#### Computers, Computer Codes, and Data Files

The original computer codes to be tested TPA 4.0beta version as well as the benchmark comparion code TPA 3.3 version were located on the SUN workstation "vulcan" in directories /home/janetzke/tpa40beta and /home/janetzke/tpa33, respectively. These directories were copied with all their contents to /home/smayer/tpa40test/tpa40beta and /home/smayer/tpa40test/tpa33, respectively. Using Exceed to run an Xwindow session, "vulcan" is accessed remotely from the PC "lemur". All tests are preformed on "vulcan" in /home/smayer/tpa40test. Where useful, SUN programs and utilities (found on "vulcan" in /solapps/SUNWspro/ bin) are used to assist the testing procedure. In particular, the SUN f77 compiler and the software development cycle tool workshop are used for file comparison, compiling, debugging, etc.

362, /397

NOTE: All files saved to support the test process are currently stored on vulcan in /home/smayer/TPA40test/Testresults. If these files will be stored in a different location or on a different medium at the end of the test, a further note here and at the end to this notebook will document their location. [SJM, March 10, 2000]

Table 1-1. Computer, operating system, and compiler used in the tests.

Machine NameMachine TypeOperating SystemCompilerLocationvulcanSUNW, Ultra-Enterprise; sparc; sun4uSUNOS 5.6f77 (SUN); 'Build' in 'workshop'Building 189 [Stefan Mayer, March 1, 2000]

#### 2. PRELIMINARY CHECKS

2.1 References to nfenv.f as found in predecisional manual TPA version 3.2 code: Module descriptions and user's guide, September 1998

The purpose is to become acquainted with the overall TPA code as it relates to the module nfenv.f. The manual TPA version 3.2 code: Module descriptions and user's guide, September 1998 (referred from now on as "the manual") was written for a previous version of the code. Therefore, information will only be used as a guideline during the tests performed on parts of TPA version 4.0beta code.

Section 2.2.2 of the manual (pp 2-6 to 2-7) offers a general description of the purpose of the module nfenv.f, which is to model the influence of the near-field environment on the degradation of WPs. A detailed description of the module is referenced to section 4.2 of the manual. Associated entries to an input file are referenced to Appendix A of the manual.

In section 3.1 of the manual, the consequence module NFENV is placed within the flow diagram of the overall TPA code (Figure 3-1). The call to NFENV is preceded by a call to UZFLOW and followed by a call to EBSFAIL. The executive module EXEC assembles all parameters and data files needed for execution (page 3-4 of manual) and then proceeds to execute the consequence modules in sequence. Table 3-1 shows that NFENV implementation can be either in a table look-up or in a subroutine style, the details of which are described in Figure 3-6.

In section 3.2.2 of the manual (p. 3-9), it is stated that the primary input to NFENV is the timedependent flow rate per WP, as computed by UZFLOW and EXEC. "The NFENV module provides values for WP temperature, RH, chloride concentration, and the time-varying flow rate of water contacting the WP". The entire NFENV output is the principal input to EBSFAIL.

Section 4.2 of the manual provides a detailed description of NFENV. This includes information flow (4.2.1), intermediate results (4.2.2), conceptual model (4.2.3) and a discussion on assumptions and conservatism (4.2.4).

[Stefan Mayer, March 2, 2000]

2.2 Interaction of module nfenv.f with TPA 4.0beta version code

Upon closer scrutiny, it becomes apparent that consequence module nfenv.f interacts with numerous other subroutines and files. In light of this, the original process level test idea and task to isolate nfenv.f as a stand-alone program is abandoned. This would require the development of an appropriate driver and links to needed data files and to called subroutines, which now appears beyond the scope of a simple function test.

It is decided to carry out process level tests in a different manner. After line-by-line comparison of the actual programming changes, related changes of input and output parameters are examined by including 'print' statements in the code. If deemed necessary, these values are changed, and the behavior of the code is noted.

[Stefan Mayer, March 3, 2000]

2.3 Detailed comparison of the changes performed in nfenv.fThe two versions of nfenv.f were compared to each other using the SUN utility "workshop". This utility is stored on "vulcan" in /solapps/SUNWspro/bin. The option "filemerge" was used to assist a detailed, line-by-line comparison between versions 3.3 and 4.0beta.

The following is a list of changed, added, or removed variables, subroutines, or code lines in nfenv.f:

- Added parameter names: iemissds, ifracinv, icondds, ihloss\_fact plus some names in common block nfenv14

- Added include file: driftsa.i

-Added dimension statements for: drxy1, drxy2, drxy1sa, drxy2sa, numWP

-Added subroutine or functions: nearestpointonline, enormsq0-2d, enorm0-2d

-Added parameter names read in from file: RepositoryDriftAngle[radians], FactorForVentilationHeatlosses[], ThermalConductivityOfDripShield[W/m-C], EmissivityOfDripShield[-], EmplacementBackfillThickness[m], DripShieldThickness [m], DripShieldEqvIntDia [m],

CircumferentialFractionNotCoveredByFloor [], NumberOfWeightsForGaussLegendreIntegration [], DriftArealMassLoading [MTU/acre], EmplacementDriftSpacing [m], NumberOfDriftsInRepository []

- Added parameters during subroutine calls: cond3dxyzt(...,timeofbackfill,hloss\_fact,npoints,...) reflux (...,timeofbackfill,hloss\_fact,...) interpolate (newtim,...) convertuz (...,newtim,...) use of newtim in reflux2 -Added lines of code: (from) idrifts = igetunitnumber('exec ') (... 45 lines ...) (to) close(idrifts) (lines 265 to lines 319 of code; SJM, 3/6/00) amld=valueconsmv(ijunk) iamtuwp=iwppayload (from) dist2linmin=1.d29 (... 16 lines ...) (to) driftdia=valuesp(idriftdia) (lines 605 to 622 of code; SJM 3/7/00) (from) call distance between 2points()(...)(to) yc(i) = ...(lines 630 to 638 of code; SJM 3/7/00) hloss fact = valuesp(ihloss\_fact)npoints = ivaluesp(inpoints) emissds = valuesp(iemissds) bfthick = valuesp(ibfthick) dsthick = valuesp(idsthick) ds idia = valuesp(idsidia) (from) shieldarea = pi\*ds\_idia (... 6 lines ...) (to) endif frac\_inv = valuesp(ifracinv) gconv\_post = conde\_n \* ... condds = valuesp(icondds) gcond post = 2.0 \* pi \* condbf \* ...grad\_pre = 4.0d0 \* sbolt \* ... (from) qwp = ...\*wppayload\*(1.d0-hloss...) (... 7 lines ... ) (to)  $gtot = frac_inv * ...$ (lines 790 to 802 in code; SJM 3/7/00) (from) if (tim(it1)...) (to) endif (lines 1156 to 1162, ,SJM, 3/6/00; in subroutine reflux1, SJM 3/7/00)(In subroutine reflux2) (from) integer iter, newtim (... 20 lines ...) (lines 1441 to 1469, SJM 3/6/00) (In subroutine reflux3) (from) integer igetunitnumber, iter, newtim ( ... 20 lines ...) (lines 1763 to 1789, SJM 3/6/00)

- Modified parameter names: iconde\_n, icondbf (from iconde, icondb in version 3.3) gconv\_pre, conde\_n, condbf, grad\_post

- Modified function names: imvquery (from: iquery) valueconsmv (from: value)

- Modified parameter dimension:

#### aLs(300), aBs(300), xc(300), yc(300) (from aLs(12), aBs(12), xc(12), yc(12))

-Modified parameter origin:

AML = valueconsmv(ijunk) (from: AML=..., AML has now become a module variable) - Modified parameter names read in from file:

Cond\_EqvForNaturalConvection [W/m-C], ThermalConductivityOfBackfill (from EffectiveThermalConductivityOfBackfill), ThermalConductivityOfInnerOverpack [W/m-C] (from ThermalConductivityOfInnerStainlessSteelWall), ThermalConductivityOfOuterOverpack [W/m-C] (from ThermalConductivityOfOuterCarbonSteelWall)

-Modified lines of code:ijunk = imvquery(name) (from: iquery(name)) aml=valueconsmv(ijunk) (from: value(ijunk)) aL and aB now computed from dist and driftdia instead of assigning aL = aLs(i), aB = aBs(i)

-Removed parameter names originally read in from file: WastePackagePayload [MTU], EffectiveThermalConductivityOfUnbackfilledDrift [W/m-C] \*See correction of 3/6/00 below\*

Removed lines of code:
(from) angle=-0.308d0 (...18 lines ...) (to) enddo
(from) if (aml.gt.80.0d0) then (...) (to) endif
(from) if (iover.eq.88334) then (...5 lines ...) (to) endif
driftdia = valuesp(idriftdia)
(from) driftspace = (... 10 lines ...) (to) endif; NOTE: driftspace now obtained using valuesp(idriftspace)
gbf = ...
(in subroutine fill) dimension tim(ntim)
(in subroutine fill) nreflux = int(tim(ntim))

[Stefan Mayer, March 3, 2000]

Note that the comparison case, which was stored in directory .../tpa33, is related to release version 3.2PCbeta and dated to 7/16/99.

Correction to entry of 3/3/00: The read in parameter WastePackagePayload is still in the file. It has not been removed.

[Stefan Mayer, March 6, 2000]

2.4 Compare list of read in parameters to nfenv.f to related section in tpa.inp

All parameters read in using 'ispquery' were found in tpa.inp, although not in the same order as read in.

Note that 'imvquery' is not defined as an external to the nfenv.f module.

Note that the header comment lines for exec.f still reads "Executive for TPA version 3.3".

[Stefan Mayer, March 6, 2000]

#### 3. TEST ACHIEVEMENT OF ORIGINAL SOFTWARE CHANGE OBJECTIVES

SCR No. PA-SCR-305 lists improved computational efficiency as main reason for modifying nfenv.f.

3661

A direct comparison of sample runs on both versions of TPA code will be used to check if this objective was achieved. Files of data supporting this are currently stored on vulcan in /home/smayer/TPA40test/Testresults (SIM 3/7/00).

It is noted that the Makefile for TPA 3.3 version includes an optimization flag. For a meaningful efficiency comparison, the same flag (-O4) is added to the Makefile of TPA 4.0beta.

In addition to the differences in the tpa.inp file versions due to code modifications, a numerical difference was found for the parameter ArealAverageMeanAnnualInfiltrationAtStart [mm/yr]. The version 3.3 entry was updated to values 2.0, 10.0 as found in version 4.0beta.

Another difference: version 3.3 supported a maximum of 7 subareas, while version 4.0beta allows 8 (SJM, 3/7/00).

Comparison tests are carried out for different time intervals, and parameters MaximumTime, DurationOfCompliancePeriod, NumberOfTimeStepsInCompliancePeriod, and NumberOfTimeStepsAfterCompliancePeriod may need to be modified in tpa.inp. The parameter maxntime in file maxntime.i may also need to be modified.

[Stefan Mayer, March 6, 2000]

3.1 Reflux model 3

The choice flag in tpa.inp is set to "SelectRefluxModel = 3".

[Stefan Mayer, March 6, 2000]

3.1.1 Compare performance of test runs for 10000yr simulations and maxntime=401

Test case 1: MaximumTime = 10000 years DurationOfCompliancePeriod = 10000 years maxntime = 401 NumberOfTimeStepsInCompliancePeriod = 201 NumberOfTimeStepsAfterCompliancePeriod = 0

Results of the preformance test for both versions are stored in /home/smayer/TPA40test/Testresults. Intermediate results of files infilper.res and nearfld.res are also stored in that directory. The files start with tpa33\* and tpa40\* and end in \*1.dat.

The results suggest that for this case, nfenv excutes slower in the new version if only a 10000 year period is considered.

[Stefan Mayer, March 6, 2000]3.1.2 Compare performance of test runs for 50000yr simulations and maxntime=401

[Skip to Note below Test case 3; SJM 3/8/00]

Test case 2: MaximumTime=50000 years DurationOfCompliancePeriod=10000 years maxntime = 401 NumberOfTimeStepsInCompliancePeriod = 201 NumberOfTimeStepsAfterCompliancePeriod = 200

As documented in tpa33timer2.dat and tpa40timer2.dat, the reflux3 subroutine in TPA 40 version executes faster than 3.3 version.

367

Test case 3:

An additional change is performed: the flag OutputMode in tpa.inp is set to 2, and the flag SelectAppend is set to 2 in tpa.inp, each for both versions. Both versions test runs are repeated. This time, no time difference between the two reflux3 subroutines is measured by the observation tool "prof".

MaximumTime=50000 years DurationOfCompliancePeriod=10000 years maxntime = 401 NumberOfTimeStepsInCompliancePeriod = 201 NumberOfTimeStepsAfterCompliancePeriod = 200

The code is run again for both versions. Again, the subroutine reflux3 executes too fast for time differences to be recorded. Version 4.0beta of nfenv.f is faster than the old one. For comparisons, see tpa33timer3.dat and tpa40timer3.dat.

[Stefan Mayer, March 7, 2000]

NOTE: A parameter error was discovered in file tpa.inp for the TPA 3.3 version, related to test cases 2 and 3. These are repeated now, with the MaximumTime parameter set to 50000 years. [Stefan Mayer, March 8, 2000]

Repeat Test case 2: MaximumTime=50000 years DurationOfCompliancePeriod=10000 years maxntime = 401 NumberOfTimeStepsInCompliancePeriod = 201 NumberOfTimeStepsAfterCompliancePeriod = 200 The simulation was repeated for version 3.3 and results compared to the equivalent simulation for version 4.0beta. Subroutine reflux3 executes several times faster in the new modified version. Timing results are currently stored on vulcan, in /home/smayer/TPA40test/Testresults/tpa33timer2.dat.

Note that with the given time step and duration settings in tpa.inp, execution time is negligible compared to overall code time.

Repeat Test case 3: An additional change is performed: the flag OutputMode in tpa.inp is set to 2, and the flag SelectAppend is set to 2 in tpa.inp, each for both versions. The version 3.3 test run is repeated over MaximumTime = 50000 yr. The subroutine reflux3 executes several times faster in the new version.

# 368 j 1397

#### 3.2 Reflux medel 2

The analog to Test case 3 is repeated here, using the option of subroutine reflux2 in nfenv.f for both versions of the code.

Test case 4: MaximumTime=50000 years DurationOfCompliancePeriod=10000 years maxntime = 401 NumberOfTimeStepsInCompliancePeriod = 201 NumberOfTimeStepsAfterCompliancePeriod = 200 SelectRefluxModel = 2

The subroutine reflux2 executes more than 3 times faster in the new version. Results of the time comparison are stored on vulcan, in /home/smayer/TPA40test/Testresults as files tpa33timer4.dat and tpa40timer4.dat.

#### 3.3 Conclusion

The objectives for the code changes were achieved. For long simulation time periods (example: 50000 years), both the subroutines reflux2 and reflux3 in nfenv.f execute several times faster in the new version as compared to the old version.

It is noted however that either case, these subroutines only take a few percent, respectively a fraction of a percent, of the overall code execution time.

#### [Stefan Mayer, 8 March 2000]

Insert: Note that this omitted the calling of functions from within reflux2 and reflux3. A better test comparison study is described in section 6. below. [SJM, 3/13/2000]

4. Test that changes of parameter names are consistent within nfenv.f and with their input/output location

Visual inspection of the changes as indicated by the workshop tool "merge", combined with a search through the nfenv.f data file and through tpa.inp, did not reveal inconsistencies in parameter names.

[Stefan Mayer, 8 March 2000]

All include files, as well as all open statements in nfenv.f were searched for and considered to obtain a list of related external parameter files.

The module reads in parameters from the files tpa.inp, driftsa.i, maxntime.i, ia.i, path.i, reflux2.i,Rectedge.dat, drifts.dat, multiflo.dat, drythick.dat and tefkti.inp. Variables are also passed to nfenv.f from exec.f.

The variables that are passed to nfenv.f from the subroutine call were not modified since version 3.3.

The parameters obtained from include files ia.i, path.i, maxntime.i and reflux2.i were not modified between the versions, nor was a change of their use in the code noted during detailed comparison. The parameters in the new include file "driftsa.i", maxnumdrifts and maxnumempblks, appear to be used consistently throughout nfenv.f. Both are used to dimension the new arrays drxy1 etc., and maxnumdrifts is further used to serve as an upped bound for the possible number of drifts. File tpa.inp was searched for all new or renamed parameters in nfenv.f. All changes were found consistent between the code and the tpa.inp file.

The input files rectedge.dat, multiflo.dat, drythick.dat and tefkti.dat have not been changed for the sample runs considered for versions 3.3 and 4.0beta.

The input file drifts.dat is a new addition to version 4.0beta. It includes location coordinates for drift endpoints. New lines of code (lines 265 to 319) are included in nfenv.f to read in the content of this file. The read-in commands and the values stored in the file appear consistent upon inspection.

[Stefan Mayer, 9 March 2000]

5. Test that all code changes are reasonable

The major changes (additions) of lines of code are inspected. These lines were copied from nfenv.f to file tpa40majorchanges.dat.

5.1 Modifications on lines 265 to 319

This part of code was added to nfenv.f to read in coordinates and locators related to drift locations. Line by line inspection of code shows that all parameters are read in consistently with the format of file drifts.dat. Further, proper precautions against read in errors, respectively errors in the file format, are included.

A few tests were carried out by modifying the content of drifts.dat.

5.1.1 The Title was omitted in drifts.dat

Executed a sample run. Compared output of infilper.res and nearfld.res (renamed as tpa40infilper511.dat and tpa40nearfld511.dat and saved in default location) to equivalent output for Test case 4. Outputs were identical.

5.1.2 The order of Emplacement Blocks was modified

At first, the first Emplacement number was labeled '0' instead of '1'. The code executed and outputs of infilper.res and nearfld.res were not affected.

5.1.3 The file drifts.dat appears to be generated in a different location of the code

Upon inspection, it is noted that the modified entry in drifts.dat was not read in the code. The file drifts.dat is removed before execution of tpa.e. Execution is not affected by this. Tests in 5.1 are obsolete, as drifts.dat is generated in the appropriate format during each run.

5.1.4 Conclusion

Could not detect any possible source of error coming from this change in the code.

#### 5.2 Modifications on lines 605 to 622

Note: The call to gsaxym on line 601 lists xysa(1). This may result in compilation problems with some compilers.

These lines of code compute which drift is closest to the centroid and then which point of that closest drift should be representative of the entire subarea. Code appears reasonable.

5.3 Modifications on lines 630 to 638

For each drift, the half length and center coordinates are computed. Code appears reasonable.

5.4 Modifications on lines 790 to 802

Some intermediate variables are computed here, which are used to compute the time dependent temperatures of the Wps and the SF. Code appears reasonable. Changes with respect to version 3.3 include more detailed differentiation between before and after backfill time.

5.5 Modifications on lines 1156 to 1162

Height of isotherm is now computed. New code appears reasonable.

5.6 Modifications on lines 1441 to 1469 and 1763 to 1789

These are identical changes (new lines of code) included in reflux2 and reflux 3, respectively. These changes effectively split the time stepping in two domains. The first one ranges from initial time until 10000 years (currently hard coded number). During this period, the code executes identical to version 3.3. The second domain includes all (if any) simulation times greater than 10000 years. Some computation is skipped for that period, and the time dependent flux parameter qm3peryrinsaatrep is set equal to the influx rate qm3peryrinsa in reflux2.f, respectively in reflux3.f.. This assumes that all water that infiltrates per WP also hits or enters the WP.

[Stefan Mayer, 10 March 2000]

6. Compare flow rate outputs for versions 3.3 and 4.0beta

12 possible test cases are considered, based on 2x3x2 possible combinations of running a) 10000yr or 50000yr simulations, b) using the reflux1, reflux2 or reflux3 model, and c) comparing results from code version 3.3 to 4.0beta.

For the present testing purposes, this can readily be reduced to 6 test cases, since the time steps up to 10000 years are included in the 50000 year simulations.

The test cases 3 and 4 described in section 3. above describe the 4 combinations for a 50000 yr time period. However, not all detailed output of simulated flow rates were stored. Therefore, the simulations are repeated now.

NOTE1: The TPA code underwent substantial changes since version 3.3. Comparing results between the two versions is therefore not easy, as possible differences may originate in a number of sources. In particular, preliminary checks showed that the average flow infiltration as computed in uzflow.f changes between version 3.3 and 4.0.

The best possible comparison can be obtained if the main input files tpa.inp are as similar as possible for each version. The required data in tpa.inp have also been modified, mainly through new additions, and in a few cases by replacing old parameter entries by a set of new entries. Except for those cases where the changes require the parameter file to have additional input, the files are kept identical for the comparison simulations. The only pure parameter value change that was noted is the reduction of the drift diameter from 5.0 m to 5.5 m.NOTE2: The tpa.inp files containing the major input and the output files nfenv.ech, nfenv.rlt, infilper.res, nearfld.res are saved and stored on vulcan in /home/smayer/TPA40test/Testresults/Testflowrates.

371/397

6.1 Compare 4.0 version flow rate outputs for the different reflux models over 50000 years

#### 6.1.1 Model Reflux 1

MaximumTime=50000 years DurationOfCompliancePeriod=10000 years maxntime = 401 NumberOfTimeStepsInCompliancePeriod = 201 NumberOfTimeStepsAfterCompliancePeriod = 200 SelectRefluxModel = 1

6.1.2 Model Reflux2

MaximumTime=50000 years DurationOfCompliancePeriod=10000 years maxntime = 401 NumberOfTimeStepsInCompliancePeriod = 201 NumberOfTimeStepsAfterCompliancePeriod = 200 SelectRefluxModel = 2

6.1.3 Model Reflux3

MaximumTime=50000 years DurationOfCompliancePeriod=10000 years maxntime = 401 NumberOfTimeStepsInCompliancePeriod = 201 NumberOfTimeStepsAfterCompliancePeriod = 200 SelectRefluxModel = 3

#### 6.1.3 Comparison

Comparisons between test cases are performed with the help of the merge utility of Workshop, a SUN performance analysis tools. Files are not modified using this tool, but any content differences are highlighted and easy to spot on parallel displays.

The computed flow rate distributions per WP infiltrating through the vadose zone are identical for all three simulations. Direct comparisons of all three input echo files (stored in tpa40nfenvech61x.dat) reveal no differences.Direct comparisons of the detailed output files (stored in tpa40nfenvrlt61x.dat) show that for time periods up to 10000 years, the computed flow rates that hit each WP depend on the reflux model used. They are identical for all three models beyond 10000

years.

Further, direct comparisons of the summary output files infilper.res (stored in tpa40infilper61x.res) show that the average reflux is computed equal to the average infiltration per year for times greater then 10000 years. This is consistent with the assumption underlying the major changes in nforv.f, which stopped detailed calculation of the reflux rates for times greater than 10000 years, and set this reflux rate equal to the infiltration rate.

374397

The question remains whether this assumption is reasonable.

Inspection of the time period before 10000 years reveals that for all three cases, the reflux rate asymptotically approaches the infiltration rate for times prior to 10000 years. This suggests that the assumption is reasonable.

However, a more precise evaluation of this core assumption is desired. For this purpose, the source code is slightly modified.

6.2 Generate a comparison case: set refluxend to 50000 years

The source code nfenv.f version 4.0beta is modified to give a comparison case (copy of modified source file in tpa40nfenv62.f). Simply, the value of refluxend was changed to 5.0E04 (from 1.0E04) on lines 1451 and 1776 in this now modified version. This will set the detailed computation time for the reflux flow rates to 5.0E04. This will also effectively annul the code changes included in version 4.0beta.

A comparison of the now computed reflux flow rates with the assigned rates beyond year 10000 as obtained in 6.1.1, 6.1.2, and 6.1.3 will show if the assumption (setting reflux rate equal to infiltration rate) is reasonable.

#### 6.2.1 Model Reflux1

This setting of tpa.inp was rerun. Results were identical with those of 6.1.1. This was to be expected, as the change in nfenv.f did not influence this subroutine.

#### 6.2.2 Model Reflux2

Rerunning the test case of 6.1.2, but with refluxend = 50000 years, and comparing the outputs of nfenv.rlt (stored in tpa40nfenvrlt612.dat and tpa40nfenvrlt622.dat) shows that the assumption is appropriate. Differences in computed flow rates, if any, are negligible (on the order or less than 1/10th of a percent). Same is observed for the summary outputs in infilper.res.

#### 6.2.3 Model Reflux3

Rerunning the test case of 6.1.3, but with refluxend = 50000 years, and comparing the output of infilper.res (stored in tpa40infilper613.res and tpa40infilper623.res) shows that the assumption is reasonable. Differences in the computed flow rate values, if any, are on the order of a 1/10th of a percent. Same is true for outputs in nfenv.rlt.

#### 6.2.4 Conclusions

The test cases described in 6.1 and 6.2 provide evidence that the modifications regarding flow rate computations performed for reflux2 and reflux3 are reasonable and appropriate. Even if computed separately (as was done in the test cases in 6.2), the flow rates are nearly identical to the

infiltration rates for times greater than 10000.

#### 6.3 Comparison to version 3.3 results

Comparable results to test cases 6.1.2 and 6.1.3 were generated previously for version 2.3 (test case 4 and repeat test case 2 of section 3., respectively). The outputs of infilper.res (tpa33infilper612.res and tpa33infilper613.res) are compared to the ones obtained in 6.1.2 and 6.1.3. Qualitatively, the infiltration and reflux flow rates have a similar relation to each other as computed for both versions of the code. Due to different input results from uzflow, no detailed quantitative comparison can be made between versions.

6.4 CPU use of different codes

A direct comparison of the execution times between test cases in 6.1 and 6.2 (using the prof utility of the workstation) shows that assigning the flow rates for times greater than 10000 years offers a significant improvement in performance of the code. The main gain in performance is through the reduced number of calls to functions from within reflux2, respectively reflux3. Mainly, the function ainterl which is in array.f has reduced execution time by a factor of 5 .3 (case reflux3), respectively 5.8 (case reflux2), when flow rates are assigned (test cases in 6.1) rather then computed (test cases in 6.2) beyond 10000 years.

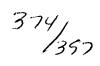
Overall, the execution time could be reduced from 25 seconds to 20 seconds CPU time for an entire sample run. [Stefan Mayer, March 13, 2000]

7 Conclusions

In summary, the code changes appear consistent and reasonable. Line by line inspection described all changes with respect to version 3.3 in detail. Coding and logic are appropriate. Assumptions underlying the changes in reflux2 and reflux3 are reasonable and were tested against a comparison test case. The overall distribution of infiltrating and reflux flow rates is similar as obtained for versions 3.3 and 4.0beta. Reflux flow rates in version 4.0beta do converge or are identical to infiltration rates.

Overall, changes passed test, are consistent and achieved improvement in code performance. [Stefan Mayer, March 13, 2000]





# SOFTWARE CHANGE REPORT (SCR)

SCR No. (Software Developer Assigns): PA-SCR-306	<b>Software Title and Version:</b> TPA 4.0beta	<b>/Project No:</b> 20-1402-762		
Affected Software Module(s), I	Description of Problem(s):			
exec.f				
TPA code aborts with 'file not fo flag.	ound' error for ebsflo.dat for runs using t	ne DirectReleaseOnly		
Change Requested by: J. Weldy Date: 2-18-00	Change Authorized by (Software Dev R. Janetzke Date: 2-26-00	eloper):		
<b>Description of Change(s) or Pro</b> <i>justify</i> ):	oblem Resolution (If changes not implement)	nented, please		
An 'if' block was introduced in ebsflo.dat file for DirectReleaseC	the section that writes infilper.res to inhib only runs.	oit accessing the		
Implemented by: R. Janaetzke & Danie Hue	- <b>Date:</b> 2-26-00			
Description of Acceptance Tests: The TPA code who run with the Direct Relase Only fly set to 1 (on). The Serven ontput and the file ryssa that were banned to ensure that the code completed execution without error. The input (Aprilip), without (ryssa the), and screen subput will be submitted to the MA code custodian a floopy disk in a directory (test 1]. Results: The code ran without error. The buy has been fixed.				
Tested by: Jame F. Welly James Weldy	Date: 3-27-00			

# SOFTWARE CHANGE REPORT (SCR)

375/ 1397

	i de la companya de	T		
SCR No. (Software Developer Assigns): PA-SCR-307	Software Title and Version: TPA 4.0beta	<b>/Project No:</b> 20-1402-762		
Affected Software Module(s), I	Description of Problem(s):			
uzflow.f				
uzflow.f gets and out-of-bound e ArealAverageMeanAnnualInfiltr	-			
Change Requested by: S. Stothoff Date: 2-18-00	Change Authorized by (Software Der R. Janetzke Date: 2-26-00	veloper):		
<b>Description of Change(s) or Pr</b> <i>justify</i> ):	oblem Resolution (If changes not imple	mented, please		
The constant fudge_min was cha	nged from -0.65 to -1.65.			
Implemented by: R. Janetzke A Bumbhe	Date: 2-28-00			
Description of Acceptance Tests:				
See test plan related to SCR # 307				
Tested by: 5. Mayen 5 - Noyo	Date: 3/17/00			

CNWRA Form TOP-5 (01/99)

а, 8 **ж. ж**. у.





Test name: TPA4.0beta - uzflow.f software change test (refer to SCR #307)

Anticipated start date: 03-15-00

Anticipated completion date: 03-15-00

Amount of your time available to perform this test: 100%

# Percent of testing time to be spent in process level testing and system level testing (e.g. 50/50): 0/100

[Process level testing tests the subroutine in standalone mode outside of the TPA code, usually with the aid of a special purpose driver of trivial construction. System level testing tests the subroutine in a fully integrated environment with the TPA code.]

Output files to be checked: None

#### Input files to be checked for proper data transfer to the program: tpa.inp

#### Disposition of documentation (storage medium, physical location, and access method):

[Documentation should include test driver source code, and input, intermediate and output files. Also include any plot files or plot hard copies that are used to display the results.]

Test work performed on vulcan Results attached as hard copy

#### Test change by inspection:

Verify that stated change was performed as stated in SCR #307.

#### Test stated motivation for change:

Check that stated error occurs, and has been fixed, based on comparison of pre-change and post-change code execution (see SCR #307). Write intermediate variables to file if necessary for documentation.

#### Test influence of change on code:

Track the influence of change on affected variables and overall code performance.

#### Final Checklist (completed during testing):

- Did the modification substantially change the results?

- Were TPA 3.3 and TPA 4.0beta compared using corresponding mean values in tpa.inp?

- Which nuclides were monitored to determine reasonableness of results in term of dose?



The test is very brief and documentation is provided herein.

#### Test change by inspection:

م ا و يه

By inspection, it is confirmed that the value of fudge\_min was modified from -0.65 to -1.65 in line 1488 of uzflow.f. PASSED

#### Test stated motivation for change:

The parameter fudge\_min on line 1487 in uzflow.f was reset to its pre-change value of -0.65. The parameter ArealAverageMeanAnnualInfiltrationAtStart on line 399 in tpa.inp was set to 1.3, and preceded by a "constant" statement in the line above. The code TPA version 4.0betaF was executed and produced an error and abort in module uzflow.

Resetting fudge\_min to its corrected value of -1.65 allowed the code to execute without error. Alternatively, replacing "constant" by "uniform" in tpa.inp on line 398 also allowed for correct execution. PASSED

#### Test influence of change on code:

The ArealAverageMeanAnnualInfiltrationAtStart value on line 399 in tpa.inp was kept at 1.3, and preceded by a "uniform" statement on line 398.

The code was executed twice, first with fudge\_min set to -0.65 in uzflow.f, second with the same value set to -1.65. Recompiling tpa was necessary for the change to take effect in the executable tpa.e.

The outputs of infilper.res and uzflow.rlt were compared to each other for both cases. The outputs were identical, suggesting that the change in parameter value has no influence on computed data of interest. PASSED

Did the modification substantially change the results? No

Were TPA 3.3 and TPA 4.0beta compared using corresponding mean values in tpa.inp? No

Which nuclides were monitored to determine reasonableness of results in term of dose? None

# SOFTWARE CHANGE REPORT (SCR)

3781

SCR No. (Software Developer Assigns): PA-SCR-308	<b>Software Title and Version:</b> TPA 4.0beta	<b>/Project No:</b> 20-1402-762			
Affected Software Module(s), I					
ebsrel.f					
Lahey gives a warning message of	of wrong argument type for the DMAX1	function.			
Change Requested by: R. Janetzke Date: 2-28-00	Change Authorized by (Software Der R. Janetzke Date: 2-28-00 hon fine the	veloper):			
<b>Description of Change(s) or Pr</b> <i>justify</i> ):	oblem Resolution (If changes not imple	emented, please			
The constants for the DMAX1 fu precision.	The constants for the DMAX1 function when finding the avgflux were changed to double				
Implemented by: R. Janaetzke Hon Kine 2-28-00					
Description of Acceptance Tests: See altached les IP Can ad Results.					
Passed Acceptance Vests.					
Tested by: S. Mayen S. Rayer	Date: 3/15/2000				

CNWRA Form TOP-5 (01/99)





Test name: TPA4.0beta - ebsrel.f software change test (refer to SCR #308)

Anticipated start date: 03-15-00

Anticipated completion date: 03-15-00

Amount of your time available to perform this test: 100%

Percent of testing time to be spent in process level testing and system level testing (e.g. 50/50): 0/100

[Process level testing tests the subroutine in standalone mode outside of the TPA code, usually with the aid of a special purpose driver of trivial construction. System level testing tests the subroutine in a fully integrated environment with the TPA code.]

Output files to be checked: None

Input files to be checked for proper data transfer to the program: None

Disposition of documentation (storage medium, physical location, and access method):

[Documentation should include test driver source code, and input, intermediate and output files. Also include any plot files or plot hard copies that are used to display the results.]

Test work performed on vulcan Results attached as hard copy

Test change by inspection:

Verify that stated change was performed as stated in SCR #308.

#### Test influence of change on code:

Track the influence of change on affected variables and overall code performance. Compare immediate parameter values before and after change.

#### Final Checklist (completed during testing):

- Did the modification substantially change the results?

- Were TPA 3.3 and TPA 4.0beta compared using corresponding mean values in tpa.inp?

- Which nuclides were monitored to determine reasonableness of results in term of dose?

#### TPA Test Results - SCR # 308

380

Tests were performed on vulcan and all code and testing utilities (if any) were stored on that machine.

The version of the TPA 4.0beta code tested here was obtained from /home/janetzke/tpa40betaF. Where needed, comparisons were made to the version TPA 4.0beta obtained from /home/janetzke/tpa40beta (version just prior to changes tested here) and to version TPA 3.3 obtained from /home/janetzke/tpa33.

Change is minor and all documentation is written here.

#### Test change by inspection:

A minor change was performed on line 1072 of ebsrel.f. The constant values were changed from single to double prescision. This is consistent withSCR#308 report. PASSED

#### Test stated motivation for change:

The motivation could not be checked, as it is compiler dependent (Lahey warning message). It is assumed appropriate, since the change has no adverse influence.

#### Test influence of change on code:

The only parameter value affected by the change is avgflux on line 1072. Print statements were inserted to compare the values of this parameter for both code versions (before and after the change). The values are identical. PASSED

Did the modification substantially change the results? No

Were TPA 3.3 and TPA 4.0beta compared using corresponding mean values in tpa.inp? No

Which nuclides were monitored to determine reasonableness of results in term of dose? None

# SOFTWARE CHANGE REPORT (SCR)

381/397

SCR No. (Software Developer Assigns): PA-SCR-309	<b>Software Title and Version:</b> TPA 4.0beta	<b>/Project No:</b> 20-1402-762			
Affected Software Module(s), I	Description of Problem(s):	Annan , , , , , , , , , , , , , , , , , ,			
nfenv.f, tpa.inp					
There is an inconsistency in the t specify the same physical quantit	pa.inp file and nfenv.f that use two diffe y.	rent parameters to			
Change Requested by: S. Mohanty Date: 2-24-00	Change Authorized by (Software Dev R. Janetzke Date: 2-28-00 Ron Jane Yue	veloper):			
<b>Description of Change(s) or Pro</b> <i>justify</i> ):	oblem Resolution (If changes not imple	mented, please			
All references to WPUnitCellWid nfenv.f. WPUnitCellWidth[m] w	All references to WPUnitCellWidth[m] were changed to EmplacementDriftSpacing[m] in nfenv.f. WPUnitCellWidth[m] was removed from tpa.inp.				
Implemented by: R. Janaetzke Non Kuyllie 3-1-00					
	Description of Acceptance Tests:				
See attached Test Plan and Results.					
Passod acceptance Tests.					
Tested by: 5 Mayer S. Mayer	Date: 3/15/00				

CNWRA Form TOP-5 (01/99)

...•



# <u> TPA Test Plan - SCR # 309</u>



Test name: TPA4.0beta - nfenv.f software change test (refer to SCR #309)

Anticipated start date: 03-15-00

Anticipated completion date: 03-15-00

Amount of your time available to perform this test: 100%

# Percent of testing time to be spent in process level testing and system level testing (e.g. 50/50): 0/100

[Process level testing tests the subroutine in standalone mode outside of the TPA code, usually with the aid of a special purpose driver of trivial construction. System level testing tests the subroutine in a fully integrated environment with the TPA code.]

Output files to be checked: None

Input files to be checked for proper data transfer to the program: tpa.inp

**Disposition of documentation (storage medium, physical location, and access method):** [Documentation should include test driver source code, and input, intermediate and output files. Also include any plot files or plot hard copies that are used to display the results.]

Test work performed on vulcan Results attached as hard copy

#### Test change by inspection:

Verify that stated change was performed as stated in SCR #309.

#### Test stated motivation for change:

Check that stated error occurs, and has been fixed, based on comparison of pre-change and post-change code execution (see SCR #309). Write intermediate variables to file if necessary for documentation.

#### Test influence of change on code:

Track the influence of change on affected variables and overall code performance.

#### Final Checklist (completed during testing):

- Did the modification substantially change the results?

- Were TPA 3.3 and TPA 4.0beta compared using corresponding mean values in tpa.inp?

- Which nuclides were monitored to determine reasonableness of results in term of dose?

#### TPA Test Results - SCR # 309

Tests were performed on vulcan and all code and testing utilities (if any) were stored on that machine.

The version of the TPA 4.0beta code tested here was obtained from /home/janetzke/tpa40betaF. Where needed, comparisons were made to the version TPA 4.0beta obtained from

/home/janetzke/tpa40beta (version just prior to changes tested here) and to version TPA 3.3 obtained from /home/janetzke/tpa33.

Change is minor and all documentation is written here.

#### Test change by inspection:

Before the change, the value of WPUnitCellWidth was read in from tpa.inp to nfenv.f as iwpcellwidth, type transformed and passed on to subroutine reflux3 as parameter wpcellwidth. The value of EmpladementDriftSpacing was read in as idriftspacing, type transformed, and not used.

After the change, value EmplacementDriftSpacing is read in from tpa.inp to nfenv.f, type transformed and renamed and passed on to subroutine reflux3 as parameter wpcellwidth. The read in command for WPUnitCellWidth is commented out.

This is consistent withSCR#309 report.

PASSED

#### Test stated motivation for change:

Only one of the two parameter values was used originally. It is appropriate to discard the other. PASSED

#### Test influence of change on code:

Before and after the change, the only parameter value used for further computation is wpcellwidth. A print statement is inserted after the value of wpcellwidth is assigned. It is observed that this value was modified during the code change. The value WPUnitCellWidth in tpa.inp for version TPA 4.0beta was 22.5 [m]. The value EmplacementDriftSpacing in tpa.inp for version TPA 4.0betaF is 81.0 [m]. The computed reflux rates stored in output infilper.res are different for both versions.

This test however is only concerned with changes due to code changes, not input value changes. The decision of which cell width to use was done separately and reflects a changed design. The simulation is repeated for the old version by changing the value of WPUnitCellWidth to 81.0 [m]. Now old and new version outputs to infilper res are identical. Thus for comparable input, the results are identical and the computed values of the code are not modified. PASSED

Note: A second influence on code overall is that now the value idriftspacing is read in, type transformed, and assigned to parameter wpcellwidth. This idriftspacing is in common block nfenv14. The previsouly read in parameter iwpcellwidth was not stored in a common block. This does not influence the code results right now and is not considered a concern. However, this should be considered for future code developments.

Did the modification substantially change the results? No

Were TPA 3.3 and TPA 4.0beta compared using corresponding mean values in tpa.inp? No

Which nuclides were monitored to determine reasonableness of results in term of dose? None

# 383

# SOFTWARE CHANGE REPORT (SCR)

384/357

		·····		
SCR No. (Software Developer Assigns): PA-SCR-310	<b>Software Title and Version:</b> TPA 4.0beta	<b>/Project No:</b> 20-1402-762		
4.0beta were modified to make three exec.f, ebsrel.f, ebsfail.f, dcagw.f, as <u>Change I</u> : The DCAGW module of when creating the age-specific DCF gw_pb_ci.dat). Correcting this prob inhalation rates when DCAGW mod <u>Change II</u> : TPA 4.0beta does not cre not needed previously, since these fi debugging efforts during testing and	<b>cription of Problem</b> (s): The following module code changes related to incorporating GENI <i>hplumo.f, uzft.f, tpanames.dbs</i> , and <i>tpa.inp</i> . TPA 4.0beta does not account for age-dependent files $(gw_cb\_ad.dat, gw\_cb\_ci.dat, gw\_pb\_at]$ lem will allow TPA 4.0 users to properly acc ule creates age-dependent DCF files. ate an append file for $gw\_cb\_ad.dat$ and $gw\_$ les were fixed in TPA 3.3. Correcting this pr permits more detailed health-physics related on in $gw\_cb\_ad.dat, gw\_cb\_ci.dat, gw\_pb\_at]$ urrent methodology.	I v.1.485 into TPA 4.0: dent inhalation rates <i>id.dat</i> , and ount for age-dependent <i>pb_ad.dat</i> . This was roblem will aid sensitivity analysis.		
Change Requested by: P. LaPlante, M. Smith Date: 2-25-00	Change Authorized by (Software Develop R. Janetzke Date: R. M. Muthu	er):		
<u>Change I</u> : This code change was main that are used to modify the GENTPA These new parameters are called Inha InhalationRate3[cm3/s], InhalationRate3 Stochastic sampling of these parameter constant values listed in Table 11-1 co <u>Change II</u> : This code change was main dcagw.f. The routine appends the co <i>dcf.cum</i> . <u>Change III</u> : This code change was main	<b>em Resolution</b> ( <i>If changes not implemented</i> , de by adding 6 age-specific inhalation rate pa a v1.0 input file <i>gdefault.inp</i> (RINH, Chronic alationRate1[cm3/s], InhalationRate2[cm3/s], ate4[cm3/s], InhalationRate5[cm3/s], and Inh ters is possible, but default values in <i>tpa.inp</i> v of the TPA 4.0 user manual. de by creating a new append file called <i>dcf.cu</i> ntents of <i>gw_cb_ad.dat</i> and <i>gw_pb_ad.dat</i> for adde by modifying write statements in dcagw.ff <i>g_cb_ci.dat</i> , <i>gw_pb_ad.dat</i> , and <i>gw_pb_ci.dat</i>	arameters to <i>tpa.inp</i> breathing (cm3/sec)). alationRate6[cm3/s]. will be set to the <i>m</i> that is created in or each realization to to update the header		
Implemented by: M. Smith Mush G. Date: 3-2-00				
Description of Acceptance Tests: See affached downey	<u>}</u>			
Tested by: Osvaldo Yersado	Date: 3/23/00			

CNWRA Form TOP-5 (01/99)

. ۳ Osvaldo Pensado 3/22/00

**Test name**: Test of changes described in PA-SCR-310 to the gentpa module. **Anticipated start date**: 3/21/00

**Anticipated completion date:** 3/22/00

.

Amount of your time available to perform this test: 16 hr

**Percent of testing time to be spent in process level testing and system level testing (e.g. 50/50):** 20/80

**Output files to be checked**: genv.out, gmedia.out, gw\_cb\_ad.dat, gw\_cb\_ci.dat, gw\_pb\_ad.dat, gw\_pb\_ci.dat, dcf.cum

Input files to be checked for proper data transfer to the program: tpa.inp, gdefault.inp

Disposition of documentation (storage medium, physical location, and access method):

Electronic files are located in Vulcan, at-

/home/opensado/tpa4/test310/

/home/opensado/tpa4/tpa4betaKRun/

Multiple *readme* files are included therein for the easy reading of the computations.

A floppy disk containing the relevant data in the above directories is attached, including also a copy of the scientific notebook documenting the test.

#### Summary of changes described in PA-SCR-310

Change I: Introduction of six inhalation rate parameters in tpa.inp [InhalationRate(1-6)]

- The value of this inhalation rate is mapped into gdefault.inp as the RINH parameter. The value selected is defined by the selection of the age group (ReceptorAgeGroup in tpa.inp).
- Change II: Creation of a new append file dcf.cum containing the data in gw\_cb\_ad.dat and gw\_pb\_ad.dat
- Change III: Update of the header in gw\_cb\_ad.dat, gw\_cb\_ci.dat, gw\_pb\_ad.dat, gw\_pb\_ci.dat

#### **Functional Test Descriptions:**

#### **Process-level tests**:

Run the stand alone codes envine and envie to generate the output files genv.out and gmedia.out. The input file to these stand alone codes defined by the variables in tpa.inp is gdefault.inp. If gdefault.inp is the same for several runs, then these tpa runs must have the same genv.out and gmedia.out files.

#### System-level tests:

Track the mapping of each of the six InhalationRate parameters defined in tpa.inp into gdefault.inp. Verify that the output files by the tpa code genv.out and gmedia.out coincide with the output files generated by the stand-alone codes envine and env.e.

Verify that data in dcf.cum indeed contain single realization data contained in gw\_cb\_ad.dat, gw\_pb\_ad.dat.

Verify that the new header in gw\_cb\_ad.dat, gw\_cb\_ci.dat, gw\_pb\_ad.dat, gw\_pb\_ci.dat does not affect the numerical data.

386 ,

#### **Reasonableness Test Description**:

• .

.

Comparable output files genv.out and gmedia.out must be produced by TPA 4 beta and TPA 4 beta K. The results cannot be identical since data files defining exposition pathways have been updated after the release of TPA 4 beta. The results must be comparable.

Similarly, data in gw\_cb\_ad.dat, gw\_cb\_ci.dat, gw\_pb\_ad.dat, gw\_pb\_ci.dat must be comparable.

#### Test Results

Osvaldo Pensado, 3/22/00

The three changes reported in PA-SCR-310 have been tested. The code tested is TPA 4.0 betaK. The new InhalationRate(1–6) are well mapped from tpa.inp into gdefault.inp. The output files genv.out and gmedia.out are influenced by the selection of this parameter. These files contain comparable data as those generated with TPA 4.0 beta. Differences are due to the update in the data files between beta and beta K versions. These differences have been addressed by Pat LaPlante and are reported elsewhere.

New headers have been added to the files  $gw_cb_ad.dat$ ,  $gw_cb_ci.dat$ ,  $gw_pb_ad.dat$ ,  $gw_pb_ci.dat$ . The headers do not influence the correctness of the data. The data in these files is comparable to the data in these files generated with TPA 4.0 beta. Differences are due to the update in the data files between beta and beta K versions. These differences have been addressed by Pat LaPlante and are reported elsewhere.

Data are appropriately appended to dcf.cum. Single realization data were compared to data in this file with a 100 % agreement, thus indicating that the data in dcf.cum is adequate. The validity of these data rely on the validity of the data in gw\_cb\_ad.dat and gw\_pb\_ad.dat.

In summary, the changes reported in PA-SCR-310 are well implemented.

# SOFTWARE CHANGE REPORT (SCR)

388 /397

SCR No. (Software Developer Assigns): PA-SCR-311	<b>Software Title and Version:</b> TPA 4.0beta	<b>/Project No:</b> 20-1402-762			
Affected Software Module(s), I	Description of Problem(s):				
exec.f					
Exhumed WPs are hardwired to s	subarea 2 and ignore the user's selection	i in the tpa.inp file.			
<b>Change Requested by:</b> J. Weldy Date: 3-7-00	Change Authorized by (Software De R. Janetzke Date: 3-7-00 R Janetyke	veloper):			
<b>Description of Change(s) or Pro</b> <i>justify</i> ):	oblem Resolution (If changes not imple	emented, please			
	Exec.f was modified to honor the user's selection of volcanic model in tpa.inp. Exhymed WPs now appear in the subarea specified by the user.				
Implemented by: R. Janaetzke	<b>Date:</b> 3-9-00				
Description of Acceptance Tests: See attached					
Tested by: Michael Muller Michaels	<b>Date:</b> Mar 28,2000				

CNWRA Form TOP-5 (01/99)

•

.

Task Description:	Ejected Wps are improperly counted and displayed as belonging to subarea 2.
Analyst: Michael Mu	ller
Controlled Version:	TPA Version 4.0beta, Feb 15, 2000. vulcan:/home/janetzke/tpa40beta.
TPA4.0versionO: dire	ectory: vulcan:/net/scratchy1/export/home/janetzke/tpa/dev
Tests:	
-	ScenarioFlag(yes=1,no=0) = 1 ometric,2=Distribution) = 2 yent[] = 1,2, and 8 (CASE 1,2,3)

38

#### **Results**:

~ r

Version Beta:

Ejected WPs are only shown for subarea 2 for all cases. wpsfail.res correct. ebsrel.inp incorrect.

Version O:

Ejected WPs are shown in selected subarea for each case. wpsfail.res correct. ebsrel.inp correct. PASS for all cases. See data outputs from screen\_tpa.out, wpsfail.res, and ebsrel.inp below:

Version Beta:

screen\_tpa.out exec: Welcome to TPA Version 4.0beta

tpa, SubareaOfVolcano[] = 1 CASE 1

\_\_\_\_\_ subarea 1 of 8 realization 1 of 1

exec: calling volcano exec: failed WPs from INITIAL event = 11 at time = 0.0 yr exec: failed WPs from VOLCANIC event = 77 at time = 6407.3 yr \*\*\* failed WPs: 88 out of 1394 \*\*\* 

subarea 2 of 8 realization 1 of 1

exec: failed WPs from INITIAL event = 12 at time = 0.0 yr \*\*\* failed WPs: 12 out of 1542 \*\*\* \*\*\* ejected WPs: 8 ----subarea 8 of 8 realization 1 of 1 exec: failed WPs from INITIAL event = 7 at time = 0.0 yr \*\*\* failed WPs: 7 out of 855 \*\*\* tpa, SubareaOfVolcano[] = 2 CASE 2 subarea 1 of 8 realization 1 of 1 ----exec: calling volcano exec: failed WPs from INITIAL event = 11 at time = 0.0 yr \*\*\* failed WPs: 11 out of 1394 \*\*\* subarea 2 of 8 realization 1 of 1 ----exec: failed WPs from INITIAL event = 12 at time = 0.0 yr exec: failed WPs from VOLCANIC event = 77 at time = 6407.3 yr (includes ejected WPs) \*\*\* failed WPs: 89 out of 1542 \*\*\* \*\*\* ejected WPs: 8 ----subarea 8 of 8 realization 1 of 1 \_\_\_\_\_ exec: failed WPs from INITIAL event = 7 at time = 0.0 yr\*\*\* failed WPs: 7 out of 855 \*\*\* tpa, SubareaOfVolcano[] = 8 CASE 3 ----subarea 1 of 8 realization 1 of 1 exec: calling volcano exec: failed WPs from INITIAL event = 11 at time = 0.0 yr \*\*\* failed WPs: 11 out of 1394 \*\*\* \_\_\_\_\_ subarea 2 of 8 realization 1 of 1 exec: failed WPs from INITIAL event = 12 at time = 0.0 yr \*\*\* failed WPs: 12 out of 1542 \*\*\* \*\*\* ejected WPs: 8

390

subarea		realization			
exec: failed	WPs from	INITIAL even VOLCANIC e out of 855 ***	event = $77 \text{ at}$	$he = 0.0  ext{ yr}$ t time = 6407.3 y	r
wpsfail.res Number of	Failed WPs	by Type of Di	sruptive Event		
Including T	Time of Ever	nt - Values for	Each Vector		
vector	time	Hoorrode	Heaismia	#foult	Higaet

vector	time	#corrode	#seismi	c #fau	lt	#1gact	
unitless	yr	unitless	unitless	unitless		unitless	
1	6.4073E+03	0.0000E+	-00 0.00	00E+00	0.0000E+00	7.7000E+01	

ebsrel.inp, subarea8 selected

6.40726E+03 7.70000E+01 ! sftimev, is conv: volcano fail time [yr] & WPs affected ~

Version O:

exec: Welcome to TPA Version 4.0betaO screen\_tpa.out

tpa, SubareaOfVolcano[] = 1 CASE 1 subarea 1 of 8 realization 1 of 1 \_\_\_\_\_ exec: calling volcano exec: failed WPs from INITIAL event = 0.0 yr 9 at time =\*\*\* failed WPs: 45 out of 1455 \*\*\* \*\*\* ejected WPs: 2 subarea 2 of 8 realization 1 of 1 \_\_\_\_\_ exec: failed WPs from INITIAL event = 9 at time = 0.0 yr \*\*\* failed WPs: 9 out of 1568 \*\*\* \_\_\_\_\_ subarea 8 of 8 realization 1 of 1 \_\_\_\_\_

exec: failed WPs from INITIAL event = 5 at time = 0.0 yr \*\*\* failed WPs: 5 out of 814 \*\*\*

tpa, SubareaOfVolcano[] = 2 CASE 2 subarea 1 of 8 realization 1 of 1 exec: calling volcano exec: failed WPs from INITIAL event = 9 at time = 0.0 yr \*\*\* failed WPs: 9 out of 1455 \*\*\* subarea 2 of 8 realization 1 of 1 exec: failed WPs from INITIAL event = 9 at time = 0.0 yr\*\*\* failed WPs: 45 out of 1568 \*\*\* \*\*\* ejected WPs: 2 -----subarea 8 of 8 realization 1 of 1 exec: failed WPs from INITIAL event = 5 at time = 0.0 yr\*\*\* failed WPs: 5 out of 814 \*\*\* tpa, SubareaOfVolcano[] = 8 CASE 3 \_\_\_\_\_ subarea 1 of 8 realization 1 of 1 exec: calling volcano exec: failed WPs from INITIAL event = 9 at time = 0.0 yr\*\*\* failed WPs: 9 out of 1455 \*\*\* subarea 2 of 8 realization 1 of 1 exec: failed WPs from INITIAL event = 9 at time = 0.0 yr\*\*\* failed WPs: 9 out of 1568 \*\*\* subarea 8 of 8 realization 1 of 1 exec: failed WPs from INITIAL event = 5 at time = 0.0 yr \*\*\* failed WPs: 41 out of 814 \*\*\* \*\*\* ejected WPs: 2

wpsfail.res

۰.

## Number of Failed WPs by Type of Disruptive Event

Including Time of Event - Values for Each Vector

time #corrode vector #seismic #fault #igact unitless unitless unitless unitless yr unitless 1 3.6347E+03 0.0000E+00 0.0000E+00 0.0000E+00 3.6000E+01 ~

ebsrel.inp, subarea8 selected

۰.

÷.,

3.63472E+03 3.40000E+01 ! sftimev, is conv: volcano fail time [yr] & WPs affected

## SOFTWARE CHANGE REPORT (SCR)

354/357

SCR No. (Software Developer Assigns): PA-SCR-313	<b>Software Title and Version:</b> TPA 4.0beta	<b>/Project No:</b> 20-1402-762		
Assigns): PA-SCR-313 TPA 4.0beta 20-1402-762 Affected Software Module(s), Description of Problem(s): 1) DCAGW currently accounts for pluvial conditions by making changes to the calculated DCFs, but does not account for the corresponding changes to the well pumping rate. 2) The switch to pluvial conditions occurs much too early, when the climate definition changes from semi-arid to arid (less than 5000 years), whereas the pluvial DCFs are based on the glacial maximum conditions which don't occur until about 40000 years. 3) The current implementation of the GENII code in DCAGW does not allow the user to modify the leach rates from the soil.				
<b>Change Requested by:</b> J. Weldy Date: 2/4/00	Change Authorized by (Software Dev R. Janetzke Date: 2-4-00 M Muchter	veloper):		
<b>Description of Change(s) or Problem Resolution</b> ( <i>If changes not implemented, please justify</i> ): 1) Implement a pluvial well pumping rate for the 20 km receptor group which is used at the same time that the pluvial DCFs are used. 2) Add a user input parameter to specify the time at which pluvial DCFs and pumping rates are used. 3) Add user input parameters of Kds and soil properties so that the leach rate can be calculated from these parameters and the precipitation rate, irrigation rate, and evapotranspiration rate.				
Implemented by:       Date:         J. Weldy       J. Wuldy       2/4/00         Description of Acceptance Tests:       1. Set the time to switch to pluvial DCFs at a time beyond the calculation time to ensure that the same results are achieved as before the change was implemented.         2. Use a very small pluvial dilution volume and ensure that the dose becomes significantly larger in the year that the switch to pluvial conditions occurs, and then drops back down when the return to current conditions occurs.         3. Use the default data and confirm there are no significant changes between the files gftrans.def and gftrans.inp. Note that there is a factor of two difference between the leach factors for Cl-36 due to differences in sources of data between the old calculation and the new calculation.         4. Change the Kds in Soil for all of the RNs in the tpa.inp file. Ensure that they are all different in the gftrans.inp file.         Tested by:       Mult       Date:				
MICHAEL A. Smith	Date: <u>3-2</u> 7-00			

· · · · ·

#### Attachment 1 PA-SCR-313 TPA Test Plan

<u>Pluvial Test 1</u>: Set the time to switch to pluvial DCFs at a time beyond the calculation time to ensure that the same results are achieved as before the change was implemented.

355/397

Anticipated start date: 3/15/00

Anticipated completion date: 3/24/00

Amount of your time available to perform this test: 2 h

**Percent of your time to be spent in process level testing and system level testing:** 0/100 **Output files to be checked:** rgwsr.tpa

Input files to be checked for proper data transfer to the program: tpa.inp

**Disposition of documentation (storage medium, physical location, and access method):** 250 Mb zip disk #mas1, stored with scientific notebook # 377, with files stored in /testtpa40beta/testpluvial/test1.

**Functional Test Descriptions:** 

-Hand Calculations: postprocessing in rgwsr\_test1.xls

-Process-level tests: none

-System-level tests: Compared rgwsr.tpa results from TPA 4.0betaf and TPA 4.0beta to determine if the addition of the PluvialTimeSwitch parameter affects results when not invoked. The PluvialTimeSwitch was set at 13,000 yr for a 10,000 yr run in TPA 4.0betaf and results were compared with results from a 10,000 yr run in TPA 4.0beta.

Reasonableness Test Description: none

Final Checklist (completed during testing):

-Did the modification substantially change the results? No

-Were TPA 3.3 and TPA 4.0beta compared using corresponding mean values in tpa.inp? Yes

-Which nuclides were monitored to determine reasonableness of results in terms of dose? Summed dose from all radionuclides (rgwsr.tpa).

<u>**Pluvial Test 2:**</u> Use a very small pluvial dilution volume and ensure that the dose becomes significantly larger in the year that the switch to pluvial conditions occurs, and then drops back down when the return to current conditions occurs.

Anticipated start date: 3/15/00

Anticipated completion date: 3/24/00

Amount of your time available to perform this test: 2 h

**Percent of your time to be spent in process level testing and system level testing:** 0/100 **Output files to be checked:** rgwsr.tpa

Input files to be checked for proper data transfer to the program: tpa.inp

**Disposition of documentation (storage medium, physical location, and access method):** 250 Mb zip disk #mas1, stored with scientific notebook # 377, with files stored in

/testtpa40beta/testpluvial/test2.

**Functional Test Descriptions:** 

-Hand Calculations: postprocessing in rgwsr\_test2.xls

-Process-level tests: none

-System-level tests: Set PluvialPumpingRateAtReceptorGroup20km to a very low value (6.215) so that when the model switched to pluvial conditions the dilution rate would decrease by

3561

about  $10^6$  times that of the default value (6.215e6). Decreasing dilution volume acts to increase dose, so it would be clearly evident by viewing the TPA 4.0betaf output exactly when the switch to pluvial conditions occurred. The PluvialSwitchTime was set to 40,000 yr.

Reasonableness Test Description: none

· · · · •

Final Checklist (completed during testing):

-Did the modification substantially change the results? No

- -Were TPA 3.3 and TPA 4.0beta compared using corresponding mean values in tpa.inp? No, this function is not available in TPA 3.3.
- -Which nuclides were monitored to determine reasonableness of results in terms of dose? Summed dose from all radionuclides (rgwsr.tpa).

<u>Pluvial Test 3</u>: Use the default data and confirm there are no significant changes between the files gftrans.def and gftrans.inp. Note that there is a factor of two difference between the leach factors for <sup>36</sup>Cl due to differences in sources of data between the old calculation and the new calculation.

Anticipated start date: 3/15/00

Anticipated completion date: 3/24/00

Amount of your time available to perform this test: 2 h

**Percent of your time to be spent in process level testing and system level testing:** 0/100 **Output files to be checked:** gftrans.inp

Input files to be checked for proper data transfer to the program: gftrans.def Disposition of documentation (storage medium, physical location, and access method): 250 Mb zip disk #mas1, stored with scientific notebook # 377, with files stored in /testtpa40beta/testpluvial/test3.

**Functional Test Descriptions:** 

-Hand Calculations: postprocessing in gftrans\_test3.xls

-Process-level tests: none

•System-level tests: Run TPA 4.0betaf and compare gftrans.def and gftrans.inp for significant changes. All leaching factor values changed < 10%, except for Cl (~90%), which was expected to have a greater change due to a new calculation methodology.</p>

Reasonableness Test Description: none

Final Checklist (completed during testing):

-Did the modification substantially change the results? No

-Were TPA 3.3 and TPA 4.0beta compared using corresponding mean values in tpa.inp? Yes

-Which nuclides were monitored to determine reasonableness of results in terms of dose? All radionuclides reported in gftrans.inp.

<u>**Pluvial Test 4:**</u> Change the Kds in soil for all of the radionuclides in the tpa.inp file. Ensure that they are all different in the gftrans.inp file.

Anticipated start date: 3/15/00

Anticipated completion date: 3/24/00

Amount of your time available to perform this test: 2 h

Percent of your time to be spent in process level testing and system level testing: 0/100

Output files to be checked: gftrans.inp

Input files to be checked for proper data transfer to the program: gftrans.def Disposition of documentation (storage medium, physical location, and access method): 250 Mb zip disk #mas1, stored with scientific notebook # 377, with files stored in /testtpa40beta/testpluvial/test4. 397/197

**Functional Test Descriptions:** 

ः **•्रै**\*

-Hand Calculations: postprocessing in gftrans\_test4.xls

-Process-level tests: none

-System-level tests: Change all KD\_Soil\_... parameter values in tpa.inp and determine if these changes are noted in gftrans.inp.

Reasonableness Test Description: none

Final Checklist (completed during testing):

-Did the modification substantially change the results? No

-Were TPA 3.3 and TPA 4.0beta compared using corresponding mean values in tpa.inp? No, this function is not available in TPA 3.3.

-Which nuclides were monitored to determine reasonableness of results in terms of dose? All radionuclides reported in gftrans.inp.