HEALTH QUARTERLY STATEMENT

AS OF SEPTEMBER 30, 2021 OF THE CONDITION AND AFFAIRS OF THE

UnitedHealthcare of New England, Inc.

NAIC Group	p Code <u>0707</u> <u>0707</u> (Current) (Prior		de <u>95149</u> Employer's I	ID Number08	-0413469
Organized under the Laws of			State of Domicile or Port of E	Entry	RI
Country of Domicile		United States	of America		
Licensed as business type:		Health Meintenanc	e Organization		
Is HMO Federally Qualified? Yes [] N¤[X]				
Incorporated/Organized	11/14/1984		Commenced Business		12/27/1984
Statutory Home Office			the second se	Wanwick, RI, US 02	
	(Street and Numb	er)	(City or	Town, State, Count	iry and Zip Code)
Main Administrative Office		9800 Health Care La (Street and I			
	onka, MN, US 55343	· · · · · · · · · · · · · · · · · · ·		952-97 <u>9-61</u>	
(City or Town, S	State, Country and Zip Code	•)	(A	rea Code) (Telepho	
	D Heelth Care Lane, MN006 Street and Number or P.O. I		(City or	Minnetonika, MN, L Town, State, Court	
Primary Location of Books and Recor		-	Ine. MN008-W500		
		(Street and		952-979-61	89
	onka, MN, US 55343 State, Country and Zip Code	e)	(A	rea Code) (Telepho	
Internet Website Address		www.unitedhe	incare.com		
Statutory Statement Contact	A IIW	Granrud		952-97	/9-6169
_	(Na	me)		(Area Code) (Tel 952-931-46	lephone Number) 51
the second se	granrud@uhc.com 5-mail Address)			(FAX Numb	
		OFFIC	ERS		
Chief Executive Officer					Peter Marshall GB
President	Elizabeth Corkum V	Minsor#	Chief Financial Officer	Pete	r Alexander Sammer #
Patrice Evelyn Cooper, Vice Pr	esident Nedicald	ОТН	ER		
		Nyle Brent Cotlingt	on, Vice President	Heather Ans	istasia Lang, Assistant Secretary
Jeseka Lingit Zuse, Aseka		DIRECTORS O		,	
Petrice Evelyn Co	oper		el <u>Snyder</u>	Ekz	abeth Corkum Winsor #
		Λ is)		
State of Minnesot		anut of	T	State of County of	
County of he he he		Harris			
above, all of the herein described as: this statement, together with related of the condition and affairs of the sai completed in accordance with the M that state rules or regulations require	ests were the absolute prop multis, schedules and exp ld reporting entity as of the NC Annual Statement Instru- differences in reporting nor a disks distribution by the	enty of the said reporting lignations therein contains reporting period stated all actions and Accounting Pri t related to accounting pri tracelled officers also include	entity, free and clear from any d, annexed or referred to, is a pove, and of its income and d actices and procedures manu clices and procedures, accor unles the valated charasynaptic	y liens or claims the a full and true states (aduations therefror rai except to the axt rding to the best of i no electronic filma y	and that on the reporting period stated reon, except as herein stated, and that ment of all the assets and liabilities and n for the period ended, and have been ant that: (1) state law may differ; or. (2) heir information, knowledge and belief, with the NAIC, when required, that is an d by various regulators in ileu of or in
Heather Anastasia Lan Assistant Secretary	9	Elizabeth Con Press			Peter Alexander Semmer Chief Financial Officer
Subscribed and swom to b Subscribed and swom to b Subscribed and swom to b day of UC BLECCA BRENDA LOUI Notary Pu Minnesso My Commission Jan 31, 2	ISE RYAN Iblic sta n Expires	Subscribed and s day OUCL	of Arrows 200 INF Definition of the second	_	**************
		00	NMECHIN		

	ASSETS										
	Current Statement Date										
		1	2	3	December 31						
		Assets	Nonadmitted Assets	Net Admitted Assets (Cols. 1 - 2)	Prior Year Net Admitted Assets						
1	Bonds										
1.			0	272,404,909							
2.	Stocks:										
	2.1 Preferred stocks				0						
	2.2 Common stocks	0	0	0	0						
3.	Mortgage loans on real estate:										
	3.1 First liens	0	0	0	0						
	3.2 Other than first liens	0	0	0	0						
4.	Real estate:				_						
ч.											
	4.1 Properties occupied by the company (less \$0										
	encumbrances)	0	0	0	0						
	4.2 Properties held for the production of income (less										
	\$0 encumbrances)	0	0	0	0						
	4.3 Properties held for sale (less \$0										
	encumbrances)	0	0	0	0						
-											
5.	Cash (\$(261,998)), cash equivalents										
	(\$151,462,850) and short-term										
	investments (\$0)										
6.	Contract loans (including \$	0	0	0	0						
7.	Derivatives	0	0	0	0						
8.	Other invested assets				0						
	Receivables for securities				0						
9. 10	Securities lending reinvested collateral assets										
10.											
11.	Aggregate write-ins for invested assets										
12.	Subtotals, cash and invested assets (Lines 1 to 11)		0								
13.	Title plants less \$0 charged off (for Title insurers										
	only)	0	0	0	0						
14.	Investment income due and accrued	1,522,128	0	1,522,128	1,596,674						
15.	Premiums and considerations:			, ,	, ,						
10.	15.1 Uncollected premiums and agents' balances in the course of collection	20 264 249	201 990	20 572 269	27 096 426						
	15.2 Deferred premiums, agents' balances and installments booked but										
	deferred and not yet due (including \$0										
	earned but unbilled premiums)	0	0	0	0						
	15.3 Accrued retrospective premiums (\$2,325,960) and										
	contracts subject to redetermination (\$46,622,385)		0								
16.	Reinsurance:	, ,		, ,	, ,						
10.	16.1 Amounts recoverable from reinsurers	183 850	0		286 777						
	16.2 Funds held by or deposited with reinsured companies			0	0						
	16.3 Other amounts receivable under reinsurance contracts										
17.	Amounts receivable relating to uninsured plans										
18.1	Current federal and foreign income tax recoverable and interest thereon	0	0	0	2,614,091						
18.2	Net deferred tax asset		0		2,805,020						
19.	Guaranty funds receivable or on deposit			0	0						
20.	Electronic data processing equipment and software			0	0						
20.	Furniture and equipment, including health care delivery assets	0	0		0						
∠1.		~	_		_						
	(\$										
22.	Net adjustment in assets and liabilities due to foreign exchange rates	0	0		0						
23.	Receivables from parent, subsidiaries and affiliates										
24.	Health care (\$		1,879,072								
25.	Aggregate write-ins for other than invested assets			0							
26.	Total assets excluding Separate Accounts. Segregated Accounts and										
	Protected Cell Accounts (Lines 12 to 25)		2, 199,624								
27.	From Separate Accounts, Segregated Accounts and Protected Cell										
	Accounts	0	0	0	0						
28.	Total (Lines 26 and 27)	567,352,845	2,199,624	565,153,221	473,586,044						
	DETAILS OF WRITE-INS										
1101.											
1102.											
1103.				-							
1198.	Summary of remaining write-ins for Line 11 from overflow page	0	0	0	0						
1199.	Totals (Lines 1101 through 1103 plus 1198)(Line 11 above)	0	0	0	0						
2501.	Prepaid Expenses			0	0						
2502.	· ·										
2503.											
2598.	Summary of remaining write-ins for Line 25 from overflow page				0						
2599.	Totals (Lines 2501 through 2503 plus 2598)(Line 25 above)	350	350	0	0						

ASSETS

LIABILITIES, CAPITAL AND SURPLUS

r			Current Period	, 	Prior Year
	-	1	2	3	4
		Covered	Uncovered	Total	Total
	Claims unpaid (less \$				
	Accrued medical incentive pool and bonus amounts				
	Unpaid claims adjustment expenses	1,296,711	0	1,296,711	1, 156, 247
4.	Aggregate health policy reserves, including the liability of				
	\$	40,000,577		40,000,577	00 454 074
	Health Service Act				
	Aggregate life policy reserves				
	Property/casualty unearned premium reserve				
	Aggregate health claim reserves				
	Premiums received in advance				
	General expenses due or accrued		0		8,792,666
	Current federal and foreign income tax payable and interest thereon				_
	(including \$0 on realized gains (losses))				
	Net deferred tax liability				
	Ceded reinsurance premiums payable				
	Amounts withheld or retained for the account of others				
	Remittances and items not allocated	41,154	0	41,154	
	Borrowed money (including \$0 current) and				
	interest thereon \$0 (including				
	\$0 current)			0	
	Amounts due to parent, subsidiaries and affiliates				
	Derivatives		0		0
	Payable for securities				710,000
	Payable for securities lending	0	0	0	0
19.	Funds held under reinsurance treaties (with \$0				
	authorized reinsurers, \$0 unauthorized				
	reinsurers and \$0 certified reinsurers)	0	0	0	0
20.	Reinsurance in unauthorized and certified (\$0)				
	companies				0
21.	Net adjustments in assets and liabilities due to foreign exchange rates	0	0		0
22.	Liability for amounts held under uninsured plans		0	13, 197, 561	4,890,749
	Aggregate write-ins for other liabilities (including \$				
	current)				
24.	Total liabilities (Lines 1 to 23)		0		
	Aggregate write-ins for special surplus funds				0
	Common capital stock				5,862,835
	Preferred capital stock			0	0
	Gross paid in and contributed surplus				
	Surplus notes				0
	Aggregate write-ins for other than special surplus funds			0	0
31.	Unassigned funds (surplus)	XXX	XXX		
32.	Less treasury stock, at cost:				
	32.10 shares common (value included in Line 26				
	\$0)	XXX	XXX	0	0
	32.20 shares preferred (value included in Line 27				
					0
33.	Total capital and surplus (Lines 25 to 31 minus Line 32)	XXX	XXX		204,411,638
34.	Total liabilities, capital and surplus (Lines 24 and 33)	XXX	XXX	565,153,221	473,586,044
	DETAILS OF WRITE-INS				
2301.	Dividend Declared Payable		0		0
2302.	Unclaimed Property		0		
2303.					
2398.	Summary of remaining write-ins for Line 23 from overflow page	0	0	0	0
	Totals (Lines 2301 through 2303 plus 2398)(Line 23 above)	75,062,372	0	75,062,372	12,442
2501.		xxx			
2502.		xxx			
2503.					
	Summary of remaining write-ins for Line 25 from overflow page	xxx		0	0
	Totals (Lines 2501 through 2503 plus 2598)(Line 25 above)	XXX	XXX	0	0
3001.		XXX			
3002.		2004			
3003.		XXX			
	Summary of remaining write-ins for Line 30 from overflow page				0
	Totals (Lines 3001 through 3003 plus 3098)(Line 30 above)	XXX	XXX	0	0

STATEMENT OF REVENUE AND EXPENSES

	STATEMENT OF REV	Current Year To Date		Prior Year To Date	Prior Year Ended December 31
		1 Uncovered	2 Total	3 Total	4 Total
1.	Member Months				1,984,860
2.	Net premium income (including \$0 non-health			, ,	
	premium income)	xxx	1,229,440,716		1,460,338,132
3.	Change in unearned premium reserves and reserve for rate credits				
4.	Fee-for-service (net of \$				0
5.	Risk revenue				0
6.	Aggregate write-ins for other health care related revenues				0
7.	Aggregate write-ins for other non-health revenues				
8.	Total revenues (Lines 2 to 7)	XXX	1,212,431,944	1,054,337,958	1,433,651,095
9.	Hospital and Medical: Hospital/medical benefits	0	862 000 004	702 622 229	1 005 260 695
9. 10.	Other professional services				
10.	Outside referrals				
12.	Emergency room and out-of-area				
13.	Prescription drugs				
14.	Aggregate write-ins for other hospital and medical				0
15.	Incentive pool, withhold adjustments and bonus amounts				
16.	Subtotal (Lines 9 to 15)				1, 191, 136, 381
	Less:				
17.	Net reinsurance recoveries				
18.	Total hospital and medical (Lines 16 minus 17)	0	1,008,810,214		1, 187, 529, 163
19.	Non-health claims (net)	0	0	0	0
20.	Claims adjustment expenses, including \$29, 153,609 cost				
	containment expenses				
21.	General administrative expenses	0			
22.	Increase in reserves for life and accident and health contracts				
	(including \$0 increase in reserves for life only)				0
23.	Total underwriting deductions (Lines 18 through 22)				1,369,510,705
24.	Net underwriting gain or (loss) (Lines 8 minus 23) Net investment income earned				
25.		0			
26.	Net realized capital gains (losses) less capital gains tax of \$	0	103 624	456	
27	Net investment gains (losses) (Lines 25 plus 26)				
28.	Net gain or (loss) from agents' or premium balances charged off [(amount			1,000,101	
	recovered \$				
	(amount charged off \$	0	(232,882)		(347,345)
29.	Aggregate write-ins for other income or expenses	0	0		(31)
30.	Net income or (loss) after capital gains tax and before all other federal				
	income taxes (Linés 24 plus 27 plus 28 plus 29)				
31.	с С	XXX			
32.	Net income (loss) (Lines 30 minus 31)	XXX	68,800,286	38,402,461	49,489,810
0004	DETAILS OF WRITE-INS				
0601.					
0602.					
0603.					
0698.	Summary of remaining write-ins for Line 6 from overflow page		0	0	0
0699.	Totals (Lines 0601 through 0603 plus 0698)(Line 6 above)	XXX		•	0
0701.					
0702.					
0703.					
0798.	Summary of remaining write-ins for Line 7 from overflow page				0
0799.	Totals (Lines 0701 through 0703 plus 0798)(Line 7 above)	XXX	0	0	0
1401.					
1402.					
1403			<u>├</u>		
1498.	Summary of remaining write-ins for Line 14 from overflow page			0	0
1499.	Totals (Lines 1401 through 1403 plus 1498)(Line 14 above)	0	0	0	0
2901.		0	0		(31)
2902.			<u> </u>		
2903					
2998.	Summary of remaining write-ins for Line 29 from overflow page				0
2999.	Totals (Lines 2901 through 2903 plus 2998)(Line 29 above)	0	0	(32)	(31)

STATEMENT OF REVENUE AND EXPENSES (Continued)

	STATEMENT OF REVENUE AND EX			3
		Current Year to Date	Prior Year to Date	Prior Year Ended December 31
	CAPITAL AND SURPLUS ACCOUNT			
33.	Capital and surplus prior reporting year	204,411,638	163, 161, 782	
34.	Net income or (loss) from Line 32	68,800,286		49,489,810
35.	Change in valuation basis of aggregate policy and claim reserves	0	0	0
36.	Change in net unrealized capital gains (losses) less capital gains tax of \$	(2,939)		
37.	Change in net unrealized foreign exchange capital gain or (loss)	0	0	0
38.	Change in net deferred income tax		(1,371,293)	(1,639,940)
39.	Change in nonadmitted assets	(183,679)	9,601,040	9,347,146
40	Change in unauthorized and certified reinsurance	0	0	0
41.	Change in treasury stock	0	0	0
42.	Change in surplus notes	0	0	0
43.	Cumulative effect of changes in accounting principles	0	0	0
44.	Capital Changes:			
	44.1 Paid in	0	0	0
	44.2 Transferred from surplus (Stock Dividend)	0	0	0
	44.3 Transferred to surplus	0	0	0
45.	Surplus adjustments:			
	45.1 Paid in	0	0	0
	45.2 Transferred to capital (Stock Dividend)	0	0	0
	45.3 Transferred from capital	0	0	0
46.	Dividends to stockholders	0	(5,000,000)	(16,000,000)
47.	Aggregate write-ins for gains or (losses) in surplus	(75,000,000)	0	0
48.	Net change in capital & surplus (Lines 34 to 47)	(6,131,838)	41,656,574	41,249,856
49.	Capital and surplus end of reporting period (Line 33 plus 48)	198,279,800	204,818,356	204,411,638
	DETAILS OF WRITE-INS			
4701.	Dividend Declared	(75,000,000)	0	0
4702.				
4703.				
4798.	Summary of remaining write-ins for Line 47 from overflow page	0	0	0
4799.	Totals (Lines 4701 through 4703 plus 4798)(Line 47 above)	(75,000,000)	0	0

CASH FLOW

	1 Current Year To Date	2 Prior Year	3 Prior Year Ended
	TO Date	To Date	December 31
Cash from Operations			
	1,216,330,781	1,094,121,600	1,464,662,897
2. Net investment income	5,656,552	5,478,370	6,902,136
3. Miscellaneous income	0	0	0
4. Total (Lines 1 to 3)	1,221,987,333	1,099,599,970	1,471,565,033
5. Benefit and loss related payments	1,027,365,271		1,150,211,072
6. Net transfers to Separate Accounts, Segregated Accounts and Protected Cell Accounts	0	0	0
7. Commissions, expenses paid and aggregate write-ins for deductions			
8. Dividends paid to policyholders	0	0	0
9. Federal and foreign income taxes paid (recovered) net of \$0 tax on capital			
gains (losses)	8,613,909	19,309,983	24,336,983
10. Total (Lines 5 through 9)	1,152,927,393	1,016,031,013	1,359,494,662
11. Net cash from operations (Line 4 minus Line 10)	69,059,940	83,568,957	112,070,371
Cash from Investments 12. Proceeds from investments sold, matured or repaid:			
12.1 Bonds	30 487 841	26,336,944	37 432 543
12.2 Stocks			
12.3 Mortgage loans			
12.4 Real estate			
12.5 Other invested assets		0	0
12.6 Net gains or (losses) on cash, cash equivalents and short-term investments			
12.7 Miscellaneous proceeds	192,383	0	710,000
12.8 Total investment proceeds (Lines 12.1 to 12.7)		-	*
13. Cost of investments acquired (long-term only):	00,000,700	00,007,700	07 000 704
13.1 Bonds			
13.2 Stocks			713,678,491
13.3 Mortgage loans			
13.4 Real estate	0	0	0
13.5 Other invested assets		0	0
13.6 Miscellaneous applications	0	0	0
13.7 Total investments acquired (Lines 13.1 to 13.6)	39,989,763	743,966,254	800,685,285
14. Net increase (or decrease) in contract loans and premium notes	0	0	0
15. Net cash from investments (Line 12.8 minus Line 13.7 and Line 14)	(9,309,539)	29,835,732	(15,077,700)
Cash from Financing and Miscellaneous Sources 16. Cash provided (applied):			
	0	0	
16.1 Surplus notes, capital notes		0	
16.2 Capital and paid in surplus, less treasury stock		0	0
16.3 Borrowed funds		0	0
16.4 Net deposits on deposit-type contracts and other insurance liabilities			0
16.5 Dividends to stockholders			
16.6 Other cash provided (applied)	2,898,512	16,380,169	261,535
17. Net cash from financing and miscellaneous sources (Line 16.1 through Line 16.4 minus Line 16.5 plus Line 16.6)	2,898,512	11,380,169	(15,738,465
RECONCILIATION OF CASH, CASH EQUIVALENTS AND SHORT-TERM INVESTMENTS			
18. Net change in cash, cash equivalents and short-term investments (Line 11, plus Lines 15 and 17)			
19. Cash, cash equivalents and short-term investments:			
19.1 Beginning of year		7,297,733	
19.2 End of period (Line 18 plus Line 19.1)	151,200,852	132,082,591	88,551,939
lote: Supplemental disclosures of cash flow information for non-cash transactions:	75 000 000	0	(

Note: Supplemental disclosures of cash flow information for non-cash transactions:			
20.0001. Accrual of dividend declared per SSAP 72	75,000,000	0	0
	•		

EXHIBIT OF PREMIUMS, ENROLLMENT AND UTILIZATION

		Compre (Hospital &	hensive	4	5	6	7	8	9	10
	Total	2 Individual	3 Group	Medicare Supplement	Vision Only	Dental Only	Federal Employees Health Benefit Plan	Title XVIII Medicare	Title XIX Medicaid	Other
Total Members at end of:										l
1. Prior Year				0	0	0	0			(
2. First Quarter		23		0	0	0	0			
3. Second Quarter				0	0	0	0			·(
4. Third Quarter		23		0	0	0	0			(
5. Current Year	0	0	0	0	0	0	0	0	0	(
6. Current Year Member Months	1,600,882	209	7,502	0	0	0	0	729,536	863,635	
Total Member Ambulatory Encounters for Period:										1
7 Physician	1,858,634			0	0	0	0	1, 173, 254	678,500	(
8. Non-Physician		21	169	0	0	0	0	604,005	378,321	(
9. Total	2,841,150	166	6,904	0	0	0	0	1,777,259	1,056,821	
10. Hospital Patient Days Incurred	77,725	3	163	0	0	0	0	59,264	18,295	
11. Number of Inpatient Admissions	15,361	1	32	0	0	0	0	10, 168	5,160	
12. Health Premiums Written (a)	1,233,801,048		3,725,231	0	0	0	0	716,526,656		
13. Life Premiums Direct	0	0	0	0	0	0	0	0	0	
14. Property/Casualty Premiums Written	0	0	0	0	0	0	0	0	0	
15. Health Premiums Earned	1,216,766,962		3,683,534	0	0	0	0	715,146,286	497,848,560	
16. Property/Casualty Premiums Earned	0	0	0	0	0	0	0	0	0	
17. Amount Paid for Provision of Health Care Services	1,029,191,464		2,949,397	0	0	0	0	606,719,875	419,466,139	ļ
 Amount Incurred for Provision of Health Care Services a) For health premiums written: amount of Medicare Title XVIII exempt from state taxes or fees \$ 	1,011,351,136	47,761	3,182,985	0	0	0	0	597,201,434	410,918,956	(

 \sim

CLAIMS UNPAID AND INCENTIVE POOL, WITHHOLD AND BONUS (Reported and Unreported)

Aging Analysis of Unpaid Claims							
1	2	3	4	5	6	7	
Account	1 - 30 Days	31 - 60 Days	61 - 90 Days	91 - 120 Days	Over 120 Days	Total	
Claims Unpaid (Reported)							
0299999 Aggregate accounts not individually listed-uncovered		0	0	٥	0		
0399999 Aggregate accounts not individually listed-covered	56,337,915	3,694,976	1,373,175	581,202	2,736,153	64,723,421	
0499999 Subtotals	56,337,915	3,694,976	1,373,175			64,723,421	
0599999 Unreported claims and other claim reserves	30,337,913	3,094,970	1,3/3,1/3	301,202	2,730,133	86,862,733	
0699999 Total amounts withheld						1,510,968	
0799999 Total claims unpaid						153,097,122	
0899999 Accrued medical incentive pool and bonus amounts							
Uosasas Accrued medical incentive pool and bonus amounts						11,011,011	

UNDERWRITING AND INVESTMENT EXHIBIT

ANALYSIS OF CLAIMS UNPAID - PRIOR YEAR - NET OF REINSURANCE

		Claims Paid Liability			5	6
	Year to		End of Curr	ent Quarter		
	1	2	3	4		
			•			Estimated Claim
	On	â	On	0	Claims Incurred in	Reserve and
	Claims Incurred Prior	On	Claims Unpaid	On	Prior Years	Claim Liability
Line of Business	to January 1 of Current Year	Claims Incurred During the Year	Dec. 31 of Prior Year	Claims Incurred During the Year	(Columns 1 + 3)	December 31 of Prior Year
Line of Business	Current Year	During the Year	of Prior Year	During the Year	(Columns + 3)	Prior Year
1. Comprehensive (hospital and medical)						
2. Medicare Supplement	0	0	0	0	0	0
			<u>^</u>	_	0	0
3. Dental Only	0	0	0	0	0	0
4. Vision Only	0	0	0	0	0	0
5. Federal Employees Health Benefits Plan	0	0	0	0	0	0
6. Title XVIII - Medicare					65,814,001	
					10 007 010	
7 Title XIX - Medicaid			2,594,771			
8. Other health	0	0	0	0	0	0
9. Health subtotal (Lines 1 to 8)			2.858.689	150,097,084		
	, , , ,				, , ,	,
10. Healthcare receivables (a)			0		2,458,245	
11. Other non-health	0	0	0	0	0	0
12. Medical incentive pools and bonus amounts						
		1,009,100			20,451,870	
13. Totals (Lines 9-10+11+12)	126,680,987	870,549,645	6,021,182	154,817,234	132,702,169	149,258,834
		,,	, ,	, ,	- , ,	-, -,

(a) Excludes \$0 loans or advances to providers not yet expensed.

NOTES TO FINANCIAL STATEMENTS

1. SUMMARY OF SIGNIFICANT ACCOUNTING POLICIES AND GOING CONCERN

A. Accounting Practices

UnitedHealthcare of New England, Inc. (the "Company") is a wholly owned subsidiary of United HealthCare Services, Inc. ("UHS"), with UnitedHealth Group Incorporated as its ultimate parent. The Company is licensed as a health maintenance organization ("HMO") in Rhode Island by the Rhode Island Department of Business Regulation ("the Department") and is also licensed in four additional states. The Company offers comprehensive commercial products, Medicare plans, and has contracts in the State of Rhode Island (the "State") to offer Medicaid plans.

The statutory basis financial statements of the Company are presented on the basis of accounting practices prescribed or permitted by the Department.

The Department recognizes only statutory accounting practices prescribed or permitted by the State for determining and reporting the financial condition and results of operations of a HMO, for determining its solvency under Rhode Island Insurance Law. The State prescribes the use of the National Association of Insurance Commissioners' ("NAIC") Accounting Practices and Procedures manual ("NAIC SAP") in effect for the accounting periods covered in the statutory basis financial statements.

No significant differences exist between the practices prescribed or permitted by the State and the NAIC SAP which materially affect the statutory basis net income and capital and surplus, as illustrated in the table below:

					September 30,	December 31,
		SSAP #	F/S Page #	F/S Line #	2021	2020
Net	Income					
(1)	Company state basis (Page 4, Line 32, Columns 2 & 4)	XXX	XXX	XXX	\$ 68,800,286	\$ 49,489,810
(2)	State prescribed practices that are an increase/(decrease) from NAIC SAP: Not Applicable				- -	
(3)	State permitted practices that are an increase/(decrease) from NAIC SAP:					
	Not Applicable					
(4)	NAIC SAP (1 - 2 - 3 = 4)	XXX	XXX	XXX	\$ 68,800,286	\$ 49,489,810
Сар	ital and Surplus					
(5)	Company state basis (Page 3, Line 33, Columns 3 & 4)	XXX	XXX	XXX	\$ 198,279,800	\$ 204,411,638
(6)	State prescribed practices that are an increase/(decrease) from NAIC SAP:					
	Not Applicable				-	-
(7)	State permitted practices that are an increase/(decrease) from NAIC SAP:					
(0)	Not Applicable	2007	2007	2004	-	-
(8)	NAIC SAP (5 - 6 - 7 = 8)	XXX	XXX	XXX	\$ 198,279,800	<u>\$204,411,638</u>

B. Use of Estimates in the Preparation of the Statutory Basis Financial Statements

No significant change.

C. Accounting Policy

- (1) No significant change.
- (2) The Company does not have any mandatory convertible securities or Investment Analysis Office of the NAIC identified funds (i.e.: exchange traded funds or bond mutual funds) in its bond portfolio.

(3-5) No significant change.

(6) U.S. government and agency securities and corporate debt securities include loan-backed securities (mortgage-backed securities and asset-backed securities), which are valued using the retrospective adjustment methodology. Prepayment assumptions for the determination of the book/adjusted carrying value, commonly referred to as amortized cost, of loan-backed securities are based on a three-month constant prepayment rate history obtained from external data source vendors. The Company's investment policy limits investments in nonagency residential mortgage-backed securities, including home equity and sub-prime mortgages, to 10% of total cash and invested assets. Total combined investments in mortgage-backed securities and asset-backed securities cannot exceed more than 30% of total cash and invested assets.

(7-13) No significant change.

D. Going Concern

The Company has the ability and will continue to operate for a period of time sufficient to carry out its commitments, obligations and business objectives.

2. ACCOUNTING CHANGES AND CORRECTIONS OF ERRORS

No significant change.

3. BUSINESS COMBINATIONS AND GOODWILL

A–D. No significant change.

4. DISCONTINUED OPERATIONS

A. Discontinued Operation Disposed of or Classified as Held for Sale

(1-4) No significant change.

- B. Change in Plan of Sale of Discontinued Operations Not applicable.
- C. Nature of any Significant Continuing Involvement with Discontinued Operations after Disposal Not applicable.
- D. Equity Interest Retained in the Discontinued Operation after Disposal Not applicable.

5. INVESTMENTS

A. Mortgage Loans, including Mezzanine Real Estate Loans

Not applicable.

B. Debt Restructuring

Not applicable.

C. Reverse Mortgages

Not applicable.

D. Loan-Backed Securities

- (1) U.S. government and agency securities and corporate debt securities include loan-backed securities (mortgage-backed securities and asset-backed securities), which are valued using the retrospective adjustment methodology. Prepayment assumptions for the determination of the book/adjusted carrying value, commonly referred to as amortized cost, of loan-backed securities are based on a three-month constant prepayment rate history obtained from external data source vendors.
- (2) The Company did not recognize any other-than-temporary impairments ("OTTIs") on loan-backed securities as of September 30, 2021.
- (3) The Company did not have any loan-backed securities with OTTIs to report by CUSIP as of September 30, 2021.

(4) The following table illustrates the fair value, gross unrecognized unrealized losses, and length of time that the loan-backed securities have been in a continuous unrecognized unrealized loss position as of September 30, 2021 and December 31, 2020:

		mber 30, 2021
The aggregate amount of unrealized losses:		
1. Less than 12 months	\$	392,689
2. 12 months or longer		546
The aggregate related fair value of securities with unrealized losses:		
1. Less than 12 months		27,187,417
2. 12 months or longer		1,407,028
	Decei	mber 31, 2020
The aggregate amount of unrealized losses:		
1. Less than 12 months	\$	20,824
2. 12 months or longer		24,036
The aggregate related fair value of securities with unrealized losses:		
1. Less than 12 months		9,965,259
2. 12 months or longer		3,741,447

- (5) The Company believes that it will continue to collect timely the principal and interest due on its loan-backed securities that have an amortized cost in excess of fair value. The unrealized losses were primarily caused by interest rate changes and not by unfavorable changes in the credit quality associated with these securities that impacted the assessment on collectability of principal and interest. At each reporting period, the Company evaluates available-for-sale debt securities for any credit-related impairment when the fair value of the investment is less than its amortized cost. The Company evaluated the expected cash flows, the underlying credit quality and credit ratings of the issuers, and the potential economic impacts of COVID-19 on the issuers, noting no significant credit deterioration since purchase. As of September 30, 2021, the unrealized loss on any security that the Company classified as intent to sell was not material to the Company's investment portfolio. Any other securities in an unrealized loss position as of September 30, 2021, the Company considers to be temporary.
- E. Dollar Repurchase Agreements and/or Securities Lending Transactions Not applicable.
- F. Repurchase Agreements Transactions Accounted for as Secured Borrowing Not applicable.
- **G.** Reverse Repurchase Agreements Transactions Accounted for as Secured Borrowing Not applicable.
- H. Repurchase Agreements Transactions Accounted for as a Sale Not applicable.
- I. Reverse Repurchase Agreements Transactions Accounted for as a Sale Not applicable.
- J. Real Estate Not applicable.
- K. Low-Income Housing Tax Credits Not applicable.
- L. Restricted Assets No significant change.
- M. Working Capital Finance Investments Not applicable.
- N. Offsetting and Netting of Assets and Liabilities

The Company does not have any offsetting or netting of assets and liabilities as it relates to derivatives, repurchase and reverse repurchase agreements, and securities borrowing and securities lending activities.

O. 5GI Securities

The Company does not have any investments with an NAIC designation of 5GI as of September 30, 2021 and December 31, 2020.

- P. Short Sales Not applicable.
- **Q.** Prepayment Penalty and Acceleration Fees No significant change.

R. Reporting Entity's Share of Cash Pool by Asset Type

The Company's investment in the qualified cash pool balance is \$137,260,053 and \$72,069,395 as of September 30, 2021 and December 31, 2020, respectively. The following table presents the percent share distribution by asset type of the total qualified cash pool balance as of September 30, 2021:

Asset Type	Percent Share
(1) Cash	-
(2) Cash Equivalents	55%
(3) Short-Term Investments	45%
(4) Total	100%

6. JOINT VENTURES, PARTNERSHIPS, AND LIMITED LIABILITY COMPANIES

A-B. No significant change.

7. INVESTMENT INCOME

A–B. No significant change.

8. DERIVATIVE INSTRUMENTS

A-B. Not applicable.

9. INCOME TAXES

- **A–C.** No significant change.
- D. The ratio between the provision for federal income taxes incurred and net income before federal income taxes and net realized capital gains has changed from the prior year primarily due to the annual health insurer fee ("HIF") under Section 9010 of the Patient Protection and Affordable Care Act ("ACA"). In 2020, the HIF expense of \$24,707,253 was included in the statutory basis statements of operations but was non-deductible for income tax purposes. In accordance with the HIF repeal in January 2021, no HIF will be included in the statutory basis statements of operations in 2021 or thereafter.
- E-I. No significant change.

10. INFORMATION CONCERNING PARENT, SUBSIDIARIES, AND AFFILIATES

A–O. Material Related Party Transactions

Effective February 1, 2021 the Company entered into an agreement with naviHealth, Inc. ("naviHealth") for naviHealth to provide Post-Acute Care Services for the Company's Medicare Advantage membership in exchange for monthly per member per month payments. This Agreement has been approved by the Department on April 13, 2021.

As of August 18, 2021, the Company has declared a dividend of \$75,000,000 to its parent that remains unpaid as of September 30, 2021 (see Note 13).

11. DEBT

A–B. The Company had no outstanding debt with third-parties or outstanding Federal Home Loan Bank agreements during 2021 and 2020.

12. RETIREMENT PLANS, DEFERRED COMPENSATION, POSTEMPLOYMENT BENEFITS AND COMPENSATED ABSENCES, AND OTHER POSTRETIREMENT BENEFIT PLANS

A–I. The Company has no defined benefit plans, defined contribution plans, multiemployer plans, consolidated/holding company plans, postemployment benefits, and compensated absences plans and is not impacted by the Medicare Modernization Act on postretirement benefits, since all personnel are employees of United HealthCare Services, Inc. ("UHS"), which provides services to the Company under the terms of a management agreement (the "Agreement").

13. CAPITAL AND SURPLUS, DIVIDEND RESTRICTIONS, AND QUASI-REORGANIZATIONS

A–C. No significant change.

- D. On August 18, 2021, the Company declared an extraordinary cash dividend of \$75,000,000 to the sole shareholder, UHS which remains unpaid as of September 30, 2021. The extraordinary dividend complied with the provisions set forth in the statutes of Rohde Island and is reported as an accrued liability and as a reduction to unassigned surplus in the statutory basis statements of admitted assets, liabilities, and capital and surplus. As of November 12, 2021, the Company is awaiting approval from the Department to pay the dividend.
- E-M. No significant change

14. LIABILITIES, CONTINGENCIES AND ASSESSMENTS

- **A–F.** No significant change.
- 15. LEASES
 - A-B. No significant change.

16. INFORMATION ABOUT FINANCIAL INSTRUMENTS WITH OFF-BALANCE-SHEET RISK AND FINANCIAL INSTRUMENTS WITH CONCENTRATIONS OF CREDIT RISK

(1-4) No significant change.

17. SALE, TRANSFER, AND SERVICING OF FINANCIAL ASSETS AND EXTINGUISHMENTS OF LIABILITIES

A–C. The Company did not participate in any transfers of receivables, financial assets, or wash sales as of September 30, 2021 or December 31, 2020.

18. GAIN OR LOSS TO THE REPORTING ENTITY FROM UNINSURED PLANS AND THE UNINSURED PORTION OF PARTIALLY INSURED PLANS

A–B. No significant change.

C. Medicare or Other Similarly Structured Cost Based Reimbursement Contract

The Medicare Part D program is a partially insured plan. The Company recorded a receivable of \$4,058,738 and \$7,316,254 as of September 30, 2021 and December 31, 2020, for cost reimbursement under the Medicare Part D program for the catastrophic reinsurance and low-income member cost-sharing subsidies. The Company also recorded a receivable of \$11,613,688 and \$5,596,965 and also a payable of \$12,449,854 and \$2,377,532 at September 30, 2021 and December 31, 2020, respectively, for the Medicare Part D Coverage Gap Discount Program. The receivables and payables are recorded in amounts receivable relating to uninsured plans and liability for amounts held under uninsured plans, respectively, in the statutory basis statements of admitted assets, liabilities and capital and surplus.

The Company's Medicaid contract with the State includes provisions for various types of enhanced payments to participating providers. Funds are received from the State and the Company subsequently disburses these funds to providers as directed by the State. There is no risk to the Company as a result of these pass-through payments. The Company recorded a receivable of \$941,323 and \$0 as of September 30, 2021 and December 31, 2020, respectively and also a payable of \$747,707 and \$2,513,217 as of September 30, 2021 and December 31, 2020, respectively, in liability for amounts held under uninsured plans in the statutory basis statements of admitted assets, liabilities, and capital and surplus for the additional pass-through payments to providers.

19. DIRECT PREMIUM WRITTEN/PRODUCED BY MANAGING GENERAL AGENTS/THIRD-PARTY ADMINISTRATORS

No significant change.

20. FAIR VALUE MEASUREMENTS

The NAIC SAP defines fair value, establishes a framework for measuring fair value, and outlines the disclosure requirements related to fair value measurements. The fair value hierarchy is as follows:

Level 1 — Quoted (unadjusted) prices for identical assets in active markets.

Level 2 — Other observable inputs, either directly or indirectly, including:

- Quoted prices for similar assets in active markets;
- Quoted prices for identical or similar assets in nonactive markets (few transactions, limited information, noncurrent prices, high variability over time, etc.);
- Inputs other than quoted prices that are observable for the asset (interest rates, yield curves, volatilities, default rates, etc.);

Inputs that are derived principally from or corroborated by other observable market data.

Level 3 — Unobservable inputs that cannot be corroborated by observable market data.

The estimated fair values of bonds and cash equivalents are based on quoted market prices, where available. The Company obtains one price for each security primarily from a third-party pricing service ("pricing service"), which generally uses quoted prices or other observable inputs for the determination of fair value. The pricing service normally derives the security prices through recently reported trades for identical or similar securities, making adjustments through the reporting date based upon available observable market information. For securities not actively traded, the pricing service may use quoted market prices of comparable instruments or discounted cash flow analyses, incorporating inputs that are currently observable in the markets for similar securities. Inputs that are often used in the valuation methodologies include, but are not limited to, non-binding broker quotes, benchmark yields, credit spreads, default rates and prepayment speeds. As the Company is responsible for the determination of fair value, it performs quarterly analyses on the prices received from the pricing service to determine whether the prices are reasonable estimates of fair value. Specifically, the Company compares the prices received from the pricing service to a secondary pricing source; prices reported by its custodian, its investment consultant and third-party investment advisors. Additionally, the Company compares changes in the reported market values and returns to relevant market indices to test the reasonableness of the reported prices. The Company's internal price verification procedures and review of fair value methodology documentation provided by independent pricing services have not historically resulted in an adjustment in the prices obtained from the pricing service.

In instances in which the inputs used to measure fair value fall into different levels of the fair value hierarchy, the fair value measurement has been determined based on the lowest-level input that is significant to the fair value measurement in its entirety. The Company's assessment of the significance of a particular item to the fair value measurement in its entirety requires judgment, including the consideration of inputs specific to the asset or liability.

A. Fair Value

Fair Value Measurements at Reporting Date (1)

The following tables present information about the Company's financial assets that are measured and reported at fair value at September 30, 2021 and December 31, 2020, in the statutory basis statements of admitted assets, liabilities, and capital and surplus according to the valuation techniques the Company used to determine their fair values:

	September 30, 2021									
Description for Each Class of Asset or Liability		(Level 1)	(Lo	evel 2)	:) (Level 3)		Net Asset Value (NAV)			Total
a. Assets at fair value: Perpetual preferred stock: Industrial and misc Parent, subsidiaries, and affiliates	\$	-	\$	-	\$	-	\$	-	\$	-
Total perpetual preferred stocks				-		-		-		-
Bonds: U.S. governments Industrial and misc Hybrid securities Parent, subsidiaries, and affiliates	_	2,411,115 - - -		- - -		- - -		- - -		2,411,115 - - -
Total bonds		2,411,115		-		-		-	_	2,411,115
Common stock: Industrial and misc Parent, subsidiaries, and affiliates		-		-		-		-		-
Total common stock		-		-				-		-
Derivative assets: Interest rate contracts Foreign exchange contracts Credit contracts Commodity futures contracts Commodity forward contracts	_	- - - -		- - -		- - -		- - - -		- - - - -
Total derivatives		-		-		-		-		-
Money-market funds Qualified cash pool Separate account assets		14,202,797 137,260,053 -		-		- - -		-		14,202,797 137,260,053 -
Total assets at fair value/NAV	\$	153,873,965	\$	-	\$	-	\$	-	\$	153,873,965
b. Liabilities at fair value:										
Derivative liabilities	\$	-	\$	-	\$	-	\$	-	\$	-
Total liabilities at fair value	\$	-	\$	-	\$		\$	-	\$	-

	December 31, 2020									
Description for Each Class of Asset or Liability	(Level 1)	(Level 2)	(Level 3)	Net Asset Value (NAV)	Total					
a. Assets at fair value: Perpetual preferred stock: Industrial and misc Parent, subsidiaries, and affiliates	\$ - 	\$ - -	\$ - -	\$ - -	\$ - 					
Total perpetual preferred stocks										
Bonds: U.S. governments Industrial and misc Hybrid securities Parent, subsidiaries, and affiliates	4,492,494 - - -	- - -	- - -	- - -	4,492,494 - - -					
Total bonds	4,492,494				4,492,494					
Common stock: Industrial and misc Parent, subsidiaries, and affiliates	-	-	-	-	-					
Total common stock										
Derivative assets: Interest rate contracts Foreign exchange contracts Credit contracts Commodity futures contracts Commodity forward contracts	- - - -	- - - -	- - - -	- - - -	- - - -					
Total derivatives	-	-	-	-	-					
Money-market funds Qualified cash pool Separate account assets	17,208,562 72,069,395 	-	-	-	17,208,562 72,069,395 -					
Total assets at fair value/NAV	\$ 93,770,451	<u>\$ -</u>	<u>\$ -</u>	<u>\$ -</u>	<u>\$ 93,770,451</u>					
b. Liabilities at fair value:										
Derivative liabilities	<u>\$</u> -	<u>\$ -</u>	<u>\$ -</u>	<u>\$ -</u>	\$					
Total liabilities at fair value	<u>\$</u>	<u>\$ -</u>	<u>\$ -</u>	<u>\$ -</u>	\$ -					

- (2) The Company does not have any financial assets with a fair value hierarchy of Level 3 that were measured and reported at fair value for the nine months ended September 30, 2021 and the year ended December 31, 2020.
- (3) Transfers between fair value hierarchy levels, if any, are recorded as of the beginning of the reporting period in which the transfer occurs. There were no transfers between Levels 1, 2, or 3 of any financial assets or liabilities during the nine months ended September 30, 2021 and the year ended December 31, 2020.
- (4) The Company has no investments reported with a fair value hierarchy of Level 2 or Level 3 as of September 30, 2021 and December 31, 2020 and therefore has no valuation technique to disclose.
- (5) The Company has no derivative assets and liabilities to disclose.

B. Fair Value Combination — Not applicable.

C. Aggregate Fair Value Hierarchy

The aggregate fair value by hierarchy of all financial instruments as of September 30, 2021 and December 31, 2020, is presented in the table below:

			s	September, 30 2021			
Type of Financial Instrument	Aggregate Fair Value	Admitted Assets	(Level 1)	(Level 2)	(Level 3)	Net Asset Value (NAV)	Not Practicable (Carrying Value)
U.S. government and agency securities State and agency municipal securities City and county municipal securities Corporate debt securities Cash equivalents Total bonds and cash equivalents	 \$ 78,418,668 29,043,412 22,087,174 149,518,510 151,462,850 \$ 430,530,614 	 \$ 75,330,934 27,485,805 20,974,193 148,644,027 151,462,850 \$ 423,897,809 	\$ 35,724,319 - - 151,462,850 \$ 187,187,169	\$ 42,694,349 29,043,412 22,087,174 149,518,510 	\$ - - - - - \$ -	\$ - - - - - - - - - - -	\$ - - - - - - -
Type of	Aggregate	Admitted	[December 31, 2020		Net Asset Value	Not Practicable
Financial Instrument	Fair Value	Assets	(Level 1)	(Level 2)	(Level 3)	(NAV)	(Carrying Value)
U.S. government and agency securities State and agency municipal securities City and county municipal securities Corporate debt securities Cash equivalents	\$ 84,641,635 29,959,570 21,776,444 140,970,401 89,277,957	\$ 79,845,942 27,898,482 20,277,713 136,340,155 89,277,957	\$ 38,274,497 - - - 89,277,957	\$ 46,367,138 29,959,570 21,776,444 140,970,401 -	\$ - - - -	\$	\$
Total bonds and cash equivalents	\$ 366,626,007	\$ 353,640,249	<u>\$ 127,552,454</u>	\$ 239,073,553	<u>\$ -</u>	<u>\$</u>	<u>\$</u> -

- D. Not Practicable to Estimate Fair Value Not applicable.
- E. Investments Measured Using the NAV Practical Expedient Not applicable.

21. OTHER ITEMS

COVID-19 Trends and Uncertainties

The COVID-19 pandemic continues to evolve and the ultimate impact on the Company and its statutory basis results of operations, financial condition and cash flows remains unknown and is dependent on the future pacing of the pandemic and general economic uncertainty.

A–I. No significant change.

22. EVENTS SUBSEQUENT

Subsequent events have been evaluated through November 12, 2021, which is the date these statutory basis financial statements were available for issuance.

<u>TYPE I — Recognized Subsequent Events</u>

Any material Type I events subsequent to September 30, 2021, have been recognized in the statutory basis financial statements and corresponding disclosures.

<u>TYPE II — Non-Recognized Subsequent Events</u>

There are no material non-recognized Type II events that require disclosure.

23. REINSURANCE

A–E. No significant change.

24. RETROSPECTIVELY RATED CONTRACTS AND CONTRACTS SUBJECT TO REDETERMINATION

A–B. No significant change.

C. Pursuant to the ACA, the Company's commercial business is subject to retrospectively rated features based on the actual medical loss ratios experienced on the commercial lines of business and redetermination features for premium adjustments for changes to each member's health scores based on guidelines determined by the ACA. The total amount of direct premiums written for the commercial lines of business for which a portion is subject to the retrospectively rated and redetermination features was \$3,813,813 and \$6,336,048, representing 1% and 1% of total direct premiums written as of September 30, 2021 and December 31, 2020, respectively.

Pursuant to the ACA, the Company's Medicare business is subject to retrospectively rated features based on the actual medical loss ratios experienced on the Medicare line of business and redetermination features for premium adjustments for changes to each member's health scores based on guidelines determined by Center for Medicare and Medicaid Services ("CMS"). The formula is calculated pursuant to the ACA guidance. The total amount of direct premiums written for the Medicare line of business for which a portion is subject to the retrospectively rated and redetermination features was \$716,526,656 and \$905,136,716, representing 58% and 62% of total direct premiums written as of September 30, 2021 and December 31, 2020, respectively.

The Company has Medicare Part D risk-corridor amounts from CMS which are subject to a retrospectively rated feature related to Part D premiums. The Company has estimated accrued retrospective premiums related to certain Part D premiums based on guidelines determined by CMS. The formula is tiered and based on the bid medical loss ratio. The amount of Medicare Part D direct premiums written subject to the retrospectively rated feature was \$23,129,326 and \$29,625,019, representing 2% and 2% of total direct premiums written as of September 30, 2021 and December 31, 2020, respectively.

CMS has released the final Medicaid Managed Care Rule which is subject to each State's administration elections. This rule is the first major update to the Medicaid Managed Care regulations in more than a decade. Many items including a minimum loss ratio requirement were implemented for contracts with an effective date starting on or after July 1, 2017 while other elements of the regulation will be implemented over the following decade. Pursuant to the regulations, for contracts effective on or after July 1, 2017 premiums associated with the Company's Medicaid line of business is subject to retrospectively rated features based on the actual medical loss ratios experienced on this product. The calculation is pursuant to the Medicaid Managed Care guidance. The total amount of direct premiums written for the Medicaid line of business for which a portion is subject to the retrospectively rated and redetermination features was \$513,460,579 and \$555,196,168, representing 42% and 38% of total direct premiums written as of September 30, 2021 and December 31, 2020, respectively.

D. The Company is required to maintain specific minimum loss ratios on the comprehensive commercial and Medicare lines of business. The following table discloses the minimum medical loss ratio rebate liability for the comprehensive commercial and Medicare lines of business which is included in aggregate health policy reserves in the statutory basis statements of admitted assets, liabilities, and capital and surplus for the nine months ended September 30, 2021 and the year ended December 31, 2020:

	1 Individual	2 Small Group Employer	3 Large Group Employer	4 Other Categories with Rebates	5 Total
Prior reporting year					
(1) Medical loss ratio rebates incurred	\$ -	\$ -	\$ -	\$ 27,406,965	\$ 27,406,965
(2) Medical loss ratio rebates paid	-	-	-	-	-
(3) Medical loss rebates unpaid	-	-	-	27,472,424	27,472,424
(4) Plus reinsurance assumed amounts	XXX	XXX	XXX	XXX	-
(5) Less reinsurance ceded amounts	XXX	XXX	XXX	XXX	-
(6) Rebates unpaid net of reinsurance	XXX	XXX	XXX	XXX	27,472,424
Current reporting year-to-date					
(7) Medical loss ratio rebates incurred	-	42,190	-	2,555,971	2,598,161
(8) Medical loss ratio rebates paid	-	-	-	-	-
(9) Medical loss rebates unpaid	-	42,190	-	30,028,395	30,070,585
(10) Plus reinsurance assumed amounts	XXX	XXX	XXX	XXX	-
(11) Less reinsurance ceded amounts	XXX	XXX	XXX	XXX	25,314
(12) Rebates unpaid net of reinsurance	XXX	XXX	XXX	XXX	30,045,271

E. Risk-Sharing Provisions of the Affordable Care Act

(1) The Company has accident and health insurance premiums in 2021 and 2020 subject to the risk-sharing provisions of the ACA.

The ACA imposed fees and premium stabilization provisions on health insurance issuers offering comprehensive commercial health insurance. The three premium stabilization programs are commonly referred to as the 3Rs – risk adjustment, reinsurance, and risk corridors.

Risk Adjustment - The permanent risk adjustment program, designed to mitigate the potential impact of adverse selection and provide stability for health insurance issuers, applies to all nongrandfathered plans not subject to transitional relief in the individual and small group markets both inside and outside of the insurance exchanges. The risk adjustments and distributions are calculated using a high-cost risk pool which adds a reinsurance-like element to this program. The operation of the high-cost risk pools excludes a percentage of costs above a threshold level determined by federal regulations. The program operates two national high-cost risk pools, one for individuals and one for small groups. The data used by CMS to determine the risk adjustment amount is subject to risk adjustment data validation audits along with the true-up to the final CMS report, which may result in a material change to arrive at the final risk adjustment amount from the initial risk adjustment estimate recorded. The risk adjustment data validation audit for 2017 and 2018 have been finalized and any adjustments included in net premium income in the statutory basis financial statements in the period in which the amount became known. The remaining audits for the open years have not been completed. Estimates related to the open years have incorporated CMS Final Rule on Amendments to the U.S. Department of Health & Human Services ("HHS") operated Risk Adjustment Data Validation under the ACA's HHSoperated Risk Adjustment Program published December 1, 2020 and any estimated amounts receivable from or due to CMS are included in premium and considerations and aggregate health policy reserves, respectively, in the statutory basis statements of assets, liabilities, and capital and surplus. Premium adjustments pursuant to the risk adjustment program are accounted for as premium subject to redetermination and user fees are accounted for as assessments.

Reinsurance – The transitional reinsurance program was designed to protect issuers in the individual market from an expected increase in large claims due to the elimination of preexisting condition limitations. The transitional reinsurance program was effective from 2014 through 2016 and applied to all issuers of major medical commercial products and third-party administrators. Contributions attributable to enrollees in ACA compliant individual plans, including program administrative costs, were accounted for as ceded premium and payments received were accounted for as ceded benefit recoveries. The portion of the individual contributions earmarked for the U.S. Treasury was accounted for as an assessment. Contributions made for enrollees in fully insured plans other than ACA compliant individual plans, including program administrative costs and payments to the U.S. Treasury, were treated as assessments.

Risk Corridors – The temporary risk corridors program, designed to provide some aggregate protection against variability for issuers in the individual and small group markets during the period 2014 through 2016, applied to Qualified Health Plans in the individual and small group markets both inside and outside of the insurance exchanges.

(2) The following table presents the current year impact of risk-sharing provisions of the ACA on assets, liabilities and operations.

a.	Permanent ACA Risk Adjustment Program	Septem	ber 30, 2021
	Assets		
	 Premium adjustments receivable due to ACA Risk Adjustment (including high risk pool payments) 	\$	48,130
	Liabilities		
	2. Risk adjustment user fees payable for ACA Risk Adjustment		1,349
	Premium adjustments payable due to ACA Risk Adjustment (including high risk pool premium)		15,701
	<u>Operations (Revenue & Expense)</u>		
	 Reported as revenue in premium for accident and health contracts (written/collected) due to ACA Risk Adjustment Reported in expenses as ACA risk adjustment user fees 		(167,532)
	(incurred/paid)		1,389
b.	Transitional ACA Reinsurance Program		
	Assets		
	 Amounts recoverable for claims paid due to ACA Reinsurance Amounts recoverable for claims unpaid due to ACA Reinsurance (Contra Liability) Amounts receivable relating to uninsured plans for contributions for ACA Reinsurance 	\$	-
			-
	<u>Liabilities</u> 4. Liabilities for contributions payable due to ACA Reinsurance		
	- not reported as ceded premium		-
	5. Ceded reinsurance premiums payable due to ACA Reinsurance		-
	 Liability for amounts held under uninsured plans contributions for ACA Reinsurance 		-
	Operations (Revenue & Expense)		
	7. Ceded reinsurance premiums due to ACA Reinsurance		-
	8. Reinsurance recoveries (income statement) due to ACA		
	reinsurance payments or expected payments 9. ACA Reinsurance contributions - not reported as ceded premium		-
c.	Temporary ACA Risk Corridors Program		
	Assets		
	1. Accrued retrospective premium due to ACA Risk Corridors	\$	-
	Liabilities		
	Reserve for rate credits or policy experience rating refunds due to ACA Risk Corridors		-
	Operations (Revenue & Expense)		
	 Effect of ACA Risk Corridors on net premium income (paid/received) Effect of ACA Risk Corridors on change in reserves for rate credits 		-

(3) The following table is a rollforward of the prior year ACA risk-sharing provisions for asset and liability balances, along with reasons for adjustments to prior year balances:

					Diffe	rences	Adjus	tments		alances as of orting Date	
	the P on Busin before D	ed During rior Year ness Written recember 31 Prior Year	Received or Paid as of the Current Year on Business Written before December 31 of the Prior Year		Prior Year Accrued Less Payments (Col 1 - 3)	Prior Year Accrued Less Payments (Col 2 - 4)	To Prior Year Balances	To Prior Year Balances	_	Cumulative Balance from Prior Years (Col 1 - 3 + 7)	Cumulative Balance from Prior Years (Col 2 - 4 + 8)
	1 Receivable	2 (Payable)	3 Receivable	4 (Payable)	5 Receivable	6 (Payable)	7 Receivable	8 (Payable)	Ref	9 Receivable	10 (Payable)
 Permanent ACA Risk Adjustment Program Premium adjustment receivable (including high risk pool payments) 	\$ 7,922	\$ -	\$ (418,501)	\$ -	\$ 426,423	\$ -	\$ (426,423)	\$ -	A	\$-	\$ -
 Premium adjustment (payable) (including high risk pool premium) 		(251,223)		(24,762)		(226,461)		226,461	в		
 Subtotal ACA Permanent Risk Adjustment Program 	7,922	(251,223)	(418,501)	(24,762)	426,423	(226,461)	(426,423)	226,461			
 b. Transitional ACA Reinsurance Program 1. Amounts recoverable for claims paid 2. Amounts recoverable for claims 	-	-	-	-	-	-	-	-	с	-	-
unpaid (contra liability) 3. Amounts receivable relating to	-	-	-	-	-	-	-	-	D	-	-
uninsured plans 4. Liabilities for contributions payable due to ACA Reinsurance—not	-	-	-	-	-	-	-	-	E	-	-
reported as ceded premium 5. Ceded reinsurance premiums payable	-	-	-	-	-	-	-	-	F G	-	-
 6. Liability for amounts held under uninsured plans 	-	-	-	-	-		-	-		-	-
7. Subtotal ACA Transitional		<u> </u>							н		
Reinsurance Program											
 c. Temporary ACA Risk Corridors Program 1. Accrued retrospective premium 2. Reserve for rate credits or policy 	-	-	-	-	-	-	-	-	I	-	-
experience rating refunds									J		
3. Subtotal ACA Risk Corridors Program											
d. Total for ACA Risk-Sharing Provisions	\$ 7,922	\$ (251,223)	\$ (418,501)	\$ (24,762)	\$ 426,423	\$ (226,461)	\$ (426,423)	\$ 226,461		<u>\$ -</u>	<u>\$ -</u>
Explanation of Adjustments											

A. The risk adjustment receivable as of December 31, 2020 utilized paid claims through October 31, 2020. As of the Reporting Date, the risk adjustment receivable related to prior periods was adjusted based on the CMS' Summary Report on Permanent Risk Adjustment Transfers for the 2020 Benefit Year. The risk adjustment receivable was further adjusted based on CMS' Updated Summary Report of 2017 Benefit Year Risk Adjustment Data Validation Adjustments to Risk Adjustment Transfers published January 15, 2021 and CMS' Final Rule amending Risk Adjustment Data Validation beginning with the 2019 Benefit Year.

B. The risk adjustment payable as of December 31, 2020 utilized paid claims through October 31, 2020. As of the Reporting Date, the risk adjustment payable related to prior periods was adjusted based on the CMS' Summary Report on Permanent Risk Adjustment Transfers for the 2020 Benefit Year. The risk adjustment payable was further adjusted based on CMS' Updated Summary Report of 2017 Benefit Year Risk Adjustment Data Validation Adjustments to Risk Adjustment Transfers published January 15, 2021 and CMS' Final Rule amending Risk Adjustment Data Validation beginning with the 2019 Benefit Year.
C. N/A
D. N/A
F. N/A
G. N/A
H. N/A
H. N/A
J. N/A
J. N/A

(4) The Company does not have any risk corridor receivables or payables to present in the table below.

	Accri	ued Dui	ing the	Prior	Rece	Received or Paid as of		Differences			Adjustments				Unse	s of the				
	Year o Befo	on Bus ore Dec the Pri	iness V ember	Vritten 31 of	Busin	Curren less Wi nber 31 Ye	ritten E	Before	Acc Le Payr	Year rued ess nents 1–3)	Acc Le Payr	r Year crued ess ments I 2–4)	Y	Prior ear inces	To Prio Year Balance		Balar Prio	nulative nce from r Years 1–3+7)	Balan Prior	ulative ice from r Years 2–4+8)
		1	:	2	3	3		4		5		6		7	8			9		10
Risk Corridors Program Year: a. 2014	Rece	ivable	(Pay	able)	Recei	vable	(Pay	able)	Rece	ivable	(Pay	yable)	Rece	ivable	(Payable) Ref	Rec	eivable	(Pa	yable)
Accrued retrospective premium Reserve for rate credits or policy experience rating refunds	\$	-	\$	-	\$	-	\$	-	\$	-	\$	-	\$	-	\$-	A B	\$	-	\$	-
b. 2015																				
 Accrued retrospective premium Reserve for rate credits or policy experience rating refunds 		-		-		-		-				-			-	C D		-		-
c. 2016 1. Accrued retrospective premium				_		_		_		_		_		_	-	E		-		_
2. Reserve for rate credits or policy experience rating refunds		-		-		-		-		-		-		-	-	F		-		-
d. Total for Risk Corridors	\$	-	\$	-	\$	-	\$	-	\$	-	\$	-	\$	-	\$-	_	\$	-	\$	-

Explanation of Adjustments

A. В. C. D. E. F.

(5) The following table discloses ACA risk corridor receivable balances by risk corridor program year.

	1			2	3		4	5		6
Risk Corridors Program Year:	Estimated A to be Filed Amount Fil CMS	or Final ed with	Amou Impair	Accrued Ints for Iment or Reasons	its received m CMS	(G	sset Balance Gross of Non- admissions) (1-2-3)	 n-admitted Amount	Net A	dmitted Asset (4-5)
a. 2014	\$	763	\$	-	\$ 763	\$	-	\$ -	\$	-
b. 2015		-		-	-		-	-		-
c. 2016		-		-	-		-	-		-
d. Total (a+b+c)	\$	763	\$	-	\$ 763	\$	-	\$ -	\$	-

25. CHANGE IN INCURRED CLAIMS AND CLAIMS ADJUSTMENT EXPENSES

A. Changes in estimates related to the prior year incurred claims are included in total hospital and medical expenses in the current year in the statutory basis statements of operations. The following tables disclose paid claims, incurred claims, and the balance in claims unpaid, accrued medical incentive pool and bonus amounts, aggregate health claim reserves, health care and other amounts receivable and reinsurance recoverables at September 30, 2021 and December 31, 2020:

		September 30, 2021	
	Current Year Incurred Claims	Prior Years Incurred Claims	Total
Beginning of year claim reserve Paid claims—net of health care receivables	\$-	\$ (176,413,879)	\$ (176,413,879)
and reinsurance recoveries collected	898,513,002	128,852,269	1,027,365,271
End of year claim reserve	157,945,602	6,021,182	163,966,784
Incurred claims excluding the change in health care receivables and reinsurance recoverables as presented below	1,056,458,604	(41,540,428)	1,014,918,176
Beginning of year health care receivables and reinsurance recoverables End of year health care receivables	-	27,441,823	27,441,823
and reinsurance recoverables	(31,091,726)	(2,458,059)	(33,549,785)
Total incurred claims	\$ 1,025,366,878	\$ (16,556,664)	\$ 1,008,810,214

		December 31, 2020	
	Current Year Incurred Claims	Prior Years Incurred Claims	Total
Beginning of year claim reserve Paid claims—net of health care receivables*	\$ -	\$ (151,373,360)	\$ (151,373,360)
and reinsurance recoveries collected	1,044,046,238	106,165,372	1,150,211,610
End of year claim reserve	167,761,422	8,652,457	176,413,879
Incurred claims excluding the change in health care receivables and reinsurance recoverables as presented below	1,211,807,660	(36,555,531)	1,175,252,129
Beginning of year health care receivables* and reinsurance recoverables End of year health care receivables*	-	39,718,857	39,718,857
and reinsurance recoverables	(25,952,298)	(1,489,525)	(27,441,823)
Total incurred claims	<u>\$ 1,185,855,362</u>	<u>\$ 1,673,801</u>	<u>\$ 1,187,529,163</u>

*Health care receivables excludes provider loans and advances not yet expensed of \$0 and \$538 for 2020 and 2019, respectively.

The liabilities for claims unpaid, accrued medical incentive pool and bonus amounts, aggregate health claim reserves, health care and other amounts receivable and reinsurance recoverables as of December 31, 2020 was \$148,972,056. As of September 30, 2021, \$128,852,269, has been paid for incurred claims attributable to insured events of prior years. Reserves remaining for prior years, health care and other amounts receivable and reinsurance recoverables are now \$3,563,123 as a result of re-estimation of unpaid claims. Therefore, there has been \$16,556,664 favorable prior year development since December 31, 2020 to September 30, 2021. The primary drivers consist of the favorable change of \$13,447,041 in retroactivity for inpatient, outpatient, physician and pharmacy claims, and \$7,435,094 as a result of a favorable change in the provision for adverse deviations in experience, partially offset by an unfavorable change of \$3,227,422 in risk share activity.

At December 31, 2020, the Company recorded \$1,673,801 unfavorable prior year development related to a change of \$4,211,757 in risk share, \$1,517,501 in stop loss, \$1,094,628 in provider settlement; \$956,444 in capitation, \$352,418 in reinsurance, and \$313,668 in retroactivity for inpatient, outpatient and physician; partially offset by favorable development of \$6,716,777 as a result of a favorable change in the provision for adverse deviations in experience. Original estimates are increased or decreased, as additional information becomes known regarding individual claims, which could have an impact to the accruals for medical loss ratio rebates and retrospectively rated contracts. As a result of the prior year effects, on a regular basis, the Company adjusts revenue and the corresponding liability and/or receivable related to retrospectively rated policies and the impact of the change is included as a component of change in unearned premium reserves and reserve for rate credits in the statutory basis statements of operations.

The Company incurred claims adjustment expenses ("CAE") of \$38,405,801 and \$51,311,487 for the nine months ended September 30, 2021 and the year ended December 31, 2020, respectively. These costs are included in the management service fees paid by the Company to UHS as a part of the Agreement. The following table discloses paid CAE, incurred CAE, and the balance in unpaid CAE reserve for the nine months ended September 30, 2021 and the year ended December 31, 2020.

	Sept	tember 30, 2021	Dec	ember 31, 2020	
Total claims adjustment expenses Less: current year unpaid claims adjustment expenses Add: prior year unpaid claims adjustment expenses	\$	38,405,801 (1,296,711) 1,156,247	\$	51,311,487 (1,156,247) 1,153,055	
Total claims adjustment expenses paid	\$	38,265,337	\$	51,308,295	

B. The Company did not make any significant changes in methodologies and assumptions used in the calculation of the liability for claims unpaid and unpaid CAE in 2021.

26. INTERCOMPANY POOLING ARRANGEMENTS

A–G. No significant change.

27. STRUCTURED SETTLEMENTS

A-B. No significant change.

28. HEALTH CARE RECEIVABLES

A. Pharmacy rebates receivable are recorded when reasonably estimated or billed by the affiliated pharmaceutical benefit manager in accordance with pharmaceutical rebate contract provisions. Information used to support rebates billed to the manufacturer is based on utilization information gathered by the pharmaceutical benefit manager and adjusted for significant changes in pharmaceutical contract provisions.

The Company evaluates admissibility of all pharmacy rebates receivable based on the administration of each underlying pharmaceutical benefit management agreement. The Company has non-admitted and excluded all pharmacy rebates receivable that do not meet the admissibility criteria of SSAP No. 84, *Health Care and Government Insured Plan Receivables* ("SSAP No. 84") from the statutory basis statements of admitted assets, liabilities, and capital and surplus.

For each pharmaceutical management agreement for which a portion of the total pharmacy rebates receivable can be admitted based on the admissibility criteria of SSAP No. 84, the pharmacy rebate transaction history is summarized as follows:

Quarter	Estimated Pharmacy Rebates as Reported on Financial Statements	Pharmacy Rebates as Billed or Otherwise Confirmed	Actual Rebates Received within 90 Days of Billing	Actual Rebates Received within 91 to 180 Days of Billing	Actual Rebates Received More than 180 Days After Billing
9/30/2021	\$ 20,335,866	\$ 6,782,486	\$ -	\$ -	\$-
6/30/2021	20,430,061	20,351,590	12,244,443	-	-
3/31/2021	20,367,318	20,233,498	15,853,091	3,217,838	-
12/31/2020	17 100 107	17 111 056	12 460 074	2 800 064	07.004
	17,188,497	17,111,056	13,469,974	2,890,964	87,234
9/30/2020	16,857,695	16,675,348	13,841,799	2,368,500	269,999
6/30/2020	16,884,654	16,331,348	13,566,548	2,525,664	293,720
3/31/2020	17,052,463	16,500,612	6,371,604	10,225,103	154,593
12/31/2019	15,187,697	15,461,448	11,383,470	2,790,752	961,276
9/30/2019	14,964,097	15,128,462	11,002,671	2,720,992	1,199,826
6/30/2019	15,219,293	15,189,474	10,377,693	4,284,234	384,200
3/31/2019	15,373,602	15,084,549	11,918,966	1,747,268	1,302,950
5/51/2019	10,070,002	15,064,549	11,910,900	1,141,200	1,302,950
12/31/2018	12,522,148	12,815,999	10,450,747	2,323,116	544,639

Of the amount reported as health care and other amounts receivable, \$28,116,426 and \$23,350,606 relates to pharmacy rebates receivable as of September 30, 2021 and December 31, 2020, respectively.

In addition, the Company also admitted \$3,370,427 and \$2,141,391 for receivables from the State of Rhode Island for the stop loss program as of September 30, 2021 and December 31, 2020, respectively, which are included in health care and other amounts receivable in the statutory basis statements of admitted assets, liabilities, and capital and surplus.

B. The Company has nonadmitted all risk-sharing receivables from the statutory basis statements of admitted assets, liabilities, and capital and surplus.

29. PARTICIPATING POLICIES

No significant change.

30. PREMIUM DEFICIENCY RESERVES ("PDR")

The Company has not recorded any PDR as of September 30, 2021 and December 31, 2020. The analysis of PDR was completed as of September 30, 2021 and December 31, 2020. The Company did consider anticipated investment income when calculating the PDR.

The following table summarizes the Company's PDR as of September 30, 2021 and December 31, 2020:

	September 30, 2021				
1. Liability carried for premium deficiency reserves	\$	-			
2. Date of the most recent evaluation of this liability	09/30/	2021			
3. Was anticipated investment income utilized in this calculation?	Yes X	No			
	December	31, 2020			
1. Liability carried for premium deficiency reserves	\$	-			
2. Date of the most recent evaluation of this liability	12/31	/2020			
3. Was anticipated investment income utilized in this calculation?	Yes X	No			
ANTICIPATED SALVAGE AND SUBROGATION					

No significant change.

31.

GENERAL INTERROGATORIES

PART 1 - COMMON INTERROGATORIES

GENERAL

1.1	Did the reporting entity experience any material transactions requiring the filing of Disclosure of Material Transactions with the State of Domicile, as required by the Model Act?	Yes [] No [X]			
1.2	If yes, has the report been filed with the domiciliary state?	Yes [] No []			
2.1	Has any change been made during the year of this statement in the charter, by-laws, articles of incorporation, or deed of settlement of the reporting entity?	Yes [] No [X]			
2.2	If yes, date of change:				
3.1	Is the reporting entity a member of an Insurance Holding Company System consisting of two or more affiliated persons, one or more of which is an insurer? If yes, complete Schedule Y, Parts 1 and 1A.	Yes [X] No []			
3.2	Have there been any substantial changes in the organizational chart since the prior quarter end?	Yes [X] No []			
3.3	If the response to 3.2 is yes, provide a brief description of those changes. July 1, 2021 - PacifiCare of Nevada, Inc. changed its named to UnitedHealthcare of the Rockies, Inc.				
	July 1, 2021 - Medica HealthCare Plans, Inc. changed its name to Preferred Care Network, Inc.				
	July 1, 2021 - Medica Health Plans of Florida, Inc.changed its name to Preferred Care Network of Florida, Inc.				
	August 16, 2021 - United HealthCare Services, Inc. acquired 100% of the outsanding equity interests of PreferredOne Administrative Services, Inc. which owns 100% of PreferredOne Insurance Company, a Minnesota insurance corporation.				
3.4	Is the reporting entity publicly traded or a member of a publicly traded group?	Yes [X] No []			
3.5	If the response to 3.4 is yes, provide the CIK (Central Index Key) code issued by the SEC for the entity/group.	0000731766			
4.1	Has the reporting entity been a party to a merger or consolidation during the period covered by this statement? If yes, complete and file the merger history data file with the NAIC.	Yes [] No [X]			
4.2	4.2 If yes, provide the name of the entity, NAIC Company Code, and state of domicile (use two letter state abbreviation) for any entity that has ceased to exist as a result of the merger or consolidation.				
	1 2 3 Name of Entity NAIC Company Code State of Domicile				
5.	If the reporting entity is subject to a management agreement, including third-party administrator(s), managing general agent(s), attorney- in-fact, or similar agreement, have there been any significant changes regarding the terms of the agreement or principals involved?] No [X] N/A []			
6.1	State as of what date the latest financial examination of the reporting entity was made or is being made.	12/31/2018			
6.2	State the as of date that the latest financial examination report became available from either the state of domicile or the reporting entity. This date should be the date of the examined balance sheet and not the date the report was completed or released.	12/31/2018			
6.3	State as of what date the latest financial examination report became available to other states or the public from either the state of domicile or the reporting entity. This is the release date or completion date of the examination report and not the date of the examination (balance sheet date).	06/11/2020			
6.4	By what department or departments?				
6.5	Rhode Island Department of Business Regulation Have all financial statement adjustments within the latest financial examination report been accounted for in a subsequent financial statement filed with Departments?] No [] N/A [X]			
6.6	Have all of the recommendations within the latest financial examination report been complied with?] No [] N/A [X]			
7.1	Has this reporting entity had any Certificates of Authority, licenses or registrations (including corporate registration, if applicable) suspended or revoked by any governmental entity during the reporting period?	Yes [] No [X]			
7.2	If yes, give full information:				
8.1	Is the company a subsidiary of a bank holding company regulated by the Federal Reserve Board?	Yes [] No [X]			
8.2	If response to 8.1 is yes, please identify the name of the bank holding company.				
8.3	Is the company affiliated with one or more banks, thrifts or securities firms?	Yes [X] No []			
8.4	If response to 8.3 is yes, please provide below the names and location (city and state of the main office) of any affiliates regulated by a federal regulatory services agency [i.e. the Federal Reserve Board (FRB), the Office of the Comptroller of the Currency (OCC), the Federal Deposit Insurance Corporation (FDIC) and the Securities Exchange Commission (SEC)] and identify the affiliate's primary federal regulator				

1	2	3	4	5				
insurance Corporation (FDIC) and the Securities Exchange Commission (SEC)] and identify the annuale spinnary rederar regulator.								

1	2	3	4	5	6
Affiliate Name	Location (City, State)	FRB	000	FDIC	SEC
Optum Bank, Inc.	Salt Lake City, UT	N0	NO	YES	NO
	<i>,,</i>				

GENERAL INTERROGATORIES

9.1	Are the senior officers (principal executive officer, principal financial officer, principal accounting officer or controller, or persons performing similar functions) of the reporting entity subject to a code of ethics, which includes the following standards?	Yes [X] No []
	relationships; (b) Full, fair, accurate, timely and understandable disclosure in the periodic reports required to be filed by the reporting entity;	
	(c) Compliance with applicable governmental laws, rules and regulations;	
	(d) The prompt internal reporting of violations to an appropriate person or persons identified in the code; and	
	(e) Accountability for adherence to the code.	
9.11	If the response to 9.1 is No, please explain:	
9.2	Has the code of ethics for senior managers been amended?	Yes [X] No []
9.21	If the response to 9.2 is Yes, provide information related to amendment(s).	
	Non-material updates to the existing code. Amendments include expanding the communications section to cover marketing practices, adding	
9.3	a commitment to ethical marketing, defining intellectual property, and articulating our commitments to human rights, inclusion and diversity. Have any provisions of the code of ethics been waived for any of the specified officers?	Yes [] No [X]
9.31	If the response to 9.3 is Yes, provide the nature of any waiver(s).	
	FINANCIAL	
10.1	Does the reporting entity report any amounts due from parent, subsidiaries or affiliates on Page 2 of this statement?	Ves [] No [X]
10.2	If yes, indicate any amounts receivable from parent included in the Page 2 amount:	
	INVESTMENT	
11.1	Were any of the stocks, bonds, or other assets of the reporting entity loaned, placed under option agreement, or otherwise made available for use by another person? (Exclude securities under securities lending agreements.)	Yes [] No [X]
11.2		
10		
12. 13.	Amount of real estate and mortgages held in other invested assets in Schedule BA:\$	0
13. 14.1	Does the reporting entity have any investments in parent, subsidiaries and affiliates?	
14.2		ICS[] NU[N]
-	1	2
	Prior Year-End	Current Quarter

		Book/Adjusted Carrying Value		Book/Adjusted Carrying Value	
14.21	Bonds	\$0	\$		0
14.22	Preferred Stock	\$0	\$.0
14.23	Common Stock	\$0	\$.0
	Short-Term Investments	\$0	\$		0
14.25	Mortgage Loans on Real Estate	\$0	\$.0
14.26	All Other	\$0	\$.0
14.27	Total Investment in Parent, Subsidiaries and Affiliates (Subtotal Lines 14.21 to 14.26)	\$0	\$		0
14.28	Total Investment in Parent included in Lines 14.21 to 14.26 above	\$0	\$.0
15.1	Has the reporting entity entered into any hedging transactions reported on Schedule DB?		Ye	s [] No [X]	
15.2	If yes, has a comprehensive description of the hedging program been made available to the domiciliary state? If no, attach a description with this statement.	Yes	[]	No [] N/A []
16.	For the reporting entity's security lending program, state the amount of the following as of the current statement dat	e:			
	16.1 Total fair value of reinvested collateral assets reported on Schedule DL, Parts 1 and 2.		\$		0
	16.2 Total book adjusted/carrying value of reinvested collateral assets reported on Schedule DL, P	arts 1 and 2	\$		0
	16.3 Total payable for securities lending reported on the liability page.		\$		0

GENERAL INTERROGATORIES

Excluding items in Schedule E - Part 3 - Special Deposits, real estate, mortgage loans and investments held physically in the reporting entity's offices, vaults or safety deposit boxes, were all stocks, bonds and other securities, owned throughout the current year held pursuant to a custodial agreement with a qualified bank or trust company in accordance with Section 1, III - General Examination Considerations, F. Outsourcing of Critical Functions, Custodial or Safekeeping Agreements of the NAIC Financial Condition Examiners Handbook?
 Tor all agreements that comply with the requirements of the NAIC Financial Condition Examiners Handbook, complete the following:

Yes [X] No []

Yes [X] No []

1	2
Name of Custodian(s)	Custodian Address
Bank of New York Mellon	Global Liquidity Services, 1 Wall St, 14th Floor, New York NY 10286 .
Northern Trust	50 S. LaSalle, Chicago, IL 60675

17.2 For all agreements that do not comply with the requirements of the NAIC Financial Condition Examiners Handbook, provide the name, location and a complete explanation:

 1
 2
 3

 Name(s)
 Location(s)
 Complete Explanation(s)

1	2	3	4
Old Custodian	New Custodian	Date of Change	Reason

17.5 Investment management – Identify all investment advisors, investment managers, broker/dealers, including individuals that have the authority to make investment decisions on behalf of the reporting entity. For assets that are managed internally by employees of the reporting entity, note as such. ["...that have access to the investment accounts"; "...handle securities"]

1	2
Name of Firm or Individual	Affiliation
BlackRock Financial Management, Inc	U
DWS Investment Management Americas Inc.	U
Internally Managed	1
, `	

17.5097 For those firms/individuals listed in the table for Question 17.5, do any firms/individuals unaffiliated with the reporting entity (i.e. designated with a "U") manage more than 10% of the reporting entity's invested assets?.....

17.6 For those firms or individuals listed in the table for 17.5 with an affiliation code of "A" (affiliated) or "U" (unaffiliated), provide the information for the

	2	3	4	5
				Investment
				Managemen
Central Registration				Agreement
Depository Number	Name of Firm or Individual	Legal Entity Identifier (LEI)	Registered With	(IMA) Filed
07105	BlackRock Financial Management, Inc	549300LVXY1VJKE13M84	SEC	. NO
04518	DWS Investment Management Americas Inc.	CZ83K4EEEX8QVCT3B128	SEC	. NO
	irements of the Purposes and Procedures Manual of the NAIC Inv			

By self-designating 5GI securities, the reporting entity is certifying the following elements for each self-designated 5GI security:
 a. Documentation necessary to permit a full credit analysis of the security does not exist or an NAIC CRP credit rating for an FE or PL

security is not available

E

18.²

20

21.

security is not available. b. Issuer or obligor is current on all contracted interest and principal payments.			
c. The insurer has an actual expectation of ultimate payment of all contracted interest and principal.			
Has the reporting entity self-designated 5GI securities?	Yes [] N	lo [X]
By self-designating PLGI securities, the reporting entity is certifying the following elements of each self-designated PLGI security: a. The security was purchased prior to January 1, 2018.			
b. The reporting entity is holding capital commensurate with the NAIC Designation reported for the security.			
 c. The NAIC Designation was derived from the credit rating assigned by an NAIC CRP in its legal capacity as a NRSRO which is shown on a current private letter rating held by the insurer and available for examination by state insurance regulators. d. The reporting entity is not permitted to share this credit rating of the PL security with the SVO. 			
Has the reporting entity self-designated PLGI securities?	Yes [] N	lo [X]
By assigning FE to a Schedule BA non-registered private fund, the reporting entity is certifying the following elements of each self-designated FE fund:			
a. The shares were purchased prior to January 1, 2019.			
b. The reporting entity is holding capital commensurate with the NAIC Designation reported for the security.			
c. The security had a public credit rating(s) with annual surveillance assigned by an NAIC CRP in its legal capacity as an NRSRO prior to January 1, 2019.			
d. The fund only or predominantly holds honds in its portfolio			

e. The current reported NAIC Designation was derived from the public credit rating(s) with annual surveillance assigned by an NAIC CRP in its legal capacity as an NRSRO.

f. The public credit rating(s) with annual surveillance assigned by an NAIC CRP has not lapsed.

GENERAL INTERROGATORIES

PART 2 - HEALTH

1. Operating Percentages:

	1.1 A&H loss percent			85	5.6 %
	1.2 A&H cost containment percent				2.4 %
	1.3 A&H expense percent excluding cost containment expenses			ī	7.5 %
2.1	Do you act as a custodian for health savings accounts?	Yes [] No [X]	
2.2	If yes, please provide the amount of custodial funds held as of the reporting date\$				0
2.3	Do you act as an administrator for health savings accounts?	Yes [] No [X]	
2.4	If yes, please provide the balance of the funds administered as of the reporting date\$				0
3.	Is the reporting entity licensed or chartered, registered, qualified, eligible or writing business in at least two states?	Yes [X] No []	
3.1	If no, does the reporting entity assume reinsurance business that covers risks residing in at least one state other than the state of domicile of the reporting entity?	Yes [] No []	

SCHEDULE S - CEDED REINSURANCE

Showing All New Reinsurance Treaties - Current Year to Date

			Showing All New Reinsuran						
1	2	3	4	5	6	7	8	9	10
NAIC Company Code	ID Number	Effective Date			Type of Reinsurance Ceded		Type of Reinsurer	Certified Reinsurer Rating (1 through 6)	Effective Date of Certified Reinsurer Rating
· · · · · · · · · · · · · · · · · · ·									
			NO						

SCHEDULE T - PREMIUMS AND OTHER CONSIDERATIONS

Current Year to Date - Allocated by States and Territories

r	Current Year to Date - Allocated by States and Territories 1 Direct Business Only											
				2	3	4	5	6	7	8	9	10
				_	-	-	-	Federal		-	-	
								Employees	Life and			
			A					Health	Annuity	.		
			Active Status	Accident and Health	Madiaara	Madiaaid		Benefits	Premiums & Other	Property/	Total	Depesit Turne
	States, etc.		(a)	Premiums	Medicare Title XVIII	Medicaid Title XIX	CHIP Title XXI	Program Premiums	Considerations	Casualty Premiums	Columns 2 Through 8	Deposit-Type Contracts
1.		۹L	N		0		0	0	0	0	0	0
2.	,	AK	N N	0	0	0	0	0	0	0	0	0
										•	0	0
3.		٩Z	N	0	0	0	0	0	0	0	0	0
4.		AR	N	0	0	0	0	0	0	0	0	0
5.	California (CA	N	0	0	0	0	0	0	0	0	0
6.	Colorado (co	N	0	0	0	0	0	0	0	0	0
7.		СТ	Ν	0	0	0	0	0	0	0	0	0
8.		DE	N	0	0	0	0	0	0	0	0	0
9.	District of Columbia [N	0	0	0	0	0	0	0	0	0
		-										0
10.	Florida F		N	0	0	0	0	0	0	0	0	0
11.	Georgia (GA	N	0	0	0	0	0	0	0	0	0
12.	Hawaii I	-11	N	0	0	0	0	0	0	0	0	0
13.	Idaho I	D	N	0	0	0	0	0	0	0	0	0
14.	Illinois I		N	0	0	0	0	0	0	0	0	0
15.	Indiana I		N	0	0	0	0	0	0	0	0	0
							•••••		•	0	•	
16.	lowa I		N	0	0	0	0	0	0		0	0
17.		<s< td=""><td>N</td><td>0</td><td>0</td><td>0</td><td>0</td><td>0</td><td>0</td><td>0</td><td>0</td><td>J0</td></s<>	N	0	0	0	0	0	0	0	0	J0
18.	Kentucky ł	۲Y	N	0	0	0	0	0	0	0	0	0
19.	Louisiana L	A	N	0	0	0	0	0	0	0	0	
20.		ME	N	0	0	0	0	0	0	0	0	(
21.	-	MD	N	0		0	0	0	0	0	0	C
	•											·
22.		MA	L	0	126,015,632	0	0	0	0	0	126,015,632	C
23.	-	MI	N	0	0	0	0	0	0	0	0	O
24.	Minnesota	MN	N	0	0	0	0	0	0	0	0	C
25.	Mississippi	ИS	N	0	0	0	0	0	0	0	0	
26.		NO	N	0	0	0	0	0	0	0	0	0
20.		-	N N	0	0	0	0	0	0	0	0	
		МТ										0
28.	Nebraska		N	0	0	0	0	0	0	0	0	C
29.	Nevada N	٧V	N	0	0	0	0	0	0	0	0	0
30.	New Hampshire	νн	L	0	114, 134, 786	0	0	0	0	0	114, 134, 786	C
31.	New Jersey		Ν	0	0	0	0	0	0	0	0	0
32.	-	NM	N	0	0	0	0	0	0	0	0	
										•	0	
33.	New York N		N	0	0	0	0	0	0	0	0	0
34.	North Carolina N		N	0	0	0	0	0	0	0	0	0
35.	North Dakota N	ND	N	0	0	0	0	0	0	0	0	0
36.	Ohio	эн 🛛	N	0	0	0	0		0	0	0	0
37.		ЭК	N	0	0	0	0	0	0	0	0	0
38.		-	N	0	0	0	0	0	0	0	0	0
	-	OR .	N									0
39.	Pennsylvania F		L	0	198,079,991	0	0	0	0	0	198,079,991	0
40.	Rhode Island F	રા	L	3,813,813	211,642,686	513,460,579	0	0	0	0	728,917,078	0
41.	South Carolina	SC	N	0	0	0	0	0	0	0	0	0
42.	South Dakota S	SD	Ν	0	0	0	0	0	0	0	0	0
43.		ΓN	N	0	0	0	0	0	0	0	0	0
44.		ΓX	N	0	0	0	0	0	0	0	0	0
												0
45.	Utah l		N	0	0	0	0	0	0	0	0	·····0
46.	Vermont	/T	L	0	66,653,561	0	0	0	0	0		0
47.	Virginia V	٧A	N	0	0	0	0	0	0	0	0	0
48.	Washington		N	0	0	0	0	0	0	0		0
	West Virginia		N	0	0	0	0	0	0	0	0	0
	Wisconsin		N	0	0	0	0	0	0	0	0	0
51.	Wyoming \		N	0	0	0	0	0	0	0	0	0
52.	American Samoa A	AS	N	0	0	0	0	0	0	0	0	ļ0
53.	Guam (GU	N	0	0	0	0	0	0	0	0	0
54.		PR	N	0	0	0	0	0	0	0	0	0
	U.S. Virgin Islands \		N	0	0	0	0	0	0	0	0	0
	-	V I			0					0	·0	0
56.	Northern Mariana		N	~	^	_	^	0	0	^	_	-
		MP	N	0	0	0	0			0	0	0
57.	Canada (JAN	N	0	0	0	0	0	0	0	0	J0
58.	Aggregate Other											
	Aliens (ТС	XXX	0	0	0	0	0	0	0	0	0
59.	Subtotal		XXX	3,813,813	716,526,656	513,460,579	0	0	0	0	1,233,801,048	0
60.	Reporting Entity				. ,							
	Contributions for Emp	olovee										
	Benefit Plans		XXX	0	0	0	0	0	0	0	0	
61.	Totals (Direct Busines		XXX	3,813,813	716,526,656	513,460,579	0	0	0		1,233,801,048	0
01.	DETAILS OF WRITE-		~~~	5,013,013	1 10,020,000	010,400,079	U	U	U	U	1,200,001,048	
50004	DETAILS OF WRITE-	син										
58001.			XXX			+					+	
58002.			XXX									
58003.			XXX									
	Summary of remaining	1										
	write-ins for Line 58 fro											
	overflow page		XXX	0	0	0	0	0	0	0	0	
58999	Totals (Lines 58001 th											
	58003 plus 58998)(Lin											
	above)		XXX	0	0	0	0	0	0	0	0	0
	e Status Counts:		-							•	· ·	a

 above)
 XXX
 0
 0
 0

 (a) Active Status Counts:
 L
 L
 L
 Leensed or Chartered - Licensed Insurance carrier or domiciled RRG.

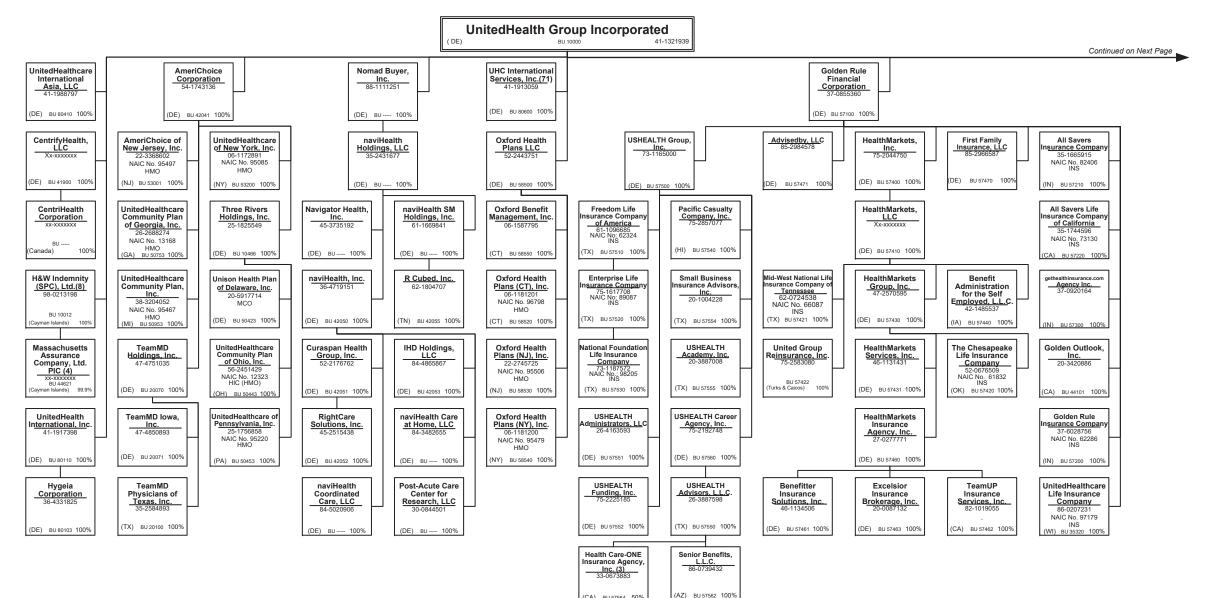
 E - Eligible - Reporting entities eligible or approved to write surplus lines in the state......
 N - None of the above - Not allowed to write business in the state.....

 Premiums are allocated by state based on geographic market.

.0 52

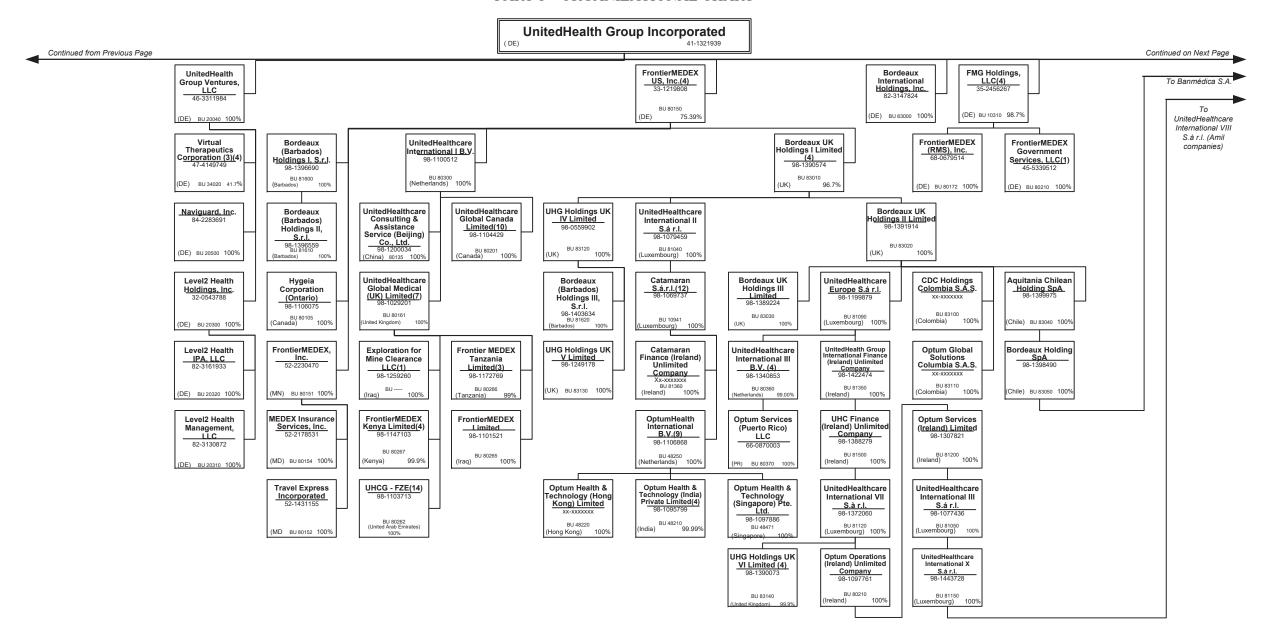
R - Registered - Non-domiciled RRGs.. .0 Q - Qualified - Qualified or accredited reinsurer.0

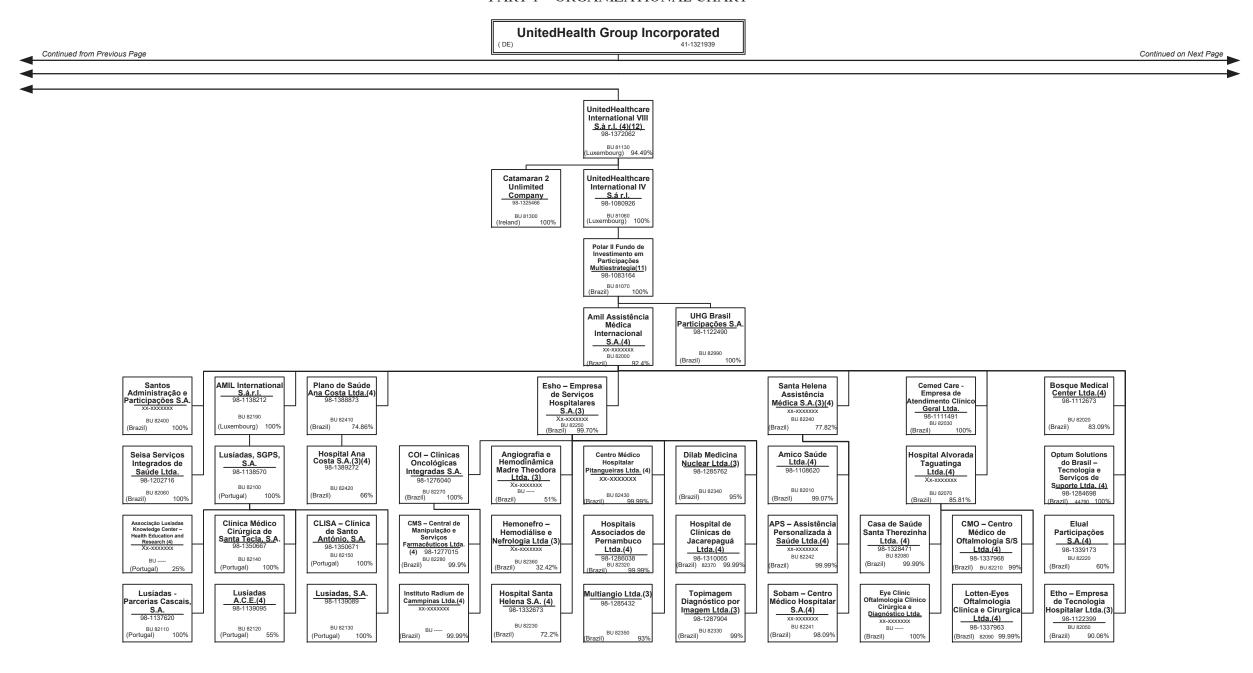
..5

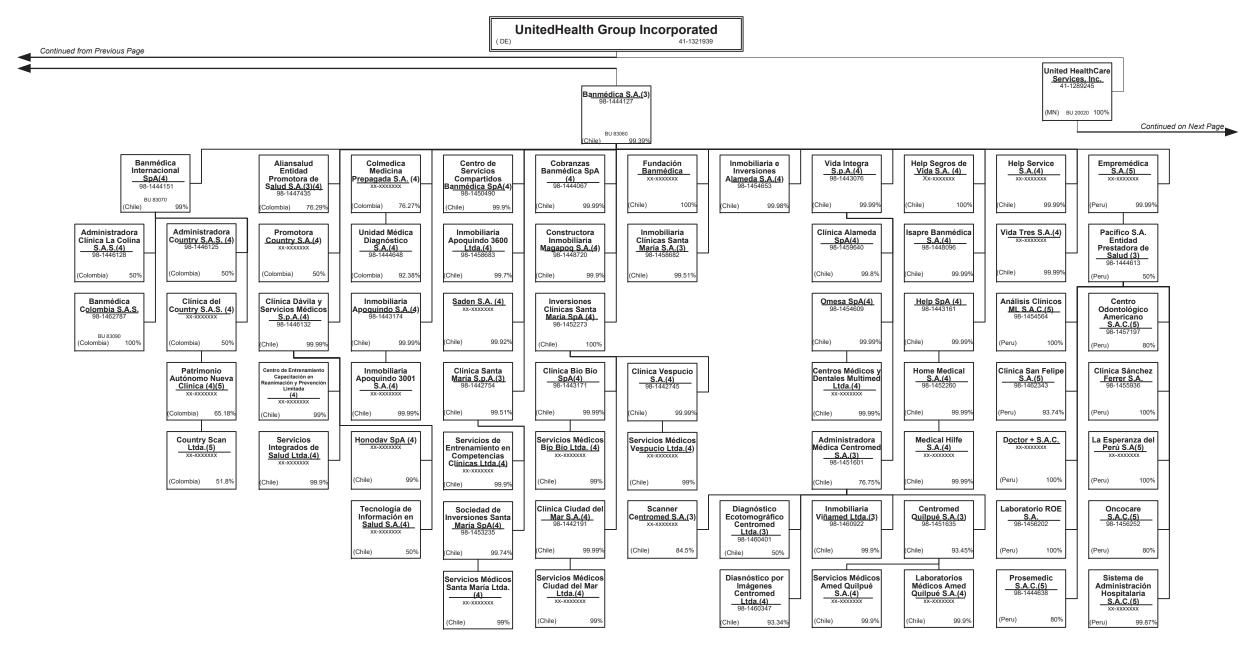


(CA) BU 57564 50%

сл



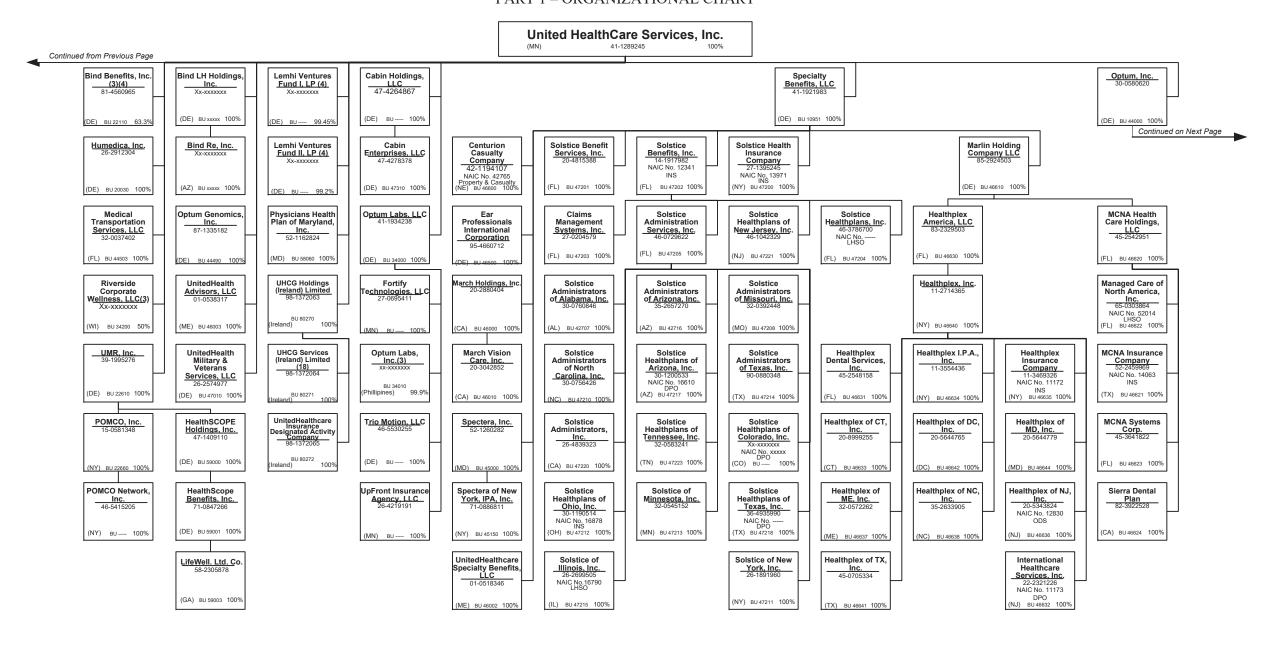


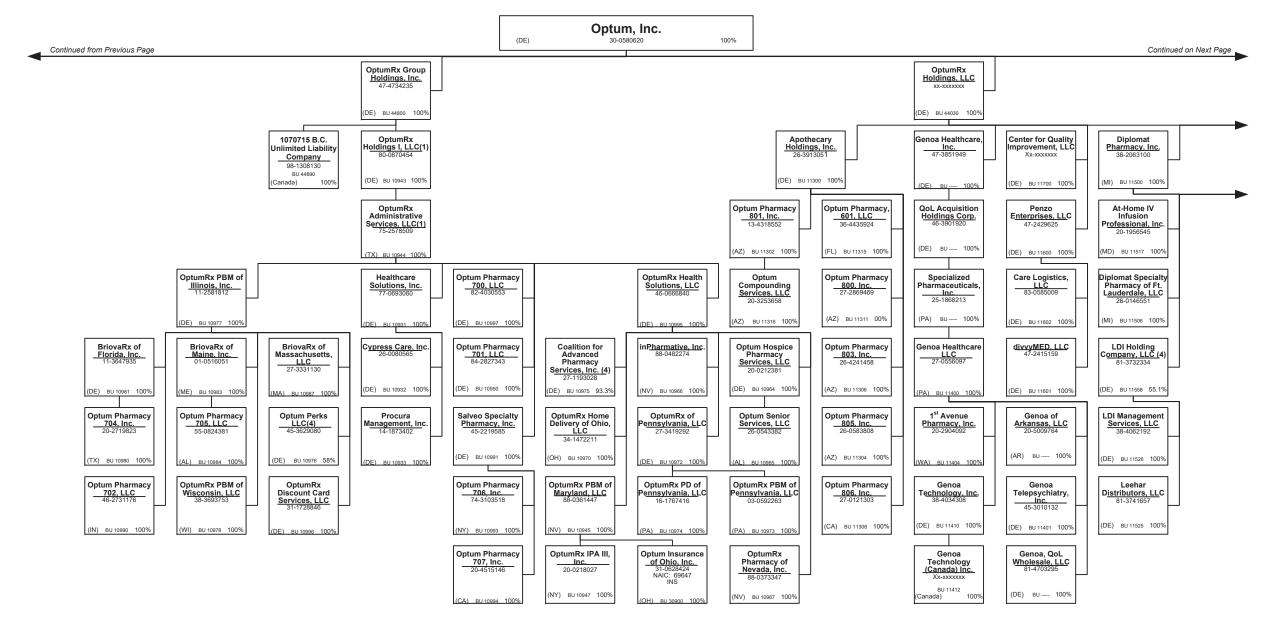


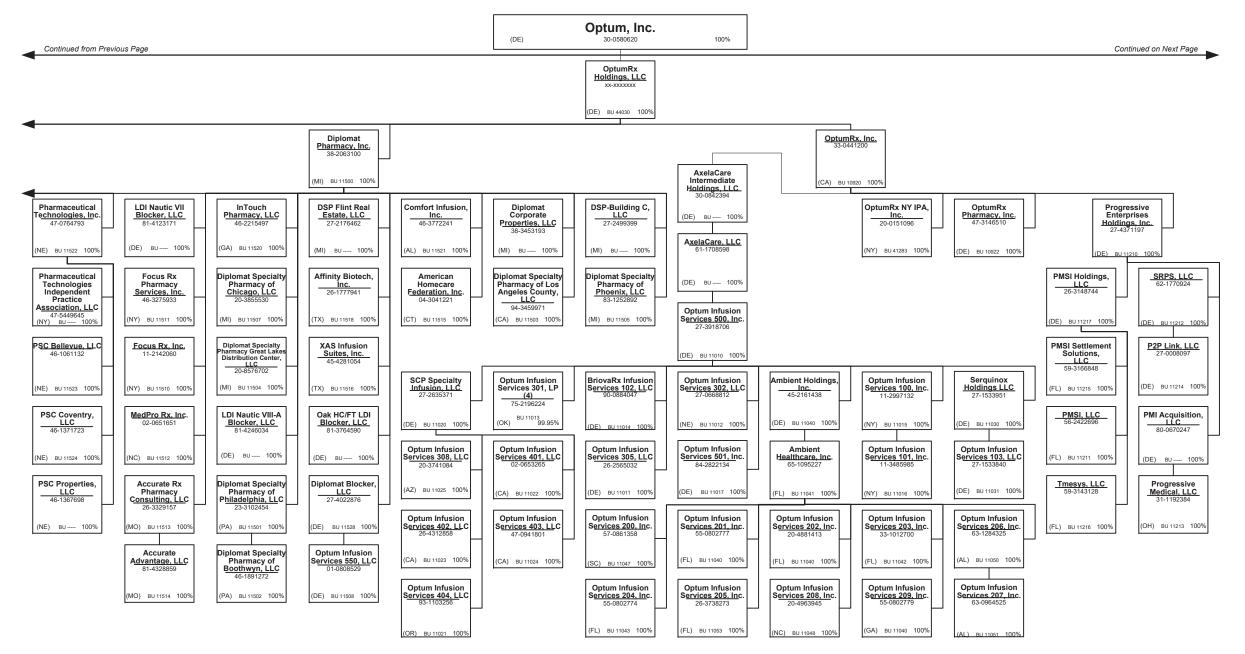
SCHEDULE Y – INFORMATION CONCERNING ACTIVITIES OF INSURER MEMBERS OF A HOLDING COMPANY GROUP

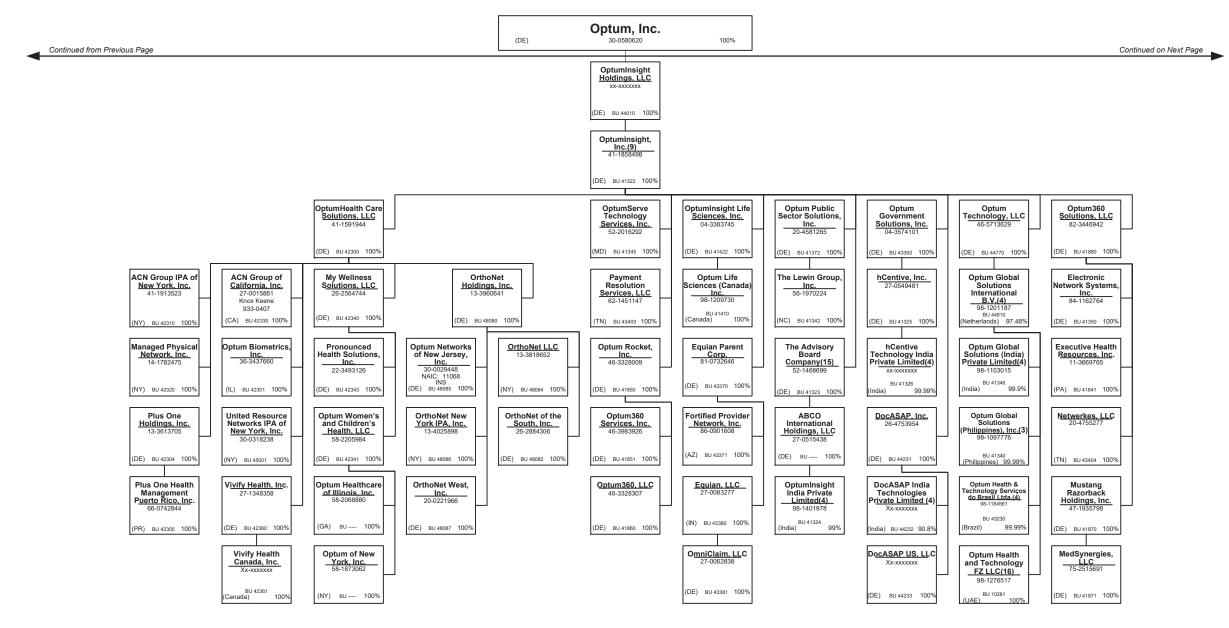
PART 1 – ORGANIZATIONAL CHART

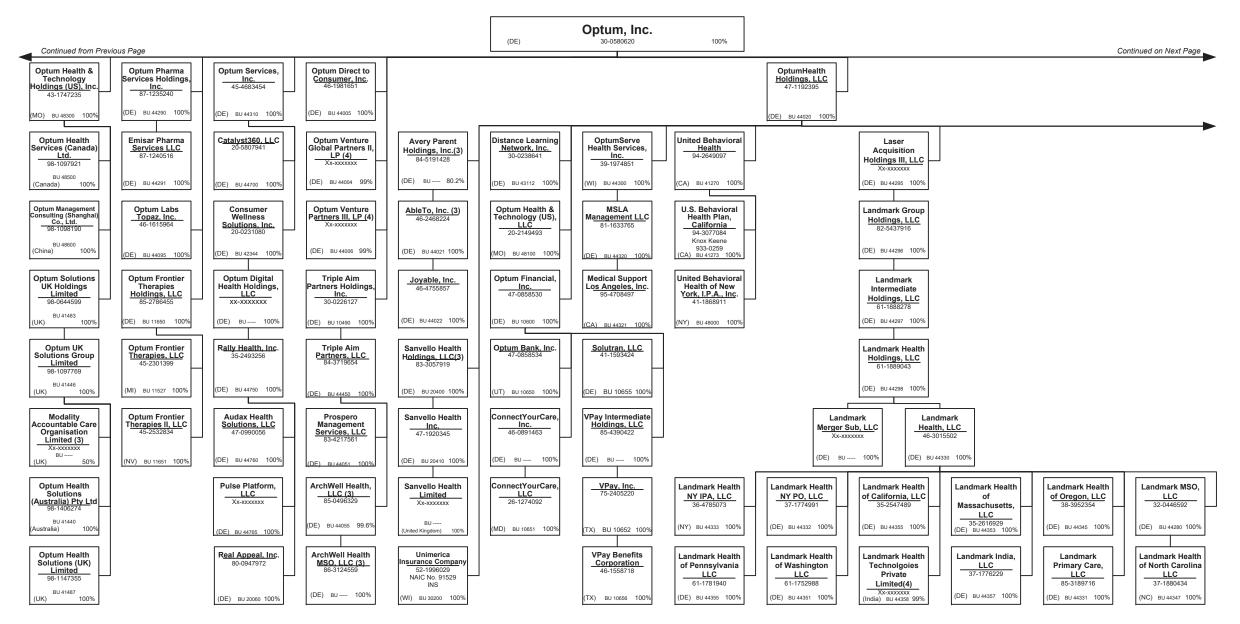
					United He	ealthCare Servi	ces, Inc.					
Continued from Prev	ious Page					<u> </u>			Continued on Next Page			
Dental Benefit <u>Providers, Inc.</u> 41-2014834 (DE) BU 42151 100%	MAMSI Life and Health Insurance <u>Company</u> 52-1803283 NAIC No. 60321 INS (MD) BU 58050 100%	MD-Individual Practice Association, Inc. 52-1169135 NAIC No. 96310 HMO (MD) Bu ssors 100%	Optimum Choice, 10. 52-1518174 NAIC No. 96940 HMO (MD) BU 59010 100%	PacifiCare Life and Health Insurance <u>Company</u> 35-1137395 NAIC No. 70785 INS (IN) BU 35300 100%	PacifiCare Life Assurance Company 95-2829463 NAIC No. 84506 INS (Co) Bu\$3310 100%	PacifiCare of Arizona, Inc. 94-3267522 NAIC No. 95617 HCSO (HMO) (AZ) BU 55300 HO%	PacifiCare of Colorado, Inc. 84-1011378 NAIC No. 95434 HMO (CO) BU 55320 100%	Preferred Care Network of Florida, Inc. 20-3391186 NAIC No. 12756 HMO (FL) BU 44502 100%	UnitedHea 41-192 (DE) BU 593	2511	Preferred Care <u>Network, Inc.</u> 01-0788576 NAIC No. 12155 HMO (FL) BU 44501 100%	PreferredOne Administrative Services, Inc. 41-1846481 (MN) BU 28001 100%
DBP Services of New York IPA, Inc. 52-1811176	Preferred Care Partners <u>Holding, Corp.</u> 65-0683927	PHC Subsidiary Holdings, LLC 35-2288416	Symphonix Health Holdings, LLC 46-1536748	Tufts Health Freedom Plans, Inc. 30-0858646	U <u>HC of California</u> 95-2931460 Knox Keene 933-0126	Rocky Mountain Health Maintenance Organization, Incorporated 84-0614905 NAIC No. 95482	Arizona Physicians IPA, Inc. 86-0813232	Capital City Medical Group, L.L.C. 27-3955254	Harken Health Insurance Company 35-1279304 NAIC No. 79480	Neighborhood Health Partnership, Inc. 65-0996107 NAIC No. 95123	Sierra Health Services, Inc. 88-0200415	PreferredOne Insurance Company 81-0625135 NAIC No. 11817
(NY) BU 42153 100%	(FL) BU 44600 100%	(TX) BU 44130 100%	(DE) BU 44900 100%	(DE) BU 28001 100%	(CA) BU 55310 100%	HMO (CO) BU 56000 100%	(AZ) BU 50363 100%	(LA) BU 45110 100%	INS (WI) BU 55010 100%	HMO (FL) BU 55215 100%	(NV) BU 10700 100%	Property & Casualty (MN) BU 36001 100%
Dental Benefit Providers of <u>California, Inc.</u> 52-1452809 Knox Keene 933-0255 (CA) 8U 42150 100%	Preferred Care Partners Medical <u>Group, Inc.</u> 26-1845018 (FL) BU 44602 100%	Physicians Health Choice of Texas, LLC 04-3677255 NAIC No. 11494 HMO (TX) BU 44132 100%	UnitedHealthcare Insurance Company of <u>America</u> 38:2044243 NAIC No. 84549 INS (II) BIL44001 100%	Tufts Health Freedom Insurance <u>Company</u> 47-3788473 NAIC No. 15737 INS (NH) BU 38001 100%	UHIC Holdings, Inc. 41-1921008		New Orleans Regional Physician Hospital Organization, L.L.C. 72-1267232	Southwest Michigan Health Network Inc. 38-2609888 (MI) BU 22492 100%	UnitedHealthcare Insurance Company of the River Valley 20-1902768 NAIC No. 12231 INS (IL) BU 33600 100%	UnitedHealthcare of Alabama. Inc. 63-0899562 NAIC No. 95784 HMO (AL) BU 50100 100%	Behavioral Healthcare Options, Inc. 88-0267857 (NV) BU 41292 100%	Family Health Care Services 88-0223385 (NV) BU 10463
Dental Benefit Providers of Illinois, Inc. 36-4008355 NAIC No. 52053 LHSO (HMO) (IL) BU42152	Preferred Care Partners, Inc. 65-0885893 NAIC No. 11176 HMO (FL) BU 44601	Ovations, Inc. 41-1921007	UnitedHealthcare Benefits of Texas, Inc. 33-0115163 NAIC No. 95174 HMO (TX) BU 55360 100%	UnitedHealthcare Benefits Plan of <u>California</u> 47-3221444 Knox Keene: 933 0517 (CA) BU 37572 100%	UnitedHealthcare Insurance Company(13) 36:279571 NAIC No. 79413 INS (CT) BU 30100 100%		Peoples Health, Inc. 20-5662149 NAIC No. 13607 HMO (LA) BU 45101 100%	UnitedHealthcare of Arizona. Inc. 86-0507074 NAIC No. 96016 HCSO (HMO) (AZ) BU 50300 100%	UnitedHealthcare of <u>Arkansas. Inc.</u> 63-1036819 NAIC No. 95446 НМО (AR) ви 50400 100%	UnitedHealthcare of <u>Colorado. Inc</u> . 84-1004639 NAIC No. 95090 HMO (CO) BU 50600 100%	Family Home Hospice. Inc. 88-0257036	Health Plan of Nevada. Inc. 88-021035 NAIC No. 96342 HMO (NV) BU 55700 100%
National Pacific Dental, Inc. 76-0196559 NAIC No. 95251 HMO (TX) BU 42004	UnitedHealthcare Integrated Services, Inc. 86-0618309 HMO (AZ) BU 42015 100%	UnitedHealthcare Community Plan of Texas, L.L.C. 91-2008361 NAIC No. 11141 HMO (TX) BU 42025 100%	UnitedHealthcare Community Plan o <u>f California, Inc.</u> 46-4348775 Knox Keene: 933 0499 (CA) BU 42043 100%	UnitedHealthcare of Kentucky, Ltd.(6) 62.1240316 NAIC No. 96644 HMO (KY) BU 51710 94.17%	5995 M <u>innetonka, LL</u> C 35-2607738 (DE) BU 30102 100%	E <u>P Campus I, LL</u> C 35-2607738 (DE) BU 30101 100%	UnitedHealthcare of Florida_Inc. 59-1293865 NAIC No. 95264 HMO (FL) BU 50931 100%	UnitedHealthcare of Georgia, Inc. 58-1653544 NAIC No. 95850 HMO (GA) BU 51000 100%	UnitedHealthcare of Illinois. Inc. 36-3280214 NAIC No. 95776 HMO (IL) BU 51310 100%	UnitedHealthcare of Louisiana. Inc. 72-1074008 NAIC No. 95833 HMO (LA) BU 51800 100%	Mesquite Liberty, LLC (3) 27-0203906 (NV) ви 80.36%	Northern Nevada Health Network, Inc. 88-0245121 (NV) BU 22770 100%
Nevada Pacific Dental 88-0228572 NAIC No. 95758 PLHSO (HMO) (NV) BU 42002 NO%		XLHealth Corporation 52-2102846 (MD) BU 44400 100%	UnitedHealthcare of <u>New England, Inc.</u> 05-0413469 NAIC No. 95149 HMO (RI) BU 52100 100%	UnitedHealthcare of Ohio, Inc. 31-1142815 NAIC No. 95186 HIC (HMO) (OH) BU 53510 100%	Oxford Health Insurance, Inc. 22-2797560 NAIC No. 78026 INS (NY) BU 58545 100%	Unimerica Life Insurance Company of New York 01-0637149 NAIC No. 11596 INS (NY) BU 30500 100%	UnitedHealthcare of Mississippi, Inc. 63-1036817 NAIC No. 95716 HMO (MS) BU 52400 100%	UnitedHealthcare of North Carolina, Inc. 56-1461010 NAIC No. 95103 HMO (NC) BU 53310 100%	UnitedHealthcare of South <u>Carolina, Inc.</u> 35-2674992 NAIC No. 16740 HMO (SC) BU 54500 100%	UnitedHealthcare of Texas, Inc. 95-3939697 NAIC No. 95765 HMO (TX) BU 54300 100%	P <u>rime Health, In</u> c. 88-0253112 (NV) BU 22813 100%	Sierra Health and Life Insurance Company, Inc. 94-0734860 NAC No. 71420 INS (NV) BU 35700 100%
Care Improvement Plus Group Management, LLC 20-8375685 (MD) BU 100%	Care Improvement Plus of Texas Insurance Company 45-4976934 NAIC No. 12558 INS (TX) BU 44402 100%	Care Improvement Plus South Central Insurance Company 20-3888112 NAC No. 1287 INS Knox Keene 933-0543 (AR) BU 44403 100%	UnitedHealthcare of <u>Oklahoma, Inc</u> . 33-0115166 NAIC No. 96903 HMO (OK) BU 55340 100%	UnitedHealthcare of Oregon, Inc. 93-0938819 NAIC No. 95893 HCSC (HMO) (OR) BU 55350 100%	UnitedHealthcare Insurance Company of Illinois 36-3800349 NAIC No. 60318 INS (IL) BU 32010 100%	UnitedHealthcare Insurance Company of New York 11-3283886 NAIC No. 60093 INS (NY) BU 30400 100%	UnitedHealthcare of the <u>Mid-Atlantic, Inc.</u> 52-1130183 NAIC No. 95025 HMO (MD) BU 52300 100%	UnitedHealthcare of the Midlands, Inc. 47-0676824 NAIC No. 95591 HMO (NE) BU 52700 100%	UnitedHealthcare of the Midwest, Inc. 43-1361841 NAIC No. 96385 HMO (MO) BU 52500 100%	UnitedHealthcare of Utah, Inc. 41-1488563 NAIC No. 95501 HMO (UT) BU 54400 100%	Sierra Health-Care Options, Inc. 88-0254322	Sierra Home Medical Products, Inc. 88-0385705 (NV) BU 10453 100%
	Care Improvement Plus Wisconsin Insurance Company 27-5038136 NAIC No. 14041 INS (WI) BU 44404 100%	XLHealth Corporation India Private Limited(4) 98-1107695 08-1107695 099.998%	UnitedHealthcare of the Rockies, Inc. 86-0875231 NAIC No. 95685 HMO (UT) BU55330 100%	UnitedHealthcare of <u>Washington, Inc.</u> 91-1312551 NAIC No. 48038 HCSC (HMO) (WA) BU 55370 100%	UnitedHealthcare of <u>New Mexico, Inc.</u> 26-2697886 NAIC No. 13214 HMO (NM) BU 42073 100%	UnitedHealthcare Service LLC 47-0854646 (DE) BU 30310 100%	UnitedHealthcare of <u>Wisconsin, Inc</u> . 39-1555888 NAIC NO. 95710 HMO (WI) BU 54900 100%	UnitedHealthcare Plan of the River Valley, Inc. 36-3379945 NAIC No. 95378 HMO (IL) BU 55600 100%			Southwest Medical Associates. Inc. 88-0201420 (NV) BU 122720 100%	Sierra Nevada Administrators, Inc. 88-0264562 (NV) BU 22710 100%

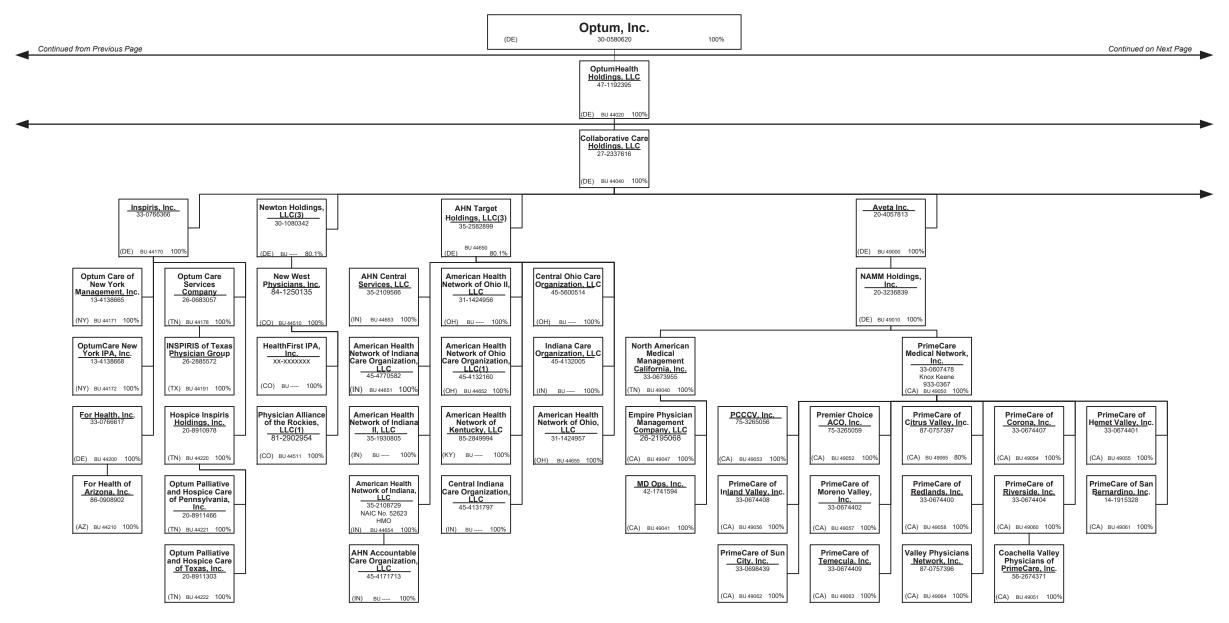


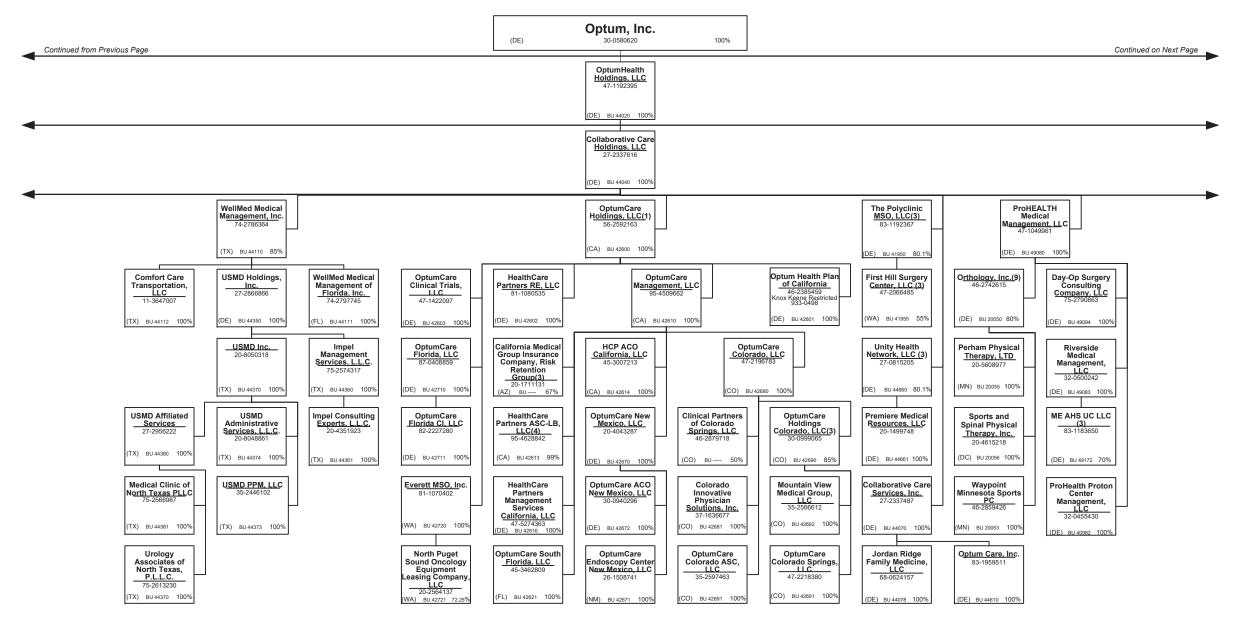




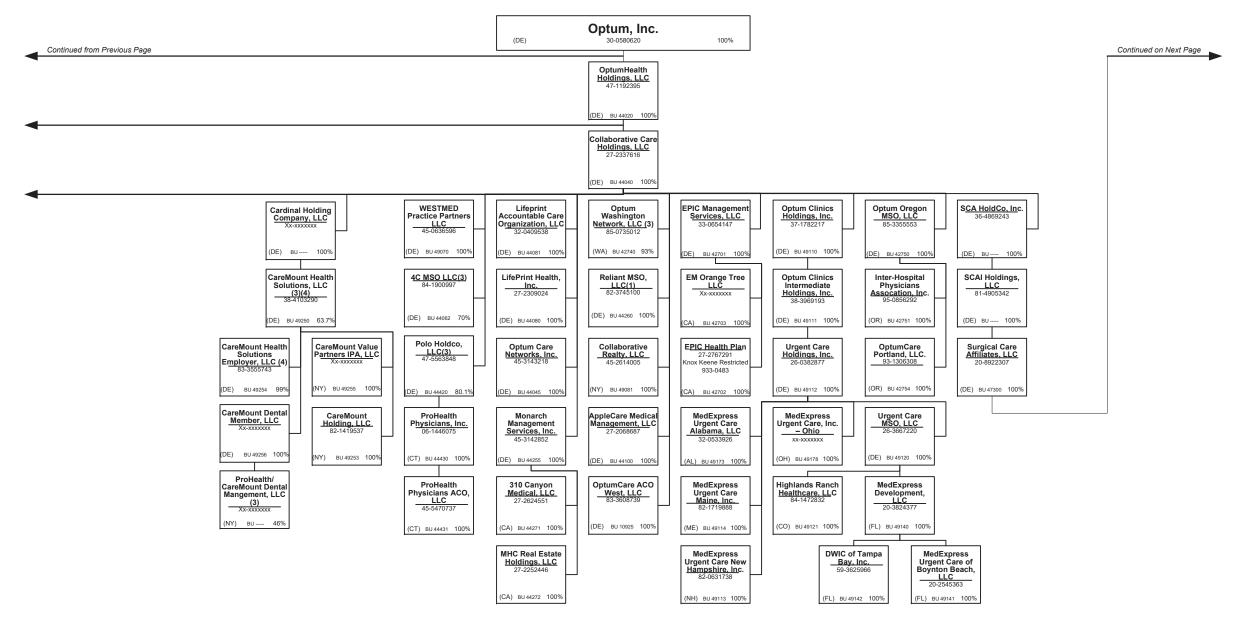


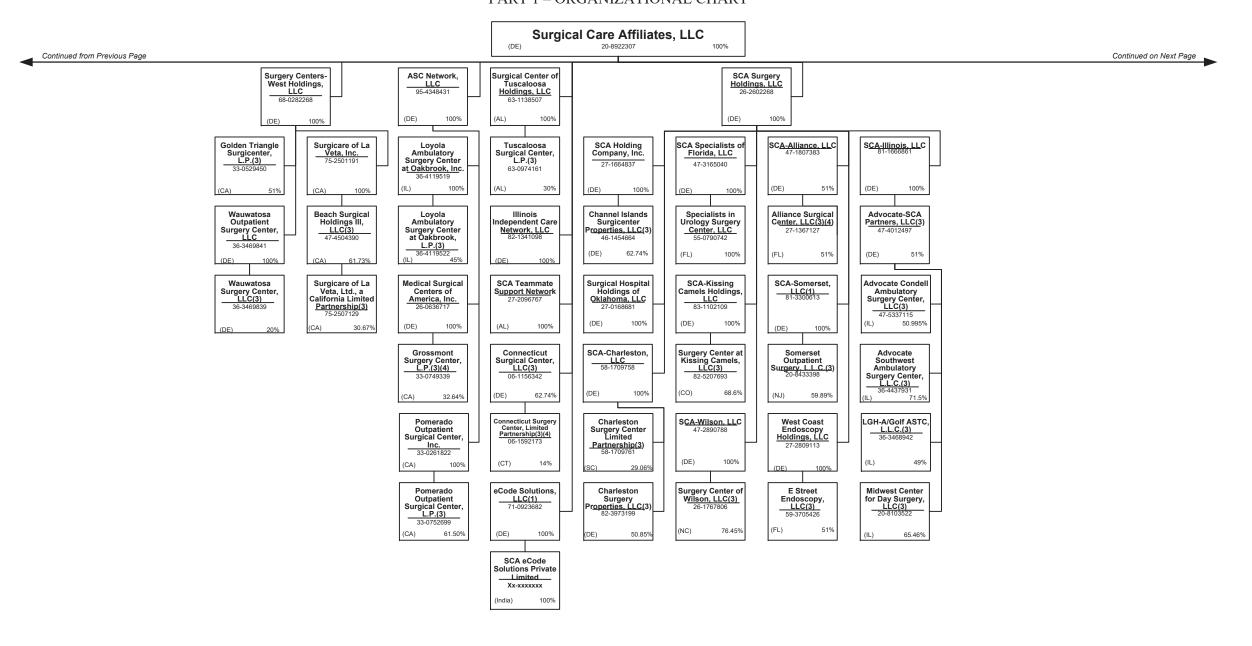




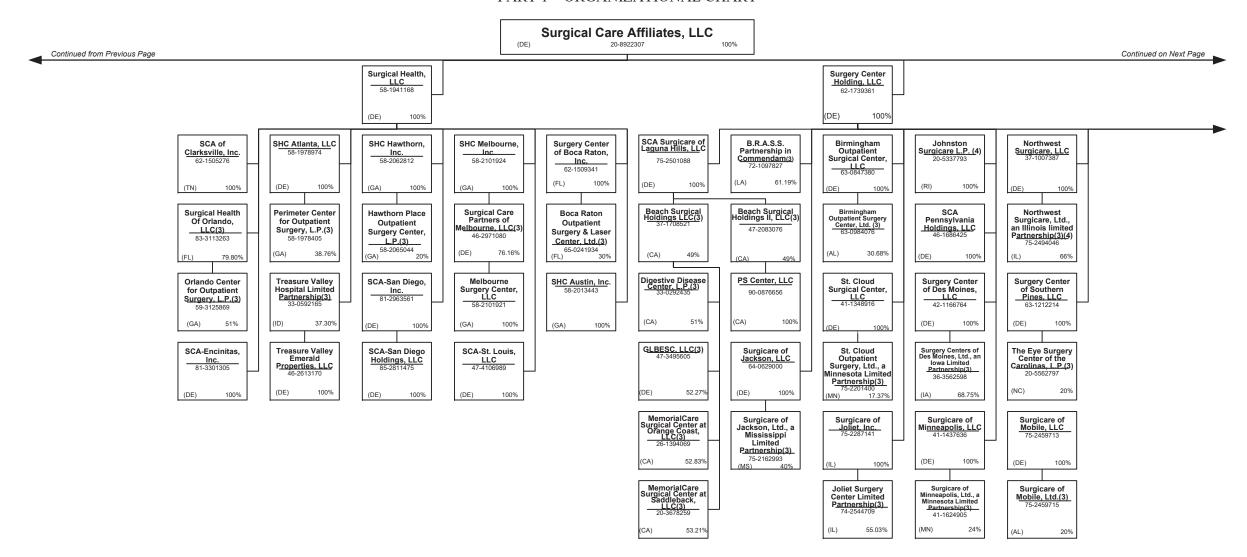


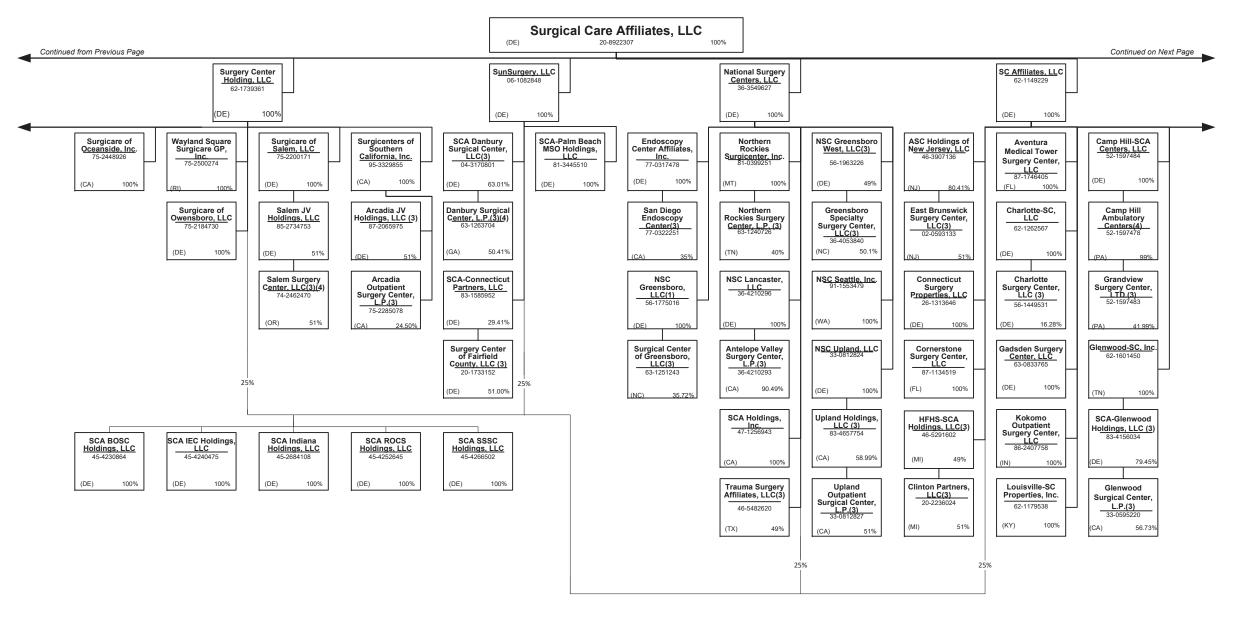
თ ___



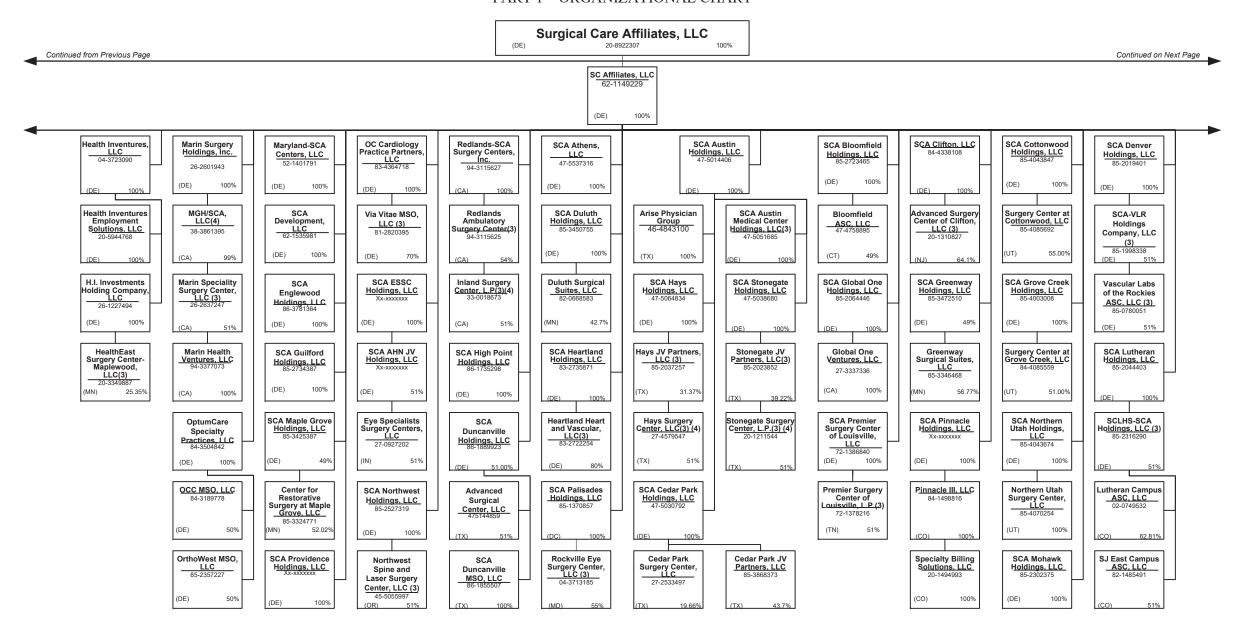


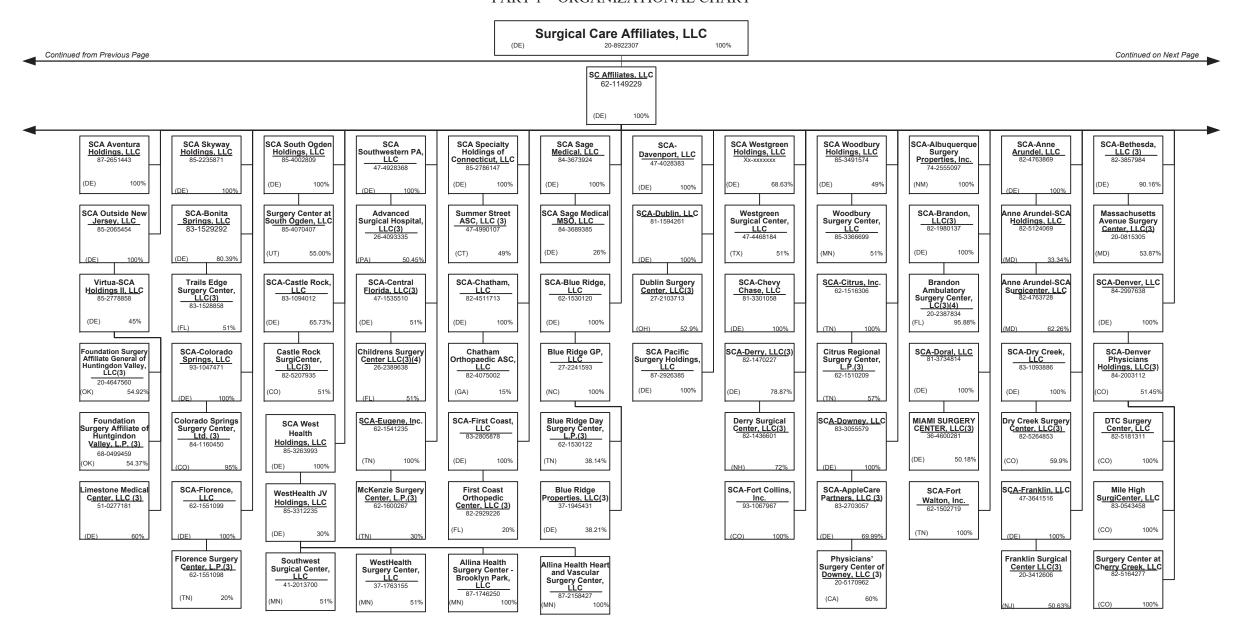
15.13




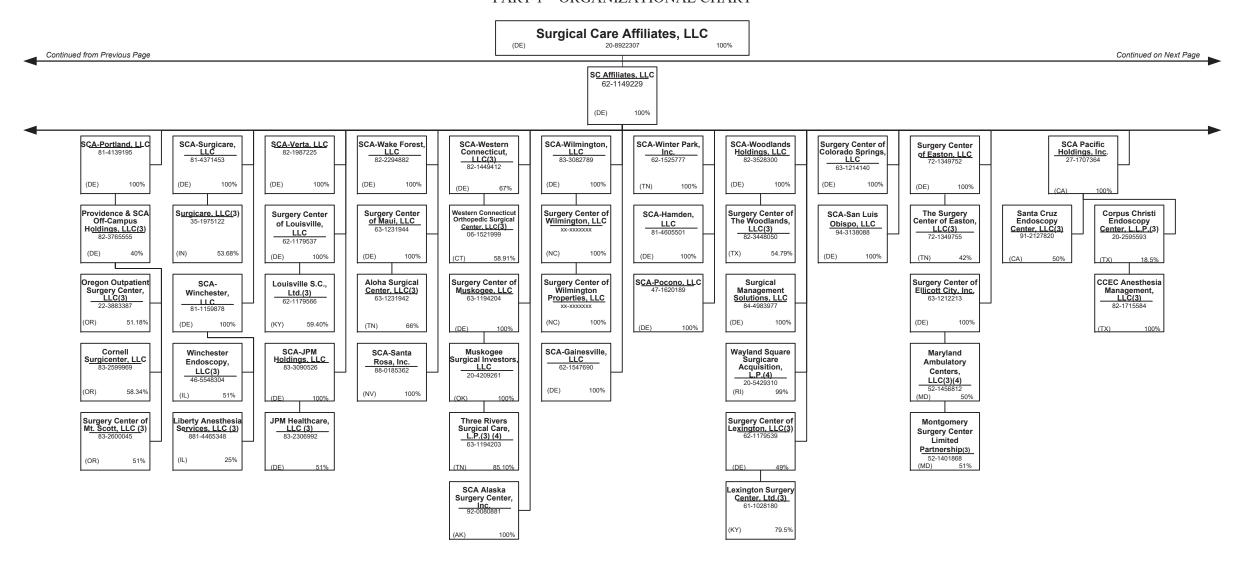


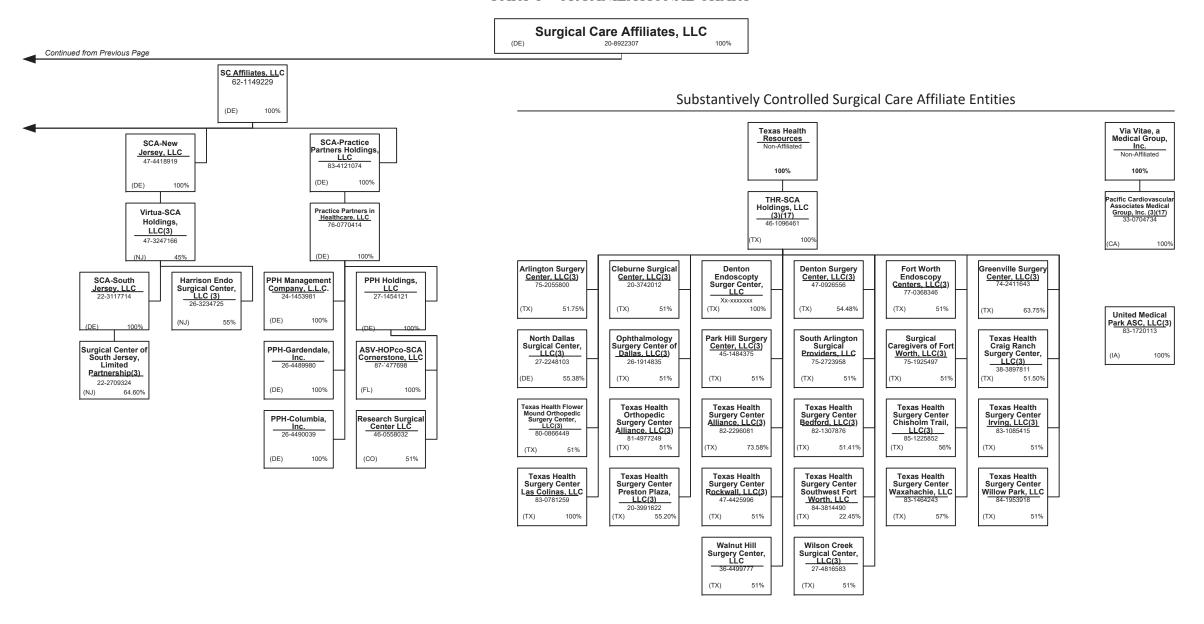
15.15











Entity Name	Juris.	Federal Tax ID	Entity Name	Juris.	Federal Tax ID
4C Medical Group, PLC	AZ	45-2402948	HealthCare Partners Affiliates Medical Group	CA	95-4526112
A.G. Dikengil, Inc.	NJ	22-3149900	HealthCare Partners ASC-HB, LLC	CA	26-4247365
AbleTo Behavioral Health Services of Michigan, P.C.	MI	85-4328419	HealthCare Partners Associates Medical Group, P.C.	CA	45-5273760
AbleTo Behavioral Health Services of New Jersey, P.C.	NJ	85-4306375	HealthCare Partners Medical Group, P.C.	CA	95-4340584
AbleTo Behavioral Health Services, P.C.	CT	47-5519672	Homecare Dimensions of Florida, Inc.	TX	81-0884465
AbleTo Licensed Clinical Social Worker Services, P.C.	CA	85-0739865	Homecare Dimensions, Inc.	TX	74-2758644
AppleCare Hospitalists Medical Group, Inc.	CA	14-1890491	IN Style OPTICAL, LLC	MA	27-3296953
AppleCare Medical ACO, LLC	CA	45-2852872	Inland Faculty Medical Group, Inc.	CA	33-0618077
AppleCare Medical Group St. Francis, Inc.	CA	33-0845269	Inspiris Medical Services of New Jersey, P.C.	NJ	45-2563134
AppleCare Medical Group, Inc.	CA	33-0898174	INSPIRIS of Michigan Medical Services, P.C.	MI	27-1561674
ArchWell Health Professional Services Holding Co.	DE	86-3278602	INSPIRIS of New York Medical Services, P.C.	NY	13-4168739
ArchWell Health Professional Services of Alabama, LLC	AL	86-3152173	INSPIRIS of Pennsylvania Medical Services, P.C.	PA	26-2895670
ArchWell Health Professional Services of Kansas, P.A.	KS	86-3241870	Landmark Connect of California, PC	CA	36-4886532
ArchWell Health Professional Services of North Carolina, P.C.	NC	86-3222071	Landmark Connect of Oregon, P.C.	OR	82-4121823
ArchWell Health Professional Services of Oklahoma, LLC	OK	86-3190019	Landmark Connect of Pennsylvania, PC	PA	82-4513634
ARTA Western California, Inc.	CA	33-0658815	Landmark Connect of Washington, P.C.	WA	82-4273042
Aspectus, Inc.	MA	04-3403101	Landmark Medical of Arkansas, P.A.	AR	85-0997438
Beaver Medical Group, P.C.	CA	33-0645967	Landmark Medical of California, PC	CA	47-4553619
Better Health Value Network, LLC	WA	47-4349079	Landmark Medical of Connecticut, PC	СТ	83-2295301
Bexar Imaging Center, LLC	TX	22-3858211	Landmark Medical of Florida, P.A.	FL	85-0838149
California Spring Holdings, PC	CA	61-0661243	Landmark Medical of Idaho, PC	D	COLOR STOCK
CareMount Health Solutions ACO, LLC	NY	-	Landmark Medical of Kansas, P.A.	KS	82-4633545
CareMount Medical, P.C.	NY	13-3544120	Landmark Medical of Kentucky, PSC	KY	82-4881602
Centers for Family Medicine, GP	CA	33-0483510	Landmark Medical of Louisiana, a Professional Corporation	LA	82-4881732
Connect Medical, P.C.	NY	32-0551188	Landmark Medical of Massachusetts, PLLC	MA	81-5364097
David Moen, M.D. P.C.	NY	81-5101448	Landmark Medical of Michigan, P.C.	ML	86-3599871
David R. Ferrell, M.D., P.C.	NV	45-2380022	Landmark Medical of Mississippi, P.C.	MS	82-5084178
Day-OP Center Of Long Island Inc.	NY	11-2811353	Landmark Medical of Missouri, P.C.	MO	82-4857713
Durable Medical Equipment, Inc.	MA	04-3106404	Landmark Medical of New Hampshire, P.C.	NH	85-1174070
Empire Physicians' Medical Group, Inc.	CA	33-0181426	Landmark Medical of North Carolina, P.C.	NC	82-4256752
Everett Physicians, Inc. P.S.	WA	81-1625636	Landmark Medical of Ohio, Professional Corporation	OH	82-4864947
First Hill Surgery Center, LLC	WA	47-2066485	Landmark Medical of Oregon, PC	OR	47-2926188
Greater Phoenix Collaborative Care, P.C.	AZ	27-2337725	Landmark Medical of Pennsylvania, PC	PA	81-1605378

Entity Name	Juris.	Federal Tax ID	Entity Name	Juris.	Federal Tax ID
Landmark Medical of Rhode Island, PC	RI	84-2830065	MedExpress Urgent Care Arkansas, P.A.	AR	46-4348120
Landmark Medical of Texas, PA	TX	83-2296389	MedExpress Urgent Care California, P.C.	CA	82-0930142
Landmark Medical of Utah, PC	UT	84-2660339	MedExpress Urgent Care Connecticut, P.C.	CT	81-1956812
Landmark Medical of Virginia, P.C.	VA	85-0839774	MedExpress Urgent Care Idaho, P.C.	D	82-1135336
Landmark Medical of Washington, PC	WA	47-3028655	MedExpress Urgent Care Illinois, P.C.	L	47-4308614
Landmark Medical, P.C.	NY	47-1588943	MedExpress Urgent Care Iowa, P.C.	IA	81-5353472
Level2 Medical Services, P.A.	DE	84-5003916	MedExpress Urgent Care Kansas, P.A.	KS	47-1919283
Level2 Medical Services, P.A. New Jersey	NJ	87-2684015	MedExpress Urgent Care Minnesota P.C.	MN	81-1125396
Level2 Medical Services, P.C. Alaska	AK	87-2600511	MedExpress Urgent Care Missouri P.C.	MO	47-3132625
Level2 Medical Services, P.C. California	CA	84-5003916	MedExpress Urgent Care North Carolina, P.C.	NC	81-5138747
Level2 Medical Services, P.C. Utah	UT	87-0989804	MedExpress Urgent Care Oregon, P.C.	OR	82-1919436
March Vision Care Group, Incorporated	CA	95-4874334	MedExpress Urgent Care Rhode Island, P.C.	RI	81-5362765
March Vision Care IPA, Inc.	NY	27-3115058	MedExpress Urgent Care South Carolina, P.C.	SC	81-5380706
March Vision Care of Texas, Inc.	TX	45-4227915	MedExpress Urgent Care Texas, P.A.	TX	47-5147441
MAT-RX DEVELOPMENT, L.L.C.	TX	43-1967820	MedExpress Urgent Care Washington, P.C.	WA	82-2443118
Mat-Rx Fort Worth GP, L L.C.	TX	35-2262695	MedExpress Urgent Care Wisconsin, S.C.	WI	81-4281678
ME Urgent Care Nebraska, Inc.	NB *	81-0936574	MedExpress Urgent Care, Inc West Virginia	wv	26-4546400
MedExpress Employed Services, Inc.	DE	81-1265129	MedExpress Urgent Care, P.C Georgia	GA	47-1804667
MedExpress Primary Care Arizona, P.C.	AZ	81-4550969	MedExpress Urgent Care, P.C Indiana	IN	90-0929572
MedExpress Primary Care Arkansas, P.A.	AR	84-4234388	MedExpress Urgent Care, P.C Maryland	MD	45-3461101
MedExpress Primary Care Kansas, P.A.	KS	81-4605885	MedExpress Urgent Care, P.C Massachusetts	MA	47-1857908
MedExpress Primary Care Maryland, P.C.	MD	82-3384324	MedExpress Urgent Care, P.C Michigan	MI	46-4793937
MedExpress Primary Care Massachusetts, P.C.	MA	82-1096099	MedExpress Urgent Care, P.C Oklahoma	OK	47-1824365
MedExpress Primary Care Minnesota P.C.	MN	81-4396738	MedExpress Urgent Care, P.C Pennsylvania	PA	26-3750502
MedExpress Primary Care Oklahoma, P.C.	OK	83-1077265	MedExpress Urgent Care, P.C Tennessee	TN	45-4973138
MedExpress Primary Care South Carolina, P.C.	SC	83-0764858	MedExpress Urgent Care, P.C Virginia	VA	45-3123110
MedExpress Primary Care Texas, P.A.	TX	84-2500750	MedExpress Urgent Care, P.S.C Kentucky	KY	83-1565124
MedExpress Primary Care Virginia, P.C.	VA	82-3395792	MedExpress, Inc Delaware	DE	45-5436856
MedExpress Primary Care West Virginia, Inc.	ww	82-4401181	Memorial Healthcare IPA, GP	CA	95-4688463
MedExpress Primary Care Wisconsin, S.C.	W	81-4563448	MH Physician Three Holdco, a Medical Corporation	CA	27-4691544
MedExpress Urgent Care - New Jersey, P.C.	NJ	45-5388778	MHCH, Inc.	CA	80-0507474
MedExpress Urgent Care - Northern New Jersey PC	NJ	83-2089623	MHIPA Physician Two Holdco, a Medical Corporation	CA	27-4691508
MedExpress Urgent Care Arizona, P.C.	AZ	81-4030280	Mobile Medical Services of New Jersey, PC	NJ	81-2977678

Entity Name	Juris.	Federal Tax ID	Entity Name	Juris.	Federal Tax ID
Mobile Medical Services, P.C.	NY	30-0445773	ProHealth Physicians, P.C.	СТ	06-1469068
Moen, M.D., P.C.	CA	85-3287029	ProHEALTH Urgent Care Medicine of New Jersey LLP	NJ	47-5661535
Monarch Health Plan, Inc.	CA	22-3935634	ProHEALTH Urgent Care Medicine, PLLC	NY	46-1883579
Monarch HealthCare, A Medical Group, Inc.	CA	33-0587660	Prospero Health Partners Florida, Inc.	FL	85-0775386
Monika Roots, M.D., P.C.	CA	84-4887072	Prospero Health Partners New York, P.C.	NY	82-2400620
Mosaic Management Services, Inc.	CA	20-5892451	Prospero Health Partners North Carolina, P.C.	NC	84-4569314
NAMM Medical Group Holdings, Inc.	CA	56-2627070	Prospero Health Partners, P.C.	MN	84-3234753
NAMM MGH, Inc.	CA	61-1627269	Prospero Medical Services New Jersey, P.C.	NJ	84-3844362
naviHealth Coordinated Care SC, P.C.	M	85-0975337	Prospero Medical Services, P.A.	FL	87-2406404
naviHealth Michigan HBPC, P.C.	M	84-3469040	Psychiatry Services of New York, P.C.	NY	85-0921665
New York Licensed Clinical Social Work, P.C.	NY	86-3891057	Redlands Family Practice Medical Group, Inc.	CA	56-2627067
Nifty After Fifty/Monarch, LLC	CA	26-2995765	Reliant Medical Group The Endoscopy Center, LLC	MA	20-5251393
Northwest Medical Group Alliance, LLC	WA	91-1699944	Reliant Medical Group, Inc.	MA	04-2472266
NPN IPA Washington, PLLC	WA	61-1855159	Riverside Community Healthplan Medical Group, Inc.	CA	33-0055097
OHR Physician Group, P.C.	OR	93-0979031	Riverside Electronic Healthcare Resources, Inc.	CA	20-3420379
Optum Clinic, P.A.	TX	75-2778455	Riverside Pediatric Group, P.C.	NJ.	22-3624559
Optum Medical Services of California, P.C.	CA	30-0826311	Robert B. McBeath, M.D. II, P.C.	NV	86-0857176
Optum Medical Services of Colorado, P.C.	co	45-5424191	Robert B. McBeath, M.D. III, P.C.	NV	46-2662506
Optum Medical Services, P.C.	NC	45-3866363	Robert B. McBeath, M.D., Professional Corporation	NV	88-0310956
OptumCare Portland, LLC	OR	93-1306308	San Bernardino Medical Group, Inc.	CA	_
Oregon Healthcare Resources, LLC	OR	27-3674492	Sanvello Behavioral Health Services of Michigan, P.C.	DE	85-1941832
Physician Partners Medical Group, Inc.	CA	30-0516435	Sanvello Behavioral Health Services of New Jersey, P.C.	NJ	85-0666386
Physicians Care Network, L.L.C.	WA	91-1822767	Sanvello Behavioral Health Services of North Carolina, P.C.	NC	85-1959641
Polyclinic Holdings, P.C.	WA	83-3042027	Sanvello Behavioral Health Services of Texas, P.A.	TX	84-3152209
Polyclinic Management Services Company, LLC	WA	46-0508606	Sanvello Behavioral Health Services, P.A.	DE	84-1754732
Primary Care Associated Medical Group, Inc.	CA	33-0527335	Southern California Medical Practice Concepts, LLC	CA	30-0743767
Prime Community Care, Inc.	CA	30-0516440	Surgical Eye Experts, LLC	MA	65-1321064
PrimeCare Medical Group of Chino Valley, Inc.	CA	33-0645768	Talbert Medical Group, P.C.	CA	93-1172065
ProHEALTH Accountable Care Medical Group, PLLC	NY	45-4469117	TeamMD Physicians, P.C.	IA	42-1446216
ProHEALTH Ambulatory Surgery Center, Inc.	NY	11-3447394	The Everett Clinic, PLLC	WA	91-0214500
ProHEALTH Care Associates of New Jersey LLP	NJ	47-5656253	The Polyclinic, PLLC	WA	91-0369070
ProHEALTH Care Associates, L.L.P.	NY	11-3355604	USMD Diagnostic Services, LLC	TX	27-2803133
ProHEALTH Medical NY, P.C.	NY	47-1388406	USMD Hospital at Arlington, L.P.	TX	73-1662763

Entity Name	Juris.	Federal Tax ID
USMD Hospital at Fort Worth, L.P.	TX	20-3571243
USMD of Arlington GP, L.L.C.	TX	73-1662757
Vitucci, LCSW, P.C.	L	85-1453387
Waypoint Minnesota PC	MIN	46-2854394
WellMed Florida Medicare ACO, LLC	TX	84-2233329
WellMed Greater Texas Medicare ACO, LLC	TX	84-2178104
WellMed Medical Group, P.A.	TX	74-2574229
WellMed Network of Florida, Inc.	TX	35-2314192
WellMed Networks - DFW, Inc.	TX	41-2250215
WellMed Networks, Inc.	TX	74-2889447
WellMed of Las Cruces, Inc.	TX	92-0183013
WellMed Tampa/Orlando Medicare ACO, LLC	TX	84-2193803
WellMed Texas Medicare ACO, LLC	TX	84-2219968
WND Medical, PLLC	TX	45-2158334
XLHome Michigan, P.C.	MI	46-3537245
XLHome Northeast, P.C.	NJ	45-5530241
XLHome Oklahoma, Inc.	OK	46-2931689
XLHome, P.C.	MD	27-3543997

Organizational Chart Footnotes

- (1) Entity is owned in full or in part by a UnitedHealth Group Incorporated friendly physician.
- (2) Control of the Foundation is based on sole membership, not the ownership of voting securities.
- (3) The remaining percentage is owned either by a non-affiliated entity, outside investor(s), former company officer(s), or third party shareholder(s).
- (4) The minority percentage is owned by one or more affiliated UnitedHealth Group Incorporated subsidiaries. Voting rights do vary.
- (5) No information of the other shareholder(s) has been provided
- (6) General partnership interests are held by United HealthCare Services, Inc. (89.77%) and by UnitedHealthcare, Inc. (10.23%). United HealthCare Services, Inc. also holds 100% of the limited partnership interests. When combining general and limited partner interests, United HealthCare Services, Inc. owns 94.18% and UnitedHealthcare, Inc. owns 5.83%.
- (7) Branch offices in Iraq and Uganda.
- (8) H&W Indemnity (SPC), Ltd. is an exempted segregated portfolio company organized under the laws of the Cayman Islands and holds a Cayman insurance license.
- (9) Registered as a foreign shareholder in Brazil.
- (10) Registered in Nova Scotia and Newfoundland& Labrador.
- (11) Polar II Fundo de Investimento em Participações is a Brazilian private equity investment fund incorporated in the form of a closed-end condominium.
- (12) Branch office located in the United States.
- (13) Entity has a representative office in Beijing, China.
- (14) Registered in the Dubai Silicon Oasis free zone.
- (15) Registered branches in Australia and the UK.
- (16) Registered in the Dubai Healthcare City free zone.
- (17) Entity is not directly owned by the parent. However, the parent does have a viable economic interest as well as control over the entity through contractual agreements.
- (18) Entity has a branch office in the United Kingdom.

1	2	3	4	5	6	7	8	9	10	11	12	13	14	15	16
											Туре	lf			
											of Control	Control			
												-		1	
											(Ownership,	is		ls an	
						Name of Securities			Relation-		Board,	Owner-		SCA	
						Exchange		Domi-	ship		Management,	ship		Filing	
		NAIC				if Publicly Traded	Names of	ciliary	to		Attorney-in-Fact,	Provide		Re-	
Group		Company	ID	Federal		(U.S. or	Parent, Subsidiaries	Loca-	Reporting	Directly Controlled by	Influence,	Percen-	Ultimate Controlling	auired?	
					0.11/										*
Code	Group Name	Code	Number	RSSD	CIK	International)	Or Affiliates	tion	Entity	(Name of Entity/Person)	Other)	tage	Entity(ies)/Person(s)	(Y/N)	Ŷ
			98-1308130				1070715 B.C. Unlimited Liability Company	CAN	NIA	OptumRx Group Holdings, Inc.	Ownership		UnitedHealth Group Incorporated	N	
		00000	20-2904092				1st Avenue Pharmacy, Inc.	WA	NI A	Genoa Healthcare LLC	Ownership		UnitedHealth Group Incorporated	N	
			27-2624551				310 Canyon Medical, LLC	CA	NIA	Monarch Management Services, Inc.	Ownership		UnitedHealth Group Incorporated	N	
		00000	45-2402948				4C Medical Group, PLC		NIA	Greater Phoenix Collaborative Care, P.C.	Ownership		UnitedHealth Group Incorporated	N	1
			84-1900997				4C MSO LLC	DE	NIA	Collaborative Care Holdings, LLC	Ownership	70.000	UnitedHealth Group Incorporated	N	
			35-2607738				5995 Minnetonka, LLC	DE	NIA	UnitedHealthcare Insurance Company	Ownership	100.000	UnitedHealth Group Incorporated	N	
		00000	22-3149900				A.G. Dikengil. Inc.	NJ	NIA	Riverside Pediatric Group, P.C.	Ownership		UnitedHealth Group Incorporated	N	1
			27-0515438				ABCO International Holdings. LLC		NIA	The Advisory Board Company	Ownership		UnitedHealth Group Incorporated	N	
			27-0313430				AbleTo Behavioral Health Services of			The Advisory Doard company	owner simp		on tealearth aroup meorporated		
		00000	85-4328419				Michigan, P.C.	MI	NIA	Physician(s) Owned	Influence	0.000		N	
		00000	80-43284 19					MI	NIA	Physician(s) Uwned	Influence	0.000	UnitedHealth Group Incorporated	N	· · · · · · · · · · · · · · · · · · ·
							AbleTo Behavioral Health Services of New								1, 1
			85-4306375				Jersey, P.C.	NJ	NI A	Physician(s) Owned	Influence	0.000	UnitedHealth Group Incorporated	N	
		00000	47-5519672				AbleTo Behavioral Health Services, P.C	CT	NI A	Physician(s) Owned	Influence	000.0	UnitedHealth Group Incorporated	N	1
							AbleTo Licensed Clinical Social Worker								
		00000	85-0739865				Services, P.C.	CA	NI A	Physician(s) Owned	Influence		UnitedHealth Group Incorporated	N	1
			46-2468224				AbleTo, Inc.	DE	NIA	Avery Parent Holdings, Inc.	Ownership		UnitedHealth Group Incorporated	Ν	
			81-4328859				Accurate Advantage, LLC	MO	NI A	Accurate Rx Pharmacy Consulting, LLC	Ownership		UnitedHealth Group Incorporated	N	
			26-3329157				Accurate Rx Pharmacy Consulting, LLC	MO	NIA	Diplomat Pharmacy, Inc.	Ownership		UnitedHealth Group Incorporated	N	
			41-1913523				ACN Group IPA of New York, Inc.	NY	NIA	OptumHealth Care Solutions, LLC	Ownership		UnitedHealth Group Incorporated	N	
			27-0015861				ACN Group of California, Inc.		NIA	OptumHealth Care Solutions, LLC	Ownership		UnitedHealth Group Incorporated	N.	
			98-1446128											N.	
							Administradora Clínica La Colina S.A.S		NI A	Banmédica Internacional SpA	Ownership		UnitedHealth Group Incorporated	N	
			98-1446128				Administradora Clínica La Colina S.A.S.	COL	NI A	CDC Holdings Colombia S.A.S.	Ownership		UnitedHealth Group Incorporated	N	
		00000	98-1446125				Administradora Country S.A.S	COL	NI A	CDC Holdings Colombia S.A.S	Ownership		UnitedHealth Group Incorporated	N	
			98-1446125				Administradora Country S.A.S.	COL	NIA	Banmédica Internacional SpA	Ownership		UnitedHealth Group Incorporated	N	
		00000	98-1451601				Administradora Médica Centromed S.A.	CHL	NI A	Vida Integra S.p.A.	Ownership		UnitedHealth Group Incorporated	N	
			20-1310827				Advanced Surgery Center of Clifton, LLC	NJ	NIA	SCA Clifton, LLC	Ownership		UnitedHealth Group Incorporated	N	
		00000	47-5144859				Advanced Surgical Center, LLC	TX	NIA	SCA Duncanville Holdings, LLC	Ownership		UnitedHealth Group Incorporated	N	
			26-4093335				Advanced Surgical Hospital, LLC	PA	NIA	SCA Southwestern PA, LLC	Ownership		UnitedHealth Group Incorporated	N	
			85-2984578				Advisedby, LLC	DE	NIA	Golden Rule Financial Corporation	Ownership		UnitedHealth Group Incorporated	N	
			2001010				Advocate Condell Ambulatory Surgery Center,						on toulour in or oup moor por a cou		
			47-5337115				LLC	IL	NIA	Advocate-SCA Partners, LLC	Ownership	51.000	UnitedHealth Group Incorporated	N	
		00000	47-4012497				Advocate-SCA Partners. LLC	DE	NIA	SCA-III inois, LLC	Ownership		UnitedHealth Group Incorporated	N.	
			26-1777941				Affinity Biotech. Inc.		NIA	Diplomat Pharmacy. Inc.	Ownership		UnitedHealth Group Incorporated	N.	
														NL	
			45-4171713				AHN Accountable Care Organization, LLC	IN	NIA	American Health Network of Indiana, LLC	Ownership		UnitedHealth Group Incorporated	N.	·[]
			35-2109566				AHN Central Services, LLC	IN	NIA	AHN Target Holdings, LLC	Ownership		UnitedHealth Group Incorporated	N	
			35-2582899				AHN Target Holdings, LLC	DE	NI A	Collaborative Care Holdings, LLC	Ownership		UnitedHealth Group Incorporated	N	
			98-1447435				Aliansalud Entidad Promotora de Salud S.A		NI A	Constructora Inmobiliaria Magapoq S.A	Ownership		UnitedHealth Group Incorporated	N	
		00000	98-1447435				Aliansalud Entidad Promotora de Salud S.A	COL	NI A	Banmédica S.A.	Ownership		UnitedHealth Group Incorporated	N	
0707 U	UnitedHealth Group Incorporated		35-1665915				All Savers Insurance Company	IN	IA	Golden Rule Financial Corporation	Ownership		UnitedHealth Group Incorporated	N	
	• •						All Savers Life Insurance Company of								
0707	UnitedHealth Group Incorporated		35-1744596				California	CA	IA	Golden Rule Financial Corporation	Ownership		UnitedHealth Group Incorporated	Ν.	I
			27-1367127				Alliance Surgical Center, LLC	FL	NIA	Endoscopy Center Affiliates, Inc.	Ownership		UnitedHealth Group Incorporated	N	
			27-1367127				Alliance Surgical Center, LLC		NIA	SCA-Alliance, LLC	Ownership		UnitedHealth Group Incorporated	N	1
			21-1001121				Allina Health Surgery Center - Brooklyn Park			OUN ATTIAILE, LLU	omoronip		on touroarth or oup moor porated		
		00000	87-1746250	1			LLC	., 	NIA	WeetHeelth IV Heldinge 110	Ownership	100.000	United Haalth Craws Incorrectat	N	
										WestHealth JV Holdings, LLC			UnitedHealth Group Incorporated	IV	2
			63-1231942				Aloha Surgical Center, LLC	TN	NIA	Surgery Center of Maui, LLC	Ownership		UnitedHealth Group Incorporated	N	· []
			65-1095227				Ambient Healthcare, Inc.	FL	NI A	Ambient Holdings, Inc.	Ownership		UnitedHealth Group Incorporated	N	
		00000	45-2161438				Ambient Holdings, Inc	DE	NI A	Optum Infusion Services 500, Inc	Ownership		UnitedHealth Group Incorporated	N	
				1			American Health Network of Indiana Care								
		00000	45-4770582				Organization, LLC	IN	NI A	AHN Target Holdings, LLC	Ownership		UnitedHealth Group Incorporated	N	
			35-1930805				American Health Network of Indiana II, LLC	IN	NIA	AHN Target Holdings, LLC	Ownership		UnitedHealth Group Incorporated	Ν	
0707	UnitedHealth Group Incorporated		35-2108729				American Health Network of Indiana, LLC	IN	IA	AHN Target Holdings, LLC	Ownership		UnitedHealth Group Incorporated	N	
		00000	85-2849994				American Health Network of Kentucky, LLC	KY	NIA	AHN Target Holdings, LLC	Ownership		UnitedHealth Group Incorporated	N	
			+				read roan nour th not work of nontdoky, LEO			···· · · · · · · · · · · · · · · · · ·	1 aa. ab.		en tea ea in droup moorporatou		

4	2	3	4	F	c	7	0	0	10	11	12	13	14	15	16
· ·	2	3	4	5	0	/	0	9	10	11		lf	14	15	10
											Туре				
											of Control	Control			
											(Ownership,	is		ls an	
						Name of Securities			Relation-		Board.	Owner-		SCA	
						Exchange		Domi-	ship		Management,	ship		Filing	
		NAIC				if Publicly Traded	Names of	ciliary			Attorney-in-Fact,	Provide		Re-	
~		-	10						to						
Group		Company	ID	Federal		(U.S. or	Parent, Subsidiaries	Loca-	Reporting	Directly Controlled by	Influence,	Percen-	Ultimate Controlling	quired?	
Code	Group Name	Code	Number	RSSD	CIK	International)	Or Affiliates	tion	Entity	(Name of Entity/Person)	Other)	tage	Entity(ies)/Person(s)	(Y/N)	*
							American Health Network of Ohio Care								
		00000	45-4132160				Organization, LLC	0H	NI A	AHN Target Holdings, LLC	Ownership		UnitedHealth Group Incorporated	N	
			31-1424956				American Health Network of Ohio II, LLC	OH	NIA	AHN Target Holdings, LLC	Ownership		UnitedHealth Group Incorporated	N	
			31-1424957				American Health Network of Ohio, LLC	0H	NI A	AHN Target Holdings, LLC	Ownership		UnitedHealth Group Incorporated	N	
			04-3041221				American Homecare Federation, Inc.	CT	NIA	Diplomat Pharmacy, Inc.	Ownership		UnitedHealth Group Incorporated	N	
		00000	54-1743136				AmeriChoice Corporation	DE	NI A	UnitedHealth Group Incorporated	Ownership		UnitedHealth Group Incorporated	N	
0707	UnitedHealth Group Incorporated		22-3368602				AmeriChoice of New Jersey, Inc.	NJ	IA	AmeriChoice Corporation	Ownership	100.000	UnitedHealth Group Incorporated	N	
	· · ·	00000	98-1108620				Amico Saúde Ltda.	BRA	NIA	Santa Helena Assistência Médica S.A.	Ownership		UnitedHealth Group Incorporated	N	
										Cemed Care - Empresa de Atendimento Clínico					
			98-1108620				Amico Saúde Ltda.	BRA	NIA	Geral Ltda.	Ownership		UnitedHealth Group Incorporated	N	
										Polar II Fundo de Investimento em]		
		00000					Amil Assistência Médica Internacional S.A	BRA	NIA	Participações Multiestratégia	Ownership	92.401	UnitedHealth Group Incorporated	N	
							Amil Assistência Médica Internacional S.A	BRA		UHG Brasil Participações S.A.	Ownership		UnitedHealth Group Incorporated	N	
							International mound international o.A.			Amil Assistência Médica Internacional S.A.	owner on p		sin touroartin or oup moor por a tou		1
			98-1138212				AMIL International S.á.r.I.	LUX	NIA	Amini Assistencia meuroa internacional S.A.	Ownership	100.000	UnitedHealth Group Incorporated	Ν	
			98-1454564				Análisis Clínicos ML S.A.C.	PER	NIA	Pacífico S.A. Entidad Prestadora de Salud .	Ownership	100.000	UnitedHealth Group Incorporated	N	
			82-5124069				Anne Arundel-SCA Holdings, LLC		NIA	SCA-Anne Arundel, LLC	Ownership		UnitedHealth Group Incorporated	N	2
			82-5124069				Anne Arundel-SCA Holdings, LLC Anne Arundel-SCA Surgicenter, LLC	MD	NIA NIA	Anne Arundel-SCA Holdings, LLC	Ownership		UnitedHealth Group Incorporated	N	2
			36-4210293						NIA NIA					IN	4
							Antelope Valley Surgery Center, L.P.	CA		NSC Lancaster, LLC	Ownership		UnitedHealth Group Incorporated	N	
			26-3913051				Apothecary Holdings, Inc.	DE	NIA	OptumRx Holdings, LLC	Ownership		UnitedHealth Group Incorporated	N	
		00000	14-1890491				AppleCare Hospitalists Medical Group, Inc	CA	NIA	Physician(s) Owned	Influence	0.000	UnitedHealth Group Incorporated	N	
		00000	45-2852872				AppleCare Medical ACO, LLC	CA	NIA	AppleCare Medical Group, Inc.	Ownership		UnitedHealth Group Incorporated	N	1
			33-0845269				AppleCare Medical Group St. Francis, Inc	CA	NIA	Physician(s) Owned	Influence	0.000	UnitedHealth Group Incorporated	N	
			33-0898174				AppleCare Medical Group, Inc	CA	NIA	Physician(s) Owned	Influence	0.000	UnitedHealth Group Incorporated	N	1
		00000	27-2068687				AppleCare Medical Management, LLC	DE	NI A	Collaborative Care Holdings, LLC	Ownership		UnitedHealth Group Incorporated	N	
							APS — Assistência Personalizada à Saúde Ltda			Amil Assistência Médica Internacional S.A.					
		00000						BRA	NI A		Ownership		UnitedHealth Group Incorporated	N	
							APS — Assistência Personalizada à Saúde Ltda								
		00000						BRA	NI A	Santa Helena Assistência Médica S.A.	Ownership		UnitedHealth Group Incorporated	N	
		00000	98-1399975				Aquitania Chilean Holding SpA	CHL	NIA	Bordeaux UK Holdings II Limited	Ownership		UnitedHealth Group Incorporated	N	
							Arcadia JV Holdings, LLC	DE	NI A	Surgicenters of Southern California, Inc	Ownership		UnitedHealth Group Incorporated	N	
			75-2285078				Arcadia Outpatient Surgery Center, L.P.	CA	NIA	Surgicenters of Southern California, Inc.	Ownership		UnitedHealth Group Incorporated	N	
		00000	86-3124559				ArchWell Health MSO, LLC	DE	NI A	ArchWell Health, LLC	Ownership		UnitedHealth Group Incorporated	N	
							ArchWell Health Professional Services Holding	1							
			86-3278602				Co.	DE	NI A	Physician(s) Owned	Influence.		UnitedHealth Group Incorporated	N	1
							ArchWell Health Professional Services of			ArchWell Health Professional Services					
			86-3152173				Alabama. LLC	AL	NIA	Holding Co.	Ownership		UnitedHealth Group Incorporated	N.	1
							ArchWell Health Professional Services of			· · · · · ·					
			86-3241870				Kansas, P.A.	KS	NIA	Physician(s) Owned	Influence	0.000	UnitedHealth Group Incorporated	N	11
							ArchWell Health Professional Services of								
		00000	86-3222071				North Carolina, P.C.	NC	NIA	Physician(s) Owned	Influence	0.000	UnitedHealth Group Incorporated	N	1
							ArchWell Health Professional Services of			ArchWell Health Professional Services			an toa barth droup moorporatou		
		00000	86-3190019				Oklahoma. LLC	OK.	NIA	Holding Co.	Ownership.	100.000	UnitedHealth Group Incorporated	N	1
			85-0496329				ArchWell Health. LLC		NIA	Triple Aim Partners, LLC	Ownership		UnitedHealth Group Incorporated	N	
			46-4843100				Arise Physician Group		NIA	SCA Austin Holdings, LLC	Ownership		UnitedHealth Group Incorporated	N	
			86-0813232				Arizona Physicians IPA. Inc.		NIA	UnitedHealthcare. Inc.	Ownership		UnitedHealth Group Incorporated	N	
			75-2055800						NIA	Surgical Care Affiliates, LLC	Influence	0.000	UnitedHealth Group Incorporated	NN	
							Arlington Surgery Center, LLC		NIA NIA					N N	
			33-0658815				ARTA Western California, Inc.	CA		Physician(s) Owned	Influence Ownership		UnitedHealth Group Incorporated	N N	
			46-3907136				ASC Holdings of New Jersey, LLC			SC Affiliates, LLC			UnitedHealth Group Incorporated		
			95-4348431				ASC Network, LLC	DE		Surgical Care Affiliates, LLC	Ownership		UnitedHealth Group Incorporated	N	
		00000	04-3403101				Aspectus, Inc.	MA	NIA	Reliant Medical Group, Inc.	Ownership	100.000	UnitedHealth Group Incorporated	N	
							Associação Lusíadas Knowledge Center — Health				L			I	
l		00000					Education and Research	PRT	NIA	Lusíadas, SGPS, S.A.	Ownership		UnitedHealth Group Incorporated	N	

Group Code	Group Name		Number 87-1477698 20-1956345 47-0990056 87-1746405 87-1746405 20-4057813 30-0842394 61-1708598 72-1097827 89-1462787	5 6	Name of Securities Exchange if Publicly Traded (U.S. or International)	Names of Parent, Subsidiaries Or Affiliates Associação Lusíadas Knowledge Center – Health Education and Research Associação Lusíadas Knowledge Center – Health Education and Research Associação Lusíadas Knowledge Center – Health Education and Research ASV-HOPCo-SCA Cornerstone, LLC At-Home IV Infusion Professional, Inc.	Domi- ciliary Loca- tion PRT PRT	NIA	11 Directly Controlled by (Name of Entity/Person) CLISA – Clínica de Santo António, S.A Clúsíadas, S.A Clínica Médico Cirúrgica de Santa Tecla,	12 Type of Control (Ownership, Board, Management, Attorney-in-Fact, Influence, Other)		14 Ultimate Controlling Entity(ies)/Person(s) UnitedHealth Group Incorporated	15 Is an SCA Filing Re- quired? (Y/N)	16 *
	Group Name	Company Code	Number 87-1477698 20-1956345 47-0990056 87-1746405 87-1746405 20-4057813 30-0842394 61-1708598 72-1097827 89-1462787		Exchange if Publicly Traded (U.S. or	Parent, Subsidiaries Or Affiliates Associação Lusíadas Knowledge Center - Health Education and Research Associação Lusíadas Knowledge Center - Health Education and Research Associação Lusíadas Knowledge Center - Health Education and Research ASV-HOPCo-SCA Cornerstone, LLC At-Home IV Infusion Professional, Inc.	ciliary Loca- tion PRT PRT	ship to Reporting Entity	(Name of Entity/Person) CLISA — Clínica de Santo António, S.A Lusíadas, S.A Clínica Médico Cirúrgica de Santa Tecla,	of Control (Ownership, Board, Management, Attorney-in-Fact, Influence, Other)	Control is Owner- ship Provide Percen- tage 25.000	Entity(ies)/Person(s) UnitedHealth Group Incorporated	SCA Filing Re- quired?	*
	Group Name	Company Code	Number 87-1477698 20-1956345 47-0990056 87-1746405 87-1746405 20-4057813 30-0842394 61-1708598 72-1097827 89-1462787		Exchange if Publicly Traded (U.S. or	Parent, Subsidiaries Or Affiliates Associação Lusíadas Knowledge Center - Health Education and Research Associação Lusíadas Knowledge Center - Health Education and Research Associação Lusíadas Knowledge Center - Health Education and Research ASV-HOPCo-SCA Cornerstone, LLC At-Home IV Infusion Professional, Inc.	ciliary Loca- tion PRT PRT	ship to Reporting Entity	(Name of Entity/Person) CLISA — Clínica de Santo António, S.A Lusíadas, S.A Clínica Médico Cirúrgica de Santa Tecla,	(Ownership, Board, Management, Attorney-in-Fact, Influence, Other)	is Owner- ship Provide Percen- tage 25.000	Entity(ies)/Person(s) UnitedHealth Group Incorporated	SCA Filing Re- quired?	*
	Group Name	Company Code	Number 87-1477698 20-1956345 47-0990056 87-1746405 87-1746405 20-4057813 30-0842394 61-1708598 72-1097827 89-1462787		Exchange if Publicly Traded (U.S. or	Parent, Subsidiaries Or Affiliates Associação Lusíadas Knowledge Center - Health Education and Research Associação Lusíadas Knowledge Center - Health Education and Research Associação Lusíadas Knowledge Center - Health Education and Research ASV-HOPCo-SCA Cornerstone, LLC At-Home IV Infusion Professional, Inc.	ciliary Loca- tion PRT PRT	ship to Reporting Entity	(Name of Entity/Person) CLISA — Clínica de Santo António, S.A Lusíadas, S.A Clínica Médico Cirúrgica de Santa Tecla,	Board, Management, Attorney-in-Fact, Influence, Other) Ownership	Owner- ship Provide Percen- tage	Entity(ies)/Person(s) UnitedHealth Group Incorporated	SCA Filing Re- quired?	*
	Group Name	Company Code	Number 87-1477698 20-1956345 47-0990056 87-1746405 87-1746405 20-4057813 30-0842394 61-1708598 72-1097827 89-1462787		Exchange if Publicly Traded (U.S. or	Parent, Subsidiaries Or Affiliates Associação Lusíadas Knowledge Center - Health Education and Research Associação Lusíadas Knowledge Center - Health Education and Research Associação Lusíadas Knowledge Center - Health Education and Research ASV-HOPCo-SCA Cornerstone, LLC At-Home IV Infusion Professional, Inc.	ciliary Loca- tion PRT PRT	ship to Reporting Entity	(Name of Entity/Person) CLISA — Clínica de Santo António, S.A Lusíadas, S.A Clínica Médico Cirúrgica de Santa Tecla,	Management, Attorney-in-Fact, Influence, Other) Ownership	ship Provide Percen- tage 25.000 25.000	Entity(ies)/Person(s) UnitedHealth Group Incorporated	Filing Re- quired?	*
	Group Name	Company Code	Number 87-1477698 20-1956345 47-0990056 87-1746405 87-1746405 20-4057813 30-0842394 61-1708598 72-1097827 89-1462787		if Publicly Traded (U.S. or	Parent, Subsidiaries Or Affiliates Associação Lusíadas Knowledge Center - Health Education and Research Associação Lusíadas Knowledge Center - Health Education and Research Associação Lusíadas Knowledge Center - Health Education and Research ASV-HOPCo-SCA Cornerstone, LLC At-Home IV Infusion Professional, Inc.	ciliary Loca- tion PRT PRT	to Reporting Entity	(Name of Entity/Person) CLISA — Clínica de Santo António, S.A Lusíadas, S.A Clínica Médico Cirúrgica de Santa Tecla,	Attorney-in-Fact, Influence, Other) Ownership	Provide Percen- tage 25.000	Entity(ies)/Person(s) UnitedHealth Group Incorporated	Re- quired?	*
	Group Name	Company Code	Number 87-1477698 20-1956345 47-0990056 87-1746405 87-1746405 20-4057813 30-0842394 61-1708598 72-1097827 89-1462787		(U.Ś. or	Parent, Subsidiaries Or Affiliates Associação Lusíadas Knowledge Center - Health Education and Research Associação Lusíadas Knowledge Center - Health Education and Research Associação Lusíadas Knowledge Center - Health Education and Research ASV-HOPCo-SCA Cornerstone, LLC At-Home IV Infusion Professional, Inc.	Loca- tion	Reporting Entity	(Name of Entity/Person) CLISA — Clínica de Santo António, S.A Lusíadas, S.A Clínica Médico Cirúrgica de Santa Tecla,	Influence, Other) Ownership	Percen- tage 25.000	Entity(ies)/Person(s) UnitedHealth Group Incorporated	quired?	*
	Group Name	Code 00000 	Number 87-1477698 20-1956345 47-0990056 87-1746405 87-1746405 20-4057813 30-0842394 61-1708598 72-1097827 89-1462787			Or Affiliates Associação Lusíadas Knowledge Center — Health Education and Research Associação Lusíadas Knowledge Center — Health Education and Research Associação Lusíadas Knowledge Center — Health Education and Research ASV-HOPCo-SCA Cornerstone, LLC At-Home IV Infusion Professional, Inc.	tion PRT PRT	Éntity NIA	(Name of Entity/Person) CLISA — Clínica de Santo António, S.A Lusíadas, S.A Clínica Médico Cirúrgica de Santa Tecla,	Other) Ownership	tage 25.000 25.000	Entity(ies)/Person(s) UnitedHealth Group Incorporated		*
Code	Group Name		87-1477698 20-1956545 47-0990056 84-5191428 20-4057813 30-0842394 61-1708598 72-1097827 89-1462787	RSSD CI#	International)	Associação Lusíadas Knowledge Center — Health Education and Research Associação Lusíadas Knowledge Center — Health Education and Research Associação Lusíadas Knowledge Center — Health Education and Research ASV-HDPCo-SCA Cornerstone, LLC At-Home IV Infusion Professional, Inc.	PRT PRT	NIA	CLISA — Clínica de Santo António, S.A Lusíadas, S.A Clínica Médico Cirúrgica de Santa Tecla,	Ownership		UnitedHealth Group Incorporated	(Y/N)	*
			20-1956545 47-0990056 87-1746405 84-5191428 20-4057813 30-0842394 61-1708598 72-1097827 98-1462787			Education and Research Associação Lusiadas Knowledge Center — Health Education and Research Associação Lusiadas Knowledge Center — Health Education and Research ASV-HOPCo-SCA Cornerstone, LLC At-Home IV Infusion Professional, Inc.	PRT	NIA	Lusíadas, S.A Clínica Médico Cirúrgica de Santa Tecla,	Ownership			N	
			20-1956545 47-0990056 87-1746405 84-5191428 20-4057813 30-0842394 61-1708598 72-1097827 98-1462787			Education and Research Associação Lusiadas Knowledge Center — Health Education and Research Associação Lusiadas Knowledge Center — Health Education and Research ASV-HOPCo-SCA Cornerstone, LLC At-Home IV Infusion Professional, Inc.	PRT	NIA	Lusíadas, S.A Clínica Médico Cirúrgica de Santa Tecla,	Ownership			N	
			20-1956545 47-0990056 87-1746405 84-5191428 20-4057813 30-0842394 61-1708598 72-1097827 98-1462787			Associação Lusíadas Knowledge Center — Health Education and Research Associação Lusíadas Knowledge Center — Health Education and Research ASV-HOPCo-SCA Cornerstone, LLC At-Home IV Infusion Professional, Inc.	PRT	NIA	Lusíadas, S.A Clínica Médico Cirúrgica de Santa Tecla,				N	
			20-1956545 47-0990056 87-1746405 84-5191428 20-4057813 30-0842394 61-1708598 72-1097827 98-1462787			Education and Research Associação Lusiadas Knowledge Center — Health Education and Research ASV-HOPCo-SCA Cornerstone, LLC At-Home IV Infusion Professional, Inc.	PRT		Clínica Médico Cirúrgica de Santa Tecla,			UnitedHealth Group Incorporated	N	
			20-1956545 47-0990056 87-1746405 84-5191428 20-4057813 30-0842394 61-1708598 72-1097827 98-1462787			Associação Lusíadas Knowledge Center — Health Education and Research ASV-HOPCo-SCA Cornerstone, LLC At-Home IV Infusion Professional, Inc.			Clínica Médico Cirúrgica de Santa Tecla,					1
		00000 00000 00000 00000 00000 00000 00000 00000 00000 00000	20-1956545 47-0990056 87-1746405 84-5191428 20-4057813 30-0842394 61-1708598 72-1097827 98-1462787			Education and Research ASV-HOPCo-SCA Cornerstone, LLC At-Home IV Infusion Professional, Inc				a				
		00000 00000 00000 00000 00000 00000 00000 00000 00000 00000	20-1956545 47-0990056 87-1746405 84-5191428 20-4057813 30-0842394 61-1708598 72-1097827 98-1462787			ASV-HOPCo-SCA Cornerstone, LLC At-Home IV Infusion Professional, Inc	FI		S.A.	Ownership		UnitedHealth Group Incorporated	N	
			20-1956545 47-0990056 87-1746405 84-5191428 20-4057813 30-0842394 61-1708598 72-1097827 98-1462787			At-Home IV Infusion Professional, Inc.		NIA	PPH Holdings, LLC	Ownership	100.000	UnitedHealth Group Incorporated	N	
			47-0990056 87-1746405 84-5191428 20-4057813 30-0842394 61-1708598 72-1097827 98-1462787			Auday Health Solutions IIC	MD		Diplomat Pharmacy. Inc.	Ownership.	100.000	UnitedHealth Group Incorporated	N	
			84-5191428 20-4057813 30-0842394 61-1708598 72-1097827 98-1462787				DE	NIA	Rally Health, Inc.	Ownership	100.000	UnitedHealth Group Incorporated	N	
			84-5191428 20-4057813 30-0842394 61-1708598 72-1097827 98-1462787			Aventura Medical Tower Surgery Center, LLC	FL		SC Affiliates, LLC	Ownership.	100.000	UnitedHealth Group Incorporated	N	
			20-4057813 30-0842394 61-1708598 72-1097827 98-1462787			Avery Parent Holdings, Inc.	DE		OptumHealth Holdings, LLC	Ownership	91.265	UnitedHealth Group Incorporated	N	
		00000 00000 00000 00000 00000 00000	30-0842394 5 61-1708598 5 72-1097827 5 98-1462787 5			Aveta Inc.	DE		Collaborative Care Holdings, LLC	Ownership	100.000	UnitedHealth Group Incorporated	N	1
		00000 00000 00000 00000 00000	61–1708598 72–1097827 98–1462787			AxelaCare Intermediate Holdings, LLC			OptumRx. Inc.	Ownership	100.000	UnitedHealth Group Incorporated	N	
		00000 00000 00000 00000	72-1097827 98-1462787			AxelaCare, LLC	DE		AxelaCare Intermediate Holdings, LLC	Ownership	100.000	UnitedHealth Group Incorporated	N	
		00000 00000 00000	98-1462787			B.R.A.S.S. Partnership in Commendam	LA		Surgery Center Holding, LLC	Ownership		UnitedHealth Group Incorporated	N	
		00000 00000				Banmédica Colombia S.A.S.	COL		Banmédica Internacional SpA	Ownership	100.000	UnitedHealth Group Incorporated	N	1
		00000	98-1444151			Banmédica Internacional SpA	CHL		Saden S.A.	Ownership	1.000	UnitedHealth Group Incorporated	N	
			98-1444151			Banmédica Internacional SpA	CHL		Banmédica S.A.	Ownership	99.000	UnitedHealth Group Incorporated	N	
			98-1444127			Banmédica S.A.	CHL		Bordeaux Holding SpA	Ownership	99.390	UnitedHealth Group Incorporated	N	
			47-2083076			Beach Surgical Holdings II, LLC	CA		SCA Surgicare of Laguna Hills, LLC	Ownership	49.000	UnitedHealth Group Incorporated	N	2
			47-4504390			Beach Surgical Holdings III. LLC	CA		Surgicare of La Veta, Inc.	Ownership	61.730	UnitedHealth Group Incorporated	N	
			37-1708521			Beach Surgical Holdings LLC	CA		SCA Surgicare of Laguna Hills, LLC	Ownership	49.000	UnitedHealth Group Incorporated	N	
						South ourgrout horanigo 220			MH Physician Three Holdco. a Medical					
		00000	33-0645967			Beaver Medical Group, P.C.	CA		Corporation	Ownership	100.000	UnitedHealth Group Incorporated	N	1
			88-0267857			Behavioral Healthcare Options. Inc.	NV		Sierra Health Services. Inc.	Ownership	100.000	UnitedHealth Group Incorporated	N	
						Benefit Administration for the Self Employed,								
			42-1485537			L.L.C.	I A	NIA	HealthMarkets. LLC	Ownership	100.000	UnitedHealth Group Incorporated	N	
			46-1134506			Benefitter Insurance Solutions, Inc.	DE		HealthMarkets Insurance Agency, Inc.	Ownership	100.000	UnitedHealth Group Incorporated	N	
			47-4349079			Better Health Value Network, LLC	WA		Physician(s) Owned	Influence	0.000	UnitedHealth Group Incorporated	N	1
			22-3858211			Bexar Imaging Center, LLC	TX.		WellMed Networks, Inc.	Ownership	100.000	UnitedHealth Group Incorporated	N	1
						Bind LH Holdings, Inc.	DE		United HealthCare Services. Inc.	Ownership	100.000	UnitedHealth Group Incorporated	N	
		00000				Bind Re. Inc.	AZ		Bind Benefits. Inc.	Ownership	100.000	UnitedHealth Group Incorporated	N	
						,			Birmingham Outpatient Surgical Center, LLC					1
			63-0984076			Birmingham Outpatient Surgery Center, Ltd.	AL	NIA		Ownership	30,250	UnitedHealth Group Incorporated	N	2
			63-0847380			Birmingham Outpatient Surgical Center, LLC	DE	NIA	Surgery Center Holding, LLC	Ownership	100.000	UnitedHealth Group Incorporated	N	1
			47-4758895			Bloomfield ASC, LLC	CT.		SCA Bloomfield Holdings, LLC	Ownership	49.000	UnitedHealth Group Incorporated	N	2
			62-1530122			Blue Ridge Day Surgery Center, L.P.	TN		Blue Ridge GP, LLC	Ownership		UnitedHealth Group Incorporated	N	2
			27-2241593			Blue Ridae GP. LLC	NC		SCA-Blue Ridge, LLC	Ownership	100.000	UnitedHealth Group Incorporated	N	1
			37-1945431			Blue Ridge Properties. LLC	DE		Blue Ridge GP. LLC	Ownership	38.208	UnitedHealth Group Incorporated	N	
						Boca Raton Outpatient Surgery & Laser Center,					1	and the second s		1
			65-0241934			LTD.	FL	NIA	Surgery Center of Boca Raton, Inc.	Ownership	30,000	UnitedHealth Group Incorporated	N	2
			98-1396690			Bordeaux (Barbados) Holdings I, SRL	BRB		FrontierMEDEX US. Inc.	Ownership	100.000	UnitedHealth Group Incorporated	N	1
			98-1396559			Bordeaux (Barbados) Holdings II, SRL	BRB		Bordeaux (Barbados) Holdings I, SRL	Ownership	100.000	UnitedHealth Group Incorporated	N	1
			98-1403634			Bordeaux (Barbados) Holdings III, S.r.I.	BRB		UHG Holdings UK IV Limited	Ownership		UnitedHealth Group Incorporated	N	1
			98-1398490			Bordeaux Holding SpA	CHL		Aquitania Chilean Holding SpA	Ownership	100.000	UnitedHealth Group Incorporated	N	1
			82-3147824			Bordeaux International Holdings, Inc.	DE		UnitedHealth Group Incorporated	Ownership	100.000	UnitedHealth Group Incorporated	N	1
			98-1390574			Bordeaux UK Holdings I Limited	GBR		FrontierMEDEX US. Inc.	Ownership	96.705	UnitedHealth Group Incorporated	N	1
			98-1390574			Bordeaux UK Holdings I Limited	GBR		Bordeaux International Holdings, Inc.	Ownership	3.295	UnitedHealth Group Incorporated	N	1
		00000	98-1391914			Bordeaux UK Holdings II Limited	GBR		Bordeaux UK Holdings Limited	Ownership	100.000	UnitedHealth Group Incorporated	N	1
			98-1389224			Bordeaux UK Holdings III Limited	GBR		Bordeaux UK Holdings II Limited	Ownership	100.000	UnitedHealth Group Incorporated	N	1
		00000				Dor doubs of Hordings The Entitled			Amil Assistência Médica Internacional S.A.	owner on p				
		00000	90-1309224			Bosque Medical Center Ltda.	BRA	NIA		Ownership	83.089	UnitedHealth Group Incorporated	N	1
		00000 00000				booquo mouroar vontor Liua.	n		Esho — Empresa de Serviços Hospitalares	omior arrp		. on combartin or oup moor por a course		1
		00000 00000	98-1112673											

1	2	3	4	5	6	7	8	9	10	11	12	13	14	15	16
											Туре	lf			
											of Control	Control			
											(Ownership,			ls an	
												is			
						Name of Securities			Relation-		Board,	Owner-		SCA	
						Exchange		Domi-	ship		Management,	ship		Filing	
		NAIC				if Publicly Traded	Names of	ciliary	to		Attorney-in-Fact,	Provide		Re-	
Group		Company	ID	Federal		(U.Ś. or	Parent, Subsidiaries	Loca-	Reporting	Directly Controlled by	Influence,	Percen-	Ultimate Controlling	quired?	>
Code	Group Name	Code	Number	RSSD	CIK	International)	Or Affiliates	tion	Entity	(Name of Entity/Person)	Other)	tage	Entity(ies)/Person(s)	(Y/N)	*
Oouc	Gloup Name	00000	20-2387834	ROOD		international)	Brandon Ambulatory Surgery Center, LC	FL	NIA	SC Affiliates, LLC	Ownership		UnitedHealth Group Incorporated	(1/1 1)	-
			20-2387834						NIA	SCA-Brandon, LLC	Ownership		UnitedHealth Group Incorporated		
		00000	90-0884047				Brandon Ambulatory Surgery Center, LC BriovaRx Infusion Services 102, LLC	FL DE	NIA	Optum Infusion Services 500. Inc.	Ownership		UnitedHealth Group Incorporated	N N	
														N	
		00000	. 11-3647935				BriovaRx of Florida, Inc.	DE	NI A	OptumRx PBM of Illinois, Inc	Ownership		UnitedHealth Group Incorporated	N	
		00000	01-0516051				BriovaRx of Maine, Inc.	ME	NIA	OptumRx PBM of Illinois, Inc	Ownership		UnitedHealth Group Incorporated	N	
		00000	27-3331130				BriovaRx of Massachusetts, LLC	MA	NI A	OptumRx PBM of Illinois, Inc	Ownership		UnitedHealth Group Incorporated	N	
		00000	47-4278378				Cabin Enterprises, LLC	DE	NIA	Cabin Holdings, LLC	Ownership		UnitedHealth Group Incorporated	N	
		00000	47-4264867				Cabin Holdings, LLC	DE	NI A	United HealthCare Services, Inc	Ownership		UnitedHealth Group Incorporated	N	
							California Medical Group Insurance Company,								
		00000	20-1711131				Risk Retention Group	AZ	NIA	OptumCare Management, LLC	Ownership		UnitedHealth Group Incorporated	N	
			81-0881243				California Spring Holdings, PC	CA	NIA	Physician(s) Owned	Influence		UnitedHealth Group Incorporated	N	1
			52-1597478				Camp Hill Ambulatory Centers	PA	NI A	Endoscopy Center Affiliates, Inc.	Ownership.		UnitedHealth Group Incorporated	N	2
			52-1597478				Camp Hill Ambulatory Centers	PA	NIA	Camp Hill-SCA Centers, LLC	Ownership		UnitedHealth Group Incorporated	N	2
1			52-1597484				Camp Hill-SCA Centers, LLC	DE		SC Affiliates, LLC	Ownership		UnitedHealth Group Incorporated	N	
[]			27-3955254				Capital City Medical Group, L.L.C.	LA		UnitedHealthcare, Inc.	Ownership		UnitedHealth Group Incorporated	N	
		00000	21 0000201				Cardinal Holding Company, LLC	DE	NIA	Collaborative Care Holdings, LLC	Ownership		UnitedHealth Group Incorporated	N	
		00000	20-8375685				Care Improvement Plus Group Management, LLC.	MD		XLHealth Corporation	Ownership		UnitedHealth Group Incorporated	N	
							Care Improvement Plus of Texas Insurance	MD	NI A		ownership			N	
0707	alles Like One and Lances and And	10550	45 4070004					TV	1.4	VIII-146 Oracian time	0	100,000	In the disc lab. On the Inner standard	N	
Unite	dHealth Group Incorporated	12558	45-4976934				Company	TX	IA	XLHealth Corporation	Ownership		UnitedHealth Group Incorporated	N	
							Care Improvement Plus South Central Insurance								
0707 Unite	dHealth Group Incorporated	12567	20–3888112				Company	AR	IA	XLHealth Corporation	Ownership		UnitedHealth Group Incorporated	N	
							Care Improvement Plus Wisconsin Insurance								
0707 Unite	dHealth Group Incorporated	14041	27-5038136				Company	WI	IA	XLHealth Corporation	Ownership		UnitedHealth Group Incorporated	N	
		00000	83-0585009				Care Logistics, LLC	DE	NIA	Penzo Enterprises, LLC	Ownership		UnitedHealth Group Incorporated	N	
		00000					CareMount Dental Member, LLC	DE		CareMount Health Solutions, LLC	Ownership		UnitedHealth Group Incorporated	N	
		00000					CareMount Health Solutions ACO, LLC	NY		CareMount Medical, P.C.	Ownership		UnitedHealth Group Incorporated	N	
		00000	83-3555743				CareMount Health Solutions Employer, LLC	DE	NI A	CareMount Health Solutions, LLC	Ownership		UnitedHealth Group Incorporated	N	
			83-3555743				CareMount Health Solutions Employer, LLC	DE	NIA	CareMount Holding, LLC	Ownership		UnitedHealth Group Incorporated	N	
		00000	38-4103290				CareMount Health Solutions, LLC	DE	NIA	Cardinal Holding Company, LLC	Ownership		UnitedHealth Group Incorporated	N	
			38-4103290				CareMount Health Solutions, LLC	DE	NIA	Collaborative Care Holdings, LLC	Ownership	16.320	UnitedHealth Group Incorporated	N	
		00000	82-1419537				CareMount Holding, LLC	NY	NIA	CareMount Health Solutions, LLC	Ownership		UnitedHealth Group Incorporated	N	
		00000	13-3544120				CareMount Medical, P.C.	NY	NIA	Physician(s) Owned	Influence	0.000	UnitedHealth Group Incorporated	N	1
							CareMount Value Partners IPA. LLC	NY	NIA	CareMount Health Solutions, LLC	Ownership		UnitedHealth Group Incorporated	N	
		00000	98-1328471				Casa de Saúde Santa Therezinha Ltda.	BRA	NIA	Hospital Alvorada Taguatinga Ltda.	Ownership		UnitedHealth Group Incorporated	N	
							and a cudu ounta moroznina Etda.			Esho — Empresa de Servicos Hospitalares	onnor on p		en toaloarti droup moorporatou		
			98-1328471				Casa de Saúde Santa Therezinha Ltda.	BRA	NIA		Ownership	0.000	UnitedHealth Group Incorporated	N	
			82-5207935				Castle Rock SurgiCenter, LLC		NIA	SCA-Castle Rock. LLC	Ownership		UnitedHealth Group Incorporated	N	
									NIA NIA						
		00000					Catalyst360, LLC	DE	NIA	Optum Services, Inc.	Ownership		UnitedHealth Group Incorporated	N	
										UnitedHealthcare International VIII S.à		100.00-			
		00000	98–1325466				Catamaran 2 Unlimited Company	IRL	NI A	r.I	Ownership	100.000	UnitedHealth Group Incorporated	N	
							Catamaran Finance (Ireland) Unlimited Company	1						1	
		00000						IRL	NI A	Catamaran S.á.r.l	Ownership		UnitedHealth Group Incorporated	N	
										UnitedHealthcare International II S.á r.I.					
		00000	98-1069737				Catamaran S.á.r.I.	LUX	NI A		Ownership		UnitedHealth Group Incorporated	N	
			82-1715584				CCEC Anesthesia Management, LLC	TX	NIA	Corpus Christi Endoscopy Center, L.L.P	Ownership		UnitedHealth Group Incorporated	N	
		00000					CDC Holdings Colombia S.A.S.	COL	NI A	Bordeaux UK Holdings II Limited	Ownership		UnitedHealth Group Incorporated	N	
			85-3868373				Cedar Park JV Partners, LLC	TX	NIA	SCA Cedar Park Holdings, LLC	Ownership.		UnitedHealth Group Incorporated	N	
			27-2533497				Cedar Park Surgery Center, LLC	TX		SCA Cedar Park Holdings, LLC	Ownership		UnitedHealth Group Incorporated	N	2
							Cemed Care — Empresa de Atendimento Clínico			Esho — Empresa de Serviços Hospitalares					
1			98-1111491				Geral Ltda.	BRA	NIA	S.A.	Ownership		UnitedHealth Group Incorporated	N	
		00000					Cemed Care — Empresa de Atendimento Clínico	n		Amil Assistência Médica Internacional S.A.	omici allip		on concarti uroup moorporateu	IVL	
1			98-1111491				Geral Ltda.	BRA	NIA	ANNI ASSISTENCIA MEUTOA INTERNACIONAL S.A.	Ownership	100 000	United Health Group Incorrected	М	
										Ontum Dy Haldings IIC			UnitedHealth Group Incorporated	IV	
							Center for Quality Improvement, LLC	DE	NIA	OptumRx Holdings, LLC	Ownership		UnitedHealth Group Incorporated	N	

1	2	3	4	5	6	7	8	0	10	11	12	13	14	15	16
'	2	5	-	5	0	1	8	3	10		Type	lf	17	10	10
									1		of Control				
									1			Control		1.	
									I		(Ownership,	is		ls an	
						Name of Securities			Relation-		Board,	Owner-		SCA	
						Exchange		Domi-	ship		Management,	ship		Filing	
		NAIC				if Publicly Traded	Names of	ciliary	to		Attorney-in-Fact,	Provide		Re-	
Group		Company	ID	Federal		(U.Ś. or	Parent, Subsidiaries	Loca-	Reporting	Directly Controlled by	Influence,	Percen-	Ultimate Controlling	quired?	
Code	Group Name	Code	Number	RSSD	CIK	International)	Or Affiliates	tion	Entity	(Name of Entity/Person)	Other)	tage	Entity(ies)/Person(s)	(Y/N)	*
0000		0000	Number	ROOD	0	internationaly	Center for Restorative Surgery at Maple	uon	Entry	(Hamo of Enargh croonly	Guioly	ugo		(1/11)	-
			85-3324771				Grove, LLC	MN	NIA	SCA Maple Grove Holdings, LLC	Ownership		UnitedHealth Group Incorporated	N	
	,		. 00-0024//1				GIOVE, LLC	MIN	[MH Physician Three Holdco. a Medical	owner simp		, on tedhearth droup moorporated	N	····· · · · · · · · · · · · · · · · ·
			33-0483510				Centers for Family Medicine. GP	CA	NIA	Corporation	Ownership	99.000	UnitedHealth Group Incorporated	N	4
		00000	45-4131797				Central Indiana Care Organization, LLC	UA	NIA	AHN Target Holdings, LLC	Ownership	100.000	UnitedHealth Group Incorporated	N N	
			45-5600514						NIA		Ownership			N N	
			45-5600514				Central Ohio Care Organization, LLC	0H		AHN Target Holdings, LLC			UnitedHealth Group Incorporated	N N	
		00000					CentrifyHealth, LLC	DE		UnitedHealth Group Incorporated	Ownership	100.000	UnitedHealth Group Incorporated		
							CentriHealth Corporation	CAN	NI A	CentrifyHealth, LLC	Ownership	100.000	UnitedHealth Group Incorporated	N	
							Centro de Entrenamiento Capacitación en		I						
							Reanimación y Prevención Limitada	CHL	NI A	Servicios Integrados de Salud Ltda	Ownership		. UnitedHealth Group Incorporated	N	
							Centro de Entrenamiento Capacitación en		1					1 .	
							Reanimación y Prevención Limitada	CHL	NI A	Clínica Dávila y Servicios Médicos S.p.A	Ownership		. UnitedHealth Group Incorporated	N	
		1					Centro de Servicios Compartidos Banmédica SpA		1			1			
			98-1450490					CHL	NI A	Banmédica S.A	Ownership		. UnitedHealth Group Incorporated	N	
							Centro de Servicios Compartidos Banmédica SpA		1			1		1	1
			98-1450490					CHL	NIA	Constructora Inmobiliaria Magapoq S.A	Ownership		UnitedHealth Group Incorporated	N	
		00000					Centro Médico Hospitalar Pitangueiras Ltda	BRA	NI A	Hospital Alvorada Taguatinga Ltda	Ownership		UnitedHealth Group Incorporated	N	
									1	Esho — Empresa de Serviços Hospitalares					
							Centro Médico Hospitalar Pitangueiras Ltda.	BRA	NI A	S.A	Ownership		UnitedHealth Group Incorporated	N	
			98-1457197				Centro Odontológico Americano S.A.C.	PER	NIA	Pacífico S.A. Entidad Prestadora de Salud .	Ownership	80.000	UnitedHealth Group Incorporated	N	
			98-1451635				Centromed Quilpué S.A.	CHL	NIA	Administradora Médica Centromed S.A.	Ownership	93.450	UnitedHealth Group Incorporated	N	
		00000					Centros Médicos y Dentales Multimed Ltda.	CHL	NIA	Omesa SpA	Owner ship	99.990	UnitedHealth Group Incorporated	N	
							Centros Médicos y Dentales Multimed Ltda	CHL	NIA	Clínica Dávila v Servicios Médicos S.p.A.	Ownership	0.010	UnitedHealth Group Incorporated	N	
0707 Unite	tedHealth Group Incorporated	42765	42-1194107				Centurion Casualty Company		IA	Specialty Benefits, LLC	Ownership	100.000	UnitedHealth Group Incorporated	N	
	ballourten al oup interperated		46-1454664				Channel Islands Surgicenter Properties, LLC	DE		SCA Holding Company, Inc.	Ownership		UnitedHealth Group Incorporated	N	
							Charleston Surgery Center Limited Partnership			contributing company, the					
		00000	58-1709761					SC	NIA	SCA-Charleston, LLC	Ownership	26.056	UnitedHealth Group Incorporated	N	2
			82-3973199				Charleston Surgery Properties, LLC	DE	NIA	SCA-Charleston, LLC	Ownership	50.852	UnitedHealth Group Incorporated	N	
			56-1449531				Charlotte Surgery Center, LLC	NC	NIA	Charlotte-SC. LLC	Ownership	16.609	UnitedHealth Group Incorporated	N	2
			56-1449532				Charlotte Surgery Properties, LTD.	NC	NIA	SCA-Mecklenburg Development Corp.	Ownership	14.000	UnitedHealth Group Incorporated	N	2
			56-1449532				Charlotte Surgery Properties, LTD	NC	NIA	SC Affiliates, LLC	Ownership	4.000	UnitedHealth Group Incorporated	N	2
			62-1262567				Charlotte-SC, LLC		NIA.	SC Affiliates, LLC	Ownership	100.000	UnitedHealth Group Incorporated	N	
							Chatham Orthopaedic ASC. LLC							N	
			82-4075002					GA FL	NIA NIA	SCA-Chatham, LLC SCA-Central Florida. LLC	Ownership Ownership		UnitedHealth Group Incorporated	N N	2
·			26-2389638				Childrens Surgery Center LLC						UnitedHealth Group Incorporated		
			26-2389638				Childrens Surgery Center LLC	FL	NIA	SC Affiliates, LLC	Ownership		. UnitedHealth Group Incorporated	N N	
			62-1510209				Citrus Regional Surgery Center, L.P.	TN	NI A	SCA-Citrus, Inc.	Ownership		UnitedHealth Group Incorporated		
			27-0204579				Claims Management Systems, Inc.	FL	NI A	Solstice Benefits, Inc.	Ownership	100.000	UnitedHealth Group Incorporated	N	
			20-3742012				Cleburne Surgical Center, LLC	TX	NI A	Surgical Care Affiliates, LLC	Influence	0.000	UnitedHealth Group Incorporated	N	
			98-1459640				Clínica Alameda SpA	CHL	NI A	Saden S.A.	Ownership		UnitedHealth Group Incorporated	N	
			98-1459640				Clínica Alameda SpA	CHL	NI A	Vida Integra S.p.A.	Ownership		UnitedHealth Group Incorporated	N	
			98-1443171				Clínica Bío Bío SpA	CHL	NI A	Banmédica S.A.	Ownership		UnitedHealth Group Incorporated	N	
			98-1443171				Clínica Bío Bío SpA	CHL	NI A	Inversiones Clínicas Santa María SpA	Ownership		UnitedHealth Group Incorporated	N	
			98-1442191				Clínica Ciudad del Mar S.A.	CHL	NI A	Banmédica S.A.	Ownership		. UnitedHealth Group Incorporated	N	
			98-1442191				Clínica Ciudad del Mar S.A	CHL	NI A	Inversiones Clínicas Santa María SpA	Ownership		UnitedHealth Group Incorporated	N	
			98-1446132				Clínica Dávila y Servicios Médicos S.p.A	CHL	NI A	Clínica Santa María S.p.A	Ownership		. UnitedHealth Group Incorporated	N	
			98-1446132				Clínica Dávila y Servicios Médicos S.p.A	CHL	NI A	Banmédica S.A	Ownership		UnitedHealth Group Incorporated	N	
							Clínica del Country S.A.S.	COL	NI A	Banmédica Internacional SpA	Ownership		UnitedHealth Group Incorporated	N	
		00000					Clínica del Country S.A.S.	COL	NI A	CDC Holdings Colombia S.A.S.	Ownership		.UnitedHealth Group Incorporated	N	
							Clínica Médico Cirúrgica de Santa Tecla, S.A.		1						
			98-1350667				, ••••• , ••••• , ••••• , ••••• , ••••• ,	PRT	NIA	Lusíadas, SGPS, S.A.	Ownership	100.000	UnitedHealth Group Incorporated	N	
			98-1462343				Clínica San Felipe S.A.	PER	NIA	Pacífico S.A. Entidad Prestadora de Salud	Ownership	93.740	UnitedHealth Group Incorporated	N	1
			98-1455936				Clínica Sánchez Ferrer S.A.	PER	NIA	Pacífico S.A. Entidad Prestadora de Salud	Ownership	100.000	UnitedHealth Group Incorporated	N	1
			98-1455950				Clínica Santa María S.p.A.		NIA	Banmédica S.A.	Ownership		UnitedHealth Group Incorporated	N	
			98-1442734				Clínica Vespucio S.A.	CHL	NIA	Inversiones Clínicas Santa María SpA	Ownership	100.000	UnitedHealth Group Incorporated	N	
			30-1442/40				CITITUA VESPUCTO S.A.	1 <i>V</i> IIL	NI A	inversiones cirnicas santa maria spA	Uwiter Stilp		Jointeumearth group Incorporated	N	<u></u>

4	0	<u>^</u>	4	-	0	-	0	0	40	44	10	40	11	45	10
1	2	3	4	5	6	1	8	9	10	11	12	13	14	15	16
											Туре	lf			
											of Control	Control			
											(Ownership,	is		ls an	
						Name of Securities			Relation-		Board,	Owner-		SCA	
						Exchange		Domi-	ship		Management,	ship		Filing	
		NAIC				if Publicly Traded	Names of	ciliarv	to		Attorney-in-Fact.	Provide		Re-	
-								,							
Group		Company	ID	Federal		(U.S. or	Parent, Subsidiaries	Loca-	Reporting	Directly Controlled by	Influence,	Percen-	Ultimate Controlling	quired?	,
Code	Group Name	Code	Number	RSSD	CIK	International)	Or Affiliates	tion	Entity	(Name of Entity/Person)	Other)	tage	Entity(ies)/Person(s)	(Y/N)	*
	-	00000	98-1442745		-	/	Clínica Vespucio S.A.	CHL	NIA	Banmédica S.A.	Ownership	0.000	UnitedHealth Group Incorporated	N	
											Ownership			N	
		00000	46-2879718				Clinical Partners of Colorado Springs, LLC	CO	NI A	OptumCare Colorado, LLC			UnitedHealth Group Incorporated	N	
			20-2236024				Clinton Partners, LLC	MI	NIA	HFHS-SCA Holdings, LLC	Ownership		UnitedHealth Group Incorporated	N	
		00000	98-1350671				CLISA - Clínica de Santo António, S.A	PRT	NI A	Lusíadas, SGPS, S.A	Ownership		UnitedHealth Group Incorporated	N	
							CMO - Centro Médico de Oftalmologia S/S Ltda.								
			98-1337968					BRA	NIA	Hospital Alvorada Taguatinga Ltda.	Ownership		UnitedHealth Group Incorporated	N	
							CMO — Centro Médico de Oftalmologia S/S Ltda.			Lotten-Eyes Oftalmologia Clinica e			· · · · · · · · · · · · · · · · · · ·		
			98-1337968				omo - ocitito medico de ortalmorogia o/o Etda.	BRA	NIA	Cirurgica Ltda.	Ownership	1 000	UnitedHealth Group Incorporated	N	
			90-100/900					DHA	NIA		owner snip	1.000	. Unitedmearth Group Incorporated	N	
							CMS — Central de Manipulação e Serviços			Esho — Empresa de Serviços Hospitalares					
		00000	98-1277015				Farmacêuticos Ltda.	BRA	NI A	S.A	Ownership		UnitedHealth Group Incorporated	N	
							CMS — Central de Manipulação e Serviços			COI — Clínicas Oncológicas Integradas S.A.				1	
I			98-1277015				Farmacêuticos Ltda.	BRA	NIA		Ownership	99.990	UnitedHealth Group Incorporated	N	
							Coachella Valley Physicians of PrimeCare.					1			
			56-2674371				Inc.	CA	NIA	PrimeCare of Riverside. Inc.	Ownership	100.000	UnitedHealth Group Incorporated	N	
			50-20/43/1					UA	NIA	FILMEDATE OF REVERSIDE, INC.	owner sinp	100.000	uniteunearth group incorporated	N	
							Coalition for Advanced Pharmacy Services,								
			27-1193028				Inc	DE	NI A	Optum Hospice Pharmacy Services, LLC	Ownership	1.277	UnitedHealth Group Incorporated	N	
							Coalition for Advanced Pharmacy Services,								
			27-1193028				Inc.	DE	NIA	OptumRx PBM of Maryland, LLC	Ownership	5.341	UnitedHealth Group Incorporated	N	
							Coalition for Advanced Pharmacy Services.								
		00000	27-1193028				Inc.	DE	NIA	OptumRx Home Delivery of Ohio, LLC	Ownership.	0.116	UnitedHealth Group Incorporated	N	
			27-1193020					DE	NIA	optumex Home Derivery of Onio, LLC	owner snip		. Unitedmearth Group Incorporated	N	
							Coalition for Advanced Pharmacy Services,								
		00000	27-1193028				Inc	DE	NI A	OptumRx Health Solutions, LLC	Ownership		UnitedHealth Group Incorporated	N	
		00000	98-1444067				Cobranzas Banmédica SpA	CHL	NI A	Banmédica S.A.	Ownership		UnitedHealth Group Incorporated	N	
			98-1444067				Cobranzas Banmédica SpA	CHL	NIA	Saden S.A.	Ownership	0.000	UnitedHealth Group Incorporated	. N.	
										Esho — Empresa de Servicos Hospitalares					
		00000	98-1276040				COI — Clínicas Oncológicas Integradas S.A	BRA	NIA	S.A.	Ownership	100.000	UnitedHealth Group Incorporated	N	
														N	
			27-2337616				Collaborative Care Holdings, LLC	DE	NI A	OptumHealth Holdings, LLC	Ownership		UnitedHealth Group Incorporated	N	
			27-2337487				Collaborative Care Services, Inc.	DE	NIA	Collaborative Care Holdings, LLC	Ownership		UnitedHealth Group Incorporated	N	
			45-2614005				Collaborative Realty, LLC	NY	NI A	Collaborative Care Holdings, LLC	Ownership		UnitedHealth Group Incorporated	N	
		00000					Colmedica Medicina Prepagada S.A.	COL	NIA	Constructora Inmobiliaria Magapog S.A.	Ownership	0.000	UnitedHealth Group Incorporated	N	
							Colmedica Medicina Prepagada S.A.	COL	NIA	Banmédica S.A.	Ownership	76.270	UnitedHealth Group Incorporated	N	
			83-1529015				Colonial Outpatient Surgery Center, LLC	FL	NIA	SCA-Colonial Partners, LLC	Ownership	51.000	UnitedHealth Group Incorporated	N	
			00-1020010					' 5		JOA-COTOITIAT TATCHETS, LLC	owner simp			R	
		00000	07 4000077				Colorado Innovative Physician Solutions, Inc.	00				100.000			1
		00000	37-1636677					CO	NIA	OptumCare Colorado, LLC	Ownership	100.000	UnitedHealth Group Incorporated	. N	
			84-1160450				Colorado Springs Surgery Center, Ltd	CO	NI A	SCA-Colorado Springs, LLC	Ownership		UnitedHealth Group Incorporated	N	
		00000	11-3647007				Comfort Care Transportation, LLC	TX	NIA	WellMed Medical Management, Inc.	Ownership	100.000	UnitedHealth Group Incorporated	N	
			46-3772241				Comfort Infusion, Inc.	AL	NIA	Diplomat Pharmacy, Inc.	Ownership.		UnitedHealth Group Incorporated	N	
			32-0551188				Connect Medical, P.C.	NY	NIA	Physician(s) Owned	Influence		UnitedHealth Group Incorporated	N	1
		00000	02 0001100				Connecticut Surgery Center, Limited			injoioran(o) vinica					
		00000	00 4500470					OT				54 000			
		00000	06-1592173				Partnership	CT	NI A	Connecticut Surgical Center, LLC	Ownership		UnitedHealth Group Incorporated	N	
							Connecticut Surgery Center, Limited							1	
		00000	06-1592173				Partnership	CT	NI A	Surgical Care Affiliates, LLC	Ownership		UnitedHealth Group Incorporated	N	
			26-1313646				Connecticut Surgery Properties, LLC	DE	NI A	SC Affiliates, LLC	Ownership.	100.000	UnitedHealth Group Incorporated	N	
			06-1156342				Connecticut Surgical Center, LLC	DE	NIA	Surgical Care Affiliates, LLC	Ownership		UnitedHealth Group Incorporated	N.	
			46-0891463				ConnectYourCare. Inc.	DE	NIA	Optum Financial. Inc.	Ownership	100.000	UnitedHealth Group Incorporated	N	1
								DE						N	
			26-1274092				ConnectYourCare, LLC		NI A	ConnectYourCare, Inc.	Ownership		UnitedHealth Group Incorporated		
			98-1448720				Constructora Inmobiliaria Magapoq S.A.	CHL	NIA	Inmobiliaria Apoquindo 3600 Ltda	Ownership	0.100	UnitedHealth Group Incorporated	N	
			98-1448720				Constructora Inmobiliaria Magapoq S.A	CHL	NI A	Banmédica S.A	Ownership		UnitedHealth Group Incorporated	N	
			20-0231080				Consumer Wellness Solutions, Inc.	DE	NIA	Optum Services, Inc.	Ownership.		UnitedHealth Group Incorporated	N	
			83-2599969				Cornell Surgicenter. LLC	OR		Providence & SCA Off-Campus Holdings, LLC	Ownership	58.344	UnitedHealth Group Incorporated	N	2
			87-1134519				Cornerstone Surgery Center, LLC	FL	NIA	SC Affiliates, LLC	Ownership	100.000	UnitedHealth Group Incorporated	N	
															·····
		00000	20-2595593				Corpus Christi Endoscopy Center, L.L.P.	TX	NI A	SCA Pacific Holdings, Inc.	Ownership		UnitedHealth Group Incorporated	N	
		00000					Country Scan Ltda.	COL	NI A	Patrimonio Autónomo Nueva Clínica	Ownership		UnitedHealth Group Incorporated	N	
			52-2176762				Curaspan Health Group, Inc.	DE	NIA	naviHealth. Inc.	Ownership	100.000	UnitedHealth Group Incorporated	N.	
/							The second								

									-						
1	2	3	4	5	6	7	8	9	10	11	12	13	14	15	16
											Туре	lf			
											of Control	Control			
											(Ownership,	is		ls an	
						Name of Securities			Relation-		Board.	Owner-		SCA	
								. .							
						Exchange		Domi-	ship		Management,	ship		Filing	
		NAIC				if Publicly Traded	Names of	ciliary	to		Attorney-in-Fact,	Provide		Re-	
Group		Company	ID	Federal		(U.S. or	Parent, Subsidiaries	Loca-	Reporting	Directly Controlled by	Influence,	Percen-	Ultimate Controlling	quired?	, i
Code	Group Name	Code	Number	RSSD	CIK	International)	Or Affiliates	tion	Entity	(Name of Entity/Person)	Other)	tage	Entity(ies)/Person(s)	(Y/N)	*
	•		26-0080565			,	Cypress Care, Inc.	DE	NIA	Healthcare Solutions, Inc.	Ownership		UnitedHealth Group Incorporated	N	-
			63-1263704				Danbury Surgical Center, L.P.	GA	NIA.	SunSurgery, LLC	Ownership		UnitedHealth Group Incorporated	N	
			63-1263704				Danbury Surgical Center, L.P.	GA	NIA	SCA Danbury Surgical Center, LLC	Ownership		UnitedHealth Group Incorporated	N	
			81-5101448				David Moen, M.D. P.C.	NY	NIA	Physician(s) Owned	Influence		UnitedHealth Group Incorporated	N	1
			45-2380022				David R. Ferrell, M.D., P.C.	NV	NIA	Physician(s) Owned	Influence		UnitedHealth Group Incorporated	N	1
			11-2811353				Day-OP Center Of Long Island Inc.	NY	NIA	Physician(s) Owned	Influence		UnitedHealth Group Incorporated	N	1
			75-2790863				Day-Op Surgery Consulting Company, LLC	DE	NIA	ProHEALTH Medical Management, LLC	Ownership		UnitedHealth Group Incorporated	N	
			52-1811176				DBP Services of New York IPA. Inc.	NY	NIA	Dental Benefit Providers. Inc.	Ownership		UnitedHealth Group Incorporated	N	
			52-1011170				Dental Benefit Providers of California, Inc.			Dental Denerit Hoviders, Inc.	owner simp		on tealearth droup meorporated	N	
		00000	50 1450000				Dental Denerit Floviders of California, Inc.	~	IA	Dentel Densfit Densidens des	Ownership	100,000	Halika alla a Like Constant International	м	
0707	with Group Incompared		52-1452809 36-4008355				Dental Panafit Providera of Illinoia Isa	CA	IA IA	Dental Benefit Providers, Inc.	Ownership Ownership		UnitedHealth Group Incorporated	IN	
0707 Un i tedHe	ealth Group Incorporated						Dental Benefit Providers of Illinois, Inc	IL		Dental Benefit Providers, Inc.			UnitedHealth Group Incorporated	N	
			41-2014834				Dental Benefit Providers, Inc.	DE	NI A	United HealthCare Services, Inc.	Ownership		UnitedHealth Group Incorporated	N	
		00000					Denton Endoscopy Surgery Center, LLC	TX	NI A	Surgical Care Affiliates, LLC	Influence		UnitedHealth Group Incorporated	. N	
			47-0926556				Denton Surgery Center, LLC	TX	NI A	Surgical Care Affiliates, LLC	Influence		UnitedHealth Group Incorporated	N	
			82-1436601				Derry Surgical Center, LLC	NH	NI A	SCA-Derry, LLC	Ownership		UnitedHealth Group Incorporated	N	
		00000	98-1460401				Diagnóstico Ecotomográfico Centromed Ltda	CHL	NIA	Administradora Médica Centromed S.A.	Ownership		UnitedHealth Group Incorporated	N	
		00000	98-1460347				Diasnóstico por Imágenes Centromed Ltda.	CHL	NI A	Administradora Médica Centromed S.A.	Ownership		UnitedHealth Group Incorporated	N	
			98-1460347				Diasnóstico por Imágenes Centromed Ltda	CHL	NIA	Centromed Quilpué S.A.	Ownership		UnitedHealth Group Incorporated	N	
			33-0292435				Digestive Disease Center, L.P.	CA	NI A	Beach Surgical Holdings LLC	Ownership		UnitedHealth Group Incorporated	Ν	
							<u> </u>			Esho — Empresa de Serviços Hospitalares					
			98-1285762				Dilab Medicina Nuclear Ltda	BRA	NIA	S.A.	Ownership	100.000	UnitedHealth Group Incorporated	N	
			27-4022876				Diplomat Blocker, LLC	DE	NIA	Diplomat Pharmacy, Inc.	Ownership		UnitedHealth Group Incorporated	N	
			38-3453193				Diplomat Corporate Properties, LLC	MI	NIA	Diplomat Pharmacy, Inc.	Ownership		UnitedHealth Group Incorporated	N	
			38-2063100				Diplomat Pharmacy, Inc.	MI	NIA	OptumRx Holdings, LLC	Ownership		UnitedHealth Group Incorporated	NL	
			30-2003100					M1		optulinx horutings, LLC	ownership		on teunearth droup incorporateu		
		00000	00 0570700				Diplomat Specialty Pharmacy Great Lakes	MI	ALL A	Distant Distances Inc	0	100,000	In the disc lab. On some land sector	м	
		00000	20-8576702				Distribution Center, LLC	MI	NI A	Diplomat Pharmacy, Inc.	Ownership		UnitedHealth Group Incorporated	N	
							Diplomat Specialty Pharmacy of Boothwyn, LLC			Diplomat Specialty Pharmacy of		400.000			
			46-1891272					PA	NIA	Philadelphia, LLC	Ownership		UnitedHealth Group Incorporated	N	
		00000	20-3855530				Diplomat Specialty Pharmacy of Chicago, LLC -	MI	NI A	Diplomat Pharmacy, Inc	Ownership		UnitedHealth Group Incorporated	N	
							Diplomat Specialty Pharmacy of Ft.								
		00000	26-0146551				Lauderdale, LLC	MI	NI A	Diplomat Pharmacy, Inc	Ownership		UnitedHealth Group Incorporated	N	
							Diplomat Specialty Pharmacy of Los Angeles								
		00000	94-3459971				County, LLC	CA	NI A	Diplomat Pharmacy, Inc.	Ownership		UnitedHealth Group Incorporated	N	
							Diplomat Specialty Pharmacy of Philadelphia,								
			23-3102454				LLC	PA	NIA	Diplomat Pharmacy, Inc.	Ownership		UnitedHealth Group Incorporated	N	
			83-1252892				Diplomat Specialty Pharmacy of Phoenix, LLC _	MI	NIA	Diplomat Pharmacy, Inc.	Ownership	100.000	UnitedHealth Group Incorporated	N	
			30-0238641				Distance Learning Network, Inc.	DE	NIA	OptumHealth Holdings, LLC	Ownership		UnitedHealth Group Incorporated	N	
			47-2415159				divvvMED. LLC	DE	NIA	Penzo Enterprises, LLC	Ownership		UnitedHealth Group Incorporated	N	
		00000					DocASAP India Technologies Private Limited	IND	NIA	DocASAP US, LLC	Ownership	9.174	UnitedHealth Group Incorporated	N	
							DocASAP India Technologies Private Limited	IND	NIA	DocASAP. Inc.	Ownership		UnitedHealth Group Incorporated	N	1
			84-4477557				DocASAP US. LLC	DE	NIA	DocASAP, Inc.	Ownership		UnitedHealth Group Incorporated	N	1
			26-4753954				DocASAP, Inc.	DE	NIA	OptumInsight, Inc.	Ownership		UnitedHealth Group Incorporated	N	
			20-4100804				Doctor + S.A.C.	DE PER	NIA NIA	Pacífico S.A. Entidad Prestadora de Salud	Ownership		UnitedHealth Group Incorporated	N	
			82-5264853				Doctor + S.A.C. Dry Creek Surgery Center, LLC	PER	NIA	SCA-Dry Creek, LLC	Ownership		UnitedHealth Group Incorporated	IN	
								MI						N	
			27-2176462				DSP Flint Real Estate, LLC		NIA	Diplomat Pharmacy, Inc.	Ownership		UnitedHealth Group Incorporated	N	
			27-2499399				DSP-Building C, LLC	MI	NI A	Diplomat Pharmacy, Inc.	Ownership		UnitedHealth Group Incorporated	N	
			82-5181311				DTC Surgery Center, LLC	CO	NIA	SCA-Denver Physicians Holdings, LLC	Ownership		UnitedHealth Group Incorporated	N	
			27-2103713				Dublin Surgery Center, LLC	0H	NI A	SCA-Dublin, LLC	Ownership		UnitedHealth Group Incorporated	N	
			82-0668583				Duluth Surgical Suites, LLC	MN	NIA	SCA Duluth Holdings, LLC	Ownership		UnitedHealth Group Incorporated	N	
		00000	04-3106404				Durable Medical Equipment, Inc	MA	NI A	Reliant Medical Group, Inc	Ownership		UnitedHealth Group Incorporated	N	
			59-3625966				DWIC of Tampa Bay, Inc.	FL	NIA	MedExpress Development, LLC	Ownership		UnitedHealth Group Incorporated	N	
		00000	59-3705426				E Street Endoscopy, LLC	FL	NIA	West Coast Endoscopy Holdings, LLC	Ownership		UnitedHealth Group Incorporated	N	
			95-4660712				Ear Professionals International Corporation	DE	NIA	Specialty Benefits, LLC	Ownership		UnitedHealth Group Incorporated	N	1
			02-0593133				East Brunswick Surgery Center, LLC	NJ	NIA	ASC Holdings of New Jersey, LLC	Ownership		UnitedHealth Group Incorporated	N	1

i 1	2	3	4	5	6	7	8	9	10	11	12	13	14	15	16
, ·	-	Ũ		Ŭ	Ŭ		Ŭ	Ũ	10		Туре	lf		10	10
ı											of Control	Control			
ı												-		lo on	
ı									D 1 <i>C</i>		(Ownership,	is		ls an	
ı						Name of Securities		. .	Relation-		Board,	Owner-		SCA	
ı						Exchange		Domi-	ship		Management,	ship		Filing	
		NAIC				if Publicly Traded	Names of	ciliary	to		Attorney-in-Fact,	Provide		Re-	
Group		Company	ID	Federal		(U.S. or	Parent, Subsidiaries	Loca-	Reporting	Directly Controlled by	Influence,	Percen-	Ultimate Controlling	quired?	?
Code	Group Name	Code	Number	RSSD	CIK	International)	Or Affiliates	tion	Entity	(Name of Entity/Person)	Other)	tage	Entity(ies)/Person(s)	(Y/N)	*
1		00000	71-0923682				eCode Solutions, LLC	DE	NIA	Surgical Care Affiliates, LLC	Ownership	100.000	UnitedHealth Group Incorporated	N N	
I		00000	84-1162764				Electronic Network Systems, Inc.	DE	NIA	Optum360 Solutions, LLC	Ownership	_100.000	UnitedHealth Group Incorporated	N	
										Amil Assistência Médica Internacional S.A.					
		00000	98-1339173				Elual Participações S.A.	BRA	NI A		Ownership		UnitedHealth Group Incorporated	N	
ı							. ,			Esho — Empresa de Serviços Hospitalares					
			98-1339173				Elual Participações S.A.	BRA	NI A	S.A	Ownership		UnitedHealth Group Incorporated	N	
·							EM Orange Tree LLC	CA	NIA	EPIC Management Services, LLC	Ownership	100.000	UnitedHealth Group Incorporated	N	
		00000	87-1240516				Emisar Pharma Services LLC	DE	NI A	Optum Pharma Services Holdings, Inc	Ownership	100.000	UnitedHealth Group Incorporated	N	
ı										North American Medical Management					
		00000	26-2195068				Empire Physician Management Company, LLC	CA		California, Inc	Ownership	100.000	UnitedHealth Group Incorporated	N	
		00000	33-0181426				Empire Physicians' Medical Group, Inc.	CA	NIA	NAMM Medical Group Holdings, Inc	Ownership	100.000	UnitedHealth Group Incorporated	N	1
		00000					Empremédica S. A	PER		Banmédica S.A.	Ownership	100.000	UnitedHealth Group Incorporated	N	
		00000	77-0317478				Endoscopy Center Affiliates, Inc.	DE	NI A	National Surgery Centers, LLC	Ownership	100.000	UnitedHealth Group Incorporated	N	
	UnitedHealth Group Incorporated		75-1617708				Enterprise Life Insurance Company	TX	IA	Freedom Life Insurance Company of America .	Ownership	100.000	UnitedHealth Group Incorporated	N	
		00000					EP Campus I, LLC	DE		UnitedHealthcare Insurance Company	Ownership	100.000	UnitedHealth Group Incorporated	N	
		00000	27-2767291				EPIC Health Plan	CA		EPIC Management Services, LLC	Ownership	100.000	UnitedHealth Group Incorporated	N	
·		00000	33-0654147				EPIC Management Services, LLC	DE DE		Collaborative Care Holdings, LLC	Ownership	100.000	UnitedHealth Group Incorporated	N	
		00000	81-0732646				Equian Parent Corp		NIA	OptumInsight, Inc	Ownership	100.000	UnitedHealth Group Incorporated	N	
		00000					Equian, LLC	IN	NI A	Equian Parent Corp	Ownership		UnitedHealth Group Incorporated	N	
ı							Esho — Empresa de Serviços Hospitalares S.A.			Amil Assistência Médica Internacional S.A.					
		00000						BRA	NI A		Ownership	99.705	UnitedHealth Group Incorporated	N	
ı							Etho — Empresa de Tecnologia Hospitalar Ltda.			Amil Assistência Médica Internacional S.A.					
		00000						BRA	NI A		Ownership	100.000	UnitedHealth Group Incorporated	N	
		00000	81-1070402				Everett MSO, Inc	WA	NI A	OptumCare Holdings, LLC	Ownership	100.000	UnitedHealth Group Incorporated	N	
		00000	81-1625636				Everett Physicians, Inc. P.S	WA	NI A	Physician(s) Owned	Influence	0.000	UnitedHealth Group Incorporated	N	
			20-0087132				Excelsior Insurance Brokerage, Inc.	DE	NIA	HealthMarkets Insurance Agency, Inc	Ownership	100.000	UnitedHealth Group Incorporated	N	
		00000	. 11-3669765				Executive Health Resources, Inc.	PA	NI A	Optum360 Solutions, LLC	Ownership	100.000	UnitedHealth Group Incorporated	N	
			30-0701899				Executive Surgery Center, L.L.C.	TX	NIA	SCA-Houston Executive, LLC	Ownership	54.466	UnitedHealth Group Incorporated	N	
ı										UnitedHealthcare Global Medical (UK)					
		00000	98-1259260				Exploration for Mine Clearance LLC	I RQ	NIA	Limited	Ownership	100.000	UnitedHealth Group Incorporated	N	
ı		00000					Eye Clinic Oftalmologia Clínico Cirúrgica e	BRA				400.000			
·			07.0007000				Diagnóstico Ltda.		NIA	Hospital Alvorada Taguatinga Ltda.	Ownership	100.000	UnitedHealth Group Incorporated	N	
		00000	27-0927202 88-0223385				Eye Specialists Surgery Centers LLC	IN	NIA NIA	SCA AHN JV Holdings, LLC	Ownership Ownership	51.000 100.000	UnitedHealth Group Incorporated	N	
			88-0223385				Family Health Care Services	NV		Sierra Health Services, Inc Sierra Health Services, Inc	Ownership	100.000	UnitedHealth Group Incorporated UnitedHealth Group Incorporated	I\	
			82-2929226				Family Home Hospice, Inc First Coast Orthopedic Center, LLC	NV FL	NIA NIA	STERIA Health Services, Inc SCA-First Coast. LLC	Ownership Ownership	20.000	UnitedHealth Group Incorporated UnitedHealth Group Incorporated	IN NI	2
·			85-2966587				First Family Insurance, LLC	FL		Golden Rule Financial Corporation	Ownership	100.000	UnitedHealth Group Incorporated	NL	
			47-2066485				First Hill Surgery Center, LLC	UE	NIA	Physician(s) Owned	Uwnersnip Influence		UnitedHealth Group Incorporated	N	
			62-1551098				First Hill Surgery Center, LLC Florence Surgery Center, L.P	WA	NIA NIA	SCA-Florence, LLC	Ownership	20.000	UnitedHealth Group Incorporated	N N	2
			35-2456267				FMG Holdings, LLC	DE	NIA	Hygeia Corporation	Ownership	1.296	UnitedHealth Group Incorporated	N N	
			35-2456267		-		FMG Holdings, LLC	DE		UnitedHealth Group Incorporated	Ownership	98.704	UnitedHealth Group Incorporated	N	
			11-2142060				Focus Rx Inc.	NY		Diplomat Pharmacy, Inc.	Ownership	100.000	UnitedHealth Group Incorporated	N	
			46-3275933				Focus Rx Pharmacy Services Inc.	NY		Diplomat Pharmacy, Inc.	Ownership	100.000	UnitedHealth Group Incorporated	N	
			86-0908902				For Health of Arizona, Inc.	AZ		For Health. Inc.	Ownership	100.000	UnitedHealth Group Incorporated	N	
			33-0766617				For Health, Inc.		NIA	Inspiris, Inc.	Ownership	100.000	UnitedHealth Group Incorporated	N	
			77-0368346				Fort Worth Endoscopy Centers, LLC	TX	NIA	Surgical Care Affiliates, LLC	Influence.	0.000	UnitedHealth Group Incorporated	N	
			86-0901608				Fortified Provider Network, Inc.	AZ		Equian Parent Corp.	Ownership	100.000	UnitedHealth Group Incorporated	N	
			27-0695411				Fortify Technologies, LLC			Optum Labs. LLC	Ownership	100.000	UnitedHealth Group Incorporated	N	
							Foundation Surgery Affiliate General of			······································					1
I			20-4647560				Huntingdon Valley, LLC	0K	NIA	Virtua-SCA Holdings II, LLC	Ownership	.55.000	UnitedHealth Group Incorporated	N.	
							Foundation Surgery Affiliate of Huntingdon			······································					
		00000	68-0499459				Valley, L.P.	0K	NI A	Virtua-SCA Holdings II, LLC	Ownership	54.450	UnitedHealth Group Incorporated	N	
			20-3412606				Franklin Surgical Center LLC	NJ	NIA	SCA-Franklin, LLC	Ownership	50.626	UnitedHealth Group Incorporated	N	
	UnitedHealth Group Incorporated	62324	61-1096685				Freedom Life Insurance Company of America	ТΧ	IA	USHEALTH Group, Inc.	Ownership	100.000			1

		-				_									
1	2	3	4	5	6	7	8	9	10	11	12	13	14	15	16
											Туре	lf			
											of Control	Control			
											(Ownership,	is		ls an	
						Name of Securities			Relation-		Board.	Owner-		SCA	
						Exchange		Domi-	ship		,	ship		Filina	
		NAIO									Management,				
-		NAIC				if Publicly Traded	Names of	ciliary	to		Attorney-in-Fact,	Provide		Re-	
Group		Company	ID	Federal		(U.S. or	Parent, Subsidiaries	Loca-	Reporting	Directly Controlled by	Influence,	Percen-	Ultimate Controlling	quired?	
Code	Group Name	Code	Number	RSSD	CIK	International)	Or Affiliates	tion	Entity	(Name of Entity/Person)	Other)	tage	Entity(ies)/Person(s)	(Y/N)	*
		00000	82-3453993				Freeway Surgicenter of Houston, LLC	TX	NIA	SCA-Freeway Holdings, LLC	Ownership		UnitedHealth Group Incorporated	N	
										UnitedHealthcare Global Medical (UK)					
			98-1172769				Frontier Medex Tanzania Limited	TZA	NIA	Limited	Ownership		UnitedHealth Group Incorporated	N	
			68-0679514				FrontierMEDEX (RMS), Inc.	DE	NIA	FMG Holdings, LLC	Ownership	100.000	UnitedHealth Group Incorporated	N	
			45-5339512				FrontierMEDEX Government Services, LLC	DE	NIA	FMG Holdings, LLC	Ownership	100.000	UnitedHealth Group Incorporated	Ν	
										UnitedHealthcare Global Medical (UK)					
			98-1147103				FrontierMEDEX Kenya Limited	KEN	NIA	Limited	Ownership		UnitedHealth Group Incorporated	N	
			98-1147103				FrontierMEDEX Kenva Limited	KEN	NIA	UnitedHealthcare International B.V.	Ownership		UnitedHealth Group Incorporated	N	
			50 114/100							UnitedHealthcare Global Medical (UK)	owner arrp.			R	
			98-1101521				FrontierMEDEX Limited	IRQ	NIA	Limited	Ownership	100.000	UnitedHealth Group Incorporated	N	
			33-1219808				FrontierMEDEX US, Inc.		NIA	FMG Holdings, LLC	Ownership	24.613	UnitedHealth Group Incorporated	N.	
			33-1219808				FrontierMEDEX US, Inc.		NIA	UnitedHealth Group Incorporated	Ownership		UnitedHealth Group Incorporated	NL	
			52-2230470				FrontierMEDEX US, Inc.	UE		FrontierNEDEX US. Inc.	Ownership		UnitedHealth Group Incorporated	IV	
			52-22304/0						NIA NIA	Banmédica S.A.	Ownership	100.000			
							Fundación Banmédica	CHL					UnitedHealth Group Incorporated	N	
			63-0833765				Gadsden Surgery Center, LLC	DE	NIA	SC Affiliates, LLC	Ownership	100.000	UnitedHealth Group Incorporated	N	
			27-0556097				Genoa Healthcare LLC	PA	NIA	Specialized Pharmaceuticals, Inc.	Ownership	100.000	UnitedHealth Group Incorporated	N	
			47-3851949				Genoa Healthcare, Inc	DE	NI A	OptumRx Holdings, LLC	Ownership		UnitedHealth Group Incorporated	N	
			20-5009764				Genoa of Arkansas, LLC	AR	NIA	Genoa Healthcare LLC	Ownership		UnitedHealth Group Incorporated	N	
		00000					Genoa Technology (Canada) Inc.	CAN	NI A	Genoa Technology, Inc.	Ownership		UnitedHealth Group Incorporated	N	
			38-4034308				Genoa Technology, Inc.	DE	NIA	Genoa Healthcare LLC	Ownership		UnitedHealth Group Incorporated	N	
		00000	45-3010132				Genoa Telepsychiatry, Inc.	DE	NI A	Genoa Healthcare LLC	Ownership		UnitedHealth Group Incorporated	N	
			81-4703295				Genoa, QoL Wholesale, LLC	DE	NIA	Genoa Healthcare LLC	Ownership	100.000	UnitedHealth Group Incorporated	N	
			37-0920164				gethealthinsurance.com Agency Inc.	IN	NIA	Golden Rule Financial Corporation	Ownership	100.000	UnitedHealth Group Incorporated	N.	
			65-1025514				Gladiolus Surgery Center, L.L.C.	FL	NIA	SCA-Gladiolus, LLC	Ownership	50,789	UnitedHealth Group Incorporated	N	
			47-3495605				GLBESC. LLC		NIA	Beach Surgical Holdings LLC	Ownership	54.969	UnitedHealth Group Incorporated	N	2
			33-0595220				Glenwood Surgical Center, L.P.		NIA	SCA-Glenwood Holdings, LLC	Ownership	56.730	UnitedHealth Group Incorporated	N	
			62-1601450				Glenwood-SC, Inc.		NIA	SC Affiliates, LLC	Ownership	100.000	UnitedHealth Group Incorporated	N	
			27-3337336				Global One Ventures, LLC		NIA	SCA Global One Holdings, LLC	Ownership	100.000	UnitedHealth Group Incorporated	N	
			20-3420886				Golden Outlook. Inc.	CA	NIA	Golden Rule Financial Corporation	Ownership	100.000	UnitedHealth Group Incorporated	N	
									NIA			100.000		N	
			37-0855360				Golden Rule Financial Corporation	DE		UnitedHealth Group Incorporated	Ownership		UnitedHealth Group Incorporated	N	
	edHealth Group Incorporated		37-6028756	3057283			Golden Rule Insurance Company	IN	IA	Golden Rule Financial Corporation	Ownership		UnitedHealth Group Incorporated	N	
			33-0529450				Golden Triangle Surgicenter, L.P.	CA	NIA	Surgery Centers-West Holdings, LLC	Ownership		UnitedHealth Group Incorporated	N	
			52-1597483				Grandview Surgery Center, LTD.	PA	NIA	Camp Hill Ambulatory Centers	Ownership	41.993	UnitedHealth Group Incorporated	N	
			93-1237063				Grants Pass Surgery Center, LLC	OR	NIA	SCA-Grants Pass, LLC	Ownership	51.000	UnitedHealth Group Incorporated	N	
			27-2337725				Greater Phoenix Collaborative Care, P.C	AZ	NIA	Physician(s) Owned	Influence	0.000	UnitedHealth Group Incorporated	N	
			36-4053840				Greensboro Specialty Surgery Center, LLC	NC	NIA	NSC Greensboro West, LLC	Ownership		UnitedHealth Group Incorporated	N	
			74-2411643				Greenville Surgery Center, LLC	TX	NI A	Surgical Care Affiliates, LLC	Influence		.UnitedHealth Group Incorporated	N	
			85-3346468				Greenway Surgical Suites, LLC	MN	NI A	SCA Greenway Holdings, LLC	Ownership		UnitedHealth Group Incorporated	N	
			33-0749339				Grossmont Surgery Center, L.P.	CA	NI A	Medical Surgical Centers of America, Inc	Ownership		UnitedHealth Group Incorporated	N	
			33-0749339				Grossmont Surgery Center, L.P.	CA	NI A	SunSurgery, LLC	Ownership		UnitedHealth Group Incorporated	N	
			01-0619096				Grove Place Surgery Center, L.L.C.	FL	NI A	SCA-Grove Place, LLC	Ownership		UnitedHealth Group Incorporated	N	
			26-1227494				H.I. Investments Holding Company, LLC	DE.	NIA	Health Inventures, LLC	Ownership	100.000	UnitedHealth Group Incorporated	N	
			98-0213198				H&W Indemnity (SPC), Ltd.	CYM		UnitedHealth Group Incorporated	Ownership	100.000	UnitedHealth Group Incorporated	N	
0707 Unite	edHealth Group Incorporated		35-1279304				Harken Health Insurance Company		14	UnitedHealthcare, Inc.	Ownership	100.000	UnitedHealth Group Incorporated	N	
	alou. In aloup moorporatou		26-3234725				Harrison Endo Surgical Center, LLC		NIA	Virtua-SCA Holdings II, LLC	Ownership		UnitedHealth Group Incorporated	N	
			20 0207120				Hawthorn Place Outpatient Surgery Center,			The control ango TI, LEO	owner on the			· ·····	
		00000	58-2065044		1		L.P.	GA	NIA	SHC Hawthorn. Inc.	Ownership	38,000	UnitedHealth Group Incorporated	N	2
			85-2063044					GA TX	NIA NIA	SCA Havs Holdings. LLC	Ownership			N	
			03-203/25/				Hays JV Partners, LLC	Å					UnitedHealth Group Incorporated	N	
			27-4579547				Hays Surgery Center, LLC	TX	NIA	SCA Hays Holdings, LLC	Ownership		UnitedHealth Group Incorporated	N	
			27-4579547				Hays Surgery Center, LLC	TX	NIA	Hays JV Partners, LLC	Ownership		UnitedHealth Group Incorporated	N	
		00000					HCentive Technology India Private Limited	IND	NIA	hCentive, Inc.	Ownership		UnitedHealth Group Incorporated	N	
		00000					HCentive Technology India Private Limited	IND	NI A	UnitedHealth International, Inc	Ownership		.UnitedHealth Group Incorporated	N	
·		00000	27-0549481				hCentive, Inc.	DE	NI A	Optum Government Solutions, Inc	Ownership	100.000	UnitedHealth Group Incorporated	N	
		00000	45-3007213				HCP ACO California, LLC	CA	NI A	OptumCare Management, LLC	Ownership		UnitedHealth Group Incorporated	N	

	0	0	4	-	0	-	•	0	10	44	10	10	44	1 45	10
1	2	3	4	5	6	(8	9	10	11	_12	13	14	15	16
											Туре	lf			
											of Control	Control			
											(Ownership,	is		ls an	
						Name of Securities			Relation-		Board.	Owner-		SCA	
						Exchange		Domi-			,			Filing	
									ship		Management,	ship		5	
		NAIC				if Publicly Traded	Names of	ciliary	to		Attorney-in-Fact,	Provide		Re-	
Group		Company	ID	Federal		(U.S. or	Parent, Subsidiaries	Loca-	Reporting	Directly Controlled by	Influence,	Percen-	Ultimate Controlling	quired?	
Code	Group Name	Code	Number	RSSD	CIK	International)	Or Affiliates	tion	Entity	(Name of Entity/Person)	Other)	tage	Entity(ies)/Person(s)	(Y/N)	*
	•	00000				,	HDI Seguros de Vida S.A.	CHL	NIA	Banmédica Internacional SpA	Ownership	0.000	UnitedHealth Group Incorporated	N	
							HDI Seguros de Vida S.A.	CHL	NIA	Banmédica S.A.	Ownership		UnitedHealth Group Incorporated	N	
			33-0673883				Health Care-ONE Insurance Agency, Inc.	CA	NIA	USHEALTH Advisors, LLC	Ownership	50.000	UnitedHealth Group Incorporated	N	
			20-5944768				Health Inventures Employment Solutions, LLC.	DE	NIA	Health Inventures, LLC	Ownership	100.000	UnitedHealth Group Incorporated	N	
		00000	04-3723090				Health Inventures. LLC	DE	NIA	SC Affiliates, LLC	Ownership	100.000	UnitedHealth Group Incorporated	N	
														N	
0707 United	dHealth Group Incorporated	96342					Health Plan of Nevada, Inc.	NV	IA	Sierra Health Services, Inc.	Ownership	100.000	UnitedHealth Group Incorporated	N	
							HealthCare Partners Affiliates Medical Group			HealthCare Partners Associates Medical					
			95-4526112					CA	NI A	Group, P.C.	Ownership		UnitedHealth Group Incorporated	N	
		00000	26-4247365				HealthCare Partners ASC-HB, LLC	CA	NI A	Talbert Medical Group, P.C.	Ownership	100.000	UnitedHealth Group Incorporated	N	
			1	1						HealthCare Partners Associates Medical		1		1	
			95-4628842				HealthCare Partners ASC-LB, LLC	CA	NIA	Group, P.C.	Ownership	1.000	UnitedHealth Group Incorporated	N	
			95-4628842				HealthCare Partners ASC-LB, LLC	CA	NIA	OptumCare Management, LLC	Ownership		UnitedHealth Group Incorporated	N	
							HealthCare Partners Associates Medical Group,								
		00000	45-5273760	1			P.C.	CA	NIA	Physician(s) Owned	Influence		UnitedHealth Group Incorporated	N	1
							HealthCare Partners Management Services								
		00000	47-5274363				California. LLC	DE	NIA	OptumCare Management, LLC	Ownership	100.000	UnitedHealth Group Incorporated	N	
			95-4340584				HealthCare Partners Medical Group, P.C.	CA	NIA	Physician(s) Owned	Influence			N	4
													UnitedHealth Group Incorporated	N	1
			81-1080535				HealthCare Partners RE, LLC	DE	NIA	OptumCare Holdings, LLC	Ownership	100.000	UnitedHealth Group Incorporated	N	
		00000					Healthcare Solutions, Inc.	DE	NI A	OptumRx Administrative Services, LLC	Ownership		UnitedHealth Group Incorporated	N	
		00000	. 20-3349887				HealthEast Surgery Center-Maplewood, LLC	MN		H.I. Investments Holding Company, LLC	Ownership		UnitedHealth Group Incorporated	N	2
		00000					HealthFirst IPA, Inc	CO	NI A	New West Physicians, Inc	Ownership		UnitedHealth Group Incorporated	N	
			47-2570595				HealthMarkets Group, Inc.	DE	NI A	HealthMarkets, LLC	Ownership		UnitedHealth Group Incorporated	N	
			27-0277771				HealthMarkets Insurance Agency, Inc	DE	NI A	HealthMarkets Group, Inc	Ownership		UnitedHealth Group Incorporated	N	
			46-1131431				HealthMarkets Services, Inc.	DE	NIA	HealthMarkets Group, Inc.	Ownership	100.000	UnitedHealth Group Incorporated	N	
		00000	75-2044750	4346649			HealthMarkets, Inc.	DE	NI A	Golden Rule Financial Corporation	Ownership	100.000	UnitedHealth Group Incorporated	N	
		00000					HealthMarkets, LLC	DE	NIA	HealthMarkets. Inc.	Ownership	100.000	UnitedHealth Group Incorporated	N	
			83-2329503				Healthplex America. LLC	FL	NIA	Marlin Holding Company LLC	Ownership		UnitedHealth Group Incorporated	N	1
			45-2548158				Healthplex Dental Services, Inc.	FL	IA	Healthplex. Inc.	Ownership	100.000	UnitedHealth Group Incorporated	N	
			11-3554436				Healthplex J.P.A., Inc.	NY	NIA	Healthplex, Inc.	Ownership	100.000	UnitedHealth Group Incorporated	N	
0707 United	dHealth Group Incorporated	11172	11-3469326				Healthplex Insurance Company	NY	IA	Healthplex, Inc.	Ownership	100.000	UnitedHealth Group Incorporated	N	
United	umeanth Group Incorporated													N	
		00000	20-8999255				Healthplex of CT, Inc.	CT	NI A	Healthplex, Inc.	Ownership		UnitedHealth Group Incorporated	N	
		00000	20-5644765				Healthplex of DC, Inc.	DC	NIA	Healthplex, Inc.	Ownership	100.000	UnitedHealth Group Incorporated	N	
		00000	20-5644779				Healthplex of MD, Inc	MD	NI A	Healthplex, Inc.	Ownership		UnitedHealth Group Incorporated	N	
		00000	32-0572262				Healthplex of ME, Inc	ME	NI A	Healthplex, Inc.	Ownership	100.000	UnitedHealth Group Incorporated	N	
		00000					Healthplex of NC, Inc	NC	NI A	Healthplex, Inc	Ownership		UnitedHealth Group Incorporated	N	
0707 United	dHealth Group Incorporated		20-5343824				Healthplex of NJ, Inc.	NJ	IA	Healthplex, Inc.	Ownership	100.000	UnitedHealth Group Incorporated	N	
			45-0705334				Healthplex of TX, Inc	TX	NI A	Healthplex, Inc.	Ownership		UnitedHealth Group Incorporated	N	
			11-2714365				Healthplex, Inc.	NY	NI A	Healthplex America, LLC	Ownership	100.000	UnitedHealth Group Incorporated	N	
1			71-0847266	1			HealthScope Benefits, Inc.	DE	NIA	HealthSCOPE Holdings, Inc.	Ownership	100.000	UnitedHealth Group Incorporated	N	
			47-1409110				HealthSCOPE Holdings. Inc.		NIA	UMR. Inc.	Ownership	100.000	UnitedHealth Group Incorporated	N	
			83-2722254				Heartland Heart and Vascular. LLC	DE	NIA	SCA Heartland Holdings, LLC	Ownership	80.000	UnitedHealth Group Incorporated	N	1
							Help Service S.A.		NIA	Banmédica S.A.	Ownership	100.000	UnitedHealth Group Incorporated	N	
									NIA	Saden S.A.				N	
			00 14/0101				Help Service S.A.	CHL			Ownership		UnitedHealth Group Incorporated	N	
			98-1443161				Help SpA	CHL	NIA	Banmédica S.A.	Ownership		UnitedHealth Group Incorporated	N	
		00000					Help SpA	<u>.</u> CHL	NIA	Saden S.A.	Ownership		UnitedHealth Group Incorporated	N	
			1	1						Esho — Empresa de Serviços Hospitalares					1
							Hemonefro — Hemodiálise e Nefrologia Ltda	BRA	NIA	S.A	Ownership		UnitedHealth Group Incorporated	. N	2
		00000	46-5291602				HFHS-SCA Holdings, LLC	MI	NI A	SC Affiliates, LLC	Ownership		UnitedHealth Group Incorporated	N	2
			84-1472832				Highlands Ranch Healthcare, LLC	CO	NIA	Urgent Care MSO, LLC	Ownership		UnitedHealth Group Incorporated	N	
		00000	98-1452260				Home Medical S.A.	CHL	NIA	Saden S.A.	Ownership		UnitedHealth Group Incorporated	N	
		00000	98-1452260				Home Medical S.A.	CHL	NIA	Help SpA	Ownership	99.998	UnitedHealth Group Incorporated	N	1
			81-0884465				Homecare Dimensions of Florida. Inc.	TX	NIA	WellMed Networks, Inc.	Ownership		UnitedHealth Group Incorporated	N	1
			74-2758644				Homecare Dimensions, Inc.	TX	NIA	WellMed Networks, Inc.	Ownership	100.000	UnitedHealth Group Incorporated	N	1 1
·							Honoday SpA	CHL	NIA	Servicios Integrados de Salud Ltda.	Ownership	1.000	UnitedHealth Group Incorporated	N	1
							nunuuav opa	UNL	NIA	servicios integrados de salud Lída.	owner sinp		John teunearth Group Incorporated	IN	

Circo None of Security (U.S. or (U.S. or (U.																
Net Net <td>1</td> <td>2</td> <td>3</td> <td>4</td> <td>5</td> <td>6</td> <td>7</td> <td>8</td> <td>9</td> <td>10</td> <td>11</td> <td>12</td> <td>13</td> <td>14</td> <td>15</td> <td>16</td>	1	2	3	4	5	6	7	8	9	10	11	12	13	14	15	16
Code Code <th< td=""><td></td><td></td><td></td><td></td><td></td><td></td><td></td><td></td><td></td><td></td><td></td><td>Туре</td><td>lf</td><td></td><td></td><td></td></th<>												Туре	lf			
Coop Description Partial Numers of Distribution Description												of Control	Control			
Coop Name Coop Name Friedd Name of Scouling Data (0.0.5. or (0.0.5. o													-		le an	
Image: Construction of the state interval in the state interval							Name of Committee			Deletion						
Description NNUC Product Product (US, V) Table Numme of the Second (-			
Omeg Company Company Design Hordson Ho																
Conde Conde Number RSSD City International Or. Atliances Entity Quarter of Entity/Encorption Opening Use of Entity/Encorption Use of Entity/Encorption Description Description <td></td> <td></td> <td>NAIC</td> <td></td> <td></td> <td></td> <td></td> <td>Names of</td> <td>ciliary</td> <td>to</td> <td></td> <td>Attorney-in-Fact,</td> <td>Provide</td> <td></td> <td>Re-</td> <td></td>			NAIC					Names of	ciliary	to		Attorney-in-Fact,	Provide		Re-	
Code Organ Marco Code Number Rest Difference Difference <thdifference< th=""> <thdifference< th=""> <thdif< td=""><td>Group</td><td></td><td>Company</td><td>ID</td><td>Federal</td><td></td><td>(U.S. or</td><td>Parent, Subsidiaries</td><td>Loca-</td><td>Reporting</td><td>Directly Controlled by</td><td>Influence,</td><td>Percen-</td><td>Ultimate Controlling</td><td>quired?</td><td></td></thdif<></thdifference<></thdifference<>	Group		Company	ID	Federal		(U.S. or	Parent, Subsidiaries	Loca-	Reporting	Directly Controlled by	Influence,	Percen-	Ultimate Controlling	quired?	
Monte Monte <th< td=""><td>Code</td><td>Group Name</td><td>Code</td><td>Number</td><td>RSSD</td><td>CIK</td><td>International)</td><td>Or Affiliates</td><td>tion</td><td></td><td>(Name of Entity/Person)</td><td>Other)</td><td>tage</td><td>Entitv(ies)/Person(s)</td><td>(Y/N)</td><td>*</td></th<>	Code	Group Name	Code	Number	RSSD	CIK	International)	Or Affiliates	tion		(Name of Entity/Person)	Other)	tage	Entitv(ies)/Person(s)	(Y/N)	*
Nome Nome <th< td=""><td></td><td></td><td></td><td></td><td></td><td></td><td></td><td></td><td></td><td></td><td></td><td> /</td><td></td><td></td><td>N</td><td></td></th<>												/			N	
$ \begin{array}{ c c c c c c c c c c c c c c c c c c c$				20-8010078											N	
Image: Second																
. .												owner amp			······	
$ \begin{array}{ c c c c c c c c c c c c c c c c c c c$			00000	08-1286038				Hospitais Associados do Porpambuco Ltda	RDA	NLA		Ownership	100,000	UnitedHealth Group Incorporated	N	
Image: space of the s												ownership		on teulearth droup meorporated		
			00000					Heeritel Alverede Terretinge Itde	DDA	NILA		Ownership	7 202	United last the Crown Incorrected	N	
Image: Second state												•			N.	
m mm mm <t< td=""><td></td><td></td><td></td><td></td><td></td><td></td><td></td><td>Hospital Alvorada laguatinga Ltda</td><td>BHA</td><td>NIA</td><td></td><td>Ownership</td><td></td><td>UnitedHealth Group Incorporated</td><td>N</td><td></td></t<>								Hospital Alvorada laguatinga Ltda	BHA	NIA		Ownership		UnitedHealth Group Incorporated	N	
			00000						004		Amii Assistencia Medica Internacional 5.A.	o	05 044			
				00 1000070					- L.BKA						N.	
main main mark mark <thmark< th=""> mark mark <thm< td=""><td></td><td></td><td></td><td></td><td></td><td> </td><td> </td><td></td><td></td><td></td><td></td><td></td><td></td><td></td><td>N</td><td> </td></thm<></thmark<>															N	
mode mode <th< td=""><td></td><td></td><td></td><td>. 98-1389272</td><td></td><td></td><td></td><td>Hospital Ana Costa S.A.</td><td>BRA</td><td>NI A</td><td></td><td>Uwnership</td><td></td><td>UnitedHealth Group Incorporated</td><td>N</td><td></td></th<>				. 98-1389272				Hospital Ana Costa S.A.	BRA	NI A		Uwnership		UnitedHealth Group Incorporated	N	
Source Set 1996 Herital de Clinicas de Accreage LLB., Herital de LLB., Herital de Clinicas de Accreage LLB., Herital de Clinicas de Accreage LLB., Herital de LLB., Her					1											
Month Hearital Statistics de Jaccaraga Lite, 390, 101, 201 Hearital Statistics de Jaccaraga Lite, 390, 101, 201 No. No. No. Month Hearital Statistics de Jaccaraga Lite, 390, 101, 391 Hearital Statistics de Jaccaraga Lite, 390, 101, 391, 391, 391, 391, 391, 391, 391, 39			00000	. 98–1310065				Hospital de Clínicas de Jacarepaguá Ltda	BRA	NI A		Ownership	0.000	UnitedHealth Group Incorporated	N	
Bit District Bit All All State Bit All All State Bit All All State Description Z / Bit All State Reported of All All State Reported All State Reported of All State Reported All State Reported																
Sector Sector<															N	
m monol Best Name Best Name Best Name Description 7.19 Monorability Name 0.000 34-8185 Minute distant keina S.A. Best Name Minute distants services, inc. Best Name			00000	. 98-1332673				Hospital Santa Helena S.A	BRA	NI A		Ownership		UnitedHealth Group Incorporated	N	
m D000 28-32326 Max Initial Meal Infrare Survice, Inc. Ownership Oto, OD Dirtedual Infrare Survice, Inc. Description Dirtedual Infrare Survice, Inc. Dinc. Dinc.											Esho — Empresa de Serviços Hospitalares					
m m			00000					Hospital Santa Helena S.A.		NI A	S.A	Ownership		UnitedHealth Group Incorporated	N	
				26-2912304				Humedica, Inc.	DE	NIA	United HealthCare Services, Inc.	Ownership		UnitedHealth Group Incorporated	N	
Image: space of the s			00000	36-4331825				Hygeia Corporation	DE	NI A	UnitedHealth International, Inc.	Ownership		UnitedHealth Group Incorporated	N	
Image: space of the s				98-1106075				Hygeia Corporation (Ontario)	CAN	NIA	FrontierMEDEX US, Inc.	Ownership		UnitedHealth Group Incorporated	N	
				84-4865867				IHD Holdings, LLC		NI A	naviHealth. Inc.	Ownership	100.000	UnitedHealth Group Incorporated	N	
			00000	82-1341098					DE	NIA	Surgical Care Affiliates, LLC	Ownership			N	
mind mind first High Hangeenti Services, LL.C. TX NA Usible Horizon, Inc. Ownership 100.00 Lindestin Graup Incorporated N. 0.0000 47-32985 High Structures, LL.C. NX NA Rolinat Medical Graup, Inc. Ownership 100.00 Lindestin Graup Incorporated N. J. 0.0000 43-018075 Hinding Graup Incorporated N.			00000							NIA		Ownership	100.000		N	
ministration 27-239653 ministration Ni Style QPT CL, LLC MA Ni A Reliant Marcial Group, Inc. Ownership 100.000 Initedeal th Group Incorporated N. A ministration 23-058977 Initedeal th Group Incorporated N. A MA NiA Reliant Marcial Group, Inc. Ownership 100.000 Initedeal th Group Incorporated N. A ministration 33-05877 Initedeal th Group Incorporated N. A MA NiA Reliant Marcial Group, Inc. Ownership 100.000 Initedeal th Group Incorporated N. A ministration 33-05873 Initiana Surgery Center, L.P. CA. NiA. CA. NiA. CA. NiA. CA. NiA. CA. NiA. Cararas Surgery Center Dureship 51.000 Initedeal th Group Incorporated N. mobilizitis Appointed SOID S.A. Dia. Dia. Dia. Dia. Dia. Dia. NiA. Cararas Surgery Center Dureship 0.000 Dia televisith Group Incorporated N. mobilizitis Appointed SOID S.A. Dia. Dia. Dia. Dia. Dia. Dia. NiA. Cararas Surgery Center Dia. Dia. Dia. Dia. NiA.															N	
															N	1
Jono 33-061807 Intal Surgery Center Onership 100.00 Unteefset In Group Incorporated N. J Jono 33-0018673 Intal Surgery Center Onership Onership 5.275 Unitedes Ith Group Incorporated N. J Jono 33-0018673 Intal Surgery Center Onership 5.275 Unitedes Ith Group Incorporated N. J Jono Jono Jonership Joners															N	
00000 33-0018673 Inland Surger (enter, L, P. CA NIA SS Affiliates, LC Ownership, 5.275 Unitedestin Group Incorporated N. 00000															N	1
1 10000 33-001873 Inland Surgery Conter, L.P. CA, NA. Pediands Abuilatory Surgery Center Ownership 51.000 Unitedestith Gray Incorporated N. 1 1 1 Abuilatory Surgery Center, L.P. CA, NA. Inmediant Abuilatory Surgery Center Ownership 51.000 Unitedestith Gray Incorporated N. 1 1 1 Abuilatory Surgery Center, L.P. CA, NA. Inmediant Abuilatory Surgery Center Ownership 0.001 Unitedestith Gray Incorporated N. 1 1 1 Abuilatory Surgery Center, L.P. CA, NA. Inmediant Abuilatory Surgery Center Ownership 0.001 Unitedestith Gray Incorporated N. 1 1 Abuilatory Surgery Center Ownership 0.001 Unitedestith Gray Incorporated N. 1 1 Abuilatory Surgery Center Ownership 0.000 Unitedestith Gray Incorporated N. 1 1 Abuilatory Surgery Center Ownership 0.000 Unitedestith Gray Incorporated N. 1 1 Indestitata Abouindo Sol SA OH NA Sader SA															N	
															N	
															N	
medicinal sector 98-1458683 medicinal sector 0.000 98-1458683 0.000 98-1000 0.000															N	
model 19-1456883 1				08-1/58683											N.	
															N.	[]
Image: Section 20000 98-143174 Image: Section 20000 98-143682 InitedHaith Group Incorporated N Image: Section 20000 98-143682 Image: Section 20000 98-143683 Ownership 99.510 UnitedHaith Group Incorporated N Image: Section 20000 98-143683 Image: Section 20000 98-143683 Ownership 99.510 UnitedHaith Group Incorporated N Image: Section 20000 98-143683 Image: Section 20000 98-1440922 Image: Section 20000 99-143663 Ownership 99.800 UnitedHaith Group Incorporated N N Image: Section 20000 98-1440922 Image: Section 20000 99-143663 N Ownership 99.800 UnitedHaith Group Incorporated N N Image: Section 200000 47-5640889 Image: Section 20000 101-1100-11111 NIA Ownership 100.000 UnitedHaith Group Incorporated N N Image: Section 200000 45-2563134 Image: Section 20000 N NIA Ownership 100.000 UnitedHaith Group Incorporated N 1 Image: Section 200000 45-2563134 Image: Section 200000 104-16674814 <td></td> <td>N</td> <td></td>															N	
medical services of New Jersey 2 Inmobiliaria Clínica Santa María S.A. OHL NIA Bamédica S.A. Omership 99.510 UnitedHealth Group Incorporated NL medicial services 00000 98-1454653 Inmobiliaria e Inversiones Alaneda S.A. OHL NIA Saden SA.A Omership 0.002 UnitedHealth Group Incorporated NL medicial services 00000 98-1454653 Inmobiliaria e Inversiones Alaneda S.A. OHL NIA Saden SA.A Omership 99.900 UnitedHealth Group Incorporated NL 000000 98-1450632 Inmobiliaria Viñamed Ltda .CHL NIA Manistal Clíry, LLC Omership 99.900 UnitedHealth Group Incorporated NL .000000 45-2563134 .000000 45-2563134 <															IV	{
															N.	
															NL	
															IN	
Image: Second															N	
															N	
															N	
				. 88-0482274					. NV	NIA	OptumHx Health Solutions, LLC	Ownership		UnitedHealth Group Incorporated	N	
					1			Inspiris Medical Services of New Jersey, P.C				l				1 . 1
											,				N	1
															N	1
			00000	. 13-4168739					NY	NI A	Physician(s) Owned	Influence	0.000	UnitedHealth Group Incorporated	N	1
D0000 26-2885572 INSPIRIS of Texas Physician Group TX NIA Optum Care Services Company Ownership 100.000 UnitedHealth Group Incorporated																
															N	1
Esho — Empresa de Serviços Hospitalares															N	
			00000	33-0766366				Inspiris, Inc.	DE	NI A	Collaborative Care Holdings, LLC	Ownership		UnitedHealth Group Incorporated	N	
					1						Esho — Empresa de Serviços Hospitalares					
								Instituto Radium de Cammpinas Ltda	BRA	NI A	S.A.	Ownership		UnitedHealth Group Incorporated	N	

1	2	3	4	5	6	7	8	9	10	11	12	13	14	15	16
	E .	0	-	Ũ	Ū	1	0		10		Type	lf	17	10	10
											of Control	Control			
											(Ownership,	is		ls an	
						Name of Securities			Relation-					SCA	
								Dami			Board,	Owner-			
						Exchange		Domi-			Management,	ship		Filing	
		NAIC				if Publicly Traded	Names of	ciliary			Attorney-in-Fact,	Provide		Re-	
Group		Company	ID	Federal		(U.S. or	Parent, Subsidiaries	Loca-		Directly Controlled by	Influence,	Percen-	Ultimate Controlling	quired?	
Code	Group Name	Code	Number	RSSD	CIK	International)	Or Affiliates	tion	Entity	(Name of Entity/Person)	Other)	tage	Entity(ies)/Person(s)	(Y/N)	*
										COI — Clínicas Oncológicas Integradas S.A.					
		00000					Instituto Radium de Cammpinas Ltda	BRA	NI A		Ownership	100.000	UnitedHealth Group Incorporated	NN	
			95-0856292				Inter-Hospital Physicians Association, Inc.	OR	NIA	Optum Oregon MSO, LLC	Ownership		UnitedHealth Group Incorporated	N	
0707	UnitedHealth Group Incorporated	11173	22-2321226				International Healthcare Services, Inc.	NJ	IA	Healthplex, Inc.	Ownership		UnitedHealth Group Incorporated	N	
		00000	46-2215497				InTouch Pharmacy LLC	GA	NIA	Diplomat Pharmacy, Inc.	Ownership	100.000	UnitedHealth Group Incorporated	N	
		00000	98-1452273 98-1448096				Inversiones Clínicas Santa María SpA Isapre Banmédica S.A.	CHL CHL	NIA NIA	Banmédica S.A.	Ownership		UnitedHealth Group Incorporated	N	
			98-1448096				Isapre Banmedica S.A.		NIA	Clínica Dávila y Servicios Médicos S.p.A Banmédica S.A.	Ownership Ownership	0.000	UnitedHealth Group Incorporated UnitedHealth Group Incorporated	N	
		00000	20-5337793				Johnston Surgicare, L.P.	UHL	NIA	Surgery Center Holding, LLC	Ownership Ownership	1.000	UnitedHealth Group Incorporated	N	
			74-2544709				Joliet Surgery Center Limited Partnership	ні	NIA NIA	Surgicare of Joliet. Inc.	Ownership		UnitedHealth Group Incorporated	N	
		00000	68-0624157				Jordan Ridge Family Medicine, LLC		NIA	Collaborative Care Services. Inc.	Ownership		UnitedHealth Group Incorporated	N	
			46-4755857				Joyable, Inc.	DE	NIA	AbleTo, Inc.	Ownership		UnitedHealth Group Incorporated	N	
			83-2306992				JPM Healthcare LLC		NIA	SCA-JPM Holdings, LLC	Ownership		UnitedHealth Group Incorporated	N	
			86-2407758				Kokomo Outpatient Surgery Center, LLC		NIA	SCA-51 m Hordings, LLC	Ownership	100.000	UnitedHealth Group Incorporated	N	
							La Esperanza del Perú S.A.	PER	NIA	Pacífico S.A. Entidad Prestadora de Salud	Ownership	100.000	UnitedHealth Group Incorporated	N	
		00000	98-1456202				Laboratorio ROE S.A.	PER	NIA	Pacífico S.A. Entidad Prestadora de Salud	Ownership		UnitedHealth Group Incorporated	N	
							Laboratorios Médicos Amed Quilpué S.A.	CHL	NIA	Centromed Quilpué S.A.	Ownership	99,900	UnitedHealth Group Incorporated	N	
		00000					Laboratorios Médicos Amed Quilpué S.A.	CHL	NIA	Servicios Médicos Amed Quilpué S.A.	Ownership	0.100	UnitedHealth Group Incorporated	N	
			36-4886532				Landmark Connect of California, PC	CA	NI A	Physician(s) Owned	Influence		UnitedHealth Group Incorporated	N	
			82-4121823				Landmark Connect of Oregon, P.C.	OR	NI A	Physician(s) Owned	Influence	0.000	UnitedHealth Group Incorporated	N	1
		00000	82-4513634				Landmark Connect of Pennsylvania, PC	PA	NIA	Physician(s) Owned	Influence		UnitedHealth Group Incorporated	N	
			82-4273042				Landmark Connect of Washington, P.C.	WA	NIA	Physician(s) Owned	Influence		UnitedHealth Group Incorporated	N	
		00000	82-5437916				Landmark Group Holdings, LLC	DE	NI A	Laser Acquisition Holdings III, LLC	Ownership		UnitedHealth Group Incorporated	N	
		00000	61-1889043				Landmark Health Holdings, LLC	DE	NIA	Landmark Intermediate Holdings, LLC	Ownership	100.000	UnitedHealth Group Incorporated	NN	
		00000					Landmark Health NY IPA, LLC	NY	NI A	Landmark Health, LLC	Ownership		UnitedHealth Group Incorporated	N	
		00000	37-1774991				Landmark Health NY PO, LLC	DE	NIA	Landmark Health, LLC	Ownership	100.000	UnitedHealth Group Incorporated	NN	
		00000	. 35-2547489				Landmark Health of California, LLC	DE	NI A	Landmark Health, LLC	Ownership	100.000	UnitedHealth Group Incorporated	NN	
		00000	35-2616929				Landmark Health of Massachusetts, LLC	DE	NIA	Landmark Health, LLC	Ownership	100.000	UnitedHealth Group Incorporated	NN	
		00000					Landmark Health of North Carolina, LLC	NC	NI A	Landmark MSO, LLC	Ownership		UnitedHealth Group Incorporated	N	
		00000	. 38-3952354				Landmark Health of Oregon, LLC	DE	NIA	Landmark Health, LLC	Ownership		UnitedHealth Group Incorporated	N	
			61-1781940				Landmark Health of Pennsylvania, LLC	DE	NIA NIA	Landmark Health, LLC Landmark Health, LLC	Ownership Ownership		UnitedHealth Group Incorporated	N	
		00000	61-1752988				Landmark Health of Washington, LLC	UE	NIA	Lanomark Health, LLC	Ownersnip	100.000	UnitedHealth Group Incorporated	N	
		00000					Landmark Health Technologies Private Limited	IND	NIA	Landmark Health. LLC	Ownership	99,990	UnitedHealth Group Incorporated	М	
							Landmark Health Technologies Private Limited				ownersnip		on teunearth droup moorporated		
		00000		1			Lanomark ricartin recimorogres Frivate LIMITEO	IND	NIA	Landmark India, LLC	Ownership	0.010	UnitedHealth Group Incorporated	N	
			46-3015502				Landmark Health. LLC	DE	NIA	Landmark Health Holdings. LLC	Ownership		UnitedHealth Group Incorporated	N	
			37-1776229				Landmark India, LLC	DE	NIA	Landmark Health. LLC	Ownership		UnitedHealth Group Incorporated	N	
			61-1888278				Landmark Intermediate Holdings, LLC	DE	NIA	Landmark Group Holdings, LLC	Ownership	100.000	UnitedHealth Group Incorporated	N	1
			85-0997438				Landmark Medical of Arkansas, P.A.		NIA	Physician(s) Owned	Influence		UnitedHealth Group Incorporated	N	1
			47-4553619				Landmark Medical of California, PC	CA	NIA	Physician(s) Owned	Influence		UnitedHealth Group Incorporated	N.	1
			83-2295301				Landmark Medical of Connecticut, PC	CT	NI A	Physician(s) Owned	Influence		UnitedHealth Group Incorporated	N	
		00000	85-0838149				Landmark Medical of Florida, P.A.	FL	NIA	Physician(s) Owned	Influence		UnitedHealth Group Incorporated	N	1
		00000	82-4633545				Landmark Medical of Kansas, P.A	KS	NI A	Physician(s) Owned	Influence		UnitedHealth Group Incorporated	N	1
		00000	82-4881602				Landmark Medical of Kentucky, PSC	КҮ	NIA	Physician(s) Owned	Influence	0.000	UnitedHealth Group Incorporated	N	1
							Landmark Medical of Louisiana, a Professional								
		00000	92-4881732				Corporation	LA	NIA	Physician(s) Owned	Influence	0.000	UnitedHealth Group Incorporated	N	1
		00000	. 81-5364097				Landmark Medical of Massachusetts, PLLC	MA	NI A	Physician(s) Owned	Influence		UnitedHealth Group Incorporated	N	1
		00000	. 86-3599871				Landmark Medical of Michigan, P.C	MI	NIA	Physician(s) Owned	Influence		UnitedHealth Group Incorporated	NN	
		00000	. 82-5084178				Landmark Medical of Mississippi, P.C.	MS	NI A	Physician(s) Owned	Influence		UnitedHealth Group Incorporated	N	
		00000	. 82-4857713				Landmark Medical of Missouri, P.C.	MO	NIA	Physician(s) Owned	Influence	0.000	UnitedHealth Group Incorporated	N	
		00000					Landmark Medical of New Hampshire, P.C	NH	NI A	Physician(s) Owned	Influence	0.000	UnitedHealth Group Incorporated	N	
1		00000	82-4256752				Landmark Medical of North Carolina, P.C.	NC	NIA	Physician(s) Owned	Influence	0.000	UnitedHealth Group Incorporated	NN	

1	2	3	4	5	6	7	8	9	10	11	12	13	14	15	16
											Туре	lf			
											of Control	Control			
											(Ownership,	is		ls an	
						Name of Securities			Relation-		Board.	Owner-		SCA	
						Exchange		Domi-	ship		Management,	ship		Filing	
		NAIC				if Publicly Traded	Names of	ciliary	to		Attorney-in-Fact,	Provide		Re-	
Group		Company	ID	Federal		(U.S. or	Parent. Subsidiaries	Loca-	Reporting	Directly Controlled by	Influence.	Percen-	Ultimate Controlling	auired?	2
	One New A			RSSD	СІК		Or Affiliates								
Code	Group Name	Code	Number	R55D	CIK	International)		tion	Entity	(Name of Entity/Person)	Other)	tage	Entity(ies)/Person(s)	(Y/N)	
		00000	00 1001017				Landmark Medical of Ohio, Professional	011				0.000			
		00000	82-4864947				Corporation	0H	NI A	Physician(s) Owned	Influence	0.000	UnitedHealth Group Incorporated	N	
			47-2926188				Landmark Medical of Oregon, PC	OR	NIA NIA	Physician(s) Owned	Influence Influence	0.000	UnitedHealth Group Incorporated	N N	1 1
			81-1605378 84-2830065				Landmark Medical of Pennsylvania, PC Landmark Medical of Rhode Island, PC	PA RI	NIA NIA	Physician(s) Owned Physician(s) Owned	Influence	0.000 0.000	UnitedHealth Group Incorporated UnitedHealth Group Incorporated	N N	
			83-2296389				Landmark Medical of Texas, PA	TX	NIA	Physician(s) Owned	Influence	0.000	UnitedHealth Group Incorporated	N	
			84-2660339				Landmark Medical of Utah. PC	UT	NIA	Physician(s) Owned Physician(s) Owned	Influence	0.000	UnitedHealth Group Incorporated	N	
			85-0839774				Landmark Medical of Virginia, P.C.	VA	NIA	Physician(s) Owned	Influence	0.000	UnitedHealth Group Incorporated	N N	1
			47-3028655				Landmark Medical of Washington, PC	VA	NIA	Physician(s) Owned	Influence	0.000	UnitedHealth Group Incorporated	N.	
			47-1588943				Landmark Medical, P.C.	NY	NIA	Physician(s) Owned		0.000	UnitedHealth Group Incorporated	N	1
		00000					Landmark Merger Sub, LLC	N	NIA	Landmark Health Holdings. LLC	Ownership	100.000	UnitedHealth Group Incorporated	N.	
			32-0446592		-		Landmark MSO, LLC	DE	NIA	Landmark Health, LLC	Ownership.	100.000	UnitedHealth Group Incorporated	N	
			85-3189716				Landmark Primary Care, LLC	DE	NIA	Landmark Health, LLC	Ownership	100.000	UnitedHealth Group Incorporated	N	
		00000					Laser Acquisition Holdings III. LLC	DE	NIA	OptumHealth Holdings, LLC	Ownership	100.000	UnitedHealth Group Incorporated	N	
			81-3732334				LDI Holding Company, LLC	DE	NIA	Oak HC/FT LDI Blocker, LLC	Ownership		UnitedHealth Group Incorporated	N	
			81-3732334				LDI Holding Company, LLC	DE		LDI Nautic VII Blocker, LLC	Ownership	17.600	UnitedHealth Group Incorporated	N	
			81-3732334				LDI Holding Company, LLC	DE		LDI Nautic VIII-A Blocker. LLC	Ownership		UnitedHealth Group Incorporated	N	
			81-3732334				LDI Holding Company, LLC	DE		Diplomat Pharmacy, Inc.	Ownership	55.100	UnitedHealth Group Incorporated	N	
		00000	38-4062192				LDI Management Services, LLC	DE		LDI Holding Company, LLC	Ownership	100.000	UnitedHealth Group Incorporated	Ν	
			81-4123171				LDI Nautic VII Blocker, LLC	DE	NIA	Diplomat Pharmacy, Inc.	Ownership	100.000	UnitedHealth Group Incorporated	N	
		00000	81-4246034				LDI Nautic VIII-A Blocker, LLC	DE	NI A	Diplomat Pharmacy, Inc.	Ownership		UnitedHealth Group Incorporated	N	
			81-3741657				Leehar Distributors, LLC	DE	NI A	LDI Holding Company, LLC	Ownership		UnitedHealth Group Incorporated	N	
		00000					Lemhi Ventures Fund I, LP	DE DE	NI A	United HealthCare Services, Inc	Ownership		UnitedHealth Group Incorporated	N	
							Lemhi Ventures Fund I, LP		NIA	Bind LH Holdings, Inc	Ownership		UnitedHealth Group Incorporated	N	
		00000					Lemhi Ventures Fund II, LP	DE	NI A	Bind LH Holdings, Inc	Ownership		UnitedHealth Group Incorporated	N	
		00000					Lemhi Ventures Fund II, LP	DE	NIA	United HealthCare Services, Inc	Ownership		UnitedHealth Group Incorporated	N	
		00000	32-0543788				Level2 Health Holdings, Inc	DE	NI A	UnitedHealth Group Ventures, LLC	Ownership		UnitedHealth Group Incorporated	N	
			82-3161933				Level2 Health IPA, LLC	DE	NIA	Level2 Health Holdings, Inc.	Ownership	100.000	UnitedHealth Group Incorporated	N	
			82-3130872				Level2 Health Management, LLC	DE	NI A	Level2 Health Holdings, Inc.	Ownership		UnitedHealth Group Incorporated	N	,
			84-5003916				Level2 Medical Services, P.A.	DE	NI A	Physician(s) Owned	Influence	0.000	UnitedHealth Group Incorporated	N	
			87-2684015				Level2 Medical Services, P.A. New Jersey	NJ	NI A	Physician(s) Owned Physician(s) Owned	Influence		UnitedHealth Group Incorporated	N N	
		00000 00000	87-2600511				Level2 Medical Services, P.C. Alaska	AK CA	NIA NIA	Physician(s) Owned Physician(s) Owned	Influence	0.000	UnitedHealth Group Incorporated UnitedHealth Group Incorporated	N N	1 1
			87-0989804				Level2 Medical Services, P.C. California Level2 Medical Services, P.C. Utah	UT	NIA NIA	Physician(s) Owned Physician(s) Owned	Influence	0.000	UnitedHealth Group Incorporated	N N	
			61-1028180				Level2 medical Services, F.C. Otali	KY	NIA.	Surgery Center of Lexington, LLC	Ownership		UnitedHealth Group Incorporated	N	
			36-3468942				Lexington surgery center, Ltd	IL	NIA	Advocate-SCA Partners. LLC	Ownership	49.000	UnitedHealth Group Incorporated	N.	2
			81-4465348		-		Liberty Anesthesia Services, LLC	IL	NIA	SCA-Winchester, LLC	Ownership.	25.000	UnitedHealth Group Incorporated	N	
							Lifeprint Accountable Care Organization, LLC			San annoiter, LLe					
		00000	32-0409538					DE	NIA	Collaborative Care Holdings, LLC	Ownership	100.000	UnitedHealth Group Incorporated	N	
			27-2309024				LifePrint Health. Inc	DE	NIA	Collaborative Care Holdings, LLC	Ownership	100.000	UnitedHealth Group Incorporated	N	
			58-2305878		-		LifeWell. Ltd. Co.	GA	NIA	HealthScope Benefits, Inc.	Ownership	100.000	UnitedHealth Group Incorporated	N]
			51-0277181				Limestone Medical Center, LLC	DE	NIA	Virtua-SCA Holdings II, LLC	Ownership	60.000	UnitedHealth Group Incorporated	N.	
							Lotten-Eves Oftalmologia Clinica e Cirurgica			Esho — Empresa de Servicos Hospitalares					
		00000	98-1337963				Ltda	BRA	NIA	S.A.	Ownership		UnitedHealth Group Incorporated	N	
							Lotten-Eyes Oftalmologia Clinica e Cirurgica								
		00000	98-1337963				Ltda.	BRA	NI A	Hospital Alvorada Taguatinga Ltda	Ownership		UnitedHealth Group Incorporated	N	
			62-1179566				Louisville S.C., Ltd.	КҮ	NIA	Surgery Center of Louisville, LLC	Ownership		UnitedHealth Group Incorporated	N	
		00000	62-1179538				Louisville-SC Properties, Inc.	KY	NI A	SC Affiliates, LLC	Ownership		UnitedHealth Group Incorporated	N	
							Loyola Ambulatory Surgery Center at Oakbrook,								
		00000	36-4119519				Inc	IL	NI A	ASC Network, LLC	Ownership		UnitedHealth Group Incorporated	N	
							Loyola Ambulatory Surgery Center at Oakbrook,			Loyola Ambulatory Surgery Center at					
		00000	36-4119522				L.P	IL	NI A	Oakbrook, Inc	Ownership		UnitedHealth Group Incorporated	N	2
		00000	98-1137620				Lusíadas - Parcerias Cascais, S.A	PRT	NI A	Lusíadas, SGPS, S.A	Ownership	100.000	UnitedHealth Group Incorporated	N	
		00000	98-1139095				Lusíadas A.C.E	PRT	NIA	CLISA — Clínica de Santo António, S.A	Ownership		UnitedHealth Group Incorporated	N	

1	2	3	4	5	6	7	8	9	10	11	12	13	14	15	16
											Туре	lf			
											of Control	Control			
											(Ownership,	is		ls an	
						Name of Securities			Relation-		Board,	Owner-		SCA	
						Exchange		Domi-	ship		Management,	ship		Filing	
		NIAIO					N 6								
_		NAIC				if Publicly Traded	Names of	ciliary	to		Attorney-in-Fact,	Provide		Re-	
Group		Company	ID	Federal		(U.S. or	Parent, Subsidiaries	Loca-	Reporting	Directly Controlled by	Influence,	Percen-	Ultimate Controlling	quired?	2
Code	Group Name	Code	Number	RSSD	CIK	International)	Or Affiliates	tion	Entity	(Name of Entity/Person)	Other)	tage	Entity(ies)/Person(s)	(Y/N)	*
			98-1139095				Lusíadas A.C.E.	PRT	NIA	Lusíadas - Parcerias Cascais, S.A.	Ownership		UnitedHealth Group Incorporated	N	
			98-1139095				Lusíadas A.C.E.	PRT	NIA	Lusíadas, SGPS, S.A.	Ownership		UnitedHealth Group Incorporated	N	
										Clínica Médico Cirúrgica de Santa Tecla,					
			98-1139095				Lusíadas A.C.E.	PRT	NIA	S.A.	Ownership	5.000	UnitedHealth Group Incorporated	N	
			98-1139095				Lusíadas A.C.E.	PRT	NIA	Lusíadas, S.A.	Ownership		UnitedHealth Group Incorporated	N	
			98-1139089				Lusíadas. S.A.	PRT	NIA	Lusíadas, SGPS, S.A.	Ownership.		UnitedHealth Group Incorporated	N	
			98-1138570				Lusíadas, SGPS, S.A.	PRT	NIA	AMIL International S.á.r.I.	Ownership		UnitedHealth Group Incorporated	N	
			02-0749532				Lutheran Campus ASC, LLC	CO	NIA	SCLHS-SCA Holdings, LLC	Ownership		UnitedHealth Group Incorporated	N	
0707United	dHealth Group Incorporated		52-1803283				MAMSI Life and Health Insurance Company		IA	United HealthCare Services. Inc.	Ownership		UnitedHealth Group Incorporated	N	
	dHealth Group Incorporated		65-0303864				Managed Care of North America, Inc.		IA	MCNA Health Care Holdings, LLC	Ownership		UnitedHealth Group Incorporated	N	
United	uncartin droup incorporated	00000	14-1782475				Managed Care of North America, Inc Managed Physical Network, Inc	FL NY		OptumHealth Care Solutions, LLC	Ownership Ownership		UnitedHealth Group Incorporated	IV N	
			20-2880404											IV	
							March Holdings, Inc.		NIA	Specialty Benefits, LLC	Ownership		UnitedHealth Group Incorporated	N	
			95-4874334				March Vision Care Group, Incorporated	CA	NI A	California Spring Holdings, PC	Ownership		UnitedHealth Group Incorporated	N	
			27-3115058				March Vision Care IPA, Inc.	NY	NI A	March Vision Care Group, Incorporated	Ownership		UnitedHealth Group Incorporated	N	
			45-4227915				March Vision Care of Texas, Inc	TX	NI A	March Vision Care Group, Incorporated	Ownership		UnitedHealth Group Incorporated	N	
			20-3042852				March Vision Care, Inc	CA	NI A	March Holdings, Inc	Ownership		UnitedHealth Group Incorporated	N	
			94-3377073				Marin Health Ventures, LLC	CA	NI A	Marin Specialty Surgery Center, LLC	Ownership		UnitedHealth Group Incorporated	N	
			26-2637247				Marin Specialty Surgery Center, LLC	CA	NIA	MGH/SCA, LLC	Ownership		UnitedHealth Group Incorporated	N	
			26-2601943				Marin Surgery Holdings, Inc	DE	NI A	SC Affiliates, LLC	Ownership		UnitedHealth Group Incorporated	N	
			85-2924503				Marlin Holding Company LLC	DE	NIA	Specialty Benefits, LLC	Ownership		UnitedHealth Group Incorporated	N	
		00000	52-1456812				Maryland Ambulatory Centers, LLC	MD	NI A	Maryland-SCA Centers, LLC	Ownership		UnitedHealth Group Incorporated	N	
			52-1456812				Maryland Ambulatory Centers, LLC	MD.	NIA	Surgery Center of Ellicott City, Inc.	Ownership	50,000	UnitedHealth Group Incorporated	N	
			52-1401791				Maryland-SCA Centers, LLC	DE	NIA	SC Affiliates. LLC	Ownership.		UnitedHealth Group Incorporated	N	
		00000					Massachusetts Assurance Company, Ltd. PIC	CYM	NIA	Collaborative Care Holdings, LLC	Ownership		UnitedHealth Group Incorporated	N	
							Massachusetts Assurance Company, Ltd. PIC	CYM	NIA	H&W Indemnity (SPC), Ltd.	Ownership.		UnitedHealth Group Incorporated	N	
			20-0815305				Massachusetts Avenue Surgery Center, LLC	MD	NIA	SCA-Bethesda, LLC	Ownership		UnitedHealth Group Incorporated	N	
			43-1967820				MAT-RX DEVELOPMENT, L.L.C.		NIA	WellMed Networks, Inc.	Ownership		UnitedHealth Group Incorporated	N	1
			35-2262695				Mat-Rx Fort Worth GP, L.L.C.		NIA	MAT-RX DEVELOPMENT. L.L.C.	Ownership		UnitedHealth Group Incorporated	N	1
			62-1600267				McKenzie Surgery Center, L.P.		NIA	SCA-Eugene, Inc.	Ownership		UnitedHealth Group Incorporated	N	2
			45-2542951				MCNA Health Care Holdings, LLC		NIA	Marlin Holding Company LLC	Ownership		UnitedHealth Group Incorporated	,N	
0707	Illes I the Owner I are an enclosed		52-2459969				MCNA Health Care Holdings, LLC			MCNA Health Care Holdings, LLC	Ownership		UnitedHealth Group Incorporated	N	
	dHealth Group Incorporated								IA					N	
			45-3641822				MCNA Systems Corp.	FL	NIA	MCNA Health Care Holdings, LLC	Ownership		UnitedHealth Group Incorporated	N	
										North American Medical Management		400.000			
			42-1741594				MD Ops, Inc.	CA	NIA	California, Inc	Ownership		UnitedHealth Group Incorporated	N	
0707 United	dHealth Group Incorporated		52-1169135				MD-Individual Practice Association, Inc	MD	IA	United HealthCare Services, Inc.	Ownership		UnitedHealth Group Incorporated	N	
			83-1183650				ME AHS UC LLC	DE	NIA	Riverside Medical Management, LLC	Ownership		UnitedHealth Group Incorporated	N	
			81-0936574				ME Urgent Care Nebraska, Inc	NE	NI A	Physician(s) Owned	Influence		UnitedHealth Group Incorporated	N	
			52-2178531				MEDEX Insurance Services, Inc	MD	NI A	FrontierMEDEX, Inc	Ownership		UnitedHealth Group Incorporated	N	
			20-3824377				MedExpress Development, LLC	FL	NI A	Urgent Care MSO, LLC	Ownership		UnitedHealth Group Incorporated	N	
		00000	81-1265129				MedExpress Employed Services, Inc.	DE	NI A	Physician(s) Owned	Influence	D.000	UnitedHealth Group Incorporated	N	
			81-4550969				MedExpress Primary Care Arizona, P.C.	AZ	NIA	Physician(s) Owned	Influence		UnitedHealth Group Incorporated	N	
		00000	84-4234388				MedExpress Primary Care Arkansas, P.A	AR	NI A	Physician(s) Owned	Influence		UnitedHealth Group Incorporated	N	
			81-4605885				MedExpress Primary Care Kansas, P.A.	KS	NIA	Physician(s) Owned	Influence		UnitedHealth Group Incorporated	N	
1			82-3384324				MedExpress Primary Care Maryland, P.C.		NI A	Physician(s) Owned	Influence		UnitedHealth Group Incorporated	N	
			82-1096099				MedExpress Primary Care Massachusetts, P.C		NIA	Physician(s) Owned	Influence		UnitedHealth Group Incorporated	N	1
			81-4396738				MedExpress Primary Care Minnesota P.C		NIA	Physician(s) Owned	Influence		UnitedHealth Group Incorporated	N	1
			83-1077265				MedExpress Primary Care Oklahoma, P.C.	OK	NIA	Physician(s) Owned	Influence		UnitedHealth Group Incorporated	N	1 1
			00 10/7200				MedExpress Primary Care South Carolina, P.C.						on concern a oup moorporated		
		00000	83-0764858	1			meourpress rimary vare south varolina, r.		NIA	Physician(s) Owned	Influence	0.000	UnitedHealth Group Incorporated	М	-
			83-0764858				MedExpress Primary Care Texas, P.A.		NIA NIA	Physician(s) Owned Physician(s) Owned	Influence	0.000	UnitedHealth Group Incorporated	IV	
									NIA NIA		Influence				
			82-3395792				MedExpress Primary Care Virginia, P.C.	VA		Physician(s) Owned			UnitedHealth Group Incorporated	N	
			82-4401181				MedExpress Primary Care West Virginia, Inc		NIA	Physician(s) Owned	Influence		UnitedHealth Group Incorporated	N	
1		00000	81-4563448				MedExpress Primary Care Wisconsin, S.C.	WI	NIA	Physician(s) Owned	Influence		UnitedHealth Group Incorporated	N	

1	2	3	4	5	6	7	8	9	10	11	_12	13	14	15	16
											Type of Control	lf Control			
											of Control	Control		1	
						N 60 10			D 1 <i>C</i>		(Ownership,	is		Is an	
						Name of Securities		. .	Relation-		Board,	Owner-		SCA	
						Exchange		Domi-	ship		Management,	ship		Filing	
-		NAIC				if Publicly Traded	Names of	ciliary	to		Attorney-in-Fact,	Provide		Re-	
Group	- ··	Company	ID	Federal		(U.S. or	Parent, Subsidiaries	Loca-	Reporting	Directly Controlled by	Influence,	Percen-	Ultimate Controlling	quired?	
Code	Group Name	Code	Number	RSSD	CIK	International)	Or Affiliates	tion	Entity	(Name of Entity/Person)	Other)	tage	Entity(ies)/Person(s)	(Y/N)	*
		00000					MedExpress Urgent Care - Northern New Jersey					0.000			
			83-2089623 45-5388778				MedExpress Urgent Care — New Jersey, P.C	NJ	NIA NIA	Physician(s) Owned Physician(s) Owned	Influence Influence		UnitedHealth Group Incorporated	N	1
			45-5566776				MedExpress Urgent Care - New Jersey, P.C	AL	NIA	Urgent Care Holdings, Inc.	Ownership		UnitedHealth Group Incorporated UnitedHealth Group Incorporated	N	1
			81-4030280				MedExpress Urgent Care Arizona, P.C.	AZ	NIA	Physician(s) Owned	Influence		UnitedHealth Group Incorporated	N N	1
			46-4348120				MedExpress Urgent Care Arkansas, P.A.		NIA	Physician(s) Owned	Influence		UnitedHealth Group Incorporated	N	1
		00000	82-0930142				MedExpress Urgent Care California, P.C.	CA	NIA	Physician(s) Owned	Influence		UnitedHealth Group Incorporated	N	1
			81-1956812				MedExpress Urgent Care Connecticut, P.C.	CT	NIA	Physician(s) Owned	Influence		UnitedHealth Group Incorporated	N	1
		00000	82-1135336				MedExpress Urgent Care Idaho, P.C.	ID.	NI A	Physician(s) Owned	Influence		UnitedHealth Group Incorporated	N	1
			47-4308614				MedExpress Urgent Care Illinois, P.C.	IL	NI A	Physician(s) Owned	Influence	0.000	UnitedHealth Group Incorporated	N	1
			81-5353472				MedExpress Urgent Care Iowa, P.C.	IA	NI A	Physician(s) Owned	Influence		UnitedHealth Group Incorporated	N	1
			47-1919283				MedExpress Urgent Care Kansas, P.A	KS	NI A	Physician(s) Owned	Influence		UnitedHealth Group Incorporated	N	1
		00000	82-1719888				MedExpress Urgent Care Maine, Inc.	ME	NI A	Urgent Care Holdings, Inc	Ownership		UnitedHealth Group Incorporated	N	
			81-1125396				MedExpress Urgent Care Minnesota P.C	MN	NI A	Physician(s) Owned	Influence		UnitedHealth Group Incorporated	N	1
			47-3132625				MedExpress Urgent Care Missouri P.C	MO	NI A	Physician(s) Owned	Influence		UnitedHealth Group Incorporated	N	1
			82-0631738				MedExpress Urgent Care New Hampshire, Inc	NH	NI A	Urgent Care Holdings, Inc	0wnership		UnitedHealth Group Incorporated	N	
		00000	81-5138747				MedExpress Urgent Care North Carolina, P.C.	NC	NI A	Physician(s) Owned	Influence	0.000	UnitedHealth Group Incorporated	N	1
							MedExpress Urgent Care of Boynton Beach, LLC	-				100.000			
			20-2545363					FL	NI A	MedExpress Development, LLC	Ownership		UnitedHealth Group Incorporated	N	
			82-1919436				MedExpress Urgent Care Oregon, P.C.	0R	NIA	Physician(s) Owned	Influence Influence		UnitedHealth Group Incorporated	N	
		00000	81-5362765 81-5380706				MedExpress Urgent Care Rhode Island, P.C MedExpress Urgent Care South Carolina, P.C.	RI SC	NIA NIA	Physician(s) Owned Physician(s) Owned	Influence		UnitedHealth Group Incorporated UnitedHealth Group Incorporated	N	
			47-5147441				MedExpress Urgent Care South Carolina, P.C MedExpress Urgent Care Texas, P.A	SU	NIA	Physician(s) Owned Physician(s) Owned	Influence		UnitedHealth Group Incorporated	N	······· ·····
			82-2443118				MedExpress Urgent Care Texas, F.A MedExpress Urgent Care Washington, P.C	I A	NIA NIA	Physician(s) Owned	Influence		UnitedHealth Group Incorporated	N	1
			81-4281678				MedExpress Urgent Care Wisconsin, S.C.		NIA	Physician(s) Owned	Influence		UnitedHealth Group Incorporated	N	1
		00000	85-1474287				MedExpress Urgent Care, Inc Ohio		NIA	Urgent Care Holdings, Inc.	Ownership		UnitedHealth Group Incorporated	N.	
							MedExpress Urgent Care, Inc West Virginia			ergent oare nerange, met	•				
			26-4546400				mourse engent ouro, mor moet might u	WV	NIA	Physician(s) Owned	Influence	0.000	UnitedHealth Group Incorporated	Ν	1
			47-1804667				MedExpress Urgent Care, P.C Georgia	GA	NI A	Physician(s) Owned	Influence		UnitedHealth Group Incorporated	N	1
·			90-0929572				MedExpress Urgent Care, P.C Indiana	IN	NIA	Physician(s) Owned	Influence	0.000	UnitedHealth Group Incorporated	N	1
			45-3461101				MedExpress Urgent Care, P.C Maryland	MD	NI A	Physician(s) Owned	Influence	0.000	UnitedHealth Group Incorporated	N	1
							MedExpress Urgent Care, P.C Massachusetts							1	
			47-1857908					MA	NI A	Physician(s) Owned	Influence		UnitedHealth Group Incorporated	N	1
			46-4793937				MedExpress Urgent Care, P.C. — Michigan	MI	NIA	Physician(s) Owned	Influence		UnitedHealth Group Incorporated	N	1
			47-1824365				MedExpress Urgent Care, P.C Oklahoma	OK	NI A	Physician(s) Owned	Influence		UnitedHealth Group Incorporated	N	
			26-3750502				MedExpress Urgent Care, P.C Pennsylvania _	PA	NIA	Physician(s) Owned	Influence		UnitedHealth Group Incorporated	N	1
			45-4973138				MedExpress Urgent Care, P.C Tennessee	TN	NI A	Physician(s) Owned	Influence		UnitedHealth Group Incorporated	N	
			45-3123110				MedExpress Urgent Care, P.C Virginia	VA KY	NI A	Physician(s) Owned	Influence		UnitedHealth Group Incorporated	N	
			83-1565124 45-5436856				MedExpress Urgent Care, P.S.C Kentucky MedExpress, Inc Delaware	NY	NIA NIA	Physician(s) Owned Physician(s) Owned	Influence		UnitedHealth Group Incorporated UnitedHealth Group Incorporated	N N	11
			45-54566987				Medical Clinic of North Texas PLLC	<i>DE</i> TX	NIA	USMD Affiliated Services	Ownership		UnitedHealth Group Incorporated	N.	
			15-2500967				Medical Hilfe S.A.		NIA	Home Medical S.A.	Ownership		UnitedHealth Group Incorporated	N.	
							Medical Hilfe S.A.	CHL	NIA	Saden S.A.	Ownership		UnitedHealth Group Incorporated	N.	
			95-4708497				Medical Support Los Angeles, Inc.	CA	NIA	MSLA Management LLC	Ownership		UnitedHealth Group Incorporated	N	
			26-0636717				Medical Surgical Centers of America, Inc	DE	NIA	ASC Network. LLC	Ownership		UnitedHealth Group Incorporated	N	1
			32-0037402				Medical Transportation Services, LLC	FL	NIA	United HealthCare Services. Inc.	Ownership		UnitedHealth Group Incorporated	N]
			02-0651651				MedPro Rx, Inc.	NC	NI A	Diplomat Pharmacy, Inc.	Ownership		UnitedHealth Group Incorporated	N	
			75-2515691				MedSynergies, LLC	DE	NI A	Mustang Razorback Holdings, Inc.	Ownership		UnitedHealth Group Incorporated	N	
			58-2101921				Melbourne Surgery Center, LLC	GA	NIA	Surgical Care Partners of Melbourne, LLC	Ownership		UnitedHealth Group Incorporated	N	
			82-4964787				Memorial City Holdings, LLC	DE	NI A	SCA-Memorial City, LLC	Ownership		UnitedHealth Group Incorporated	N	
			82-3689933				Memorial City Partners, LLC	DE	NI A	Memorial City Holdings, LLC	Ownership		UnitedHealth Group Incorporated	N	
			82-3689933				Memorial City Partners, LLC	DE	NI A	SCA-Memorial City, LLC	Ownership	11.000	UnitedHealth Group Incorporated	N	
					1					MH Physician Three Holdco, a Medical	1			'	
			95-4688463				Memorial Healthcare IPA, GP	CA	NI A	Corporation	0wnership		UnitedHealth Group Incorporated	N	1

4	0	•	4	-	0	7	0	0	10	11	10	40	14	45	40
1	2	3	4	5	6	/	8	9	10	11	12	13	14	15	16
											Туре	lf			
											of Control	Control			
											(Ownership,	is		ls an	
						Name of Securities			Relation-		Board.	Owner-		SCA	
								- ·							
						Exchange		Domi-	ship		Management,	ship		Filing	1
		NAIC				if Publicly Traded	Names of	ciliary	to		Attorney-in-Fact,	Provide		Re-	
Group		Company	ID	Federal		(U.Ś. or	Parent, Subsidiaries	Loca-	Reporting	Directly Controlled by	Influence.	Percen-	Ultimate Controlling	auired	?
Code	Group Name	Code	Number	RSSD	CIK	International)	Or Affiliates	tion	Entity	(Name of Entity/Person)	Other)	tage	Entity(ies)/Person(s)	(Y/N)	
oouc	Cloup Name	00000	37-1782795	ROOD	011	internationaly	Memorial Houston Surgery Center, LLC	TX	NIA	SCA-Memorial. LLC	- /		UnitedHealth Group Incorporated		
			3/-1/02/95					١٨	NIA	SUA-Wemorial, LLC	Ownership				
							MemorialCare Surgical Center at Orange Coast,								
		00000	26-1394069				LLC	CA	NI A	Beach Surgical Holdings LLC	Ownership		UnitedHealth Group Incorporated	N	2
							MemorialCare Surgical Center at Saddleback,								
			20-3678259				LLC	CA		Beach Surgical Holdings LLC	Ownership	52.999	UnitedHealth Group Incorporated	N	2
			27-0203906				Mesquite Liberty, LLC	NV		Sierra Health Services, Inc	Ownership		UnitedHealth Group Incorporated	N	
		00000	38-3861395				MGH/SCA, LLC	CA	NIA	Marin Surgery Holdings, Inc.	Ownership		UnitedHealth Group Incorporated	N	
			38-3861395				MGH/SCA. LLC	CA	NIA	SC Affiliates. LLC	Ownership	1.000	UnitedHealth Group Incorporated	N	
							MH Physician Three Holdco, a Medical								
1		00000	27-4691544				Corporation	CA	NIA	Physician(s) Owned	Influence.	0.000	UnitedHealth Group Incorporated	N	1
			27-2252446				MHC Real Estate Holdings, LLC	CA	NIA	Monarch Management Services, Inc.	Ownership	100.000	UnitedHealth Group Incorporated	N	
			80-0507474				MHCH. Inc.	CA	NIA	Monarch HealthCare, A Medical Group, Inc.	Ownership	100.000	UnitedHealth Group Incorporated	рс М	1
			00-030/4/4					UA	NIA	Monarch Hearthoare, A meurcar droup, mc	owner simp		_ on teunearth droup incorporated		
		00000	27-4691508				MHIPA Physician Two Holdco, a Medical	CA	ALC A	Diversisting (a) Owned	la fluine e	0.000			
							Corporation		NI A	Physician(s) Owned	Influence	0.000	UnitedHealth Group Incorporated	N	1
		00000	36-4600281				Miami Surgery Center, LLC	DE	NI A	SCA-Doral, LLC	Ownership		UnitedHealth Group Incorporated	N	
							Mid-West National Life Insurance Company of								
	UnitedHealth Group Incorporated		62-0724538				Tennessee	TX	IA	HealthMarkets, LLC	Ownership		UnitedHealth Group Incorporated	N	
		00000	20-3345412				Midlands Orthopaedics Surgery Center, LLC	SC	NIA	SCA-Midlands, LLC	Ownership		UnitedHealth Group Incorporated	N	
			20-8103522				Midwest Center for Day Surgery, LLC	IL	NI A	Advocate-SCA Partners, LLC	Ownership		UnitedHealth Group Incorporated	N	
			83-0543458				Mile High SurgiCenter, LLC	CO	NIA	SCA-Denver Physicians Holdings, LLC	Ownership	100.000	UnitedHealth Group Incorporated	N	
			81-2977678				Mobile Medical Services of New Jersev, PC	NJ	NIA	Physician(s) Owned	Influence	0.000	UnitedHealth Group Incorporated	N	1
			30-0445773				Mobile Medical Services. P.C.	NY	NIA	Physician(s) Owned	Influence	0.000	UnitedHealth Group Incorporated	N	
			63-0883553				Mobile-SC, LTD.	AL	NIA	SCA-Mobile. LLC	Ownership		UnitedHealth Group Incorporated	N	
			03-0003003				Modality Accountable Care Organisation	AL	NIA	SCA-WODITE, LLC	Owner snip				
		00000					Limited	GBR	NI A	Optum UK Solutions Group Limited	Ownership		UnitedHealth Group Incorporated	N	2
			85-3287029				Moen, M.D., P.C	CA	NIA	Physician(s) Owned	Influence	0.000	. UnitedHealth Group Incorporated	N	1
		00000	22-3935634				Monarch Health Plan, Inc	CA	NI A	Monarch HealthCare, A Medical Group, Inc	Ownership		. UnitedHealth Group Incorporated	N	1
										MH Physician Three Holdco, a Medical					
		00000	33-0587660				Monarch HealthCare, A Medical Group, Inc	CA	NI A	Corporation	Ownership		UnitedHealth Group Incorporated	N	
			45-3142852				Monarch Management Services, Inc.	DE	NI A	Collaborative Care Holdings, LLC	Ownership	100.000	UnitedHealth Group Incorporated	N	
			84-4887072				Monika Roots, M.D., P.C.	CA	NIA	Physician(s) Owned	Influence	0.000	UnitedHealth Group Incorporated	N	
							Montgomery Surgery Center Limited Partnership			,					
			52-1401868				montgementy our gory content 2 mit tou i ut thereinip	MD	NIA	Maryland Ambulatory Centers, LLC	Ownership		UnitedHealth Group Incorporated	N	
			26-3513595				Morris County Surgical Center, LLC	NJ		SCA-Morris County, LLC	Ownership	60.599	UnitedHealth Group Incorporated	N	
			20-5892451				Mosaic Management Services, Inc.	CA	NIA.	Talbert Medical Group, P.C.	Ownership	100.000	UnitedHealth Group Incorporated	N	1
			20-5892451				Mosaic Management Services, Inc Mountain View Medical Group. LLC	CA				100.000		IN	
										OptumCare Holdings Colorado, LLC	Ownership		UnitedHealth Group Incorporated	IV	
			81-1633765				MSLA Management LLC	DE		OptumServe Health Services, Inc.	Ownership		UnitedHealth Group Incorporated	N	
		00000	62-1506649				Mt. Pleasant Surgery Center, L.P	TN	NI A	SCA-Mt. Pleasant, LLC	Ownership		UnitedHealth Group Incorporated	N	
										Esho — Empresa de Serviços Hospitalares	1				
			98-1285432				Multiangio Ltda	BRA	NI A	S.A	Ownership	100.000	UnitedHealth Group Incorporated	N	
			20-4209261				Muskogee Surgical Investors, LLC	OK	NIA	Surgery Center of Muskogee, LLC	Ownership		UnitedHealth Group Incorporated	N	
	······		47-1935798			·	Mustang Razorback Holdings, Inc.	DE	NIA	Optum360 Solutions, LLC	Ownership	100.000	UnitedHealth Group Incorporated	N	
			26-2564744				My Wellness Solutions, LLC	DE	NIA	OptumHealth Care Solutions, LLC	Ownership	100.000	UnitedHealth Group Incorporated	N	
			20-3236839				NAMM Holdings, Inc.	DE	NIA	Aveta Inc.	Ownership	100.000	UnitedHealth Group Incorporated	N	
			56-2627070				NAMM Medical Group Holdings, Inc.	CA	NIA	Physician(s) Owned	Influence	0.000	. UnitedHealth Group Incorporated	N	1
			61-1627269				NAMM MGH. Inc.	CA	NIA	Physician(s) Owned	Influence	0.000	UnitedHealth Group Incorporated	NN	
							National Foundation Life Insurance Company				Ownership	100.000		IV	
	UnitedHealth Group Incorporated		73-1187572					TX		Enterprise Life Insurance Company			UnitedHealth Group Incorporated	N	
	UnitedHealth Group Incorporated		76-0196559				National Pacific Dental, Inc.	TX		Dental Benefit Providers, Inc	Ownership		UnitedHealth Group Incorporated	N	
			36-3549627				National Surgery Centers, LLC	DE		Surgical Care Affiliates, LLC	Ownership		UnitedHealth Group Incorporated	N	
			45-3735192				Navigator Health, Inc	DE		naviHealth Holdings, LLC	Ownership		. UnitedHealth Group Incorporated	N	
			84-2283691				Naviguard, Inc.	DE	NI A	UnitedHealth Group Ventures, LLC	Ownership		UnitedHealth Group Incorporated	N	
		00000	84-3482655				naviHealth Care at Home, LLC	DE	NI A	naviHealth, Inc.	Ownership		UnitedHealth Group Incorporated	N	
			85-0975337				naviHealth Coordinated Care SC, P.C.	MI	NIA	Physician(s) Owned	Influence	0.000	UnitedHealth Group Incorporated	N	1
	1		84-5020906				naviHealth Coordinated Care, LLC	DE	NIA	naviHealth. Inc.	Ownership	100.000	UnitedHealth Group Incorporated	N	
			04 3020300				navinoarti ovorumateu vare, LLo	UL	NI A	navinoartii, 110.	omici anip				

1	2	3	4	5	6	7	8	9	10	11	12	13	14	15	16
											Туре	lf			
											of Control	Control			
												-		1. I	
											(Ownership,	is		ls an	
						Name of Securities			Relation-		Board,	Owner-		SCA	
						Exchange		Domi-	ship		Management,	ship		Filing	
														5	
		NAIC				if Publicly Traded	Names of	ciliary	to		Attorney-in-Fact,	Provide		Re-	
Group		Company	ID	Federal		(U.S. or	Parent, Subsidiaries	Loca-	Reporting	Directly Controlled by	Influence,	Percen-	Ultimate Controlling	quired?	
Code	Group Name	Code	Number	RSSD	CIK	International)	Or Affiliates	tion	Éntity	(Name of Entity/Person)	Other)	tage	Entity(ies)/Person(s)	'(Y/N)	*
Coue	Oroup Name			ROOD	OIN	international)			,		<u> </u>			(1/1)	
		00000	35-2431677				naviHealth Holdings, LLC	DE	NI A	Nomad Buyer, Inc.	Ownership		UnitedHealth Group Incorporated		
		00000	84-3469040				naviHealth Michigan HBPC, P.C	MI	NI A	Physician(s) Owned	Influence	0.000	UnitedHealth Group Incorporated	N	1
			61-1669841				naviHealth SM Holdings, Inc.	DE	NIA	naviHealth Holdings, LLC	Ownership		UnitedHealth Group Incorporated	N	
			36-4719151				naviHealth. Inc.		NIA	naviHealth Holdings, LLC	Ownership	100.000	UnitedHealth Group Incorporated	N	
0707 Unite	edHealth Group Incorporated		65-0996107				Neighborhood Health Partnership, Inc.	FL	IA	UnitedHealthcare, Inc.	Ownership	100.000	UnitedHealth Group Incorporated	N	
	edmeanth Group Incorporated														
		00000	20-4755277				Netwerkes, LLC	TN	NI A	Optum360 Solutions, LLC	Ownership		UnitedHealth Group Incorporated	N	
0707 Unite	edHealth Group Incorporated	95758	88-0228572				Nevada Pacific Dental	NV	IIA	Dental Benefit Providers, Inc.	Ownership	100.000	UnitedHealth Group Incorporated	N	
							New Orleans Regional Physician Hospital								
		00000	72-1267232				Organization. L.L.C.	LA	NIA	UnitedHealthcare. Inc.	Ownership	100.000	UnitedHealth Group Incorporated	Ν	
			84-1250135				New West Physicians, Inc.	CO	NIA	Newton Holdings. LLC	Ownership		UnitedHealth Group Incorporated	N	
		00000	04-1200130						NIA	Newton molaings, LLC	uwrier snip		unitedmealth Group Incorporated	N	
				1			New York Licensed Clinical Social Work, P.C.				1		1		
		00000	86-3891057					NY	NI A	Physician(s) Owned	Influence	0.000	UnitedHealth Group Incorporated	N	1
			30-1080342				Newton Holdings, LLC	DE	NIA	Collaborative Care Holdings, LLC	Ownership		UnitedHealth Group Incorporated	N	
			26-2995765	1			Nifty After Fifty/Monarch, LLC	CA	NIA	Physician(s) Owned	Influence	0.000	UnitedHealth Group Incorporated	N	1
								UA DE							
		00000	83-1111251				Nomad Buyer, Inc.		NI A	UnitedHealth Group Incorporated	Ownership		UnitedHealth Group Incorporated	N	
							North American Medical Management California,								
			33-0673955				Inc.	TN	NI A	NAMM Holdings, Inc.	Ownership		UnitedHealth Group Incorporated	N	
			27-2248103				North Dallas Surgical Center, LLC	DE	NIA	Surgical Care Affiliates. LLC	Influence	0.000	UnitedHealth Group Incorporated	N	
			21 2240100				North Puget Sound Oncology Equipment Leasing			ourgical care Allinates, EEC	IIII I delle e				
										E 11 100 1		74 050			
		00000	20-2564137				Company, LLC	WA	NI A	Everett MSO, Inc	Ownership		UnitedHealth Group Incorporated	N	
		00000	88-0245121				Northern Nevada Health Network, Inc.	NV	NI A	Sierra Health Services, Inc	Ownership		UnitedHealth Group Incorporated	N	
		00000	63-1240726				Northern Rockies Surgery Center, L.P.	TN	NIA	Northern Rockies Surgicenter, Inc.	Ownership	40.000	UnitedHealth Group Incorporated	N	2
			81-0399251				Northern Rockies Surgicenter, Inc.	MT	NIA	National Surgery Centers, LLC	Ownership	100.000	UnitedHealth Group Incorporated	N	
			85-4070254				Northern Utah Surgery Center, LLC		NIA	SCA Northern Utah Holdings, LLC	Ownership	100.000			
								UT					UnitedHealth Group Incorporated	N	
		00000	91-1699944				Northwest Medical Group Alliance, LLC	WA	NI A	The Polyclinic, PLLC	Ownership		UnitedHealth Group Incorporated	N	1
							Northwest Spine and Laser Surgery Center LLC								
			45-5055997					0R	NIA	SCA Northwest Holdings, LLC	Ownership		UnitedHealth Group Incorporated	N	
		00000	37-1007387				Northwest Surgicare, LLC	DE	NIA	Surgery Center Holding, LLC	Ownership	100.000	UnitedHealth Group Incorporated	N	
			37-1007307					UL		Surgery center norunny, LLC			on teulearth droup meorporated		
							Northwest Surgicare, Ltd., an Illinois								
		00000	75-2494046				Limited Partnership	IL	NI A	Northwest Surgicare, LLC	Ownership		UnitedHealth Group Incorporated	N	
							Northwest Surgicare, Ltd., an Illinois								
		00000	75-2494046				Limited Partnership	IL	NIA	Endoscopy Center Affiliates, Inc.	Ownership	1.000	UnitedHealth Group Incorporated	N	
			61-1855159				NPN IPA Washington, PLLC	WA	NIA	Everett Physicians, Inc. P.S.	Ownership	100.000	UnitedHealth Group Incorporated	N	1
															1
		00000	56-1963226				NSC Greensboro West, LLC	DE	NIA	National Surgery Centers, LLC	Ownership		UnitedHealth Group Incorporated	N	2
		00000	56-1775016				NSC Greensboro, LLC	DE	NI A	National Surgery Centers, LLC	Ownership		UnitedHealth Group Incorporated	N	
I			36-4210296				NSC Lancaster, LLC	DE	NI A.	National Surgery Centers, LLC	Ownership	100.000	UnitedHealth Group Incorporated	N	
1		00000	91-1553479				NSC Seattle. Inc.	WA	NIA	National Surgery Centers, LLC	Ownership	100.000	UnitedHealth Group Incorporated	N	
		00000	33-0812824				NSC Upland, LLC	DE	NI A	National Surgery Centers, LLC	Ownership		UnitedHealth Group Incorporated	N	
		00000	81-3764590				Oak HC/FT LDI Blocker, LLC	DE	NI A	Diplomat Pharmacy, Inc.	Ownership		UnitedHealth Group Incorporated	N	
		00000	83-4364718				OC Cardiology Practice Partners, LLC	DE	NI A	SC Affiliates, LLC	Ownership		UnitedHealth Group Incorporated	N	
		00000	84-3189778				OCC MSO. LLC	DE	NIA	OptumCare Specialty Practices, LLC	Ownership	50.000	UnitedHealth Group Incorporated	N	
			93-0979031				OHR Physician Group, P.C.	OR	NIA	Physician(s) Owned	Influence	0.000	UnitedHealth Group Incorporated	N	4
		00000	98-1454609				Omesa SpA	CHL	NI A	Vida Integra S.p.A.	Ownership		UnitedHealth Group Incorporated	N	
		00000	98-1454609				Omesa SpA	CHL	NI A	Saden S.A.	Ownership	0.004	UnitedHealth Group Incorporated	N	
		00000	27-0062838				OmniClaim, LLC	DE	NIA	Equian. LLC	Ownership	100.000	UnitedHealth Group Incorporated	Ν	
			98-1456252				Oncocare S.A.C.	PER	NIA	Pacífico S.A. Entidad Prestadora de Salud	Ownership		UnitedHealth Group Incorporated	N	
		00000	26-1914835				Ophthalmology Surgery Center of Dallas, LLC _	TX	NI A	Surgical Care Affiliates, LLC	Influence	0.000	UnitedHealth Group Incorporated	N	
0707 Unite	edHealth Group Incorporated	96940	52-1518174				Optimum Choice, Inc.	MD	IA	United HealthCare Services, Inc.	Ownership		UnitedHealth Group Incorporated	N	
		00000	47-0858534	3202702			Optum Bank. Inc.	UT	NIA	Optum Financial. Inc.	Ownership	100.000	UnitedHealth Group Incorporated	N	
			36-3437660				Optum Biometrics. Inc.	IL	NIA	OptumHealth Care Solutions, LLC	Ownership	100.000	UnitedHealth Group Incorporated	N	
		00000	45-3143218				Optum Care Networks, Inc	DE	NI A	Collaborative Care Holdings, LLC	Ownership		UnitedHealth Group Incorporated	N	
			13-4138665				Optum Care of New York Management, Inc	NY	NI A	Inspiris, Inc.	Ownership		UnitedHealth Group Incorporated	N	
1			26-0683057				Optum Care Services Company	TN	NIA	Inspiris, Inc.	Ownership	100.000	UnitedHealth Group Incorporated	N	
										Collaborative Care Services. Inc.					
		00000	83-1959511				Optum Care, Inc.	DE	NIA		Ownership	100.000	UnitedHealth Group Incorporated	N	

	<u>^</u>	•		-		-	2	-	10		10	10		1 1-	4.0
1	2	3	4	5	6	7	8	9	10	11	12	13	14	15	16
											Туре	lf			
											of Control	Control			
											(Ownership.	is		ls an	
											(- 1)				
						Name of Securities			Relation-		Board,	Owner-		SCA	
						Exchange		Domi-	ship		Management,	ship		Filina	
		NAIC				if Publicly Traded	Names of	ciliary	to		Attorney-in-Fact,	Provide		Re-	
~															
Group		Company	ID	Federal		(U.S. or	Parent, Subsidiaries	Loca-	Reporting	Directly Controlled by	Influence,	Percen-	Ultimate Controlling	quired?	
Code	Group Name	Code	Number	RSSD	CIK	International)	Or Affiliates	tion	Entity	(Name of Entity/Person)	Other)	tage	Entity(ies)/Person(s)	(Y/N)	*
		00000	75-2778455			· · · · · · · · · · · · · · · · · · ·	Optum Clinic, P.A.	TX	NIA	Physician(s) Owned	Influence	0.000	UnitedHealth Group Incorporated	N	1
			37-1782217				Optum Clinics Holdings, Inc.	DE	NIA	Collaborative Care Holdings, LLC	Ownership	100.000	UnitedHealth Group Incorporated	N	
									NIA			100.000			
			38-3969193				Optum Clinics Intermediate Holdings, Inc	DE		Optum Clinics Holdings, Inc.	Ownership		UnitedHealth Group Incorporated	N	
			20-3253658				Optum Compounding Services, LLC	AZ	NI A	Optum Pharmacy 801, Inc	Ownership		UnitedHealth Group Incorporated	N	
							Optum Digital Health Holdings, LLC	DE	NIA	Consumer Wellness Solutions, Inc.	Ownership		UnitedHealth Group Incorporated	N	
			46-1981651				Optum Direct To Consumer, Inc.	DE	NI A	Optum, Inc.	Ownership.	100.000	UnitedHealth Group Incorporated	N	
		00000	47-0858530				Optum Financial. Inc.	DE	NIA	OptumHealth Holdings, LLC	Ownership	100.000	UnitedHealth Group Incorporated	N	
			85-2786455				Optum Frontier Therapies Holdings, LLC	DE	NIA	Optum. Inc.	Ownership	100.000	UnitedHealth Group Incorporated	N	
									NIA					N	
			45-2532834				Optum Frontier Therapies II, LLC	NV		Optum Frontier Therapies Holdings, LLC	Ownership	100.000	UnitedHealth Group Incorporated	N	
			45-2301399				Optum Frontier Therapies, LLC	MI	NI A	Optum Frontier Therapies Holdings, LLC	Ownership	100.000	UnitedHealth Group Incorporated	N	
[87-1335182				Optum Genomics, Inc.	DE	NIA	United HealthCare Services, Inc.	Ownership	100.000	UnitedHealth Group Incorporated	N	
							Optum Global Solutions (India) Private	1						1	1
		00000	98-1103015				Limited	IND	NIA	UnitedHealth International, Inc.	Ownership		UnitedHealth Group Incorporated	N	
		00000					Optum Global Solutions (India) Private			on conourth international, no.	omoronity				
		00000	00 4400045					110				00.000			
			98-1103015				Limited	IND	NI A	Optum Global Solutions International B.V.	Ownership		UnitedHealth Group Incorporated	N	
			98-1097776				Optum Global Solutions (Philippines), Inc		NI A	Optum Global Solutions International B.V.	Ownership		UnitedHealth Group Incorporated	N	
		00000					Optum Global Solutions Colombia S.A.S.		NI A	Bordeaux UK Holdings II Limited	Ownership		UnitedHealth Group Incorporated	N	
		00000	98-1201187				Optum Global Solutions International B.V.	NLD	NIA	OptumHealth International B.V.	Ownership	2.520	UnitedHealth Group Incorporated	N	
			98-1201187				Optum Global Solutions International B.V	NLD	NIA	Optum Technology, LLC	Ownership		UnitedHealth Group Incorporated	N.	
			04-3574101				Optum Government Solutions, Inc.	DE	NIA	OptumInsight, Inc.	Ownership	100.000	UnitedHealth Group Incorporated	N	
			04-33/4101						NIA	optuminsigni, inc.	ownership		Onitedmeanth Group Incorporated	N	
							Optum Health & Technology (Hong Kong) Limite								
		00000						HKG	NIA	OptumHealth International B.V.	Ownership		UnitedHealth Group Incorporated	N	
							Optum Health & Technology (India) Private								
		00000	98-1095799				Limited	IND	NIA	United Behavioral Health	Ownership	0.001	UnitedHealth Group Incorporated	N	
							Optum Health & Technology (India) Private								
		00000	98-1095799				Limited	IND	NIA	OptumHealth International B.V.	Ownership		UnitedHealth Group Incorporated	N	
			90-1095/99						NIA	optummearth international b.v.	ownership			N	
							Optum Health & Technology (Singapore) Pte.								
			98-1097886				Ltd	SGP	NIA	OptumHealth International B.V.	Ownership	100.000	UnitedHealth Group Incorporated	N	
			20-2149493				Optum Health & Technology (US), LLC	MO	NI A	OptumHealth Holdings, LLC	Ownership		UnitedHealth Group Incorporated	N	
							Optum Health & Technology Holdings (US), Inc								
			43-1747235					MO	NIA	Optum, Inc.	Ownership	100.000	UnitedHealth Group Incorporated	N	
							Optum Health & Technology Serviços do Brasil			,					
		00000	98-1184561				Ltda.	BRA	NIA	Optum Global Solutions International B.V.	Ownership	99,998	UnitedHealth Group Incorporated	М	1
			30-1104301					DMA	INI A	optum grobal solutions international B.V.	ownersnip		uniteumeatti uroup incorporateo	N.	
							Optum Health & Technology Serviços do Brasil	1						1	
			98-1184561				Ltda.	BRA	NI A	OptumInsight, Inc	Ownership		UnitedHealth Group Incorporated	N	
[98-1276517				Optum Health and Technology FZ-LLC	ARE	NIA	Optum Global Solutions International B.V.	Ownership	100.000	UnitedHealth Group Incorporated	N	
			46-2385459				Optum Health Plan of California	DE	NIA	OptumCare Holdings, LLC	Ownership.	100.000	UnitedHealth Group Incorporated	N	
										Optum Health & Technology Holdings (US).					
		00000	98-1097921				Optum Health Services (Canada) Ltd.	CAN	NIA	Inc.	Ownership	100.000	UnitedHealth Group Incorporated	N	
														N	
			98-1406274				Optum Health Solutions (Australia) Pty Ltd		NI A	Optum UK Solutions Group Limited	Ownership	100.000	UnitedHealth Group Incorporated	N	
			98-1147355				Optum Health Solutions (UK) Limited	GBR	NI A	Optum UK Solutions Group Limited	Ownership	100.000	UnitedHealth Group Incorporated	N	
			58-2068880				Optum Healthcare of Illinois, Inc	GA	NI A	Optum Women's and Children's Health, LLC	Ownership		UnitedHealth Group Incorporated	N	
			20-0212381				Optum Hospice Pharmacy Services, LLC	DE	NIA	OptumRx Health Solutions, LLC	Ownership	100.000	UnitedHealth Group Incorporated	N	
			11-2997132				Optum Infusion Services 100. Inc.	NY	NIA	Optum Infusion Services 500, Inc.	Ownership	100.000	UnitedHealth Group Incorporated	N	1
			11-3485985				Optum Infusion Services 101, Inc.	NY	NIA	Optum Infusion Services 100, Inc.	Ownership	100.000	UnitedHealth Group Incorporated	N	
									NIA					N.	
			27-1533840				Optum Infusion Services 103, LLC			Serquinox Holdings LLC	Ownership		UnitedHealth Group Incorporated	N.	
			57-0861358				Optum Infusion Services 200, Inc.	SC	NIA	Ambient Healthcare, Inc.	Ownership	100.000	UnitedHealth Group Incorporated	N	
			55-0802777				Optum Infusion Services 201, Inc.	FL	NI A	Ambient Healthcare, Inc	Ownership		UnitedHealth Group Incorporated	N	
		00000	20-4881413				Optum Infusion Services 202, Inc.	FL	NIA	Ambient Healthcare, Inc.	Ownership		UnitedHealth Group Incorporated	N	
			33-1012700				Optum Infusion Services 203, Inc.		NIA	Ambient Healthcare, Inc.	Ownership	100.000	UnitedHealth Group Incorporated	N	1
			55-0802774				Optum Infusion Services 200, Inc.		NIA	Ambient Healthcare, Inc.	Ownership	100.000	UnitedHealth Group Incorporated	N	
									NIA						
			26-3738273				Optum Infusion Services 205, Inc.	FL		Ambient Healthcare, Inc.	Ownership	100.000	UnitedHealth Group Incorporated	N	
·			63-1284325				Optum Infusion Services 206, Inc.	AL	NI A	Ambient Healthcare, Inc	Ownership	100.000	UnitedHealth Group Incorporated	N	
		00000	63-0964525		1	1	Optum Infusion Services 207. Inc.	AI	NIA	Optum Infusion Services 206. Inc.	Ownership	100.000	UnitedHealth Group Incorporated		1

1	2	3	4	5	6	7	8	9	10	11	_12	13	14	15	16
											Туре	lf			
											of Control	Control			
											(Ownership,	is		ls an	
						Name of Securities			Relation-		Board,	Owner-		SCA	
						Exchange		Domi-	ship		Management,	ship		Filing	
		NAIC				if Publicly Traded	Names of	ciliary	to		Attorney-in-Fact,	Provide		Re-	
Group		Company	ID	Federal		(U.S. or	Parent, Subsidiaries	Loca-	Reporting	Directly Controlled by	Influence,	Percen-	Ultimate Controlling	quired?	2
Code	Group Name	Code	Number	RSSD	CIK	International)	Or Affiliates	tion	Entity	(Name of Entity/Person)	Other)	tage	Entity(ies)/Person(s)	(Y/N)	*
			20-4963945				Optum Infusion Services 208, Inc.	NC	NIA	Ambient Healthcare, Inc.	Ownership		tedHealth Group Incorporated	N	
			55-0802779				Optum Infusion Services 209, Inc.	GA	NIA	Ambient Healthcare, Inc.	Ownership.		tedHealth Group Incorporated	N	
			75-2196224				Optum Infusion Services 301, LP	OK	NI A	Optum Infusion Services 500, Inc.	Ownership		tedHealth Group Incorporated	N	
			75-2196224				Optum Infusion Services 301, LP	OK	NI A	Optum Infusion Services 305, LLC	Ownership		tedHealth Group Incorporated	N	
			27-0668812				Optum Infusion Services 302, LLC	NE	NIA	Optum Infusion Services 500, Inc.	Ownership		tedHealth Group Incorporated	N	
			26-2565032				Optum Infusion Services 305, LLC	DE	NI A	Optum Infusion Services 500, Inc.	Ownership	Uni	tedHealth Group Incorporated	N	
			20-3741084				Optum Infusion Services 308, LLC	AZ	NIA	SCP Specialty Infusion, LLC	Ownership	100.000 Uni	tedHealth Group Incorporated	N	
			02-0653265				Optum Infusion Services 401, LLC	CA	NIA	SCP Specialty Infusion, LLC	Ownership	100.000 Uni	tedHealth Group Incorporated	N	
			26-4312858				Optum Infusion Services 402, LLC	CA	NIA	SCP Specialty Infusion, LLC	Ownership	100.000 Uni	tedHealth Group Incorporated	N	
			47-0941801				Optum Infusion Services 403, LLC	CA	NI A	SCP Specialty Infusion, LLC	Ownership		tedHealth Group Incorporated	N	
			93-1103256				Optum Infusion Services 404, LLC	0R	NIA	SCP Specialty Infusion, LLC	Ownership	100.000Uni	tedHealth Group Incorporated	N	
			27-3918706				Optum Infusion Services 500, Inc.	DE	NIA	AxelaCare, LLC	Ownership	100.000 Uni	tedHealth Group Incorporated	N	
		00000	84-2822134				Optum Infusion Services 501, Inc.	DE	NI A	Optum Infusion Services 500, Inc.	Ownership	100.000 Uni	tedHealth Group Incorporated	N	
			01-0808529				Optum Infusion Services 550, LLC	DE	NIA	Diplomat Blocker, LLC	Ownership	100.000 Uni	tedHealth Group Incorporated	N	
0707 Unit	tedHealth Group Incorporated		31-0628424				Optum Insurance of Ohio, Inc.	0H	IA	OptumRx PBM of Maryland, LLC	Ownership	Uni	tedHealth Group Incorporated	N	
	· · ·		46-1615964				Optum Labs Topaz, Inc.	DE	NIA	Optum, Inc.	Ownership	Uni	tedHealth Group Incorporated	N	
							Optum Labs, Inc.	PHL	NI A	Optum Labs, LLC	Ownership		tedHealth Group Incorporated	N	
			41-1934238				Optum Labs, LLC	DE	NIA	United HealthCare Services, Inc	Ownership		tedHealth Group Incorporated	N	
			98-1209730				Optum Life Sciences (Canada) Inc.	CAN	NI A	OptumInsight Life Sciences, Inc.	Ownership	Uni	tedHealth Group Incorporated	N	
							Optum Management Consulting (Shanghai) Co.,			Optum Health & Technology Holdings (US),					
			98-1098190				Ltd	CHN	NI A	Inc	Ownership	100.000 Uni	tedHealth Group Incorporated	N	
			30-0826311				Optum Medical Services of California, P.C	CA	NIA	Physician(s) Owned	Influence		tedHealth Group Incorporated	N	1
			45-5424191				Optum Medical Services of Colorado, P.C	CO	NI A	Physician(s) Owned	Influence	0.000 Un i	tedHealth Group Incorporated	N	1
			45-3866363				Optum Medical Services, P.C.	NC	NI A	Physician(s) Owned	Influence	0.000 Uni	tedHealth Group Incorporated	N	1
0707 Un it	tedHealth Group Incorporated		30-0029448				Optum Networks of New Jersey, Inc	DE	IIA	OrthoNet Holdings, Inc.	Ownership	Uni	tedHealth Group Incorporated	N	
	· ·		58-1873062				Optum of New York, Inc.	NY	NIA	Optum Women's and Children's Health, LLC _	Ownership		tedHealth Group Incorporated	N	
							Optum Operations (Ireland) Unlimited Company			UnitedHealthcare International VII S.à r.I					
			98-1097761				· · · ·	IRL	NIA		Ownership	100.000 Uni	tedHealth Group Incorporated	N	
			85-3355553				Optum Oregon MSO, LLC	DE	NI A	Collaborative Care Holdings, LLC	Ownership	Uni	tedHealth Group Incorporated	N	
							Optum Palliative and Hospice Care of				-				
			20-8911466				Pennsylvania, Inc.	TN	NI A	Hospice Inspiris Holdings, Inc	Ownership	Uni	tedHealth Group Incorporated	N	
							Optum Palliative and Hospice Care of Texas,				-				
			20-8911303				Inc	TN	NI A	Hospice Inspiris Holdings, Inc.	Ownership	100.000 Uni	tedHealth Group Incorporated	N	
			45-3629080				Optum Perks LLC	DE	NIA	OptumRx PBM of Illinois, Inc.	Ownership	58.000Uni	tedHealth Group Incorporated	N	
			45-3629080				Optum Perks LLC	DE	NIA	OptumRx Health Solutions, LLC	Ownership		tedHealth Group Incorporated	N	
			87-1235240				Optum Pharma Services Holdings, Inc.	DE	NIA	Optum, Inc.	Ownership		tedHealth Group Incorporated	N	
			36-4435924				Optum Pharmacy 601, LLC	FL	NI A	Apothecary Holdings, Inc.	Ownership	100.000 Uni	tedHealth Group Incorporated	N	
		00000	82-4030553				Optum Pharmacy 700, LLC	DE	NIA	OptumRx Administrative Services, LLC	Ownership		tedHealth Group Incorporated	N	
			84-2827343				Optum Pharmacy 701, LLC	DE	NIA	OptumRx Administrative Services, LLC	Ownership		tedHealth Group Incorporated	N	
			46-2731176				Optum Pharmacy 702, LLC	IN	NIA	OptumRx PBM of Illinois, Inc	Ownership		tedHealth Group Incorporated	N	
			20-2719823				Optum Pharmacy 704, Inc.	TX	NIA	BriovaRx of Florida, Inc.	Ownership		tedHealth Group Incorporated	N	
		00000	55-0824381				Optum Pharmacy 705, LLC	AL	NIA	BriovaRx of Maine, Inc	. Ownership	100.000 Un i	tedHealth Group Incorporated	N	
			74-3103518				Optum Pharmacy 706, Inc.	NY	NIA	Salveo Specialty Pharmacy, Inc.	Ownership	100.000 Uni	tedHealth Group Incorporated	N	
		00000	20-4515146				Optum Pharmacy 707, Inc.	CA	NIA	Salveo Specialty Pharmacy, Inc	Ownership		tedHealth Group Incorporated	N	
			27-2869469				Optum Pharmacy 800, Inc.	AZ	NIA	Apothecary Holdings, Inc.	Ownership		tedHealth Group Incorporated	N	
			13-4318552				Optum Pharmacy 801, Inc.	AZ	NIA	Apothecary Holdings, Inc	Ownership	100.000 Uni	tedHealth Group Incorporated	N	
			26-4241458				Optum Pharmacy 803, Inc.	AZ	NIA	Apothecary Holdings, Inc.	Ownership	100.000 Uni	tedHealth Group Incorporated	N	
			26-0583808				Optum Pharmacy 805, Inc.	AZ	NIA	Apothecary Holdings, Inc	Ownership		tedHealth Group Incorporated	N	
			27-0121303				Optum Pharmacy 806, Inc.	CA	NIA	Apothecary Holdings, Inc.	Ownership	100.000 Uni	tedHealth Group Incorporated	N	
			20-4581265				Optum Public Sector Solutions, Inc	DE	NI A	OptumInsight, Inc.	Ownership		tedHealth Group Incorporated	N	
			46-3328009				Optum Rocket, Inc.	DE	NIA	OptumInsight, Inc.	Ownership		tedHealth Group Incorporated	N	
			26-0543382				Optum Senior Services, LLC	AL	NIA	Optum Hospice Pharmacy Services, LLC	Ownership		tedHealth Group Incorporated	N	
			1							Optum Operations (Ireland) Unlimited	1		· ·		
		00000	98-1307821	•		1	Optum Services (Ireland) Limited	IBL	NIA	Company	Ownership	100.000 Uni	tedHealth Group Incorporated		1

1	2	3	4	5	6	7	8	9	10	11	12	13	14	15	16
											Туре	lf			
											of Control	Control			
											(Ownership,	is		ls an	
						Name of Securities			Relation-		Board.	Owner-		SCA	
						Exchange		Domi-	ship		Management,	ship		Filing	
		NAIC				if Publicly Traded	Names of	ciliary	to		Attorney-in-Fact,	Provide		Re-	
Group		Company	ID	Federal		(U.S. or	Parent, Subsidiaries	Loca-	Reporting	Directly Controlled by	Influence.	Percen-	Ultimate Controlling	auired?	2
Code	Group Name	Code	Number	RSSD	CIK	International)	Or Affiliates	tion	Entity	(Name of Entity/Person)	Other)	tage	Entity(ies)/Person(s)	(Y/N)	
Code	Gloup Name	00000	66-0870003	ROOD	CIR		Optum Services (Puerto Rico) LLC	PRI	NIA	UnitedHealthcare International III B.V.	Ownership		UnitedHealth Group Incorporated	(1/N) N	
			45-4683454				Dotum Services. Inc.		NIA	Optum. Inc.	Ownership		UnitedHealth Group Incorporated	N	
			40-4000404				bptum services, inc.	UE	NI A	Optum Health & Technology Holdings (US),	ownership		oniteunearth droup incorporateu		
			98-0644599				Optum Solutions UK Holdings Limited	GBR	NIA	Inc.	Ownership	100.000	UnitedHealth Group Incorporated	N	
		00000	46-5713629				Dptum Technology, LLC	DE	NIA	OptumInsight, Inc.	Ownership		UnitedHealth Group Incorporated	N	
		00000	10 01 10020				Optum Venture Global Partners II, LP		NIA	Optum, Inc.	Ownership		UnitedHealth Group Incorporated	N	
		00000					Optum Venture Global Partners, LP		NIA	Optum, Inc.	Ownership		UnitedHealth Group Incorporated	N	
							Optum Venture Partners II, LP		NIA	Optum, Inc.	Ownership		UnitedHealth Group Incorporated	N	
		00000					Dotum Venture Partners III. LP	DE	NIA	Optum, Inc.	Ownership	99.000	UnitedHealth Group Incorporated	N	
							Optum Venture Partners, LP	DE	NIA	Optum, Inc.	Ownership.		UnitedHealth Group Incorporated	N	
			85-0735012				Optum Washington Network, LLC	WA	NIA	Collaborative Care Holdings, LLC	Ownership		UnitedHealth Group Incorporated	N.	
			58-2205984				Optum Women's and Children's Health, LLC	DE	NI A	My Wellness Solutions, LLC	Ownership.		UnitedHealth Group Incorporated	N	
			30-0580620	3119994			Dotum. Inc.		NI A	United HealthCare Services, Inc.	Ownership		UnitedHealth Group Incorporated	N	
			46-3983926				Dptum360 Services, Inc.	DE	NIA	Optum Rocket, Inc.	Ownership		UnitedHealth Group Incorporated	N	
			82-3446942				Dptum360 Solutions, LLC	DE	NI A	OptumInsight, Inc.	Ownership	100.000	UnitedHealth Group Incorporated	N	
			46-3328307				Dptum360, LLC	DE	NIA	Optum Rocket, Inc.	Ownership		UnitedHealth Group Incorporated	N	
			30-0940296				DptumCare ACO New Mexico, LLC	DE	NI A	OptumCare New Mexico, LLC	Ownership		UnitedHealth Group Incorporated	N	
			83-3608739					DE	NI A	Collaborative Care Holdings, LLC	Ownership		UnitedHealth Group Incorporated	N	
			47-1422097				OptumCare Clinical Trials, LLC	DE	NI A	OptumCare Holdings, LLC	Ownership		UnitedHealth Group Incorporated	N	
			35-2597463				OptumCare Colorado ASC, LLC	CO	NIA	OptumCare Colorado, LLC	Ownership		UnitedHealth Group Incorporated	N	
			47-2218380				OptumCare Colorado Springs, LLC	CO	NI A	OptumCare Holdings Colorado, LLC	Ownership		UnitedHealth Group Incorporated	N	
			47-2196783				OptumCare Colorado, LLC	CO	NI A	OptumCare Management, LLC	Ownership		UnitedHealth Group Incorporated	N	
			26-1508741				OptumCare Endoscopy Center New Mexico, LLC		NI A	OptumCare New Mexico, LLC	Ownership		UnitedHealth Group Incorporated	N	
			82-2227280				OptumCare Florida CI, LLC	DE	NIA	OptumCare Florida, LLC	Ownership		UnitedHealth Group Incorporated	N	
			87-0408859				OptumCare Florida, LLC	DE	NI A	OptumCare Holdings, LLC	Ownership		UnitedHealth Group Incorporated	N	
			30-0999065				OptumCare Holdings Colorado, LLC	C0	NIA	OptumCare Colorado, LLC	Ownership		UnitedHealth Group Incorporated	N	
			56-2592163				OptumCare Holdings, LLC	CA	NI A	Collaborative Care Holdings, LLC	Ownership		UnitedHealth Group Incorporated	N	
			95-4509662				OptumCare Management, LLC	CA	NIA	OptumCare Holdings, LLC	Ownership		UnitedHealth Group Incorporated	N	
			20-4043287				OptumCare New Mexico, LLC	DE	NI A	OptumCare Management, LLC	Ownership		UnitedHealth Group Incorporated	N	
			13-4138668				OptumCare New York IPA, Inc	NY	NIA	Inspiris, Inc.	Ownership		UnitedHealth Group Incorporated	N	
			93-1306308 45-3462809				OptumCare Portland, LLC	OR	NI A	Optum Oregon MSO, LLC	Ownership		UnitedHealth Group Incorporated	N	
							OptumCare South Florida, LLC	FL	NIA	OptumCare Management, LLC	Ownership		UnitedHealth Group Incorporated	N	
		00000	84-3504842 41-1591944				OptumCare Specialty Practices, LLC	DE	NIA NIA	SC Affiliates, LLC OptumInsight, Inc.	Ownership		UnitedHealth Group Incorporated	N	
			41-1591944				OptumHealth Care Solutions, LLC		NIA NIA	Optuminsigni, inc.	Ownership Ownership		UnitedHealth Group Incorporated UnitedHealth Group Incorporated	N	
			98-1106868				OptumHealth Holdings, LLC DotumHealth International B.V.		NIA NIA	Catamaran S.á.r.I.	Ownership		UnitedHealth Group Incorporated	N	
			90-1100000				Detuminsight Holdings, LLC		NIA.	Optum, Inc.	Ownership		UnitedHealth Group Incorporated	N	
			98-1401978				Detuminsight India Private Limited		NIA	The Advisory Board Company	Ownership		UnitedHealth Group Incorporated	IV	
			98-1401978				Optuminsight India Private Limited		NIA.	ABCO International Holdings, LLC	Ownership		UnitedHealth Group Incorporated	NL	
			04-3383745				OptumInsight Life Sciences, Inc		NIA	OptumInsight, Inc.	Ownership		UnitedHealth Group Incorporated	N	
			41-1858498)ptumInsight, Inc.		NIA	OptumInsight Holdings, LLC	Ownership		UnitedHealth Group Incorporated	N	
			75-2578509				DotumRx Administrative Services. LLC		NIA	OptumRx Holdings I, LLC	Ownership		UnitedHealth Group Incorporated	N	
			31-1728846				DotumRx Discount Card Services, LLC		NIA	OptumRx PBM of Illinois, Inc.	Ownership		UnitedHealth Group Incorporated	N	
			47-4734235				DptumRx Group Holdings, Inc	DE	NIA	Optum. Inc.	Ownership		UnitedHealth Group Incorporated	N	
			46-0666840				DptumRx Health Solutions, LLC		NIA	OptumRx Administrative Services, LLC	Ownership		UnitedHealth Group Incorporated	N	
			80-0870454				DotumRx Holdings I. LLC		NIA	OptumRx Group Holdings. Inc.	Ownership		UnitedHealth Group Incorporated	N	
							DptumRx Holdings, LLC		NIA	Optumini inc.	Ownership		UnitedHealth Group Incorporated	N	
			34-1472211				DptumRx Home Delivery of Ohio, LLC		NIA	OptumRx Health Solutions, LLC	Ownership		UnitedHealth Group Incorporated	N	
			20-0218027				DptumRx IPA III, Inc.	NY	NIA	OptumRx PBM of Maryland, LLC	Ownership		UnitedHealth Group Incorporated	N	
			20-0151096				DotumBx NY IPA. Inc	NY	NIA	OptumRx. Inc.	Ownership		UnitedHealth Group Incorporated	N	
			27-3419292				DotumRx of Pennsylvania. LLC	DE	NIA	OptumRx Health Solutions, LLC	Ownership		UnitedHealth Group Incorporated	N	
			11-2581812				DetumRx PBM of Illinois, Inc		NIA	OptumRx Administrative Services, LLC	Ownership		UnitedHealth Group Incorporated	N	
			88-0361447				OptumRx PBM of Maryland, LLC	NV	NIA	OptumRx Health Solutions, LLC	Ownership		UnitedHealth Group Incorporated	N	
										OptumRx of Pennsylvania, LLC					

1	2	3	4	5	6	7	0	0	10	11	12	13	14	15	16
	2	3	4	5	0	7	o	9	10	11	Type	lf	14	15	10
											of Control	Control			
											(Ownership,	is		ls an	
						Name of Securities			Relation-		Board,	Owner-		SCA	
						Exchange		Domi-	ship		Management,	ship		Filing	
		NAIC				if Publicly Traded	Names of	ciliary	to		Attorney-in-Fact,	Provide		Re-	
Group		Company	ID	Federal		(U.S. or	Parent, Subsidiaries	Loca-	Reporting	Directly Controlled by	Influence,	Percen-	Ultimate Controlling	quired?	,
Code	Group Name	Code	Number	RSSD	CIK	International)	Or Affiliates	tion	Entity	(Name of Entity/Person)	Other)	tage	Entity(ies)/Person(s)	(Y/N)	*
Code	Gloup Name	00000	38-3693753	N00D	CIR	International)	OptumRx PBM of Wisconsin, LLC	WI	NIA	OptumRx PBM of Illinois, Inc.	Ownership		UnitedHealth Group Incorporated	(1/IN)	
			16-1767416											N	
		00000	88-0373347				OptumRx PD of Pennsylvania, LLC	PA NV	NIA	OptumRx of Pennsylvania, LLC OptumRx Health Solutions, LLC	Ownership		UnitedHealth Group Incorporated	N	
							OptumRx Pharmacy of Nevada, Inc.		NIA		Ownership		UnitedHealth Group Incorporated	N	
			47-3146510 33-0441200				OptumRx Pharmacy, Inc.	DE	NI A	OptumRx, Inc.	Ownership		UnitedHealth Group Incorporated	N	
							OptumRx, Inc.	CA	NIA	OptumRx Holdings, LLC	Ownership		UnitedHealth Group Incorporated	N	
			39-1974851				OptumServe Health Services, Inc.		NIA	OptumHealth Holdings, LLC	Ownership		UnitedHealth Group Incorporated	N	
			52-2016292				OptumServe Technology Services, Inc.	MD	NIA	OptumInsight, Inc.	Ownership		UnitedHealth Group Incorporated	N	
			27-3674492				Oregon Healthcare Resources, LLC	OR	NIA	OHR Physician Group, P.C.	Ownership		UnitedHealth Group Incorporated	N	
			22-3883387				Oregon Outpatient Surgery Center, LLC	OR	NIA	Providence & SCA Off-Campus Holdings, LLC _	Ownership		UnitedHealth Group Incorporated	N	
			59-3125869				Orlando Center for Outpatient Surgery, L.P.	GA	NIA	Surgical Health, LLC	Ownership		UnitedHealth Group Incorporated	N	
			59-3125869				Orlando Center for Outpatient Surgery, L.P.	GA	NIA	Surgical Health Of Orlando, LLC	Ownership		UnitedHealth Group Incorporated	N	
			46-2742615				Orthology Inc.	DE	NIA	ProHEALTH Medical Management, LLC	Ownership		UnitedHealth Group Incorporated	N	
		00000	13-3960641				OrthoNet Holdings, Inc.	DE	NIA	OptumHealth Care Solutions, LLC	Ownership		UnitedHealth Group Incorporated	N	
		00000	13-3818652				OrthoNet LLC	NY	NI A	OrthoNet Holdings, Inc.	Ownership		UnitedHealth Group Incorporated	N	
		00000	13-4025898				OrthoNet New York IPA, Inc	NY	NI A	OrthoNet Holdings, Inc	Ownership		UnitedHealth Group Incorporated	N	
			26-2884306				OrthoNet of the South, Inc	DE	NIA	OrthoNet Holdings, Inc	Ownership		UnitedHealth Group Incorporated	N	
		00000	20-0221966				OrthoNet West, Inc	DE	NI A	OrthoNet Holdings, Inc	Ownership		UnitedHealth Group Incorporated	N	
							Orthopedic Surgery Center of Palm Beach								
			81-2594417				County, LLC	FL	NI A	SCA-Palm Beach, LLC	Ownership		UnitedHealth Group Incorporated	N	
		00000	85-2357227				OrthoWest MSO, LLC	DE	NIA	OptumCare Specialty Practices, LLC	Ownership		UnitedHealth Group Incorporated	N	
										Cemed Care - Empresa de Atendimento Clínico					
		00000	98-1284698				OSB — Tecnologia e Serviços de Suporte Lda.	BRA	NIA	Geral Ltda	Ownership		UnitedHealth Group Incorporated	N	
										Amil Assistência Médica Internacional S.A.					
			98-1284698				OSB — Tecnologia e Serviços de Suporte Lda.	BRA	NIA		Ownership		UnitedHealth Group Incorporated	N	
		00000	41-1921007				Ovations, Inc.	DE	NI A	United HealthCare Services, Inc	Ownership		UnitedHealth Group Incorporated	N	
		00000	06-1587795				Oxford Benefit Management, Inc.	CT	NIA	Oxford Health Plans LLC	Ownership		UnitedHealth Group Incorporated	N	
0707 Unit	tedHealth Group Incorporated		22-2797560				Oxford Health Insurance, Inc.	NY	IA	UnitedHealthcare Insurance Company	Ownership	100.000	UnitedHealth Group Incorporated	N	
0707 Unit	edHealth Group Incorporated		06-1181201				Oxford Health Plans (CT), Inc.	CT	IA	Oxford Health Plans LLC	Ownership	100.000	UnitedHealth Group Incorporated	N	
0707 Unit	tedHealth Group Incorporated		22-2745725				Oxford Health Plans (NJ), Inc.	NJ	IA	Oxford Health Plans LLC	Ownership		UnitedHealth Group Incorporated	N	
	edHealth Group Incorporated		06-1181200				Oxford Health Plans (NY), Inc.	NY	IA	Oxford Health Plans LLC	Ownership		UnitedHealth Group Incorporated	Ν	
			52-2443751				Oxford Health Plans LLC	DE	NIA	UnitedHealth Group Incorporated	Ownership		UnitedHealth Group Incorporated	N	
			27-0008097				P2P Link, LLC	DE	NIA	SRPS. LLC	Ownership		UnitedHealth Group Incorporated	Ν	
							Pacific Cardiovascular Associates Medical	1		, .					
		00000	33-0704734				Group, Inc.	CA	NIA	Surgical Care Affiliates, LLC	Influence	0.000	UnitedHealth Group Incorporated	N	
[]			75-2857077				Pacific Casualty Company, Inc.	HI	NIA	USHEALTH Group. Inc.	Ownership.		UnitedHealth Group Incorporated	N	
							PacifiCare Life and Health Insurance Company			······································					
0707 Un it	tedHealth Group Incorporated		35-1137395					IN	IA	United HealthCare Services, Inc.	Ownership	100.000	UnitedHealth Group Incorporated	N	
	tedHealth Group Incorporated		95-2829463				PacifiCare Life Assurance Company		IA	United HealthCare Services, Inc.	Ownership		UnitedHealth Group Incorporated	N	
	tedHealth Group Incorporated		94-3267522				PacifiCare of Arizona, Inc.		IA	United HealthCare Services, Inc.	Ownership		UnitedHealth Group Incorporated	N	1
	tedHealth Group Incorporated		84-1011378				PacifiCare of Colorado. Inc.		IA	United HealthCare Services, Inc.	Ownership		UnitedHealth Group Incorporated	N	
			98-1444613				Pacífico S.A. Entidad Prestadora de Salud	PER	NIA	Empremédica S. A.	Ownership		UnitedHealth Group Incorporated	N	1
			48-1255983				Panama City Surgery Center, LLC		NIA	SCA-Panama City Holdings, LLC	Ownership		UnitedHealth Group Incorporated	N	
			45-1484375				Park Hill Surgery Center, LLC	TX	NIA	Surgical Care Affiliates, LLC	Influence		UnitedHealth Group Incorporated	N	1
			20-4127100				Parkway Surgery Center, LLC	DE	NIA	SCA-Hagerstown, LLC	Ownership		UnitedHealth Group Incorporated	N	
			20 412/100				Patrimonio Autónomo Nueva Clínica	COL	NIA	Clínica del Country S.A.S.	Ownership		UnitedHealth Group Incorporated	N	
							Patrimonio Autónomo Nueva Clínica		NIA	Promotora Country S.A.	Ownership		UnitedHealth Group Incorporated	N	
							Patrimonio Autonomo Nueva Clínica		NIA	Banmédica Internacional SpA	Ownership		UnitedHealth Group Incorporated	N	
			62-1451147				Payment Resolution Services, LLC		NIA	OptumInsight. Inc.	Ownership		UnitedHealth Group Incorporated		
			62-1451147 75-3265056				Payment Resolution Services, LLC PCCCV. Inc.		NIA NIA	PrimeCare Medical Network, Inc.	Ownership Ownership			IN	
			47-2429625				Peccev, Inc Penzo Enterprises. LLC	CA DE	NIA NIA	OptumRx Holdings, LLC			UnitedHealth Group Incorporated	N.	
			41-2429625				renzo Enterprises, LLC	. VE	NI A		Ownership		UnitedHealth Group Incorporated	N	
0707	teallies like Onesse land to t	10007	00 5000140				Decides the late		1.4	New Orleans Regional Physician Hospital	0 march i	100,000			
0707 Unit	tedHealth Group Incorporated		20-5662149				Peoples Health, Inc.	LA	IA	Organization, L.L.C.	Ownership		UnitedHealth Group Incorporated	N	
		00000	20-5608977				Perham Physical Therapy, LTD	MN	NIA	Orthology Inc.	Ownership		UnitedHealth Group Incorporated	N	<u></u>

1	2	3	4	5	6	7	8	9	10	11	12	13	14	15	16
											Туре	lf			
											of Control	Control			
											(Ownership,	is		ls an	
						Name of Securities			Relation-		Board.	Owner-		SCA	
								Densi			,	-			
						Exchange		Domi-	ship		Management,	ship		Filing	
_		NAIC				if Publicly Traded	Names of	ciliary	to		Attorney-in-Fact,	Provide		Re-	
Group		Company	ID	Federal		(U.S. or	Parent, Subsidiaries	Loca-	Reporting	Directly Controlled by	Influence,	Percen-	Ultimate Controlling	quired?	
Code	Group Name	Code	Number	RSSD	CIK	International)	Or Affiliates	tion	Entity	(Name of Entity/Person)	Other)	tage	Entity(ies)/Person(s)	(Y/N)	*
							Perimeter Center for Outpatient Surgery, L.P.						••••••••••••••••••••••••••••••••••••••		
			58-1978405					GA	NI A	SHC Atlanta, LLC	Ownership		UnitedHealth Group Incorporated	N	.2
							Pharmaceutical Technologies Independent								
			47-5449645				Practice Association, LLC	NY	NIA	Pharmaceutical Technologies. Inc.	Ownership	100.000	UnitedHealth Group Incorporated	N	
		00000	47-0764793				Pharmaceutical Technologies, Inc.	NE	NIA	Diplomat Pharmacy. Inc.	Ownership	100.000	UnitedHealth Group Incorporated	N	
			35-2288416				PHC Subsidiary Holdings, LLC	TX	NI A	United HealthCare Services, Inc.	Ownership	100.000	UnitedHealth Group Incorporated	N	
		00000	81-2902954				Physician Alliance of the Rockies, LLC	CO	NIA	New West Physicians, Inc.	Ownership		UnitedHealth Group Incorporated	N	
			30-0516435				Physician Partners Medical Group, Inc.	CA	NIA	Physician(s) Owned	Influence.		UnitedHealth Group Incorporated	N	.1
			91-1822767				Physicians Care Network, L.L.C.	VA	NIA	Physician(s) Owned	Influence	0.000	UnitedHealth Group Incorporated		.1
			59-3438026				Physicians Day Surgery Center, LLC	FL	NIA	SCA-Naples, LLC	Ownership	51.000	UnitedHealth Group Incorporated	N	
0707	UnitedHealth Group Incorporated	11494	04-3677255				Physicians Health Choice of Texas, LLC	FL TX	NIA IA	PHC Subsidiary Holdings. LLC	Ownership		UnitedHealth Group Incorporated	N	
	Uniteunearth Group Incorporated		52-1162824				Physicians Health Plan of Maryland, Inc.	ND.		United HealthCare Services. Inc.	Ownership		UnitedHealth Group Incorporated	N	
														. N.	
			20-5170962				Physicians' Surgery Center of Downey, LLC	CA	NI A	SCA-AppleCare Partners, LLC	Ownership		UnitedHealth Group Incorporated	N	
		00000	84-1498816				Pinnacle III, LLC		NIA	SCA Pinnacle Holdings, LLC	Ownership		UnitedHealth Group Incorporated	N	
		0000Q	98-1388873				Plano de Saúde Ana Costa Ltda	BRA	NI A	Santos Administração e Participações S.A	Ownership		UnitedHealth Group Incorporated	N	
										Amil Assistência Médica Internacional S.A.					
		00000	98-1388873				Plano de Saúde Ana Costa Ltda	BRA	NI A		Ownership		UnitedHealth Group Incorporated	N	
							Plus One Health Management Puerto Rico, Inc.								
		00000	66-0742844					PR1	NI A	Plus One Holdings, Inc	Ownership		UnitedHealth Group Incorporated	N	
		00000	13-3613705				Plus One Holdings, Inc	DE	NI A	OptumHealth Care Solutions, LLC	Ownership		UnitedHealth Group Incorporated	N	
		0000Q	80-0670247				PMI Acquisition, LLC	DE	NI A	Progressive Enterprises Holdings, Inc	Ownership		UnitedHealth Group Incorporated	N	
		00000	26-3148744				PMSI Holdings, LLC	DE	NI A	Progressive Enterprises Holdings, Inc	Ownership		UnitedHealth Group Incorporated	N	
		0000Q	59-3166848				PMSI Settlement Solutions, LLC	FL	NI A	PMSI Holdings, LLC	Ownership		UnitedHealth Group Incorporated	N	
		00000	56-2422696				PMSI, LLC	FL	NI A	PMSI Holdings, LLC	Ownership		UnitedHealth Group Incorporated	N	
							Polar II Fundo de Investimento em			UnitedHealthcare International IV S.á r.I.					
			98-1083164				Participações Multiestratégia	BRA	NIA		Ownership		UnitedHealth Group Incorporated	N	
		00000	47-5563848				Polo Holdco, LLC	DE	NI A	Collaborative Care Holdings, LLC	Ownership		UnitedHealth Group Incorporated	N	
			83-3042027				Polyclinic Holdings, P.C.	WA	NIA	Physician(s) Owned	Influence	0.000	UnitedHealth Group Incorporated	N	1
		00000	46-0508606				Polyclinic Management Services Company, LLC .	WA	NI A	The Polyclinic, PLLC	Ownership		UnitedHealth Group Incorporated	N	1
			46-5415205				POMCO Network, Inc.	NY	NI A	POMCO, Inc.	Ownership		UnitedHealth Group Incorporated	N	
		00000	15-0581348				POMCO. Inc.	NY	NIA	UMR. Inc.	Ownership	100.000	UnitedHealth Group Incorporated	N	
			33-0261822				Pomerado Outpatient Surgical Center, Inc.	CA.	NIA	ASC Network, LLC	Ownership	100.000	UnitedHealth Group Incorporated	N	
			33-0752699				Pomerado Outpatient Surgical Center, L.P.	CA	NIA	Pomerado Outpatient Surgical Center, Inc.	Ownership.		UnitedHealth Group Incorporated	N	
			30-0844501				Post-Acute Care Center for Research, LLC	DE	NIA	naviHealth, Inc.	Ownership		UnitedHealth Group Incorporated	N	
			27-1454121				PPH Holdings, LLC	DE	NIA	Practice Partners in Healthcare, LLC	Ownership.	100.000	UnitedHealth Group Incorporated	N	
		00000	24-1453981				PPH Management Company, L.L.C.	DE	NIA	Practice Partners in Healthcare, LLC	Ownership	100.000	UnitedHealth Group Incorporated	N	
			26-4490039				PPH-Columbia. Inc.	DE	NIA	Practice Partners in Healthcare, LLC	Ownership	100.000	UnitedHealth Group Incorporated	N	
			26-4489980				PPH-Gardendale. Inc.	DE	NI A	Practice Partners in Healthcare, LLC	Ownership	100.000	UnitedHealth Group Incorporated	N	
			76-0770414				Practice Partners in Healthcare, LLC	DE	NIA	SCA-Practice Partners Holdings, LLC	Ownership		UnitedHealth Group Incorporated	N	
0707	UnitedHealth Group Incorporated		20-3391186				Preferred Care Network of Florida, Inc.	FL	IA	United HealthCare Services. Inc.	Ownership		UnitedHealth Group Incorporated	N	
	UnitedHealth Group Incorporated		01-0788576				Preferred Care Network, Inc.	FL	IA	United HealthCare Services, Inc.	Ownership		UnitedHealth Group Incorporated	N	
	on tourout in a oup moor por a tou		65-0683927				Preferred Care Partners Holding, Corp.	FL		United HealthCare Services, Inc.	Ownership		UnitedHealth Group Incorporated	N	
			26-1845018				Preferred Care Partners Medical Group. Inc.	FL	NIA	Preferred Care Partners Holding, Corp	Ownership	100.000	UnitedHealth Group Incorporated	N	
0707	UnitedHealth Group Incorporated		65-0885893				Preferred Care Partners, Inc.	FL	NIA IA	Preferred Care Partners Holding, Corp	Ownership		UnitedHealth Group Incorporated	N	
וטוע	on teanearth aroup incorporated	00000	41-1846481				Preferred Care Pariners, Inc PreferredOne Administrative Services, Inc	FL		United HealthCare Services, Inc.	Ownership		UnitedHealth Group Incorporated	N	
			+ 1- 1040401				Interenteuone Auministrative Services, Inc	NIN	INT A	PreferredOne Administrative Services, Inc.	omiei 200 h		uniteumearth oroup incorporated		
0707		11817	81-0625135				Brafarradona Incurance Comany	MN	IA	FIETETTEUUTE AUTITISTICATIVE SERVICES, INC.	Ownership	100.000	Initadiaalth Cuaus Inconsorts	N	
	UnitedHealth Group Incorporated	11817	75-3265059				PreferredOne Insurance Company Premier Choice ACO. Inc.	MN CA	IA NIA	DeineCasa Madiaal Naturali Jur	Ownership		UnitedHealth Group Incorporated UnitedHealth Group Incorporated	N	
			10-3265059				Premier Unoice AUU, Inc.		NIA	PrimeCare Medical Network, Inc.	Ownership		Unitedmealth Group Incorporated	N	
			70. 10700.10							SCA Premier Surgery Center of Louisville,		54 000			
		00000	72-1378216				Premier Surgery Center of Louisville, L.P	TN	NI A	LTC	Ownership		UnitedHealth Group Incorporated	. N	
		00000	20-1499748				Premiere Medical Resources, LLC	DE	NIA	Unity Health Network, LLC	Ownership	100.000	UnitedHealth Group Incorporated	N	
		00000	33-0527335				Primary Care Associated Medical Group, Inc	CA	NI A	NAMM Medical Group Holdings, Inc	Ownership		UnitedHealth Group Incorporated		1
1		00000	30-0516440				Prime Community Care, Inc.	CA	NIA	Physician(s) Owned	Influence		UnitedHealth Group Incorporated	N	1
		00000	88-0253112				Prime Health. Inc.	NV	NIA	Sierra Health Services. Inc.	Ownership		UnitedHealth Group Incorporated		

1	2	3	4	5	6	7	8	9	10	11	_12	13	14	15	16
											Туре	lf			
											of Control	Control			
											(Ownership,	is		ls an	
						Name of Securities			Relation-		Board,	Owner-		SCA	
						Exchange		Domi-	ship		Management,	ship		Filing	
		NAIC				if Publicly Traded	Names of	ciliary	to		Attorney-in-Fact,	Provide		Re-	
Group		Company	ID	Federal		(U.S. or	Parent, Subsidiaries	Loca-	Reporting	Directly Controlled by	Influence,	Percen-	Ultimate Controlling	quired?	
Code	Group Name	Code	Number	RSSD	CIK	International)	Or Affiliates	tion	Entity	(Name of Entity/Person)	Other)	tage	Entity(ies)/Person(s)	(Y/N)	*
							PrimeCare Medical Group of Chino Valley, Inc.								
		00000	33-0645768 33-0607478				Deine Oren Medice I Network Inc	CA	NIA	Physician(s) Owned	Influence		UnitedHealth Group Incorporated	N	
		00000	87-0757397				PrimeCare Medical Network, Inc PrimeCare of Citrus Valley, Inc	CA	NIA NIA	NAMM Holdings, Inc. PrimeCare Medical Network. Inc.	Ownership		UnitedHealth Group Incorporated UnitedHealth Group Incorporated	N N	
			33-0674407				PrimeCare of Corona. Inc.	CA	NIA	PrimeCare Medical Network, Inc.	Ownership		UnitedHealth Group Incorporated	N	
			33-0674401				PrimeCare of Hemet Valley. Inc.	CA	NIA	PrimeCare Medical Network, Inc.	Ownership		UnitedHealth Group Incorporated	N.	
			33-0674408				PrimeCare of Inland Valley, Inc.	CA	NIA	PrimeCare Medical Network, Inc.	Ownership		UnitedHealth Group Incorporated	N	
			33-0674402				PrimeCare of Moreno Valley, Inc.	CA	NIA	PrimeCare Medical Network, Inc.	Ownership		UnitedHealth Group Incorporated	N	
			33-0674400				PrimeCare of Redlands, Inc.	CA	NI A	PrimeCare Medical Network, Inc.	Ownership		UnitedHealth Group Incorporated	N	
		00000	33-0674404				PrimeCare of Riverside, Inc.	CA	NIA	PrimeCare Medical Network, Inc.	Ownership		UnitedHealth Group Incorporated	N	
		00000	14-1915328				PrimeCare of San Bernardino, Inc.	CA	NIA	PrimeCare Medical Network, Inc.	Ownership		UnitedHealth Group Incorporated	N	
			33-0698439				PrimeCare of Sun City, Inc.	CA	NI A	PrimeCare Medical Network, Inc.	Ownership		UnitedHealth Group Incorporated	N	
			33-0674409				PrimeCare of Temecula, Inc.	CA	NIA	PrimeCare Medical Network, Inc.	Ownership		UnitedHealth Group Incorporated	N	
		00000	14-1873402				Procura Management, Inc.	DE	NIA	Healthcare Solutions, Inc.	Ownership		UnitedHealth Group Incorporated	N	
		00000	27-4371197				Progressive Enterprises Holdings, Inc.	DE	NIA	OptumRx, Inc PMI Acquisition. LLC	Ownership		UnitedHealth Group Incorporated	N	
		00000	31-1192384				Progressive Medical, LLC ProHEALTH Accountable Care Medical Group.	0H	NIA	PMI Acquisition, LLC	Ownership		UnitedHealth Group Incorporated	N	
		00000	45-4469117				Promealin accountable care medical Group, PLLC	NY	NIA	ProHEALTH Care Associates, L.L.P.	Ownership	100.000	UnitedHealth Group Incorporated	Ν	4
			11-3447394				ProHEALTH Ambulatory Surgery Center, Inc	NY	NIA	Physician(s) Owned	Influence		UnitedHealth Group Incorporated	N.	1
			47-5656253				ProHEALTH Care Associates of New Jersey LLP	NJ	NIA	Physician(s) Owned	Influence		UnitedHealth Group Incorporated		1
			11-3355604				ProHEALTH Care Associates, L.L.P.	NY	NIA	ProHEALTH Medical NY. P.C.	Ownership		UnitedHealth Group Incorporated	N	1
			47-1049961				ProHEALTH Medical Management, LLC	DE	NIA.	Collaborative Care Holdings, LLC	Ownership		UnitedHealth Group Incorporated	N	
			47-1388406				ProHEALTH Medical NY, P.C.	NY	NI A	Physician(s) Owned	Influence		UnitedHealth Group Incorporated	N	1
		00000	45-5470737				ProHealth Physicians ACO, LLC	CT	NIA	ProHealth Physicians, Inc.	Ownership		UnitedHealth Group Incorporated	N	
			06-1446075				ProHealth Physicians, Inc	CT	NI A	Polo Holdco, LLC	Ownership		UnitedHealth Group Incorporated	N	
			06-1469068				ProHealth Physicians, P.C.	CT	NIA	Physician(s) Owned	Influence		UnitedHealth Group Incorporated	N	1
		00000	32-0455430				ProHealth Proton Center Management, LLC	DE	NI A	ProHEALTH Medical Management, LLC	Ownership		UnitedHealth Group Incorporated	N	
		00000	47-5661535				ProHEALTH Urgent Care Medicine of New Jersey				Influence	0.000			
		00000	47-5661535 46-1883579				LLP ProHEALTH Urgent Care Medicine, PLLC	NJ NY	NIA NIA	Physician(s) Owned ProHEALTH Care Associates. L.L.P.	Ownership		UnitedHealth Group Incorporated UnitedHealth Group Incorporated	N N	1
			40-10033/9				ProHealth/CareMount Dental Management, LLC	NY	NIA	CareMount Dental Member, LLC	Ownership		UnitedHealth Group Incorporated	N	
		00000					Promotora Country S.A.	COL	NIA	Banmédica S.A.	Ownership	50.000	UnitedHealth Group Incorporated	N.	· ···· <i>4</i> ·····
			22-3493126				Pronounced Health Solutions, Inc.	DE	NIA	My Wellness Solutions, LLC	Ownership		UnitedHealth Group Incorporated	N	
			98-1444638				Prosemedic S.A.C.	PER	NIA	Pacífico S.A. Entidad Prestadora de Salud	Ownership		UnitedHealth Group Incorporated	N	
			85-0775386				Prospero Health Partners Florida, Inc.	FL	NI A	Physician(s) Owned	Influence		UnitedHealth Group Incorporated	N	1
		00000	82-2400620				Prospero Health Partners New York, P.C.	NY	NIA	Physician(s) Owned	Influence	0.000	UnitedHealth Group Incorporated	N	1
							Prospero Health Partners North Carolina, P.C.								
			84-4569314					NC	NI A	Physician(s) Owned	Influence		UnitedHealth Group Incorporated	N	1
			84-3234753				Prospero Health Partners, P.C.	MN	NIA	Physician(s) Owned	Influence		UnitedHealth Group Incorporated	N	1
			83-4217561				Prospero Management Services, LLC	DE	NIA	Triple Aim Partners, LLC	Ownership		UnitedHealth Group Incorporated	N	· ····
			84-3844362				Prospero Medical Services New Jersey, P.C	NJ	NIA	Physician(s) Owned	Influence		UnitedHealth Group Incorporated	N	······] ·····
		00000	87-2406404 82-3765555				Prospero Medical Services, P.A Providence & SCA Off-Campus Holdings, LLC	FL DE	NIA NIA	Physician(s) Owned SCA-Portland. LLC	Influence Ownership		UnitedHealth Group Incorporated UnitedHealth Group Incorporated	N	
			82-3765555				Providence & SCA On-Campus Holdings, LLC	DE	NIA	SCA-Portland, LLC	Ownership		UnitedHealth Group Incorporated	N	
			02-02/0400				Providence & SCA Outreach Markets Holdings,				owner simp		on tealearth aroup mearphrated	· · · · · · · · · · · · · · · · · · ·	· · · · · · · · · · · · · · · · · · ·
			83-1591205				LLC	DE	NIA	SCA-Portland, LLC	Ownership	49.000	UnitedHealth Group Incorporated	N	
			90-0876656				PS Center, LLC	CA	NIA	Beach Surgical Holdings II, LLC	Ownership		UnitedHealth Group Incorporated	N	2
			46-1061132				PSC Bellevue, LLC	NE	NIA	Pharmaceutical Technologies, Inc.	Ownership		UnitedHealth Group Incorporated	N	
		00000	46-1371723				PSC Coventry, LLC	NE	NIA	Pharmaceutical Technologies, Inc.	Ownership	100.000	UnitedHealth Group Incorporated	N	
			46-1367698				PSC Properties, LLC	NE	NI A	Pharmaceutical Technologies, Inc.	Ownership		UnitedHealth Group Incorporated	N	
			85-0921665				Psychiatry Services of New York, P.C	NY	NIA	Physician(s) Owned	Influence	0.000	UnitedHealth Group Incorporated	N	1
		00000					Pulse Platform, LLC	DE	NI A	Rally Health, Inc.	Ownership		UnitedHealth Group Incorporated	N	
		00000	46-3901920				QoL Acquisition Holdings Corp	DE	NIA	Genoa Healthcare, Inc.	Ownership		UnitedHealth Group Incorporated	N	
		00000	62-1804707				R Cubed, Inc.	TN	NIA	naviHealth SM Holdings, Inc.	Ownership		UnitedHealth Group Incorporated	N	

1	2	2	4	5	6	7	0	9	10	11	12	13	14	15	16
1	2	3	4	5	0	'	0	9	10	11		lf	14	15	10
											Туре				
											of Control	Control			
											(Ownership,	is		ls an	
						Name of Securities			Relation-		Board.	Owner-		SCA	
						Exchange		Domi-	ship		Management,	ship		Filing	
							N. 6								
		NAIC				if Publicly Traded	Names of	ciliary	to		Attorney-in-Fact,	Provide		Re-	
Group		Company	ID	Federal		(U.S. or	Parent, Subsidiaries	Loca-	Reporting	Directly Controlled by	Influence,	Percen-	Ultimate Controlling	quired?	
Code	Group Name	Code	Number	RSSD	CIK	International)	Or Affiliates	tion	Entity	(Name of Entity/Person)	Other)	tage	Entity(ies)/Person(s)	(Y/N)	*
			35-2493256			í í	Rally Health, Inc.	DE	NIA	Optum Digital Health Holdings, LLC	Ownership		UnitedHealth Group Incorporated	N	1
			80-0947972				Real Appeal, Inc.	DE	NIA	Bally Health. Inc.	Ownership	100.000	UnitedHealth Group Incorporated	N	
			94-3115625				Redlands Ambulatory Surgery Center	CA	NIA	Redlands-SCA Surgery Centers, Inc.	Ownership	54.000	UnitedHealth Group Incorporated	N	
			. 34-3113023					UA		neuralius-suk surgery centers, mc.	owner simp		on teulearth droup meorporated		
		00000	50,0007007				Redlands Family Practice Medical Group, Inc.	~	ALL A	Physician (a) Owned	Influence	0.000	In the disc lab. On the large sector	м	
			56-2627067					CA	NIA	Physician(s) Owned			UnitedHealth Group Incorporated	N	
		00000	94-3115627				Redlands-SCA Surgery Centers, Inc	CA	NI A	SC Affiliates, LLC	Ownership		UnitedHealth Group Incorporated	N	
							Reliant Medical Group The Endoscopy Center,								
		00000	20-5251393				LLC	MA	NI A	Reliant Medical Group, Inc	Ownership		UnitedHealth Group Incorporated	N	
		00000	04-2472266				Reliant Medical Group, Inc.	MA	NIA	Physician(s) Owned	Influence	0.000	UnitedHealth Group Incorporated	N	1
			82-3745100				Reliant MSO, LLC	DE	NI A	Collaborative Care Holdings, LLC	Ownership		UnitedHealth Group Incorporated	N	
			46-0558032				Research Surgical Center LLC	CO	NI A.	PPH Holdings, LLC	Ownership	51.000	UnitedHealth Group Incorporated	N.	
1			45-2515438				RightCare Solutions, Inc.	DE	NIA	Curaspan Health Group, Inc.	Ownership	100.000	UnitedHealth Group Incorporated	N	
			46-0758315				River Valley ASC, LLC	CT	NI A	SCA-River Valley, LLC	Ownership	58.312	UnitedHealth Group Incorporated	N	
							Riverside Community Healthplan Medical Group,			OUN HIVE VALLEY, LLU	omorantp		on tourcartin or oup moor porated		
		00000	22 0055007					04	NIL A	NAMM Medical Craws Haldings Inc	Ownership	100,000			4
		00000	33-0055097				Inc.	CA	NIA	NAMM Medical Group Holdings, Inc.	Ownership		UnitedHealth Group Incorporated	N	
		00000					Riverside Corporate Wellness, LLC	WI	NIA	United HealthCare Services, Inc.	Ownership		UnitedHealth Group Incorporated	N	
							Riverside Electronic Healthcare Resources,			Riverside Community Healthplan Medical					
		00000	20-3420379				Inc	CA	NI A	Group, Inc	Ownership		UnitedHealth Group Incorporated	N	
		00000	32-0500242				Riverside Medical Management, LLC	DE	NI A	ProHEALTH Medical Management, LLC	Ownership		UnitedHealth Group Incorporated	N	
		00000	22-3624559				Riverside Pediatric Group, P.C.	NJ	NIA	Physician(s) Owned	Influence	0.000	UnitedHealth Group Incorporated	N	
							Riverside Surgical Center of Meadowlands, LLC								
			83-2735771					NJ	NIA	SCA-Riverside Partners, LLC	Ownership.	100.000	UnitedHealth Group Incorporated	N	
			83-2722082				Riverside Surgical Center of Newark, LLC	NJ	NIA	SCA-Riverside Partners, LLC	Ownership	90.000	UnitedHealth Group Incorporated	N	
		00000	86-0857176				Robert B. McBeath, M.D. II, P.C.	NV	NIA	Physician(s) Owned	Influence	0.000	UnitedHealth Group Incorporated	N	1
			46-2662506				Robert B. McBeath, M.D. III, P.C.	NV	NIA	Robert B. McBeath. M.D. II. P.C.	Ownership	100.000	UnitedHealth Group Incorporated	N	
			40-2002000				Robert B. McBeath, M.D., Professional		NIA	Robert D. McDeatri, M.D. II, P.C.	Owner Ship	100.000	onitedmeanth group incorporated	N	1
		00000					Corporation	NV	NI A	Physician(s) Owned	Influence	Q.000	UnitedHealth Group Incorporated	N	
		00000	04-3713185				Rockville Eye Surgery Center, LLC	MD	NIA	SCA Palisades Holdings, LLC	Ownership		UnitedHealth Group Incorporated	N	
							Rocky Mountain Health Maintenance								
0707 Un i	itedHealth Group Incorporated	95482	84-0614905				Organization, Incorporated	CO	IA	United HealthCare Services, Inc.	Ownership	100.000	UnitedHealth Group Incorporated	N	
			83-0521940				Sacred Heart ASC, LLC	FL	NI A	SVHS-SCA Florida JV, LLC	Ownership		UnitedHealth Group Incorporated	N	
							Saden S.A.	CHL	NI A	Clínica Dávila y Servicios Médicos S.p.A.	Ownership	0.077	UnitedHealth Group Incorporated	N	
							Saden S.A.	CHL	NIA	Banmédica S.A.	Ownership	99.923	UnitedHealth Group Incorporated	N	
		00000	85-2734753				Salem JV Holdings, LLC	DE	NIA	Surgicare of Salem, LLC	Ownership	51.000	UnitedHealth Group Incorporated	N	
			74-2462470				Salem Surgery Center, LLC	OR	NIA	Surgicare of Salem, LLC	Ownership	75.000	UnitedHealth Group Incorporated	N	1
		00000	74-2462470				Salem Surgery Center, LLC	OR	NIA	SC Affiliates. LLC	Ownership	1.000	UnitedHealth Group Incorporated	N	
			45-2219585				Salveo Specialty Pharmacy, Inc.	DE	NIA	OptumRx Administrative Services. LLC	Ownership	100.000	UnitedHealth Group Incorporated	N	-1
			+0-75 19000												
		00000	77 0000054				San Bernardino Medical Group, Inc.	CA	NI A	NAMM Medical Group Holdings, Inc.	Ownership		UnitedHealth Group Incorporated	N	
		00000	77-0322251				San Diego Endoscopy Center	CA	NIA	Endoscopy Center Affiliates, Inc.	Ownership		UnitedHealth Group Incorporated	N	
		00000	27-3787593				Sand Lake SurgiCenter, LLC	FL	NI A	SCA-Sand Lake, LLC	Ownership	51.455	UnitedHealth Group Incorporated	N	
		00000	91-2127820				Santa Cruz Endoscopy Center, LLC	CA	NI A	SCA Pacific Holdings, Inc	Ownership		UnitedHealth Group Incorporated	N	
		00000					Santa Helena Assistência Médica S.A	BRA	NI A	Elual Participações S.A	Ownership		UnitedHealth Group Incorporated	N	
										Amil Assistência Médica Internacional S.A.		1			
		00000					Santa Helena Assistência Médica S.A.	BRA	NI A		Ownership		UnitedHealth Group Incorporated	N	
										Amil Assistência Médica Internacional S.A.		1			
		00000					Santos Administração e Participações S.A	BRA	NI A		Ownership	100.000	UnitedHealth Group Incorporated	N	
			1				Sanvello Behavioral Health Services of				P	1			1
		00000	85-1941832				Michigan, P.C.	DE	NIA	Physician(s) Owned	Influence	0.000	UnitedHealth Group Incorporated	Ν	1
		00000					Sanvello Behavioral Health Services of New			i iiysi ciaii(s) Uwileu	1111100108		on teunearth droup meorporated		
		00000	05 000000					N. 1	ALL A	Physiciae (a) 0 and	left	0.000			
		00000	85-0666386				Jersey, P.C.	NJ	NI A	Physician(s) Owned	Influence		UnitedHealth Group Incorporated	N	
							Sanvello Behavioral Health Services of North								1.
		00000	85-1959641				Carolina, P.C.	NC	NI A	Physician(s) Owned	Influence		UnitedHealth Group Incorporated	N	
		1					Sanvello Behavioral Health Services of Texas,					1			
		00000	84-3152209				PA	TX	NI A	Physician(s) Owned	Influence	0.000	UnitedHealth Group Incorporated		

<u> </u>	-				-	_	_									T := 1
1	2	3	4	5	6	7	8	9	10	11	12	13		14	15	16
											Туре	lf				
											of Control	Control				
											(Ownership,	is			ls an	
						N (0)''			D 1 <i>i</i>							
						Name of Securities			Relation-		Board,	Owner-			SCA	
						Exchange		Domi-	ship		Management,	ship			Filing	
		NAIC				if Publicly Traded	Names of	ciliary	to		Attorney-in-Fact,	Provide			Re-	
Group		Company	ID	Federal		(U.S. or	Parent, Subsidiaries	Loca-	Reporting	Directly Controlled by	Influence.	Percen-	Ultimat	e Controllina	auired?	
Code	Group Name	Code	Number	RSSD	CIK	International)	Or Affiliates	tion	Entity	(Name of Entity/Person)	Other)	tage		es)/Person(s)	(Y/N)	*
Code	Group Name			ROOD	CIK	international)			,		÷	3			(Y/N)	
		00000	. 84-1754732				Sanvello Behavioral Health Services, P.A	DE	NIA	Physician(s) Owned	Influence	0.000	UnitedHealth Gro		N	
		00000	. 83-3057919				Sanvello Health Holdings, LLC	DE	NI A	OptumHealth Holdings, LLC	Ownership		UnitedHealth Gro		N	
		00000	47-1920345				Sanvello Health Inc.	DE	NIA	OptumHealth Holdings, LLC	Ownership		UnitedHealth Gro		N	
							Sanvello Health Limited	GBR	NI A	Sanvello Health Inc.	Ownership		UnitedHealth Gro	up Incorporated	N	
			62-1149229				SC Affiliates, LLC	DE	NI A	Surgical Care Affiliates, LLC	Ownership	100.000	UnitedHealth Gro	up Incorporated	N	
		00000	86-1452226				SCA AHN JV Holdings, LLC	DE	NIA	SCA ESSC Holdings, LLC	Ownership		UnitedHealth Gro		N	
		00000	92-0080881				SCA Alaska Surgery Center, Inc.	AK	NIA	SC Affiliates, LLC	Ownership		UnitedHealth Gro		N	
			47-5537316				SCA Athens. LLC	DE	NIA	SC Affiliates. LLC	Ownership		UnitedHealth Gro		N	
			47-5014406				SCA Austin Holdings, LLC	DE	NIA	SC Affiliates, LLC	Ownership		UnitedHealth Gro		N	
			47-5051685				SCA Austin Medical Center Holdings, LLC	DE	NIA	SCA Austin Holdings. LLC	Ownership		UnitedHealth Gro		N	
															N	
			85-2723465				SCA Bloomfield Holdings, LLC	DE	NIA	SC Affiliates, LLC	Ownership		UnitedHealth Gro		N	
		00000	. 45-4230864				SCA BOSC Holdings, LLC	DE	NI A	SC Affiliates, LLC	Ownership		UnitedHealth Gro		N	
		00000	45-4230864				SCA BOSC Holdings, LLC	DE	NI A	SunSurgery, LLC	Ownership		UnitedHealth Gro		N	
		00000	45-4230864				SCA BOSC Holdings, LLC	DE	NI A	Surgery Center Holding, LLC	Ownership		UnitedHealth Gro	up Incorporated	N	
			45-4230864				SCA BOSC Holdings, LLC	DE	NI A	National Surgery Centers, LLC	Ownership	25.000	UnitedHealth Gro	up Incorporated	N	
			47-5030792				SCA Cedar Park Holdings, LLC	DE	NIA	SCA Austin Holdings, LLC	Ownership		UnitedHealth Gro		N	
			84-4338108				SCA Clifton, LLC	DE	NIA	SC Affiliates. LLC	Ownership		UnitedHealth Gro		N	
			85-4043847				SCA Cottonwood Holdings, LLC	DE	NIA	SC Affiliates, LLC	Ownership		UnitedHealth Gro		N	
								DE	NIA	SunSurgery, LLC					N	
		00000	. 04-3170801				SCA Danbury Surgical Center, LLC				Ownership		UnitedHealth Gro		N	
		00000	85-2019401				SCA Denver Holdings, LLC	DE	NIA	SC Affiliates, LLC	Ownership		UnitedHealth Gro		N	
		00000	. 62-1535981				SCA Development, LLC	DE	NI A	SC Affiliates, LLC	Ownership		UnitedHealth Gro		N	
		00000	. 85-3450755				SCA Duluth Holdings, LLC	DE	NIA	SC Affiliates, LLC	Ownership		UnitedHealth Gro	up Incorporated	N	
		00000	86-1889923				SCA Duncanville Holdings, LLC	DE	NI A	SC Affiliates, LLC	Ownership		UnitedHealth Gro	up Incorporated	N	
			86-1855507				SCA Duncanville MSO, LLC	TX	NIA	SCA Duncanville Holdings, LLC	Ownership		UnitedHealth Gro	up Incorporated	N	
							SCA eCode Solutions Private Limited	IND	NIA	eCode Solutions. LLC	Ownership	100.000	UnitedHealth Gro	up Incorporated	N	
			86-3781364				SCA Englewood Holdings, LLC	DE	NIA	SC Affiliates, LLC	Ownership		UnitedHealth Gro		N	
			86-1452517				SCA ESSC Holdings, LLC	DE.	NIA	SC Affiliates, LLC	Ownership.		UnitedHealth Gro		N	
		00000	85-2064446				SCA Global One Holdings, LLC		NIA	SC Affiliates, LLC	Ownership		UnitedHealth Gro		N	
			85-3472510				SCA Greenway Holdings, LLC	DE	NIA	SC Affiliates, LLC	Ownership		UnitedHealth Gro		N	
															N	2
		00000					SCA Grove Creek Holdings, LLC	DE	NIA	SC Affiliates, LLC	Ownership		UnitedHealth Gro		N	
		00000	85-2734387				SCA Guilford Holdings, LLC	DE	NI A	SC Affiliates, LLC	Ownership		UnitedHealth Gro		N	
		00000	47-5064834				SCA Hays Holdings, LLC	DE	NIA	SCA Austin Holdings, LLC	Ownership		UnitedHealth Gro		N	
		00000	. 83-2735871				SCA Heartland Holdings, LLC	DE	NI A	SC Affiliates, LLC	Ownership		UnitedHealth Gro		N	
		00000	86-1735298				SCA High Point Holdings, LLC	DE	NIA	SC Affiliates, LLC	Ownership	100.000	UnitedHealth Gro	up Incorporated	N	
			36-4869243				SCA HoldCo, Inc.	DE	NI A	Collaborative Care Holdings, LLC	Ownership		UnitedHealth Gro	up Incorporated	N	
		00000	27-1664837				SCA Holding Company, Inc.	DE	NIA	SCA Surgery Holdings, LLC	Ownership		UnitedHealth Gro		N	
			47-1256943				SCA Holdings, Inc.	CA.	NIA	National Surgery Centers, LLC	Ownership		UnitedHealth Gro		N	
			45-4240475				SCA IEC Holdings, LLC	DE	NIA	SC Affiliates, LLC	Ownership		UnitedHealth Gro		N	
			45-4240475				SCA IEC Holdings, LLC	DE	NIA	SunSurgery, LLC	Ownership		UnitedHealth Gro		N	······
			45-4240475				SCA IEC Holdings, LLC	DE	NIA		Ownership				N.	
										Surgery Center Holding, LLC			UnitedHealth Gro		N	
		00000	. 45-4240475				SCA IEC Holdings, LLC	DE	NI A	National Surgery Centers, LLC	Ownership		UnitedHealth Gro		N	
		00000	45-2684108				SCA Indiana Holdings, LLC	DE	NI A	SC Affiliates, LLC	Ownership		UnitedHealth Gro		N	
		00000	. 45-2684108				SCA Indiana Holdings, LLC	DE	NIA	SunSurgery, LLC	Ownership		UnitedHealth Gro		N	
		00000	45-2684108				SCA Indiana Holdings, LLC	DE	NI A	Surgery Center Holding, LLC	Ownership		UnitedHealth Gro	up Incorporated	N	
			45-2684108				SCA Indiana Holdings, LLC	DE	NIA	National Surgery Centers, LLC	Ownership		UnitedHealth Gro		N	
			85-2044403				SCA Lutheran Holdings, LLC	DE	NIA	SC Affiliates, LLC	Ownership		UnitedHealth Gro		N	
		00000	85-3425387				SCA Maple Grove Holdings, LLC	DE	NIA	SC Affiliates, LLC	Ownership		UnitedHealth Gro		N	
			85-2302375				SCA Mohawk Holdings, LLC	DE	NIA	SC Affiliates, LLC	Ownership		UnitedHealth Gro		N	······ / ·····
			85-2302375						NIA NIA		Ownership					
							SCA Northern Utah Holdings, LLC			SC Affiliates, LLC			UnitedHealth Gro			
			. 85-2527319				SCA Northwest Holdings, LLC	DE	NI A	SC Affiliates, LLC	Ownership		UnitedHealth Gro		N	
		00000	62-1505276				SCA of Clarksville, Inc.	TN	NIA	Surgical Health, LLC	Ownership		UnitedHealth Gro		N	
		00000	. 85-2065454				SCA Outside New Jersey, LLC	DE	NI A	SC Affiliates, LLC	Ownership		UnitedHealth Gro		N	
			27-1707364				SCA Pacific Holdings, Inc.	CA	NIA	SC Affiliates, LLC	Ownership		UnitedHealth Gro	up Incorporated	N	
			87-2926385				SCA Pacific Surgery Holdings, LLC	DE	NIA	SC Affiliates, LLC	Ownership		UnitedHealth Gro		N	T

1	2	3	4	5	6	7	8	9	10	11	12	13	14	15	16
											Туре	lf			
											of Control	Control			
											(Ownership,	is		ls an	
						Name of Securities			Relation-		Board.	Owner-		SCA	
								Domi-	ship			-		Filing	
		NIAIO				Exchange	N 6				Management,	ship		0	
-		NAIC				if Publicly Traded	Names of	ciliary	to		Attorney-in-Fact,	Provide		Re-	
Group		Company	ID	Federal		(U.S. or	Parent, Subsidiaries	Loca-	Reporting	Directly Controlled by	Influence,	Percen-	Ultimate Controlling	quired?	
Code	Group Name	Code	Number	RSSD	CIK	International)	Or Affiliates	tion	Entity	(Name of Entity/Person)	Other)	tage	Entity(ies)/Person(s)	(Y/N)	*
			85-1370857				SCA Palisades Holdings, LLC	DE	NIA	SC Affiliates, LLC	Ownership		UnitedHealth Group Incorporated	N	
			46-1686425				SCA Pennsylvania Holdings, LLC	DE	NI A	Surgery Center Holding, LLC	Ownership		UnitedHealth Group Incorporated	N	
			85-0817999				SCA Pinnacle Holdings, LLC	DE	NIA	SC Affiliates, LLC	Ownership		UnitedHealth Group Incorporated	N	
							SCA Premier Surgery Center of Louisville, L	LC							
			72-1386840					DE	NIA	SC Affiliates, LLC	Ownership	100.000	UnitedHealth Group Incorporated	N	
							SCA Providence Holdings, LLC	DE	NI A	SC Affiliates, LLC	Ownership		UnitedHealth Group Incorporated	N	
			81-5211225			· · · · · · · · · · · · · · · · · · ·	SCA Rockledge JV, LLC	DE	NIA	SCA-Merritt, LLC	Ownership		UnitedHealth Group Incorporated	N	
			81-5211225				SCA Rockledge JV, LLC	DE	NIA	Endoscopy Center Affiliates, Inc.	Ownership		UnitedHealth Group Incorporated	N	
		00000	45-4252645				SCA ROCS Holdings, LLC		NIA	SC Affiliates, LLC	Ownership		UnitedHealth Group Incorporated	N	
			45-4252645				SCA ROCS Holdings, LLC	DE	NIA	SunSurgery, LLC	Ownership.		UnitedHealth Group Incorporated	N	
			45-4252645				SCA ROCS Holdings, LLC	DE	NIA	Surgery Center Holding, LLC	Ownership		UnitedHealth Group Incorporated	N	
			45-4252645				SCA ROCS Holdings, LLC	DE	NIA	National Surgery Centers, LLC	Ownership.		UnitedHealth Group Incorporated	N	
			84-3689385				SCA Sage Medical MSO, LLC	DE	NIA	SCA Sage Medical. LLC	Ownership		UnitedHealth Group Incorporated	N	2
			84-3673924				SCA Sage Medical, LLC	DE	NIA	SC Affiliates, LLC	Ownership		UnitedHealth Group Incorporated	N	
			85-2811475				SCA San Diego Holdings, LLC	DE	NIA	SCA-San Diego, Inc.	Ownership		UnitedHealth Group Incorporated	N	
			85-2235871				SCA Skyway Holdings, LLC		NIA	SC Affiliates, LLC	Ownership		UnitedHealth Group Incorporated	N	
			85-4002809				SCA South Ogden Holdings, LLC		NIA	SC Affiliates, LLC	Ownership		UnitedHealth Group Incorporated	N.	
			47-4928368				SCA South ogden nordnigs, LLC	DE	NIA	SC Affiliates, LLC	Ownership		UnitedHealth Group Incorporated	N	
			47-3165040				SCA Specialists of Florida, LLC		NIA	SCA Surgery Holdings, LLC	Ownership		UnitedHealth Group Incorporated	N	
			85-2786147				SCA Specialty Holdings of Connecticut, LLC		NIA	SCA Surgery Hordings, LLC	Ownership		UnitedHealth Group Incorporated	N	
			45-4266502				SCA SSSC Holdings, LLC	DE	NIA	SC Affiliates, LLC	Ownership		UnitedHealth Group Incorporated	N	
		00000	45-4266502				SCA SSSC Holdings, LLC		NIA NIA	SunSurgery, LLC	Ownership		UnitedHealth Group Incorporated	N	
			45-4266502				SCA SSSC Holdings, LLC		NIA	Surgery Center Holding, LLC				N.	
								DE			Ownership		UnitedHealth Group Incorporated	N	
			45-4266502				SCA SSSC Holdings, LLC		NIA	National Surgery Centers, LLC	Ownership		UnitedHealth Group Incorporated	N.	
							SCA Stonegate Holdings, LLC			SCA Austin Holdings, LLC	Ownership		UnitedHealth Group Incorporated	N	
			26-2602268 75-2501088				SCA Surgery Holdings, LLC	DE	NIA NIA	Surgical Care Affiliates, LLC	Ownership		UnitedHealth Group Incorporated	N	
	,						SCA Surgicare of Laguna Hills, LLC			Surgery Center Holding, LLC	Ownership		UnitedHealth Group Incorporated	N	
·			85-3263993				SCA West Health Holdings, LLC	DE	NI A	SC Affiliates, LLC	Ownership		UnitedHealth Group Incorporated	N	
			85-4150186				SCA Westgreen Holdings, LLC	DE	NI A	SC Affiliates, LLC	Ownership		UnitedHealth Group Incorporated	N	
			85-3491574				SCA Woodbury Holdings, LLC	DE	NIA	SC Affiliates, LLC	Ownership		UnitedHealth Group Incorporated	N	
			74-2555097				SCA-Albuquerque Surgery Properties, Inc	NM	NI A	SC Affiliates, LLC	Ownership		UnitedHealth Group Incorporated	N	
			47-1807383				SCA-Alliance, LLC	DE	NIA	SCA Surgery Holdings, LLC	Ownership		UnitedHealth Group Incorporated	N	
			82-4763869				SCA-Anne Arundel, LLC	DE	NIA	SC Affiliates, LLC	Ownership		UnitedHealth Group Incorporated	N	
			83-2703057				SCA-AppleCare Partners, LLC	DE	NIA	SCA-Downey, LLC	Ownership		UnitedHealth Group Incorporated	N	
			82-3857984				SCA-Bethesda, LLC	DE	NI A	SC Affiliates, LLC	Ownership		UnitedHealth Group Incorporated	N	
			62-1530120				SCA-Blue Ridge, LLC	DE	NIA	SC Affiliates, LLC	Ownership		UnitedHealth Group Incorporated	N	
			83-1529292				SCA-Bonita Springs, LLC	DE	NI A	SC Affiliates, LLC	Ownership		UnitedHealth Group Incorporated	N	
			82-1980137				SCA-Brandon, LLC	DE	NI A	SC Affiliates, LLC	Ownership		UnitedHealth Group Incorporated	N	
			83-1094012				SCA-Castle Rock, LLC	DE	NI A	SC Affiliates, LLC	Ownership		UnitedHealth Group Incorporated	N	
			47-1535510				SCA-Central Florida, LLC	DE	NI A	SC Affiliates, LLC	Ownership		UnitedHealth Group Incorporated	N	
			58-1709758				SCA-Charleston, LLC	DE	NI A	SCA Surgery Holdings, LLC	Ownership		UnitedHealth Group Incorporated	N	
		00000	82-4511713				SCA-Chatham, LLC	DE	NI A	SC Affiliates, LLC	Ownership		UnitedHealth Group Incorporated	N	
			81-3301058				SCA-Chevy Chase, LLC	DE	NI A	SC Affiliates, LLC	Ownership		UnitedHealth Group Incorporated	N	
		00000	62-1516306				SCA-Citrus, Inc	TN	NI A	SC Affiliates, LLC	Ownership		UnitedHealth Group Incorporated	N	
			83-1541326				SCA-Colonial Partners, LLC	DE	NIA	SCA-Ft. Myers, LLC	Ownership		UnitedHealth Group Incorporated	N	
		00000	93-1047471				SCA-Colorado Springs, LLC	DE	NI A	SC Affiliates, LLC	Ownership		UnitedHealth Group Incorporated	N	
			83-1585952				SCA-Connecticut Partners, LLC	DE	NIA	SunSurgery, LLC	Ownership		UnitedHealth Group Incorporated	N	
			47-4028383				SCA-Davenport, LLC	DE	NI A	SC Affiliates, LLC	Ownership		UnitedHealth Group Incorporated	N	
1			84-2003112				SCA-Denver Physicians Holdings, LLC	CO	NIA	SCA-Denver, LLC	Ownership		UnitedHealth Group Incorporated	N	1
			84-2997638				SCA-Denver. LLC		NIA	SC Affiliates, LLC	Ownership		UnitedHealth Group Incorporated	N	
			82-1470227				SCA-Derry, LLC		NIA	SC Affiliates, LLC	Ownership		UnitedHealth Group Incorporated	N	1
			81-3734814				SCA-Doral, LLC		NIA	SC Affiliates, LLC	Ownership		UnitedHealth Group Incorporated	N	1
			83-3055579				SCA-Downey, LLC	DE	NIA	SC Affiliates, LLC	Ownership		UnitedHealth Group Incorporated	N	
			83-1093886				SCA-Dry Creek, LLC	DE	NIA	SC Affiliates, LLC	Ownership		UnitedHealth Group Incorporated	N	1
			00-1092000			<u> </u>	JUN-DIY UICCR, LLU	VE	NIA	JOU AIIIIIALES, LLU	omiel SIII p		on realeanth aroup incorporated	IV	<u></u>

	<u> </u>	<u>^</u>				-	2		10		10	10		1.45	
1	2	3	4	5	6	/	8	9	10	11	12	13	14	15	16
											Туре	lf			
											of Control	Control			
											(Ownership,	is		ls an	
						Name of Committee			Deletion						
						Name of Securities			Relation-		Board,	Owner-		SCA	
						Exchange		Domi-	ship		Management,	ship		Filing	
		NAIC				if Publicly Traded	Names of	ciliary	to		Attorney-in-Fact,	Provide		Re-	
Group		Company	ID	Federal		(U.Ś. or	Parent, Subsidiaries	Loca-	Reporting	Directly Controlled by	Influence.	Percen-	Ultimate Controlling	auired?	
Code	Group Name	Code	Number	RSSD	CIK	International)	Or Affiliates	tion	Entity	(Name of Entity/Person)	Other)	tage	Entity(ies)/Person(s)	(Y/N)	*
Code	Gloup Maille			N33D	OIN	international)			,		/	3		(1/1)	<u> </u>
		00000					SCA-Dublin, LLC	DE	NIA	SC Affiliates, LLC	Ownership		UnitedHealth Group Incorporated	N	
		00000	. 81-3301305				SCA-Encinitas, Inc	DE	NI A	Surgical Health, LLC	Ownership		UnitedHealth Group Incorporated	N	
			. 62-1541235				SCA-Eugene, Inc.	TN	NI A	SC Affiliates, LLC	Ownership		UnitedHealth Group Incorporated	N	
			. 83-2805878				SCA-First Coast, LLC	DE	NI A	SC Affiliates, LLC	Ownership		UnitedHealth Group Incorporated	N	
			62-1551099				SCA-Florence, LLC	DE	NIA	SC Affiliates, LLC	Ownership	100.000	UnitedHealth Group Incorporated	N	
		00000	. 93-1067967				SCA-Fort Collins, Inc	C0	NIA	SC Affiliates, LLC	Ownership	100.000	UnitedHealth Group Incorporated	N	
		00000	62-1502719				SCA-Fort Walton, Inc.	TN	NIA	SC Affiliates, LLC	Ownership		UnitedHealth Group Incorporated	N	
			47-3641516				SCA-Franklin, LLC	DE	NIA	SC Affiliates. LLC	Ownership		UnitedHealth Group Incorporated	N	
			81-2727879				SCA-Frederick, LLC	DE	NIA	SC Affiliates, LLC	Ownership		UnitedHealth Group Incorporated	N	
			82-3535257				SCA-Freeway Holdings, LLC		NIA	SC Affiliates, LLC	Ownership		UnitedHealth Group Incorporated	N	
														N	
		00000	. 36-4907566				SCA-Ft. Myers, LLC	DE	NIA	SC Affiliates, LLC	Ownership		UnitedHealth Group Incorporated	N	
		00000	. 62-1547690				SCA-Gainesville, LLC	DE	NI A	SC Affiliates, LLC	Ownership		UnitedHealth Group Incorporated	N	
		00000	. 81-1956407 .				SCA-Gladiolus, LLC	DE	NI A	SC Affiliates, LLC	Ownership		UnitedHealth Group Incorporated	N	
		00000	. 83-4156034				SCA-Glenwood Holdings, LLC	DE	NI A	Glenwood-SC, Inc.	Ownership		UnitedHealth Group Incorporated	N	
			82-1438326				SCA-Grants Pass, LLC	DE	NI A	SC Affiliates. LLC	Ownership	100.000	UnitedHealth Group Incorporated	ΝΝ	
			81-2376695				SCA-Grove Place, LLC		NIA	SC Affiliates, LLC	Ownership		UnitedHealth Group Incorporated	N	
			47-3466283				SCA-Hagerstown, LLC	DE	NIA	SC Affiliates. LLC	Ownership		UnitedHealth Group Incorporated	N	
			81-4605501				SCA-Handen, LLC		NIA	SC Affiliates, LLC	Ownership		UnitedHealth Group Incorporated	N	
							SCA-Hallden, LLC	DE						N	
		00000	. 47-5229514						NI A	SC Affiliates, LLC	Ownership		UnitedHealth Group Incorporated	N	
		00000	. 62-1506650				SCA-Honolulu, LLC	DE	NI A	SC Affiliates, LLC	Ownership		UnitedHealth Group Incorporated	N	
		00000					SCA-Houston Executive, LLC	DE	NI A	SC Affiliates, LLC	Ownership		UnitedHealth Group Incorporated	N	
		00000	. 81-1666861				SCA-IIIinois, LLC	DE	NIA	SCA Surgery Holdings, LLC	Ownership		UnitedHealth Group Incorporated	N	
		00000	47-3930052				SCA-IT Holdings, LLC	DE	NI A	SC Affiliates, LLC	Ownership		UnitedHealth Group Incorporated	N	
			83-3090526				SCA-JPM Holdings, LLC	DE	NIA	SC Affiliates, LLC	Ownership		UnitedHealth Group Incorporated	N	
			83-1102109				SCA-Kissing Camels Holdings, LLC	DE	NIA	SCA Surgery Holdings, LLC	Ownership	100.000	UnitedHealth Group Incorporated	N	
			81-4292506				SCA-Main Street, LLC	DE	NIA	SC Affiliates, LLC	Ownership		UnitedHealth Group Incorporated	N	
			47-1751165				SCA-Marina del Rey, LLC		NIA	SC Affiliates, LLC	Ownership		UnitedHealth Group Incorporated	N	
		00000	81-1367813				SCA-MC VBP. Inc.		NIA	SC Affiliates, LLC	Ownership		UnitedHealth Group Incorporated	N	
			62-1184188				SCA-Mecklenburg Development Corp.		NIA	SC Affiliates, LLC				N.	
											Ownership		UnitedHealth Group Incorporated	N	
		00000	81-4616104				SCA-Memorial City, LLC	DE	NIA	SC Affiliates, LLC	Ownership		UnitedHealth Group Incorporated	N	
		00000	. 83-3709010				SCA-Memorial, LLC	DE	NI A	SC Affiliates, LLC	Ownership		UnitedHealth Group Incorporated	N	
		00000	. 81-1771410				SCA-Merritt, LLC	DE	NIA	SC Affiliates, LLC	Ownership		UnitedHealth Group Incorporated	N	
		00000	. 82-2455773				SCA-Midlands, LLC	DE	NI A	SC Affiliates, LLC	Ownership		UnitedHealth Group Incorporated	N	
			81-2976543				SCA-Midway Management, LLC	IL	NIA	SC Affiliates, LLC	Ownership	100.000	UnitedHealth Group Incorporated	Ν	
			. 80-0070617				SCA-Mobile, LLC	DE	NIA	SC Affiliates, LLC	Ownership		UnitedHealth Group Incorporated	N	
			81-1065674				SCA-Mokena, LLC	DE	NIA	SC Affiliates, LLC	Ownership		UnitedHealth Group Incorporated	N	
			1				SCA-Morris Avenue, LLC	DE	NIA	SC Affiliates, LLC	Ownership		UnitedHealth Group Incorporated	N	
			84-4936803				SCA-Morris County, LLC	DE	NIA	SC Affiliates, LLC	Ownership		UnitedHealth Group Incorporated	N	
			. 62-1506655				SCA-Morris County, LLC SCA-Mt. Pleasant, LLC		NIA		Ownership			NL	1
		00000								SC Affiliates, LLC			UnitedHealth Group Incorporated	N.	
		00000	. 81-2850365				SCA-Naperville, LLC	DE	NI A	SC Affiliates, LLC	Ownership		UnitedHealth Group Incorporated	N	
		00000					SCA-Naples, LLC	DE	NI A	SC Affiliates, LLC	Ownership		UnitedHealth Group Incorporated	N	
		00000	. 47-4418919 .				SCA-New Jersey, LLC	DE	NI A	SC Affiliates, LLC	Ownership		UnitedHealth Group Incorporated	N	
		00000	. 47-1760663				SCA-Newport Beach, LLC	CA	NIA	SC Affiliates, LLC	Ownership		UnitedHealth Group Incorporated	N	
		00000	81-3445510				SCA-Palm Beach MSO Holdings, LLC	DE	NI A	SunSurgery, LLC	Ownership		UnitedHealth Group Incorporated	N	
			82-3050836				SCA-Palm Beach, LLC		NIA	SC Affiliates, LLC	Ownership		UnitedHealth Group Incorporated	N	
			84-3367495				SCA-Panama City Holdings, LLC	DE	NIA	SC Affiliates. LLC	Ownership		UnitedHealth Group Incorporated	N	
		00000	62-1538850				SCA-Paoli. LLC	DE	NIA	SC Affiliates, LLC	Ownership		UnitedHealth Group Incorporated	N	
			47-2785908				SCA-Phoenix, LLC		NIA	SC Affiliates, LLC	Ownership		UnitedHealth Group Incorporated	N	
			47-1620189				SCA-Proentx, LLC		NIA NIA					IV	
										SC Affiliates, LLC	Ownership		UnitedHealth Group Incorporated	^{IN}	
		00000	. 81-4139195				SCA-Portland, LLC	DE	NI A	SC Affiliates, LLC	Ownership		UnitedHealth Group Incorporated	N	
		00000	. 83-4121074				SCA-Practice Partners Holdings, LLC	DE	NI A	SC Affiliates, LLC	Ownership		UnitedHealth Group Incorporated	N	
		00000	. 81-4304317				SCA-River Valley, LLC	DE	NI A	SC Affiliates, LLC	Ownership		UnitedHealth Group Incorporated	N	
			83-2111732				SCA-Riverside Partners, LLC	DE	NIA	SCA-Riverside, LLC	Ownership		UnitedHealth Group Incorporated	N	
			83-2721919		· · · · · · · · · · · · · · · · · · ·	·	SCA-Riverside, LLC	DE	NIA.	SC Affiliates, LLC	Ownership.		UnitedHealth Group Incorporated	N	T
															1

	0	0	4	<i>_</i>	C C	7	0	0	40	44	40	40	44	45	40
1	2	3	4	5	6	/	8	9	10	11	12	13	14	15	16
											Туре	lf			
											of Control	Control			
											(Ownership,	is		ls an	
						Name of Securities			Relation-		Board.	Owner-		SCA	
								- ·							
						Exchange		Domi-	ship		Management,	ship		Filing	
		NAIC				if Publicly Traded	Names of	ciliary	to		Attorney-in-Fact,	Provide		Re-	
Group		Company	ID	Federal		(U.S. or	Parent, Subsidiaries	Loca-	Reporting	Directly Controlled by	Influence.	Percen-	Ultimate Controlling	quired?	>
Code	Group Name	Code	Number	RSSD	CIK	International)	Or Affiliates	tion	Éntity	(Name of Entity/Person)	Other)	tage	Entity(ies)/Person(s)	(Y/N)	*
0000	Croup Hamo		47-1647512	ROOD	0111	internationaly	SCA-Rockville, LLC		NIA	SC Affiliates, LLC	Ownership	100.000	UnitedHealth Group Incorporated		
			85-0563422				SCA-Sacred Heart Holdings, LLC			SC Affiliates, LLC	Ownership	100.000	UnitedHealth Group Incorporated	N	
			81-2963561				SCA-Sacred Heart Hordings, LLC		NIA	Surgical Health. LLC					
							SCA-San Diego, Inc.				Ownership		UnitedHealth Group Incorporated	N	
			94-3138088				SCA-San Luis Obispo, LLC	DE	NI A	SC Affiliates, LLC	Ownership		UnitedHealth Group Incorporated	N	
		00000	47-1685878				SCA-Sand Lake, LLC	DE	NIA	SC Affiliates, LLC	Ownership		UnitedHealth Group Incorporated	N	
			88-0185362				SCA-Santa Rosa, Inc	NV		SC Affiliates, LLC	Ownership		UnitedHealth Group Incorporated	N	
			81-3300613				SCA-Somerset, LLC	DE		SCA Surgery Holdings, LLC	Ownership		UnitedHealth Group Incorporated	N	
			22-3117714				SCA-South Jersey, LLC	DE		Virtua-SCA Holdings, LLC	Ownership		UnitedHealth Group Incorporated	N	
			47-2676325				SCA-Sparta, LLC	DE	NIA	SC Affiliates, LLC	Ownership	100.000	UnitedHealth Group Incorporated	N	
			82-4499088				SCA-Spartanburg Holdings, LLC	DE	NIA	SC Affiliates, LLC	Ownership		UnitedHealth Group Incorporated	N	
			84-4677051				SCA-St. Louis Holdings, LLC	DE	NIA	SC Affiliates, LLC	Ownership	100.000	UnitedHealth Group Incorporated	N	
		00000	47-4106989				SCA-St. Louis, LLC	DE	NIA	Surgical Health. LLC	Ownership	100.000	UnitedHealth Group Incorporated	N	
			82-3270591				SCA-St. Lucie. LLC			SC Affiliates. LLC	Ownership	100.000	UnitedHealth Group Incorporated	N	
			81-4371453				SCA-Surgicare, LLC			SC Affiliates, LLC	Ownership	100.000	UnitedHealth Group Incorporated	N	
			81-2455241				SCA-SwiftPath, LLC	DE		SC Affiliates, LLC	Ownership		UnitedHealth Group Incorporated	N.	
			81-2455241				SCA-SwiftPain, LLC			SC Affiliates, LLC	Ownership		UnitedHealth Group Incorporated	INL	
														N	
			85-1998338				SCA-VLR Holdings Company, LLC	DE		SCA Denver Holdings, LLC	Ownership		UnitedHealth Group Incorporated	N	
			82-2294882				SCA-Wake Forest, LLC	DE		SC Affiliates, LLC	Ownership	100.000	UnitedHealth Group Incorporated	N	
			82-1449412				SCA-Western Connecticut, LLC	DE		SC Affiliates, LLC	Ownership		UnitedHealth Group Incorporated	N	
			82-3689825				SCA-Westover Hills, LLC	DE		SC Affiliates, LLC	Ownership		UnitedHealth Group Incorporated	N	
			81-1159878				SCA-Winchester, LLC	DE	NI A	SC Affiliates, LLC	Ownership		UnitedHealth Group Incorporated	N	
		00000	62-1525777				SCA-Winter Park, Inc	TN	NIA	SC Affiliates, LLC	Ownership		UnitedHealth Group Incorporated	N	
		00000	82-3528300				SCA-Woodlands Holdings, LLC	DE	NI A	SC Affiliates, LLC	Ownership		UnitedHealth Group Incorporated	N	
			81-4905342				SCAI Holdings, LLC	DE	NIA	SCA HoldCo. Inc.	Ownership	100,000	UnitedHealth Group Incorporated	N	
							Scanner Centromed S.A.	CHL	NIA	Administradora Médica Centromed S.A.	Ownership	85.000	UnitedHealth Group Incorporated	N	
			85-2316290				SCLHS-SCA Holdings, LLC	DE	NIA	SCA Lutheran Holdings. LLC	Ownership	51.000	UnitedHealth Group Incorporated	N	
			27-2635371				SCP Specialty Infusion. LLC			Optum Infusion Services 500. Inc.	Ownership	100.000	UnitedHealth Group Incorporated	N	
			21 2000011				oor opeciality initiation, LEO			Cemed Care — Empresa de Atendimento Clínico	owner ant p				
			98-1202716				Seisa Serviços Integrados de Saúde Ltda	BRA	NIA	Geral Ltda.	Ownership	0.000	UnitedHealth Group Incorporated	N	
			90-1202710				Sersa Serviços integrados de Saude Lida		NIA	Amil Assistência Médica Internacional S.A.	Owner snip		. United earth Group Incorporated		
										Amii Assistencia Medica Internacional S.A.	a				
			98-1202716				Seisa Serviços Integrados de Saúde Ltda	BRA	NI A		Ownership	100.000	UnitedHealth Group Incorporated	N	
			86-0739432				Senior Benefits, L.L.C.	AZ	NIA	USHEALTH Advisors, LLC	Ownership	100.000	UnitedHealth Group Incorporated	N	
			27-1533951				Serquinox Holdings LLC	DE	NI A	Optum Infusion Services 500, Inc	Ownership		UnitedHealth Group Incorporated	N	
							Servicios de Entrenamiento en Competencias								
		00000					Clínicas Ltda	CHL	NI A	Sociedad de Inversiones Santa María SpA	Ownership	0.100	UnitedHealth Group Incorporated	N	
							Servicios de Entrenamiento en Competencias								
							Clínicas Ltda.	CHL	NI A	Clínica Santa María S.p.A	Ownership		UnitedHealth Group Incorporated	N	
		00000					Servicios Integrados de Salud Ltda.	CHL	NI A	Clínica Santa María S.p.A.	Ownership		UnitedHealth Group Incorporated	N	
							Servicios Integrados de Salud Ltda.	CHL	NI A	Clínica Dávila y Servicios Médicos S.p.A.	Ownership.		UnitedHealth Group Incorporated	N	
							Servicios Médicos Amed Quilpué S.A.	CHL	NIA	Laboratorios Médicos Amed Quilpué S.A	Ownership	.0.100	UnitedHealth Group Incorporated	N	
		00000					Servicios Médicos Amed Quilpué S.A.	CHL	NIA	Centromed Quilpué S.A.	Ownership	99,900	UnitedHealth Group Incorporated	N	1
							Servicios Médicos Bío Bío Ltda.		NIA	Saden S.A.	Ownership	1.000	UnitedHealth Group Incorporated	N	
							Servicios Médicos Bío Bío Lida.	CHL	NIA	Clínica Bío Bío SpA	Ownership		UnitedHealth Group Incorporated	N	
							Servicios Médicos Ciudad del Mar Ltda.		NIA	Saden S.A.	Ownership		UnitedHealth Group Incorporated	N	
										Clínica Ciudad del Mar S.A.				N	
		00000					Servicios Médicos Ciudad del Mar Ltda	CHL	NIA		Ownership		UnitedHealth Group Incorporated	N	
		00000					Servicios Médicos Santa María Ltda	CHL	NI A	Sociedad de Inversiones Santa María SpA	Ownership		UnitedHealth Group Incorporated	N	
		00000					Servicios Médicos Santa María Ltda.	CHL	NIA	Clínica Santa María S.p.A.	Ownership	1.000	UnitedHealth Group Incorporated	N	
		00000					Servicios Médicos Vespucio Ltda.	CHL	NI A	Saden S.A.	Ownership	1.000	UnitedHealth Group Incorporated	N	
		00000					Servicios Médicos Vespucio Ltda.	CHL	NIA	Clínica Vespucio S.A.	Ownership		UnitedHealth Group Incorporated	N	
		00000	58-1978974				SHC Atlanta, LLC	DE	NI A	Surgical Health, LLC	Ownership		UnitedHealth Group Incorporated	N	
			58-2013443				SHC Austin, Inc.	GA	NI A	Surgical Health, LLC	Ownership	100.000	UnitedHealth Group Incorporated	N	
			58-2062812				SHC Hawthorn, Inc.	GA	NIA	Surgical Health, LLC	Ownership	100.000	UnitedHealth Group Incorporated	N	
			58-2101924	,			SHC Melbourne. Inc.	GA		Surgical Health, LLC	Ownership	100.000	UnitedHealth Group Incorporated	N	
			82-3922528				Sierra Dental Plan. Inc.	CA		MCNA Health Care Holdings. LLC	Ownership	100.000	UnitedHealth Group Incorporated	N	
			02-0922020				STELLA DENLAI FIAN, INC.	UA		month lical till valle motullings, LLU	Umilei Sili P		John teunearth droup meorporated	<u></u>	

1	2	3	4	5	6	7	8	9	10	11	12	13	14	15	16
·	-	Ũ		Ũ	Ũ		C C	Ŭ	10		Type	lf		10	10
											of Control	Control			
											(Ownership,	is		ls an	
						Name of Securities			Relation-		Board.	Owner-		SCA	
						Exchange		Domi-	ship		Management,	ship		Filina	
		NAIO				5	Namasaf							5	
0		NAIC	10	Endered		if Publicly Traded	Names of	ciliary	to	Disc atta O a star lla d has	Attorney-in-Fact,	Provide	Litting at a Countrality of	Re-	
Group		Company	ID	Federal	011/	(U.S. or	Parent, Subsidiaries	Loca-	Reporting	Directly Controlled by	Influence,	Percen-	Ultimate Controlling	quired?	+
Code	Group Name	Code	Number	RSSD	CIK	International)	Or Affiliates	tion	Entity	(Name of Entity/Person)	Other)	tage	Entity(ies)/Person(s)	(Y/N)	
0707		74400	04.0704000				Sierra Health and Life Insurance Company,	N B/				100,000			
0707 Un	nitedHealth Group Incorporated	71420	94-0734860 88-0200415				Inc Sierra Health Services, Inc.	NV NV	IA NIA	Sierra Health Services, Inc UnitedHealthcare, Inc.	Ownership Ownership		UnitedHealth Group Incorporated UnitedHealth Group Incorporated	N	
			88-0200415				Sierra Health-Care Options. Inc.	NV	NIA	Sierra Health Services, Inc.	Ownership	100.000	UnitedHealth Group Incorporated	N	
			88-0385705				Sierra Home Medical Products, Inc.	NV	NIA	Sierra Health Services, Inc.	Ownership		UnitedHealth Group Incorporated	N	
			88-0264562				Sierra Nevada Administrators, Inc.	NV	NIA	Sierra Health Services, Inc.	Ownership		UnitedHealth Group Incorporated	N	
			00 0204002				Sistema de Administración Hospitalaria S.A.C.								
								PER	NIA	Pacífico S.A. Entidad Prestadora de Salud	Ownership	99.870	UnitedHealth Group Incorporated	Ν	
			82-1485491				SJ East Campus ASC, LLC	CO	NIA	SCLHS-SCA Holdings, LLC	Ownership	51.000	UnitedHealth Group Incorporated	N]
			20-1004228				Small Business Insurance Advisors, Inc.	TX	NIA	USHEALTH Group, Inc.	Ownership.		UnitedHealth Group Incorporated	N	
							Sobam — Centro Médico Hospitalar S.A.	BRA	NI A	Santa Helena Assistência Médica S.A.	Ownership		UnitedHealth Group Incorporated	N	
					1					Centro Médico Hospitalar Pitangueiras Ltda				1	1
		00000					Sobam — Centro Médico Hospitalar S.A	BRA	NI A		Ownership		UnitedHealth Group Incorporated	N	
		00000	98-1453235				Sociedad de Inversiones Santa María SpA	CHL	NI A	Clínica Santa María S.p.A	Ownership		UnitedHealth Group Incorporated	N	
		00000	98-1453235				Sociedad de Inversiones Santa María SpA	CHL	NI A	Clínica Dávila y Servicios Médicos S.p.A.	Ownership		UnitedHealth Group Incorporated	N	
		00000	46-0729622				Solstice Administration Services, Inc	FL	NI A	Solstice Benefits, Inc	Ownership	100.000	UnitedHealth Group Incorporated	N	
		00000	30-0760846				Solstice Administrators of Alabama, Inc	AL	NI A	Solstice Administration Services, Inc	Ownership	100.000	UnitedHealth Group Incorporated	N	
		00000	35-2657270				Solstice Administrators of Arizona, Inc.	AZ	NIA	Solstice Administration Services, Inc	Ownership	100.000	UnitedHealth Group Incorporated	N	
		00000	32-0392448				Solstice Administrators of Missouri, Inc	MO	NI A	Solstice Administration Services, Inc	Ownership	100.000	UnitedHealth Group Incorporated	N	
							Solstice Administrators of North Carolina,								
		00000	30-0756426				Inc	NC	NIA	Solstice Administration Services, Inc	Ownership		UnitedHealth Group Incorporated	N	
			90-0880348				Solstice Administrators of Texas, Inc.	TX	NIA	Solstice Administration Services, Inc.	Ownership		UnitedHealth Group Incorporated	N	
		00000	26-4839323 20-4815388				Solstice Administrators, Inc Solstice Benefit Services, Inc.	CA FL	NIA NIA	Solstice Administration Services, Inc Specialty Benefits, LLC	Ownership Ownership		UnitedHealth Group Incorporated UnitedHealth Group Incorporated	N	
0707 Un	nitedHealth Group Incorporated		14-1917982				Solstice Benefits. Inc.	FL	IA	Specialty Benefits, LLC	Ownership		UnitedHealth Group Incorporated	N	
	nitedHealth Group Incorporated		27-1395245				Solstice Health Insurance Company	FL	IA	Specialty Benefits, LLC	Ownership	100.000	UnitedHealth Group Incorporated	N	
	nitedHealth Group Incorporated		30-1200533				Solstice Healthplans of Arizona, Inc.	AZ	IA	Solstice Administration Services, Inc	Owner ship	100.000	UnitedHealth Group Incorporated	N	
		00000	35-2709791				Solstice Healthplans of Colorado, Inc.		IA	Solstice Administration Services, Inc.	Ownership	100.000	UnitedHealth Group Incorporated	N	
			46-1042329				Solstice Healthplans of New Jersey, Inc.	NJ	NIA	Solstice Benefits, Inc.	Ownership	100.000	UnitedHealth Group Incorporated	N	
0707 Un	nitedHealth Group Incorporated		30-1190514				Solstice Healthplans of Ohio, Inc.	OH	IA	Solstice Administration Services, Inc.	Ownership	100.000	UnitedHealth Group Incorporated	N	
			32-0583241				Solstice Healthplans of Tennessee, Inc.	TN	NIA	Solstice Administration Services, Inc.	Ownership	100.000	UnitedHealth Group Incorporated	N	
0707 Un	itedHealth Group Incorporated	16892	36-4935990				Solstice Healthplans of Texas, Inc.	TX	IA	Solstice Administration Services, Inc.	Ownership	100.000	UnitedHealth Group Incorporated	N	
		00000	46-3786700				Solstice Healthplans, Inc.	FL	IA	Solstice Benefits, Inc.	Ownership		UnitedHealth Group Incorporated	N	
0707 Un	nitedHealth Group Incorporated	16790	26-2699505				Solstice of Illinois, Inc	IL	IA	Solstice Administration Services, Inc.	Ownership	100.000	UnitedHealth Group Incorporated	N	
		00000	32-0545152				Solstice of Minnesota, Inc	MN	NI A	Solstice Administration Services, Inc	Ownership		UnitedHealth Group Incorporated	N	
		00000	26-1891960				Solstice of New York, Inc	NY	NIA	Solstice Administration Services, Inc	Ownership	100.000	UnitedHealth Group Incorporated	N	
		00000	41-1593424				Solutran, LLC	DE	NIA	Optum Financial, Inc.	Ownership	100.000	UnitedHealth Group Incorporated	N	
		00000	20-8433398				Somerset Outpatient Surgery, L.L.C.	NJ	NIA	SCA-Somerset, LLC	Ownership		UnitedHealth Group Incorporated	N	
		00000					South Arlington Surgical Providers, LLC	TX	NIA	Surgical Care Affiliates, LLC	Influence	0.000	UnitedHealth Group Incorporated	N	
		00000	30-0743767				Southern California Medical Practice Concepts, LLC	CA	NIA	Riverside Electronic Healthcare Resources, Inc.	Ownership.	100.000	United last the Constant Incompared	М	1
			88-0201420				Southwest Medical Associates, Inc.	CA NV	NIA	Sierra Health Services, Inc.	Ownership Ownership	100.000	UnitedHealth Group Incorporated UnitedHealth Group Incorporated	N	·
			38-2609888				Southwest Michigan Health Network Inc.	NV MI	NIA	UnitedHealthcare, Inc.	Ownership	100.000	UnitedHealth Group Incorporated	N	
			36-4369359				Southwest Surgery Center, LLC		NIA	SCA-Mokena. LLC	Ownership		UnitedHealth Group Incorporated	N	
							Southwest Surgical Center, LLC	MN	NIA	WestHealth JV Holdings, LLC	Ownership	51.000	UnitedHealth Group Incorporated	N	1
			75-2516426				Space Coast Surgical Center, Ltd.	FL	NIA	SCA Rock ledge JV, LLC	Ownership	52.191	UnitedHealth Group Incorporated	N	1
			75-2516426				Space Coast Surgical Center, Ltd.	FL	NIA	Endoscopy Center Affiliates, Inc.	Ownership	0.889	UnitedHealth Group Incorporated	N	1
			57-0953005				Spartanburg Surgery Center, LLC	SC	NIA	SCA-Spartanburg Holdings, LLC	Ownership		UnitedHealth Group Incorporated	N	2
		00000	55-0790742				Specialists in Urology Surgery Center, LLC	FL	NIA	SCA Specialists of Florida, LLC	Ownership	100.000	UnitedHealth Group Incorporated	N	
		00000	25-1868213				Specialized Pharmaceuticals, Inc.	PA	NI A	QoL Acquisition Holdings Corp	Ownership	100.000	UnitedHealth Group Incorporated	N	
		00000	41-1921983				Specialty Benefits, LLC	DE	NIA	United HealthCare Services, Inc.	Ownership	100.000	UnitedHealth Group Incorporated	N	
		00000	20-1494993				Specialty Billing Solutions, LLC	CO	NI A	Pinnacle III, LLC	. Ownership	100.000	UnitedHealth Group Incorporated	N	
		00000	20-3412545				Specialty Surgical Center, LLC	NJ	NIA	SCA-Sparta, LLC	Ownership		UnitedHealth Group Incorporated	N	
		00000	71-0886811				Spectera of New York, IPA, Inc.	NY	NI A	Spectera, Inc.	Ownership		UnitedHealth Group Incorporated	N	

1	2	3	4	5	6	7	8	Q	10	11	12	13	14	15	16
	2	5	-	5	0	1	0	3	10	11	Type	lf	17	10	10
											of Control	Control			
												-		1	
									D 1 1		(Ownership,	is		ls an	
						Name of Securities		. .	Relation-		Board,	Owner-		SCA	
						Exchange		Domi-	ship		Management,	ship		Filing	
-		NAIC				if Publicly Traded	Names of	ciliary	to		Attorney-in-Fact,	Provide		Re-	
Group		Company	ID	Federal		(U.S. or	Parent, Subsidiaries	Loca-	Reporting	Directly Controlled by	Influence,	Percen-	Ultimate Controlling	quired?	
Code	Group Name	Code	Number	RSSD	CIK	International)	Or Affiliates	tion	Entity	(Name of Entity/Person)	Other)	tage	Entity(ies)/Person(s)	(Y/N)	*
		00000	52-1260282				Spectera, Inc	MD	NIA	Specialty Benefits, LLC	Ownership	100.000	UnitedHealth Group Incorporated	N	
			20-4615218				Sports and Spinal Physical Therapy, Inc	DC	NI A	Orthology Inc.	Ownership	100.000	UnitedHealth Group Incorporated	N	
		00000	62-1770924				SRPS, LLC	DE	NIA	Progressive Enterprises Holdings, Inc	Ownership	100.000	UnitedHealth Group Incorporated	N	
		00000	75 0004400				St. Cloud Outpatient Surgery, Ltd., a	141				47.074			~
		00000	75-2201400				Minnesota Limited Partnership	MN	NIA NIA	St. Cloud Surgical Center, LLC	Ownership	17.371	UnitedHealth Group Incorporated	N	2
		00000	41-1348916				St. Cloud Surgical Center, LLC St. Louis Cardiovascular Institute, LLC	DE MO	NIA NIA	Surgery Center Holding, LLC SCA-St. Louis Holdings, LLC	Ownership Ownership	100.000 51.000	UnitedHealth Group Incorporated UnitedHealth Group Incorporated	N	
			61-1754451				St. Louis Specialty Surgical Center, LLC	MO	NIA	SCA-St. Louis Holdings, LLC	Ownership	51.000	UnitedHealth Group Incorporated	N	
			85-2023852				Stonegate JV Partners, LLC	TX	NIA	SCA Stonegate Holdings, LLC	Ownership		UnitedHealth Group Incorporated	N	
			20-1211544				Stonegate Surgery Center, L.P.	TX	NIA	Stonegate JV Partners. LLC	Ownership	51.000	UnitedHealth Group Incorporated	N	
			20-1211544				Stonegate Surgery Center, L.P.	TX	NIA	SCA Stonegate Holdings, LLC	Ownership	12.335	UnitedHealth Group Incorporated	N	
[control and a going control , Entire			SCA Specialty Holdings of Connecticut, LLC					1
			47-4990107				Summer Street ASC, LLC	CT	NIA		Ownership		UnitedHealth Group Incorporated	N	2
			06-1082848				SunSurgery, LLC	DE	NIA	Surgical Care Affiliates, LLC	Ownership	100.000	UnitedHealth Group Incorporated	N	
			82-5164277				Surgery Center at Cherry Creek, LLC	CO	NIA	SCA-Denver Physicians Holdings, LLC	Ownership	100.000	UnitedHealth Group Incorporated	N	
			85-4085692				Surgery Center at Cottonwood, LLC	UT	NI A	SCA Cottonwood Holdings, LLC	Ownership	55.000	UnitedHealth Group Incorporated	N	
		00000	85-4085559				Surgery Center at Grove Creek, LLC	UT	NI A	SCA Grove Creek Holdings, LLC	Ownership		UnitedHealth Group Incorporated	N	
			82-5207693				Surgery Center at Kissing Camels, LLC	CO	NIA	SCA-Kissing Camels Holdings, LLC	Ownership	68.600	UnitedHealth Group Incorporated	N	
			85-4070407				Surgery Center at South Ogden, LLC	UT	NI A	SCA South Ogden Holdings, LLC	Ownership		UnitedHealth Group Incorporated	N	
			81-3129674				Surgery Center at St. Vincent, LLC	0R	NI A	Providence & SCA On-Campus Holdings, LLC	Ownership	57.700	UnitedHealth Group Incorporated	N	2
		00000	62-1739361				Surgery Center Holding, LLC	DE	NI A	Surgical Care Affiliates, LLC	Ownership		UnitedHealth Group Incorporated	N	
			62-1509341				Surgery Center of Boca Raton, Inc	FL	NI A	Surgical Health, LLC	Ownership	100.000	UnitedHealth Group Incorporated	N	
			63-1214140				Surgery Center of Colorado Springs, LLC	DE		SC Affiliates, LLC	Ownership	100.000	UnitedHealth Group Incorporated	N	
			42-1166764				Surgery Center of Des Moines, LLC	DE	NIA	Surgery Center Holding, LLC	Ownership	100.000	UnitedHealth Group Incorporated	N	
		00000	72-1349752				Surgery Center of Easton, LLC	DE	NI A	SC Affiliates, LLC	Ownership	100.000	UnitedHealth Group Incorporated	N	
			63-1212213				Surgery Center of Ellicott City, Inc.	DE	NIA	SC Affiliates, LLC	Ownership	100.000	UnitedHealth Group Incorporated	N	
			20-1733152				Surgery Center of Fairfield County, LLC	DE DE	NIA NIA	SCA-Connecticut Partners, LLC SC Affiliates, LLC	Ownership		UnitedHealth Group Incorporated	N	2
		00000	62-1179539 62-1179537				Surgery Center of Lexington, LLC	DE	NIA	SC Affiliates, LLC	Ownership Ownership	49.000	UnitedHealth Group Incorporated UnitedHealth Group Incorporated	N	2
			63-1231944				Surgery Center of Louisville, LLC Surgery Center of Maui, LLC	DE	NIA NIA	SC Affiliates, LLC	Ownership	100.000	UnitedHealth Group Incorporated UnitedHealth Group Incorporated	NN	
			83-2600045				Surgery Center of Mt. Scott. LLC	OR	NIA	Providence & SCA Off-Campus Holdings, LLC	Ownership	51.000	UnitedHealth Group Incorporated	N	2
			63-1194204				Surgery Center of Muskogee, LLC	DE	NIA	SC Affiliates, LLC	Ownership	100.000	UnitedHealth Group Incorporated	N	4
			11-3701564				Surgery Center of Rockville, L.L.C.	MD	NIA	SCA-Rockville. LLC	Ownership	59.000	UnitedHealth Group Incorporated	N	
			63-1212214				Surgery Center of Southern Pines, LLC	DE	NIA	Surgery Center Holding, LLC	Ownership	100.000	UnitedHealth Group Incorporated	N	
			82-3448050				Surgery Center of The Woodlands, LLC	ТХ	NIA	SCA-Woodlands Holdings, LLC	Ownership	54.790	UnitedHealth Group Incorporated	N	1
							Surgery Center of Wilmington Properties, LLC			5,					
								NC	NIA	Surgery Center of Wilmington, LLC	Ownership		UnitedHealth Group Incorporated	N	
							Surgery Centers of Des Moines, Ltd., an Iowa								
		00000	36-3562598				Limited Partnership	IA	NIA	Surgery Center of Des Moines, LLC	Ownership		UnitedHealth Group Incorporated	N	
		00000	68-0282268				Surgery Centers-West Holdings, LLC	DE	NIA	Surgical Care Affiliates, LLC	Ownership	100.000	UnitedHealth Group Incorporated	N	
			20-8922307				Surgical Care Affiliates, LLC	DE	NI A	SCAI Holdings, LLC	Ownership	100.000	UnitedHealth Group Incorporated	N	
			46-2971080				Surgical Care Partners of Melbourne, LLC	DE		SHC Melbourne, Inc	Ownership		UnitedHealth Group Incorporated	N	
			75-1925497				Surgical Caregivers of Fort Worth, LLC	TX		Surgical Care Affiliates, LLC	Influence	0.000	UnitedHealth Group Incorporated	N	
		00000	. 63-1251243				Surgical Center of Greensboro, LLC	NC	NIA	NSC Greensboro, LLC	Ownership	35.716	UnitedHealth Group Incorporated	N	2
		00000	00.070000/				Surgical Center of South Jersey, Limited					04 500			_
		00000	22-2709324				Partnership	NJ	NI A	SCA-South Jersey, LLC	Ownership		UnitedHealth Group Incorporated	N	2
		00000	00.0700004				Surgical Center of South Jersey, Limited	N. I	MI A	SC Affiliates 110	Quanavah i a	E 000	Unitadlanith Constructions and		_
		00000	22-2709324				Partnership Surgical Center of Tuscaloosa Holdings, LLC .	NJ	NIA NIA	SC Affiliates, LLC Surgical Care Affiliates, LLC	Ownership Ownership	5.886 100.000	UnitedHealth Group Incorporated UnitedHealth Group Incorporated	N	2
			65-1321064				Surgical Eye Experts, LLC	AL		Reliant Medical Group, Inc.	Ownership	100.000	UnitedHealth Group Incorporated	N	1
			83-3113263				Surgical Eye Experts, LLC Surgical Health Of Orlando, LLC		NIA NIA	Surgical Health, LLC	Ownership	79.802	UnitedHealth Group Incorporated	N	
			58-1941168				Surgical Health, LLC		NIA	Surgical Care Affiliates, LLC	Ownership	100.000	UnitedHealth Group Incorporated	N	
			27-0168681				Surgical Hospital Holdings of Oklahoma, LLC	DE DE	NIA	SCA Surgery Holdings, LLC	Ownership	100.000	UnitedHealth Group Incorporated	N.	
		00000	84-4983977				Surgical Management Solutions. LLC	DE	NIA	SC Affiliates. LLC	Ownership	100.000	UnitedHealth Group Incorporated	N	1
[

Group	2	3	4	5	ю	/	8	9	10	11	12 Type	13 If	14	15	16
															1
											of Control	Control			
											(Ownership,	is		ls an	
					N	Name of Securities			Relation-		Board.	Owner-		SCA	
					1	Exchange		Damai						Filing	
						J		Domi-	ship		Management,	ship		5	
		NAIC				if Publicly Traded	Names of	ciliary	to		Attorney-in-Fact,	Provide		Re-	
0		Company	ID	Federal		(U.S. or	Parent, Subsidiaries	Loca-	Reporting	Directly Controlled by	Influence,	Percen-	Ultimate Controlling	quired?	
Code	Group Name	Code	Number	RSSD	CIK	International)	Or Affiliates	tion	Éntity	(Name of Entity/Person)	Other)	tage	Entity(ies)/Person(s)	'(Y/N)	*
	••••	00000	64-0629000		•		Surgicare of Jackson, LLC	DE	NIA	Surgery Center Holding, LLC	Ownership	100.000	UnitedHealth Group Incorporated	N	1
			04 0020000				Surgicare of Jackson, Ltd., a Mississippi	UL		ourgery center norunny, EEC	owner arrp	100.000			
		00000	75-2162993				Limited Partnership	MS	NIA	Surgicare of Jackson, LLC	Ownership	40.000	UnitedHealth Group Incorporated	N	
		00000	75-2287141				Surgicare of Joliet, Inc.	IL	NI A	Surgery Center Holding, LLC	Ownership	100.000	UnitedHealth Group Incorporated	N	
			75-2501191				Surgicare of La Veta, Inc	CA	NIA	Surgery Centers-West Holdings, LLC	Ownership	100.000	UnitedHealth Group Incorporated	N	
							Surgicare of La Veta, Ltd., a California								
		00000	75-2507129				Limited Partnership	CA	NI A	Beach Surgical Holdings III, LLC	Ownership	30.666	UnitedHealth Group Incorporated	N	
			41-1437636				Surgicare of Minneapolis, LLC	DE	NI A	Surgery Center Holding, LLC	Ownership	100.000	UnitedHealth Group Incorporated	N	
							Surgicare of Minneapolis, Ltd., a Minnesota								
I			41-1624905				Limited Partnership	MN	NIA	Surgicare of Minneapolis, LLC	Ownership	21.622	UnitedHealth Group Incorporated	N	2
		00000	75-2459713				Surgicare of Mobile, LLC	DE	NIA	Surgery Center Holding, LLC	Ownership	100.000	UnitedHealth Group Incorporated	N	1
1			75-2459715				Surgicare of Mobile, Ltd.	AL		Surgicare of Mobile, LLC	Ownership	20.000	UnitedHealth Group Incorporated	N	
			75-2448926				Surgicare of Oceanside, Inc.			Surgery Center Holding, LLC	Ownership	100.000	UnitedHealth Group Incorporated	N	····· · · · · · · · · · · · · · · · ·
								CA DE							1
			75-2184730				Surgicare of Owensboro, LLC			Surgery Center Holding, LLC	Ownership	100.000	UnitedHealth Group Incorporated	N	
··		00000	75-2200171				Surgicare of Salem, LLC	DE		Surgery Center Holding, LLC	Ownership	100.000	UnitedHealth Group Incorporated	N	
			35-1975122				Surgicare, LLC	IN		SCA-Surgicare, LLC	Ownership	53.684	UnitedHealth Group Incorporated	N	
		00000	95-3329855				Surgicenters of Southern California, Inc	CA	NI A	Surgery Center Holding, LLC	Ownership		UnitedHealth Group Incorporated	N	
			85-0571986				SVHS-SCA Florida JV, LLC	DE	NIA	SCA-Sacred Heart Holdings, LLC	Ownership	51.000	UnitedHealth Group Incorporated	N	
			46-1536748				Symphonix Health Holdings LLC	DE	NI A	United HealthCare Services, Inc.	Ownership	100.000	UnitedHealth Group Incorporated	N	
							.,			HealthCare Partners Affiliates Medical					
			93-1172065				Talbert Medical Group, P.C.	CA	NIA	Group	Ownership	_100.000	UnitedHealth Group Incorporated	N	1
			47-4751035				TeamMD Holdings. Inc.	DE	NIA	AmeriChoice Corporation	Ownership	100.000	UnitedHealth Group Incorporated	N	
			47-4850893				TeamMD Torutings, Inc.	DE	NIA	TeamMD Holdings. Inc.	Ownership	100.000	UnitedHealth Group Incorporated	N	
									NIA						
		00000	35-2584893				TeamMD Physicians of Texas, Inc	TX		TeamMD Holdings, Inc.	Ownership	100.000	UnitedHealth Group Incorporated	N	
		00000	42-1446216				TeamMD Physicians, P.C.	IA	NI A	Physician(s) Owned	Influence	0.000	UnitedHealth Group Incorporated	N	1
			82-1019055				TeamUP Insurance Services, Inc.	CA	NIA	HealthMarkets Insurance Agency, Inc	Ownership	100.000	UnitedHealth Group Incorporated	N	
		00000					Tecnología de Información en Salud S.A	CHL	NI A	Clínica Santa María S.p.A	Ownership	50.000	UnitedHealth Group Incorporated	N	
							Tecnología de Información en Salud S.A.	CHL	NIA	Clínica Dávila y Servicios Médicos S.p.A.	Ownership	50.000	UnitedHealth Group Incorporated	N	
							Texas Health Craig Ranch Surgery Center, LLC								
		00000	38-3897811					TX	NIA	Surgical Care Affiliates, LLC	Influence	0.000	UnitedHealth Group Incorporated	Ν	
							Texas Health Flower Mound Orthopedic Surgery								
		00000	80-0866449				Center, LLC	ТΧ	NIA	Surgical Care Affiliates, LLC	Influence	0.000	UnitedHealth Group Incorporated	N	
			00-0000443				Texas Health Orthopedic Surgery Center	1 ^		Surgical vale Allillates, LLC					
1		00000	01 4077040					ТХ	NUA	Surgical Care Affiliates 110	Influence	0.000	United Haalth Crays Incorporated	N	1
			81-4977249				Alliance, LLC		NIA	Surgical Care Affiliates, LLC			UnitedHealth Group Incorporated	IV	·
			82-2296081				Texas Health Surgery Center Alliance, LLC	TX		Surgical Care Affiliates, LLC	Influence	0.000	UnitedHealth Group Incorporated	N	
		00000	82-1307876				Texas Health Surgery Center Bedford, LLC	TX	NIA	Surgical Care Affiliates, LLC	Influence		UnitedHealth Group Incorporated	N	
							Texas Health Surgery Center Chisholm Trail,							1	
		00000	85-1225852				LLC	TX		Surgical Care Affiliates, LLC	Influence		UnitedHealth Group Incorporated	N	
			83-1085415				Texas Health Surgery Center Irving, LLC	TX	NIA	Surgical Care Affiliates, LLC	Influence	0.000	UnitedHealth Group Incorporated	N	
							Texas Health Surgery Center Las Colinas, LLC			,					
		00000	83-0781259				Let Let an ourgory conten Las continuo, Leo	TX	NIA	Surgical Care Affiliates, LLC	Influence	0.000	UnitedHealth Group Incorporated	N	
							Texas Health Surgery Center Preston Plaza,			salgisal outo Allinatos, LLO			and contract of oup moor por accounter and	······	
1		00000	20-3991622				LLC	ТХ	NIA	Surgical Care Affiliates, LLC	Influence	0.000	UnitedHealth Group Incorporated	N	
														IV	
		00000	47-4425996				Texas Health Surgery Center Rockwall, LLC	TX	NI A	Surgical Care Affiliates, LLC	Influence	0.000	UnitedHealth Group Incorporated	N	
							Texas Health Surgery Center Southwest Fort								
		00000	84-3814490				Worth, LLC	TX	NI A	Surgical Care Affiliates, LLC	Influence	0.000	UnitedHealth Group Incorporated	N	
			83-1464243				Texas Health Surgery Center Waxahachie, LLC _	TX	NI A	Surgical Care Affiliates, LLC	Influence		UnitedHealth Group Incorporated	N	
							Texas Health Surgery Center Willow Park, LLC							1	
			84-1953918				- · · ·	TX	NIA	Surgical Care Affiliates, LLC	Influence	0.000	UnitedHealth Group Incorporated	N	
I			52-1468699				The Advisory Board Company	DE		OptumInsight, Inc.	Ownership	_100.000	UnitedHealth Group Incorporated	N	
0707 Un	itedHealth Group Incorporated	61832	52-0676509				The Chesapeake Life Insurance Company	OK	IA	HealthMarkets Group, Inc.	Ownership	100.000	UnitedHealth Group Incorporated	N	1
			91-0214500				The Everett Clinic, PLLC	WA		Everett Physicians, Inc. P.S.	Ownership	100.000	UnitedHealth Group Incorporated	N	1
							The Eye Surgery Center of the Carolinas, L.P.	וות					on concartin or oup moor por ateu		· · · · · · · · · · · · · · · · · · ·
		00000	00 5560707				The Lye ourgery center of the carolinas, L.P.	NC	NU A	Purseau Center of Coutors Disc. 110	Ownership	00,000	Initadiaa the Oracia to constant	A1	_
<u> </u>		00000	20-5562797					NC	NI A	Surgery Center of Southern Pines, LLC	Ownership	20.000	UnitedHealth Group Incorporated	N	

1	2	3	4	5	6	7	8	0	10	11	12	13	14	15	16
1	2	5	4	5	0	1	8	9	10	11	Type	15	14	15	10
											of Control	Control			
											(Ownership,	is		ls an	L
						Name of Securities			Relation-		Board,	Owner-		SCA	
						Exchange		Domi-	ship		Management,	ship		Filing	
		NAIC				if Publicly Traded	Names of	ciliary	to		Attorney-in-Fact,	Provide		Re-	,
			15	–											
Group	- ··	Company	ID	Federal		(U.S. or	Parent, Subsidiaries	Loca-	Reporting	Directly Controlled by	Influence,	Percen-	Ultimate Controlling	quired	
Code	Group Name	Code	Number	RSSD	CIK	International)	Or Affiliates	tion	Entity	(Name of Entity/Person)	Other)	tage	Entity(ies)/Person(s)	(Y/N)) *
			56-1970224				The Lewin Group, Inc.	NC	NI A	Optum Public Sector Solutions, Inc.	Ownership		UnitedHealth Group Incorporated	N	
							The Outpatient Surgery Center of Hilton Head,								
			61-1409045				LLC	SC	NI A	SCA-Hilton Head, LLC	Ownership	20.000	UnitedHealth Group Incorporated	N	
			83-1192367				The Polyclinic MSO, LLC	DE	NIA	Collaborative Care Holdings, LLC	Ownership	80.100	UnitedHealth Group Incorporated	N	
			91-0369070				The Polyclinic, PLLC	WA	NIA	Polyclinic Holdings, P.C.	Ownership	100.000	UnitedHealth Group Incorporated	N	1
			72-1349755				The Surgery Center of Easton, L.P.	TN	NI A	Surgery Center of Easton, LLC	Ownership		UnitedHealth Group Incorporated	N	2
		00000	06-1552689				The Surgical Center of Connecticut, LLC	CT	NIA	SCA-Main Street. LLC	Ownership	20.936	UnitedHealth Group Incorporated	N	2
			00 1002000				The Surgical Center of the Treasure Coast,				owner on p				
		00000	37-1446353				L.L.C.	FL	NIA	SCA-St. Lucie. LLC	Ownership	51.000	UnitedHealth Group Incorporated	N	
			26-1579919				Thomas Johnson Surgery Center, LLC	FL	NIA	SCA-St. Lucie, LLC	Ownership	60.000	UnitedHealth Group Incorporated	N	
			25-1825549					MD DE	NIA NIA	AmeriChoice Corporation	Ownersnip Ownership	100.000	UnitedHealth Group Incorporated	N	
							Three Rivers Holdings, Inc.							N	
			63-1194203				Three Rivers Surgical Care, L.P.	TN	NI A	Surgery Center of Muskogee, LLC	Ownership		UnitedHealth Group Incorporated	N	
			63-1194203				Three Rivers Surgical Care, L.P	TN	NI A	Muskogee Surgical Investors, LLC	Ownership		UnitedHealth Group Incorporated	N	
			59-3143128				Tmesys, LLC	FL	NI A	PMSI Holdings, LLC	Ownership		UnitedHealth Group Incorporated	N	
										Esho — Empresa de Serviços Hospitalares					1
			98-1287904				Topimagem Diagnóstico por Imagem Ltda	BRA	NI A	S.A	Ownership		UnitedHealth Group Incorporated	N	
			83-1528858				Trails Edge Surgery Center, LLC	FL	NI A	SCA-Bonita Springs, LLC	Ownership		UnitedHealth Group Incorporated	N	
			46-5482620				Trauma Surgery Affiliates, LLC	TX	NI A	National Surgery Centers, LLC	Ownership		UnitedHealth Group Incorporated	N	
			52-1431155				Travel Express Incorporated	MD	NI A	FrontierMEDEX, Inc.	Ownership		UnitedHealth Group Incorporated	N	
										Treasure Valley Hospital Limited					
		00000	46-2613170				Treasure Valley Emerald Properties, LLC	DE	NIA	Partnership	Ownership		UnitedHealth Group Incorporated	N	
							Treasure Valley Hospital Limited Partnership			· · · · · · · · · · · · · · · · · · ·					
			33-0592165					ID	NIA	Surgical Health, LLC	Ownership	38,495	UnitedHealth Group Incorporated	N	
			30-0226127				Triple Aim Partners Holdings, Inc.	DE	NIA	Optum, Inc.	Ownership	100.000	UnitedHealth Group Incorporated	N	
			84-3719654				Triple Aim Partners, LLC	DE	NIA	Triple Aim Partners Holdings, Inc	Ownership	100.000	UnitedHealth Group Incorporated	N	
0707 United	Health Group Incorporated		47-3788473				Tufts Health Freedom Insurance Company	NH	IA	Tufts Health Freedom Plans, Inc.	Ownership	100.000	UnitedHealth Group Incorporated	N	
	nearth droup moorporated		30-0858646				Tufts Health Freedom Plans, Inc.	DE		United HealthCare Services, Inc.	Ownership		UnitedHealth Group Incorporated	N	
			30-0636646				Tuits nearth Freedom Frans, Inc.		INT A	Surgical Center of Tuscaloosa Holdings, LLC	ownersnip		onitedmeatth Group Incorporated	N	
		00000	00.0074404				Turnelous Ormainel Oration I D	AL	NIA	Surgical center of fuscaloosa Hordings, LLC	0 m m m h i	00,000	In the disc lab. On the Instant and and	N	0
			63-0974161				Tuscaloosa Surgical Center, L.P U.S. Behavioral Health Plan, California				Ownership		UnitedHealth Group Incorporated	N	2
			94-3077084				U.S. Benavioral Health Plan, California	CA	IA	United Behavioral Health	Ownership		UnitedHealth Group Incorporated	N	
										UnitedHealth Group International Finance					
			98-1388279				UHC Finance (Ireland) Unlimited Company	IRL	NI A	(Ireland) Unlimited Company	Ownership	100.000	UnitedHealth Group Incorporated	N	
			41-1913059				UHC International Services, Inc	DE	NI A	UnitedHealth Group Incorporated	Ownership		UnitedHealth Group Incorporated	N	
			95-2931460				UHC of California	CA	IA	United HealthCare Services, Inc	Ownership	100.000	UnitedHealth Group Incorporated	N	
										UnitedHealthcare Global Medical (UK)					1
			98-1103713				UHCG – FZE	ARE	NI A	Limited	Ownership	100.000	UnitedHealth Group Incorporated	N	
			98-1372063				UHCG Holdings (Ireland) Limited	IRL	NI A	United HealthCare Services, Inc.	Ownership		UnitedHealth Group Incorporated	N	
		00000	98-1372064				UHCG Services (Ireland) Limited	IRL	NI A	UHCG Holdings (Ireland) Limited	Ownership	100.000	UnitedHealth Group Incorporated	N	
								1		Polar II Fundo de Investimento em					1
			98-1122490				UHG Brasil Participações S.A.	BRA	NI A	Participações Multiestratégia	Ownership	100.000	UnitedHealth Group Incorporated	N	
L			98-0559902				UHG Holdings UK IV Limited	GBR	NIA	Bordeaux UK Holdings Limited	Ownership	100.000	UnitedHealth Group Incorporated	N	
			98-1249178				UHG Holdings UK V Limited	GBR		UHG Holdings UK IV Limited	Ownership	100.000	UnitedHealth Group Incorporated	N	1
										UnitedHealthcare International VII S.à r.I.					1
			98-1390073				UHG Holdings UK VI Limited	GBR	NIA		Ownership	99.999	UnitedHealth Group Incorporated	N	1
			98-1390073				UHG Holdings UK VI Limited	GBR	NIA	CentrifyHealth, LLC	Ownership.	0.001	UnitedHealth Group Incorporated	N	
			41-1921008				UHIC Holdings, Inc.	DE	NIA	United HealthCare Services. Inc.	Ownership	100.000	UnitedHealth Group Incorporated	N	
			39-1995276				UMR. Inc.	DE	NIA	United HealthCare Services, Inc.	Ownership.	100.000	UnitedHealth Group Incorporated	N	
			98-1444648				Unidad Médica Diagnóstico S.A.		NIA	Colmedica Medicina Prepagada S.A.	Ownership		UnitedHealth Group Incorporated	NN	
			98-1444648 98-1444648				Unidad Médica Diagnostico S.A.	COL	NIA NIA	Banmédica Internacional SpA	Ownership	7.620	UnitedHealth Group Incorporated	N	
	Unalth Crave Incorrectat		98-1444648 52-1996029				Unimerica Insurance Company		NIA	OptumHealth Holdings, LLC			UnitedHealth Group Incorporated	N N	
united united	Health Group Incorporated		22-1990029				Unimerica Insurance Company Unimerica Life Insurance Company of New York	· ₩1	IA	optummeatth Holdings, LLC	Ownership		uniteumeatth Group Incorporated	N	
0707		44500	04 0007440				Unimerica Lite insurance Company of New York	10/				100.000			1
0707 United	Health Group Incorporated		01-0637149					NY	IA	UnitedHealthcare Insurance Company	Ownership		UnitedHealth Group Incorporated	N	
[20-5917714				Unison Health Plan of Delaware, Inc	DE	IA NIA	Three Rivers Holdings, Inc OptumHealth Holdings, LLC	Ownership	100.000	UnitedHealth Group Incorporated UnitedHealth Group Incorporated	N	
		00000	94-2649097				United Behavioral Health	CA			Ownership				

1 2 3 4 5 6 7 6 9 10 11 12 13 14 15 Coop Gauge Mare Code None of Security, Incode Transfer None Noe Security, Incode Transfer None of																
Group Nume Feedball Nume Stand Nume Stand Nume Stand Nume Stand Nume Stand Nume Stand Nume Num Num Num	1	2	3	4	5	6	7	8	9	10	11	12	13	14	15	16
Bits Bits <th< td=""><td></td><td></td><td>-</td><td></td><td>-</td><td>-</td><td></td><td></td><td>-</td><td>-</td><td></td><td></td><td>If</td><td></td><td></td><td>-</td></th<>			-		-	-			-	-			If			-
Normal Normal Particle Numer of Souther by IP-Ality Tables Numer of Southy IP-Ality Tables																
Image: Problem Nume Num Nume Nume												of Control	Control			
Image: Problem Nume Num Nume Nume												(Ownership	is		ls an	
μμλε μμλε <t< td=""><td></td><td></td><td></td><td></td><td></td><td></td><td></td><td></td><td></td><td>Deletion</td><td></td><td></td><td></td><td></td><td></td><td></td></t<>										Deletion						
Barrow Corpo Factors F																
Barry B							Exchange		Domi-	ship		Management.	ship		Filina	
Group Company Description Directly Controlling Minute Controlling Guide frame Directly Controlling Minute Controling Minute Controling Minute<			NAIC					Namos of								
CodeOrang NameCodeNamerRSDCKImmutanianOr AffalasesIonEnd by and linesOthertageEnd the inter	-								,							
Image: constraint of the State of	Group		Company	ID	Federal		(U.S. or	Parent, Subsidiaries	Loca-	Reporting	Directly Controlled by	Influence,	Percen-	Ultimate Controlling	quired?	
Image: constraint of the State of	Code	Group Name	Code	Number	RSSD	CIK	International)	Or Affiliates	tion	Entity	(Name of Entity/Person)	Other)	tage	Entity(ies)/Person(s)	·(Y/N)	*
$ \begin{array}{ c c c c c c c c c c c c c c c c c c c$	0000	Group Hamo	0000	Hambol	TROOD	OIL	internationaly	-	aon	Entry	(Name of Enargh ereen)	outory	ugo		(1/14)	
Image: state in the s																
- -			00000	41-1868911						NI A	United Behavioral Health	Ownership		UnitedHealth Group Incorporated	N	
- -			00000	75-2583080				United Group Reinsurance, Inc.	TCA	NIA	HealthMarkets, LLC	Ownership	100.000	UnitedHealth Group Incorporated	N	
Image: Section of the sectin of the section of the section					3/10132					IND						
$ \begin{array}{ c c c c c c c c c c c c c c c c c c c$				41-1203245	0410102				WIX		on teulearth droup meorporated	owner sin p		on teulearth or oup meet porated		
mark Model M-45807 M-4																
Image: state				30-0318238				Inc	NY	NI A	OptumHealth Care Solutions, LLC	Ownership		UnitedHealth Group Incorporated	N	
Image: state			00000	01-0538317				UnitedHealth Advisors IIC	ME	NIA	United HealthCare Services Inc	Ownership	100 000	UnitedHealth Group Incorporated	N	
Image: Source in the state in the					4665014	0000701766	New Verle Steele Evenence								N	
mm mm<				41-1321939	4000014	0000/31/00	New fork Stock Exchange		UE		Sel 1	Owner ship		United earth Group Incorporated	N	
Image: space of the space interport of the sp									1						1	
Image: space of the space interport of the sp				98-1422474				(Ireland) Unlimited Company	IRL	NIA	UnitedHealthcare Europe S.á r.I.	Ownership	100.000	UnitedHealth Group Incorporated	N	
$ \begin{array}{ c c c c c c c c c c c c c $															N	
Image: Section of the secting of the secting of the secting of t																1
0000 $bit def all flore0000bit def all flore0000bit def all flore00000bit def all flore00000$				41-191/398					UE	NIA	Unitednearth Group Incorporated	owner snip		_ unitedmealth Group Incorporated	N	
1007 b) Index Information 9.000 47-52144 0 0.014ebit Information feed to 1 for a finance fee					1							1			1	1
1007 b) Index Information 9.000 47-52144 0 0.014ebit Information feed to 1 for a finance fee				26-2574977				LLC	DE	NIA	United HealthCare Services. Inc.	Ownership	_100.000	UnitedHealth Group Incorporated	Ν	1
Image: Marking and	0707	UnitedHealth Group Incorporated													N	1
$ \begin{array}{ c c c c c c c c c c c c c c c c c c c$	וסוע	on concartin or oup moor porated	มีปุ1/4	00-0110100						······	on tou hearthoare oervices, Inc.	omioi allip		on tourearth or oup incorporated	·	
Image: Second								UnitedHealthcare Benefits Plan of California								
m model de-44877 m cl (a) (interfailting from the provides, free, inc. Description (0.000) Unitedeal the rage incorporated J.L. D707 Unitedeal the Grap Incorporated 1988 2-268674 Interfailting from the provides, free, inc. Over ship 0.000 Unitedeal the Grap Incorporated N.L. D707 Unitedeal the Grap Incorporated 1988 Interfailting from Grap Incorporated N.L. N.L. N.L. N.L. Over ship 0.000 Unitedeal the Grap Incorporated N.L. D707 Unitedeal the Grap Incorporated 1987 3-268673 Unitedeal the Grap Incorporated N.L. N.			00000	47-3221444					CA	IA	United HealthCare Services, Inc	Ownership	100.000	UnitedHealth Group Incorporated	N	
Image: Constraint of the set intervent of the set								UnitedHealthcare Community Plan of								
b.m.			00000	16 1010775					CA	1.4	United HealthCore Corviosa Inc	Ownership	100,000	UnitedWealth Group Incorporated	N	
D070 Unitedeal the Grage Interported .238 26-268274 <				40-4340773					UA	······ IA	United Healthoare Services, Inc.	ownership		Unitedhearth droup moorporated	N	
Drot Distribution								UnitedHealthcare Community Plan of Georgia,								
0007 bittefest th Grap Incorporated 1223 55-261429 0.000 bittefest th Grap Incorporated 10.000 bittefest th Grap Incorporated 1.000 bittefest th Grap Incorporated		UnitedHealth Group Incorporated		26-2688274				Inc	GA	IA	AmeriChoice Corporation	Ownership		UnitedHealth Group Incorporated	N	
0.007 Unitedes the frage interported 1223 56-261429 0.000 Unitedes the frage interported 10.000 Unitedes the frage interported 10.000 Unitedes the frage interported 10.000 Unitedes the frage interported								UnitedHealthcare Community Plan of Ohio Inc.								
	0707	United Health Crown Incomposed	10000	EC 04E1400				on tourourouro community i fuil of onto, ino.	01	1.4	Three Divers Heldings Inc	Ownership	100,000	United last the Crown Incorrected	N	
0070 Unitedestith Grap Incorported 1111 eli-20081		UnitedHealth Group Incorporated		56-2451429					UH	IA	Inree Rivers Holdings, Inc.	Ownership		United Health Group Incorporated	N	
D070 Unitedetailthare commity Plan, Inc. United								UnitedHealthcare Community Plan of Texas,								
D070 Unitedetailthare commity Plan, Inc. United	0707	UnitedHealth Group Incorporated	11141	91-2008361				L.L.C.	ТХ	IA	Ovations. Inc.	Ownership	100.000	UnitedHealth Group Incorporated	N	
Display Display <t< td=""><td></td><td></td><td></td><td></td><td></td><td></td><td></td><td></td><td></td><td></td><td></td><td></td><td></td><td></td><td>N</td><td></td></t<>															N	
		on tearearth aroup meerperated		00 0204002								owner antp	100.000			
00000 98-119879 Unitedeal there surges 5, 7, 1. UK NA Bordeaux (K biolings II Linited Onership. 100.000 Unitedeal there surges 5, 7, 1. NA 00000 98-119879 Unitedeal there solves and Linited DA NA Decessar (K biolings II Linited Onership. 100.000 Unitedeal there solves and Linited DA 00000 98-1192201 Unitedeal there solves and Linited DA DA Decessar (K biolings II Linited Decessar (K biolings II Linited Decessar (K biolings II Linited) Decessar (K bi																
									CHN			Ownership	100.000		N	
			00000	98-1199879				UnitedHealthcare Europe S.á r.l.	LUX	NIA	Bordeaux UK Holdings II Limited	Ownership	100.000	UnitedHealth Group Incorporated	N	
Jord Best State Unitedeal there insurance Company of Meerica Set State NIA Unitedeal there insurance Company of Meerica Set State NIA Unitedeal there insurance Company of Meerica Set State NIA Unitedeal there insurance Company of Meerica Set State NIA Unitedeal there insurance Company of Meerica Set State NIA Unitedeal there insurance Company of Meerica NIA NIA Unitedeal there insurance Company of Meerica NIA								UnitedHealthcare Global Canada Limited					100 000		N	
				30-1104423							on teuleartheare international i D.v.	ownership	100.000		· ······	
L0707 UnitedRealth Group Incorporated .79413 38-2738571 UnitedRealth Group Incorporated .N. L0707 UnitedRealth Group Incorporated								UnitedHealthcare Global Medical (UK) Limited								
				98-1029201					GBR	NI A	UnitedHealthcare International B.V.	Ownership	100.000	UnitedHealth Group Incorporated	N	
	0707	UnitedHealth Group Incorporated	79413	36-2739571	1			UnitedHealthcare Insurance Company	CT	IA	UHIC Holdings, Inc.	Ownership	100.000	UnitedHealth Group Incorporated	N	1
0707 UnitedHealth Group Incorporated													1	interest and a star interportated		1
	0707		045.00					on teuneartheare insurance company of America				a	100.000			
		UnitedHealth Group Incorporated	84549	38-2044243					IL	IA	Symphonix Health Holdings LLC	Uwnersnip	100.000	UnitedHealth Group Incorporated	. N	
					1			UnitedHealthcare Insurance Company of				1			1	1
	0707	UnitedHealth Group Incorporated	60318	36-3800349	1			Illinois	IL	IA	UnitedHealthcare Insurance Company	Ownership	100.000	UnitedHealth Group Incorporated	N	1
L0707 UnitedHealth Group Incorporated .60093 11-3283886									· · · · · · · · · · · · · · · · · · ·				1	interest and a star interportated interest		1
unitedHealth Group Incorporated 12231 20-1902768 unitedHealthcare Insurance Company of the River Valley IL IA UnitedHealthcare, Inc. 0wnership. 100.000 UnitedHealth Group Incorporated 00000 98-1372065 Activity Company <td>0707</td> <td></td> <td>00000</td> <td>11 0000000</td> <td></td> <td></td> <td></td> <td></td> <td>AP7</td> <td></td> <td></td> <td>a</td> <td>100.000</td> <td></td> <td></td> <td></td>	0707		00000	11 0000000					AP7			a	100.000			
	0707	UnitedHealth Group Incorporated		11-3283886					NY	IA	UnitedHealthcare Insurance Company	Uwnership		UnitedHealth Group Incorporated	. N	
					1			UnitedHealthcare Insurance Company of the				1			1	1
Image: Second	0707	UnitedHealth Group Incorporated	12231	20-1902768	1				1	IA	UnitedHealthcare Inc	Ownership	100 000	UnitedHealth Group Incorporated	N	1
		sector and a sup monporator							···· · · · · · · · · · · · · · · · · ·	······	an combut thour o, the.	•				1
															. N	
				86-0618309				UnitedHealthcare Integrated Services. Inc.		IA	Ovations, Inc.	Ownership		UnitedHealth Group Incorporated	N	
									DF	NIA					N	
															R	
		·													N	
								UnitedHealthcare International II S.á r.l		NIA		Ownership			. N	
			00000	98-1340853				UnitedHealthcare International III B V	NLD	NIA	UnitedHealthcare Europe S.á.r.l.	Ownership	100.000	UnitedHealth Group Incorporated	N	
Long and the set of th															N	1
				30-10/1430				uniteuneartileare internationar inf 3.8 [.].	LUV	NIA		owner anth		on reunearth droup moorporated	· [PL	
					1							1			1	1
				98-1080926				UnitedHealthcare International IV S.á r.I.	LUX	NIA	r.l	Ownership	100.000	UnitedHealth Group Incorporated	N	
UnitedHealthcare International VIII S.à r.I.										NIA						
				00 10/2000							ono i manoo (moranu) om mintou oompany	omioroni p		on tourour or oup moor porated		
I UN MA United Mantheare Internetional V. C. a. I Auroration 100, 000 United Unit								uniteuneartricare international vill S.a.F.I.							I	
			00000	98-1372062					LUX	NI A	UnitedHealthcare International X S.à r.l	Ownership	100.000	UnitedHealth Group Incorporated	. N	

4	0	2	4	-	<u>^</u>	7	â	0	40	44	40	40	44	45	10
1	2	3	4	5	6	/	8	9	10	11	_12	13	14	15	16
											Туре	lf			
											of Control	Control			
											(Ownership,	is		ls an	
						Name of Securities			Relation-		Board,	Owner-		SCA	
								- ·				-			
						Exchange		Domi-	ship		Management,	ship		Filing	
		NAIC				if Publicly Traded	Names of	ciliary	to		Attorney-in-Fact,	Provide		Re-	
Group		Company	ID	Federal		(U.S. or	Parent, Subsidiaries	Loca-	Reporting	Directly Controlled by	Influence.	Percen-	Ultimate Controlling	quired?	?
Code	Group Name	Code	Number	RSSD	CIK	International)	Or Affiliates	tion	Éntity	(Name of Entity/Person)	Other)	tage	Entity(ies)/Person(s)	'(Y/N)	
oouc	Group Marrie	oouc	Number	TROOD	OIX	internationaly	Of Athildes	uon	Entity	UnitedHealthcare International III S.á.r.I.	Outer)	lage	Entry(ics)/i cison(s)	(1/13)	+
		00000	00 4440700					1.1.07		Unitedmearthcare international in S.a.r.i.		100,000			
			98-1443728				UnitedHealthcare International X S.à r.I	LUX	NIA		Ownership		UnitedHealth Group Incorporated	N	
	tedHealth Group Incorporated		86-0207231				UnitedHealthcare Life Insurance Company	¥I	IA	Golden Rule Financial Corporation	Ownership		UnitedHealth Group Incorporated	N	
	tedHealth Group Incorporated		63-0899562				UnitedHealthcare of Alabama, Inc	AL	IA	UnitedHealthcare, Inc	Ownership		UnitedHealth Group Incorporated	N	
	tedHealth Group Incorporated		86-0507074				UnitedHealthcare of Arizona, Inc	AZ	IA	UnitedHealthcare, Inc	Ownership		UnitedHealth Group Incorporated	N	
0707 Un i	tedHealth Group Incorporated	95446	63-1036819				UnitedHealthcare of Arkansas, Inc.	AR	IA	UnitedHealthcare, Inc	Ownership		UnitedHealth Group Incorporated	N	
0707 Un i	tedHealth Group Incorporated		84-1004639				UnitedHealthcare of Colorado, Inc.	CO	IA	UnitedHealthcare, Inc.	Ownership	100.000	UnitedHealth Group Incorporated	N	
0707 Un i	tedHealth Group Incorporated		59-1293865				UnitedHealthcare of Florida, Inc.		IA	UnitedHealthcare, Inc.	Ownership	100.000	UnitedHealth Group Incorporated	N	
	tedHealth Group Incorporated		58-1653544				UnitedHealthcare of Georgia, Inc.	GA	IA	UnitedHealthcare, Inc.	Ownership	100.000	UnitedHealth Group Incorporated	N	
	tedHealth Group Incorporated		36-3280214				UnitedHealthcare of Illinois, Inc.		IA	UnitedHealthcare, Inc.	Ownership	100.000	UnitedHealth Group Incorporated	N	
	tedHealth Group Incorporated		62-1240316				UnitedHealthcare of Kentucky. Ltd.	KY	IA	UnitedHealthcare, Inc.	Ownership	5.828	UnitedHealth Group Incorporated	N	
									IA IA					N N	
	tedHealth Group Incorporated		62-1240316				UnitedHealthcare of Kentucky, Ltd.			United HealthCare Services, Inc.	Ownership		UnitedHealth Group Incorporated	N.	
	tedHealth Group Incorporated		72-1074008				UnitedHealthcare of Louisiana, Inc	LA	IA	UnitedHealthcare, Inc.	Ownership		UnitedHealth Group Incorporated		
	tedHealth Group Incorporated		63-1036817				UnitedHealthcare of Mississippi, Inc	MS	IA	UnitedHealthcare, Inc.	Ownership		UnitedHealth Group Incorporated	N	
	tedHealth Group Incorporated		05-0413469				UnitedHealthcare of New England, Inc	RI	RE	United HealthCare Services, Inc	Ownership		UnitedHealth Group Incorporated	N	
0707 Un i	tedHealth Group Incorporated	13214	26-2697886				UnitedHealthcare of New Mexico, Inc.	NM	IA	UnitedHealthcare Insurance Company	Ownership		UnitedHealth Group Incorporated	N	
0707 Un i	tedHealth Group Incorporated	95085	06-1172891				UnitedHealthcare of New York, Inc	NY	IA	AmeriChoice Corporation	Ownership	100.000	UnitedHealth Group Incorporated	N	
	tedHealth Group Incorporated		56-1461010				UnitedHealthcare of North Carolina, Inc.	NC	IA	UnitedHealthcare, Inc.	Ownership	100.000	UnitedHealth Group Incorporated	N	
	tedHealth Group Incorporated		31-1142815				UnitedHealthcare of Ohio, Inc.	OH	IA	United HealthCare Services, Inc.	Ownership	100.000	UnitedHealth Group Incorporated	N	
	tedHealth Group Incorporated		33-0115166				UnitedHealthcare of Oklahoma, Inc.	OK	IA	United HealthCare Services, Inc.	Ownership	100.000	UnitedHealth Group Incorporated	N	
			93-0938819				UnitedHealthcare of Oregon, Inc.	OR	IA	United HealthCare Services, Inc		100.000	UnitedHealth Group Incorporated	N	
	tedHealth Group Incorporated										Ownership			N	
	tedHealth Group Incorporated		25-1756858				UnitedHealthcare of Pennsylvania, Inc.	PA	IA	Three Rivers Holdings, Inc.	Ownership	100.000	UnitedHealth Group Incorporated	N	
	tedHealth Group Incorporated		35-2674992				UnitedHealthcare of South Carolina, Inc	SC	IA	UnitedHealthcare, Inc.	Ownership		UnitedHealth Group Incorporated	N	
	tedHealth Group Incorporated		95-3939697				UnitedHealthcare of Texas, Inc	TX	IA	UnitedHealthcare, Inc	Ownership		UnitedHealth Group Incorporated	N	
0707 Un i	tedHealth Group Incorporated		52-1130183				UnitedHealthcare of the Mid-Atlantic, Inc	MD	IA	UnitedHealthcare, Inc	Ownership		UnitedHealth Group Incorporated	N	
0707 Un i	tedHealth Group Incorporated	95591	47-0676824				UnitedHealthcare of the Midlands, Inc.	NE	IA	UnitedHealthcare, Inc.	Ownership		UnitedHealth Group Incorporated	N	
0707 Un i	tedHealth Group Incorporated		43-1361841				UnitedHealthcare of the Midwest, Inc	MO	IA	UnitedHealthcare, Inc.	Ownership	100.000	UnitedHealth Group Incorporated	N	
	tedHealth Group Incorporated	95685	86-0875231				UnitedHealthcare of the Rockies, Inc.	UT	IA	United HealthCare Services, Inc.	Ownership	100.000	UnitedHealth Group Incorporated	N	
	tedHealth Group Incorporated		41-1488563				UnitedHealthcare of Utah, Inc.	UT	IA	UnitedHealthcare. Inc.	Ownership	100.000	UnitedHealth Group Incorporated	N	
	tedHealth Group Incorporated		91-1312551				UnitedHealthcare of Washington. Inc.	WA	IA	United HealthCare Services. Inc.	Ownership	100.000	UnitedHealth Group Incorporated	N	
	tedHealth Group Incorporated		39-1555888				UnitedHealthcare of Wisconsin, Inc.		IA	UnitedHealthcare, Inc.	Ownership		UnitedHealth Group Incorporated	N	
	teunearth droup moorporateu		39-1000000				UnitedHealthcare Plan of the River Valley.	#1			owner simp		on teunearth droup moorporated		
0707		05070	00 0070045								a	100,000			
0707 Un i	tedHealth Group Incorporated		36-3379945				Inc.	IL	IA	UnitedHealthcare, Inc.	Ownership		UnitedHealth Group Incorporated	N	
			47-0854646				UnitedHealthcare Service LLC	DE	NIA	UnitedHealthcare Insurance Company	Ownership	100.000	UnitedHealth Group Incorporated	N	
			01-0518346				UnitedHealthcare Specialty Benefits, LLC	ME	NIA	Specialty Benefits, LLC	Ownership		UnitedHealth Group Incorporated	N	
			41-1922511				UnitedHealthcare, Inc	DE	NIA	United HealthCare Services, Inc	Ownership	100.000	UnitedHealth Group Incorporated	. N	
			27-0815205				Unity Health Network, LLC	DE	NI A	Collaborative Care Holdings, LLC	Ownership		UnitedHealth Group Incorporated	N	
			26-4219191				UpFront Insurance Agency, LLC	MN	NI A	Optum Labs, LLC	Ownership	100.000	UnitedHealth Group Incorporated	N	
			83-4657754				Upland Holdings, LLC	CA	NI A	NSC Upland, LLC	Ownership		UnitedHealth Group Incorporated	N	
			33-0812827				Upland Outpatient Surgical Center, L.P	CA.	NIA	Upland Holdings. LLC	Ownership		UnitedHealth Group Incorporated	N	
			26-0382877				Urgent Care Holdings, Inc.		NIA	Optum Clinics Intermediate Holdings, Inc.	Ownership	100.000	UnitedHealth Group Incorporated	N	1
			26-3667220				Urgent Care MSO. LLC		NIA	Urgent Care Holdings, Inc.	Ownership	100.000	UnitedHealth Group Incorporated	N	
			75-2613230				Urology Associates of North Texas, P.L.L.C.		NIA NIA	USMD Affiliated Services	Ownership	100.000	UnitedHealth Group Incorporated	N	
			20-3887008				USHEALTH Academy, Inc.	TX	NI A	USHEALTH Group, Inc.	Ownership		UnitedHealth Group Incorporated	N	
			26-4163593				USHEALTH Administrators, LLC	DE	NI A	USHEALTH Group, Inc.	Ownership		UnitedHealth Group Incorporated	N	
			26-3887598				USHEALTH Advisors, LLC	TX	NI A	USHEALTH Career Agency, Inc	Ownership		UnitedHealth Group Incorporated	N	
			75-2192748				USHEALTH Career Agency, Inc	DE	NIA	USHEALTH Group, Inc	Ownership		UnitedHealth Group Incorporated	N	
		00000	75-2225185				USHEALTH Funding, Inc.	DE	NI A	USHEALTH Group, Inc.	Ownership		UnitedHealth Group Incorporated	N	
			73-1165000				USHEALTH Group, Inc.	DE	NIA	Golden Rule Financial Corporation	Ownership	100.000	UnitedHealth Group Incorporated	Ν	
			20-8048861				USMD Administrative Services, L.L.C.		NIA	USMD Inc.	Ownership		UnitedHealth Group Incorporated	N	
			27-2956222				USMD Affiliated Services	ΤΧ	NIA	USMD Inc.	Ownership	100.000	UnitedHealth Group Incorporated	N	
			27-2803133				USMD Mannatic Services	TX	NIA	WellMed Networks, Inc.	Ownership		UnitedHealth Group Incorporated	N.	
			27-2866866				USMD Holdings, Inc.	DE	NIA	WellMed Medical Management, Inc.	Ownership	100.000	UnitedHealth Group Incorporated	N	
		00000	73-1662763				USMD Hospital at Arlington, L.P.	TX	NI A	MAT-RX DEVELOPMENT, L.L.C.	Ownership		UnitedHealth Group Incorporated	N	

Coop Coop Name Name Name Name	1	2	3	4	5	6	7	8	9	10	11	12	13	14	15	16
Coord Cont Field Name of Souther Description Description Cont		_	-		-	-			-							
Coop Name Coop Name Factor discussion Non- of Section (U.S. or Non- of Section (U.S. or N												of Control	Control			
Image: Source Process P												(Ownership,	is		ls an	
Cost NACC (Sold D rest Free (U.S. memory) Free (U.S. memory) Free (U.S. memory) Free (U.S. memory) Attempts (U.S. memory) Attem							Name of Securities			Relation-		Board,	Owner-		SCA	
Obset Conceptione Descip Conceptione Descip Conceptione Descip							Exchange		Domi-	ship		Management,	ship		Filing	
Dicks Company Company Direct			NAIC				if Publicly Traded	Names of	ciliarv	to		Attornev-in-Fact.	Provide		Re-	
0000 5 Strets 0000 km 5 Strets 1 L 0 Strets 1 L 0 Strets 1 L 1 L 1 L 1 L 1 L 1 L 1 L 1 L 1 L 1 L 1 L 1 L 1 L 1 L 1 L 1 L 1 Strets <t< th=""><th>Group</th><th></th><th>Company</th><th>ID</th><th>Federal</th><th></th><th></th><th>Parent, Subsidiaries</th><th></th><th>Reporting</th><th>Directly Controlled by</th><th></th><th>Percen-</th><th>Ultimate Controlling</th><th>quired?</th><th></th></t<>	Group		Company	ID	Federal			Parent, Subsidiaries		Reporting	Directly Controlled by		Percen-	Ultimate Controlling	quired?	
Bit Monte Bit Monte Bit Monte Clin Del Li, Li Clin Del Li	Code	Group Name	Code	Number	RSSD	CIK	International)	Or Affiliates	tion	Éntity	(Name of Entity/Person)	Other)	tage	Entity(ies)/Person(s)	(Y/N)	*
Bits Bits <th< td=""><td></td><td></td><td>00000</td><td></td><td></td><td></td><td></td><td></td><td>TX</td><td>NIA</td><td></td><td>Ownership</td><td>20.024</td><td></td><td>N</td><td>1</td></th<>			00000						TX	NIA		Ownership	20.024		N	1
Sector Sector USE VIII VIII VIII VIII VIIII VIIII VIIIII VIIIIIIIIIIIIIIIIIIIIIIIIIIIIIIIIIIII											USMD Holdings, Inc					
- -																1
mm mm<																
Image: second															N	
Box Box <td></td> <td></td> <td></td> <td></td> <td></td> <td></td> <td></td> <td></td> <td>DL</td> <td></td> <td></td> <td></td> <td></td> <td></td> <td>N</td> <td></td>									DL						N	
Image: space of the s															N	
m m															N	
Image: space of the sectors																
m model mod															N	
															. N	2
Image: space of the s				47 4149/49		-									N	
m m															NN.	
b DOW P Vivity Healt Dands, Inc. DW All Vivity Healt Dands, Inc. Description 100000 Ditiotect In trage Incerporated A. 00000 42-93878b Pay Journal Line Control Pay Journal Line Control NA N																1
m m										NIA						
m 0000 84-8022 Provint 0000 81-148/21 Program N. Space N. N. <t< td=""><td></td><td></td><td></td><td>. 27-1348358</td><td></td><td></td><td></td><td></td><td></td><td>NIA</td><td></td><td></td><td></td><td></td><td></td><td></td></t<>				. 27-1348358						NIA						
model model <th< td=""><td></td><td></td><td></td><td></td><td></td><td></td><td></td><td></td><td></td><td></td><td></td><td></td><td></td><td></td><td>N</td><td></td></th<>															N	
m m N NIA Straject Orac Influence .0.000 Influence															N	
m 00000 35-348841 ministrative (upta) ent Surgery Carter, LC E NA. Surgery Carter-Net Holding, LC Dearship 100.00 ministrative (upta) entry protected A. m 00000 25-348845 Big and Surgery Carter, LC E. NA. Surgery Carter, HC Dearship 200.00 ministrative (upta) entry protected A. m 00000 25-348804 Big and Surgery Carter, LC B. NA. Surgery Carter Holding, LC Dearship 200.00 ministrative (upta) entry protected A. m 00000 45-385848 Big and Surgery Carter, LC R. NA Surgery Carter Holding, LC Dearship 200.00 ministrative (upta) entry protected A. m 00000 45-385848 Big and Surgery Carter, LC N. NA NA Surgery Carter, HC B. m 00000 45-385848 Big and Surgery Carter, LC N. NA NA NA Dearship 200.00 Ministrative Carter NA m 00000 45-285848 Big and Surgery Carter, LC NA NA Protecting Intervent A NA NA m 00000 45-285849 Big and Surgery Carter, LK NA NA Fille Minit (LK) NA <td></td>																
Image: space of the space sp																
										NI A	Surgery Center Holding, LLC	Ownership	100.000	UnitedHealth Group Incorporated	N	
m m															N	1
															N	
Image: Second																
																1
milled 174-2786364 Well Medical Management, Inc. TX. NIA. Collaborative Care Holdings, LLC Ownership. 100.000 UnitedHealth Group Incorporated N. milled 41.252015 Well Medical Management, Inc. TX. NIA. Well Methearks, Inc. Ownership. 100.000 UnitedHealth Group Incorporated N. milled 41.252015 Well Methearks, Inc. TX. NIA. Well Methearks, Inc. Ownership. 100.000 UnitedHealth Group Incorporated N. milled 000000 74-288947 Well Methearks, Inc. TX. NIA. Well Methearks, Inc. 0.0000 UnitedHealth Group Incorporated N. milled 000000 64-2193803 Well Methearks, Inc. TX. NIA. Well Methearks, Inc. Ownership. 100.000 UnitedHealth Group Incorporated N. milled 00000 64-2193803 Well Metarask, Nic. TX. NIA. Well Metarask, Inc. Ownership. 100.000 UnitedHealth Group Incorporated N. milled Well Metarask, Inc. TX. NIA. Kell Metarask, Inc. Ownership. 100.000 UnitedHealth Group Incorporated N. milled Well Metarask, Inc. TX. NIA. Schleater Annagemethidings, LLC																
m																
Image: Note of the standing of the stan																1
Image: Section of the sectin of the section of the section of the section of the						-								UnitedHealth Group Incorporated	N	1
Image: Schwart in the stand s																1
Image: Second						-										
																1
Image: Schwestern Connecticut Orthopedic Surgical Center, LLC						-										1
											oon ourgery norunngo, LLC					
				06-1521999					CT	NIA	SCA-Western Connecticut, LLC	Ownership	58.911	UnitedHealth Group Incorporated	N	
				47-4468184					TX		SCA Westgreen Holdings, LLC				N	
								WestHealth JV Holdings, LLC		NIA	SCA West Health Holdings, LLC					2
																2
															N	
															N	
															IV N	2
															N	
															N	
			00000	45-2158334				WND Medical, PLLC	TX		WellMed Networks, Inc.		100.000	UnitedHealth Group Incorporated		1
			00000	85-3366699	<u> </u>			Woodbury Surgery Center, LLC	MN	NIA	SCA Woodbury Holdings, LLC	Ownership	51.000	UnitedHealth Group Incorporated	N	2

1	2	3	4	5	6	7	8	9	10	11	12	13	14	15	16
											Туре	lf			
											of Control	Control			
											(Ownership,	is		ls an	
						Name of Securities			Relation-		Board,	Owner-		SCA	
						Exchange		Domi-	ship		Management,	ship		Filing	
		NAIC				if Publicly Traded	Names of	ciliary	to		Attorney-in-Fact,	Provide		Re-	
Group		Company	ID	Federal		(U.S. or	Parent, Subsidiaries	Loca-	Reporting	Directly Controlled by	Influence,	Percen-	Ultimate Controlling	quired?	
Code	Group Name	Code	Number	RSSD	CIK	International)	Or Affiliates	tion	Entity	(Name of Entity/Person)	Other)	tage	Entity(ies)/Person(s)	(Y/N)	*
		00000	45-4281054				XAS Infusion Suites, Inc.	TX	NIA	Diplomat Pharmacy, Inc.	Ownership		UnitedHealth Group Incorporated	N	
			52-2102846				XLHealth Corporation	MD		United HealthCare Services, Inc	Ownership		UnitedHealth Group Incorporated	N	
			98-1107695				XLHealth Corporation India Private Limited	IND	NIA	UnitedHealth International, Inc	Ownership		UnitedHealth Group Incorporated	N	
			98-1107695				XLHealth Corporation India Private Limited	IND		XLHealth Corporation	Ownership		UnitedHealth Group Incorporated	N	
		00000	46-3537245				XLHome Michigan, P.C.	MI	NI A	Physician(s) Owned	Influence		UnitedHealth Group Incorporated	N	1
			45-5530241				XLHome Northeast, P.C.	NJ	NI A	Physician(s) Owned	Influence		UnitedHealth Group Incorporated	N	1
		00000	46-2931689				XLHome Oklahoma, Inc.	OK	NIA	Physician(s) Owned	Influence		UnitedHealth Group Incorporated	N	1
		00000	27-3543997				XLHome, P.C.	MD	NI A	Physician(s) Owned	Influence		UnitedHealth Group Incorporated	N	1

Asteri	isk Explanation
1	
2	Represents a minority-owned entity (with respect to the controlling entity), where the entity is deemed to be influenced by the ultimate controlling entity.

SUPPLEMENTAL EXHIBITS AND SCHEDULES INTERROGATORIES

The following supplemental reports are required to be filed as part of your statement filing. However, in the event that your company does not transact the type of business for which the special report must be filed, your response of NO to the specific interrogatory will be accepted in lieu of filing a "NONE" report and a bar code will be printed below. If the supplement is required of your company but is not being filed for whatever reason enter SEE EXPLANATION and provide an explanation following the interrogatory questions.

Response

1. Will the Medicare Part D Coverage Supplement be filed with the state of domicile and the NAIC with this statement? ...

NO

- Explanation:
- 1. No business written
- Bar Code:
- 1. Medicare Part D Coverage Supplement [Document Identifier 365]



NONE

SCHEDULE A - VERIFICATION Real Estate

		1	2 Prior Year Ended
		Year to Date	December 31
1.	Book/adjusted carrying value, December 31 of prior year		
2.	Cost of acquired:		
	2.1 Actual cost at time of acquisition		
	2.2 Additional investment made after acquisition		
3.	Current year change in encumbrances		
4.	Total gain (loss) on disposals		
5.	Deduct amounts received on disposals		
6.	Total foreign exchange change in book/adjusted rying		
7.	Deduct current year's other than temporary impairment recognized		
8.	Deduct current year's depreciation		
9.	Book/adjusted carrying value at the end of current period (Lines 1+2+3+4-5+6-7-8)		
10.	Deduct total nonadmitted amounts		
11.	Statement value at end of current period (Line 9 minus Line 10)		

SCHEDULE B - VERIFICATION

		1	2
			Prior Year Ended
		Year to Date	December 31
1.	Book value/recorded investment excluding accrued interest, December 31 of prior year		
2.	Cost of acquired:		
	2.1 Actual cost at time of acquisition		
	2.2 Additional investment made after acquisition		
3.	Capitalized deferred interest and other		
4.	Accrual of discount		
5.	Unrealized valuation increase (decrease)		
6.	Total gain (loss) on disposals		
7.	Deduct amounts received on disposals		
8.	Deduct amortization of premium and mortgage in test premand to mitme these manual mortization of premium and mortgage in test premand to mitme the set of		
9.	Total foreign exchange change in book value/recened investment exchange accrued interest		
10.	Deduct current year's other than temporary impairment recognized		
11.	Book value/recorded investment excluding accrued interest at end of current period (Lines 1+2+3+4+5+6-7-8+9-10)		
12.	Total valuation allowance		
13.	Subtotal (Line 11 plus Line 12)		
14.	Deduct total nonadmitted amounts		
15.	Statement value at end of current period (Line 13 minus Line 14)		

SCHEDULE BA - VERIFICATION

	Other Long-Term Invested Assets		
		1	2
			Prior Year Ended
		Year to Date	December 31
1.	Book/adjusted carrying value, December 31 of prior year		
2.	Cost of acquired:		
	2.1 Actual cost at time of acquisition		
	2.2 Additional investment made after acquisition		
3.	Capitalized deferred interest and other		
4.	Accrual of discount		
5.	Unrealized valuation increase (decrease)		
6.	Total gain (loss) on disposals		
7.	Deduct amounts received on disposals		
8.	Deduct amortization of premium and depreciation		
9.	Total foreign exchange change in book/adjusted carrying value		
10.	Deduct current year's other than temporary impairment recognized		
11.	Book/adjusted carrying value at end of current period (Lines 1+2+3+4+5+6-7-8+9-10)		
12.	Deduct total nonadmitted amounts		
13.	Statement value at end of current period (Line 11 minus Line 12)		

SCHEDULE D - VERIFICATION

Bonds and Stocks

		1	2
			Prior Year Ended
		Year to Date	December 31
1.	Book/adjusted carrying value of bonds and stocks, December 31 of prior year		
2.	Cost of bonds and stocks acquired		
3.	Accrual of discount		
4.	Unrealized valuation increase (decrease)	(3,713)	
5.	Total gain (loss) on disposals		
6.	Deduct consideration for bonds and stocks disposed of		
7.	Deduct amortization of premium	1,612,187	1,580,514
8.	Total foreign exchange change in book/adjusted carrying value	0	0
9.	Deduct current year's other than temporary impairment recognized	0	147
10.	Total investment income recognized as a result of prepayment penalties and/or acceleration fees		
11.	Book/adjusted carrying value at end of current period (Lines 1+2+3+4+5-6-7+8-9+10)		
12.	Deduct total nonadmitted amounts	0	0
13.	Statement value at end of current period (Line 11 minus Line 12)	272,434,959	264,362,285

SCHEDULE D - PART 1B

Showing the Acquisitions, Dispositions and Non-Trading Activity During the Current Quarter for all Bonds and Preferred Stock by NAIC Designation

Dum		2	3	4	5	6	7	8
	Book/Adjusted Carrying Value	Acquisitions	Dispositions	Non-Trading Activity	Book/Adjusted Carrying Value	Book/Adjusted Carrying Value	Book/Adjusted Carrying Value	Book/Adjusted Carrying Value
NAIC Designation	Beginning of Current Quarter	During Current Quarter	During Current Quarter	During Current Quarter	End of First Quarter	End of Second Quarter	End of Third Quarter	December 31 Prior Year
BONDS								
1. NAIC 1 (a)		6,521,379	10 , 379 , 758	(39,886)				
2. NAIC 2 (a)				(407,299)		9, 104, 580		6,418,404
3. NAIC 3 (a)	0	0	0	0	0	0	0	0
4. NAIC 4 (a)	0	0	0	0	0	0	0	0
5. NAIC 5 (a)	0	0	0	0	0	0	0	0
6. NAIC 6 (a)	0	0	0	0	0	0	0	0
7. Total Bonds	277, 190, 145	6,921,379	11,229,381	(447, 185)	276,286,095	277, 190, 145	272,434,958	264,362,292
PREFERRED STOCK								
8. NAIC 1	0	0	0	0	0	0	0	0
9. NAIC 2	0	0	0	0	0	0	0	0
10. NAIC 3	0	0	0	0	0	0	0	0
11. NAIC 4	0	0	0	0	0	0	0	0
12. NAIC 5	0	0	0	0	0	0	0	0
13. NAIC 6	0	0	0	0	0	0	0	0
14. Total Preferred Stock	0	0	0	0	0	0	0	0
15. Total Bonds and Preferred Stock	277, 190, 145	6,921,379	11,229,381	(447, 185)	276,286,095	277, 190, 145	272,434,958	264,362,292

(a) Book/Adjusted Carrying Value column for the end of the current reporting period includes the following amount of short-term and cash equivalent bonds by NAIC designation:

SCHEDULE DA - PART 1

	Short-Le	erm Investments			
	1	2	3	4	5
	Book/Adjusted Carrying Value	Par Value	Actual Cost	Interest Collected Year-to-Date	Paid for Accrued Interest Year-to-Date
9199999 Totals	0	XXX	0	0	0
0100000 Totalo	•	7000	•	v	ů

SCHEDULE DA - VERIFICATION

	Short-Term Investments		2
		1	2
		Year To Date	Prior Year Ended December 31
1.	Book/adjusted carrying value, December 31 of prior year	0	0
2.	Cost of short-term investments acquired	556,531	0
3.	Accrual of discount	0	0
4.	Unrealized valuation increase (decrease)	0	0
5.	Total gain (loss) on disposals	0	0
6.	Deduct consideration received on disposals		0
7.	Deduct amortization of premium	6,531	0
8.	Total foreign exchange change in book/adjusted carrying value	0	0
9.	Deduct current year's other than temporary impairment recognized	0	0
10.	Book/adjusted carrying value at end of current period (Lines 1+2+3+4+5-6-7+8-9)	0	0
11.	Deduct total nonadmitted amounts	0	0
12.	Statement value at end of current period (Line 10 minus Line 11)	0	0

Schedule DB - Part A - Verification - Options, Caps, Floors, Collars, Swaps and Forwards **NONE**

Schedule DB - Part B - Verification - Futures Contracts **NONE**

Schedule DB - Part C - Section 1 - Replication (Synthetic Asset) Transactions (RSATs) Open **NONE**

Schedule DB-Part C-Section 2-Reconciliation of Replication (Synthetic Asset) Transactions Open **NONE**

Schedule DB - Verification - Book/Adjusted Carrying Value, Fair Value and Potential Exposure of Derivatives

ΝΟΝΕ

SCHEDULE E - PART 2 - VERIFICATION (Cash Equivalents)

	(Cash Equivalents)	1	2
		Year To Date	Prior Year Ended December 31
1.	Book/adjusted carrying value, December 31 of prior year		8,888,204
2.	Cost of cash equivalents acquired	1,309,082,968	
3.	Accrual of discount	0	0
4.	Unrealized valuation increase (decrease)	0	0
5.	Total gain (loss) on disposals		
6.	Deduct consideration received on disposals	1,246,898,076	
7.	Deduct amortization of premium	0	0
8.	Total foreign exchange change in book/adjusted carrying value	0	0
9.	Deduct current year's other than temporary impairment recognized	0	0
10.	Book/adjusted carrying value at end of current period (Lines 1+2+3+4+5-6-7+8-9)	151,462,850	
11.	Deduct total nonadmitted amounts	0	0
12.	Statement value at end of current period (Line 10 minus Line 11)	151,462,850	89,277,958

Schedule A - Part 2 - Real Estate Acquired and Additions Made

ΝΟΝΕ

Schedule A - Part 3 - Real Estate Disposed **NONE**

Schedule B - Part 2 - Mortgage Loans Acquired and Additions Made **NONE**

Schedule B - Part 3 - Mortgage Loans Disposed, Transferred or Repaid **NONE**

Schedule BA - Part 2 - Other Long-Term Invested Assets Acquired and Additions Made **NONE**

Schedule BA - Part 3 - Other Long-Term Invested Assets Disposed, Transferred or Repaid

ΝΟΝΕ

SCHEDULE D - PART 3

Show All Long-Term Bonds and Stock Acquired During the Current Quarter

1 2	3	4	5	6	7	8	9	10
								NAIC
								Designation,
								NAIC
								Designation
								Modifier
								and
								SVO
		_		Number of			Paid for Accrued	Admini-
CUSIP		Date		Shares of			Interest and	strative
Identification Description	Foreign	Acquired	Name of Vendor	Stock	Actual Cost	Par Value	Dividends	Symbol
912828-VB-3 US Treasury Note 1.750% 05/15/23		07/15/2021	Bank New York Mellon					
0599999. Subtotal - Bonds - U.S. Governments					2,263,938	2,200,000	6,486	
3140QL-YS-9 FNMA Pool CB1620 MBS 2.000% 09/01/51		09/30/2021	Morgan Stanley					1.A
3199999. Subtotal - Bonds - U.S. Special Revenues					901,734	898,925	649	XXX
17328E-AA-6 Citigroup Commer CGCMT 2020-555 A CMBS Prv PIc 2.647% 12/10/41		06/30/2021	CitiGroup		0	0	(1,081)) 1.D FM
437076-CH-3 HOME DEPOT INC Corp Note Call MW 1.500% 09/15/28		09/07/2021	Merrill Lynch				0	1.F FE
46647P-CP-9 JPMORGAN CHASE Corp Note Call MW 1.470% 09/22/27		09/15/2021	JP Morgan Chase				0	1.F FE
882508-BL-7		09/07/2021	JP Morgan Chase				0	1.E FE
78016E-ZT-7	. A	07/07/2021	RBC Capital Markets				0	1.F FE
05964H-AN-5	D	09/07/2021	Pershing				0	1.G FE
404280-CV-9	D		HSBC Securities Inc UBS Financial Services				0	1.G FE 1.G FE
902613-AH-1 UBS GROUP Corp Note Call Prv Pic 1.494% 08/10/27	. U	08/03/2021	UBS FINANCIAI Services			,	U	
3899999. Subtotal - Bonds - Industrial and Miscellaneous (Unaffiliated)					3,755,708	3,760,000	(1,081)	
8399997. Total - Bonds - Part 3					6,921,380	6,858,925	6,054	
8399998. Total - Bonds - Part 5					XXX	XXX	XXX	XXX
8399999. Total - Bonds					6,921,380	6,858,925	6,054	XXX
8999997. Total - Preferred Stocks - Part 3					0	XXX	0	XXX
8999998. Total - Preferred Stocks - Part 5					XXX	XXX	XXX	XXX
8999999. Total - Preferred Stocks					0	XXX	0	XXX
9799997. Total - Common Stocks - Part 3					0	XXX	0	XXX
9799998. Total - Common Stocks - Part 5					XXX	XXX	XXX	XXX
9799999. Total - Common Stocks					0	XXX	0	XXX
9899999. Total - Preferred and Common Stocks					0	XXX	0	XXX
9999999 - Totals					6,921,380	XXX	6,054	XXX

SCHEDULE D - PART 4

Show All Long-Term Bonds and Stock Sold, Redeemed or Otherwise Disposed of During the Current Quarter

		-	1				nus anu Sio	,				0				1	1	1			1
1	2	3	4	5	6	7	8	9	10	Cł	nange In Bo	ok/Adjusted	Carrying Va	lue	16	17	18	19	20	21	22
										11	12	13	14	15							NAIC
										• • •	12	10		10							
																					Desig-
																					nation,
																					NAIC
													Total	Total							Desig-
												Current	Change in	Foreian					Bond		nation
														5	Peek/				Interest/		Modifier
												Year's	Book/	Exchange	Book/						
									Prior Year		Current	Other Thar	n Adjusted	Change in	Adjusted	Foreign			Stock	Stated	and
									Book/	Unrealized	Year's	Temporary	Carrying	Book	Carrying	Exchange	Realized		Dividends	Con-	SVO
					N 1 6													TILD .			
CUSIP					Number of				Adjusted	Valuation	(Amor-	Impairmen	t Value	/Adjusted	Value at	Gain	Gain	Total Gain	Received	tractual	Admini-
Ident-		For-	Disposal	Name	Shares of	Consid-		Actual	Carrying	Increase/	tization)/	Recog-	(11 + 12 -	Carrying	Disposal	(Loss) on	(Loss) on	(Loss) on	During	Maturity	strative
ification	Description	eian	Date	of Purchaser	Stock	eration	Par Value	Cost	Value				13)	Value	Date	Disposal	Disposal	Disposal	Year	Date	Symbol
		eign			SIUCK			-		(Decrease)	Accretion	nized	- /	value		Disposal	Disposal	Disposal			,
36179Q-JS-1	GNMA Pool MA2073 MBS 3.500% 07/20/44		09/01/2021					75,777		0	(3,231)	0	(3,231)	0		0	0	0	1,679	07/20/2044	. 1.A
	GNMA Pool 784367 MBS 4.000% 03/15/44		09/01/2021	Paydown						0	(4,039)	0	(4,039)	0		0	0	0	1,709	03/15/2044	1.A
912828-Y2-0	US Treasury Note 2.625% 07/15/21		07/15/2021	Maturity		1,650,000		1,686,531	1,662,900	0	(12,900)	0	(12,900)	0	1,650,000	0	0	0			1.A
				ind to it if										0		0	0	0			
	Subtotal - Bonds - U.S. Governments		T	1		1,788,415	1,788,415	1,832,330	1,808,585	0		0	(20,170)	0	1,788,415	U	0	U	46,701	XXX	XXX
	FHLMC Pool G08597 MBS 3.500% 07/01/44		09/01/2021							0	(452)	0	(452)	0		0	0	0		07/01/2044	. 1.A
3128MM-K2-8	FHLMC Pool G18312 MBS 4.000% 06/01/24		09/01/2021	Paydown						0	(321)	0	(321)	0		0	0	0		06/01/2024	1.A
31329N-GA-0	FHLMC Pool ZA4693 MBS 3.500% 07/01/46		.09/01/2021	Paydown						0	(1,757)	0	(1,757)	0		0	0	0	760	07/01/2046	1.A
	FHLMC Pool ZA7155 MBS 4.000% 06/01/49		09/01/2021	Paydown		110,779	110,779		115,620	۰ ۱	(4,842)	n	(4,842)	۰ ۱	110,779	n	۰ ۱	n	2.818	06/01/2049	1 4
		1														0	0	0			1.0
31329Q-WE-7	FHLMC Pool ZA6945 MBS 4.000% 05/01/49		09/01/2021	Paydown						0	(6,591)	0	(6,591)	0		0	······0	0	4, 155	05/01/2049	1.A
3132AA-M7-6	FHLMC Pool ZS9382 MBS 3.000% 09/01/43		09/01/2021	Paydown						0	(10 , 165)	0	(10, 165)	0		0	0	0	2,349	09/01/2043	1.A
3132AC-SX-9	FHLMC Pool ZT0534 MBS 3.500% 12/01/47		09/01/2021	Paydown		61,275				0	(5,508)	0	(5,508)	0		0	0	0	1,425	12/01/2047	. 1.A
3132AD-ME-5	FHLMC Pool ZT1257 MBS 3.000% 01/01/46		09/01/2021	Paydown						0	(4,624)	0	(4,624)	0	51,513	0	0	0	1,026	01/01/2046	1.A
3132AD-TZ-1	FHLMC Pool ZT1468 MBS 3.000% 11/01/46		09/01/2021	- Paydown					0	0	(4,935)	0	(4,935)	0	54.929	0	0	0			1 A
3132DM-RT-4	FHLMC Pool SD0498 MBS 3.000% 06/01/44		09/01/2021	Paydown					0	0	(4,945)	0	(4,945)	0		0	0	0	975	06/01/2044	1.A
										0		0		0		0	0	0			
3132H4-CQ-2	FHLMC Pool U90979 MBS 3.500% 07/01/42		09/01/2021	Paydown						0	(2,428)	0	(2,428)	0		0	0	0	1,540	07/01/2042	. 1.A
3132H7-DU-5	FHLMC Pool U99114 MBS 3.500% 02/01/44		09/01/2021	Paydown						0	(3,366)	0	(3,366)	0		0	0	0	2,112	02/01/2044	1.A
3132L8-SW-8	FHLMC Pool V83233 MBS 4.000% 06/01/47		09/01/2021	Paydown						0	(577)	0	(577)	0		0	0	0		06/01/2047	1.A
3132L9-Y8-2	FHLMC Pool V84335 MBS 4.500% 06/01/48		09/01/2021	Paydown					58.628	0	(1,720)	0	(1,720)	0		0	0	0		06/01/2048	1.A
31335A-5Z-7	FHLMC Pool G60864 MBS 3.000% 02/01/47			Paydown		.37.676		40,402	40.354	0	(2,678)	0	(2,678)	0	37.676	0	0	0		02/01/2047	1 4
31335A-U5-5	FHLMC Pool G60604 MBS 3.500% 10/01/45		09/01/2021			31,013	31,013		31,995	0	(982)	0	(982)		31,013	0	0	0		10/01/2045	1 4
				Paydown						0		0		0		0	0	0			· · · · · · · · · · · · · · · · · · ·
31335A-WT-1	FHLMC Pool G60658 MBS 3.500% 07/01/46		09/01/2021	Paydown					۵۵	0	(3,450)	0	(3,450)	0		0	0	0		07/01/2046 .	. 1.A
31335A-WU-8	FHLMC Pool G60659 MBS 3.500% 08/01/46		09/01/2021	Paydown						0	(114)	0	(114)	0		0	0	0		08/01/2046	. 1.A
31335B-C9-5	FHLMC Pool G60996 MBS 3.500% 05/01/47		09/01/2021	Paydown						0	(2,974)	0	(2,974)	0		0	0	0		05/01/2047	1.A
	FHLMC Pool G61002 MBS 4.000% 05/01/47		09/01/2021	- Paydown					89,602	0	(5,204)	0	(5,204)	0	84,399	0	0	0	2,222	05/01/2047	1.A
3133KL-A7-2	FHLMC Pool RA4530 MBS 2.500% 02/01/51			Paydown					0	0	(530)	0	(530)	0		0	0	0			1 4
3136AC-RC-7	FNMA FNR 2013-15 QD RMBS 3.000% 12/25/38		08/01/2021							0		0	(25)	0		0	0	0			1 1
				Paydown						0		0		0		0	0	0			1.4
3136AD-EF-2	FNMA FNR 2013-36 AG RMBS 3.000% 12/25/36		09/01/2021	Paydown						0	(168)	0	(168)	0		0	0	0		12/25/2036	I.A
3138A5-ZL-9	FNMA Pool AH4346 MBS 3.500% 02/01/26		09/01/2021	Paydown				14, 112	13,777	0	(309)	0	(309)	0	13,468	0	0	0		02/01/2026	. 1.A
	FNMA Pool AH4509 MBS 3.500% 01/01/26		09/01/2021	Paydown						0	(126)	0	(126)	0		0	0	0		01/01/2026	1.A
3138AW-NM-1	FNMA Pool AJ4895 MBS 4.000% 01/01/42		09/01/2021	Paydown						0	(2,684)	0	(2,684)	0		0	0	0	1,308	01/01/2042	1.A
3138E0-RK-7	FNMA Pool AJ7689 MBS 4.000% 12/01/41	1	09/01/2021	Paydown					.39,338	0	(1,545)	0	(1,545)	0		0	0	0	1.000	12/01/2041	1.A
3138E5-G4-4	FNMA Pool AK1118 MBS 3.500% 02/01/42		09/01/2021	Paydown						۰ ۱	(3,559)	۰ ۱	(3,559)	۰ ۱		n	<u>ہ</u>	n	1.687		1 4
3138EH-BN-1										0		0	(5,559)					0			1 /
	FNMA Pool AL0944 MBS 3.000% 11/01/26		09/01/2021	Paydown						0		0		0		0	<u>-</u>			. 11/01/2026	1.8
3138EJ-XZ-6	FNMA Pool AL2495 MBS 4.000% 03/01/42		09/01/2021	Paydown						0	(2,224)	0	(2,224)	·····0		·····0	·····0	l0	1,004	03/01/2042	I.A
3138EK-2D-6	FNMA Pool AL3471 MBS 4.000% 12/01/42		09/01/2021	Paydown						0	(2,203)	0	(2,203)	0		0	0	0		12/01/2042	1.A
3138EQ-FH-0	FNMA Pool AL7367 MBS 4.500% 01/01/42		09/01/2021	Paydown						0	(2,346)	0	(2,346)	0		0	0	0		01/01/2042	1.A
3138EQ-KY-7	FNMA Pool AL7510 MBS 3.500% 10/01/45	1	09/01/2021	Paydown						0	(7,105)	0	(7, 105)	0		0	0	0	1,810	10/01/2045	1.A
3138EQ-RU-8	FNMA Pool AL7698 MBS 3.500% 11/01/45	1	09/01/2021	Paydown						0	(6,859)	0	(6,859)	0		0	0	0			1 A
3138ER-2F-6	FNMA Pool AL9773 MBS 3.000% 01/01/47		09/01/2021	Paydown						· · · · ·	(138)	^	(138)	^		0	^	0		01/01/2043	1.4
										Û		0		<u>0</u>			ļ				1.4
3138ER-NX-4	FNMA Pool AL9405 MBS 3.500% 06/01/44		09/01/2021	Paydown					40,868	0	(1,958)	0	(1,958)	0		0	0	0		06/01/2044	. I.A
3138ER-R4-4	FNMA Pool AL9506 MBS 3.000% 11/01/46		09/01/2021	Paydown						0		0		0		0	0	0		11/01/2046	1.A
	FNMA Pool AL9566 MBS 3.500% 06/01/46		09/01/2021	Paydown		45,707			D	0	(4,528)	0	(4,528)	0		0	0	0		06/01/2046	1.A
	FNMA Pool AQ4429 MBS 3.500% 11/01/42	l	09/01/2021	Paydown							(1,116)		(1, 116)			0					1.A
3138WA-GA-9	FNMA Pool AS1092 MBS 4.000% 11/01/43		09/01/2021	Paydown		100,340	100,340		106,327	n	(5,987)	n	(5,987)	n	100,340	n	n	n	2.677	11/01/2043	1 A
3138WH-KJ-0	FNMA Pool AS7496 MBS 3.000% 07/01/46		09/01/2021	Paydown					39.087	0		· · · · · ·	(3,387)	0		0	0	0		07/01/2046	1 1
										0		0		······		·0	·······	······			1.8
3138WH-LN-0	FNMA Pool AS7532 MBS 3.000% 07/01/46		09/01/2021	Paydown		41,782				0	157	0	157	·····0		·····0	·····0	l0		07/01/2046 .	1.A
3138X0-MT-2	FNMA Pool AU1269 MBS 3.000% 07/01/28		09/01/2021	Paydown						0	(678)	0	(678)	0		0	0	0	642	07/01/2028	. 1.A
3138XT-AS-4	FNMA Pool AW3616 MBS 4.000% 06/01/44		09/01/2021	Paydown						0	(3, 328)	0	(3,328)	0		0	0	0	1,493	06/01/2044	1.A
3138Y1-7A-7	FNMA Pool AX0888 MBS 4.000% 10/01/44	1	09/01/2021	Paydown						0	(3, 191)	٥	(3, 191)	0		0	0	0	1,450	10/01/2044	1.A
	FNMA Pool AZ4469 MBS 3.500% 08/01/45		09/01/2021	Paydown						۰ ۱	(1,070)	۰ ۱	(1,070)	^		n	۰ ۱	n		08/01/2045	1 4
																	· · · · · · · · · · · · · · · · · · ·	0			1.0
3140F0-JG-0	FNMA Pool BC4762 MBS 3.500% 10/01/46		09/01/2021	Paydown					0	0	(5,577)	0	(5,577)	0		0	0	0	1,052	10/01/2046	. 1.A
3140FB-EF-3	FNMA Pool BD3733 MBS 3.500% 08/01/46		09/01/2021	Paydown		43,568				0	(2,323)	0	(2,323)	0		0	0	0		08/01/2046	1.A
3140FE-5W-0	FNMA Pool BD7160 MBS 4.000% 04/01/47		09/01/2021	Paydown						0	(4,207)	0	(4,207)	0		0	0	0	1,287	04/01/2047	1.A
	FNMA Pool BF0200 MBS 3.500% 11/01/51	l	09/01/2021		L						(2, 152)		(2, 152)			0					1.A
		,																			

SCHEDULE D - PART 4

Show All Long-Term Bonds and Stock Sold, Redeemed or Otherwise Disposed of During the Current Quarter

r			1	1		ng ronn bo						of During the C				-				
1	2	3	4	5	6	7	8	9	10	Cł	hange In Bo	ok/Adjusted Carry	/ing Value	16	17	18	19	20	21	22
										11	12	13	14 15							NAIC
																				Desig-
																				nation,
																				NAIC
													Tatal							
													otal Total							Desig-
												Current Cha	inge in Foreign					Bond		nation
													ook/ Exchange	Book/				Interest/		Modifier
									D · V						- ·				<u> </u>	
									Prior Year		Current	Other Than Adj	usted Change in	Adjusted	Foreign			Stock	Stated	and
									Book/	Unrealized	Year's	Temporary Ca	rrying Book	Carrying	Exchange	Realized		Dividends	Con-	SVO
CUSIP					Number of				Adjusted	Valuation			, ,	Value at	Gain	Gain	Total Gain	Received	tractual	Admini-
		_				- · · ·					(Amor-									
Ident-		For-	Disposal	Name	Shares of	Consid-		Actual	Carrying	Increase/	tization)/	Recog- (11	+ 12 - Carrying	Disposal	(Loss) on	(Loss) on	(Loss) on	During	Maturity	strative
ification	Description	eian	Date	of Purchaser	Stock	eration	Par Value	Cost	Value	(Decrease)	Accretion	nized	13) Value	Date	Disposal	Disposal	Disposal	Year	Date	Symbol
		oigii			Otook			-		(Decircuse)		THZCU A	-1		Biopodul	Diopodal	Diopodul			- Cymbol
	FNMA Pool BF0349 MBS 4.500% 11/01/41		09/01/2021	Paydown						0	(4,528)				0	0	0	1,552	11/01/2041 .	
	FNMA Pool BM1873 MBS 3.500% 09/01/47		09/01/2021	Paydown						0		0			0	0	0		09/01/2047 _	1.A
3140J7-2D-6	FNMA Pool BM3471 MBS 3.500% 01/01/48		09/01/2021	Paydown					D	0	(4,708)	0			0	0	0	1,078	.01/01/2048 .	1.A
	FNMA Pool BM3567 MBS 4.000% 09/01/47		09/01/2021	Paydown						0		0			0	0	0		09/01/2047 .	1.A
	FNMA Pool BM3288 MBS 3,500% 12/01/46		09/01/2021	Pavdown		.47.365	47.365	51.731	0	0	(4,366)	0	(4,366) 0	47.365	0	0	0	848	12/01/2046	1.A
	FNMA Pool BM3629 MBS 3.500% 03/01/48		09/01/2021	Paydown		46,693	46,693	49,210	49.154	0	(2,460)	Ő	(2,460)		0	0	0	1,086	03/01/2048	1 4
							24,449	25,682		0	(1, 195)	······	(1, 195)	24,449	0		0		02/01/2048 _	1 A
				Paydown						0		+v +			·0	·······	······			
	FNMA Pool BM5346 MBS 3.500% 12/01/46		09/01/2021	Paydown					۵	0	(7,534)	0			·····0	·····0	0		12/01/2046 .	
			09/01/2021	Paydown						0	(3,223)	0			0	0	0	1,335	12/01/2043 .	1.A
3140J9-LN-9	FNMA Pool BM4832 MBS 3.000% 12/01/47		09/01/2021	Paydown					0	0	(3,233)	0			0	0	0		12/01/2047	1.A
3140J9-VV-0			09/01/2021	Pavdown		83,828	83,828	91.767	91.719	0	(7.891)	0	(7.891) 0	83,828	0	0	0	1.971	03/01/2047	1.A
	FNMA Pool BM5836 MBS 3.000% 09/01/46		09/01/2021	Paydown	[108,378	n	(1,847)	0	.(1,847)	106.530	0	0	0	2,174	09/01/2046 .	1 4
	FNMA Pool CA1560 MBS 4.500% 04/01/48			Paydown						0	(3, 117)	0	(3, 117)		0	0	0		04/01/2048 .	1 1
										0					0	0	0			- I.A
	FNMA Pool FM1087 MBS 3.500% 06/01/47		09/01/2021	Paydown						0	(4,426)				0	0	0		06/01/2047 .	
	FNMA Pool FM1620 MBS 4.000% 09/01/46			Paydown						0	(3,594)	0	(3,594)0		0	0	0	1,346	09/01/2046 _	1.A
3140X6-RR-4	FNMA Pool FM3195 MBS 3.500% 11/01/45		09/01/2021	Paydown						0	(3,370)	0	(3,370)0		0	0	0		11/01/2045 .	1.A
3140X7-BJ-7	FNMA Pool FM3640 MBS 4.000% 12/01/47			Pavdown						0	(4,064)	0	(4,064)		0	0	0	1.288	12/01/2047 .	1.A
	FNMA Pool FM4047 MBS 3.500% 09/01/46			Paydown		61,061	61,061	67,358	0	0	(6,297)	0		61.061	0	0	0	1,259	09/01/2046	1 4
	FNMA Pool FM4941 MBS 3.000% 02/01/47		09/01/2021	Paydown						0	(2, 153)	0	(2, 153)0		0	0	0		02/01/2047	1 A
										0					0	0	0			
	FNMA Pool 890292 MBS 4.500% 01/01/41		09/01/2021	Paydown			9,635	10,434	10,381		(747)				0	0	0		01/01/2041 .	1.A
			09/01/2021	Paydown						0	(1,692)	0			0	0	0		01/01/2047 .	1.A
31416W-T3-6	FNMA Pool AB1469 MBS 4.500% 09/01/40		09/01/2021	Paydown						0	(1,359)	0	(1,359)0		0	0	0		09/01/2040 _	1.A
31416W-ZW-5	FNMA Pool AB1656 MBS 4.000% 10/01/40			Paydown				23,241		0	(1,267)	0			0	0	0		. 10/01/2040	
31417A-P6-0	FNMA Pool AB4044 MBS 3.500% 12/01/41			Paydown						0	(3,242)	0			0	0	0		12/01/2041 .	1 A
	FNMA Pool AB4734 MBS 3.000% 03/01/27		09/01/2021	Paydown						0		ñ			0	0	0		03/01/2027 .	1 4
	FNMA Pool AD2341 MBS 4.500% 03/01/40		09/01/2021					11,684		0	(693)	0	(693)		0	0	0	329	03/01/2020	1.4
				Paydown						0					0	0	0			
	FNMA Pool AE0606 MBS 4.000% 11/01/40		09/01/2021	Paydown						0	(1,809)	0	(1,809)0		0	0	0		11/01/2040 _	1.A
	FNMA Pool AE1338 MBS 3.500% 08/01/25		09/01/2021	Paydown			4,285	4,326	4,305	0	(19)	0		4,285	0	0	0	100	08/01/2025 .	
31419D-B5-9	FNMA Pool AE2759 MBS 3.500% 08/01/26		09/01/2021	Paydown		4,204	4,204	4,314	4,263	0	(59)	0		4,204	0	0	0	104	08/01/2026 _	1.A
3100000	Subtotal - Bonds - U.S. Special Reven					3,622,734	3,622,734	3,843,443	3,201,078	0	(213,862)	0 (213,862) 0	3,622,734	0	0	0	83,759	XXX	XXX
0100000.0		1403	1	1		0,022,704	0,022,704	0,040,440	0,201,070	U	(210,002)	0 (210,002) 0	0,022,704	U	0	0	00,700	7000	
	Ally Auto Receiv ALLYA 2019-3 A3 ABS 1.930%																			
02007R-AC-3	05/15/24		09/15/2021	Paydown		142,611	142,611	142,607	142,607	0		0		142,611	l0	·0	0	1,828	05/15/2024 _	1.A FE
1	AmeriCredit Auto AMCAR 2020-2 A2A ABS	1	1	1						1				1	1	1				1
03066E-AB-0	0.600% 12/18/23		09/18/2021	Paydown						0	0	0	0		0	0	0	63	12/18/2023 .	1.A FE
1	AmeriCredit Auto AMCAR 2018-2 A3 ABS 3.150%	1	1	1										· ·		1				
03066L-AD-0	03/20/23	1	08/18/2021	Paydown						n	1	0	1 0		n	0	0		03/20/2023 _	
	CFCRE Commercial CFCRE 2016-C4 AHR CMBS										'	······							0, 20, 2020 _	
		1	00/04/0001			0.050	0.050	0.510	0.007				50	0.050	_			70	05 (40 (0050	4 5 54
12531Y-AP-3	3.121% 05/10/58		09/01/2021	Paydown			3,659	3,546	3,607	L0		0			·····0	······	·····0	/6	05/10/2058 .	1.D FM
	COMM MORTGAGE TR COMM 2015-CR23 A2 CMBS	1	1	1																
12593A-AX-3	2.852% 05/10/48		09/01/2021	Paydown		403				0		0			0	0	0	8	05/10/2048 _	1.D FM
	CITIGROUP COMMER CGCMT 2016-GC37 AAB CMBS	1	1	1																
17290X-AU-4	3.098% 04/10/49	1	09/01/2021	Paydown						n	(428)	0			n	0	n		04/10/2049 .	
	CNH Equipment Tr CNH 2017-C A3 ABS 2.080%											[
100700 40 7		1	00/15/0001	Devidence		00,400	00,400	00 450	00 450		_		0	00,400	•		_	050	00/15/0000	1 4 55
18978C-AC-7	02/15/23		09/15/2021	Paydown						0	0	0	0		0	0	0		02/15/2023 _	1.A FE
	DT Auto Owner Tr DTAOT 2021-1A A ABS Prv Pic	1	1							1	1			1	1	1	1			
23344G-AA-9	0.350% 01/15/25		09/15/2021	Paydown					D	0		0			0	0	0	75	01/15/2025 .	1.A FE
	JOHN DEERE CAP Corp Note Non Call 3.900%	1	1							1	1			1	1	1	1			
24422E-RE-1	07/12/21	l	07/12/2021	Maturity		115,000	115,000			0	8	0		115,000	0	0	0		.07/12/2021	1.F FE
	Dell Equipment F DEFT 2019-2 A3 ABS Prv Pic											· · · · · · · · · · · · · · · · · · ·								
24703K-AC-9	1.910% 10/22/24	1	00/00/0004	Bourdown		04.000	04 000	01.000	01 000	_	· ·		1 ^		_	_		400	10/00/0004	1 A FF
			09/22/2021	Paydown						·0	+I	V		069 الا	·····0	······	······		10/22/2024 .	1.A FE
	GS MORTGAGE SECU GSMS 2017-GS5 A2 CMBS	1		I						1				1	1	1				
36252H-AB-7	3.218% 03/10/50		09/01/2021	Paydown						0	(30)	0		11,758	0	0	0		03/10/2050 _	1.1.D FM
	HPEFS Equipment HPEFS 2020-2A A2 ABS Prv Pic	1	1							1	1			1	1	1	1			
40438P-AB-8	0.650% 07/22/30	l	.09/20/2021	Pavdown				148.362		0	7	0		148,374	0	0	0		.07/22/2030	1.A FE
		<u>,</u>			r			110,002			······	F F	······		r					<u></u>

SCHEDULE D - PART 4

Show All Long-Term Bonds and Stock Sold, Redeemed or Otherwise Disposed of During the Current Quarter

								,											
1	2	3	4	5	6	7	8	9	10	Ch	ange In Bo	ok/Adjusted	Carrying Value	16	17 1	3 19	20	21	22
										11	12	13	14 15						NAIC
												-							Desig-
																			nation.
																			NAIC
													Total Total						Desig-
												Current	Change in Foreign				Bond		nation
												Year's	Book/ Exchange	Book/			Interest/		Modifier
									Prior Year		Current	Other Than	Adjusted Change in	Adjusted	Foreign		Stock	Stated	and
									Book/	Unrealized	Year's	Temporary	Carrying Book	Carrying	Exchange Rea	zed	Dividends	Con-	SVO
CUSIP					Number of				Adjusted	Valuation	(Amor-	Impairment	Value /Adjusted	Value at	Gain Ga			tractual	Admini-
Ident-		For-	Disposal	Name	Shares of	Consid-		Actual	Carrying	Increase/	tization)/	Recog-	(11 + 12 - Carrying	Disposal	(Loss) on (Los	-		Maturity	strative
ification	Description	eign		of Purchaser	Stock	eration	Par Value	Cost	Value		Accretion	nized	13) Value	Date	Disposal Disp		Year	Date	Symbol
Incation	1	eign	Dale	or Furchaser	SIUCK	eration	Fai value	COSI	value	(Decrease)	Accretion	nized	is) value	Dale	Disposal Disp	Dispusal	real	Date	Symbol
40500 L AT 4	JPMBB COMMERCIAL JPMBB 2015-C32 A2 CMBS 2.816% 11/15/48			Decideure			1 004	1,260	1,223	0		0	1 0	1 004	0	0	23	11/15/00/0	1.D FM
46590J-AT-4			9/01/2021	Paydown			1,224			0		0	0	1,224	0	0	23	11/15/2048 _	. I.U FM
46590T-AD-7	JPMDB COMMERCIAL JPMDB 2017-C5 A4 CMBS 3.414% 03/15/50			Doudown		6,980	6.980			0	(40)	0		6,980	0	0 0	150	03/15/2050 .	1 D EN
403901-AD-7	MICROSOFT CORP Corp Note Call MW 1.550%			Paydown		0,900	0,900			0	(40)	0		0,900		0			. I.V FM
594918-BP-8			07/08/2021	Call 100.0000		635.000	635,000			0	71	0	71 0	634.988	0	12 12		08/08/2021 .	1.A FE
	NEW YORK LIFE GL Corp Note Non Call Prv Pic			100.0000						0		0				12			- 1.0 1
	1.700% 09/14/21			Maturity						0		0			0	0 0		09/14/2021 .	. 1.A FE
	Nissan Auto Rece NAROT 2020-B A2A ABS																		
.65479C-AB-4	0.470% 10/17/22			Paydown						0	1	0	1 0	64.202	0	0 0			1.A FE
	Public Service N PSNH 2018-1 A1 ABS 3.094%																		
	02/01/26			Paydown						0	0	0	0 0		0	0 0	.425	02/01/2026 .	1.A FE
	RAYTHEON TECH Corp Note Call MW 2.500%																		
75513E-BW-0	12/15/22			Call 102.3741						0		0			0				2.A FE
	SAN DIEGO G & E Corp Note MW Pro-Rata Sink					,											,		
797440-BT-0	1.914% 02/01/22			Paydown						0	0	0	00		0	0		02/01/2022 .	. 1.F FE
	SIMON PROP GP IN Corp Note Call MW 2.350%																		
828807-DA-2	01/30/22		08/25/2021	Call 100.3881						0		0			0			01/30/2022 _	. 1.G FE
	Transportation F TFET 2019-1 A2 ABS Prv Plc																		
89389J-AB-8	1.900% 01/24/22		07/23/2021	Paydown						0	1	0			0	0		01/24/2022 .	. 1.A FE
	WF-RBS COMMERCIA WFRBS 2013-C14 ASB CMBS																		
92890P-AF-1	2.977% 06/15/46		09/01/2021	Paydown						0	(171)	0	0		0	0		06/15/2046 .	. 1.D FM
	ABN AMRO BANK NV Corp Note Non Call Prv Pic	_													_				
	3.400% 08/27/21	D	08/27/2021	Maturity						0	60	0	0		0	0		08/27/2021 .	. 1.E FE
	BP CAPITAL PLC Corp Note Call MW 2.520%		07 (40 (0004	0 11 400 5000		599.818		505 000	505 000		•	0		505 000			00.057	00 (40 (0000	4 5 55
05565Q-DP-0	MIZUHO FINANCIAL Corp Note Non Call 2.273%	D	07/13/2021	Call 102.5330						0	0	0			0	0		09/19/2022 _	. I.F FE
60687Y-AE-9	09/13/21	n		Naturity		1,000,000	1,000,000	1 000 000	1,000,000	0	0	0	0 0		0	0 0	00 700		1.0 55
D00071-AE-9	VOYA CLO LTD VOYA 2015-1A A1R CLO Prv Pic	D		Maturity				1,000,000	1,000,000	0	0	0	0			0			. I.U FE
92914N-AJ-0	1.034% 01/18/29	n		Pavdown		.17.225				0	0	0	0 0		0	0 0	.145		1.A FE
	ubtotal - Bonds - Industrial and Misce	ollano		/		5.304.689	5,268,701	5,267,124	5,229,681	0	50	0	50 0	5,268,240	0	461 461		XXX	XXX
		ellalle	ous (onanni	aleu)						-					-				
	otal - Bonds - Part 4					10,715,838	10,679,850	10,942,897	10,239,344	0	(233,982)	0	()	10,679,389	0	461 461	- 1	XXX	XXX
	otal - Bonds - Part 5					XXX	XXX XXX	XXX	XXX XX		XXX	XXX	XXX						
8399999. T	otal - Bonds					10,715,838	10,679,850	10,942,897	10,239,344	0	(233,982)	0	(233,982) 0	10,679,389	0	461 461	269,426	XXX	XXX
8999997. T	otal - Preferred Stocks - Part 4					0	XXX	0	0	0	0	0	0 0	0	0	0 0	0	XXX	XXX
	otal - Preferred Stocks - Part 5					XXX	XXX XXX	XXX	XXX XX	•	XXX	XXX	XXX						
	otal - Preferred Stocks					^~~~	XXX	0	////	0		^~~~~		0					XXX
						0		0	0	ů	0	0	0 0	-	-	*	•	XXX	
	otal - Common Stocks - Part 4					0	XXX	0	0	0	0	0	0 0	0	-	0 0	-	XXX	XXX
	otal - Common Stocks - Part 5					XXX	XXX XXX	XXX	XXX XX	X XXX	XXX	XXX	XXX						
9799999. T	otal - Common Stocks					0	XXX	0	0	0	0	0	0 0	0	0	0 0	0	XXX	XXX
9899999 T	otal - Preferred and Common Stocks					٥	XXX	٥	٥	0	0	0	0 0	0	0	0 0	0	XXX	XXX
99999999 - 1						10.715.838	XXX	10.942.897	10.239.344	0	(233,982)	0	(233,982) 0	10.679.389	0	461 461	Ŷ	XXX	XXX
2222222 -	10(0)3					10,715,838	~~~	10,942,897	10,239,344	U	(233,982)	0	(233,982) 0	10,079,389	U	401 401	209,420	~~~	~~~

Schedule DB - Part A - Section 1 - Options, Caps, Floors, Collars, Swaps and Forwards Open **NONE**

> Schedule DB - Part B - Section 1 - Futures Contracts Open **NONE**

Schedule DB - Part B - Section 1B - Brokers with whom cash deposits have been made **NONE**

Schedule DB - Part D - Section 1 - Counterparty Exposure for Derivative Instruments Open **NONE**

Schedule DB - Part D-Section 2 - Collateral for Derivative Instruments Open - Pledged By **NONE**

Schedule DB - Part D-Section 2 - Collateral for Derivative Instruments Open - Pledged To **NONE**

Schedule DB - Part E - Derivatives Hedging Variable Annuity Guarantees **NONE**

Schedule DL - Part 1 - Reinvested Collateral Assets Owned **NONE**

Schedule DL - Part 2 - Reinvested Collateral Assets Owned **NONE**

SCH	ED	-		RT 1 - C	ASH				
1	2	3	End Depository 4	5		alance at End of Each Month During Current Quarter			
Depository	Code	Rate of Interest	Amount of Interest Received During Current Quarter	Amount of Interest Accrued at Current Statement Date	6 First Month	7 Second Month	8 Third Month	*	
Bank of America	-	0.000	0		(196,205)				
0199998. Deposits in 1 depositories that do not exceed the allowable limit in any one depository (See instructions) - Open Depositories	xxx	xxx	0	0	510	562	1,246		
0199999. Totals - Open Depositories 0299998. Deposits in 0 depositories that do not exceed the allowable limit in any one depository (See	XXX	XXX	0	0	(185,690)	586,334	(261,998)		
instructions) - Suspended Depositories 0299999. Totals - Suspended Depositories	XXX XXX	XXX XXX	0	0	0	0	0	XXX XXX	
0399999. Total Cash on Deposit	XXX	XXX	0	0	(185,690)	586,334	(261,998)		
0499999. Cash in Company's Office	XXX	XXX	XXX	XXX	0	0	0	XXX	
	·····							·····	
								·····	
0599999. Total - Cash	XXX	XXX	0	0	(185,690)	586,334	(261,998)	XXX	

SCHEDULE E - PART 2 - CASH EQUIVALENTS

Show Investments Owned End of Current Quarter

1		2	3 3	4	5	6	7 Book/Adjusted	8 Amount of Interest	9 Amount Received
CUSIP		Description	Code	Date Acquired	Rate of Interest	Maturity Date	Carrying Value	Due and Accrued	During Year
0599999. Total -	- U.S. Government Bonds			·		· · · ·	0	0	
1099999. Total -	- All Other Government Bonds						0	0	0
	- U.S. States, Territories and Possessions Bonds						0	0	(
2499999. Total -	- U.S. Political Subdivisions Bonds						0	0	0
3199999. Total -	- U.S. Special Revenues Bonds						0	0	0
3899999. Total -	- Industrial and Miscellaneous (Unaffiliated) Bonds						0	0	0
	- Hybrid Securities						0	0	C
5599999. Total -	- Parent, Subsidiaries and Affiliates Bonds						0	0	0
6099999. Subtot	tal - SVO Identified Funds						0	0	0
6599999. Subtot	tal - Unaffiliated Bank Loans						0	0	(
7699999. Total -	- Issuer Obligations						0	0	(
7799999. Total -	- Residential Mortgage-Backed Securities						0	0	0
7899999. Total -	- Commercial Mortgage-Backed Securities						0	0	0
7999999. Total -	- Other Loan-Backed and Structured Securities						0	0	(
8099999. Total -	- SVO Identified Funds						0	0	(
8199999. Total -	- Affiliated Bank Loans						0	0	0
8299999. Total -	- Unaffiliated Bank Loans						0	0	0
8399999. Total B	Bonds						0	0	(
25160K-20-7 DE	DEUTSCHE GOV MMKT Gov Series Ins Shares			01/25/2021	0.000		0	0	
31607A-70-3 F	Fidelity FIDELITY GOVT MMKT FRGXX				0.000			0	1
31846V-56-7 Fi 665278-70-1 No	First American Government Obligations Fund Z Northern Inst Govt Select Port			09/01/2021	0.000			U	
	tal - All Other Money Market Mutual Funds				0.000		14,202,797	0	898
	UHC Liquidity Pool Pro Rata Share Portion							0	
	tal - Qualified Cash Pools Under SSAP No. 2R						137,260,053	0	27.502
							···· ; ;		
						1			
·									