

# CR20-02 A-F-A-E-HQQE 3x400D 50 HZ

**Grundfos Pump 96500508** 



# Thank you for your interest in our products

Please contact us for more information, or visit our website <a href="http://www.lenntech.com/grundfos/CRFAM/96500508/CR-20-2-A-F-A-E-HQOE.html">http://www.lenntech.com/grundfos/CRFAM/96500508/CR-20-2-A-F-A-E-HQOE.html</a>

## info@lenntech.com

tel. +31-15-261.09.00 fax. +31-15-261.62.89



 Created by:
 info@lenntech.com

 Phone:
 +31 15 2610900

 Fax:
 +31 15 2616289

Date: -

### Position | Qty.

#### Qty. Description

1 CR 20-2 A-F-A-E-HQQE



Note! Product picture may differ from actual product

Product No.: 96500508

Vertical, multistage centrifugal pump with suction and discharge ports on same the level (in-line) enabling installation in a horizontal one-pipe system. The pump head and base are in cast iron – all other wetted parts are in stainless steel. A cartridge shaft seal ensures high reliability, safe handling and easy service and access. Power transmission is via a split coupling. Pipework connection is via DIN flanges.

The pump is fitted with a 3-phase, fan-cooled asynchronous motor.

## Further product details

The product carries the Grundfos Blueflux® label. It represents the best from Grundfos within energy-efficient motors and frequency converters. Grundfos Blueflux® solutions either meet or exceed legislative requirements such as the EuP IE3 grade.



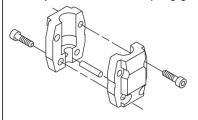
Steel, cast iron and aluminium components have an epoxy-based coating made in a cathodic electro-deposition (CED) process. CED is a high-quality dip-painting process where an electrical field around the products ensures deposition of paint particles as a thin, well-controlled layer on the surface. An integral part of the process is a pretreatment. The entire process consists of these elements:

- 1) Alkaline-based cleaning.
- 2) Zinc phosphating.
- 3) Cathodic electro-deposition.
- 4) Curing to a dry film thickness 18-22 my m.

The colour code for the finished product is NCS 9000/RAL 9005.

#### **Pump**

A standard split coupling connects the pump and motor shaft. It is enclosed in the pump head/motor stool by means of two coupling guards.





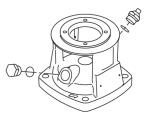
 Created by:
 info@lenntech.com

 Phone:
 +31 15 2610900

 Fax:
 +31 15 2616289

Date: -

The pump head, pump head cover and flange for motor mounting is made in one piece. The pump head has a combined 1/2" priming plug and air vent screw.



The pump is fitted with a balanced O-ring seal unit with rigid torque transmission system. This seal type is assembled in a cartridge unit which makes replacement safe and easy. Due to the balancing, this seal type is suitable for high-pressure applications. The cartridge construction also protects the pump shaft from possible wear from a dynamic O-ring between pump shaft and shaft seal.

#### Primary seal:

- Rotating seal ring material: Silicon carbide (SiC)
- Stationary seat material: Silicon carbide (SiC)

This material pairing is used where higher corrosion resistance is required. The high hardness of this material pairing offers good resistance against abrasive particles.

Secondary seal material: EPDM (ethylene-propylene rubber)

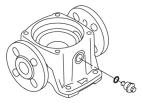
EPDM has excellent resistance to hot water. EPDM is not suitable for mineral oils.



The shaft seal is screwed into the pump head.

The chambers and impellers are made of stainless steel sheet. The chambers are provided with a PTFE neck ring offering improved sealing and high efficiency. The impellers have smooth surface, and the shape of the blades ensure a high efficiency.

The base is made of cast iron. The flanges and base are cast in one piece. The discharge side of the base has a drain plug. The pump is secured to the foundation by four bolts through the base plate.



#### **Motor**

The motor is a totally enclosed, fan-cooled motor with principal dimensions to IEC and DIN standards. The motor is flange-mounted with tapped-hole flange (FT).

Motor mounting designation in accordance with IEC 60034-7: IM B 14 (Code I) / IM 3601 (Code II). Electrical tolerances comply with IEC 60034.

The motor efficiency is classified as IE3 in accordance with IEC 60034-30.



 Created by:
 info@lenntech.com

 Phone:
 +31 15 2610900

 Fax:
 +31 15 2616289

Date: -

The motor does not incorporate motor protection and must be connected to a motor-protective circuit breaker which can be manually reset. The motor-protective circuit breaker must be set according to the rated current of the motor (I1/1).

The motor can be connected to a variable speed drive for adjustment of pump performance to any duty point. Grundfos CUE offers a range of variable speed drives. Please find more information in Win-/WebCAPS.

### **Technical data**

Liquid:

Pumped liquid: Water
Liquid temperature range: 253 .. 393 K
Liquid temp: 293 K
Density: 998.2 kg/m³

Technical:

Speed for pump data: 2899 rpm
Rated flow: 21 m³/h
Rated head: 22 m
Shaft seal: HQQE
Approvals on nameplate: CE,TR

Curve tolerance: ISO 9906:1999 Annex A

**Materials:** 

Pump housing: Cast iron

EN-JL1030 ASTM A48-30 B

Impeller: Stainless steel

DIN W.-Nr. 1.4301

**AISI 304** 

Installation:

Maximum ambient temperature: 333 K

Max pressure at stated temp: 16 bar / 120 °C

16 bar / -20 °C

Flange standard: DIN
Pipe connection: DN 50
Pressure stage: PN 16
Flange size for motor: FT115

Electrical data:

Motor type: 90LC
IE Efficiency class: IE3
Number of poles: 2
Rated power - P2: 2.2 kW
Power (P2) required by pump: 2.2 kW

2.2 kW 50 Hz

Mains frequency: 50 Hz Rated voltage: 3 x 380-415 D V

Rated current:

Starting current:

Cos phi - power factor:

Rated speed:

Efficiency:

Motor efficiency at full load:

Motor efficiency at 3/4 load:

4.45 A

850-950 %

0,89-0,87

2890-2910 rpm

IE3 85,9%

85,9-85,9 %

86,8-87,0 %



Created by: info@lenntech.com
Phone: +31 15 2610900
Fax: +31 15 2616289

Date: -

			Date:	-
Position	Qty.	Description		
		Motor efficiency at 1/2 load: Enclosure class (IEC 34-5): Insulation class (IEC 85):	86,0-84,9 % 55 (Protect. water jets/dust) F	
		Others: Label: Minimum efficiency index, MEI Net weight: Gross weight: Shipping volume:	Grundfos Blueflux : 0.7 50 kg 72 kg 0.09 m3	



 Created by:
 info@lenntech.com

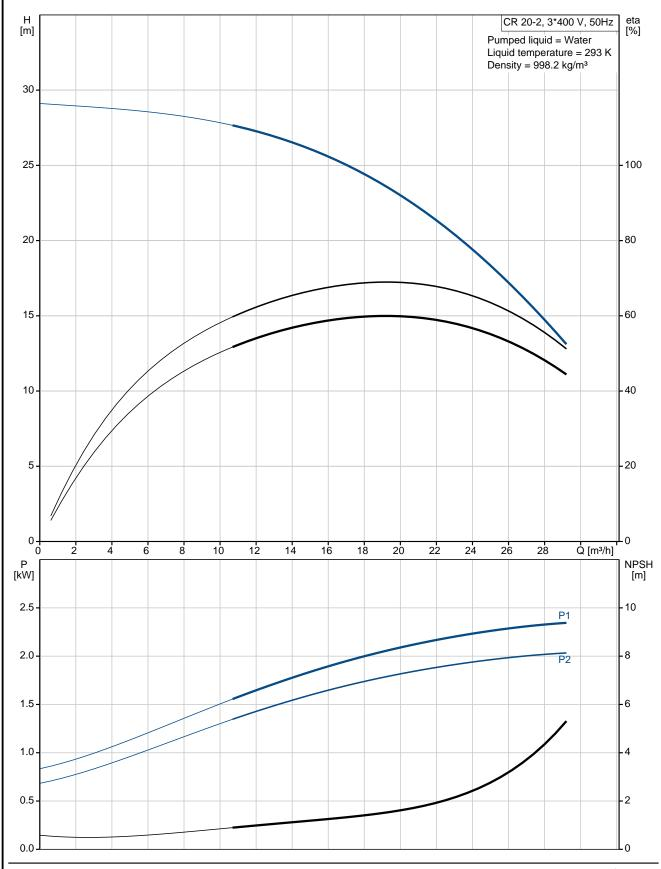
 Phone:
 +31 15 2610900

 Fax:
 +31 15 2616289

Date: -



Printed from Grundfos CAPS [2013.03.059]





Created by: info@lenntech.com Phone: +31 15 2610900 Fax: +31 15 2616289

Date:

Description	Value
Product name:	CR 20-2 A-F-A-E-HQQE
Product No:	96500508
EAN number:	5700396203225
Technical:	
Speed for pump data:	2899 rpm
Rated flow:	21 m³/h
Rated head:	22 m
Head max:	28.9 m
Impellers:	02
Shaft seal:	HQQE
Approvals on nameplate:	CE,TR
Curve tolerance:	ISO 9906:1999 Annex A
Pump type:	CR 20
Stages:	02
Pump version:	Α
Model:	A
Materials:	
<b>-</b>	•

Pump housing:	Cast iron
	EN-JL1030
	ASTM A48-30 B
Impeller:	Stainless steel
	DIN WNr. 1.4301
	AISI 304
Material code:	A
Code for rubber:	E

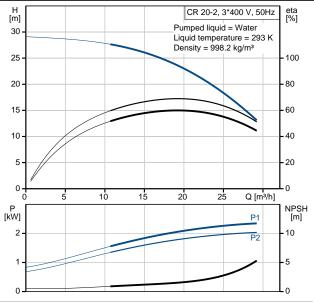
### Installation:

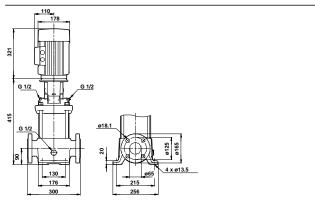
Maximum ambient temperature:	333 K
Max pressure at stated temp:	16 bar / 120 °C
	16 bar / -20 °C
Flange standard:	DIN
Connect code:	F
Pipe connection:	DN 50
Pressure stage:	PN 16
Flange size for motor:	FT115

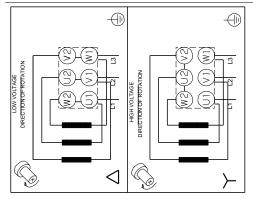
#### Liquid:

Pumped liquid:	Water
Liquid temperature range:	253 393 K
Liquid temp:	293 K
Density:	998.2 kg/m³

Electrical data:	
Motor type:	90LC
IE Efficiency class:	IE3
Number of poles:	2
Rated power - P2:	2.2 kW
Power (P2) required by pump:	2.2 kW
	2.2 kW
Mains frequency:	50 Hz
Rated voltage:	3 x 380-415 D V
Rated current:	4.45 A
Starting current:	850-950 %
Cos phi - power factor:	0,89-0,87
Rated speed:	2890-2910 rpm
Efficiency:	IE3 85,9%
Motor efficiency at full load:	85,9-85,9 %
Motor efficiency at 3/4 load:	86,8-87,0 %
Motor efficiency at 1/2 load:	86,0-84,9 %
Enclosure class (IEC 34-5):	55 (Protect. water jets/dust)
Insulation class (IEC 85):	F
Motor protec:	NONE









Created by: info@lenntech.com
Phone: +31 15 2610900
Fax: +31 15 2616289
Date: -

Value
85U15908
Grundfos Blueflux
0.7
50 kg
72 kg
0.09 m3



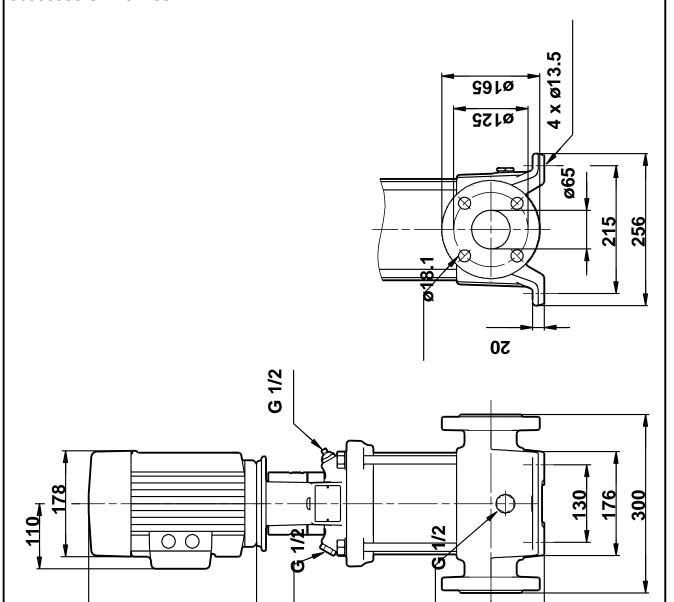
 Created by:
 info@lenntech.com

 Phone:
 +31 15 2610900

 Fax:
 +31 15 2616289

Date: -

# 96500508 CR 20-2 50 Hz



917

Note! All units are in [mm] unless others are stated. Disclaimer: This simplified dimensional drawing does not show all details.

321

06

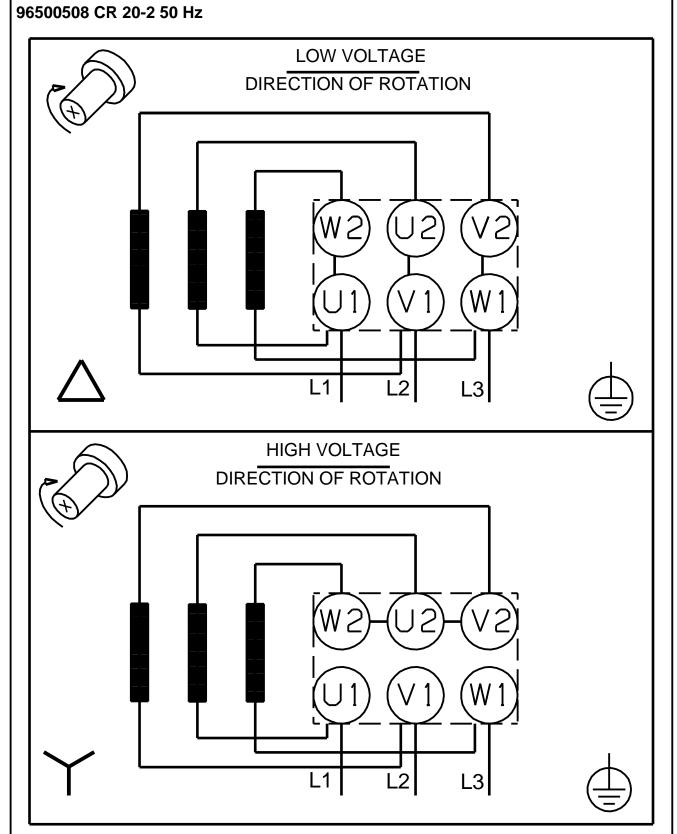


 Created by:
 info@lenntech.com

 Phone:
 +31 15 2610900

 Fax:
 +31 15 2616289

Date:



Note! All units are in [mm] unless others are stated.

Disclaimer: The information about the Grundfos pump in this document may be outdated. Data may be subject to alterations without further notice.

Please contact us to verify the data above is still accurate/up-to-date.

All information is copyright Grundfos.



info@lenntech.com www.lenntech.com tel. +31-15-261.09.00 fax. +31-15-261.62.89