Medium Pressure Valves, Fittings and Tubing 20,000 psi service

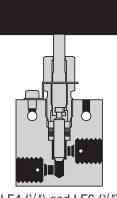
High Pressure Equipment Company has developed a line of Medium Pressure products to assure safe and easy plumbing through 20,000 psi. These needle valves, fittings, line filters, check valves, safety heads, rupture discs, anti-vibration gland assemblies, tubing and nipples are engineered to the highest standards of repeatable quality. The reliable performance of these products has made HiP one of the world's leading suppliers of elevated pressure components.

Medium Pressure components use a compact coned-and-threaded connection which permits the larger bore sizes and increased flow rates common in this pressure class. Medium Pressure valves are available in $\frac{1}{4}$ ", $\frac{3}{6}$ ", $\frac{9}{16}$ ", $\frac{3}{4}$ ", 1" and $\frac{1}{2}$ " O.D. tubing sizes and five patterns to satisfy widely varied requirements. A line of fittings is available to facilitate adapting to Taper Seal, High Pressure or other threaded pipe systems.

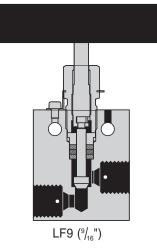


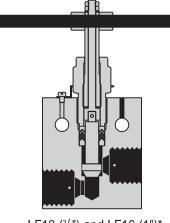
Index	Page
20,000 psi Valves*	.3.2-3.3
Fittings	3.4
Unions, Bulkheads & Caps	3.5
Line Filters & Check Valves	3.6
Safety Heads & Rupture Discs	3.7
Anti-Vibration Gland Assemblies	s3.8
Tubing	3.9
Coned & Threaded Nipples	3.9
Connection Details A	3.A ppendix

*Note: 10,000 psi large orifice is offered in $\frac{3}{4}$ " and 1" size.









LF12 (3/4") and LF16 (1")*

* Note: 10,000 psi large orifice is offered in $\frac{3}{4}$ " and 1" size.

20,000 psi Medium Pressure Valves

Medium Pressure (coned & threaded) type connections for $\frac{1}{4}$, $\frac{3}{8}$, $\frac{9}{16}$, $\frac{3}{4}$, 1" and $\frac{1}{2}$ " O.D. tubing.

Non-rotating tip stems are standard for on-off service and ensure long life on valve seats. Regulating tip stems are available for all valves at no additional cost, add - REG to part number.

Glands and collars for tubing are supplied with each valve unless otherwise requested (glands and collars shown on pages 3.4 and 3.A).

Materials include high tensile type 316 stainless steel bodies and hardened 17-4PH stainless steel lower section stems. $1\frac{1}{2}$ " O.D. valves are constructed of 2205 duplex.

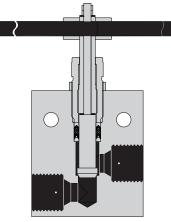
Packing is Teflon (450°F) standard with optional Viton (350°F), BUNA-N (200°F) and Grafoil (800°F) available at no additional cost.

Air operators for remote control operation are available for all valves. (Refer to Air Operator section of catalog for additional data).

Extreme temperatures can be accommodated by using extended stuffing boxes (See Specialty Valve section of catalog).

Valve Features

- Non-rotating stem tips
- Positive gland lock device
- Type 316 ss high tensile bodies
- No stem adjustment needed LF4, LF6 and LF9
- Black T-handles or choice of 4 colors LF4, LF6 and LF9
- 316 ss handles LF12, LF16 and LF24

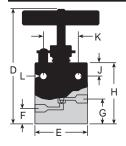


LF24 (11/2") (Rated to 15,000 psi)

Tube sizes ¹/₄" through 1¹/₂"

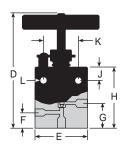
• Packing below stem threads

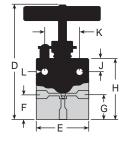
20,000 psi Medium Pressure Valves

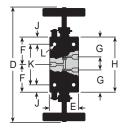


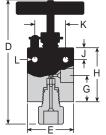
Two Way Straight Valves

Tubing	Catalog No.	psi	Connection	Orifice	D	Е	F	G	Н	J	К	L	Thickness
¹ / ₄ " O.D.	20-11LF4	20,000	LF4	¹ /8″	4 ³ / ₈ "	2″	³ /8"	¹³ / ₁₆ "	2″	³ /8 ["]	1 ¹ / ₄ "	⁷ / ₃₂ "	³ /4 ["]
³ / ₈ ″ O.D.	20-11LF6	20,000	LF6	¹³ / ₆₄ "	4 ³ / ₈ "	2″	³ / ₈ "	¹³ / ₁₆ "	2″	³ / ₈ ″	1 ¹ / ₄ "	⁷ / ₃₂ ″	3/4"
⁹ /₁6 [™] O.D.	20-11LF9	20,000	LF9	⁵ / ₁₆ "	6 ¹ / ₈ "	2 ¹ / ₂ "	¹ / ₂ ″	1 ¹ / ₈ "	2 ⁷ / ₈ "	¹ / ₂ "	1 ³ / ₈ "	¹¹ / ₃₂ "	1 "
³ / ₄ " O.D.	20-11LF12	20,000	LF12	⁷ / ₁₆ "	7″	3″	³ / ₄ "	1 ¹ / ₂ "	3 ³ / ₄ "	⁵ / ₈ ″	1 ³ / ₄ "	⁷ / ₁₆ "	1 ³ / ₈ "
³ / ₄ " O.D.	10-11LF12	10,000	LF12	³³ / ₆₄ "	7″	3″	³ / ₄ "	1 ¹ / ₂ "	3 ³ / ₄ "	⁵ /8"	1 ³ / ₄ "	⁷ / ₁₆ "	1 ³ / ₈ "
1″ O.D.	20-11LF16	20,000	LF16	⁹ / ₁₆ "	827/64	4 ¹ / ₈ "	⁷ /8	1 ¹³ / ₁₆ "	4 ⁵ / ₈ "	1 ¹ / ₈ "	2 ¹ / ₂ "	⁹ / ₁₆ ″	1 ³ / ₄ "
1″ O.D.	10-11LF16	10,000	LF16	¹¹ / ₁₆ ″	827/64	4 ¹ / ₈ "	⁷ /8 ["]	1 ¹³ / ₁₆ "	4 ⁵ / ₈ "	1 ¹ / ₈ "	2 ¹ / ₂ "	⁹ / ₁₆ "	1 ³ / ₄ "
1 ¹ / ₂ " O.D.	15-11LF24	15,000	LF24	¹⁵ / ₁₆ "	9 ⁴⁵ / ₆₄ "	5 ³ / ₄ "	1 ¹ / ₄ "	2 ³ / ₄ "	6 ¹ / ₂ "	1 ¹ / ₂ "	3 ³ / ₄ "	³ / ₄ ″	2 ¹ / ₄ "









Two Way Angle Valves

Tubing	Catalog No.	psi	Connection	Orifice	D	Е	F	G	н	J	κ	L	Thickness
¹ / ₄ ″ O.D.	20-12LF4	20,000	LF4	1/8"	4 ¹³ / ₁₆ "	2″	-	1 ¹ / ₄ "	27/16	³ /8 ["]	1 ¹ / ₄ "	⁷ / ₃₂ "	³ / ₄ "
³ / ₈ ″ O.D.	20-12LF6	20,000	LF6	¹³ / ₆₄ "	$4^{13}/_{16}$ "	2″	-	1 ¹ / ₄ "	27/16	³ / ₈ "	1 ¹ / ₄ "	⁷ / ₃₂ "	3/4"
⁹ / ₁₆ ″ O.D.	20-12LF9	20,000	LF9	⁵ / ₁₆ "	6 ⁵ /8"	2 ¹ / ₂ "	-	1 ⁵ /8"	3 ³ / ₈ "	¹ / ₂ "	1 ³ /8"	¹¹ / ₃₂ "	1 "
³ / ₄ " O.D.	20-12LF12	20,000	LF12	⁷ / ₁₆ "	7 ¹ / ₂ "	3″	-	2″	4 ¹ / ₄ "	⁵ / ₈ ″	1 ³ / ₄ "	⁷ / ₁₆ ″	1 ³ / ₈ "
³ / ₄ " O.D.	10-12LF12	10,000	LF12	³³ / ₆₄ "	7 ¹ / ₂ "	3″	-	2″	4 ¹ / ₄ "	⁵ /8″	1 ³ / ₄ "	⁷ / ₁₆ "	1 ³ / ₈ "
1″ O.D.	20-12LF16	20,000	LF16	⁹ / ₁₆ ″	9 ³ / ₈ "	4 ¹ / ₈ "	-	2 ⁹ / ₁₆ "	57/16	1 ¹ / ₈ "	2 ¹ / ₂ "	⁹ / ₁₆ ″	1 ³ / ₄ "
1″ O.D.	10-12LF16	10,000	LF16	¹¹ / ₁₆ "	9 ³ / ₈ "	4 ¹ / ₈ "	_	2º/16"	57/16	1 ¹ / ₈ "	2 ¹ / ₂ "	⁹ / ₁₆ ″	1 ³ / ₄ "
1 ¹ / ₂ " O.D.	15-12LF24	15,000	LF24	¹⁵ / ₁₆ "	9 ⁶¹ / ₆₄ "	5 ³ / ₄ "	-	3″	6 ³ / ₄ "	1 ¹ / ₂ "	3 ³ / ₄ "	³ / ₄ ″	2 ¹ / ₄ "

Three Way Valves/Two Pressure Connections

	indy run												
Tubing	Catalog No.	psi	Connection	Orifice	D	Е	F	G	Н	J	К	L	Thickness
¹ / ₄ " O.D.	20-13LF4	20,000	LF4	1/8″	5″	2″	1″	1 ⁷ / ₁₆ "	2 ⁵ / ₈ "	³ / ₈ "	1 ¹ / ₄ "	⁷ / ₃₂ "	³ /4 ["]
³ / ₈ " O.D.	20-13LF6	20,000	LF6	¹³ / ₆₄ "	5″	2″	1″	1 ⁷ / ₁₆ "	2 ⁵ / ₈ "	³ / ₈ "	1 ¹ / ₄ "	⁷ / ₃₂ ″	3/4"
⁹ / ₁₆ " O.D.	20-13LF9	20,000	LF9	⁵ / ₁₆ ″	6 ⁷ /8"	2 ¹ / ₂ "	1 ¹ / ₄ "	1 ⁷ / ₈ "	3 ⁵ /8"	$^{1}/_{2}^{\prime\prime}$	1 ³ / ₈ "	¹¹ / ₃₂ "	1 "
³ / ₄ " O.D.	20-13LF12	20,000	LF12	⁷ / ₁₆ ″	77/8"	3″	2 ⁵ / ₈ "	2 ³ / ₈ "	4 ⁵ / ₈ "	⁵ /8″	1 ³ / ₄ "	⁷ / ₁₆ ″	1 ³ / ₈ "
³ / ₄ " O.D.	10-13LF12	10,000	LF12	³³ / ₆₄ "	7 ⁷ / ₈ "	3″	2 ⁵ / ₈ "	2 ³ / ₈ "	4 ⁵ / ₈ "	⁵ / ₈ "	1 ³ / ₄ "	⁷ / ₁₆ ″	1 ³ / ₈ "
1″ O.D.	20-13LF16	20,000	LF16	⁹ / ₁₆ ″	9 ³ / ₄ "	4 ¹ / ₈ "	2 ¹ / ₈ "	$3^{1}/_{16}$ "	5 ⁷ /8"	1 ¹ / ₈ "	2 ¹ / ₂ "	⁹ / ₁₆ ″	1 ³ / ₄ "
1 " O.D.	10-13LF16	10,000	LF16	¹¹ / ₁₆ ″	9 ³ / ₄ "	4 ¹ / ₈ "	2 ¹ / ₈ "	3 ¹ / ₁₆ "	5 ⁷ /8"	1 ¹ / ₈ "	2 ¹ / ₂ "	⁹ / ₁₆ ″	1 ³ / ₄ "

Three Way Valves/One Pressure Connection

Tubing	Catalog No.	psi	Connection	Orifice	D	Е	F	G	н	J	к	L	Thickness
¹ / ₄ " O.D.	20-14LF4	20,000	LF4	¹ / ₈ ″	4 ¹³ / ₁₆ "	2″	1 ¹ / ₄ "	1 ¹ / ₄ "	27/16	³ /8 ["]	1 ¹ / ₄ "	⁷ / ₃₂ "	³ / ₄ "
³ / ₈ ″ O.D.	20-14LF6	20,000	LF6	¹³ / ₆₄ "	4 ¹³ / ₁₆ "	2″	1 ¹ / ₄ "	1 ¹ / ₄ "	27/16	³ /8″	1 ¹ / ₄ "	⁷ / ₃₂ "	³ / ₄ "
⁹ /₁6 [™] O.D.	20-14LF9	20,000	LF9	⁵ / ₁₆ "	6 ⁵ / ₈ "	2 ¹ / ₂ "	1 ⁵ / ₈ "	1 ⁵ /8"	3 ³ / ₈ "	¹ / ₂ "	1 ³ /8"	¹¹ / ₃₂ "	1 "
³ / ₄ " O.D.	20-14LF12	20,000	LF12	⁷ / ₁₆ "	7 ¹ / ₂ "	3″	2″	2″	4 ¹ / ₄ "	⁵ / ₈ "	1 ³ / ₄ "	⁷ / ₁₆ "	1 ³ / ₈ "
³ / ₄ " O.D.	10-14LF12	10,000	LF12	³³ / ₆₄ "	7 ¹ / ₂ "	3″	2″	2″	4 ¹ / ₄ "	⁵ /8	1 ³ / ₄ "	⁷ / ₁₆ "	1 ³ / ₈ "
1″ O.D.	20-14LF16	20,000	LF16	⁹ / ₁₆ "	9 ³ / ₈ "	4 ¹ / ₈ "	25/8"	2 ⁵ / ₈ "	57/16"	1 ¹ / ₈ "	2 ¹ / ₂ "	⁹ / ₁₆ ″	1 ³ / ₄ "
1″ O.D.	10-14LF16	10,000	LF16	¹¹ / ₁₆ "	9 ³ / ₈ "	4 ¹ / ₈ "	2 ⁵ / ₈ "	2 ⁵ / ₈ "	57/16"	1 ¹ / ₈ "	2 ¹ / ₂ "	⁹ / ₁₆ ″	1 ³ / ₄ "

Three Way/Two Stem Connection Valves

Tubing	Catalog No.	psi	Connection	Orifice	D	Е	F	G	Н	J	К	L	Thickness
¹/₄″ O.D.	20-15LF4	20,000	LF4	¹ / ₈ ″	5 ³ / ₄ "	2″	1 ¹¹ / ₁₆ "	1 ³ / ₁₆ "	3 ³ / ₈ "	³ / ₈ ″	1 ¹ / ₄ "	⁷ / ₃₂ "	³ /4 ["]
³/₀″ O.D.	20-15LF6	20,000	LF6		5 ³ / ₄ "		1 ¹¹ / ₁₆ "	1 ³ / ₁₆ "	3 ³ / ₈ "	³ / ₈ "	1 ¹ / ₄ "	⁷ / ₃₂ "	3/4"
⁹ /₁6 [™] O.D.	20-15LF9	20,000	LF9	⁵ / ₁₆ "	8 ³ / ₈ "	2 ¹ / ₂ "	2 ⁹ / ₁₆ "	1 ³ / ₄ "	5 ¹ / ₈ "	$^{1}/_{2}^{\prime\prime}$	1 ³ / ₈ "	¹¹ / ₃₂ "	1 "
³ / ₄ " O.D.	20-15LF12	20,000	LF12	⁷ / ₁₆ "	9 ³ / ₄ "	3″	3 ¹ / ₄ "	2 ¹ / ₄ "	6 ¹ / ₂ "	⁵ / ₈ ″	1 ³ / ₄ "	⁷ / ₁₆ ″	1 ³ / ₈ "
³ / ₄ ″ O.D.	10-15LF12	10,000	LF12	³³ / ₆₄ "	9 ³ / ₄ "	3″	3 ¹ / ₄ "	2 ¹ / ₄ "	6 ¹ / ₂ "	⁵ /8	1 ³ / ₄ "	⁷ / ₁₆ ″	1 ³ / ₈ "
1″ O.D.	20-15LF16	20,000	LF16	⁹ / ₁₆ "	12 ³ / ₁₆ "	4 ¹ / ₈ "	4 ¹ / ₈ "	2 ¹³ / ₁₆ "	8 ¹ / ₄ "	1 ¹ / ₈ "	2 ¹ / ₂ "	⁹ / ₁₆ ″	1 ³ / ₄ "
1″ O.D.	10-15LF16	10,000	LF16	¹¹ / ₁₆ "	12 ³ / ₁₆ "	4 ¹ / ₈ "	4 ¹ / ₈ "	2 ¹³ / ₁₆ "	8 ¹ / ₄ "	1 ¹ / ₈ "	2 ¹ / ₂ "	⁹ / ₁₆ ″	1 ³ / ₄ "

Replaceable Seat Valves

	Tubing	Catalog No.	psi	Connection	Orifice	D	Е	F	G	Н	J	к	L	Thickness
	¹ / ₄ ″ O.D.	20-12LF4-R	20,000	LF4	¹ / ₈ "	5 ⁵ /8"	2″	—	1 ¹ / ₄ "	27/16	³ / ₈ ″	1 ¹ / ₄ "	⁷ / ₃₂ "	³ / ₄ "
	³ / ₈ " O.D.	20-12LF6-R	20,000	LF6	¹³ / ₆₄ "	55/8"	2″	-	1 ¹ / ₄ "	27/16	³ / ₈ ″	1 ¹ / ₄ "	⁷ / ₃₂ "	3/4"
	⁹ / ₁₆ ″ O.D.	20-12LF9-R	20,000	LF9	⁵ / ₁₆ "	8″	2 ¹ / ₂ "	-	1 ⁵ /8"	3 ³ / ₈ "	¹ / ₂ "	1 ³ /8"	¹¹ / ₃₂ "	1 "
[³ / ₄ " O.D.	20-12LF12-R	20,000	LF12	⁷ / ₁₆ "	87/8"	3″	-	2″	4 ¹ / ₄ "	⁵ / ₈ ″	1 ³ / ₄ "	⁷ / ₁₆ "	1 ³ / ₈ "
· [³ / ₄ " O.D.	10-12LF12-R	10,000	LF12	³³ / ₆₄ "	87/8"	3″	—	2″	4 ¹ / ₄ "	⁵ / ₈ "	1 ³ / ₄ "	⁷ / ₁₆ "	1 ³ / ₈ "
[1″ O.D.	20-12LF16-R	20,000	LF16	⁹ / ₁₆ "	11 ¹ / ₆ "	4 ¹ / ₆ "	-	2 ⁹ / ₁₆ "	57/16	1 ¹ / ₈ "	2 ¹ / ₂ "	⁹ / ₁₆ "	1 ³ / ₄ "
	1″ O.D.	10-12LF16-R	10,000	LF16	¹¹ / ₁₆ "	11 ¹ / ₆ "	4 ¹ / ₈ "	_	29/16"	57/16	1 ¹ / ₈ "	2 ¹ / ₂ "	⁹ / ₁₆ "	1 ³ / ₄ "

High Pressure Equipment Company

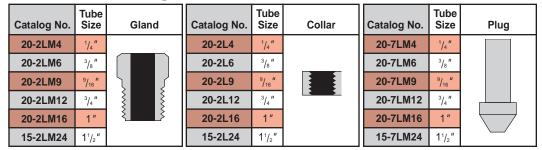
R4 2/16

2955 W. 17th Street • Erie, PA 16505 U.S.A. • Phone: (814) 838-2028 • 1-800-289-7447 • Fax: (814) 838-6075 • Website: www.HighPressure.com

Glands/Collars/Plugs Elbows/Tees/Crosses

A complete range of elbows, tees, and crosses is available for all of the tubing connection sizes. Material is high tensile 316 stainless steel. Standard tubing glands and collars are provided unless otherwise specified.

Connection Components



Medium Pressure Elbows

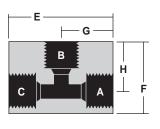
	Catalog No.	Pressure Rating psi	Connections	A-B	E	F	G	н	Thickness
	20-22LF4	20,000	¹ / ₄ " O.D. TUBE	LF4	1 ³ / ₁₆ "	1"	⁷ /8 ["]	¹¹ / ₁₆ "	⁵ /8 ["]
	20-22LF6	20,000	³ / ₈ " O.D. TUBE	LF6	1 ³ / ₈ "	1 ³ / ₈ "	1″	1″	³ / ₄ ″
	20-22LF9	20,000	⁹ / ₁₆ " O.D. TUBE	LF9	1 ³ / ₄ "	1 ³ / ₄ "	1 ¹ / ₄ "	1 ¹ / ₄ "	1 "
A 🖵 F	20-22LF12	20,000	³ / ₄ " O.D. TUBE	LF12	2 ¹ / ₄ "	2 ¹ / ₄ "	1 ¹ / ₂ "	1 ¹ / ₂ "	1³/8″
	20-22LF16	20,000	1 " O.D. TUBE	LF16	3"	3"	2 ¹ / ₁₆ "	2 ¹ / ₁₆ "	1 ³ / ₄ "
	15-22LF24	15,000	1 ¹ / ₂ " O.D. TUBE	LF24	5 ³ / ₄ "	4"	2 ⁷ / ₈ "	2 ⁷ / ₈ "	2 ¹ / ₄ "

Medium Pressure Tees

Catalog No.	Pressure Rating psi	Connections	A-B-C	E	F	G	н	Thickness
20-23LF4	20,000	¹ / ₄ " O.D. TUBE	LF4	1 ³ / ₄ "	1"	⁷ /8 ["]	¹¹ / ₁₆ ″	⁵ /8 ["]
20-23LF6	20,000	³ / ₈ " O.D. TUBE	LF6	2"	1 ³ /8"	1"	1"	3/4 "
20-23LF9	20,000	⁹ / ₁₆ " O.D. TUBE	LF9	2 ¹ / ₂ "	1 ³ / ₄ "	1 ¹ / ₄ "	1 ¹ / ₄ "	1 "
20-23LF12	20,000	3/4" O.D. TUBE	LF12	3"	2 ¹ / ₄ "	1 ¹ / ₂ "	1 ¹ / ₂ "	1³/8″
20-23LF16	20,000	1 " O.D. TUBE	LF16	4 ¹ / ₈ "	3"	2 ¹ / ₁₆ "	2 ¹ / ₁₆ "	1 ³ / ₄ "
15-23LF24	15,000	1 ¹ / ₂ " O.D. TUBE	LF24	5 ³ / ₄ "	4"	27/8"	2 ⁷ /8"	2 ¹ / ₄ "



Catalog No.	Pressure Rating psi	Connections	A-B-C-D	E	F	G	н	Thickness
20-24LF4	20,000	¹ / ₄ " O.D. TUBE	LF4	1 ³ / ₄ "	1 ³ /8"	⁷ /8 ["]	¹¹ / ₁₆ ″	⁵ /8 ["]
20-24LF6	20,000	3/8" O.D TUBE	LF6	2"	2"	1"	1"	3/4 "
20-24LF9	20,000	⁹ / ₁₆ " O.D. TUBE	LF9	2 ¹ / ₂ "	2 ¹ / ₂ "	1 ¹ / ₄ "	1 ¹ / ₄ "	1 "
20-24LF12	20,000	³ / ₄ " O.D. TUBE	LF12	3"	3"	1 ¹ / ₂ "	1 ¹ / ₂ "	1 ³ / ₈ "
20-24LF16	20,000	1 " O.D. TUBE	LF16	4 ¹ / ₈ "	4 ¹ / ₈ "	2 ¹ / ₁₆ "	2 ¹ / ₁₆ "	1 ³ / ₄ "
15-24LF24	15,000	1 ¹ / ₂ " O.D. TUBE	LF24	5 ³ / ₄ "	5 ³ / ₄ "	27/8"	2 ⁷ / ₈ "	2 ¹ / ₄ "



G -

Union Couplings (Slip Type)

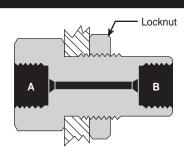
Union (slip type) couplings are ideal for use in confined space installations. This design allows the entire coupling to be disconnected and slipped back over the tubing to facilitate assembly and disassembly. In installations where tubing is easily assembled, it is preferable (and less expensive) to use standard straight couplings (see section 8.0). Standard material is high tensile 316 stainless steel. Standard tubing collars and glands are provided unless otherwise specified.



Catalog No.	Tubing	psi	Α	В	Orifice	Length	Hex
20-21LF4-U	¹ / ₄ " O.D.	20,000	LF4	LF4	¹ /8 "	1º/16″	⁵ /8
20-21LF6-U	³ / ₈ " O.D.	20,000	LF6	LF6	⁷ / ₃₂ "	1 ³ / ₄ "	³ / ₄ ″
20-21LF9-U	⁹ / ₁₆ " O.D.	20,000	LF9	LF9	²³ / ₆₄ "	2 ¹ / ₈ "	1 "
20-21LF12-U	³ / ₄ " O.D.	20,000	LF12	LF12	³³ / ₆₄ "	2 ¹ / ₂ "	1³/8″
20-21LF16-U	1″ O.D.	20,000	LF16	LF16	¹¹ / ₁₆ ″	3 ¹ / ₂ "	1 ³ / ₄ "
15-21LF24-U	1 ¹ / ₂ " O.D.	15,000	LF24	LF24	¹⁵ / ₁₆ "	5″	2 ¹ / ₄ "

Bulkhead Couplings

Bulkhead couplings are designed specifically for passing a tubing connection through a panel or steel barricade. These couplings include a locknut as shown. Material is high tensile 316 stainless steel. Standard tubing collars and glands are included unless otherwise specified.



Catalog No.	Tubing	psi	Connections	Orifice	Length	Hex	Hole Diameter
20-21LF4-B	¹/₄ ″ O.D.	20,000	LF4	¹ / ₈ "	1 ⁷ /8	1 "	¹³ / ₁₆ "
20-21LF6-B	³ / ₈ ″ O.D.	20,000	LF6	⁷ / ₃₂ "	2"	1″	¹⁵ / ₁₆ ″
20-21LF9-B	⁹ / ₁₆ " O.D.	20,000	LF9	²³ / ₆₄ "	2 ³ /8"	1 ³ /8"	1 ¹ / ₈ "
20-21LF12-B	³ / ₄ " O.D.	20,000	LF12	³³ / ₆₄ "	2 ⁵ / ₈ "	1 ⁷ / ₈ "	1 ¹¹ / ₁₆ "
20-21LF16-B	1 ″ O.D.	20,000	LF-16	¹¹ / ₁₆ ″	3 ¹ / ₂ "	2 ¹ / ₈ "	1 ¹⁵ / ₁₆ "
15-21LF24-B	1 ¹ / ₂ " O.D.	15,000	LF24	¹⁵ / ₁₆ "	5″	2 ¹ / ₂ "	2 ⁷ / ₁₆ "

Caps

Tubing end caps are offered for use in sealing off tubing ends either for temporary use or permanent use, such as on small volume reservoirs. Standard material is high tensile 316 stainless steel. Standard tubing collars and glands are provided unless otherwise specified.

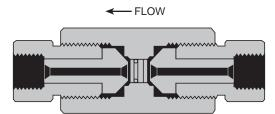


Catalog No.	Tubing	psi	А	Length	Hex
20-21LF4-C	¹/₄ ″ O.D.	20,000	LF4	⁷ /8 ^{″′}	⁵ /8 "
20-21LF6-C	³/ ₈ ″ O.D.	20,000	LF6	1 ³ / ₈ "	3/4 "
20-21LF9-C	⁹ /₁6 [™] O.D.	20,000	LF9	1 ¹ / ₂ "	1"
20-21LF12-C	³/ ₄ ″ O.D.	20,000	LF12	2 ¹ / ₂ "	1³/8″
20-21LF16-C	1" O.D.	20,000	LF16	3"	1³/4 ″
15-21LF24-C	1 ¹ / ₂ " O.D.	15,000	LF24	3 ¹ / ₂ "	2 ¹ / ₄ "

R2 2/14

Line Filters

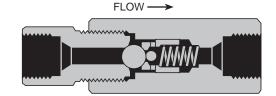
The line filters as shown utilize sintered stainless steel filter discs 4 pc./set. Porosities are available as per the chart to the right. If not otherwise specified, 100 micron filter discs are supplied. (One micron = 0.001 millimeters). Material of body, caps and cover is high tensile 316 stainless steel. Standard tubing glands and collars are provided unless otherwise specified.



Catalog No.	Tubing	psi	Connections	Orifice	Length	Thickness	0.5			ize F Iable I 10		1100
20-51LF4	1/4 " O.D.	20,000	LF4	¹ / ["]	5 ¹ / ₄ "	1 ³ /8"	•	•	•	•	•	•
20-51LF6	³/₀ ″ O.D.	20,000	LF6	7/ ₃₂ "	5 ¹ / ₄ "	1 ³ /8"	٠	•	•	•	•	•
20-51LF9	⁹ /₁6 [™] O.D.	20,000	LF9	²³ / ₆₄ "	5 ¹ / ₄ "	1 ³ / ₈ "						

Ball Check Valves

Ball type check valves insure flow in one direction only. Material for body, caps and cover is high tensile 316 stainless steel. Standard tubing glands and collars are provided unless otherwise specified.



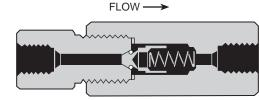
Catalog No.	Tubing	psi	Connections	Orifice	Length	Thickness
20-41LF4	¹/₄ ″ O.D.	20,000	LF4	¹ /8 ["]	3 ³ / ₄ "	1"
20-41LF6	³ / ₈ ″ O.D.	20,000	LF6	⁷ / ₃₂ "	3 ³ / ₄ "	1"
20-41LF9	⁹ /₁₀ ″ O.D.	20,000	LF9	²³ / ₆₄ "	4 ¹ / ₂ "	1 ³ / ₈ "
20-41LF12	³ / ₄ " O.D.	20,000	LF12	⁷ / ₁₆ "	5 ¹ /8"	1 ³ / ₄ "
20-41LF16	1 ″ O.D.	20,000	LF16	⁹ / ₁₆ "	6 ¹ / ₂ "	2 ¹ / ₂ "

Note: 20-41LF16 material 17-4PH

Soft Seat Check Valves

Soft seat check valves insure flow in one direction only and can be mounted in any position. These are highly reliable for both gas and liquid service. Standard material for the sealing surface (soft seat) is Buna-N (nitrile) on $\frac{1}{4}$ ", $\frac{3}{8}$ " and $\frac{9}{16}$ " models, and Teflon on $\frac{3}{4}$ " and 1" models, with other materials (including each of these, as well as Viton)

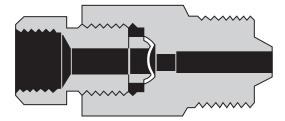
available upon request. Temperature is limited by the choice of O-ring material. Material of all other parts is high tensile 316 stainless steel. Standard glands and collars are provided unless otherwise specified.



Catalog No.	Tubing	psi	Connections	Orifice	Length	Thickness
20-41LF4-T	¹ / ₄ " O.D.	20,000	LF4	¹ /8 ["]	3 ³ / ₄ "	1"
20-41LF6-T	³/ ₈ ″ O.D.	20,000	LF6	⁷ / ₃₂ "	3 ³ / ₄ "	1"
20-41LF9-T	⁹ /₁₀″ O.D.	20,000	LF9	²³ / ₆₄ "	4 ¹ / ₂ "	1 ³ / ₈ "
20-41LF12-T	³ / ₄ " O.D.	20,000	LF12	⁷ / ₁₆ "	5 ¹ / ₈ "	1 ³ / ₄ "
20-41LF16-T	1″O.D.	20,000	LF16	⁹ /16 ^{″′}	6 ¹ / ₂ "	2 ¹ / ₂ "

Note: 20-41LF16 material 17-4PH

Safety Heads



The male inlet design can be inserted directly into the tubing connections of valves and various fittings such as tees and crosses, or located in pressure vessels.

Outlet connections are $\frac{3}{8}$ pipe (NPT). This outlet may be connected to a suitable discharge line to vent pressure to a safe location in the event of bursting of the rupture disc. Torque required for sealing rupture discs will range from 40 to 90 foot pounds, depending upon pressure and media being used.

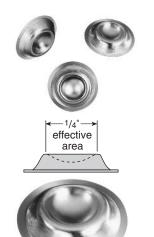
Material of body and hold down nut is high tensile 316 stainless steel. Standard tubing glands and collars are provided unless otherwise specified.

Note: Rupture discs are **not** included and must be ordered as a separate item.

CE marked safety heads are now available, add -CE to end of standard part number. Consult factory for pricing.

Catalog No.	Tubing	psi	Connections	Orifice	Length	Hex
20-61LM4	¹/₄ ″ O.D.	20,000	LM4	0.125"	2"	1"
20-61LM6	³/8 ″ O.D.	20,000	LM6	0.219"	2"	1"
20-61LM9	⁹ / ₁₆ ″ O.D.	20,000	LM9	0.250"	2 ¹ / ₈ "	1"
20-61LM12	³ / ₄ " O.D.	20,000	LM12	0.250"	2³/8″	1 ¹ / ₈ "
20-61LM16	1" O.D.	20,000	LM16	0.250"	3 ¹ / ₂ "	1 ¹ / ₈ "

Rupture Discs



SPECIAL DISCS are

available on special order for pressure ranges not shown above and in numerous materials and coatings. Consult factory for price and delivery. Standard rupture discs are available from stock in burst pressures as listed in the chart below. All pressures through 20,000 psi are shaded. These discs are 316 stainless steel (except for 1,000 psi which are inconel) and may be used with any of the safety heads shown. Note that these rupture discs are supplied with a tolerance of plus 6% and minus 3% of specified burst pressure. Samples of each batch are tested and the actual average burst pressure is stamped on an accompanying metal tag. Factors influencing rupture disc life include corrosion, metal fatigue, and cyclic effects. Periodic replacement is recommended to prevent premature failure.

Standard Burst Pressures (in psi at 72°F)

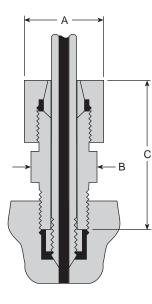
1,000	3,000	5,000	7,000	9,000	11,000	17,500	25,000	37,500	55,000
1,500	3,500	5,500	7,500	9,500	11,500	18,000	27,000	40,000	60,000
2,000	4,000	6,000	8,000	10,000	12,500	20,000	30,000	45,000	65,000
2,500	4,500	6,500	8,500	10,500	15,000	22,500	35,000	50,000	

3.7

Anti-Vibration Gland Assemblies

Tubing systems that are subject to extreme vibration or shock, such as mobile pressure systems or long tubing runs culminating at a compressor, will benefit from the use of High Pressure Equipment Company's Anti-Vibration Gland Assemblies. These assemblies utilize the same reliable connection geometries as the standard HiP fittings, with the added benefit of essentially unlimited vibrational fatigue life.

A coned and threaded tube, when subjected to unusual or excessive vibration, may fail prematurely and break at the last thread. The Anti-Vibration Gland Assembly acts to move the fulcrum of vibration away from the threaded portion of the tube and onto the strong, solid wall of the tubing. A wedge-like collet firmly holds the assembly in place, virtually eliminating premature tubing failure while reliably maintaining a leak-free connection between the tube and the connection seat.



Medium Pressure Anti-Vibration Gland Assemblies

Catalog No.	Pressure Rating psi	Connections	А	В	с
20-3LM4	20,000	¹ / ₄ " MEDIUM PRESSURE	⁵ /8"	¹ /2 ["]	1 ⁷ / ₁₆ "
20-3LM6	20,000	3/8" MEDIUM PRESSURE	³ / ₄ "	⁵ / ₈ "	1 ⁵ /8"
20-3LM9	20,000	9/16" MEDIUM PRESSURE	1"	⁷ /8	1 ⁷ / ₈ "
20-3LM12	20,000	3/4" MEDIUM PRESSURE	1 ¹ / ₄ "	1 ¹ / ₈ "	2 ¹ / ₈ "
20-3LM16	20,000	1" MEDIUM PRESSURE	1 ¹ / ₂ "	1 ³/8"	2 ¹ / ₂ "

Anti-Vibration Components

Tubing Size	Slotted Collet	Collet Gland	Collet Body	Collar
1/4"	2-8769	2-8770	2-8768	20-2L4
³ /8"	2-8772	2-8773	2-8771	20-2L6
⁹ / ₁₆ "	2-8775	2-8776	2-8774	20-2L9
3/4"	2-8778	2-8779	2-8777	20-2L12
1"	2-8781	2-8782	2-8780	20-2L16


Medium Pressure Tubing

Tubing is cold drawn, seamless, and is supplied in the $\frac{1}{6}$ hard condition (not annealed). Tensile strength is approximately 40 percent higher than that of annealed tubing. All tubing is manufactured in strict accordance with High Pressure Equipment Company specifications to insure tolerances and bore quality. Tubing is stocked in lengths of 18 to 22 feet but may be ordered in shorter lengths with **no additional cutting charge**.

	Tubing Size	Working Pressure psi	Type of Connection Used	Material	Catalog Order Number
1/4"	¹ / ₄ " O.D. x 0.109" I.D.	20,000	¹ / ₄ " MEDIUM PRESSURE (LF4)	316 SS	20-9M4-316
³ /8"	³/₀ " O.D. x 0.203" I.D.	20,000	³ / ₈ " MEDIUM PRESSURE (LF6)	316 SS	20-9M6-316
9/ "	⁹ / ₁₆ " O.D. x 0.359" I.D.	15,000		316 SS	10-9M9-316
⁹ /16 ["]	⁹ / ₁₆ " O.D. x 0.312" I.D.	20,000	⁹ /16" MEDIUM PRESSURE (LF9)	304 SS	20-9M9-304
3/4"	³ / ₄ " O.D. x 0.516" I.D.	15,000	³ / ₄ " MEDIUM PRESSURE (LF12)	316 SS 316 SS	20-9M9-316 10-9M12-316
/4	³ / ₄ " O.D. x 0.438" I.D.	20,000			20-9M12-316
1"	1" O.D. x 0.688" I.D.	15,000	1" MEDIUM PRESSURE (LF16)	316 SS	10-9M16-316
'	1" O.D. x 0.562" I.D.	20,000		010 00	20-9M16-316
1 ¹ / ₂ "	1 ¹ / ₂ " O.D. x 0.937" I.D.	15,000	1 ¹ / ₂ " MEDIUM PRESSURE (LF24)	316 SS	15-9M24-316

Nipples

Nipples are stocked in 316 stainless steel. Nipples in lengths other than those shown are supplied upon request. Nipples are not furnished with collars and glands, unless specified at time of order.



Coned and Threaded Nipples

		Tubing Size (O.D. x I.D.)									
Length	¹ / ₄ " O.D. x ⁷ / ₆₄ " I.D.	³ / ₈ " O.D. x ¹³ / ₆₄ " I.D.	⁹ / ₁₆ " O.D. x ⁵ / ₁₆ " I.D.	³ / ₄ " O.D. x ³³ / ₆₄ " I.D.	³ / ₄ " O.D. x ⁷ / ₁₆ " I.D.	1" O.D. x ¹¹ / ₁₆ " I.D.	1" O.D. x ⁹ / ₁₆ <i>"</i> I.D.	1 ¹ / ₂ " O.D. x ¹⁵ / ₁₆ " I.D.			
psi 🗡	20,000 psi	20,000 psi	20,000 psi	10,000 psi	20,000 psi	10,000 psi	20,000 psi	15,000 psi			
2 ³ / ₄ "	20-LM4-2.75										
3"		20-LM6-3									
4"			20-LM9-4	10-LM12-4							
6″	20-LM4-6	20-LM6-6	20-LM9-6	10-LM12-6	20-LM12-6	10-LM16-6	20-LM16-6	15-LM24-6			
8"	20-LM4-8	20-LM6-8	20-LM9-8	10-LM12-8	20-LM12-8	10-LM16-8	20-LM16-8	15-LM24-8			
10"	20-LM4-10	20-LM6-10	20-LM9-10	10-LM12-10	20-LM12-10	10-LM16-10	20-LM16-10	15-LM24-10			
12″	20-LM4-12	20-LM6-12	20-LM9-12	10-LM12-12	20-LM12-12	10-LM16-12	20-LM16-12	15-LM24-12			

3.9

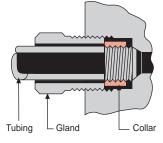
R6 2/18

2955 W. 17th Street • Erie, PA 16505 U.S.A. • Phone: (814) 838-2028 • 1-800-289-7447 • Fax: (814) 838-6075 • Website: www.HighPressure.com

Medium Pressure Connections (Coned and Threaded) 20,000 psi service

The Medium Pressure tubing connection is available for $\frac{1}{4}$ ", $\frac{3}{6}$ ", $\frac{9}{16}$ ", $\frac{3}{4}$ ", and 1" O.D. tubing. The tubing may be prepared with the use of tooling (see tooling section 9.0) or prepared at the factory to specified lengths. Additionally, standard length coned and threaded nipples are available from stock (see page 3.9).

This connection has become an industry standard for use at elevated pressures and temperatures in both liquid and gas applications. It may be disassembled and retightened indefinitely. The threads of the gland are right-hand while the threads of the collar and tubing are left-hand to prevent rotation of the collar during assembly.



Materials. All of the components required for make-up of a Medium Pressure connection (glands, collars and plugs) are produced in Type 316 stainless steel.

Glands and collars. All valves and fittings are provided (except nipples) unless otherwise requested. (See chart on the right for size details and catalog numbers).

