



APD modules

C12702 series

Operates an APD with single 5 V supply (standard type, short-wavelength type)

- Features

- Includes a high-sensitivity APD Uses a Hamamatsu high-sensitivity Si APD. Four types are available with different spectral response ranges and photosensitive areas.
- ➡ High sensitivity detection board optimized for APD evaluation.
 - An APD and high-speed current-to-voltage amplifier circuit are mounted on a compact board. The high-speed current-to-voltage amplifier circuit features a low-noise configuration ideal for the APD signal readout and operates at high speeds yet with high sensitivity.
- Built-in temperature-compensated bias voltage circuit controls the bias voltage with a thermosensor to keep the APD gain constant. Gain is stabilized to as low as ±2.5 % Typ. at ambient temperatures of 25 ±10 °C. Ripple noise usually inherent to high voltage power supplies is also minimized.
- Compact and lightweight
 The circuit board is no larger than business card size, and weighs only 37 g.
- **D** Low price
- Custom designed module available with different dimensions and specifications.

Applications

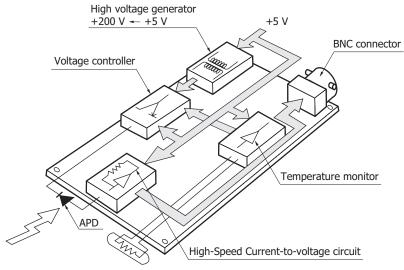
- → APD evaluation
- Spatial light transmission
- Bar code readers
- Laser radars
- Optical rangefinders
- **■** Optical communications

Selection guide

Type no.	Photosensitive area (mm)	Frequency bandwidth -3 dB (Hz)	Type of APD	Peak sensitivity wavelength (nm)
C12702-03	φ1.0	4 k to 100 M	Standard type	800
C12702-04	ф3.0	4 k to 80 M	Standard type	800
C12702-11	φ1.0	4 k to 100 M	Chart wavelength type	620
C12702-12	ф3.0	4 k to 40 M	Short-wavelength type	620

Note: Gain (M) is preset to 30 prior to shipping.

Block diagram



KACCC0013EB

Structure / Absolute maximum ratings

		Supply voltage (V)		Current consumption (mA) Current Board dimension				Absolute maximum ratings					
Type No.	Photosensitive area						Output impedance	Weight	Supply voltage	Maximum Incident light level	Operating temperature Topr	Storage temperature Tstg	
	(mm)	Min.	Тур.	Max.	Тур.	Max.	(mm)	(Ω)	(g)	(V)	(mW)	(°C)	(°C)
C12702-03	φ1.0												
C12702-04	ф3.0	1475	+5	1 5 25	+50	. 00	80 × 50 × 22	50	37	+7	10	0 to 160	-20 to +70
C12702-11	φ1.0	+4.75 +5		5 +5.25	+50	+80	00 × 30 × 22	50	3/	+/	10	0 10 +60	-20 to +70
C12702-12	ф3.0												

Note: Exceeding the absolute maximum ratings even momentarily may cause a drop in product quality. Always be sure to use the product within the absolute maximum ratings.

■ Electrical and optical characteristics (Typ. Ta=25 °C, Vcc=5 V, unless otherwise noted)

■ Photoelectric converter section (APD)

Type No.	Spectral response range λ	Peak sensitivity wavelength λρ	M:	ensitivity S =1 (W)	Temperature stability of gain*1 25 °C \pm 10 °C, M=30 (%)		
	(nm)	(nm)	λ=800 nm	λ=620 nm	Тур.	Max.	
C12702-03	400 to 1000	800	0.5	_			
C12702-04	400 to 1000	000	0.5	_	±2.5	±5	
C12702-11	200 to 1000	620		0.42	±2.5	±5	
C12702-12	200 to 1000	020	=	0.42			

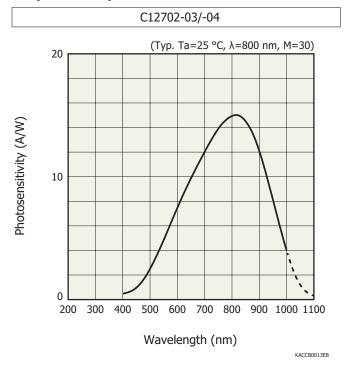
■ High-speed amplifier section

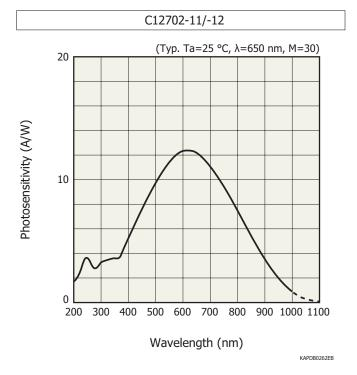
Time No.	Cutoff frequency -3 dB				Nois	· NI	(211/112)			Photoelectric sensitivity*1 including APD, M=30			Minimum detection limit		
Type No	High	band	Low	band	λ=800 nm λ=		λ=62	0 nm	resistance	(10 ⁴ V/W)			(nW rms)		
	Min. (MHz)	Typ. (MHz)	Min. (kHz)	Typ. (kHz)	Тур.	Max.	Тур.	Max.	(kΩ)	Min.	Тур.	Max.	Min.	Тур.	Max.
C12702-03	90	100			0.3	0.6	-	-	9.1	-6.4	-6.8	-7.1	-	3.0	6.0
C12702-04	70	80	2	4	0.4	0.8	-	-	3.0	-2.1	-2.3	-2.4	-	3.6	7.2
C12702-11	90	100	3	4	-	-	0.5	1.0	3.9	-2.3	-2.5	-2.7	-	5.0	10.0
C12702-12	30	40			-	-	1.0	2.0	3.0	-1.8	-1.9	-2.0	-	6.3	12.6

^{*1:} Gain is preset to 30 prior to shipping.

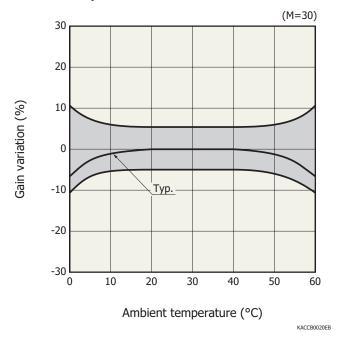


Spectral response

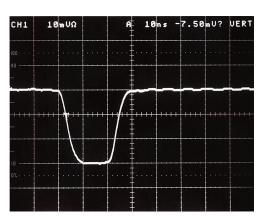




Gain temperature characteristic

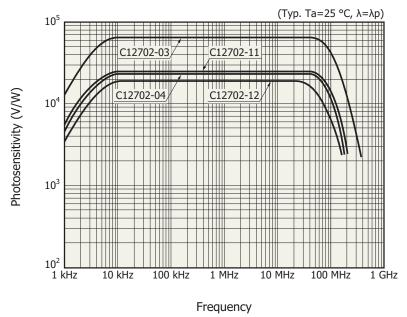


- Response to stepped light input (C12702-03)



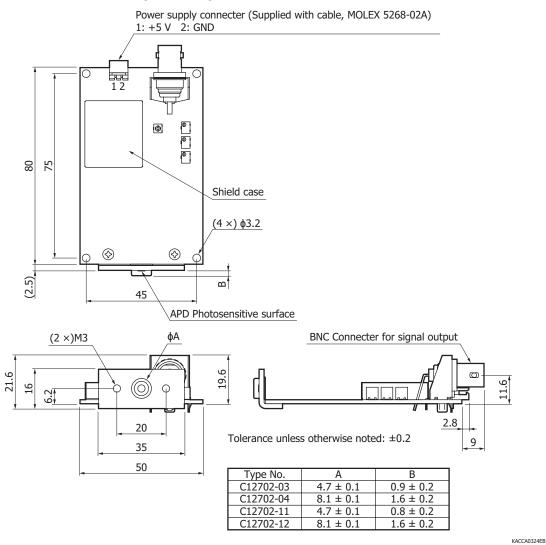
Ta=25 °C, gain M=30, input pulse width=20 ns X-axis: 10 ns/div., Y-axis: 10 mV/div.

Frequency response



KACCB0340EA

Dimensional outline (unit: mm)



Accessories

- · Power supply cable
- · CD-ROM (Instruction manual)

Option (sold separately)

Fiber adapter A8407/A8424 series

The A8407/A8424 series fiber adapters are designed to couple the APD module to an optical fiber. Two types are available for FC and SMA connectors. Using this adapter allows efficiently coupling the APD module to a GI-50/125 multi-mode fiber. This adapter screws on for easy attachment.

Note: Optical fiber is needed separately.





A8407 series (FC type)

A8424 series (SMA type)

APD module	Fiber adapter (FC type)	Fiber adapter (SMA type)
C12702-03	A8407-18	A8424-18
C12702-04	A8407-05A	A8424-05A
C12702-11	A8407-18	A8424-18
C12702-12	A8407-05A	A8424-05A

Precaution

- (1) A high voltage power supply is used in this product. Do not remove insulating material potted on the board to prevent possible
- (2) Be sure to terminate the output with 50 Ω when using this product.

Related information

www.hamamatsu.com/sp/ssd/doc_en.html

- Precautions
- · Disclaimer

Information described in this material is current as of August 2023.

Product specifications are subject to change without prior notice due to improvements or other reasons. This document has been carefully prepared and the information contained is believed to be accurate. In rare cases, however, there may be inaccuracies such as text errors. Before using these products, always contact us for the delivery specification sheet to check the latest specifications.

The product warranty is valid for one year after delivery and is limited to product repair or replacement for defects discovered and reported to us within that one year period. However, even if within the warranty period we accept absolutely no liability for any loss caused by natural disasters or improper product use. Copying or reprinting the contents described in this material in whole or in part is prohibited without our prior permission.

MAMATSU

www.hamamatsu.com

HAMAMATSU PHOTONICS K.K., Solid State Division

1126-1 Ichino-cho, Chuo-ku, Hamamatsu City, 435-8558 Japan, Telephone: (81)53-434-3311, Fax: (81)53-434-5184

IL2C-1 ICTIIITO-CTIO, CTILIO-KI, FIGHTMITASSU CITY, 435-8535 Japan, Telephone: (81)53-434-5311, FaX: (81)53-434-5184
U.S.A.: HAMAMATSU CORPORATION: 360 Footbill Road, Bridgewater, NJ 08807, U.S.A., Telephone: (1)908-231-0960, Fax: (1)908-231-1218
Germany: HAMAMATSU PHOTONICS DEUTSCHLAND GMBH: Arzbergests: 10, 82211 Herrsching am Ammersee, Germany, Telephone: (49)8152-375-0, Fax: (49)8152-265-8 E-mail: info@hamamatsu.de
France: HAMAMATSU PHOTONICS FRANCE S.A.R.L.: 19 Rue du Saule Trapu, Parc du Moulin de Massy, 91882 Massy Cedex, France, Telephone: (33)1 69 53 71 00, Fax: (33)1 69 53 71 10 E-mail: info@hamamatsu.de
United Kingdom: HAMAMATSU PHOTONICS IX LIMITED: 2 Howard Court, 10 Tewin Road, Welwyn Garden City, Hertfordshire, AL7 18My, UR, Telephone: (44)1707-294888, Fax: (44)1707-325777 E-mail: info@hamamatsu.co.uk
North Europe: HAMAMATSU PHOTONICS NORDEN AB: Torshamnsgatan 35, 16440 Kista, Sweden, Telephone: (46)8-509-031-00, Fax: (46)8-509-031-01 E-mail: info@hamamatsu.se
Italy: HAMAMATSU PHOTONICS ITALIA S.R.L.: Strada della Moia, 1 int. 6 20044 Arese (Milano), Italy, Telephone: (49)80-293 81 7 33, Fax: (39)02-93 58 17 41 E-mail: info@hamamatsu.it
China: HAMAMATSU PHOTONICS (CHINA). CO, LTD: 1201, Tower B, Jiaming Center, 27 Dongsanhuan Beilu, Chaoyang District, 100020 Beijing, RR. China, Telephone: (86)10-6586-6006, Fax: (86)10-6586-6066, Fax: (86)10-6586-6066, Fax: (86)10-6586-6066, Fax: (86)10-6586-6006, Fax: (86)10-6