





RG series: 1-phase solid state switching solutions

Switches

A new generation of solid state switches

The RG series is the latest addition to the range of Solid State Relays (SSRs) and Solid State Contactors (SSCs) offered by Carlo Gavazzi. With this series, Carlo Gavazzi continues to distinguish itself as a leader in Solid State Switching by introducing the first SSR and SSC in the smallest DIN dimension of 17.5 mm.

The RG series adopts an innovative thermal efficient design which translates to compact solutions available throughout the RG range. Panel space savings up to 25% is possible with RG solid state relays. The wire bonding technology used for the output chip assembly reduces thermal and mechanical stress providing a longer lifetime for the solid state switch.

Manufacturing of the RG series is done in an ISO9001 facility which is also certified for ISO14001.



Enhanced reliability and panel space optimisation

Solid state relays: RGS1 series

These solutions do not have an integrated heatsink. The size and design of the heatsink, if required, is determined by the end user for the specific application where the SSR is to be used.

Carlo Gavazzi offers a range of heatsinks suitable for DIN, panel or thru wall mounting. Our Heatsink Selector Tool is available on our website: www.gavazziautomation.com and can be used for the selection of the most appropriate Carlo Gavazzi heatsink for the intended application.

Solid state contactors: RGC1, RGH1 series

These are out of the box ready to use solutions that have a factory mounted heatsink. Each product variant has a current derating curve that gives the maximum operational current at a specific working temperature.

Such solutions eliminate the need for the end user to calculate the heatsinking required for the correct operation of the solid state switch.

Additionally, these solutions are not approved as components but bear the UL listed mark instead of the UR mark.









Benefits

Long lifetime, less maintenance costs

Thermal stress on the semiconductor is eliminated with the introduction of wire bonding. SSR lifetime is increased by 2 to 3 times as compared to other SSRs using only die solder technology

Low downtime

The switching of AC loads in the RG range is done with **back-to-back thyristors** which are well known for their superior specifications compared to other switching components.

The **integrated varistor** across the output of the solid state switch provides adequate protection against uncontrolled overvoltages. There is no need to connect this externally for conformance to the surge immunity test according to EN 61000-4-5

Easy and fast installation

- Integrated heatsink with the RGC series
- Pluggable spring connectors for the input terminals
- Box clamp variants provide robust connections for easy and fast connection of power cables up to 25 mm² / AWG 3

Space saving


The slimmest product in the range has a product width of only **17.5 mm** giving 25% space saving per SSR compared to the 22.5 mm solutions.


Short circuit protection with MCBs

The l^2t specification in the RG range goes up to **18,000** A²s in only 17.5 mm product width. The RG with 18,000 A²s is the ideal solution when protection of the SSR against short circuits with economic, easily accessible, Miniature Circuit Breakers is desired.

High UL fault current rating for panels

Industrial Control Panels designed according to UL508A need to have a short circuit current rating (SCCR) marking based on the lowest SCCR of the components used inside the panel. With **100 kArms** SCCR for the RG series, Carlo Gavazzi SSRs are no limitation to panel builders needing a high SCCR marking on their panels.













Switches

complete product offering

Space saving solid state switching solutions for AC loads

RGS1 series

- 17.5mm product width
- Zero cross or Instant on
- Ratings up to 660 VAC, 90 AAC*
- Blocking voltage up to 1600 Vp
- 18,000 A²s for MCB protection
- AC or DC control

- Blocking voltage 1200 Vp,
- 1600 Vp (RGH1)
- 18,000 A²s for MCB protection
 - AC or DC control

Integrated heatsink

• Optional overtemperature protection

RGC1 series, **RGH1** series

• Zero cross or Instant on (RGC1)

• Ratings up to 660 VAC, 85 AAC*

1000 VDC switching solutions in 17.5 mm product width

RGS1D series

- Ratings up to 1000 VDC, 25 ADC
- DC control

RGC1D series

- Integrated heatsink
- Ratings up to 1000 VDC, 15 ADC
- DC control

Fit and forget - Integrated fuse protection and system monitoring

RGC1FA series

- Integrated heatsink
- On-board semiconductor fuse
- Zero cross
- Ratings up 660 VAC, 40 AAC
- DC control

RGC1FS series

- Integrated heatsink
- On-board semiconductor fuse
- Monitoring for open fuse, heater loss, SSR malfunction
- Zero cross
- Ratings up 660 VAC, 40 AAC
- DC control

Monitor changes in heater characteristics with the RG current sensing

RGS1S series

- 1/6 partial load failure
- Loadloss, Mainsloss, overtemperature and SSR malfunction detection
- Zero cross
- Ratings up to 660 VAC, 90 AAC
- DC control

• 1/6 partial load failure Loadloss, Mainsloss, overtemperature

Integrated heatsink

RGC1S series

- and SSR malfunction detection
- Zero cross
- Ratings up to 660 VAC, 85 AAC

RGC1P..AA, RGC1P..V series

cycle or soft start switching

• Ratings up to 660 VAC, 63 AAC • 4-20mA, 0-10V, 1-5V, 0-5V, pot input

• Phase angle, full cycle, advanced full

DC control

Power control with analog input solid state switches

RGS1P..AA, RGS1P..V series

- Phase angle, full cycle, advanced full cycle or soft start switching
- Ratings up to 660 VAC, 90 AAC
- 4-20mA, 0-10V, 1-5V, 0-5V, pot input

Soft starting solution for SWIR heaters

RGS1P..K series

- Soft start switching
- Ratings up to 660 VAC, 90 AAC
- 24 VDC control

- **RGC1P..K** series

Integrated heatsink

- Integrated heatsink • Soft start switching
- Ratings up to 660 VAC, 63 AAC
- 24 VDC control

* RGS and RGH models are available up to 690 VAC nominal operational voltage. These variants are CE marked only and do not have an integrated varistor





















Applications

Plastic & Rubber

- Extrusion machines
- Blow moulding equipment
- Auxiliary equipment
- Plastic injection machines Film blow moulding
- Thermoforming

Benefits

- Trouble free operation over a large number of cycles
- Panel space optimisation with the RG small footprint
- UL listing facilitates equipment certification process
- 100 kArms short circuit current rating enables high fault rating for UL 508A panels

Food & Beverage

- Electrical ovens
- Vending machines
- Fryers

- Coffee machines
- Griddles

Benefits

- Reliable operation in humid environments of 95% @ 40 °C (104 °F)
- Conformance to legislation for restricted substances (RoHS)
- Glow wire flammability ratings for plastics conform to EN 60335 requirements

HVAC

- Air duct heaters
- Air handling units

- Dehumidifiers
- Underfloor heating

Benefits

- Long lifetime with a fully solid state solution
- Power control with an analog input fed directly to the RGC
- No annoying clicking sound (unlike with mechanical solutions)
- Energy efficiency with RGC1P phase angle mode for speed control of AC fans

Packaging & Wrapping

- Sealing process
- Sterilisation

Shrink wrapping

Benefits

- Low downtime, less maintenance costs with integrated overvoltage protection
- Fast to install
- 18,000 A²s facilitates short circuit protection coordination

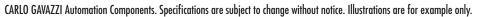
Semiconductor

• Soldering machines

• Drying

Benefits

- Long operating lifetime
- Space saving with the RG slim solutions
- Fault diagnostics with optional load and system monitoring
- Energy efficiency with power control solutions













Similar RG RGS series

In most cases, when utilising a solid state relay, a heatsink is required for heat dissipation. The size and shape of the heatsink is dictated by the specific application and is not always to be fitted in standard sized industrial control panels.

The RGS series does not have integrated heatsink and so allows end users to design and adapt their own heatsinking solutions. Different heatsinks on which the RGS can be fitted are available from Carlo Gavazzi. Our Heatsink Selector Tool is available on our website: www.gavazziautomation.com

All variants in the RGS series are available in a platform with a product width of 17.5 mm.



AC output solid state relays

RGS series

- 17.5 mm product width
- Ratings up to 660 VAC, 90 AAC*
- Zero cross or Instant ON (Random) switching
- I²t up to 18,000 A²s


Switches

- Control range: 4-32 VDC, 20-275 VAC (24-190 VDC)
- Integrated varistor across output*
- Motor ratings up to 4 kW (400 VAC), 15 HP (600 VAC)
- 100 kArms short circuit current rating acc. to UL 508
- 'E' type or 'U' type configuration
- Box clamps for 25 mm² / AWG 3 power cables
- Spring loaded control plug option



* Options available for 690 VAC nominal operational voltage with CE marking only and no integrated varistor

Mounting of RGS



Identical mounting hole spacing specifications



Applications



RGS Power Pack

40 °C (104 °F)

A pack with maximum

11x RGS1 on heatsink

with integrated overheat

protection. Rating per SSR

goes up to 30 AAC @

DIN mounting

RGS1 solid state relay can be DIN mounted by means of the **RGS1DIN** accessory. RGS1 rating up to 12 AAC @ 40 °C (104 °F) when mounted on RGS1DIN

Selection guide

'E' type configurations Rated voltage, Connection **25 AAC 50 AAC 75 AAC 90 AAC 90 AAC** Control (525 A²s) (1800 A²s) (18000 A²s) Blocking voltage, control/ (3200 A²s) (6600 A²s) voltage Switching mode power 17.5 mm 17.5 mm 17.5 mm 17.5 mm 17.5 mm 3 - 32 VDC RGS1A23D25×KE RGS1A23D50xKE -_ _ 230 VAC, 800 Vp ZC x / Screw 20 - 275 VAC (24 - 190 VDC) RGS1A23A25×KE RGS1A23A50×KE 4 - 32 VDC RGS1A60D25xKE RGS1A60D50xKE RGS1A60D75KKE RGS1A60D90xKE RGS1A60D92xKE x / Screw 20 - 275 VAC (24 - 190 VDC) RGS1A60A25xKE RGS1A60A50×KE RGS1A60A75KKE RGS1A60A90xKE RGS1A60A92×KE 600 VAC, 1200 Vp ZC 4 - 32 VDC RGS1A60D50xGE RGS1A60D92xGE x / Box 20 - 275 VAC (24 - 190 VDC) RGS1A60A50KGE RGS1A60A92KGE 4 - 32 VDC RGS1A60D51KKE RGS1A60D91KKE* ---600 VAC, 1600 Vp ZC Screw / Screw 20 - 275 VAC RGS1A60A51KKE RGS1A60A91KKE* _ (24 - 190 VDC) 600 VAC, 1200 Vp IO Screw / Screw 4 - 32 VDC RGS1B60D50KKE RGS1B60D90KKE -

Thermal pads

pad

An alternative to thermal

paste: the **RGHT** is a pack

of 10 thermal pads. Add

suffix 'HT', (RGS...HT), for

factory mounted thermal

'U' type configurations

Rated voltage, Blocking voltage, Switching mode	Connection control/ power	Control voltage	30 AAC (1800 A²s) 17.5 mm	-	-	-	-
600 VAC, 1200 Vp ZC	Screw / Box	4 - 32 VDC	RGS1A60D30KGU	-	-	-	-
		20 - 275 VAC (24 - 190 VDC)	RGS1A60A30KGU	-	-	-	-
600 VAC, 1200 Vp IO	Screw / Box	4 - 32 VDC	RGS1B60D30KGU	-	-	-	-

x= control connection type, x='K' for screw, x='M' for spring ZC = Zero Cross Switching, 10 = Instant On Switching * Similar models are available for 690 VAC rated voltage

Further details are available on online datasheets at www.productselection.net

CARLO GAVAZZI Automation Components. Specifications are subject to change without notice. Illustrations are for example only.



Heatsinks

A number of heatsinks are available for mounting the RGS on different type of heatsinks such as thru wall mount heatsinks and panel mount heatsinks.

RGC and RGH series

Unlike the RGS series, the RGC and RGH have integrated heatsink and hence are referred to as ready to use solutions since end users do not need to calculate and mount the solid state switch on an additional heatsink.

Because of this, each variant in the RGC and RGH series has an associated current rating at a specific working ambient temperature that is determined by the size of the heatsink of that particular model. The physical sizes and hence ratings in the RGC and RGH series are dictated by the size of the heatsink.

The smallest product in the RGC and RGH range is a product with 17.5 mm width and associated rating goes up to 37 AAC @ 40 °C (104 °F). Product width in the RGC, RGH range goes up to 70mm extending the series to a maximum rating of 85 AAC @ 40 °C (104 °F).





AC output solid state contactors

RGC series

- 1200 Vp blocking voltage; I²t up to 18,000 A²s
- Current ratings at 40 °C (104 °F) up to 85 AAC
- Operational voltage up to 660 VAC
- Zero cross or Instant ON (Random) switching
- Control range: 4-32 VDC, 20-275 VAC (24-190 VDC)
- Integrated varistor across output
- Motor ratings up to 4.4 kW (400 VAC), 15 HP (600 VAC)
- 100 kArms short circuit current rating acc. to UL 508
- 'E' type or 'U' type configuration
- Spring loaded control plug option
- Optional overtemperature protection

RGH series

- 1600 Vp blocking voltage; I²t up to 6,600 A²s
- Current ratings at 40 °C (104 °F) up to 60 AAC
- Operational voltage up to 660 VAC**
- Zero cross switching
- Control range: 4-32 VDC, 20-275 VAC (24-190 VDC)
- Integrated varistor across output**
- Motor ratings up to 4.4 kW (400 VAC), 15 HP (600 VAC)
- 100 kArms short circuit current rating acc. to UL 508
- 'E' type or 'U' type configuration
- Spring loaded control plug option



Switches

* GL applies only to RGC..15, RGC..20, RGC..25, RGC..30 **Options available for 690 VAC rated voltage with CE marking only and no integrated varistor



Selection guide

'E' type configurations

			Power connection: Screw 'K'								
Rated voltage, Blocking voltage, Switching mode	Control voltage	20 AAC (525 A²s) 17.5 mm - Short	23 AAC (6600 A ² s) 17.5 mm - Short	25 AAC (1800 A²s) 17.5 mm - Short	30 AAC (18000 A ² s) 17.5 mm - Short	30 AAC (1800 A²s) 22.5 mm	30 AAC (6600 A²s) 22.5 mm	-			
220 VAC 800 Va	3 - 32 VDC	RGC1A23D15xKE	-	RGC1A23D25xKE	-	RGC1A23D30xKE	-	-			
230 VAC, 800 Vp ZC	20 - 275 VAC (24 - 190 VDC)	RGC1A23A15×KE	-	RGC1A23A25×KE	-	RGC1A23A30×KE	-	-			
400 VAC 1200 Vm	4 - 32 VDC	RGC1A60D15xKE	-	RGC1A60D25xKE	RGC1A60D32xKE	RGC1A60D30xKE	-	-			
600 VAC, 1200 Vp ZC	20 - 275 VAC (24 - 190 VDC)	RGC1A60A15×KE	-	RGC1A60A25xKE	-	RGC1A60A30×KE	-	-			
400 VAC 1400 Vm	4 - 32 VDC	-	RGH1A60D15xKE	-	-	-	RGH1A60D31×KE	-			
600 VAC, 1600 Vp ZC	20 - 275 VAC (24 - 190 VDC)	-	RGH1A60A15xKE	-	-	-	RGH1A60A31xKE	-			
600 VAC, 1200 Vp, IO	4 - 32 VDC	RGC1B60D15KKE	-	RGC1B60D25KKE	-	RGC1B60D30KKE	-	-			

				Pow	er connection: Box	" ' G'		
Rated voltage, Blocking voltage, Switching mode	Control voltage	37 AAC (18000 A ² s) 17.5 mm - Short	40 AAC (3200 A²s) 35 mm	40 AAC (6600 A²s) 35 mm	43 AAC (18000 A²s) 35 mm	60 AAC (3200 A²s) 70 mm	60 AAC (6600 A²s) 70 mm	65 AAC (18000 A²s) 70 mm
220 VAC 800 Vm	3 - 32 VDC	-	RGC1A23D40KGE	-	RGC1A23D42KGE	RGC1A23D60KGE	-	RGC1A23D62KGE
230 VAC, 800 Vp ZC	20 - 275 VAC (24 - 190 VDC)	-	RGC1A23A40KGE	-	RGC1A23A42KGE	RGC1A23A60KGE	-	RGC1A23A62KGE
400 VAC 1200 Vm	4 - 32 VDC	RGC1A60D32xGE	RGC1A60D40xGE	-	RGC1A60D42xGE	RGC1A60D60KGE	-	RGC1A60D62xGE
600 VAC, 1200 Vp ZC	20 - 275 VAC (24 - 190 VDC)	-	RGC1A60A40xGE	-	RGC1A60A42×GE	RGC1A60A60KGE	-	RGC1A60A62×GE
400 VAC 1400 Vm	4 - 32 VDC	-	-	RGH1A60D41xGE*	-	-	RGH1A60D60KGE*	-
600 VAC, 1600 Vp ZC	20 - 275 VAC (24 - 190 VDC)	-	-	RGH1A60A41xGE*	-	-	RGH1A60A60KGE*	-
600 VAC, 1200 Vp, IO	4 - 32 VDC	-	RGC1B60D40KGE	-	RGC1B60D42KGE	RGC1B60D60KGE	-	RGC1B60D62KGE

'U' type configurations

		Power connection: Box 'G'						
Rated voltage, Blocking voltage, Switching mode	Control voltage	20 AAC (525 A²s) 17.5 mm - Short	25 AAC (1800 A²s) 17.5 mm - Short	30 AAC (1800 A²s) 22.5 mm	-	-	-	-
220 VAC 800 Va	3 - 32 VDC	RGC1A23D15KGU	RGC1A23D25KGU	RGC1A23D30KGU				
230 VAC, 800 Vp ZC	20 - 275 VAC (24 - 190 VDC)	RGC1A23A15KGU	RGC1A23A25KGU	RGC1A23A30KGU				
400 VAC 1200 Vm	4 - 32 VDC	RGC1A60D15KGU	RGC1A60D25KGU	RGC1A60D30KGU				
600 VAC, 1200 Vp ZC	20 - 275 VAC (24 - 190 VDC)	RGC1A60A15KGU	RGC1A60A25KGU	RGC1A60A30KGU				
600 VAC, 1200 Vp, IO	4 - 32 VDC	RGC1B60D15KGU	RGC1B60D25KGU	RGC1B60D30KGU				

		Power connection: Box 'G'									
Rated voltage, Blocking voltage, Switching mode	Control voltage	-	40 AAC (3200 A²s) 35 mm	40 AAC (6600 A²s) 35 mm	43 AAC (18000 A²s) 35 mm	60 AAC (3200 A²s) 70 mm	60 AAC (6600 A²s) 70 mm	65 AAC (18000 A²s) 70 mm			
400 VAC 1200 Vm	4 - 32 VDC	-	RGC1A60D40KGU	-	RGC1A60D42KGU	RGC1A60D60KGU	-	RGC1A60D62KGU			
600 VAC, 1200 Vp ZC	20 - 275 VAC (24 - 190 VDC)	-	RGC1A60A40KGU	-	RGC1A60A42KGU	RGC1A60A60KGU	-	RGC1A60A62KGU			
	4 - 32 VDC	-	-	RGH1A60D41KGU	-	-	RGH1A60D60KGU	-			
600 VAC, 1600 Vp ZC	20 - 275 VAC (24 - 190 VDC)	-	-	RGH1A60A41KGU	-	-	RGH1A60A60KGU	-			
600 VAC, 1200 Vp, IO	4 - 32 VDC	-	RGC1B60D40KGU	-	RGC1B60D42KGU	RGC1B60D60KGU	-	RGC1B60D62KGU			

Integrated over temperature protection

Rated voltage, Blocking voltage, Switching mode	Control voltage	30 AAC (1800 A ² s) 22.5 mm	40 AAC (3200 A²s) 35 mm	43 AAC (18000 A²s) 35 mm	60 AAC (3200 A²s) 70 mm	65 AAC (18000 A²s) 70 mm	85 AAC (6600 A²s) 70 mm + fan	85 AAC (18000 A²s) 70 mm + fan
600VAC, 1200Vp ZC	5 - 32 VDC	RGC1A60D30GKEP	RGC1A60D40GGUP	RGC1A60D42GGEP	RGC1A60D60GGUP	RGC1A60D62GGEP	RGC1A60D90GGzP	RGC1A60D92GGEP
	20 - 275VAC (24 - 190 VDC)	RGC1A60A30GKEP	RGC1A60A40GGUP	RGC1A60A42GGEP	RGC1A60A60GGUP	RGC1A60A62GGEP	RGC1A60A90GGzP	RGC1A60A92GGEP

x= control connection type, x='K' for screw, x='M' for spring z= Type Configuration, z='E' for E-type layout, z='U' for U-type layout ZC = Zero Cross Switching, 10 = Instant On Switching * Similar models are available for 690 VAC rated voltage Further details are available on online datasheets at www.productselection.net

CARLO GAVAZZI Automation Components. Specifications are subject to change without notice. Illustrations are for example only.

RGS 5 and se

The RG Current Sensing (CS) series is able to detect variations in the load current thanks to its integrated current measurement. The load current to be used as a reference is set and recorded through a TEACH procedure which can be done either locally or remotely.

During operation, the actual load current is compared to the set point and if a deviation >16.67% (1/6) is observed an alarm is issued to signal a partial load failure. This feature allows 6 loads to be connected to one solid state switch and have a detection of load failure in case only one of the loads fail.

Upon issue of the partial load failure alarm, the output of the solid state switch is not inhibited and so the remaining loads connected to the RGC1S or RGS1S can be switched as dictated by the specific process.



Plug and play

RGC1S series

- Integrated heatsink
- Partial load failure detection 1/6
- Ratings up to 660 VAC, 85 AAC @ 40 °C (104 °F)
- I²t up to 18,000 A²s
- 4-32 VDC control voltage range
- Integrated varistor for overvoltage protection
- 100 kArms short circuit current rating acc. to UL 508

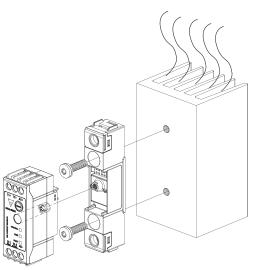
C € ^c(UL) US EHE

RGS1S series

- Product width 22.5 mm, heatsink not integrated
- Partial load failure detection 1/6
- Ratings up to 660 VAC, 90 AAC, 18,000 A²s
- 4-32 VDC control voltage range
- Integrated varistor for overvoltage protection
- 100 kArms short circuit current rating acc. to UL 508

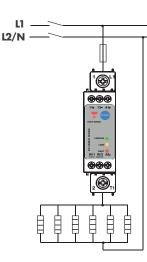


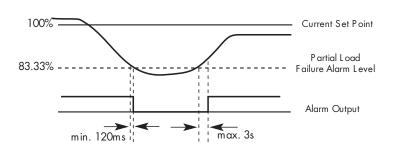
Mounting of the RGS1S on a heatsink





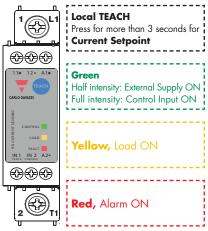
Partial load failure detection





With the RGC1S, RGS1S it is possible to detect a load failure even when multiple loads are connected to one SSR. A maximum of 6 loads can be connected to the RGC1S or RGS1S. In case of a failure of 1 heater, whereby current will deviate from setpoint by 1/6 (16.67%), a partial load failure alarm is issued. The other 5 heaters will continue to be controlled as required by the specific process in the presence of a partial load failure alarm

User interface



Visual alarm indication	1	
Locked TEACH	1 flash	
Open SSR / Open heater	2 flashes	
SSR Overtemperature	3 flashes	
SSR short circuit	4 flashes	
No TEACH setpoint	50%	
Partial load failure	100%	

Selection guide

RGC1S series (integrated heatsink)

Rated voltage, Blocking voltage, Switching mode	23 AAC (525 A²s) 22.5 mm	25 AAC (1800 A²s) 22.5 mm - Short	25 AAC (18000 A²s) 22.5 mm - Short	30 AAC (1800 A ² s) 22.5 mm	30 AAC (6600 A ² s) 22.5 mm	43 AAC (18000 A²s) 35 mm	65 AAC (18000 A²s) 70 mm	85 AAC (18000 A²s) 70 mm + fan
600 VAC, 1200 Vp	RGC1S60D20GKEP	RGC1S60D25GKEP	RGC1S60D26GGEP	RGC1S60D30GKEP	RGC1S60D31GKEP	RGC1S60D41GGEP	RGC1S60D61GGEP	RGC1S60D90GGEP
ŹC			_	_		RGC1S60D41GGUP	RGC1S60D61GGUP	

RGS1S series (no heatsink)

Rated voltage, Blocking voltage, Switching mode	30 AAC (1800 A²s) 22.5 mm	65 AAC (18000 A²s) 35 mm	90 AAC (18000 A²s) 22.5 mm	-		-		-
600 VAC, 1200 Vp	RGS1S60D30GKEP	-	RGS1S60D92GGEP	-	-			-
źc	-	RGS1S60D61GGUP	-	-	-	-	-	-

GK = box clamps for control terminals, screws for power terminals | GG = box clamps for control terminals, box clamps for power terminals

Further details are available on online datasheets at www.gavazziatomation.com

ZC = Zero cross switching

RGCIF series ated fuse

The RGC1F is a series of solid state contactors which integrate protection by means of an on-board semiconductor fuse. The fuse is easily accessible through the front panel of the device. The series consists of two versions, the RGC1FA and the RGC1FS.

The RGC1FA is a version including just the solid state switch and the integrated fuse for protection of the SSR in case of short circuit conditions.

The RGC1FS is a more sophisticated version that apart from the integrated fuse provides also additional monitoring for load status, fuse failure, and SSR malfunction. Alarm status is visible by means of an LED and is also available through an alarm output for remote signalling.



Fit and forget

RGC1F series

- Integrated heatsink
- 35 mm product width
- Zero cross switching
- Ratings up to 660 VAC, 40 AAC @ 40 °C (104 °F)
- 4.5-32 VDC control voltage range
- Integrated varistor for overvoltage protection
- 100 kArms short circuit current rating acc. to UL 508
- Monitoring for load and SSR malfunction (RGC1FS)

The RGC1FS series: 4 functions at 1 go

Switch

Solid state switch with integrated heatsink

Protection

Integrated fuse holder and fast acting semiconductor fuse for protection against short circuit currents up to 100kArms

Monitoring

Monitoring and detection of open fuse, load loss, solid state switch malfunction

Alarm

Visual indication through a red LED on the front facia and normally closed alarm output

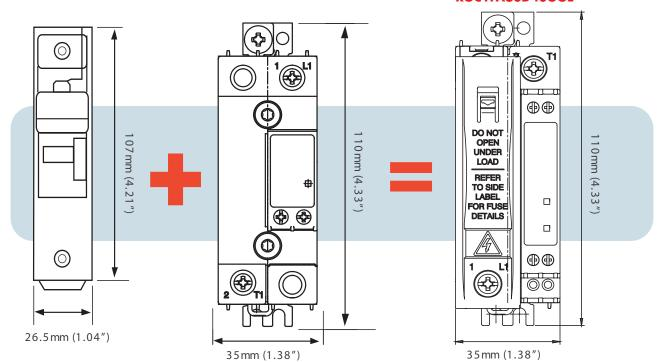
CC USED RGC1F.40 not UL approved



Space saving with integrated solutions

Fuse and fuse holder

- 40 AAC Solid State Contactor: RGC1A60D40KGE
- 40 AAC Solid State Contactor with integrated fuse in 35 mm product width: **RGC1FA60D40GGE**



Easy accessible fuse



1. Preperation for opening fuse holder



2. Opening or closing the fuse holder



- Removal or Insertion of fuse
- Pressing downwards the fuse-holding clip to insert or remove the fuse

Selection guide

Options	Rated voltage, Blocking voltage	Control voltage	20 AAC 35 mm	30 AAC 35 mm	40 AAC 35 mm
Fuse	230 VAC, 800 Vp	3 - 32 VDC	RGC1FA23D20GGE	RGC1FA23D30GGE	RGC1FA23D40GGE
Fuse	600 VAC, 1200 Vp	4.5 - 32 VDC	RGC1FA60D20GGE	RGC1FA60D30GGE	RGC1FA60D40GGE
Fuse + Monitoring	230 VAC, 800 Vp	3 - 32 VDC	RGC1FS23D20GGE	RGC1FS23D30GGE	RGC1FS23D40GGE
Fuse + Monitoring	600 VAC, 1200 Vp	4.5 - 32 VDC	RGC1FS60D20GGE	RGC1FS60D30GGE	RGC1FS60D40GGE

Further details are available on online datasheets at www.gavazziatomation.com

CARLO GAVAZZI Automation Components. Specifications are subject to change without notice. Illustrations are for example only.

Switches

RGC1P and RGS1P series controllers

In a number of applications, the output signal from measuring and monitoring devices is an analog signal that needs to be converted to a digital signal to switch a 'common' solid state relay. This can be costly, occupies additional space in the panel and takes a longer time to install.

With the RG proportional controllers there is no need for this conversion since they can be controlled directly with an analog signal. Based on the analog input signal, the RG controller calculates the output power needed by the process and controls the load accordingly.

The RG proportional controller is equipped with user selectable switching modes to address different application such as speed control of AC fans, light dimming, very fine temperature control and reduction of visual flickering associated with short wave infrared heaters.





Analog input, power control solutions

Features

- Selectable switching modes
- 4-20 mA, 0-10 V, 0-5 V, 1-5 V or external pot input
- Integrated heatsink (RGC1P)
- Operational voltage up to 660 VAC
- Current rating up to 63 AAC (RGC1P), 90 AAC (RGS1P)
- Integrated output overvoltage protection
- 18,000 A²s for MCB protection coordination
- LED indication for control and load status
- 100 kArms short circuit current rating acc. to UL 508



CE, UR, CSA for RGS1P



Benefits

Energy saving

Switching the load for less than a half mains cycle makes it possible to regulate speed of AC fans and to mantain a temperature closer to set point leading to potential savings in consumed energy

Inventory reduction

Multifunction controller that integrates various switching modes in one unit

Easy to use

Switching mode is easily selectable with a selector knob. Tamper proof covers, RGTMP, are available

Less down time, lower maintenance costs

RG controllers adopt integrated ouput overvoltage protection, high surge current capability and process technology that reduces thermo-mechanical stresses on output chips extending the controller lifetime

CARLO GAVAZZI Automation Components. Specifications are subject to change without notice. Illustrations are for example only.



A compact, easy to use solid state solution for power control

Switching modes for the RGC1P, RGS1P

Mode 1: Phase angle switching

low resolution by firing at any point within a mains half cycle.

Ideal for: Speed control of AC fans, light dimming, fine heater control (such as infrared heaters)



Mode 2: 1x Full cycle switching

1 mains full cycle resolution, less noisy than Mode 1.

Ideal for: Heater control of standard heater elements , long and medium wave infrared heaters

Mode 3: 4x Full cycle switching Mode 4: 16x Full cycle switching

4 or 16 mains full cycle resolution, heater lifetime expectancy less than Modes 1 and 2, less noisy than Mode 2.

Ideal for: Control of standard heater elements and heater elements with a low thermal inertia

Selection guide

RGC1P..AA.., RGC1P..V.. (integrated heatsink)



Mode 5: Advanced full cycle switching

non firing in mains half cycles, firing in mains full cycle at >50% input to reduce visual flickering of lamps.

Ideal for: Short and medium wave infrared heaters



Mode 6: Mode 4 with a soft start

Soft start on power up of Mode 4 and when non firing is >5sec to reduces peak inrush currents.

Ideal for: Heater elements which change resistance with time and temperature



Mode 7: Mode 5 with a soft start

Soft start on power up of Mode 5 and when non firing is >5sec to reduces peak inrush currents.

Ideal for: Short and medium wave infrared heaters

Control input	Output voltage	Supply voltage	15 AAC (1800 A²s) 35 mm	30 AAC (1800A²s) 35 mm	43 AAC (18000 A²s) 35 mm	50 AAC (3200 A²s) 70 mm	63 AAC (18000 A²s) 70 mm
	85 - 265 VAC	-	RGC1P23AA12E	RGC1P23AA30E	RGC1P23AA42E	RGC1P23AA50E	RGC1P23AA62E
4-20 mA	190 - 550 VAC	-	RGC1P48AA12E	RGC1P48AA30E	RGC1P48AA42E	RGC1P48AA50E	RGC1P48AA62E
	410 - 660 VAC	-	-	RGC1P60AA30E	RGC1P60AA42E	-	RGC1P60AA62E
	85 - 265 VAC	24 VDC/ VAC	RGC1P23V12ED	RGC1P23V30ED	RGC1P23V42ED	RGC1P23V50ED	RGC1P23V62ED
		90 - 250 VAC	RGC1P23V12EA	RGC1P23V30EA	RGC1P23V42EA	-	RGC1P23V62EA
0-10 V 0-5 V		24 VDC/ VAC	RGC1P48V12ED	RGC1P48V30ED	RGC1P48V42ED	RGC1P48V50ED	RGC1P48V62ED
1-5 V External pot –	190 - 550 VAC	90 - 250 VAC	RGC1P48V12EA	RGC1P48V30EA	RGC1P48V42EA	-	RGC1P48V62EA
	410 (/0.946	24 VDC/ VAC	-	RGC1P60V30ED	RGC1P60V42ED	-	RGC1P60V62ED
	410 - 660 VAC	90 - 250 VAC	-	RGC1P60V30EA	RGC1P60V42EA	-	RGC1P60V62EA

RGS1P..AA.., RGS1P..V.. (no heatsink)

Control input	Output voltage	Supply voltage	50 AAC (1800 A²s) 35 mm	90 AAC (18000 A²s) 35 mm			
	85 - 265 VAC	-	RGS1P23AA50E	RGS1P23AA92E	-	-	-
4-20 mA	190 - 550 VAC	-	RGS1P48AA50E	RGS1P48AA92E	-	-	-
	410 - 660 VAC	-	RGS1P60AA50E	RGS1P60AA92E	-	-	-
	85 - 265 VAC	24 VDC/ VAC	RGS1P23V50ED	RGS1P23V92ED	-	-	-
		90 - 250 VAC	RGS1P23V50EA	RGS1P23V92EA	-	-	-
0-10 V 0-5 V	190 - 550 VAC	24 VDC/ VAC	RGS1P48V50ED	RGS1P48V92ED	-	-	-
1-5 V External pot		90 - 250 VAC	RGS1P48V50EA	RGS1P48V92EA	-	-	-
	410 //0.946	24 VDC/ VAC	RGS1P60V50ED	RGS1P60V92ED	-	-	-
	410 - 660 VAC	90 - 250 VAC	RGS1P60V50EA	RGS1P60V92EA	-	-	-

CARLO GAVAZZI Automation Components. Specifications are subject to change without notice. Illustrations are for example only.

RGC1P..K and RGS1P..K series

Short wave infrared (SWIR) heaters are nowadays used in a wide range of different applications due to their efficiency in reaching high temperatures in a very short time and hence have the advantage of being more energy efficient over other type of heaters.

The main issue with SWIR is that they exhibit a high cold to hot resistance ratio which results in a very high inrush current on start up from a cold condition. Because of this inrush current, solid state relays have to be over-engineered to handle the surge current. Upstream protection may also trip unneccessarily on start up.

The RGC1P, RGS1P..K variants have been designed to tackle these issues. Upon starting from a cold condition a soft start is performed in order to apply the voltage and current to the load smoothly. This reduces the inrush current when SWIR heaters are switched on from a cold state.





Solid state relays with a soft starting feature

Features

- Soft start on power up or when non firing period is >5 seconds
- Soft start time settable to max. 5 seconds
- Integrated heatsink (RGC1P)
- Operational voltage up to 660 VAC
- Max. current rating 63 AAC (RGC1P), 90 AAC (RGS1P)
- Control voltage 24 VDC
- Integrated output overvoltage protection
- 18,000 A²s for MCB protection coordination
- LED indication for control and load status
- 100 kArms short circuit current rating acc. to UL 508



Benefits

Extended heater lifetime

Eliminating the peak inrush current which can be as high as 15x In extends the heater lifetime

Trouble free startup

No peak inrush current exhibited with RGC1P.K, RGS1P.K. Upstream protection does not trip unnecessarily on start up. There is no need to overengineer on the protection and the solid state relay

Low downtime, less maintenance costs

Ensured with integrated ouput overvoltage protection, high surge current capability and process technology that reduces thermal and mechanical stresses on output chips extending the controller lifetime



Enjoy the benefits of SWIR heaters without the problematics of inrush currents

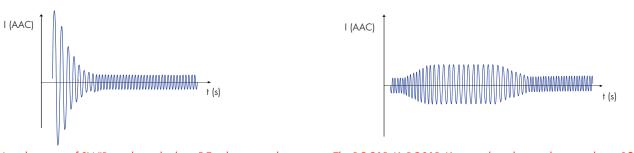


SWIR are used when lower power consumption and faster process cycles are needed.

SWIR resistance is however affected by changes in temperature. This results in a very high inrush current upon starting which can be a nuisance. The RGC1P..K and RGS1P..K are intended to reduce this inrush current by performing a soft start when starting from a cold state.

Extending SWIR heater lifetime Starting SWIR with a 'common' solid state relay

Using soft starting for switchin g on SWIR from a cold state



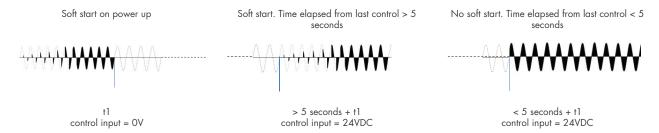
Inrush current of SWIR can be as high as **15x** the nominal current



Soft starting only when the SWIR is in a cold state

The cause of the inrush current associated with SWIR is due to the very low resistance of such heaters when in a cold state. When the SWIR is in a hot condition the resistance is stable and no inrush current is exhibited.

For this reason, the RGC1P..K and RGS1P..K do not exhibit a soft start every time a control voltage is applied but only on startup and when control signal has been missing for the previous 5 seconds.



Selection guide

RGC1P..K.. (integrated heatsink)

Control voltage	Output voltage	Supply voltage	30 AAC (1800 A²s) 35 mm	43 AAC (18000 A²s) 35 mm	63 AAC (18000 A²s) 70 mm
24 VDC	85 - 265 VAC	24 VDC/AC	RGC1P23K30ED	RGC1P23K42ED	RGC1P23K62ED
	190 - 550 VAC	24 VDC/AC	RGC1P48K30ED	RGC1P48K42ED	RGC1P48K62ED
	410 - 660 VAC	24 VDC/AC	RGC1P60K30ED	RGC1P60K42ED	RGC1P60K62ED

RGS1P..K. (no heatsink)

	Control voltage	Output voltage	Supply voltage	50 AAC (1800 A²s) 35 mm	90 AAC (18000 A²s) 35 mm	-
	24 VDC	85 - 265 VAC	24 VDC/AC	RGS1P23K50ED	RGS1P23K92ED	-
		190 - 550 VAC	24 VDC/AC	RGS1P48K50ED	RGS1P48K92ED	-
	410 - 660 VAC	24 VDC/AC	RGS1P60K50ED	RGS1P60K92ED	-	

RGS1D and RGC1D series

Apart from switching of AC loads, the RG series caters also for switching of DC loads with the RGS1D and RGC1D series.

The RGC1D is offered with integrated heatsink whilst the RGS1D is suitable for panel mounting or for mounting on heatsinks which are specific to the particular application in which the solid state relay is to be used.

Switching is done through an IGBT power semiconductor which is protected by an integrated free-wheeling diode. Ratings extend to 1000 VDC, 25 ADC. Maximum operational temperature goes up to +80 °C (+176 °F).



RGS1D series

- Without integrated heatsink
- Product width 17.5 mm
- Ratings up to 1000 VDC, 25 ADC
- 4.5 32 VDC control voltage range



RGC1D series

- Integrated heatsink
- Product width 17.5 mm
- Ratings up to 1000 VDC, 15 ADC @ 40 °C (104 °F)
- 4.5 32 VDC control voltage range



Repeatable and reliable

The RG solutions are fully solid state. Lifetime is not compromised by contact arcing. The need for frequent replacements is hence eliminated

Efficient heat dissipation

This series of DC switching solid state switches boasts of high thermal efficiency thanks to the power assembly processes adopted in the RG series

Space saving

Product width of the RGS1D and RGC1D is only 17.5 mm. This enables compact control panel designs





Applications

Switching of photovoltaic strings

The 1000VDC rating makes the RGS1D and the RGC1D the ideal solid state switch for the switching of strings in photovoltaic panels. A photovoltaic installation is a long term investment that can only be sustained by a using reliable equipment which ensures minimum downtimes. Unlike electromechanical solutions, the RG series is a fully solid state solution offering a much longer lifetime. Carlo Gavazzi product offering covers also monitoring and smart control systems as well as surge protectors for such applications.

Ask for more information about EOS-Array Control Systems and L-Guard series of Surge protectors from a Carlo Gavazzi representative.

Ambient heating in train cabins

In train applications it is common to have DC voltages which can go well over 600 VDC. The 1000 VDC operational voltage associated with the RGS1D and RGC1D enables this solid state switch to be used to control DC loads used for ambient heating in such applications. Working temperature requirements are covered by the wide operating range of the RGC1D, RGS1D.





Selection guide

Model	Output voltage	Control voltage	Connection control / power	15 ADC 17.5 mm	25 ADC 17.5 mm
No heatsink	24 - 1000 VDC	4.5 - 32 VDC	Screw / Screw	RGS1D1000D15KKE	RGS1D1000D25KKE
With integrated heatsink	24 - 1000 VDC	4.5 - 32 VDC	Screw / Screw	RGC1D1000D15KKE	-

OUR SALES NETWORK IN EUROPE

AUSTRIA

Carlo Gavazzi GmbH Ketzergasse 374, A-1230 Wien Tel: +43 1 888 4112 Fax: +43 1 889 10 53 office@carlogavazzi.at

BELGIUM

Carlo Gavazzi NV/SA Mechelsesteenweg 311, B-1800 Vilvoorde Tel: +32 2 257 4120 Fax: +32 2 257 41 25 sales@carlogavazzi.be

DENMARK

Carlo Gavazzi Handel A/S Over Hadstenvej 40, DK-8370 Hadsten Tel: +45 89 60 6100 Fax: +45 86 98 15 30 handel@gavazzi.dk

FINLAND

Carlo Gavazzi OY AB Petaksentie 2-4, FI-00630 Helsinki Tel: +358 9 756 2000 Fax: +358 9 756 20010 myynti@gavazzi.fi

FRANCE

Carlo Gavazzi Sarl Zac de Paris Nord II, 69, rue de la Belle Etoile, F-95956 Roissy CDG Cedex Tel: +33 1 49 38 98 60 Fax: +33 1 48 63 27 43 french.team@carlogavazzi.fr

GERMANY

Carlo Gavazzi GmbH Pfnorstr. 10-14 D-64293 Darmstadt Tel: +49 6151 81000 Fax: +49 6151 81 00 40 info@gavazzi.de

GREAT BRITAIN

Carlo Gavazzi UK Ltd 4.4 Frimley Business Park, Frimley, Camberley, Surrey GU16 7SG Tel: +44 1 276 854 110 Fax: +44 1 276 682 140 sales@carlogavazzi.co.uk

ITALY

Carlo Gavazzi SpA Via Milano 13, I-20020 Lainate Tel: +39 02 931 761 Fax: +39 02 931 763 01 info@gavazziacbu.it

NETHERLANDS

Carlo Gavazzi BV Wijkermeerweg 23, NL-1948 NT Beverwijk Tel: +31 251 22 9345 Fax: +31 251 22 60 55 info@carlogavazzi.nl

NORWAY

Carlo Gavazzi AS Melkeveien 13, N-3919 Porsgrunn Tel: +47 35 93 0800 Fax: +47 35 93 08 01 post@gavazzi.no

PORTUGAL

Carlo Gavazzi Lda Rua dos Jerónimos 38-B, P-1400-212 Lisboa Tel: +351 21 361 7060 Fax: +351 21 362 13 73 carlogavazzi@carlogavazzi.pt

SPAIN

Carlo Gavazzi SA Avda. Iparraguirre, 80-82, E-48940 Leioa (Bizkaia) Tel: +34 94 480 4037 Fax: +34 94 431 6081 gavazzi@gavazzi.es

SWEDEN

Carlo Gavazzi AB V:a Kyrkogatan 1, S-652 24 Karlstad Tel: +46 54 85 1125 Fax: +46 54 85 11 77 info@carlogavazzi.se

SWITZERLAND

Carlo Gavazzi AG Verkauf Schweiz/Vente Suisse Sumpfstrasse 3, CH-6312 Steinhausen Tel: +41 41 747 4535 Fax: +41 41 740 45 40 info@carlogavazzi.ch

OUR SALES NETWORK IN THE AMERICAS

USA

Carlo Gavazzi Inc. 750 Hastings Lane, Buffalo Grove, IL 60089, USA Tel: +1 847 465 6100 Fax: +1 847 465 7373 sales@carlogavazzi.com **CANADA** Carlo Gavazzi Inc.

2660 Meadowvale Boulevard, Mississauga, ON L5N 6M6, Canada Tel: +1 905 542 0979 Fax: +1 905 542 22 48 gavazzi@carlogavazzi.com

MEXICO

Carlo Gavazzi Mexico S.A. de C.V. Calle La Montaña no. 28, Fracc. Los Pastores Naucalpan de Juárez, EDOMEX CP 53340 Tel & Fax: +52.55.5373.7042 mexicosales@carlogavazzi.com

BRAZIL

Carlo Gavazzi Automação Ltda. Av. Francisco Matarazzo, 1752 Conj 2108 - Barra Funda - São Paulo/SP Tel: +55 11 3052 0832 Fax: +55 11 3057 1753 info@carlogavazzi.com.br

OUR SALES NETWORK IN ASIA AND PACIFIC

MALTA

Zejtun

Carlo Gavazzi Ltd

SINGAPORE

Carlo Gavazzi Automation Singapore Pte. Ltd. 61 Tai Seng Avenue #05-06 UE Print Media Hub Singapore 534167 Tel: +65 67 466 990 Fax: +65 67 461 980 info@carlogavazzi.com.sg MALAYSIA Carlo Gavazzi Automation (M) SDN. BHD. D12-06-G, Block D12, Pusat Perdagangan Dana 1, Jalan PJU 1A/46, 47301 Petaling Jaya, Selangor, Malaysia. Tel: +60 3 7842 7299 Fax: +60 3 7842 7299 sales@gavazzi-asia.com

CHINA

ITALY

Belluno

Carlo Gavazzi Automation (China) Co. Ltd. Unit 2308, 23/F., News Building, Block 1,1002 Middle Shennan Zhong Road, Shenzhen, China Tel: +86 755 83699500 Fax: +86 755 83699300 sales@carlogavazzi.cn

Carlo Gavazzi Controls SpA

HONG KONG Carlo Gavazzi Automation

LITHUANIA

Kaunas

Hong Kong Ltd. Hong Kong Ltd. Unit 3 12/F Crown Industrial Bldg., 106 How Ming St., Kwun Tong, Kowloon, Hong Kong Tel: +852 23041228 Fax: +852 23443689

Uab Carlo Gavazzi Industri Kaunas

OUR COMPETENCE CENTRES AND PRODUCTION SITES

DENMARK

Carlo Gavazzi Industri A/S Hadsten

CHINA

Carlo Gavazzi Automation (Kunshan) Co., Ltd. Kunshan

HEADQUARTERS

Carlo Gavazzi Automation SpA Via Milano, 13 I-20020 - Lainate (MI) - ITALY Tel: +39 02 931 761 info@gavazziautomation.com







www.gavazziautomation.com

