

product specification

CSP118

18 inch Subcardioid Subwoofer





Overview

The CSP118 is a portable, subcardioid subwoofer module intended for a wide range of venues. It includes a single, high power 18 inch direct-radiating woofer in a compact enclosure. An M20-threaded connector plate is centered on the CSP118's top panel for use with the optional, height-adjustable SP1 Speaker Pole. This pole's M20 threaded bolt screws securely into the connector plate and is used to mount loudspeakers equipped with a 35 mm / 1.38 inch pole socket directly above the CSP118. Four vibration isolation feet prevent spurious vibrations and "walking". When stacking enclosures, the vibration isolators nest in recesses in the enclosure below.

The CSP118 incorporates Fulcrum's patent-pending *Passive Cardioid Technology*™ to overcome one of the major challenges of many loudspeakers: excessive rear LF radiation. Unlike active cardioid loudspeakers, Fulcrum's passive cardioid technology does not require an additional amplifier channel or additional transducer to achieve its impressive low frequency directional control: 10 dB of rear rejection over the subwoofer's operating range.

Fulcrum Acoustic's **TQ**[™] processing is an integral part of the CSP118 design. Sound, innovative acoustical design combined with state of the art digital processing leads to exceptional clarity and precise transient response, even at very high sound pressure levels. The required digital signal processing can be provided by one of many supported platforms.

Performance Specifications¹

Operating Mode

Single-amplified w/ DSP

Operating Range ²

29 Hz to 137 Hz

Nominal Beamwidth

Subcardioid (10 dB rear rejection) within operating range

Transducer

LF: 18.0" woofer, 4.0" voice coil; ceramic magnet

Power Handling @ Nominal Impedance 3

98 V / 1200 W @ 8 Ω

Nominal Sensitivity @ Input Voltage 4 (half / whole space)

103 dB / 97 dB @ 2.83 V

Nominal Maximum Continuous SPL (half / whole space)

140 dB / 134 dB peak 134 dB / 128 dB continuous

Equalized Sensitivity @ Input Voltage 5 (half / whole space)

100 dB / 94 dB @ 2.83 V

Equalized Maximum SPL 6 (half / whole space)

136 dB / 130 dB peak 130 dB / 124 dB continuous

Recommended Power Amplifier

1200 W to 1800 W @ 8 Ω

Physical Specifications

Connections

(2) Neutrik NL4 Speakon

Pin 1+/-: LF Pin 2+/-: NC

Mounting / Suspension Points

M20 threaded speaker pole mounting plate, (6) M10 x 1.5 eye bolt angle points, (16) M6 x 1.0 caster kit points

(4) vibration isolation feet

Dimensions / Weight

See page 4

Finish

Black painted enclosure w/ matte black grille

Options

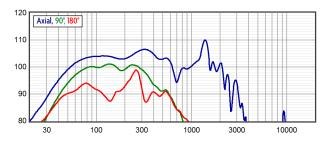
CSP Caster Kit

SP1 Speaker Pole

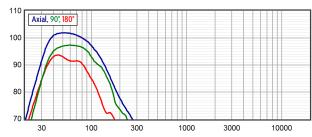
Height-adjustable between 905 mm / 35.6 in and 1450 mm / 57.1 in



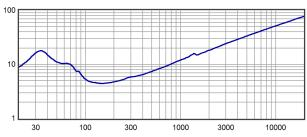
Axial Sensitivity (dB SPL, 2.83 V @ 1 m, half space) 7,8



Axial Processed Response (dB, half space)^{7, 9}



Impedance (ohms)

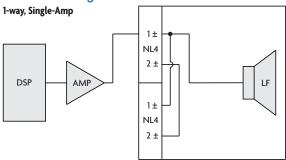




Technologies

The CSP118's subcardioid behavior is produced by a meticulously conceived acoustical circuit which balances the position of the low frequency driver, the enclosure depth and volume, and specially constructed rear-mounted ports which include a calibrated resistive element. By opting for a subcardioid pattern as opposed to a pure, hyper or super cardioid pattern, the rear rejection increases when the modules are deployed in a subwoofer array.

Connection Diagram



Mechanical Specification Drawings

2D and 3D DXF dimensional drawings are available for download at $www.fulcrum\mbox{-}acoustic.com/support \,.$

Notes

¹ **Performance Specifications** All acoustic specifications rounded to nearest whole number. External DSP with Fulcrum Acoustic-provided settings is required to achieve the specified performance.

² **Operating Range** The frequency range within which the processed response is within 10 dB of the average.

³ Power Handling Based on the AES power handling of the transducers.

⁴ Nominal Sensitivity The 1-meter-referenced SPL produced by a 1 watt band limited pink noise signal, with no processing applied.

 $^{^5}$ **Equalized Sensitivity** The 1-meter-referenced SPL produced when an EIA-426-B signal is applied to an equalized loudspeaker system, at a level which produces a total power of 1 watt, in sum, to the loudspeaker subsections.

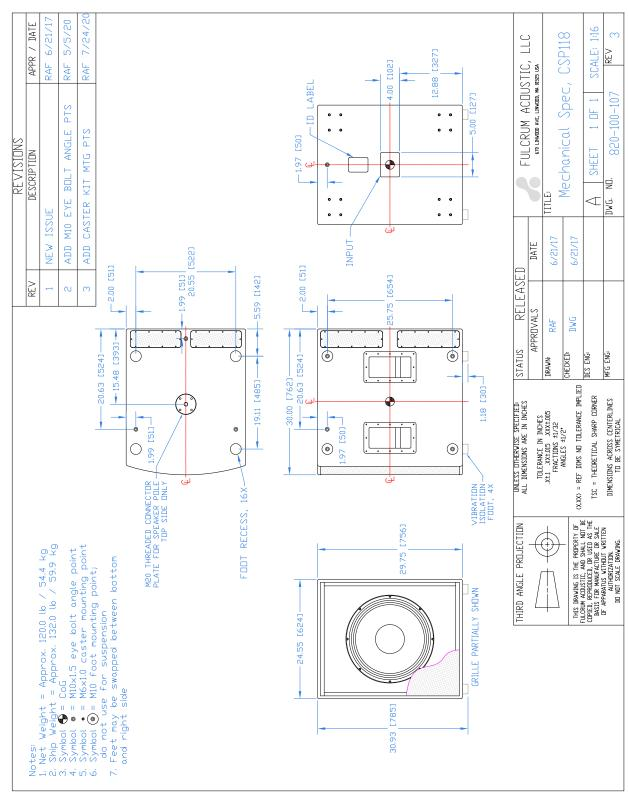
 $^{^6}$ **Equalized Maximum SPL** The 1-meter-referenced SPL produced when an EIA-426-B signal is applied to an equalized loudspeaker system, at a level which drives at least one subsection to its rated power.

⁷ **Resolution** All response graphs are subjected to 1/6 octave cepstral smoothing with a gaussian weighting function.

⁸ Axial Sensitivity The SPL plotted against frequency for a 1 watt swept sine wave, referenced to 1 m with no signal processing.

⁹ Axial Processed Response The axial magnitude response with recommended signal processing applied.





Drawing is reduced. Do not scale.