

CUSTOM BOATS

Aluminum, Flat-Bottomed

At Beavertail, we're building a legacy one boat at a time. In this one size fits all world, we're proud to go against the grain and build a boat specific to your needs, not what a production line thinks you should have. At the heart of every Beavertail boat, you'll find features that other manufacturers call "options", but we consider them standard equipment.



FEATURES:

- All Welded, Durable 100 Gauge Aluminum Hull, Stern & Sidewalls
- Flat, Diamond Plate Floors & Forward Deck for an Ultra-Stable System
- Foam-Filled Floor, Front Deck & Flotation Pods for Extra Lift & Load Offset
- Exclusive Forward Tapered Front Deck to Run Water out of the Bow
- Drop Floor in Stern for Securing Batteries & Fuel Tank
- 24" Sidewalls
- Two, 10 Ft. Water-Resistant Gun Boxes for Stowing Extra Gear

- HD Rub Rail Sidewall Cap
- Patent Pending Performance Flotation Pods
- Built-In Interior Tubing for Accessory Wiring
- Front and Rear Exterior Grab Handles
- Interior Mounted HD Tie-Down Loops
- HD Olive Drab Paint For A Non-Reflective Wear-Resistant Finish

AVAILABLE BOATS:

#400106 - 15' Long with 48" Wide Bottom

#400009 - 16' Long with 48" Wide Bottom

#400107 - 16' Long with 54" Wide Bottom

#400110 - 17' Long with 54" Wide Bottom

#400112 - 18' Long with 54" Wide Bottom

#400111 - 17' Long with 60" Wide Bottom #400113 - 18' Long with 60" Wide Bottom

#400116 - 20' Long with 60" Wide Bottom

#400117 - 20' Long with 72" Wide Bottom

Note: Boat shown with optional Swamp Lights, Motor, Trolling Motor Mount, Camo Seating and Camo Paint upgrade.

Exclusive Forward Tapered Front Deck to Run Water Out of the Bow Drain Hole and Away From You and Your Gear

Flat Tread Plate Floors and Forward Deck For an Ultra Stable Operating Platform Olive Drab Paint
Heavy-Duty
Rub Rail
Sidewall
Cap

Olive Drab Paint
for a Non-Reflective
Wear-Resistant Finish.
Note: Camo Paint
upgrade shown

Super-Durable

Interior Mounted Heavy-Duty Tie-Down Loops

Drop Floor in Stern for Securing Batteries and Fuel Tank

Front and Rear Exterior Grab Handles



Foam-Filled Floor Front Deck and Pods for Extra Flotation and Load Off-Set Built-in Interior Tubing for Accessory Wiring

Two, 10 Ft. Water-Resistant Gunnel Boxes for Stowing Firearms, Fishing Rods and Extra Gear 24 " Sidewalls

All Welded, Durable .100 Gauge Aluminum Hull, Stern and Sidewall Construction (.125 available) Patent Pending Performance Flotation Pods



Shown Left: Standard Equipment with Optional Long Shaft Motor, Seats and Trailer.

BOAT OPTIONS

For Custom Boats



AVAILABLE OPTIONS:

- #400235 Custom Camo Paint
- #400197 Navigation Lights (Switched Front & Rear w/ Panel)
- #401174 LED Swamp Headlights (Rigid Industries E-Series 10" Flood/Spot Combo)
- #400198 Swamp Headlights (Switched 1 Spot, 1 Flood w/ Panel)
- #400036 Bilge Pump (Switched)
- #400196 3 Interior Lights (Switched)
- #400851 12 Volt Plug-In (Front or Rear)
- #400027 Removable Stand Up Bar
- #400259 Camouflage Seat (w/ Hydraulic Pedestal)

- #400237 Seat Pedestal Bases (Welded Into Boat Floor)
- #400132 Center Console with Steering Wheel & Cables
- **#XXXXXX Side Console with Steering Wheel & Cables**
- **#XXXXXX** 15" Front Deck Extension
- #400006 15" Front Deck Extension w/ Storage Compartment
- #400227 Trolling Motor Mount System w/ Wiring & Plate
- #400165 Wider Gun Box (Each)
- #400200 Live Well in Starboard Wider Gun Box
- #400252 10' Aluminum Push Pole
- #400169 10' Push Pole Mounting System (Installed)
- #400095 Bow Shooting Platform
- #400195 Dog Ladder

- #400030 Battery 1000 CCA
- #400029 Battery 500 CCA
- #400034 Battery for 6 HP Motor
- #400032 Battery Box
- #400013 20" Transom
- #400270 Fuel Tank
- #4002/01 uci Talik
- #400201 Stake-Off Loops
- #400183 Ice Breaker Corner Guards
- #400015 28" Sidewalls for 48" 60"
- #400178 .125 Gauge Bottom;
- (must have if ordered w/o Keels)



#400198 Swamp Headlights



#401174 LED Swamp Headlights



#400197 Navigation Lights (Front & Rear)



#400196 LED Interior Lights



Switch Panel (for Lights)



#400259 Hydraulic Pedestal Seat



#400237 Seat Pedestal Base



#400165 Wider Gun Box



#400013 20" Transom



#400195 Dog Ladder



#400183 Ice Breaker Corner Guards



#400252 10' Ft. Push Pole W/ #400169 Mount



Shown Left: Optional Flip-Over Style Boat Blind in Muddy Water Timber Tantrum Pattern.



#400227 Trolling Motor Mount System

LONG TAIL MOTORS

Backwater Motors

Beavertail's legendary motors are the 4 x 4's of boat motors. Our design philosophy has strayed considerably from the pack, and our refusal to conform is why we set trends instead of follow them. With models ranging from the lightweight 6.5 HP to the 35 HP beast, we've got a long shaft backwater motor to suit your application.

#400214 - BEAVERTAIL 6.5 HP VANGUARD ALL ALUMINUM SUPER-LITE

The smallest of the Beavertail line, making it the ideal choice for applications where you want to keep weight to a minimum. Lightweight status, big performance. 7 x 4 Performance Series X propeller

#400208 - BEAVERTAIL 13 HP VANGUARD MARINE

A very capable and easy to operate motor that really delivers. Excellent for small to medium boats. 8 x 4 Performance Series X propeller


#401089 - BEAVERTAIL 23 HP VANGUARD MARINE

Energetic and quick starting. This powerhouse features a number of advanced technologies Excellent for small to medium boats.

9 x 4 Performance Series X propeller.

FEATURES:

- Uni-Seamless, Robotics Welded Steel Frame (CNC Milled & Laser Cut For Alignment Accuracy)
- Flat Marine Olive Drab Powder Coat with Zinc-Rich Undercoat Primer Powder Coat
- Patent Pending Stainless Steel Removable Bearing Assemblies
- Upper & Lower Stainless Removable Caps & Housings
- Polished, Ground Balanced & Electroless Nickel-Plated Drive Shaft
- Performance Series Stainless Steel Prop (CAD/CAM Designed for Precision Accuracy, Super Weedless, Heavy Cupped)
- Exclusive 360 Degree Swivel Tailshaft (swings into boat) with True Safety Stop Spring Pin;
- Rubber-Mounted Engine Adjustment Bolts for Motor Trimming Capabilities



#401150 - BEAVERTAIL 26.5 HP KOHLER EFI

Exclusive closed-loop technology. Better fuel efficiency, adapts to weather, reliable starts, all out performance.

9 x 7 Performance Series X propeller

#400212 - BEAVERTAIL 35 HP VANGUARD MARINE

With its legendary power & durability, this is the epitome of what a backwater motor should be. If you need ultimate speed and backwater capability, the 35 is for you.

9 x 6 Performance Series X propeller

#401194 - BEAVERTAIL 37 HP VANGUARD EFI

Exclusive Closed-Loop Technology.

Better fuel efficiency. Adapts to weather.

Reliable Starts.

9 x 6 Performance Series X propeller

BEAVERTAIL PROPS:

Beavertail propellers are designed with a CAD/CAM computer system and are extensively tested to match each engines power characteristics. Other propeller manufacturers simply do not have the computer system and engine detail necessary to design propellers which exactly match engine design. We believe that when you purchase the finest mud motor available, you deserve the finest propeller.

This is the top of the line propeller, specifically designed for the combination of high speed and aggressive mud performance. The Series X Propellers are designed with blades specifically shaped and negatively raked to reduce any chance of weed buildup around the propeller hub. These props are standard on all Beavertail Motors.

AVAILABLE PROPS:

#400855 - 7 x 4 (6 HP)

#400856 - 8 x 4 (13 HP)

#400858 - 9 x 5 (20 HP)

#400862 - 9 x 7 (24 HP, 26.5 HP)

#400860 - 9 x 6 (35 HP)

SURFACE DRIVE MOTORS

Backwater Motors

Beavertail Surface Drive Motors make short work of any swamp, bayou, backwater or slough. With a geometrically reinforced all aluminum frame and housing, frame weight is minimized to deliver outstanding power to weight ratio. We've spent countless hours on the water, pushing and perfecting the frame and drive system to ensure you are getting the most optimized surface drive available.



FEATURES:

- All Aluminum Housing (drastically reduces overall weight)
- Extended Drive Shaft (allows for deeper surface penetration)
- Tilt and Trim Travel Lock
- Easy Access Belt Tensioner
- Easy One Hand Operation

CMC Tilt and Trim Actuator


Hydraulic Actuators are completely self-contained with their own fluid reservoir. They incorporate the pump, motor, reservoir and cylinder all in the same body. This eliminates the need for multiple hydraulic components such as hoses, pumps and cylinders. Actuator can be utilized in almost any type of environment. Made of 100% non-ferrous materials and are totally submersible. They contain a no-leak seal and wiper that keeps dirt and water out of the working parts.

- Actuator Features:
 - 6061 T6 Aluminum Alloy Construction 18.8 Stainless Steel Fasteners Thrust (Extend): 5000 Lbs. Min. Thrust (Retract): 3750 Lbs Min.
- See Back of Catalog Cover For All Beavertail Motor Specs

PERFORMANCE PODS

Revolutionary Flotation Technology

Beavertail's revolutionary Flotation Pod technology changes the game forever. To obtain maximum motor efficiency, you need the longest plane possible. Our Performance Pods not only increase the plane of your boat, but also offer up to 200 Lbs of extra flotation. This extra flotation off-sets the negative performance often associated with the extra weight of a conventional 4-stroke, air-cooled motor. You'll get up on the plane faster, and run through shallow water that bottoms out competitive boats.



FEATURES:

- Up to 200 Lbs of Extra Flotation
- Eliminates Negative Performance Associated with the Weight of a 4-Stroke Air-Cooled Motor
- Eliminates Tail Drag Associated with Shallow Water Running
- Boats Float Flat and Draft Considerably Less Providing Virtually Unlimited Capabilities in Shallow Water
- Dramatically Increases Out of the Hole Take Off
- Significantly Reduces All Transom Back Splash

- Funnels Water To the Propeller in the Shallowest Environments Providing the Ability to Start Out and Get on Plane Conditions Like Never Before
- No "Over-Turning Your Mud Motor" Worries
- Helps Limit Uncontrolled Spins (by acting as a stop)
- Reduces Engine Laboring and Fuel Consumption
- Compliments Engine Power Trim
- Engineered For Strength
- Can Also Function as a Dog Sitting Platform (while stopped)

AVAILABLE PODS:

#400245 Small - Fits 14', 15', 16' Boats

#400244 Medium - Fits 17', 18' Boats

#400243 Large - Fits 20' Boats

BOAT BLINDS

The Original Flip-Over Blind

Beavertail full-size boat blinds are designed not only for exceptional concealment, but also superior functionality. These blinds attach to your boat with our exclusive telescoping frame system, which means no holes to drill and attachment / detachment is a snap. All blinds provide more than enough clearance for everyone in the boat, no matter where you are seated, and are designed to work with both backwater motors and standard outboards. Our Boat Blinds also lay directly on the side rail which means unobstructed access to gun boxes and accessories.



SERIES BOAT BLIND FEATURES:

- 600 Denier Cordura Stitched with Nylon Thread
- Adjustable Telescoping Frame System
- Marine Grade Aluminum, Stainless Steel and Galvanized Frame Tubing
- The Only Gunnel-to-Gunnel Clearance Frame in the Industry
- Ultimate Clearance Allows Use of Bench Seats, Gun Boxes & Storage
- Closeable Shooting Holes
- Sewn-On Vegetation Straps For Complete Camouflage
- Quick Attach / Detach No Drilling
- Can Be Broken Down For Easy Storage / Transport

Exclusively Designed to Run With a Mud Motor; Equally Effective with Outboards

Accommodates Square-Front and V-Front Jon Boats

AVAILABLE SERIES BOAT BLINDS:

#400037 1400 Series - Realtree Max-4

#401144 1400 Series - M.W. Timber Tantrum

#400043 1600 Series - Realtree Max-4

#401145 1600 Series - M.W. Timber Tantrum

#400046 1800 Series - Realtree Max-4

#401146 1800 Series - M.W. Timber Tantrum

#400053 2200 Series - Realtree Max-4

#401147 2200 Series - M.W. Timber Tantrum

1400 SERIES BOAT BLIND

Fits boats 14' to 15' long. Top Beam width 47" to 59". Three closable shooting holes. #400037 - Realtree Max-4 #401144 - Muddy Water Timber Tantrum

1600 SERIES BOAT BLIND

Fits boats 15' to 17' long. Top Beam width 60" to 72". Three closable shooting holes. #400043 - Realtree Max-4 #401145 - Muddy Water Timber Tantrum

1800 SERIES BOAT BLIND

Fits boats 17' to 20' long. Top Beam width 72" to 86". Four closable shooting holes. #400046 - Realtree Max-4 #401146 - Muddy Water Timber Tantrum

2200 SERIES BOAT BLIND

Fits boats 19' to 23' long. Top Beam width 86" to 96". Five closable shooting holes. #400053 - Realtree Max-4 #401147 - Muddy Water Timber Tantrum
















#401153 BOAT BLIND EXTENSION KIT Extends the boat blind frame length by 7 Inches to accommodate varied seating situations. Kit includes 4 Extension poles + hardware.

FLIP-TOP BLIND FEATURES:

- Mounts On Top Of Existing Beavertail 1400/1600/1800 Series Boat Blinds
- ▶ 600 Denier Polyester Shell Provides Concealment & Protection From Elements
- Light-Weight, Powder-Coated Modified Square Aluminum Frame
- Sewn-On Vegetation Straps For Complete Camouflage
- Quick Attach / Detach
- Can Be Broken Down For Easy Storage / Transport
- Adjustable Height From 16 24 Inches
- 8 Feet x 9 Inch Frame Length (1400 / 1600)
- > 11 Feet x 8 Inch Frame Length (1800)

AVAILABLE FLIP-TOP BLINDS:

#400038 1400 Flip-Top - Realtree Max-4 (Fits Beavertail 1400 & 1600 Series Boat Blinds) #400047 1800 Flip-Top - Realtree Max-4 (Fits Beavertail 1800 Series Boat Blind)

Series Boat Blind and

Beavertail Boat

Not Included



BEAVERTAIL SURFACE DRIVE MOTORS

DRIVE TRAIN

ENGINE:

35 HP VANGUARD MARINE V-Twin 90* Overhead Valve Design Digital CDI Ignition 20 Amp Alternator 4350 Rev-Limiter Lighter Flywheel	High Capacity Fuel Pump Stainless Steel Muffler Commercial Quality Components 4200 RPM 3-Yr Engine Warranty	Synchronous Belt Drive Electric Clutch Polished Ground Balanced Electroless Plated Drive Shaft	Aircraft Grade Aluminum Frame and Housing	High Performance 12"x 10" 2 Blade Stainless Steel	Flat Marine Khaki Powder Coat Zinc Rich Undercoat Primer Powder Coat	262 LBS (Approx.)	CMC Tilt and Trim Hydrolic Actuator
37 HP VANGUARD EFI V-Twin 90* Overhead Valve Design Electronic Fuel Injection 993 CC 20/50 Amp Alternator 4750 Rev Limiter Electric Fuel Pump	Stainless Steel Muffler Full Pressure Lubrication System 12 Volt Electric Start Commercial Quality Components 3-Yr Engine Warranty	Synchronous Belt Drive Electric Clutch Polished Ground Balanced Electroless Plated Drive Shaft	Aircraft Grade Aluminum Frame and Housing	High Performance 12"x 10" 2 Blade Stainless Steel	Flat Marine Khaki Powder Coat Zinc Rich Undercoat Primer Powder Coat	262 LBS (Approx.)	CMC Tilt and Trim Hydrolic Actuator
BEAVERTAIL LONG T	AIL MOTORS						
ENGINE:		DRIVE TRAIN	FRAME	PROP	FINISH	WGT	TRAILERING
37 HP VANGUARD EFI V-Twin 90* Overhead Valve Design Electronic Fuel Injection 993 CC 20/50 Amp Alternator 4750 Rev Limiter High Capacity Electric Fuel Pump	Stainless Steel Muffler Full Pressure Lubrication System 12 Volt Electric Start Commercial Quality Components 3-Yr Engine Warranty	Patent Pending, Stainless Steel Removable Bearing Assemblies; Upper & Lower Stainless Removable Caps & Housings Polished, Ground Balanced & Electroless Nickel-Plated Drive Shaft	Uni-Seamless, Robotics Welded Steel Frame All FrameParts CNC Milled & Laser Cut For Alignment Accuracy	Performance Series Prop; Stainless Steel with Cad/Cam Computer Technology For Precision Accuracy; Super Weedless, Heavy Cupped	Flat Marine Olive Drab Powder Coat Zinc Rich Undercoat Primer Powder Coat	225 LBS (Approx.)	Tailshaft Swings Into Boat Exclusive 360 Degree Swivel W/True Safety Stop Spring Pin Rubber-Mounted Adjustment Bolts For Motor Trimming Capabilities
35 HP VANGUARD MARINE V-Twin 90* Overhead Valve Design Digital CDI Ignition 20 Amp Alternator 4350 Rev-Limiter Lighter Flywheel	High Capacity Fuel Pump Stainless Steel Muffler Commercial Quality Components 4200 RPM 3-Yr Engine Warranty	Patent Pending, Stainless Steel Removable Bearing Assemblies; Upper & Lower Stainless Removable Caps & Housings Polished, Ground Balanced & Electroless Nickel-Plated Drive Shaft	Uni-Seamless, Robotics Welded Steel Frame All FrameParts CNC Milled & Laser Cut For Alignment Accuracy	Performance Series Prop; Stainless Steel with Cad/Cam Computer Technology For Precision Accuracy; Super Weedless, Heavy Cupped	Flat Marine Olive Drab Powder Coat Zinc Rich Undercoat Primer Powder Coat	220 LBS (Approx.)	Tailshaft Swings Into Boat Exclusive 360 Degree Swivel W/True Safety Stop Spring Pin Rubber-Mounted Adjustment Bolts For Motor Trimming Capabilities
26.5 HP KOHLER EFI V-Twin EFI 12 Volt Electric Start 20 Amp Alternator 26.5 HP@3600 RPM		Patent Pending, Stainless Steel Removable Bearing Assemblies; Upper & Lower Stainless Removable Caps & Housings Polished, Ground Balanced & Electroless Nickel-Plated Drive Shaft	Uni-Seamless, Robotics Welded Steel Frame All FrameParts CNC Milled & Laser Cut For Alignment Accuracy	Performance Series Prop; Stainless Steel with Cad/Cam Computer Technology For Precision Accuracy; Super Weedless, Heavy Cupped	Flat Marine Olive Drab Powder Coat Zinc Rich Undercoat Primer Powder Coat	174 LBS (Approx.)	Tailshaft Swings Into Boat Exclusive 360 Degree Swivel W/True Safety Stop Spring Pin Rubber-Mounted Adjustment Bolts For Motor Trimming Capabilities
23 HP VANGUARD MARINE V-Twin Electric Start/Backup Pull Start 627 CC Two Cylinders		Patent Pending, Stainless Steel Removable Bearing Assemblies; Upper & Lower Stainless Removable Caps & Housings Polished, Ground Balanced & Electroless Nickel-Plated Drive Shaft	Uni-Seamless, Robotics Welded Steel Frame All FrameParts CNC Milled & Laser Cut For Alignment Accuracy	Performance Series Prop; Stainless Steel with Cad/Cam Computer Technology For Precision Accuracy; Super Weedless, Heavy Cupped	Flat Marine Olive Drab Powder Coat Zinc Rich Undercoat Primer Powder Coat	150 LBS (Approx.)	Tailshaft Swings Into Boat Exclusive 360 Degree Swivel W/True Safety Stop Spring Pin Rubber-Mounted Adjustment Bolts For Motor Trimming Capabilities
13 HP VANGUARD MARINE V-Twin Electric Start/Backup Pull Start 479 CC 16 Amp Alternator		Patent Pending, Stainless Steel Removable Bearing Assemblies; Upper & Lower Stainless Removable Caps & Housings Polished, Ground Balanced & Electroless Nickel-Plated Drive Shaft	Uni-Seamless, Robotics Welded Steel Frame All FrameParts CNC Milled & Laser Cut For Alignment Accuracy	Performance Series Prop; Stainless Steel with Cad/Cam Computer Technology For Precision Accuracy; Super Weedless, Heavy Cupped	Flat Marine Olive Drab Powder Coat Zinc Rich Undercoat Primer Powder Coat	145 LBS (Approx.)	Tailshaft Swings Into Boat Exclusive 360 Degree Swivel W/True Safety Stop Spring Pin Rubber-Mounted Adjustment Bolts For Motor Trimming Capabilities
6.5 HP VANGUARD Electric Start/Backup Pull Start 205 cc Single Cylinder		Patent Pending, Stainless Steel Removable Bearing Assemblies; Upper & Lower Stainless Removable Caps & Housings Polished, Ground Balanced & Electroless Nickel-Plated Drive Shaft	Uni-Seamless, Robotics Welded Steel Frame All FrameParts CNC Milled & Laser Cut For Alignment Accuracy	Performance Series Prop; Stainless Steel with Cad/Cam Computer Technology For Precision Accuracy; Super Weedless, Heavy Cupped	Flat Marine Olive Drab Powder Coat Zinc Rich Undercoat Primer Powder Coat	70 LBS (Approx.)	Tailshaft Swings Into Boat Exclusive 360 Degree Swivel W/True Safety Stop Spring Pin Rubber-Mounted Adjustment Bolts For Motor Trimming Capabilities

FRAME

PROP

FINISH

WGT

TRAILERING

BEAVERTAIL



STEALTH 1200

1-Person Sneak Boat with Optional 2nd Seat Available

Designed for 1 Person with an optional 2nd seat available. Features an air-filled inner structure and the twin hull catamaran style bottom provides ultimate stability for sitting or standing, throwing decoys or shooting, yet floats in only 4-5 inches of water. The Stealth 1200 can be propelled with a push pole, paddles or an electric trolling motor (boat is rated for a 2 HP motor).



FEATURES:

- 100% Thick and Rugged Roto-Molded Polyethylene
- ➤ Air-Filled Inner Structure
- Catamaran Style Bottom For Outstanding Stability
- Water-Resistant Storage Compartments Front & Rear
- Single Interior Gun Rack and Shell Holder
- Decoy Slots Both Sides
- Contoured Seat

- ➤ Non-Skid Floor
- Side Storage Compartments
- ➤ Tie-Down Slots Front & Rear
- Handles Front & Rear
- Optional Accessories Include: 2nd Seat, Motor Mount Flip-Over Blind, Dog Ladder and more (See Pages 3-4)

Dimensions:

Overall: 12' L x 44" W x 17" D Cockpit: 8' L x 27" W x 13" D

Weight: 130 LBS

Weight Cap: 550 LBS (Motor, people & gear)

Item#: 400083 Marsh Brown

STEALTH 2000 1-2 Persons or 1 Person and 1 Dog

Designed for 1-2 Persons or 1 Person and 1 Dog. Features a foam-padded dog platform, foam-filled inner structure and the catamaran style bottom provides ultimate stability for sitting or standing, throwing decoys or shooting, yet floats in only 4-5 inches of water. The Stealth 2000 can be propelled with a push pole, paddles or an electric trolling motor (boat is rated for a 2 HP motor).



FEATURES:

- 100% Thick and Rugged Roto-Molded Polyethylene
- ► Foam-Filled Inner Structure
- Catamaran Style Bottom For Outstanding Stability
- Foam-Padded Dog Platform
- ➤ Water-Resistant Storage Compartment- Rear
- Double Interior Gun Racks and Shell Holders
- 360 Degree Cushioned Swivel Seat with Folding BackRest (Storage Compartment Under Seat Holds a Marine Battery)

- Non-Skid Floor
- Side Storage Compartment
- Tie-Down Slots Front & Rear
- Handles Front & Rear
- Optional Accessories Include:
 2nd Seat, Motor Mount
 Flip-Over Blind, Dog Ladder and more (See Pages 3-4)

Dimensions:

Overall: 12' L x 44" W x 15" D Cockpit: 8' L x 36" W x 10" D

Weight: 130 LBS

Weight Cap: 460 LBS (Motor, people & gear)

Item#: 400091 Marsh Brown

STEALTH ACCESSORIES

Accessories to fit the Stealth 1200 and / or the Stealth 2000 Sneak Boats



#400233 Stealth 1200 Oar Lock Kit Quick and easy installation of this kit adapts the Stealth 1200 for propulsion with oars (5 1/2 Ft. oars are recommended).



#400234 Stealth 9-Foot Paddle
Features removable ends for easy storage.
Kayak style paddle allows one person to
easily paddle the Stealth 1200 or
Stealth 2000 boat.
Color: Black



Stealth Motor Mount
Allows the use of an electric trolling motor
or small outboard on the Stealth 1200 or
Stealth 2000. Boat is rated for a 2 HP motor.
Color: Marsh Brown
#400222 - Fits Stealth 1200



Stealth Flip-Over Blind

#400223 - Fits Stealth 2000

600 Denier, extremely durable fabric with closable shooting holes on top and side. Features flip-over style aluminum frame construction that sets up / takes down in seconds. Roomy interior and headroom for you and your gear, Dog doors on both ends and built-in vegetation straps. Fits both the Stealth 1200 and the Stealth 2000.

Setup Dimensions 11' L x 39" W x 60" H Weight: 17 Lbs

#400079 - Realtree Max-4 #400078 - M.O. Shadow Grass

STEALTH ACCESSORIES

Accessories to fit the Stealth 1200 and / or the Stealth 2000 Sneak Boats



#400256 Stealth 1200 Additional Seat Cushioned seat with 360 degree swivel and folding backrest. Plastic base conforms to the grooves on the floor and is large enough to accommodate a marine battery or may be used for dry storage. Seat can also be used as a stand alone seat while field hunting. Color: Marsh Brown



#400257 Stealth 2000 Additional Seat
Cushioned seat with 360 degree swivel and
folding back rest. Plastic base features
molded in cup holder and small storage
compartment. Base conforms to the grooves
on the floor and is large enough to
accommodate a marine battery or may be
used for dry storage. Color: Marsh Brown.



#400142 Stealth Dog Ramp 100% rugged polyethylene construction. Tough, durable dog ramp hooks onto the handle of the Stealth 1200 or Stealth 2000, and swings up and out of the way. Color: Marsh Brown.



Stealth Layout Blind

Tough, durable 600 Denier waterproof and windproof polyester. Cockpit zipper provides easy access to seat for paddling. Flip-open doors with a strong & light aluminum frame allow for quick action. Padded, adjustable sling seat attaches to framework for low-profile concealment. Sewn-In Vegetation Straps. Blind slips over your Stealth 2000 boat. #401182 - Realtree Max-4



PHANTOM 1-Person Waterfowling Kayak

As a waterfowling kayak, the Phantom is purpose-built to overcome the challenges often found when hunting out of smooth bottomed conventional kayaks. With a catamaran style hull, the Phantom is extremely stable to support the additional weight of hunting gear and the extreme lateral movements that accompany hunting from a kayak, such as shooting your gun or tossing decoys.



FEATURES:

- > 100% Thick and Rugged Roto-Molded Polyethylene
- ► Foam-Filled Inner Structure
- Catamaran Style Bottom For Outstanding Stability
- Water-Resistant Storage Compartment Front
- Contoured Back and Head Rest
- ➤ Non-Skid Floor
- ➤ Tie-Down Slots Front & Rear

- Interior Foot Rests
- Handles Front & Rear
- Optional Kayak Paddle Grasses and more (See Page 8)

Dimensions:

Overall: 9' L x 32" W x 13" D
Cockpit: 6'3"' L x 29" W x 9" D
Weight: 60 LBS

Weight Cap: 360 LBS #400238 Marsh Brown

FINAL ATTACK Multi-Function Boat / Blind

Arguably the most versatile sneak boat you will ever own! With an ulta-low profile, this boat flattens out in extremely short vegetation and has ample room for both you and your gear. With a built-in transom, you can easily attach a motor for an effortless trip to your destination. With built-in low profile wheels, the Final Attack is also a cinch to move across dry land and makes an excellent pit blind or portable field blind for wet and muddy or flooded fields.



FEATURES:

- ► 100% Thick and Rugged Roto-Molded Polyethylene
- Foam-Filled Inner Structure
- ➤ Low-Profile Design
- Transom For Motor (2 HP Rating)
- Built-In Wheels For Easy Transport
- Stake Down Holes Front & Back
- Tow Rope Holes

- Optional Accessories Including: Removable Pit Cover, Back Rest, Quick Cover and Concealment Grasses (See Pages 7-8)
- ➤ Dimensions:

Overall: 8' L x 44" W x 14" D Cockpit: 4' 10" L x 26" W x 13" D

Weight: 85 LBS

Weight Cap: 420 LBS (Motor, people, & gear)

#400151 Marsh Brown

FINAL ATTACK ACCESSORIES

Accessories to fit the Final Attack Multi-Function Boat / Blind



#401062 Final Attack Back Rest Custom compounded polyethylene. Provides day-long back support and comfort while in your Final Attack boat / blind. Color: Marsh Brown



#401035 Final Attack Pit Cover Custom compounded polyethylene. Removable pit / storage cover for your Final Attack boat / blind. Keeps water and critters out when the boat is not in use. Color: Marsh Brown

Concealment Grasses and Concealment Blankets available on opposite page.



#400066 Final Attack Quick Cover

Tough, durable 600 denier waterproof and windproof polyester. Strong & light aluminum frame. Flip-open doors allow fast action. Low-profile disappears in very little cover. Vegetation straps for easy concealment. Quickly attaches to your Final Attack boat / blind. Available Pattern: Realtree Max-4

PHANTOM ACCESSORIES

Accessories to fit the Phantom Sneak Boat



#400234 Phantom 9-Foot Paddle Features removable ends for easy storage. Kayak style paddle allows the Phantom to be easily paddled.

Color: Black



Ghillie Grass Bundles

Indestructible, all natural raffia with exclusive nylon; clip-on hook allows for fast and easy installation. Bundles can be painted to match any application. 10 Bundles per package will cover approx. 20 square feet.

#400160 Green | #400159 Natural



Ghillie Grass Mat

Over 1,200 strands per Mat, hand-tied on rugged net backing. Won't crack or tear like palm. Easily wraps around corners and conforms to any shape. Can be dyed or painted for any application. Three clip-on hooks per Mat. One mat covers approximately 20 square feet.

#400161 Green | #400162 Natural

Beavertail Blanket

Allows total concealment in a variety of fields! 3D Camo outperforms conventional camo patterns. Leafy Ghillie-style mimics a chisel-plowed, harvested grain or snow covered field. Low-profile polyester and burlap. Sewn-in vegetation straps for adding natural cover. Effective with or without a blind. No shadows. Works great on wary, hard-hunted birds.

Dimensions 7 Ft. L x 4.5 Ft. W = 3.7 Lbs

#401149 - Golden Grain (Shown Left)

#401148 - Chisel-Plowed Field (Shown A)

#401189 - Snow Cover (Shown B)









If you want the comfort and low profile attributes of a pit blind, but also require the ability to move from spot to spot, the Predator portable pit blind is for you. Weighing a mere 34 Lbs, this field blind is easily dragged from one set-up to the next and can hold your gear while transporting. Granted a Seal Of Approval from the North American Hunting Club!



- Spring-Loaded BackRest For Immediate Action
- Storage Space Beneach BackRest
- ► Foam-Filled HeadRest
- Contoured Seat
- Shoulder and Elbow Rests
- ➤ Flush-Mounted Shell Holders

- Stabilizing Pockets
- Optional Accessories Including: Xtreme Cover System, Snow Cover and Concealment Grassses (See Pages 11-12)

Overall: 78" L x 35" W x 11" D

Weight: 34 LBS #400246 Marsh Brown PREDATOR XL
XL Portable Pit Blind

All the great features as the Predator, but more spacious dimensions, molded-in compartments in the elbow / shoulder area for holding smaller items, beverages, etc. Still lightweight and portable at 39 Lbs. Granted a Seal of Approval by the North American Hunting Club.



FEATURES:

- 100% Thick and Rugged Roto-Molded Polyethylene
- Spring-Loaded BackRest For Immediate Action
- Storage Space Beneach BackRest
- Foam-Filled HeadRest
- Contoured Seat
- Extended Shoulder and Elbow Rests
- Storage Compartments In Shoulder / Elbow Area

- Flush Mounted Shell Holders
- Custom Foot Locks
- Stabilizing Pockets
- Optional Accessories Including: Xtreme Cover System and Concealment Grassses (See Pages 11-12)
- Dimensions:

Overall: 79" L x 42" W x 12" D
Weight: 39 LBS
#400249 Marsh Brown



Predator XCS (Xtreme Cover System)

Strongest Frame on the Market!
Extremely durable and waterproof 600 Denier polyester fabric. Aircraft aluminum square tube frame...5-times stronger than round tube frames. Flip-Open lid with 2 openings and an unobstructed view for you and your dog! Stubble straps for adding natural vegetation. Side and end skirting for better concealment. Easy access flagging holes on both sides. Fits both the Predator and Predator XL.

Dimensions:

Overall: 98" L x 48" W x 8" D Stored: 78" L x 38" W x 8" D

Weight: 16 LBS

#400080 M.O. Shadow Grass #401046 Realtree Max-4

Predator XCS Package

Includes the above Predator XCS AND the #400246 Predator Field Blind (Package not available for the #400249 Predator XL Field Blind)

#400248 M.O. Shadow Grass Package #400247 Realtree Max-4 Package

#400266 Predator Snow Cover

600 Denier polyester with a polyurethane coating. Sewn-on vegetation straps. Snow Cover slips over the top of the existing blind. Fits over the Predator XCS blind.

Concealment Grasses and Concealment Blankets available on opposite page.





Indestructible, all natural raffia with exclusive nylon; clip-on hook allows for fast and easy installation. Bundles can be painted to match any application. 10 bundles per package will cover approx. 20

#400267 Big Gunner Snow Cover 600 Denier polyester with a polyurethane coating. Sewn-on vegetation straps. Snow Cover slips over the top of the Big Gunner field blind.



Ghillie Grass Mat

Over 1,200 strands per Mat, hand-tied on rugged net backing. Won't crack or tear like palm. Easily wraps around corners and conforms to any shape. Can be dyed or painted for any application. Three clip-on hooks per matte. One Mat covers approximately 20 square feet.

#400161 Green | #400162 Natural

Beavertail Blanket

Allows total concealment in a variety of fields! 3D Camo outperforms conventional camo patterns. Leafy Ghillie-style mimics a chisel-plowed, harvested grain or snow covered field. Low-profile polyester and burlap. Sewn-in vegetation straps for adding natural cover. Effective with or without a blind. No shadows. Works great on wary, hard-hunted birds. Dimensions 7 Ft. L x 4.5 Ft. W = 3.7 Lbs

#401149 - Golden Grain (Shown Left)

#401148 - Chisel-Plowed Field (Shown A)

#401189 - Snow Cover (Shown B)





BIG GUNNER Lift-Assist Field Blind

The Big Gunner is the next evolution in lift-assist blinds. With a new ergonomically contoured backrest, your head and neck are supported for hours of comfort in the field. We've also increased the footprint, giving you more room inside the blind while flattening the profile to keep you low. The lift-assist backrest has 2 adjustments for a subtle lift or a big push (depending on the size of the shooter) allowing you to get into position faster and concentrate on the shot when its "go" time. Go BIG with the Beavertail Big Gunner!



- ► 600 Denier Windproof & Waterproof Material
- ► Aluminum Square Tube Frame Assembly
- ► Patent Pending Lift-Assisted Back Rest
- Cushioned Head Rest & Adjustable Seat Cushion
- Interior Closed Cell Non-Absorbing Seat Pad
- ► Larger Doors Both Sides
- Increased Chest and Leg Room
- Larger Face & Mesh Area

- Flagging Holes
- Interior Shell holder Loops & Pouch
- Zipperd Foot Area For Cleaning
- Sewn-In Vegetation Straps
- Waterproof Base
- Optional Accessories Include: **Snow Cover and Concealment** Grasses (See Page 12)

▶ Dimensions:

Overall 92" L x 40" W x 20" D 58" L x 40" W x 7" D Collapsed:

Weight: **26 LBS** #401105 Realtree Max-4 **SNIPER**No Assembly Field Blind

Extremely lightweight and portable with a Waterproof Bottom, Built-In BackRest and Cushioned Headrest, the blind is all you need for low profile, moisture-resistant concealment and all-day comfort.



► 600 Denier Windproof Polyester with Waterproof Bottom

Low Profile, Strong and Light Steel Framed Head & Back Support

Built-In Backrest with Adjustable Back and Head Angle

Built-In Padded Seat

Cushioned Head Rest

Sewn-In Vegetation Straps

Adjustable Shoulder Strap

Absolutely No Assembly Required

 Optional Accessories Include: Concealment Grasses (See Page 17) Dimensions:

Setup: 84" L x 18" W x 13" H Collapsed: 24" L x 19" W x 5" D

Weight: 9 Lbs #401181 Swamper



3-Person Waterfowl Blind

If lying on your back in a typical field blind has lost its appeal over the years, the Outfitter Bale Blind is sure to be a welcomed addition to your field blind collection. With spacious dimensions, this blind provides more than enough room for chairs, a portable heater and all of your extra gear.



FEATURES:

- 600 Denier Waterproof and Windproof Polyester Shell
- Patented, Aluminum Frame Roof and Hinge System
- Collapsible, Self-Storing Aluminum Frame Folds to 6 Inches
- Double Flip-Open Roof Doors
- Sewn-In Mesh Roof Windows With Weather Flaps
- 2" Eye-Level Viewing Slots Front and Back
- Sewn-On Vegetation Straps On Roof and Body (for camouflaging)
- Zippered Door On Both Ends (for easy in/out)

 Optional Accessories Include: Poly Sled Base, Snow Roof, Carry Cover and More (See Page 17) Dimensions:

Setup: 75" L x 65" W x 66" H Stored: 75" L x 41" W x 6" H

Weight: 34 Lbs

#400072 Realtree Max-4

OUTFITTER DDT BALE

3-Person Deer, Duck and Turkey Blind

The Deer, Duck and Turkey Bale Blind is a multi-purpose blind that can be used to hunt deer, waterfowl and turkeys! This blind provides more than enough room for chairs, a portable heater and all of your extra gear. Removable camo shoot through windows on all sides and an interior black-out coating are just a few of the ultimate features of this blind.



FEATURES:

- 600 Denier Waterproof and Windproof Polyester Shell
- Patented, Aluminum Frame Roof and Hinge System With Dual Roof Doors
- Collapsible, Self-Storing Aluminum Frame Folds to 6 Inches
- Removable Camo Shoot-Through Windows With Sealable Window Flaps (all sides)
- Interior Black-Out Coating
- 2" Eye-Level Viewing Slots Front and Back
- Sewn-On Vegetation Straps On Roof and Body (for camouflaging)
- Zippered Door On Both Ends (for easy in/out)

➤ Removable Rain Cap Options Available Include: Poly Sled Base, Snow Roof, Carry Cover and More (See Page 17)

Dimensions:

Setup: 75" L x 65" W x 66" H Stored: 75" L x 41" W x 6" H

Weight: 34 Lbs

#400061 Realtree Max-4

BALE BLIND ACCESSORIES

Accessories to fit the Outfitter and Outfitter DDT Bale Blinds



#400268 Bale Snow Roof

Conceals your Bale Blind in late season snow conditions! 600 Denier rugged and waterproof polyester. See-through mesh roof and side panels with weatherflaps for sealing out the elements. Fits Outfitter and Outfitter DDT Bale Blinds

#400242 Interior Mesh Hanging Pocket Stores your smaller hunting items. 600 Denier black vinyl backing. Double, heavy-duty see through black mesh pockets create 30" of storage space. Easily velcros onto ridge poles or any other horizontal interior framing. #400291 Wind Support Pole Provides extra support for your Bale Blind during heavier winds. 76" Long. Fits Outfitter and Outfitter DDT Bale Blinds.





#401078 Bale Blind Carry Cover 600 Denier waterproof polyester with a sewn-in shock cord. Protects your blind and your gear from the elements. Color: Tan. Fits Outfitter and Outfitter DDT Bale Blinds



Ghillie Grass Mat

Over 1,200 strands per Mat, hand-tied on rugged net backing. Won't crack or tear like palm. Easily wraps around corners and conforms to any shape. Can be dyed or painted for any application. Three clip-on hooks per matte. One Mat covers approximately 20 square feet.

#400161 Green

#400162 Natural



Ghillie Grass Bundles

Indestructible, all natural raffia with exclusive nylon; clip-on hook allows for fast and easy installation. Bundles can be painted to match any application. 10 bundles per package will cover approx. 20 square feet.

#400160 Green

#400159 Natural

#400264 Bale Blind Sled

100% polyethylene construction with low center of gravity to avoid tipping. Sleds can be used as a base for Beavertail Bale Blinds. Dimensions: 76" L x 42" W x 4" H. Color: Black Fits Outfitter and Outfitter DDT Bale Blinds

DOG BLIND

This low profile Dog Blind conceals your dog from waterfowl while keeping your dog warm and dry in various conditions. Easy setup and transport.



FEATURES:

- ► 600 Denier Polyester with Waterproof Bottom
- Strong & Lightweight Aluminum Frame
- Front Access Door
- Door Flap Hooks holds door flaps back
- Sewn-in Vegetation Straps
- Sewn-in Stake Down Loops
- Sewn-in Top Carry Strap

- Sewn-in Shoulder Strap
- Folds In Half for easy transport & storage
- Optional Accessories Include: **Concealment Grasses** (See Page 17)

Dimensions:

40" L x 27" W x 19" H Setup: Collapsed: 27" L x 20" W x 3" H Weight: 6 Lbs

#401190 Swamper

SPORT SLEDS

Multi-Purpose, All Season Cargo Sleds

Beavertail Sport Sleds are a lighter version hunting sled. Sport Sleds are best suited for hand pulling (tow rope included) and are the perfect tool for decoy and gear hauling and can also be used for other duties such as yard work, etc.



FEATURES:

- ► 100% Thick and Rugged Roto-Molded Polyethylene (provides balanced rigidity, flexibility & durability)
- ► 1-Piece, Seamless Design
- ➤ Aggressive Leading Edge (moves easily over various terrains)
- Thick, Reinforced Outer Lip (provides remarkable wall strength)
- Extreme Weather Tested (outstanding performance in extreme hot or cold weather)
- Tow Rope Included
- Available Color: Marsh Brown

#401071 Small Sport S	Sled
-----------------------	------

➤ #401070 Medium Sport Sled

► #401072 Large Sport Sled

43" L x 21" W x 9" D

53" L x 25" W x 10" D

64" L x 29" W x 11" D

12.5 Lbs 17 Lbs

6 Lbs

WILD SLED Multi-Purpose, All Season Cargo Sled

Perfect as a gear, game or decoy hauler, or for working around your house in the off season. This ultra-durable polyethylene sled will get the job done and then some for years to come. Easily attaches to an ATV or Snowmobile with our Optional Sled Tow Hitch.



FEATURES:

- > 100% Thick and Rugged Roto-Molded Polyethylene (provides balanced rigidity, flexibility & durability)
- ➤ 1-Piece, Seamless Design
- ➤ Molded-In Hitch Pockets (easy towing behind ATV or Snowmobile)
- ➤ Molded-In Hyfax Pockets (for attachment of Hyfax Runners)
- ➤ Aggressive Leading Edge (moves easily over various terrains)
- ➤ Thick, Reinforced Outer Lip (provides remarkable wall strength)
- Extreme Weather Tested (outstanding performance in extreme hot or cold weather)

Optional Accessories Include: Tow Hitch, Hyfax Runners Overall: 74" L x 38" W x 17" HWeight: 36 LBS

#200815 Marsh Brown



#401041 SPORT SLED & DECOY HAULER PACKAGE:

- Khaki Polyester Decoy Bag
- Sewn-On TrimLock (attaches bag to sled in seconds)
- Locking Draw Cords (2) At Top Opening
- Rear Mesh Drain Opening
- ➤ Tow Rope Included
- Holds 2-Dozen Full Body Goose Decoys (with stands) or 3-Dozen (without stands); Holds 6-Dozen Duck Decoys (approx. - dependant on size)
- ➤ Medium Sport Sled (Marsh Brown)
- ➤ Dimensions: 53" L x 25" W x 40" H = 15 Lbs

#400265 WILD SLED PACKAGE

- ➤ Carrying Capacity of 8 Dozen Mallard Decoys
- ► HD Steel Tow Hitch with Baked-On Powder Coated Finish; Spring Loaded Coupler Absorbs Shock and Also Pivots
- Mesh Decoy Bungee Cover
- ➤ Large Wild Sled (Marsh Brown)
- Dimensions: 74" L x 38" W x 17" H = 36 Lbs

SUPER-X TRAILER

ATV / UTV Off-Road Trailer

The Super-X Trailer provides superior support between body and axle/hub systems. This trailer features our Tilt-N-Swivel Dump System which allows both conventional and side dumping to place your cargo exactly where you want it. Constructed of ultra-durable and puncture resistant polyethylene to handle a wide range of loads. Tows smoothly behind any ATV or small utility vehicle.



FEATURES:

- > 100% Thick and Rugged Roto-Molded Polyethylene
- Molded-In Power Rail System (creates one ulta-strong body)
- ►►Filt-N-Swivel Side and Rear Dumping System
- ► Reinforced Outer Lip (creates remarkable wall strength)
- Molded-In Wheel Wells
- ►►Fipper Latch for Dumping
- ▶▶2" Ball Coupler Receiver
- ➤ High Clearance Axle

- Tows Smoothly Behind ATV / UTV
- ► 18" x 9.5" High Flotation Turf Tires
- ➤ 4-Bolt Hub Assembly
- Greasable, High-Speed Tapered Roller Bearings
- Optional Trailer Cover Available

Dimensions:

Overall: 65" L x 46" W x 14" D

Load Cap: 1500 Lbs Cubic Ft.: 20

#400282 Super XST - Olive Drab

