

# <u>PHG</u> <u>Pricebook</u>

**List Price** 

Nov-22 V1

Philadelphia Hardware Group 6590 Top Gun St. San Diego, CA. 92121 Tel: 800-545-2309 Fax: 800-828-0988 www.philadelphiahardware.com

# Sales Policy

Invoice Minimum: A \$10.00 service charge will be added to all invoices less than \$125.00.

Freight Policy: Shipment(s) are FOB PHG Warehouse(s). Freight charges will be pre-paid on orders \$2,100.00 net or more to 1 destination point in the continental USA (excluding Alaska and Hawaii) by carrier of PHG's choice (UPS Ground or LTL Freight Only). Customer will be responsible for additional shipping charges such as (but not limited to): construction site deliveries, residential delivery charges, liftgate services, overnight shipments and other special handling. Claims of freight damage (broken carton, broken pallet, shrink wrap not intact, etc.) must be noted with the carrier prior to accepting shipment. Freight damage claim must be filed with PHG within 3 days of receipt of shipment. Claims of product shortage and/or incorrectly shipped orders must be filed with PHG within 5 days of receipt of shipment.

#### Additional Shipping Charges (but not limited to):

- = \$21.00 Net Charge Per Package Any package with its longest side exceeding 48 inches but less than 107 inches
- = \$200.00 Net Charge Per Package Any package with its longest side exceeding 108 inches
- = \$50.00 ~ \$200.00 Net Charge Residential Delivery Fee
- = \$50.00 ~ \$300.00 Net Charge Lift Gate Surcharge, Appointment Fee, and etc.

**Order Processing Time:** Please allow PHG 2 ~ 5 working days to process the order. Subject to change at time of order. Orders with keying, product modification, special requests, special orders, and other special circumstances may require longer lead time. Please inquire with PHG at time of order.

**Order Revision / Cancellation Policy:** All orders are subject to availability. Orders must have valid purchase order issued by the customer. Orders may be cancelled by the customer in writing within 48 hours. If the order is cancelled after the 48 hour grace period, the order will be subject to a 15% restocking fees AND any additional labors, materials, freight costs, and administrative fees deemed appropriate by PHG. Orders may not be revised after 48 hours and any additions to the order will be handled as a separate order and must meet applicable minimum order requirements.

**Special Order Policy:** Special orders must have a signed Special Order Form along with a valid purchase order from the customer. Special orders are non-cancellable and any changes made to a special order may result in additional charges for labor and/or materials.

Will Call Orders: Customer may will call their orders between  $9:00AM \sim 2:30PM$  local warehouse time. If the customer wish to will call their orders, please advise PHG with approximate time and date, so that PHG can get the order(s) ready. Standard order processing time of  $2 \sim 5$  working days still apply on Will Call Orders.

<sup>\*</sup> These additional shipping charges are not covered under PHG Freight Policy. These are billed separatey by the freight carriers.

# Sales Policy

Expedited Shipments (NDA, 2nd Day Air, 3 Day Air): Orders that require expedited shipments will need to be received by 12:30PM local warehouse time. This will apply to standard stock items only. PHG cannot guarantee that we can ship out expedited orders that needs (but not limited to): keying, special product modifications, out of stock items that needs product modifications and/or added labor needed to complete the order. Please inquire with PHG at time of order. Customer may use their own UPS account for expedited shipments. In the event that customer prefers to use PHG's UPS account, PHG is not responsible for the shipment beyond PHG's responsibility (ie. UPS delivery issues, weather related issues, and other shipping issues beyond PHG's control).

**Credit Application Processing Time:** Please allow PHG, 1 ~ 3 working days to process credit application. PHG will need ample amount of time to properly conduct credit check ( D&B reports, credit reference check and etc. ) for each customers. If the customer has a pending order or need to expedited an order prior to their credit approval, customer may request to pay for the order via credit card (credit card processing fee will apply).

Credit Card Processing Fee: A 3% credit card processing fee will be applied to payments using any forms of these acceptable credit cards: VISA, MASTERCARD, AMERICAN EXPRESS or DISCOVER CARD.

**Return Policy:** Requests for return of products are allowed within 180 days of the original invoice date. All products return for credit must be in good, salable condition. All parts, labors, special orders, non-stocked products and discontinued products not returnable. All products return for credit must have prior authorization from PHG in the form of Return Merchandise Authorization (RMA). RMA numbers must be clearly marked on the return package(s). Returns, if approved, are subject to a 30% restocking fee, plus 2 way freight. PHG is not liable for incidental or consequential damages. Back charges are not allowed. PHG will only issue credit memo or product replacements on returns. No cash refund.

**Exchange Policy:** Requests for exchange of products are allowed within 180 days of the original invoice date. All products return for exchange must be in good, salable condition. All parts, labors, special orders, non-stocked products and discontinued products are not exchangeable. All products return for exchange must have prior authorization from PHG in the form of Return Merchandise Authorization (RMA). RMA numbers must be clearly marked on the return package(s). Exchanges, if approved are subject to a 15% exchange fee, plus 2 way freight. Product exchange(s) need to be equal or greater value than the original order.

**Product Re-Ship Policy:** PHG will re-ship orders with errors/damages/product shortages and etc. via the same method as the original shipment. Customer may choose to re-ship the order via a different method at their own expense. Standard order processing time of 2 ~ 5 working days still apply on Re-Ship Orders. When appplicable, PHG will invoice the re-ship order and issue a credit to offset the invoice upon the return of product within 30 days.

# Content

EZ Set Residential Locks	A
CitiLoc Residential Locks	Α1
Advantage Sandcast Locks	В
Advantage Bath Hardware	С
Advantage Barn Door Hardware	D
Advantage Builders / Trim Hardware	E
Advantage Hinges	F
Advantage Mortise Locks	G
Advantage Commercial Locks	Н
Advantage Exit Devices	i
Advantage Door Closers	J
Advantage Access Control & CitiLoc Access Control	K
Kevs. Cylinders. Parts. Keving & Misc. Charges	L



**List Price** 

List Price EACH.

Standard is KW1 keyway. SCC keyway is available with upcharge.

### **How To Order**

RY - 500 - 15 - 9103 - SCL - KW1

	Model # RY	Function 500	Finish 15	Strike 9103	Latch SCL	Keyway KW1
Handleset	Lever					
CH - Chateau	AT - Austin					
DT - Dexton	CM - Camber					
IM - Imperial	ET - Escort					
KN - Kellington	HW - Hollywood					
MA - Mayfair	JU - Juran					
•	MH - Manhattan					
Interconnected	PA - Palmer					
Lock	RY - Royal					
IS - IS Series	SY - Shelby					
IQ - IQ Series	SHR - Soho - Round Rosette					
IP - IP Series	SHQ - Soho - Square Rosette					
Knob	Deadbolt					
BA - Bala	B - Standard					
GN - Guardian	LTR - Contemporary - Round Rosette					
OS - Olympus	LTS - Contemporary - Square Rosette					
RB - Ruby						
Knob	Handlese	t Leve				
100 - Entry	400 - Single Cylinder					
101 - Passage	405 - Dummy					
102 - Privacy	410 - Double Cylinder					
115 - Single Dummy		504 - Storeroon				
,		515 - Single Dumm				
Interconnected Loc	k	500TP - Entry with Push Button				
301 - Single Keying		502TP - Privacy with Push Button				
Deadbolt		Combo Pac	k			
200 - Single Cylinder	r 300	- Knob with Single Cylinder Deadbol				
205 - One Sided (Ha		- Knob with Double Cylinder Deadbol				
206 - One Sided with		Talob Mai Boablo Ojimaoi Boaaboi				
210 - Double Cylinde						
Finish  32D - Stainless	15 - Satin Nickel	3 - Bright Brass	19 - Black			
26D - Dull Chrome	26 - Bright Chrome	12P - Venetian Bronze	To Black			
				1/4"R		
Strike	1/4°R	TALL.	1/4°R	0		
(1-1/8)	1-3/4)	(2-1/47)	(2-1/4-7) (2-1/4-7)			
9101	9102 9103	9111 9112	9113 9117	9119 9125	]	
Latch						
SCL - Square Corner	r Latch	RCL - Round Corner Latch		DIL - Drive In Latch		
Keyway						
KW1 - Kwikset						
SCC - Schlage C						

Chateau Handle	eset (Interconnected)	US12P				Carton Qty (lbs)
	CH400 - Single Cylinder	\$540.11				4 Pcs (33lbs)
3	CH405 - Dummy	\$516.53				4 Pcs (30lbs)
	\$	Standard Inter	ior Options = C	M, ET, JU, MH	, PA, RY, SY	
Dexto	n Handleset	US15	US26	US12P	US19	Carton Qty (lbs)
	DT400 - Single Cylinder	\$186.84	\$186.84	\$205.53	\$226.09	10 Pcs (42lbs)
70	DT410 - Double Cylinder	\$225.05	\$225.05	\$247.55	\$272.30	10 Pcs (48lbs)
	DT405 - Dummy	\$174.11	\$174.11	\$191.51	\$210.65	10 Pcs (35lbs)
		Optional Interi		и, ET, JU, MH,	PA, RY, SY - ADD \$1.65 HR, SHQ - ADD \$30.00 N	

	Imperial Handleset	US15	US26	US12P	US19	Carton Qty (lbs)			
(0)									
	IM400 - Single Cylinder	\$129.34	\$129.34	\$142.28	\$156.50	10 Pcs (42lbs)			
4	IM410 - Double Cylinder	\$135.67	\$135.67	\$171.45	\$188.59	10 Pcs (48lbs)			
7	IM405 - Dummy	\$114.72	\$114.72	\$126.18	\$138.80	10 Pcs (35lbs)			
9		Standard Interior Options = BA, GN, OS, RB Optional Interior Options = CM, ET, JU, MH, PA, RY, SY - ADD \$1.65 NET Contemporary Interior Options = AT, HW, SHR, SHQ - ADD \$30.00 NET							

	Kellington Handleset	US15	US26	US12P	US19	Carton Qty (lbs)		
	KN400 - Single Cylinder	\$129.34	\$129.34	\$142.28	\$156.50	10 Pcs (42lbs)		
1	KN410 - Double Cylinder	\$135.67	\$135.67	\$171.45	\$188.59	10 Pcs (48lbs)		
Ŷ	KN405 - Dummy	\$114.72	\$114.72	\$126.18	\$138.80	10 Pcs (35lbs)		
Ė	Standard Interior Options = BA, GN, OS, RB Optional Interior Options = CM, ET, JU, MH, PA, RY, SY - ADD \$1.65 NET Contemporary Interior Options = AT, HW, SHR, SHQ - ADD \$30.00 NET							

	Mayfair Handleset	US15	US12P	US19	Carton Qty (lbs)
	MA400 - Single Cylinder	\$129.34	\$142.28	\$156.50	10 Pcs (42lbs)
1	MA410 - Double Cylinder	\$135.67	\$171.45	\$188.59	10 Pcs (48lbs)
7	MA405 - Dummy	\$114.72	\$126.18	\$138.80	10 Pcs (35lbs)
6					

IS / IP / IQ Series Into	erconnected Lock	US15	US26	Carton Qty (lbs)
	IS-CT301 - Single Keying CT x SH	\$171.29	\$171.29	4 Pcs (22lbs)
	IS-SD301 - Single Keying SD x SH	\$171.29	\$171.29	4 Pcs (22lbs)
	IQ-CT301 - Single Keying CT x CT	\$171.29	\$171.29	4 Pcs (22lbs)
	IQ-SD301 - Single Keying SD x SD	\$171.29	\$171.29	4 Pcs (22lbs)
4	IP-SH301 - Single Keying SH x SH	\$171.29	\$171.29	4 Pcs (22lbs)
4	IP-AT301 - Single Keying AT x AT	\$171.29	\$171.29	4 Pcs (22lbs)

Optional Lever (Each Side) Subsitute Surchage = AT, CT, HW, MH, SD, SH - \$4.40 NET

Austin Le	ever	US15	US26	Carton Qty (lbs)
	AT501 - Passage	\$64.48	\$64.48	10 Pcs (25lbs)
A	AT502 - Privacy*	\$67.89	\$67.89	10 Pcs (26lbs)
	AT515 - Single Dummy	\$31.95	\$31.95	20 Pcs (24lbs)

\*Standard with push button

\*Specify handing (L / R)

Camber Lever	US15	US12P	Carto	n Qty (lbs)
CM500 - Entry	\$39.75	\$43.73	20 P	cs (36lbs)
CM501 - Passage	\$31.61	\$34.78	20 P	cs (32lbs)
CM502 - Privacy	\$32.21	\$35.45	20 P	cs (33lbs)
CM515 - Single Dummy*	\$18.62	\$20.51	50 P	cs (26lbs)
CM500TP - Entry with Push Button	\$44.82	\$48.80	20 P	cs (36lbs)
CM502TP - Privacy with Push Button	\$37.28	\$40.52	20 P	cs (33lbs)

**Escort Lever** US26D US15 US3 US19 Carton Qty (lbs) ET500 - Entry \$39.75 \$37.45 \$46.42 20 Pcs (35lbs) 20 Pcs (29lbs) ET501 - Passage \$33.00 \$31.61 \$37.07 \$38.14 20 Pcs (30lbs) ET502 - Privacy \$32.21 \$39.75 20 Pcs (30lbs) ET504 - Storeroom \$19.34 \$18.62 \$17.78 \$22.90 50 Pcs (30lbs) ET515 - Single Dummy ET500TP - Entry with Push Button \$47.17 \$44.82 \$42.52 \$51.49 20 Pcs (35lbs) ET502TP - Privacy with Push Button \$38.19 \$37.28 \$43.21 20 Pcs (30lbs)

	Hollywood Lever	US15	US26				Carton Qty (lbs)
	HW501 - Passage	\$40.75	\$40.75				10 Pcs (21lbs)
	HW502 - Privacy*	\$44.16	\$44.16				10 Pcs (23lbs)
	HW515 - Single Dummy	\$20.09	\$20.09				20 Pcs (21lbs)
	*	Standard with	n push button				
	Juran Lever	US15	US26	US3	US12P	US19	Carton Qty (lbs)
	JU500 - Entry	\$39.75	\$39.75	\$37.45	\$43.73	\$48.11	20 Pcs (36lbs)
	JU501 - Passage	\$31.61	\$31.61	\$27.63	\$34.78	\$38.25	20 Pcs (30lbs)
OF C	JU502 - Privacy	\$32.21	\$32.21	\$28.75	\$35.45	\$38.99	20 Pcs (32lbs)
•	JU515 - Single Dummy*	\$18.62	\$18.62	\$17.78	\$20.51	\$22.55	50 Pcs (30lbs)
	JU500TP - Entry with Push Button	\$44.82	\$44.82	\$42.52	\$48.80	\$53.18	20 Pcs (36lbs)
	JU502TP - Privacy with Push Button	\$37.28	\$37.28	\$33.82	\$40.52	\$44.06	20 Pcs (32lbs)
	*	Specify hand	ing (L / R)				
	Manhattan Lever	US15	US26	US19			Carton Qty (lbs)
	MH500 - Entry	\$37.45	\$37.45	\$45.77			20 Pcs (35lbs)
1 Lin	MH501 - Passage	\$23.87	\$23.87	\$32.93			20 Pcs (29lbs)
	MH502 - Privacy	\$25.10	\$25.10	\$34.04			20 Pcs (30lbs)
	MH504 - Storeroom	\$37.45					20 Pcs (35lbs)
	MH515 - Single Dummy	\$17.78	\$17.78	\$19.87			50 Pcs (30lbs)
	MH500TP - Entry with Push Button	\$42.52	\$42.52	\$50.84			20 Pcs (35lbs)
	MH502TP - Privacy with Push Button	\$30.17	\$30.17	\$39.11			20 Pcs (30lbs)
	Palmer Lever	US15	US26	US3	US12P	US19	Carton Qty (lbs)
	PA500 - Entry	\$39.75	\$39.75	\$37.45	\$43.73	\$48.11	20 Pcs (36lbs)
	PA501 - Passage	\$31.61	\$31.61	\$27.63	\$34.78	\$38.25	20 Pcs (30lbs)
327	PA502 - Privacy	\$32.21	\$32.21	\$28.75	\$35.45	\$38.99	20 Pcs (32lbs)
	PA515 - Single Dummy	\$18.62	\$18.62	\$17.78	\$20.51	\$22.55	50 Pcs (30lbs)
	PA500TP - Entry with Push Button	\$44.82	\$44.82	\$42.52	\$48.80	\$53.18	20 Pcs (36lbs)
	PA502TP - Privacy with Push Button	\$37.28	\$37.28	\$33.82	\$40.52	\$44.06	20 Pcs (32lbs)

Royal Le	ver	US15	US26	US3	US12P	US19	Carton Qty (lbs)
	RY500 - Entry	\$39.75	\$39.75	\$37.45	\$43.73	\$48.11	20 Pcs (36lbs)
	RY501 - Passage	\$31.61	\$31.61	\$27.63	\$34.78	\$38.25	20 Pcs (30lbs)
	RY502 - Privacy	\$32.21	\$32.21	\$28.75	\$35.45	\$38.99	20 Pcs (32lbs)
	RY515 - Single Dummy*	\$18.62	\$18.62	\$17.78	\$20.51	\$22.55	50 Pcs (30lbs)
RY500T	P - Entry with Push Button	\$44.82	\$44.82	\$42.52	\$48.80	\$53.18	20 Pcs (36lbs)
RY502TP	- Privacy with Push Button	\$37.28	\$37.28	\$33.82	\$40.52	\$44.06	20 Pcs (32lbs)
	*	Specify handi	ng (L / R)				
Shelby Le	ever	US15	US12P				Carton Qty (lbs)
	SY500 - Entry	\$39.75	\$43.73				20 Pcs (36lbs)
	SY501 - Passage	\$31.61	\$34.78				20 Pcs (32lbs)
	SY502 - Privacy	\$32.21	\$35.45				20 Pcs (33lbs)
	SY515 - Single Dummy*	\$18.62	\$20.51				50 Pcs (26lbs)
SY500T	P - Entry with Push Button	\$44.82	\$48.80				20 Pcs (36lbs)
SY502TP	- Privacy with Push Button	\$37.28	\$40.52				20 Pcs (33lbs)
	*	Specify handi	ng (L / R)				
Soho Lever - Rou	and Rosette	US26D	US15	US26			Carton Qty (lbs)
Soho Lever - Rou	ind Rosette SHR501 - Passage	<b>US26D</b> \$42.62	<b>US15</b> \$40.75	<b>US26</b> \$40.75			Carton Qty (lbs) 10 Pcs (21lbs)
Soho Lever - Rou							
RY501 - Passage \$31.61 \$31.61 \$27.63 \$34.78 RY501 - Passage \$31.61 \$31.61 \$27.63 \$34.78 RY502 - Privacy \$32.21 \$32.21 \$28.75 \$35.45 RY505 - Single Dummy* \$18.62 \$18.62 \$17.78 \$20.51 RY500TP - Entry with Push Button \$44.82 \$44.82 \$42.52 \$48.80 RY502TP - Privacy with Push Button \$37.28 \$37.28 \$33.82 \$40.52 *Specify handing (L / R)  Shelby Lever US15 US12P  SY500 - Entry \$39.75 \$43.73 SY501 - Passage \$31.81 \$34.78 SY502 - Privacy \$32.21 \$35.45 SY515 - Single Dummy* \$18.62 \$20.51 SY502TP - Privacy with Push Button \$44.82 \$48.80 SY502TP - Privacy with Push Button \$37.28 \$40.52 *Specify handing (L / R)  Soho Lever - Round Rosette US26D US15 US26  SHR501 - Passage \$42.62 \$40.75 \$40.75 SHR505 - Privacy \$46.16 \$44.16 \$44.16 SHR505 - Privacy \$21.32 \$20.09 \$20.09 *Standard with push button  Soho Lever - Square Rosette US26D US15 US26  SHQ501 - Passage \$59.56 \$57.94 \$57.94 SHQ502 - Privacy \$62.98 \$62.11 \$62.11 SHQ505 - Privacy \$29.46 \$29.05 \$29.05 *Standard with push button  Bala Knob US32D US26 US3 US12P  BA100 - Entry \$22.45 \$25.42 \$22.73 \$27.42 BA101 - Passage \$17.16 \$20.71 \$18.13 \$22.37		10 Pcs (21lbs)					
Soho Lever - Rou	SHR501 - Passage SHR502 - Privacy* SHR515 - Single Dummy	\$42.62 \$46.16 \$21.32	\$40.75 \$44.16 \$20.09	\$40.75 \$44.16			10 Pcs (21lbs) 10 Pcs (23lbs)
Soho Lever - Rou	SHR501 - Passage SHR502 - Privacy* SHR515 - Single Dummy	\$42.62 \$46.16 \$21.32	\$40.75 \$44.16 \$20.09	\$40.75 \$44.16			10 Pcs (21lbs) 10 Pcs (23lbs)
	SHR501 - Passage SHR502 - Privacy* SHR515 - Single Dummy	\$42.62 \$46.16 \$21.32 Standard with	\$40.75 \$44.16 \$20.09 a push button	\$40.75 \$44.16 \$20.09			10 Pcs (21lbs) 10 Pcs (23lbs)
	SHR501 - Passage SHR502 - Privacy* SHR515 - Single Dummy * are Rosette	\$42.62 \$46.16 \$21.32 Standard with	\$40.75 \$44.16 \$20.09 push button US15	\$40.75 \$44.16 \$20.09			10 Pcs (21lbs) 10 Pcs (23lbs) 20 Pcs (21lbs)
Soho Lever - Squ	SHR501 - Passage SHR502 - Privacy* SHR515 - Single Dummy  are Rosette SHQ501 - Passage	\$42.62 \$46.16 \$21.32 Standard with US26D \$59.56	\$40.75 \$44.16 \$20.09 push button US15	\$40.75 \$44.16 \$20.09 US26 \$57.94			10 Pcs (21lbs) 10 Pcs (23lbs) 20 Pcs (21lbs)  Carton Qty (lbs)
Soho Lever - Squ	SHR501 - Passage SHR502 - Privacy* SHR515 - Single Dummy  are Rosette  SHQ501 - Passage SHQ502 - Privacy*	\$42.62 \$46.16 \$21.32 Standard with US26D \$59.56 \$62.98	\$40.75 \$44.16 \$20.09 push button <b>US15</b> \$57.94 \$62.11	\$40.75 \$44.16 \$20.09 US26 \$57.94 \$62.11			10 Pcs (21lbs) 10 Pcs (23lbs) 20 Pcs (21lbs)  Carton Qty (lbs)
Soho Lever - Squ	SHR501 - Passage SHR502 - Privacy* SHR515 - Single Dummy  are Rosette  SHQ501 - Passage SHQ502 - Privacy* SHQ515 - Single Dummy	\$42.62 \$46.16 \$21.32 Standard with US26D \$59.56 \$62.98 \$29.46	\$40.75 \$44.16 \$20.09 push button <b>US15</b> \$57.94 \$62.11 \$29.05	\$40.75 \$44.16 \$20.09 US26 \$57.94 \$62.11			10 Pcs (21lbs) 10 Pcs (23lbs) 20 Pcs (21lbs)  Carton Qty (lbs)  10 Pcs (25lbs) 10 Pcs (26lbs)
Soho Lever - Squ	SHR501 - Passage SHR502 - Privacy* SHR515 - Single Dummy  are Rosette  SHQ501 - Passage SHQ502 - Privacy* SHQ515 - Single Dummy	\$42.62 \$46.16 \$21.32 Standard with US26D \$59.56 \$62.98 \$29.46	\$40.75 \$44.16 \$20.09 push button <b>US15</b> \$57.94 \$62.11 \$29.05	\$40.75 \$44.16 \$20.09 US26 \$57.94 \$62.11			10 Pcs (21lbs) 10 Pcs (23lbs) 20 Pcs (21lbs)  Carton Qty (lbs)  10 Pcs (25lbs) 10 Pcs (26lbs)
Soho Lever - Squ	SHR501 - Passage SHR502 - Privacy* SHR515 - Single Dummy  are Rosette  SHQ501 - Passage SHQ502 - Privacy* SHQ515 - Single Dummy	\$42.62 \$46.16 \$21.32 Standard with US26D \$59.56 \$62.98 \$29.46 Standard with	\$40.75 \$44.16 \$20.09 push button <b>US15</b> \$57.94 \$62.11 \$29.05	\$40.75 \$44.16 \$20.09 <b>US26</b> \$57.94 \$62.11 \$29.05	US12P	US19	10 Pcs (21lbs) 10 Pcs (23lbs) 20 Pcs (21lbs)  Carton Qty (lbs)  10 Pcs (25lbs) 10 Pcs (26lbs)
Soho Lever - Squ	SHR501 - Passage SHR502 - Privacy* SHR515 - Single Dummy  are Rosette  SHQ501 - Passage SHQ502 - Privacy* SHQ515 - Single Dummy	\$42.62 \$46.16 \$21.32 Standard with US26D \$59.56 \$62.98 \$29.46 Standard with	\$40.75 \$44.16 \$20.09 push button US15 \$57.94 \$62.11 \$29.05 push button	\$40.75 \$44.16 \$20.09 <b>US26</b> \$57.94 \$62.11 \$29.05		US19 \$30.16	10 Pcs (21lbs) 10 Pcs (23lbs) 20 Pcs (21lbs)  Carton Qty (Ibs)  10 Pcs (25lbs) 10 Pcs (26lbs) 20 Pcs (24lbs)
Soho Lever - Squ	SHR501 - Passage SHR502 - Privacy* SHR515 - Single Dummy  are Rosette  SHQ501 - Passage SHQ502 - Privacy* SHQ515 - Single Dummy	\$42.62 \$46.16 \$21.32 Standard with US26D \$59.56 \$62.98 \$29.46 Standard with US32D	\$40.75 \$44.16 \$20.09 push button US15 \$57.94 \$62.11 \$29.05 push button US26	\$40.75 \$44.16 \$20.09 <b>US26</b> \$57.94 \$62.11 \$29.05	\$27.42		10 Pcs (21lbs) 10 Pcs (23lbs) 20 Pcs (21lbs)  Carton Qty (lbs)  10 Pcs (25lbs) 10 Pcs (26lbs) 20 Pcs (24lbs)  Carton Qty (lbs)
Soho Lever - Squ	SHR501 - Passage SHR502 - Privacy* SHR515 - Single Dummy  are Rosette  SHQ501 - Passage SHQ502 - Privacy* SHQ515 - Single Dummy	\$42.62 \$46.16 \$21.32 Standard with US26D \$59.56 \$62.98 \$29.46 Standard with US32D	\$40.75 \$44.16 \$20.09 push button US15 \$57.94 \$62.11 \$29.05 push button US26	\$40.75 \$44.16 \$20.09 <b>US26</b> \$57.94 \$62.11 \$29.05	\$27.42	\$30.16	10 Pcs (21lbs) 10 Pcs (23lbs) 20 Pcs (21lbs)  Carton Qty (Ibs)  10 Pcs (25lbs) 10 Pcs (25lbs) 20 Pcs (24lbs)  Carton Qty (Ibs)

Guard	lian Knob	US32D							Carton Qty (lbs)
000	GN100 - Entry	\$21.20							20 Pcs (26lbs)
	GN101 - Passage	\$16.03							20 Pcs (22lbs)
	GN102 - Privacy	\$16.53							20 Pcs (23lbs)
	GN115 - Single Dummy	\$8.36							100 Pcs (33lbs)
Olympi	pus Knob	HOOD	11000	1100	11040B	11040			Contan Otro (Iba)
Olylli	pus Kilob	US32D	US26	US3	US12P	US19			Carton Qty (lbs)
66	OS100 - Entry	\$23.98	\$27.96	\$24.33	\$30.77	\$33.83			20 Pcs (26lbs)
	OS101 - Passage	\$19.65	\$22.31	\$19.99	\$24.56	\$27.02			20 Pcs (22lbs)
	OS102 - Privacy	\$20.32	\$23.02	\$20.70	\$25.32	\$27.85			20 Pcs (23lbs)
9	OS115 - Single Dummy	\$9.09	\$11.41	\$10.00	\$12.58	\$13.84			100 Pcs (33lbs)
Rub	y Knob	US15	US26	US3	US12P	US19			Carton Qty (lbs)
	RB100 - Entry	\$27.96	\$27.96	\$24.33	\$30.77	\$33.83			20 Pcs (26lbs)
	RB101 - Passage	\$22.31	\$22.31	\$19.99	\$24.56	\$27.02			20 Pcs (22lbs)
a and	RB102 - Privacy	\$23.02	\$23.02	\$20.70	\$25.32	\$27.85			20 Pcs (23lbs)
	RB115 - Single Dummy	\$11.41	\$11.41	\$10.00	\$12.58	\$13.84			100 Pcs (33lbs)
B Series Sta	ndard Deadbolt	US32D	US26D	US15	US26	US3	US12P	US19	Carton Qty (lbs)
	B200 - Single Cylinder	\$24.30	\$28.34	\$26.27	\$26.27	\$24.91	\$28.82	\$31.65	20 Pcs (27lbs)
0 0	B210 - Double Cylinder	\$36.49	\$40.97	\$38.49	\$38.49	\$37.11	\$41.73	\$45.30	20 Pcs (36lbs)
SIL DA	B205 - One Sided	\$15.09	\$18.61	\$16.35	\$16.35	\$15.62	\$19.46	\$21.36	20 Pcs (15lbs)
ar ar	B206 - One Sided with Plate	\$18.37	\$22.35	\$21.02	\$21.02	\$18.52	\$23.06	\$25.33	20 Pcs (15lbs)
LTR / LTS Series C	ontemporary Deadbolt	US26D	US15	US26	US19				Carton Qty (lbs)
	LTR200 - Single Cylinder Round Rosette	\$53.77	\$53.77	\$53.77					12 Pcs (19lbs)
	LTR205 - One Sided Round Rosette	\$38.71	\$38.71	\$38.71					12 Pcs (19lbs)
D	LTR206 - One Sided with Plate Round Rosette	\$43.93	\$43.93	\$43.93	\$45.67				12 Pcs (19lbs)
	LTS200 - Single Cylinder Square Rosette	\$53.77	\$53.77	\$53.77					12 Pcs (19lbs)
	LTS205 - One Sided Square Rosette	\$38.71	\$38.71	\$38.71					12 Pcs (19lbs)
	LTS206 - One Sided with Plate Square Rosette	\$43.93	\$43.93	\$43.93	\$45.67				12 Pcs (19lbs)

Combo Pack	US32D	US3	Carton Qty (lbs)
BA300 - Bala Knob Combo Pack Single Cylinder Deadbolt	\$46.77	\$47.68	20 Pcs (52lbs)
BA310 - Bala Knob Combo Pack Double Cylinder Deadbolt	\$58.95	\$59.85	20 Pcs (62lbs)
GN300 - Guardian Knob Combo Pack Single Cylinder Deadbolt	\$45.51	\$46.55	20 Pcs (52lbs)
GN310 - Guardian Knob Combo Pack Double Cylinder Deadbolt	\$57.68		20 Pcs (62lbs)
OS300 - Olympus Knob Combo Pack Single Cylinder Deadbolt	\$48.30	\$49.25	20 Pcs (52lbs)
OS310 - Olympus Knob Combo Pack Double Cylinder Deadbolt	\$60.47	\$67.47	20 Pcs (62lbs)



**List Price** 

List Price EACH.

Standard is KW1 keyway. SCC keyway is available with upcharge.

### **How To Order**

FR - 500 - 15 - 9103 - SCL - KW1

	Model # FR	Function 500	Finish 15	Strike 9103	Latch SCL	Keyway KW1
Lever  AR - Arcadia  BK - Brooklyn  FR - Florence  HC - Hickory  LT - Lake Tahoe  PX - Phoenix  QN - Queen  ST - Scottsdale  SB - South Bay  VI - Vienna	Handleset CO - Cornell PR - Princeton  Knob DM - Del Mar EQ - Exquis MQ - Marquette  Deadbolt T - Standard S - Contemporary - Square Rosette					
Knob  100 - Entry  101 - Passage  102 - Privacy  115 - Single Dummy  Deadbolt  200 - Single Cylinder  205 - One Sided (Hal  206 - One Sided with  210 - Double Cylinder	400 - Single Cy 405 - Di 410 - Double Cy f Bore) Plate (Full Bore)	ummy 501 - Passag	ry ge cy m ny			
Finish 15 - Satin Nickel 26 - Bright Chrome	19 - Black 12P - Venetian Bronze		_			
Strike	1/4°R 1/4 1/4 1/4 1/4 1/4 1/4 1/4 1/4	9111 9112	1/4° R	9119 9125		
Latch SCL - Square Corner	Latch	RCL - Round Corner Latch		DIL - Drive In Latch		
Keyway KW1 - Kwikset SCC - Schlage C						

	Cornell Handleset	US15	US26	US12P	Carton Qty (lbs)
6					
-	CO400 - Single Cylinder	\$104.79	\$104.79	\$104.79	10 Pcs (44lbs)
1	CO410 - Double Cylinder	\$116.35	\$116.35	\$116.35	10 Pcs (46lbs)
i	CO405 - Dummy	\$100.39	\$100.39	\$100.39	10 Pcs (41lbs)
0			ior Options = Di or Options = AR	M, EQ, MQ R, BK, FR, LT, PX, QN, VI - ADD \$1.65 NET	

P	rinceton Handleset	US15	US26	US12P	Carton Qty (lbs)
	PR400 - Single Cylinder	\$104.79	\$104.79	\$104.79	10 Pcs (44lbs)
T	PR410 - Double Cylinder	\$116.35	\$116.35	\$116.35	10 Pcs (46lbs)
9	PR405 - Dummy	\$100.39	\$100.39	\$100.39	10 Pcs (41lbs)
(9			ior Options = D or Options = AF	M, EQ, MQ R, BK, FR, LT, PX, QN, VI - ADD \$1.65 NET	

Arcadia Lever		US15	US12P	Carton Qty (lbs)
AR500 -	AR500 - Entry	\$28.20	\$32.35	20 Pcs (37lbs)
	AR501 - Passage	\$22.88	\$26.79	20 Pcs (35lbs)
	AR502 - Privacy	\$23.52	\$27.39	20 Pcs (36lbs)
	AR515 - Single Dummy*	\$11.53	\$12.65	50 Pcs (30lbs)
	Specify handi	ing (L / R)		

E	Brooklyn Lever		US15				Carton Qty (lbs)
		BK500 - Entry	\$28.20				20 Pcs (34lbs)
OF .		BK501 - Passage	\$22.88				20 Pcs (30lbs)
		BK502 - Privacy	\$23.52				20 Pcs (33lbs)
		BK504 - Storeroom	\$28.20				20 Pcs (33lbs)
	Bł	K515 - Single Dummy	\$11.53				50 Pcs (27lbs)
	BK500TP - E	intry with Push Button	\$33.27				20 Pcs (34lbs)
	BK502TP - Priv	acy with Push Button	\$28.59				20 Pcs (33lbs)
ı	Florence Lever		US15	US26	US12P		Carton Qty (lbs)
		BK500 - Entry BK501 - Passage BK502 - Privacy BK504 - Storeroom BK515 - Single Dummy P - Entry with Push Button - Privacy with Push Button - Privacy with Push Button FR501 - Passage FR502 - Privacy FR504 - Storeroom FR515 - Single Dummy P - Entry with Push Button	\$28.20	\$28.20	\$32.35		20 Pcs (36lbs)
3		FR501 - Passage	\$22.88	US26 US12P  \$28.20 \$32.35 \$22.88 \$26.79 \$23.52 \$27.39  \$11.53 \$12.65 \$33.27 \$37.42	20 Pcs (32lbs)		
1	0	FR502 - Privacy	\$23.52	\$23.52	\$27.39		20 Pcs (33lbs)
		FR504 - Storeroom	\$28.20				20 Pcs (33lbs)
	FF	R515 - Single Dummy	\$11.53	\$11.53	\$12.65		50 Pcs (26lbs)
	FR500TP - E	intry with Push Button	\$33.27	\$33.27	\$37.42		20 Pcs (36lbs)
	FR502TP - Priv	acy with Push Button	\$28.59	\$28.59	\$32.46		20 Pcs (36lbs)

Lake Taho	e Lever	US15	US26			Carton Qty (lbs)
	LT500 - Entry	\$28.20	\$28.20			20 Pcs (36lbs)
	LT501 - Passage	\$22.88	\$22.88			30 Pcs (30lbs)
	LT502 - Privacy	\$23.52	\$23.52			30 Pcs (32lbs)
	LT504 - Storeroom	\$28.20				20 Pcs (36lbs)
	LT515 - Single Dummy	\$11.53	\$11.53			50 Pcs (30lbs)
LT50	OTP - Entry with Push Button	\$33.27	\$33.27			20 Pcs (36lbs)
LT502T	P - Privacy with Push Button	\$28.59	\$28.59			30 Pcs (32lbs)
Phoenix	Lever	US15	US26	US19		Carton Qty (lbs)
	PX500TP - Entry*	\$46.50	\$46.50	\$49.53		20 Pcs (35lbs)
( ) ( ) ( ) ( ) ( ) ( ) ( ) ( ) ( ) ( )	PX501 - Passage	\$31.58	\$31.58	\$34.61		20 Pcs (29lbs)
OF THE	PX502TP - Privacy*	\$35.91	\$35.91	\$39.26		20 Pcs (30lbs)
	PX504 - Storeroom	\$46.50				20 Pcs (35lbs)
	PX515 - Single Dummy	\$15.79	\$15.79	\$17.30		50 Pcs (26lbs)
	,	Standard with	n push button			
Queen	Lever	US15	US26	US12P		Carton Qty (lbs)
	QN500 - Entry	\$29.39	\$29.39	\$33.00		20 Pcs (36lbs)
	QN501 - Passage	\$23.69	\$23.69	\$27.66		20 Pcs (30lbs)
	QN502 - Privacy	\$24.28	\$24.28	\$28.33		20 Pcs (32lbs)
	QN515 - Single Dummy*	\$12.92	\$12.92	\$13.71		50 Pcs (28lbs)
		Specify handi	ing (L / R)			
Scottsdal	e Lever	US15	US26	US12P	US19	Carton Qty (lbs)
	ST500 - Entry*	\$48.51	\$48.51	\$52.29	\$57.52	10 Pcs (36lbs)
	ST501 - Passage	\$41.67	\$41.67	\$45.45	\$50.00	10 Pcs (30lbs)
	ST502 - Privacy*	\$42.28	\$42.28	\$46.07	\$50.68	10 Pcs (32lbs)

\$20.87

\$22.96

\$18.97

ST515 - Single Dummy \$18.97

20 Pcs (28lbs)

South Bay L	_ever	US15				Carton Qty (lbs)
	SB500 - Entry	\$28.20				20 Pcs (36lbs)
5	SB501 - Passage	\$22.88				20 Pcs (30lbs)
	SB502 - Privacy	\$23.52				20 Pcs (32lbs)
	SB504 - Storeroom	\$28.20				20 Pcs (36lbs)
	SB515 - Single Dummy	\$11.53				50 Pcs (28lbs)
SB500T	P - Entry with Push Button	\$33.27				20 Pcs (36lbs)
SB502TP	- Privacy with Push Button	\$28.59				20 Pcs (32lbs)
Vienna Le	ver	US15	US26	US12P		Carton Qty (lbs)
	VI500 - Entry	\$30.99	\$30.99	\$34.81		20 Pcs (36lbs)
	VI501 - Passage	\$24.98	\$24.98	\$29.16		20 Pcs (30lbs)
	VI502 - Privacy	\$25.61	\$25.61	\$29.87		20 Pcs (32lbs)
	VI515 - Single Dummy	\$13.63	\$13.63	\$14.47		50 Pcs (30lbs)
Del Mar Kı	nob	US15	US26	US12P	US3	Carton Qty (lbs)
	DM100 - Entry	\$22.26	\$22.26	\$24.08	\$19.77	20 Pcs (36lbs)
	DM101 - Passage	\$18.49	\$18.49	\$20.14	\$15.97	20 Pcs (32lbs)
8-06	DM102 - Privacy	\$19.19	\$19.19	\$20.91	\$16.65	20 Pcs (33lbs)
	DM115 - Single Dummy	\$9.00	\$9.00	\$9.50	\$7.73	100 Pcs (26lbs)
Exquis Kn	nob	US15	US12P	US3		Carton Qty (lbs)
	EQ100 - Entry	\$22.88	\$25.92	\$22.20		20 Pcs (36lbs)
a di	EQ101 - Passage	\$18.34	\$21.26	\$17.66		20 Pcs (32lbs)
8	EQ102 - Privacy	\$19.01	\$21.93	\$18.34		20 Pcs (33lbs)
	EQ115 - Single Dummy	\$8.66	\$10.00	\$8.34		100 Pcs (26lbs)
Marquette h	(nob	US15	US26	US12P	US3	Carton Qty (lbs)
	MQ100 - Entry	\$22.88	\$24.75	\$25.92	\$22.20	20 Pcs (36lbs)
	MQ101 - Passage	\$18.34	\$20.13	\$21.26	\$17.66	20 Pcs (32lbs)
	MQ102 - Privacy	\$19.01	\$20.81	\$21.93	\$18.34	20 Pcs (33lbs)
	MQ115 - Single Dummy	\$8.66	\$9.52	\$10.00	\$8.34	100 Pcs (26lbs)

RFK002 - RFID Mifare Key Card

### CitiLoc Residential Lock

T Series Star	dard Deadbolt	US15	US26	US12P	US19	US3	US32D	Carton Qty (lbs)
	T200 - Single Cylinder	\$23.06	\$23.06	\$25.68	\$28.20	\$21.69	\$21.69	20 Pcs (27lbs)
	T210 - Double Cylinder	\$34.55	\$34.55	\$36.84		\$37.17		20 Pcs (36lbs)
SA 34	T205 - One Sided	\$12.15	\$12.15	\$13.75	\$15.06	\$11.84		20 Pcs (15lbs)
	T206 - One Sided with Plate	\$14.12	\$14.12	\$15.48	\$16.97	\$12.87		20 Pcs (15lbs)
S Sanian Canton								<b>.</b>
5 Series Conter	nporary Deadbolt	US15	US26	US12P	US19			Carton Qty (lbs)
Standalone Elect	S200 - Single Cylinder	\$39.70	\$39.70	\$42.31	\$46.50			20 Pcs (19lbs)
	S205 - One Sided	\$22.28	\$22.28	\$23.87	\$26.20			20 Pcs (19lbs)
	S206 - One Sided with Plate	\$43.93	\$43.93		\$45.67			20 Pcs (19lbs)
Standalone Electronic Keypad Lock		US15	US12P					Carton Qty (lbs)
00000	KP500 - Royal Lever*		\$184.12					10 Pcs (36lbs)
	PL200 - Deadbolt	\$160.37	\$160.37					10 Pcs (30lbs)
	KP400 - Handleset*	\$231.53	\$231.53					6 Pcs (32lbs)
		*Specify handi	ng (L / R)					
Standalone Elec	ctronic RFID Lock	US15	US26	US12P				Carton Qty (lbs)
123	PLR200 - RFID Deadbolt	\$408.96	\$408.96					10 Pcs (36lbs)
4 5 6 7 8 9 0 %	PLC200 - RFID Deadbolt with Touchpad			\$462.51				10 Pcs (30lbs)
RFID Touchpad/RFID	PLR400 - RFID Handiset	\$498.75	\$498.75					4 Pcs (32lbs)
in to Toucipe AFID	PLC400 - RFID Handleset with Touchpad			\$558.60				
F	RFK001 - RFID Mifare Key Fob				\$7.56			

\$7.56



# Advantage Sandcast Locks

**List Price** 

# **Advantage Sandcast Lock**

List Price EACH.

Standard is SCC keyway. KW1 keyway is available with upcharge.

### **How To Order**

MZ - 600 - VB - 9103 - SCL - SCC

Model # MZ	Function 600	Finish VB	Strike 9103	Latch SCL	Keyway SCC
Handleset					
MZ - Milazzo					
RA - Ravenna					
TC - Terracina					
VN - Verona					
Handleset					
600 - Single Cylinder					
605 - Dummy					
Finish VB - Venetian Bronze		_			
AP - Aged Pewter					
AB - Aged Black					
Strike    1/4*8	9111 9112	1/4°R 1/4 1/4 1/4 1/4 1/4 1/4 1/4 1/4	1/4°R 1/4 1/4 1/4 1/4 1/4 1/4 1/4 1/4		
Latch					
SCL - Square Corner Latch	RCL - Round Corner Latch		DIL - Drive In Latch		
Keyway					
KW1 - Kwikset					
SCC - Schlage C					

# **Advantage Sandcast Lock**

Milazzo Han	dleset	VB	AB		Carton Qty (lbs)
٥ •	MZ600 - Single Cylinder MZ605 - Dummy	\$570.71 \$534.83	\$570.71 \$534.83 or Options = GV, PR, MN, PM	I, TR	2 Pcs (30lbs) 2 Pcs (30lbs)

Ravenna Han	dleset	VB	AB		Carton Qty (lbs)
	RA600 - Single Cylinder	\$570.71	\$570.71		2 Pcs (30lbs)
	RA605 - Dummy	\$534.83	\$534.83		2 Pcs (30lbs)
	5	, PR, MN, PM, TR			

ndleset	VB	AB		Carton Qty (lbs)
TC600 - Single Cylinder	\$570.71	\$570.71		2 Pcs (30lbs)
TC605 - Dummy	\$534.83	\$534.83		2 Pcs (30lbs)
\$	Standard Interi	or Options = GV, PR, M	IN, PM, TR	
	TC600 - Single Cylinder TC605 - Dummy	TC600 - Single Cylinder \$570.71  TC605 - Dummy \$534.83	TC600 - Single Cylinder \$570.71 \$570.71  TC605 - Dummy \$534.83 \$534.83	TC600 - Single Cylinder \$570.71 \$570.71

Verona Hand	lleset	VB	AB		Carton Qty (lbs)
$\triangle$					
	VN600 - Single Cylinder	\$570.71	\$570.71		2 Pcs (30lbs)
	VN605 - Dummy	\$534.83	\$534.83		2 Pcs (30lbs)
	\$	Standard Interi	ior Options = G	/, PR, MN, PM, TR	

### Interior Options













**List Price** 

List Price EACH.

### **How To Order**

PH - HW - 26

Typ Pե		Model # HW	Finish 26
Туре			
PH - Paper Holder			
RPH - Recessed Paper Holder			
EPH - Euro Paper Holder			
TR - Towel Ring			
RH - Robe Hook			
SH - Soap Holder			
TBH - Tooth Brush Holder			
TBP - Towel Bar Post Only			
TB1858 - 18" x 5/8" Towel Bar Only	/		
TB2458 - 24" x 5/8" Towel Bar Only	/		
TB3058 - 30" x 5/8" Towel Bar Only	/		
TB1834 - 18" x 3/4" Towel Bar Only	/		
TB2434 - 24" x 3/4" Towel Bar Only	/		
TB3034 - 30" x 3/4" Towel Bar Only	/		
TB1834SQ - 18" x 3/4" SQ Towel B	sar Only		
TB2434SQ - 24" x 3/4" SQ Towel B	sar Only		
TB3034SQ - 30" x 3/4" SQ Towel B	ar Only		
Series			
AV - Avalon Series	PM - Portman Series		
AT - Austin Series	SE - Sedona Series		
CH - Chelsea Series	SH - Soho Series		
HW - Hollywood Series	WD - Walden Series		
Finish			
US26 - Bright Chrome US12P - V	'enetian Bronze		
US15 - Satin Nickel US19 - Bla	ack		

	Austin Series (AT)	US26	US15		Carton Qty (lbs)
	PH - Paper Holder	\$23.00	\$25.70		50 Pcs (44lbs)
	EPH - Euro Paper Holder	\$13.69	\$16.20		50 Pcs (31lbs)
	TR - Towel Ring	\$13.82	\$14.53		50 Pcs (27lbs)
	RH - Robe Hook	\$10.21	\$10.82		50 Pcs (18lbs)
	TBP - Towel Bar Post Only (PR)	\$18.25	\$20.77		50 Pcs (36lbs)
	TB1858 - 18" x 5/8" Towel Bar Only	\$6.80	\$7.13		100 Pcs (25lbs)
	TB2458 - 24" x 5/8" Towel Bar Only	\$8.78	\$9.21		100 Pcs (27lbs)
	TB3058 - 30" x 5/8" Towel Bar Only	\$10.95	\$11.50		100 Pcs (32lbs)
	Avalon Series (AV)	US26	US15	US12P	Carton Qty (Ibs)
	PH - Paper Holder	\$13.04	\$13.99	\$14.69	50 Pcs (33lbs)
	EPH - Euro Paper Holder	\$11.07	\$11.53	\$12.22	50 Pcs (29lbs)
	TR - Towel Ring	\$9.83	\$10.43	\$11.03	50 Pcs (18lbs)
1	RH - Robe Hook	\$5.70	\$5.78	\$6.00	50 Pcs (15lbs)
	TBP - Towel Bar Post Only (PR)	\$10.37	\$10.90	\$11.45	50 Pcs (28lbs)
	TB1858 - 18" x 5/8" Towel Bar Only	\$6.80	\$7.13	\$7.38	100 Pcs (25lbs)
	TB2458 - 24" x 5/8" Towel Bar Only	\$8.78	\$9.21	\$9.53	100 Pcs (27lbs)
	TB3058 - 30" x 5/8" Towel Bar Only	\$10.95	\$11.50	\$11.90	100 Pcs (32lbs)
	Chelsea Series (CH)	US26	US15		Carton Qty (lbs)
	PH - Paper Holder	\$7.27	\$8.68		50 Pcs (25lbs)
	RPH - Recessed Paper Holder	\$37.23	\$39.02		20 Pcs (29lbs)
	TR - Towel Ring	\$6.25	\$8.36		50 Pcs (11lbs)
	RH - Robe Hook	\$3.31	\$3.65		50 Pcs (15lbs)
	SH - Soap Holder	\$5.02	\$6.90		50 Pcs (18lbs)
	TBH - Tooth Brush Holder	\$5.02	\$6.90		50 Pcs (18lbs)
	TBP - Towel Bar Post Only (PR)	\$6.52	\$8.07		50 Pcs (21lbs)
	TB1834SQ - 18" x 3/4" SQ Towel Bar Only	\$3.32	\$4.84		100 Pcs (25lbs)
	TB2434SQ - 24" x 3/4" SQ Towel Bar Only	\$4.55	\$5.98		100 Pcs (27lbs)
	TB3034SQ - 30" x 3/4" SQ Towel Bar Only	\$5.21	\$6.80		100 Pcs (32lbs)

	Hollywood Series (HW)	US26	US15	US19	Carton Qty (Ibs)
	PH - Paper Holder	\$25.31	\$27.73	\$31.89	50 Pcs (44lbs)
	EPH - Euro Paper Holder	\$14.64	\$16.30	\$18.74	50 Pcs (31lbs)
	TR - Towel Ring	\$14.64	\$15.60	\$17.94	50 Pcs (27lbs)
W.	RH - Robe Hook	\$13.14	\$14.18	\$16.30	50 Pcs (18lbs)
	TBP - Towel Bar Post Only (PR)	\$20.41	\$22.82	\$26.24	50 Pcs (36lbs)
	TB1858 - 18" x 5/8" Towel Bar Only	\$6.80	\$7.13	\$8.20	100 Pcs (25lbs)
	TB2458 - 24" x 5/8" Towel Bar Only	\$8.78	\$9.21	\$10.59	100 Pcs (27lbs)
	TB3058 - 30" x 5/8" Towel Bar Only	\$10.95	\$11.50	\$13.22	100 Pcs (32lbs)
	Portman Series (PM)	US26	US15	US12P	Carton Qty (lbs)
	PH - Paper Holder	\$12.32	\$12.64	\$12.99	50 Pcs (27lbs)
	EPH - Euro Paper Holder	\$9.38	\$10.77	\$11.19	50 Pcs (20lbs)
	TR - Towel Ring	\$9.65	\$10.10	\$10.54	50 Pcs (15lbs)
4	RH - Robe Hook	\$3.97	\$4.14	\$4.56	50 Pcs (12lbs)
	TBP - Towel Bar Post Only (PR)	\$9.32	\$9.79	\$10.28	50 Pcs (24lbs)
	TB1834 - 18" x 3/4" Towel Bar Only	\$5.70	\$5.99	\$6.29	100 Pcs (29lbs)
	TB2434 - 24" x 3/4" Towel Bar Only	\$7.39	\$7.74	\$8.13	100 Pcs (31lbs)
	TB3034 - 30" x 3/4" Towel Bar Only	\$9.33	\$9.80	\$10.29	100 Pcs (36lbs)
	Sedona Series (SE)	US26	US15		Carton Qty (Ibs)
	PH - Paper Holder	\$5.83	\$7.88		50 Pcs (25lbs)
6	TR - Towel Ring	\$5.62	\$6.83		50 Pcs (11lbs)
	TBP - Towel Bar Post Only (PR)	\$5.57	\$7.46		50 Pcs (21lbs)
	TB1834SQ - 18" x 3/4" SQ Towel Bar Only	\$3.32	\$4.84		100 Pcs (25lbs)
	TB2434SQ - 24" x 3/4" SQ Towel Bar Only	\$4.55	\$5.98		100 Pcs (27lbs)
	TB3034SQ - 30" x 3/4" SQ Towel Bar Only	\$5.21	\$6.80		100 Pcs (32lbs)

:	Soho Series (SH)	US26	US15	US19	Carton Qty (lbs)
	PH - Paper Holder	\$23.72	\$26.80	\$30.82	50 Pcs (44lbs)
	EPH - Euro Paper Holder	\$14.89	\$16.45	\$18.92	50 Pcs (31lbs)
	TR - Towel Ring	\$14.64	\$15.74	\$18.10	50 Pcs (27lbs)
	RH - Robe Hook	\$11.29	\$12.38	\$14.24	50 Pcs (18lbs)
	TBP - Towel Bar Post Only (PR)	\$19.57	\$21.38	\$24.58	50 Pcs (36lbs)
	TB1858 - 18" x 5/8" Towel Bar Only	\$6.80	\$7.13	\$8.20	100 Pcs (25lbs)
	TB2458 - 24" x 5/8" Towel Bar Only	\$8.78	\$9.21	\$10.59	100 Pcs (27lbs)
	TB3058 - 30" x 5/8" Towel Bar Only	\$10.95	\$11.50	\$13.22	100 Pcs (32lbs)
w	alden Series (WD)	US26	US15	US12P	Carton Qty (lbs)
	PH - Paper Holder	\$18.73	\$19.39	\$20.41	50 Pcs (27lbs)
	EPH - Euro Paper Holder	\$12.67	\$12.92	\$13.33	50 Pcs (20lbs)
0	TR - Towel Ring	\$11.96	\$12.44	\$13.08	50 Pcs (15lbs)
	RH - Robe Hook	\$5.72	\$6.07	\$6.41	50 Pcs (12lbs)
	TBP - Towel Bar Post Only (PR)	\$16.17	\$16.98	\$17.82	50 Pcs (24lbs)
	TB1834 - 18" x 3/4" Towel Bar Only	\$5.70	\$5.99	\$6.29	100 Pcs (29lbs)
	TB2434 - 24" x 3/4" Towel Bar Only	\$7.39	\$7.74	\$8.13	100 Pcs (31lbs)
	TB3034 - 30" x 3/4" Towel Bar Only	\$9.33	\$9.80	\$10.29	100 Pcs (36lbs)
E	Bath Accessories	US26	US15		Carton Qty (Ibs)
II (piem)	ACSRS 5' Adjustable Curved Shower Rod Adjustable Flange	\$54.16	\$54.16		10 Pcs (19lbs)
	FCSR 5' Curved Shower Rod Only	\$51.54	\$61.64		20 Pcs (30lbs)
	FCSRP Curved Shower Rod Post Only Adjustable Flange	\$24.92	\$27.36		12 Pcs (29lbs)
1	SSR 5' Straight Shower Rod Only	\$11.44			25 Pcs (13lbs)
<b>[]</b>	SRPF Shower Rod Flange Only	\$3.03			20 Pcs (25lbs)

Hospitality	Series (HP)	US32	Carton Qty (lbs)
18	HP18TSHB B" Towel Shelf with Hanger Bar	\$62.76	3 Pcs (12lbs)
24	HP24TSHB 1" Towel Shelf with Hanger Bar	\$62.76	3 Pcs (15lbs)
	HPREPH Recessed Extra Paper Holder	\$35.23	12 Pcs (21lbs)
	HPRTD Recessed Tissue Dispenser	\$23.76	12 Pcs (25lbs)
	HPRVTB Recessed Vanity Tissue Box	\$8.77	12 Pcs (14lbs)
	HPRCL Retractrable Clothes Line	\$16.88	50 Pcs (42lbs)
Grab Bar (GB)	Exposed Screw	US32D	Carton Qty (lbs)
	GB11218E 1-1/2" x 18" Exposed Screw	\$27.94	20 Pcs (33lbs)
	GB11224E 1-1/2" x 24" Exposed Screw	\$33.21	12 Pcs (24lbs)
	GB11230E 1-1/2" x 30" Exposed Screw	\$36.27	12 Pcs (29lbs)
	GB11236E 1-1/2" x 36" Exposed Screw	\$44.22	12 Pcs (33lbs)
	GB11242E 1-1/2" x 42" Exposed Screw	\$49.31	12 Pcs (37lbs)
	GB11248E 1-1/2" x 48" Exposed Screw	\$53.52	12 Pcs (42lbs)
ADA Grab Bar 1/2" Wall Clearance	GB11424E 1-1/4" x 24" Exposed Screw	\$29.96	20 Pcs (40lbs)
	GB11430E 1-1/4" x 30" Exposed Screw	\$34.30	20 Pcs (42lbs)
	GB11436E 1-1/4" x 36" Exposed Screw	\$38.90	12 Pcs (32lbs)
	GB11442E 1-1/4" x 42" Exposed Screw	\$43.23	12 Pcs (34lbs)
	GB11448E 1-1/4" x 48" Exposed Screw	\$49.38	12 Pcs (36lbs)



Grab Bar (GB)	) Concealed Screw	US32D	Carton Qty (lbs)
	GB11212C 1-1/2" x 12" Concealed Screw	\$29.07	20 Pcs (33lbs)
	GB11218C 1-1/2" x 18" Concealed Screw	\$31.19	20 Pcs (33lbs)
	GB11224C 1-1/2" x 24" Concealed Screw	\$37.05	20 Pcs (40lbs)
	GB11230C 1-1/2" x 30" Concealed Screw	\$42.86	12 Pcs (27lbs)
	GB11236C 1-1/2" x 36" Concealed Screw	\$48.50	12 Pcs (29lbs)
	GB11242C 1-1/2" x 42" Concealed Screw	\$53.78	12 Pcs (36lbs)
	GB11248C 1-1/2" x 48" Concealed Screw	\$63.38	12 Pcs (40lbs)
ADA Grab Bar	GB11418C 1-1/4" x 18" Concealed Screw	\$29.20	20 Pcs (33lbs)
11/2" Wall Clearance	GB11424C 1-1/4" x 24" Concealed Screw	\$34.53	20 Pcs (40lbs)
	GB11430C 1-1/4" x 30" Concealed Screw	\$40.08	12 Pcs (27lbs)
	GB11436C 1-1/4" x 36" Concealed Screw	\$45.17	12 Pcs (29lbs)
	GB11442C 1-1/4" x 42" Concealed Screw	\$50.63	12 Pcs (36lbs)
	GB11448C 1-1/4" x 48" Concealed Screw	\$54.53	12 Pcs (40lbs)



# Advantage Barn Door Hardware

**List Price** 

# **Advantage Barn Door Hardware**

List Price EACH

### **How To Order**

BDF - 1000 - BK

Series	Type	Finish					
BDF	1000	BK					
Series							
BDF - BDF Series							
BDR - BDR Series							
Туре							
1000 - Single Wheel Only (Pair)							
1100 - Straight Strap Wheel Only (Pair)							
1200 - Bent Strap Wheel Only (Pair)	1200 - Bent Strap Wheel Only (Pair)						
2000 - Single Wheel Only (Pair)							
2100 - Dual Wheel Only (Pair)							
2200 - Strap Wheel Only (Pair)							
2300S - Single Wheel Only with Roller Hook (Pair)							
Finish							
BK - Matte Black 32D - Stainless Steel							
15 - Satin Nickel							



# **Advantage Barn Door Hardware**

	BDF Series	вк	US15	Carton Qty (lbs)
-	BDF1000 - Single Wheel Only	\$93.56	\$108.40	8 Pcs (25lbs)
	BDF1100 - Straight Strap Wheel Only	\$93.56	\$108.40	8 Pcs (36lbs)
	BDF1200 - Bent Strap Wheel Only	\$93.56	\$108.40	8 Pcs (43lbs)
	BDF78 - 6'6" Rail Kit with Hardware	\$174.58	\$246.45	1 Pcs (25lbs)
	BDF96 - 8'0" Rail Kit with Hardware	\$199.68	\$287.52	1 Pcs (27lbs)
	BDF1010 - Track Stopper	\$23.97	\$25.10	
	BDF1020 - Clamp Fixing with Bolt	\$7.99	\$11.42	
	BDF1030 - Face Mount Strap Bolts	\$5.70	\$6.85	
	BDF1040 - Anti Jump Block	\$1.15	\$1.15	
1	BDF1050 - Floor Door Guide	\$2.28	\$2.28	
	BDF1051 - Wall Mount Guide	\$4.56	\$4.56	
	BDF1060 - Flat Rail Joint	\$7.99	\$9.13	
	BDF7834 - 6'6" Flat Rail Only	\$78.72	\$136.91	
	BDF9600 - 8'0" Flat Rail Only	\$95.84	\$166.58	
	BDFS1000 - Soft Close Kit for Flat Rail	\$92.43	\$92.43	

PL53 - Barn Door Privacy Lock \$11.42

# **Advantage Barn Door Hardware**

	BDR Series	US32D			Carton Qty (lbs)
	BDR2000 - Single Wheel Only	\$151.75			8 Pcs (21lbs)
	BDR2100 - Dual Wheel Only	\$296.65			8 Pcs (28lbs)
	BDR2200 - Strap Wheel Only	\$252.15			8 Pcs (28lbs)
	BDR2300S - Single Wheel Only With Roller Hook	\$185.98			8 Pcs (28lbs)
	BDR78 - 6'6" Rail Kit with Hardware	\$262.42			1 Pcs (19lbs)
	BDR96 - 8'0" Rail Kit with Hardware	\$308.05			1 Pcs (25lbs)
BC	0R78S - 6'6" Rail Kit with Hardware with Soft Close Kit	\$353.70			1 Pcs (19lbs)
ВС	0R96S - 8'0" Rail Kit with Hardware with Soft Close Kit	\$403.90			1 Pcs (25lbs)
Sv.	BDR2010 - Track Stopper	\$22.81			
	BDR2020 - Clamp Fixing with Bolt	\$23.97			
	BDR78C - End Cap for Round Rail	\$4.56			
	BDR2030 - Screw Post Set	\$11.42			
	BDR2040 - Roller Shape Spacer	\$13.69			
	BDR1051 - Wall Mount Guide	\$3.43			
	BDR2050 - Floor Door Guide	\$7.99			
	BDR2051 - Floor Door Guide	\$11.42			
	BDR2060 - Round Rail Joint	\$22.81			
	BDR2070 - Straight Strap Roller Tool	\$5.70			
	BDRS7800 - 6'6" Round Rail Only	\$103.83			
	BDRS9600 - 8'0" Round Rail Only	\$138.06			
	BDRS7800G - 6'6" Round Rail Only with Soft Close Groove	\$120.94			
	BDRS9600G - 8'0" Round Rail Only with Soft Close Groove	\$155.17			
	Accessories	вк	US15	US32D	 Carton Qty (lbs)
	FP800 - 8" Flush Pull	\$33.67		\$42.80	50 Pcs (30lbs)
	F8114 - 8-15/16" Pull	\$9.13	\$11.42	\$12.56	50 Pcs (39lbs)

\$13.69

\$15.98

40 Pcs (19lbs)



**List Price** 

List Price EACH

#### **How To Order**

Model # - Finish

	Model #	Finish
Finish		
3 - Bright Brass	AL - ALUM	
5 - Antique Brass	DU - DURO	
26 - Bright Chrome	BK - BLACK	
26D - Dull Chrome	BL - BLUE	
15 - Satin Nickel	GY - GREY	
15A - Pewter	28 - ALUM	
10B - Oil Rubbed Bronz	WT - WHITE	
12P - Venetian Bronze	WD - WOOD	
19 - Black	ZP - ZINC	

	_	US3	US5	US26	US26D	US15	US15A	US10B	Carton Qty (lbs)
	SB103 3" Surface Bolt	\$6.29	\$7.69	\$7.69	\$7.69	\$7.69	\$7.69	\$7.97	25 Pcs (3lbs)
	SB104 4" Surface Bolt	\$7.02	\$8.58	\$8.58	\$8.58	\$8.58	\$8.58	\$9.21	25 Pcs (4lbs)
	SB106 6" Surface Bolt	\$8.84	\$10.34	\$10.34	\$10.34	\$10.34	\$10.34	\$10.76	25 Pcs (7lbs)
	SB112 12" Surface Bolt	\$21.57				\$21.57		\$22.46	25 Pcs (7lbs)
		US19							
	SB103 3" Surface Bolt	\$8.78							25 Pcs (3lbs)
	SB104 4" Surface Bolt	\$10.12							25 Pcs (4lbs)
	SB106 6" Surface Bolt	\$11.84							25 Pcs (7lbs)
	SB112 12" Surface Bolt	\$24.70							25 Pcs (7lbs)
	_	US26D							Carton Qty (lbs)
	HSB8 8" HD Surface Bolt*	\$19.98							30 Pcs (33lbs)
	HSB12 12" HD Surface Bolt*	\$22.94							30 Pcs (41lbs)
	HDSB12 12" HD Square Bolt**	\$77.03							10 Pcs (40lbs)
			A156.16 L0416 County NOA A		1208.05				
_									
- 1		US3	US26	US26D	US15	US10B	US12P	US19	Carton Qty (lbs)
ስስ -	FBR106 6" Round Flush Bolt	\$7.27	\$7.59	\$7.59	\$7.59	\$8.36	\$8.36	\$9.19	25 Pcs (7lbs)
	+	+ Flush bolt i	s packed with s	strike plate.					
1		US3	US26	US26D	US15	US10B	US12P	US19	Carton Qty (lbs)
R	FBS106								
Š	6" Square Flush Bolt	\$7.27 + Flush bolt i	\$7.59 s packed with s	\$7.59 strike plate.	\$7.59	\$8.36	\$8.36	\$9.19	25 Pcs (7lbs)

8		US3	US26	US15	US15A	US12P	US19	Carton Qty (lbs)		
	7" Round Mortise In Flus	BR07 \$8.62 h Bolt		\$8.62	\$8.62	\$9.90		25 Pcs (7lbs)		
	MF Flip Type Flus	BR17 h Bolt \$11.17		\$11.17		\$11.67		50 Pcs (19lbs)		
	ME Flip Type Extension Flus	FB18 \$14.46 h Bolt	\$14.46	\$14.46		\$15.09	\$16.60	50 Pcs (19lbs)		
	++ Flush bolt is packed with strike plate.									

	US3	US26	US26D	US15	US10B	US19	Carton Qty (lbs)
SPFB9804 Strike Plate for Flush Bolt	\$0.90	\$0.90	\$0.90	\$0.90	\$1.01	\$1.12	100 Pcs (10lbs)

		US3	US26	US26D	US15	US15A	US10B	US19	Carton Qty (lbs)
	EFB01 UL Extension Flush Bolt* For Metal Door	\$23.36	\$23.36	\$23.36	\$23.36	\$23.36	\$25.17	\$27.67	50 Pcs (37lbs)
	EFB02 UL Manual Flush Bolt** For Wood Door			\$28.75			\$28.75	\$31.63	50 Pcs (44lbs)
000	EFB18ER 18" Extension Rod for EFB01			\$2.88					
L	EFB24ER 24" Extension Rod for EFB01			\$3.13					
2.0	EFB36ER 36" Extension Rod for EFB01			\$4.64					
	EFB48ER 48" Extension Rod for EFB01			\$5.76					



	US3	US26	US26D	US15	US10B	US19	Carton Qty (lbs)
MBC200 2-1/4" x 1" Mortise Ball Catch	\$2.58	\$2.58	\$2.58	\$2.58	\$2.81	\$3.10	25 Pcs (4lbs)

<sup>++</sup> Ball catch is packed with strike plate.

<sup>++</sup> Flush bolt is packed with strike plate.

\* Meets ANSI A156.16 L14251. Miami Dade County NOA Approved # 20-1208.05.

\*\* Meets ANSI A156.16 L14261.

(8)		US3	US26	US26D	US15	US10B	US19		Carton Qty (lbs)
	DBC201 7/8" Drive In Ball Catch	\$2.58	\$2.58	\$2.58	\$2.58	\$2.81	\$3.10		25 Pcs (4lbs)
•	4	+ Ball catch	is packed with s	strike plate.					
·		US3	US26	US26D	US15	US10B	US19		Carton Qty (Ibs)
•	SPBC9803 Strike Plate for Ball Catch	\$0.87	\$0.87	\$0.87	\$0.87	\$0.87	\$0.96		100 Pcs (10lbs)
d Im		US15	US10B	US19					Carton Qty (lbs)
	ARC278 Adjustable Roller Catch*	\$10.20	\$10.20	\$11.21					
	*	Meets ANSI	A156.16 L2708	31 / L87081					
# 6 <b>6 8 8</b>		US3	US26	US26D	US15	US10B	US19		Carton Qty (lbs)
	HRC207 HD Jumbo Roller Catch	\$28.99	\$28.99	\$28.99	\$28.99	\$28.99	\$31.89		6 Pcs (4lbs)
		US3	US26D						Carton Qty (lbs)
	RC32 Roller Catch	\$1.78	\$1.78						50 Pcs (6lbs)
		US3	US5	US26	US15	US15A	US10B	US19	Carton Qty (lbs)
	BDV180 180° Door Viewer 1/2" Barrel		\$5.93	\$5.93	\$5.93	\$5.93	\$6.06	\$6.66	12 Pcs (1lbs)
		US3	US5	US26	US15	US15A	US10B	US19	Carton Qty (lbs)
	BDV160 160° Door Viewer 1/2" Barrel	\$3.23	\$3.38	\$3.38	\$3.38	\$3.38	\$3.49	\$3.86	24 Pcs (1lbs)

	_	US26	US15	US10B	US19				Carton Qty (lbs)
	UDV278 UL200° Door Viewer 9/16" Barrel 7/8" ~ 1-3/8" Thick Door	\$14.65	\$14.65	\$15.94	\$17.53				25 Pcs (1lbs)
	UDV200 UL200° Door Viewer* 9/16" Barrel	\$14.65	\$14.65	\$15.94	\$17.53				25 Pcs (1lbs)
	*	Meets ANSI	A156.16 L0322	21					
	_	US26	US15	US10B	US19				Carton Qty (lbs)
	UDV160 UL160° Door Viewer* 1/2" Barrel	\$8.68	\$8.68	\$9.65	\$10.61				25 Pcs (1lbs)
	*	Meets ANSI	A156.16 L0322	22					
	_	US26	US15	US10B	US19				Carton Qty (lbs)
	CV916 9/16" Viewer Cover	\$2.65	\$2.65	\$2.65	\$2.91				25 Pcs (1lbs)
	CV120 1/2" Viewer Cover	\$2.65	\$2.65	\$2.65	\$2.91				25 Pcs (1lbs)
	_	US3	US5	US26	US15	US15A	US10B	US19	Carton Qty (lbs)
<b>▲</b> 4" Doc	DK04V or Knocker with 160° Viewer	\$7.75	\$7.75	\$7.75	\$7.75	\$7.75	\$8.33	\$9.16	10 Pcs (2lbs)
4" Door k	DK04UDV Knocker with UL160° Viewer				\$14.57				10 Pcs (2lbs)
	BDK06 6" Door Knocker				\$26.84		\$26.84	\$29.53	10 Pcs (4lbs)
6" Doc	BDK06V or Knocker with 160° Viewer	\$33.00			\$33.00		\$35.39	\$38.93	10 Pcs (4lbs)
		US3	US5	US26	US26D	US15	US15A	US10B	Carton Qty (lbs)
<b>M</b>	SDS03 3" Spring Door Stop	\$0.42	\$0.42	\$0.42	\$0.42	\$0.42	\$0.42	\$0.42	100 Pcs (4lbs)
The same of the sa		US19							
	SDS03 3" Spring Door Stop	\$0.47							100 Pcs (4lbs)

		US3	US5	US26	US26D	US15	US15A	US10B	Carton Qty (lbs)
<b>Landing</b>	JSDS30 3" Jumbo Spring Door Stop	\$0.64	\$0.64	\$0.64	\$0.64	\$0.64	\$0.64	\$0.74	150 Pcs (9lbs)
- Consideration of the Constitution of the Con		US19							
	JSDS30 3" Jumbo Spring Door Stop	\$0.81							150 Pcs (9lbs)
		US3	US5	US26	US26D	US15	US15A	US10B	Carton Qty (lbs)
- Charles and the control of the con	JSDS34 3-3/4" Jumbo Spring Door Stop	\$0.74 <b>US19</b>	\$0.74	\$0.74	\$0.74	\$0.74	\$0.74	\$0.83	150 Pcs (10lbs)
	JSDS34 3-3/4" Jumbo Spring Door Stop	\$0.91							150 Pcs (10lbs)
		US3	US5	US26	US26D	US15	US15A	US10B	Carton Qty (lbs)
0	HRDS30 3" HD Rigid Spring Door Stop	\$1.73	\$1.73	\$1.73	\$1.73	\$1.73	\$1.73	\$1.97	50 Pcs (7lbs)
	111334-	US19							
	HRDS30 3" HD Rigid Spring Door Stop	\$2.16							50 Pcs (7lbs)
		US3	US26D	US10B	US19				Carton Qty (lbs)
	DDSL18 Low Profile Dome Stop*	\$4.42	\$4.42 A156.16 L0214	\$4.42	\$4.86				25 Pcs (10lbs)
				1					
		US3	US26D	US10B	US19				Carton Qty (lbs)
	DDSH26 High Profile Dome Stop*	\$5.09	\$5.09	\$5.09	\$5.59				25 Pcs (12lbs)
	,	Meets ANSI	A156.16 L0216	1					



	US26D	05108	0519	Carton Qty (lbs)
DDSU32 Universal Dome Stop*	\$7.12	\$7.47	\$8.22	25 Pcs (12lbs)

\* Meets ANSI A156.16 L02141



	US3	US26D	Carton Qty (lbs)
DDH28 4" Drop Down Door Holder*	\$10.01	\$10.01	15 Pcs (12lbs)
DDH1391 5" Drop Down Door Holder**		\$25.87	15 Pcs (12lbs)

\* Meets ANSI A156.16 L01381 \*\* Meets ANSI A156.16 L01391

US3

US5



	US26D	US10B	US19	Carton Qty (lbs)
HPDS69 HD Hinge Pin Door Stop	\$2.70	\$3.02	\$3.32	



_	083	US5	US26	US26D	US15	US15A	US10B	Carton Qty (lbs)	
HPDS23 "K" Type Hinge Pin Door Stop	\$1.10	\$1.10	\$1.10	\$1.10	\$1.10	\$1.10	\$1.22	150 Pcs (3lbs)	
	US19								
HPDS23 "K" Type Hinge Pin Door Stop	\$1.34							150 Pcs (3lbs)	



HPDS29 "A" Type Hinge Pin Door Stop	\$1.65	\$1.65	\$1.65	\$1.65	\$1.65	\$1.65	\$1.82	150 Pcs (3lbs)
_	US19							
HPDS29 "A" Type Hinge Pin Door Stop	\$2.00							150 Pcs (3lbs)

US26D

US15

US15A

US10B

US26

Carton Qty (lbs)

		US3	US5	US26	US26D	US15	US15A	US10B	Carton Qty (lbs)
	HPDS24 Half Leaf Hinge Pin Door Stop	\$1.66	\$1.66	\$1.66	\$1.66	\$1.66	\$1.66	\$2.01	100 Pcs (13lbs)
0	•	US19							
	HPDS24 Half Leaf Hinge Pin Door Stop	\$2.22							100 Pcs (13lbs)
	_								
County and Desired		US3	US26	US15	US15A	US10B	US19		Carton Qty (lbs)
a	DS22 Door Saver Door Stop	\$2.61	\$2.61	\$2.61	\$2.61	\$2.86	\$3.14		50 Pcs (8lbs)
		US3	US26	US15	US10B	US19			Carton Qty (lbs)
Do	DS2R oor Saver II Residential Door Stop	\$12.13	\$12.13	\$12.13	\$12.13	\$12.13			50 Pcs (8lbs)
150		US32D	US10B	US19					Carton Qty (lbs)
	CXB25 2-1/2" Convex Wall Bumper*	\$2.65	\$3.65	\$4.01					25 Pcs (6lbs)
	,	* Meets ANSI	A156.16 L2210	01 / L52101					
		US32D	US3	US26	US26D	US15	US15A	US10B	Carton Qty (lbs)
	CWB25 2-1/2" Concave Wall Bumper*	\$2.65	\$3.65	\$3.65	\$3.65	\$3.65	\$3.65	\$3.65	25 Pcs (6lbs)
		US19							
	CWB25 2-1/2" Concave Wall Bumper*	\$4.01							25 Pcs (6lbs)
		* Meets ANSI	A156.16 L2225	51 / L52251					_
		US3	US15	US10B	US19				Carton Qty (lbs)
	CWB01 1" Mini Convex Wall Bumper	\$3.67	\$3.67	\$3.84	\$4.22				100 Pcs (7lbs)

	US26D	US10B	US19	Carton Qty (lbs)
CXB63 2-1/2" HD Convex Wall Bumper*	\$8.45	\$9.82	\$10.80	

\* Meets ANSI A156.16 L12101

_	US26D	US10B	US19	Carton Qty (lbs)
CVB63 2-1/2" HD Concave Wall Bumper*	\$8.45	\$9.82	\$10.80	

\* Meets ANSI A156.16 L12251

		US32D	US19	Carton Qty (lbs)
100	FP245 HD Foot Pull	\$42.20	\$42.20	

_	US26D	US10B	US19	Carton Qty (lbs)
GDS218 2-1/8" Gooseneck Floor Stop*	\$16.83	\$18.27	\$20.09	25 Pcs (10lbs)

\* Meets ANSI A156.16 L02131

	_	US26D	US10B	US19	Carton Qty (lbs)
1	GDS234 2-3/4" Gooseneck Floor Stop*	\$18.29	\$19.58	\$21.54	25 Pcs (10lbs)

\* Meets ANSI A156.16 L02131

	US26D	US10B	US19	Carton Qty (lbs)
BWDS202 Wall Door Stop*	\$21.54	\$21.54	\$23.69	25 Pcs (10lbs)

\* Meets ANSI A156.16 L02021

<b>P</b>	BWDS135 Wall Door Stop with Hook*	US3	US26D	US10B	US19				Carton Qty (lbs)
		\$22.40	\$22.40	\$22.40	\$24.65				25 Pcs (10lbs)
		* Meets ANSI	A156.16 L0135	1					
		US26D	US10B	US19					Carton Qty (lbs)
	BFDS213 Floor Door Stop*	\$21.54	\$21.54	\$23.69					25 Pcs (10lbs)
		* Meets ANSI	A156.16 L0213	1					
		US3	US26D	US10B	US19				Carton Qty (lbs)
$\subseteq$	BFDS137 Floor Door Stop with Hook*	\$22.40	\$22.40	\$22.40	\$24.65				25 Pcs (10lbs)
		* Meets ANSI	A156.16 L0137	1					
		US3	US5	US26	US26D	US15	US15A	US10B	Carton Qty (lbs)
	HR03 3" Handrail Bracket*	<b>US3</b> \$2.71	<b>US5</b> \$2.71	<b>US26</b> \$2.71	<b>US26D</b> \$2.71	<b>US15</b> \$2.71	<b>US15A</b> \$2.71	<b>US10B</b> \$3.04	Carton Qty (lbs) 25 Pcs (4lbs)
	3" Handrail Bracket* HR03 3" Handrail Bracket*	\$2.71 <b>US19</b> \$3.35	\$2.71	\$2.71					
	3" Handrail Bracket* HR03 3" Handrail Bracket*	\$2.71 <b>US19</b> \$3.35		\$2.71					25 Pcs (4lbs)
	3" Handrail Bracket* HR03 3" Handrail Bracket*	\$2.71 <b>US19</b> \$3.35	\$2.71	\$2.71					25 Pcs (4lbs)
	3" Handrail Bracket* HR03 3" Handrail Bracket*	\$2.71 US19 \$3.35 * Meets ANSI	\$2.71 A156.16 L0306	\$2.71 1	\$2.71	\$2.71	\$2.71	\$3.04	25 Pcs (4lbs) 25 Pcs (4lbs)
	3" Handrail Bracket*  HR03 3" Handrail Bracket*  HR35 3-1/2" Handrail Bracket*	\$2.71 US19 \$3.35 * Meets ANSI US3 \$3.81	\$2.71 A156.16 L0306 US5	\$2.71 1 US26 \$3.81	\$2.71 US15	\$2.71 US15A	\$2.71 US10B	\$3.04 US19	25 Pcs (4lbs) 25 Pcs (4lbs) Carton Qty (lbs)
	3" Handrail Bracket*  HR03 3" Handrail Bracket*  HR35 3-1/2" Handrail Bracket*	\$2.71 US19 \$3.35 * Meets ANSI US3 \$3.81	\$2.71 A156.16 L0306 US5 \$3.81	\$2.71 1 US26 \$3.81	\$2.71 US15	\$2.71 US15A	\$2.71 US10B	\$3.04 US19	25 Pcs (4lbs) 25 Pcs (4lbs) Carton Qty (lbs)

		US3	US5	US26	US26D	BLACK	Carton Qty (Ibs)
	DGA58 Safety Door Guard*	\$9.64	\$9.64	\$9.64	\$9.64		25 Pcs (15lbs)
	AP59 Door Angle Protector				\$1.33		100 Pcs (2lbs)
Safety D	S59B Door Guard Rubber Shim					\$1.33	100 Pcs (2lbs)
	*	Meets ANSI	A156.16 L0305	1			

	US26	US26D	US10B	US19	Carton Qty (lbs)
PL01 Privacy Latch for Hotel	\$32.60	\$32.60	\$32.60	\$35.86	50 Pcs (39lbs)

	ZINC	Carton Qty (lbs)
CSV43 6" Crash Chain with Vinyl Cover*	\$3.59	10 Pcs (4lbs)
CSV-44 CSV44 30-1/2" Crash Chain with Vinyl Cover**	\$19.05	10 Pcs (20lbs)
	Meets ANSI A156.16 L02231 * Meets ANSI A156.16 L02222	

	WHITE	Carton Qty (lbs)
ASR01 Adjustable Shelf & Rod Support	\$4.67 + Full Carton Purchase Only	20 Pcs (20lbs)

	WHITE	Carton Qty (lbs)
ASR01N Adjustable Shelf & Rod Support No Hook	\$4.03	20 Pcs (20lbs)
	++ Full Carton Purchase Only	

HSR01 HD Shelf & Rod Support	\$5.00 ++ Full Carton Purchase Only	Carton Qty (lbs) 20 Pcs (20lbs)
HSR01N HD Shelf & Rod Support No Hook	\$4.75 ++ Full Carton Purchase Only	Carton Qty (lbs) 20 Pcs (20lbs)
	ZINC	Carton Qty (lbs)
ACR1830 18" to 30" Adjustable Closet Rod	\$6.56	10 Pcs (16lbs)
ACR3048 30" to 48" Adjustable Closet Rod	\$9.84	10 Pcs (18lbs)
ACR4872 48" to 72" Adjustable Closet Rod	\$12.44	10 Pcs (24lbs)
ACR7296 72" to 96" Adjustable Closet Rod	\$16.59	10 Pcs (26lbs)
ACR72120 72" to 120" Adjustable Closet Rod	\$21.25	10 Pcs (28lbs)
ACR96150 96" to 150" Adjustable Closet Rod	\$23.50	10 Pcs (30lbs)
	++ Full Carton Purchase Only	
	WHITE	Carton Qty (lbs)
SB810 8" x 10" Shelf Bracket*	\$1.74	20 Pcs (5lbs)
SB1012 10" x 12" Shelf Bracket*	\$2.34	20 Pcs (9lbs)
	\$17.12  * Meets ANSI A156.16 B04041 ++ Full Carton Purchase Only	10 Pcs (24lbs)

NPS74 Nylon Pole Socket \$0.75	100 Pairs (5lbs)
MPS74 Metal Pole Socket \$1.26 \$1.26	50 Pairs (6lbs)
HPMS74 HD Metal Pole Socket \$1.83	50 Pairs (8lbs)
WPS74 1-3/4" Wood Pole Socket \$1.42	100 Pairs (5lbs)
++ Full Carton Purchase Only	
US3 US5 US26 US26D US15 US15A US10	B Carton Qty (Ibs)
FPN218 \$0.92 \$0.92 \$0.92 \$0.92 \$0.92 \$0.92 \$1.7	3 150 Pcs (10lbs)
US12P US19	
FPN218 2-1/8" Nail In Finger Pull \$1.78 \$1.96	150 Pcs (10lbs)
US3 US5 US26 US26D US15 US15A US10	B Carton Qty (lbs)
FPD218 2-1/8" Drive In Finger Pull \$0.92 \$0.92 \$0.92 \$0.92 \$0.92 \$1.7	3 150 Pcs (10lbs)
US12P US19	
FPD218 2-1/8" Drive In Finger Pull \$1.78 \$1.96	150 Pcs (10lbs)
US3 US5 US26 US15 US15A US10B	Carton Qty (lbs)
CK37 \$7.73 \$7.73 \$7.73 \$7.73 \$7.73 \$8.33	20 Pcs (5lbs)

		US3	US5	US26	US26D	US15	US15A	US10B	Carton Qty (lbs)
	BFK301 Bi-Fold Knob	\$2.45	\$2.45	\$2.45	\$2.45	\$2.45	\$2.45	\$2.58	25 Pcs (5lbs)
		US12P	US19						
	BFK301 Bi-Fold Knob	\$2.58	\$2.83						25 Pcs (5lbs)
		US3	US5	US26	US26D	US15	US15A	US10B	Carton Qty (lbs)
	BFK351P Bi-Fold Knob with Plate	\$4.02	\$4.02	\$4.02	\$4.02	\$4.02	\$4.02	\$4.37	25 Pcs (6lbs)
		US12P	US19						
	BFK351P Bi-Fold Knob with Plate	\$4.37	\$4.80						25 Pcs (6lbs)
	_	US3	US26	US15	US12P	US19			Carton Qty (lbs)
M.A.	SPDL01 Square Pocket Door Lock Passage	\$8.15	\$9.49	\$9.49	\$12.01	\$13.21			
	SPDL02 Square Pocket Door Lock Privacy	\$9.56	\$11.08	\$11.08	\$13.57	\$14.94			
		US3	US26	US15	US12P	US19			Carton Qty (lbs)
	RPDL01 Round Pocket Door Lock Passage	\$18.09	\$18.09	\$18.09	\$19.10	\$21.02			
	RPDL02 Round Pocket Door Lock Privacy	\$20.27	\$20.27	\$20.27	\$21.29	\$23.42			
		US15	US26	US26D	US19				Carton Qty (lbs)
R	RASP ound Adjustable Strike Plate	\$2.38	\$2.38	\$2.38	\$2.38				

		US32D	US3	US10B	US28	US19	Carton Qty (lbs)
	PL3515 3-1/2" x 15" Pull Plate		\$44.88	\$28.75	\$28.75	\$31.63	10 Pcs (16lbs)
	PL416 4" x 16" Pull Plate*			\$61.64		\$67.80	10 Pcs (16lbs)
	PL416-R3406 4" x 16" Pull Plate - 6" CTC 3/4" Round Pull Bar	\$41.43					10 Pcs (16lbs)
	PL416-R3408 4" x 16" Pull Plate - 8" CTC 3/4" Round Pull Bar	\$45.05					10 Pcs (16lbs)
0 0	PL416-R1010 4" x 16" Pull Plate - 10" CTC 1" Round Pull Bar	\$61.61					10 Pcs (16lbs)
3/4" Round 1" Half-round	PL416-H1006 4" x 16" Pull Plate - 6" CTC 1" Width Pull Bar*	\$55.85					10 Pcs (16lbs)
	PL416-H1008 4" x 16" Pull Plate - 8" CTC 1" Width Pull Bar*	\$61.66					10 Pcs (16lbs)
	R3406 6" CTC - 3/4" Round Pull Bar	\$24.62					10 Pcs (12lbs)
	R3408 8" CTC - 3/4" Round Pull Bar	\$28.24					10 Pcs (12lbs)
] ]	R1010 10" CTC - 1" Round Pull Bar	\$44.80					10 Pcs (12lbs)
3/4" Round 1" Half-round	H1006 6" CTC - 1" Width Pull Bar**	\$39.03					10 Pcs (12lbs)
	H1008 8" CTC - 1" Width Pull Bar**	\$44.65					10 Pcs (12lbs)
	S1010 10" CTC - 90° Offset Pull Bar	\$136.91			\$154.03		10 Pcs (46lbs)
1" Round	S1012 12" CTC - 90° Offset Pull Bar	\$150.61			\$167.72		10 Pcs (51lbs)
		Meets ANSI A * Meets ANSI					

_	US32D	US3	US10B	US28	Carton Qty (lbs)
PH3515 3-1/2" x 15" Push Plate		\$20.58	\$13.36	\$13.36	10 Pcs (12lbs)
 PH416 4" x 16" Push Plate*	\$13.90		\$27.76		10 Pcs (12lbs)
 *	Meets ANSI	A156.6 J301			

_	US32D	US3	US10B	US28	US19	Carton Qty (lbs)
KP828T 8" x 28" Kick Plate (Tape)		\$74.28				10 Pcs (24lbs)
KP834T 8" x 34" Kick Plate (Tape)		\$81.47				10 Pcs (24lbs)
KP634 6" x 34" Kick Plate		\$77.87				10 Pcs (24lbs)
KP834 8" x 34" Kick Plate*	\$53.99	\$81.47	\$25.17	\$25.17	\$27.68	10 Pcs (24lbs)
KP1028 10" x 28" Kick Plate*	\$64.09					10 Pcs (24lbs)
KP1030 10" x 30" Kick Plate*	\$64.09					10 Pcs (24lbs)
KP1034 10" x 34" Kick Plate*	\$64.09		\$115.96	\$31.40	\$127.56	10 Pcs (24lbs)
KP1040 10" x 40" Kick Plate*	\$70.59					10 Pcs (57lbs)
KP1046 10" x 46" Kick Plate*	\$81.45					10 Pcs (60lbs)
AP3434 34" x 34" Armor Plate**	\$172.15					3 Pcs (53lbs)
AP3436 34" x 36" Armor Plate**	\$182.28					3 Pcs (53lbs)



	US32D	USP	Carton Qty (Ibs)
LGP11 3" x 11" Latch Guard Protector For Cylindrical Lock	\$32.07	\$8.69	



	US3	BLACK	Carton Qty (lbs)
MHN04 4" Metal House Number	\$1.15	\$1.15	10 Pcs (3lbs)
BHN04 4" Solid Brass House Number	\$3.36		30 Pcs (5lbs)
BHN06 6" Solid Brass House Number	\$4.08		15 Pcs (7lbs)
PHN06 6" Plastic House Number		\$0.95	10 Pcs (1lbs)

<sup>\*</sup> Meets ANSI A156.6 J102
\*\* Meets ANSI A156.6 J101. \$30.00 NET Pallet Charge for Armor Plate when ordering 5pcs or less

		ALUM	DURO	BLACK		Carton Qty (lbs)	
4;	C52 52" Door Coordinator*	\$124.37	\$124.37	\$136.81		10 Pcs (42lbs)	
	C60 60" Door Coordinator*	\$132.93	\$132.93	\$146.22		10 Pcs (50lbs)	
	FB1858 18-5/8" Filler Bar	\$18.26	\$18.26	\$20.09			
	FB3200 32" Filler Bar	\$27.40	\$27.40	\$30.14			
ı	MB01 Mounting Bracket for Stop Width >2-1/4"	\$62.61		\$62.61			
	MB02 Mounting Bracket for Stop Width 7/8" ~ 2-1/4"	\$66.02		\$66.02			
0	CB01 Coordinator Carry Bar	\$25.10	\$25.10				
	* Meets ANSI A156.3 Type 21A						

	GREY	Carton Qty (lbs)
DS01 Door Silencer - Metal Door	\$0.11	200 Pcs (1lbs)
DS02 Door Silencer - Wood Door	\$0.17	200 Pcs (1lbs)

		US32D			Carton Qty (lbs)
	AFB01 Auto Flush Bolt Metal Door	\$126.42			12 Pcs (27lbs)
	AFB02 Auto Flush Bolt Wood Door	\$138.13			12 Pcs (35lbs)
	AFB19 Auto Flush Bolt with Fire Latch Metal Door	\$124.03			24 Pcs (30lbs)
÷	AFB29 Auto Flush Bolt with Fire Latch Wood Door	\$129.87			24 Pcs (38lbs)
00	SFB01 Self Latching Flush Bolt Metal Door	\$126.42			12 Pcs (27lbs)
	SFB02 Self Latching Flush Bolt Wood Door	\$138.13			12 Pcs (35lbs)
	AFB19 Self Latching Flush Bolt with Fire Latch Metal Door	\$124.03			24 Pcs (30lbs)
	AFB29 Self Latching Flush Bolt with Fire Latch Wood Door	\$129.87			24 Pcs (38lbs)
	AFL9279 Auxiliary Fire Latch	\$64.44			
	DPS9278 Dust Proof Strike	\$18.10			
		US32D	BLACK		Carton Qty (lbs)
	ES50 Electric Strike - Cylindrical Lock 12V or 24V	\$205.37			
	ES86 Electric Strike - Mortise Lock 12V or 24V	\$273.82			
0	P				



Electric Strike - Cylindrical Lock 12V or 24V	\$205.37				
ES86 Electric Strike - Mortise Lock 12V or 24V	\$273.82				
ES95 Electric Strike - Exit Device 24V	\$845.94				
ES95M Electric Strike - Exit Device with Latchbolt Monitoring 24V	\$912.76				
EB01 1" Extension Bracket for Wide Rabbet Mounting		\$18.26			
EB02 2" Extension Bracket for Wide Rabbet Mounting		\$22.81			

	_	US32D	US19	US28		Carton Qty (lbs)
<u> </u>	MDH01E Magnetic Hold Open Recessed Mount - 24V	\$161.73	\$177.91			
(4)	MDH02E Magnetic Hold Open Surface Mount - 24V	\$209.66	\$230.61			
	AEXT01 1" Extension Bolt For MDH01E & MDH02E	\$17.97				
Ô	MDH11E Magnetic Hold Open Recessed Mount - Tri Volt			\$202.58		
	MDH12E Magnetic Hold Open Surface Mount - Tri Volt			\$231.53		
	AEXT11 1" Extension Bolt For MDH11E & MDH12E			\$17.97		
	PS220B Power Supply (Up To 2 Devices) 24V				\$461.81	
	PS480B Power Supply (Up To 8 Devices) 24V				\$781.02	

	_	BLUE	BLACK	Carton Qty (Ibs)
WOMEN	WRC12 12" Circle - Women Restroom ADA Sign with Braille	\$17.97	\$17.97	
& T WOMEN	WHRC12 12" Circle - Women Restroom ADA Accessible Sign with Braille	\$17.97	\$17.97	
ÎÎ MEN	MRC12 12" Triangle - Men Restroom ADA Sign with Braille	\$17.97	\$17.97	
	MHRC12 12" Triangle - Men Restroom ADA Accessible Sign with Braille	\$17.97	\$17.97	
† †	URC12 12" Circle - Unisex Restroom ADA Sign with Braille	\$21.97	\$21.97	
· † †	UHRC12 12" Circle - Unisex Restroom ADA Accessible Sign with Braille	\$21.97	\$21.97	
	URC12C 12" Circle - Unisex Restroom ADA Sign with Contrast	\$26.36	\$26.36	
	UHRC12C 12" Circle - Unisex Restroom ADA Accessible Sign with Contrast	\$26.36	\$26.36	
$\odot$	NS68 6" x 8" Rentangle - No Smoking Sign with Braille	\$10.00	\$10.00	
<b>4</b>	E69 6" x 9" Rentangle - Exit Sign with Braille	\$14.64	\$14.64	
WOMEN	W1346 1-3/4" x 9" Rentangle - Women ADA Sign with Braille	\$5.85	\$5.85	
MEN	M1346 1-3/4" x 9" Rentangle - Men ADA Sign with Braille	\$5.85	\$5.85	
RESTROOM	R1346 1-3/4" x 9" Rentangle - Restroom ADA Sign with Braille	\$5.85	\$5.85	
***	WR68 6" x 8" Rentangle - Women Restroom ADA Sign with Braille	\$10.00	\$10.00	
The WOMEN	WHR68 6" x 8" Rentangle - Women Restroom ADA Accessible Sign with Braille	\$10.00	\$10.00	
T MEN	MR68 6" x 8" Rentangle - Men Restroom ADA Sign with Braille	\$10.00	\$10.00	

i	6" x 8" Rentan
MEN	ADA Access
<b>†</b>  †	6" x 8" Rentangle

MHR68 ngle - Men Restroom \$10.00 \$10.00 ible Sign with Braille

UR68 e - Unisex Restroom \$10.00 \$10.00 ADA Sign with Braille

UHR68 6" x 8" Rentangle - Unisex Restroom \$10.00 \$10.00 ADA Accessible Sign with Braille



HCS04 4" Square - Handicapped ADA Accessible Sign with Braille \$2.22

HCS08 8" Square - Handicapped \$10.97 ADA Accessible Sign with Braille

This Door to Remain Unlocked During \$2.22 Business Hours - White on Black

This Door to Remain Unlocked During \$2.22 Business Hours - Black on Clear

These Door to Remain Unlocked During \$2.22 Business Hours - White on Black

These Door to Remain Unlocked During Business Hours - Black on Clear

THIS DOOR TO REMAIN UNLOCKED DURING BUSINESS HOURS

\$2.22

THIS DOOR TO REMAIN UNLOCKED DURING BUSINESS HOURS

THESE DOORS TO REMAIN UNLOCKED DURING BUSINESS HOURS

THESE DOORS TO REMAIN UNLOCKED DURING BUSINESS HOURS



_	US26	US15	Carton Qty (lbs)
TBP76 3" CTC T-Bar Pull	\$3.92	\$3.92	
TBP96 3.78" CTC T-Bar Pull	\$4.44	\$4.44	
TBP128 5.04" CTC T-Bar Pull	\$6.13	\$6.13	
TBP160 6.30" CTC T-Bar Pull	\$7.00	\$7.00	
TBP448 17.64" CTC T-Bar Pull	\$17.75	\$17.75	

	_	US26	US15	US12P	Carton Qty (lbs)
	BBP96 3.78" CTC Balance Bar Pull	\$5.10	\$5.10	\$5.10	
	BBP128 5.04" CTC Balance Bar Pull	\$5.90	\$5.90	\$5.90	
	BBP192 7.56" CTC Balance Bar Pull	\$11.58	\$11.58		
	BBP256 10.08" CTC Balance Bar Pull	\$14.62	\$14.62		
		US26	US15	US12P	Carton Qty (lbs)
Hal	HRFP96 3.78" CTC f Round Footed Pull	\$5.30	\$5.30	\$5.30	
		US26	US15	US12P	Carton Qty (lbs)
	ABP128 5.04" CTC Arched Bridge Pull	\$5.69	\$5.69	\$5.69	
		US26	US15		Carton Qty (lbs)
	CTP128 5.04" CTC Curved Top Pull	\$5.69	\$5.69		
		US26	US15		Carton Qty (lbs)
	ARP96 3.78" CTC Arched Bar Pull	\$4.31	\$4.31		
	ARP128 5.04" CTC Arched Bar Pull	\$5.38	\$5.38		

	_	US15	US12P		Carton Qty (lbs)
	SFP76 3" CTC Spoon Footed Pull	\$4.90	\$4.90		
		US15	US12P		Carton Qty (lbs)
	BFP96 3.78" CTC Ball Footed Pull	\$4.90	\$4.90		
		US26	US15	US12P	Carton Qty (lbs)
	SQP96 3.78" CTC Square Footed Pull	\$4.90	\$4.90	\$4.90	
		US26	US15	US12P	Carton Qty (lbs)
	UTP76 3" CTC U-Tube Pull	\$2.56	\$2.56	\$2.56	
	UTP96 3.78" CTC U-Tube Pull	\$2.67	\$2.67	\$2.67	
		US26	US15	US12P	Carton Qty (lbs)
	RTK29 Round Top Knob	\$4.00	\$4.00	\$4.00	
		US26	US15	US12P	Carton Qty (lbs)
	OTK38 Oblong Top Knob	\$4.00	\$4.00	\$4.00	
		US26	US15	US12P	 Carton Qty (lbs)
	ESK33 Egg Shaped Knob	\$4.71	\$4.71	\$4.71	





**List Price** 

#### List Price EACH

#### Residential Weight Hinges:

NRP charge - ADD \$0.75 NET each. ADD suffix "NRP" after part number for NRP Hinges.

Bulked hinges are 100 pcs per carton. Wood screws are included in pricing and packed seperately.

Boxed charge - ADD \$0.35 NET each. ADD suffix "B" after part number for Boxed Hinges.

Boxed hinges are 50 boxes per carton. 2 hinges with wood screws per box.

#### Standard Weight & Heavy Weight Hinges:

Hinges are 10 boxes per carton. 3 hinges with wood and machine screws per box.

Swing clear hinges are boxes per carton. 3 hinges with wood and machine screws per box.

ADD suffix "W or WH +(number of wires)" after part number for Electrified Hinges.

#### Electrified Hinges:

W4 = (4) 26 gauge wires WH4 = (2) 18 gauge wires + (2) 26 gauge wires
W6 = (6) 26 gauge wires WH6 = (2) 18 gauge wires + (4) 28 gauge wires
W8 = (8) 28 gauge wires WH8 = (2) 20 gauge wires + (6) 28 gauge wires

Model #

#### **Aluminum Geared Hinge:**

HD continuous gear hinges are packed 1 pc .per box

HD continuous gear hinges - concealed are packed with self tapping screws.

HD continuous gear hinges - full surface are packed with self tapping screws & thru bolts. HD continuous gear hinges - half surface are packed with self tapping screws & thru bolts.

Fire Rated - ADD cost of FSP4. ADD suffix "F" after part number for Fire Rated Geard Hinge.

#### Spring Hinge

Hinges are 20 boxes per carton. 2 hinges with wood and machine screws per box.

#### **How To Order**

#### Model # - Size - Finish

**Finish** 

Size

	RHPB	355	15
Model #			
RHPB - Residential W	eight Plain Bearing		
RHBB - Residential W	eight Ball Bearing		
CHPB - Standard Weig	ght Plain Bearing		
CHBB - Standard Weig	ght Ball Bearing		
CNPB - Standard Weig	ght Plain Bearing - NRP		
CNBB - Standard Weig	ght Ball Bearing - NRP		
CH4BB - Heavy Weigh	nt Ball Bearing		
CN4BB - Heavy Weigh	nt Ball Bearing - NRP		
CHBBE - Standard We	eight Ball Bearing - Electrified		
CH4BBE - Heavy Weig	ght Ball Bearing - Electrified		
GH - HD Continuous G	Seared		
SP - Template Pattern	Spring Hinge		
RSP - Residential Patt	ern Spring Hinge		
CSP - Castlegate / Ma	sonite Spring Hinge		
TSP - Therma-Tru Spri	ing Hinge		
BSP - Benchmark Spri	ng Hinge		
Size	450 450 00		
355 - 3.5" x 5/8"R	450 - 4.5" x SQ.		
352 - 3.5" x 1/4"R			
350 - 3.5" x SQ.	83 - 83"		
405 - 4" x 5/8"R	95 - 95"		
402 - 4" x 1/4"R			
400 - 4" x SQ.			
Finish			
P - Prime Paint	3 - Bright Brass	15A - Pewter	AL - Aluminum
3/4 - Dull Brass	5 - Antique Brass	10B - Oil Rubbed Bronze	BR - Bronze
2D - Zinc Dichromate	26 - Bright Chrome	12P - Venetian Bronze	
4 - Satin Brass	26D - Dull Chrome	19 - Black	
15S - Dull Nickel	15 - Satin Nickel	32D - Satin Stainless	

USP

US3/4

US2D

#### **Advantage Hinges**

Residential We	eight Hinge - PB
----------------	------------------





US3

US26

US26D

Carton Qty (lbs)



\$4.47			\$4.47	\$5.29	\$5.29	\$5.12	100 Pcs (40lbs)
\$4.47	\$4.47	\$4.47	\$4.47	\$5.29	\$5.29	\$5.12	100 Pcs (40lbs)
\$5.16			\$5.16	\$7.17	\$7.17	\$6.28	100 Pcs (50lbs)
	\$5.16	\$5.16	\$5.16	\$7.17	\$7.17	\$6.28	100 Pcs (50lbs)
US15	US15S	US10B	US12P	US19	US32D		
\$5.12		\$5.29		\$5.83			100 Pcs (40lbs)
\$5.12 \$5.12	\$5.12	\$5.29 \$5.29	\$5.29	\$5.83 \$5.83	\$16.20		100 Pcs (40lbs) 100 Pcs (40lbs)
	\$5.12		\$5.29		\$16.20		, ,
	\$4.47 \$5.16	\$4.47 \$4.47 \$5.16 \$5.16	\$4.47 \$4.47 \$4.47 \$5.16 \$5.16 \$5.16	\$4.47 \$4.47 \$4.47 \$4.47 \$5.16 \$5.16 \$5.16 \$5.16	\$4.47 \$4.47 \$4.47 \$5.29 \$5.16 \$5.16 \$7.17 \$5.16 \$5.16 \$5.16 \$7.17	\$4.47 \$4.47 \$4.47 \$5.29 \$5.29 \$5.16 \$5.16 \$7.17 \$7.17 \$5.16 \$5.16 \$5.16 \$7.17 \$7.17	\$4.47 \$4.47 \$4.47 \$5.29 \$5.29 \$5.12 \$5.16 \$5.16 \$7.17 \$7.17 \$6.28 \$5.16 \$5.16 \$5.16 \$7.17 \$7.17 \$6.28

US4

++ RHPB40 hinges comes standard with #9 x 1" wood screws. Screws are packed separately.

#### Residential Weight Hinge - BB



3	US4	US3	US26	US26D	US15	US10B	US19	Carton Qty (lbs)
RHBB352 3.5" x 1/4"R	\$6.55	\$9.64	\$9.64	\$9.64	\$9.64	\$9.64	\$10.60	100 Pcs (40lbs)
RHBB355 3.5" x 5/8"R	\$6.55	\$9.64	\$9.64	\$9.64	\$9.64	\$9.64	\$10.60	100 Pcs (40lbs)
RHBB402 4" x 1/4"R	\$9.04	\$10.65	\$10.65	\$10.65	\$10.65	\$10.65	\$11.71	100 Pcs (50lbs)
RHBB405 4" x 5/8"R	\$9.04	\$10.65	\$10.65	\$10.65	\$10.65	\$10.65	\$11.71	100 Pcs (50lbs)

<sup>+</sup> RHBB35 hinges comes standard with #9 x 3/4" wood screws. Screws are packed separately.

<sup>++</sup> RHBB40 hinges comes standard with #10 x 1" wood screws. Screws are packed separately.

Residential Weight Hinge - Masonite / Castlegate	USP	US3/4	US4	US26D	US15	US10B	Carton Qty (lbs)
RHPB405 <u>**</u> 4" x 5/8"R x SQ	\$5.16	\$5.16	\$5.16	\$6.28	\$6.28	\$7.17	100 Pcs (50lbs)

<sup>+</sup> RHPB405 hinges comes standard with #10 x 3/4" wood screws & #10 x 1/2" (10-24NC) machine screws.

<sup>++</sup> Screws are packed separately. Need to specify handing \*\* (L or R)

Residential Weight Hinge - Masonite / Castlegate (SB)	US2D	US15	US10B	Carton Qty (lbs)
RHPBSB405 <u>**</u> 4" x 5/8"R x SQ - Safety Buckle	\$5.16	\$6.28	\$7.17	100 Pcs (50lbs)

<sup>+</sup> RHPBSB405 hinges comes standard with #10 x 3/4" wood screws & #10 x 1/2" (10-24NC) machine screws.

<sup>+</sup> RHPB35 hinges comes standard with #9 x 3/4" wood screws. Screws are packed separately.

<sup>++</sup> Screws are packed separately. Need to specify handing \*\* (L or R)

Residential Weight Hinge - Benchmark	USP	US3	US4	US26D	Carton Qty (lbs)
RHPBBM405 4" x 5/8"R	\$5.16	\$5.16	\$5.16	\$6.28	100 Pcs (50lbs)

<sup>+</sup> RHPBBM405 hinges comes standard with #9 x 1" wood screws. Screws are packed separately.

0	0
•	
•	1.

Standard Weight Hinge - 4" PB

Standard Weight Hinge - 3.5" PB		US26D	US10B	USP	US4	US15	US26	US19	Carton Qty (lbs)
	CHPB350 3.5" x SQ	\$9.95	\$11.04	\$7.44	\$7.44	\$9.95	\$12.68	\$12.15	30 Pcs (20lbs)
	CHPB352 3.5" x 1/4"R	\$9.95	\$11.04			\$9.95		\$12.15	30 Pcs (20lbs)
	CNPB350 3.5" x SQ - NRP	\$13.41	\$14.52	\$10.92	\$10.92	\$13.41	\$16.16	\$15.96	30 Pcs (20lbs)
	CHNB352 3.5" x 1/4"R - NRP	\$13.41	\$14.52			\$13.41		\$15.96	30 Pcs (20lbs)

<sup>+</sup> CHPB35 & CNPB35 hinges comes standard with #10 x 1" wood screws & #10 x 1/2" (10-24NC) machine screws.

ndard Weight Hinge	- 4" PB	US26D	US10B	USP	US4	US15	US3	US26	Carton Qty (lbs)
	CHPB400 4" x SQ	\$12.58	\$14.15	\$9.84	\$9.84	\$12.58	\$14.50	\$14.50	30 Pcs (27lbs)
	CHPB402 4" x 1/4"R	\$12.58	\$14.15	\$9.84	\$9.84	\$12.58	\$14.50	\$14.50	30 Pcs (27lbs)
	CHPB405 4" x 5/8"R	\$12.58	\$14.15	\$9.84	\$9.84		\$14.50	\$14.50	30 Pcs (27lbs)
	CNPB400 4" x SQ - NRP	\$14.78	\$16.03	\$12.47	\$12.47	\$14.78	\$17.96	\$17.96	30 Pcs (27lbs)
CNPB402 4" x 1/4"R - NRP CNPB405 4" x 5/8"R - NRP		\$14.78	\$16.03	\$12.47	\$12.47	\$14.78	\$17.96	\$17.96	30 Pcs (27lbs)
		\$14.78	\$16.03	\$12.47	\$12.47		\$17.96	\$17.96	30 Pcs (27lbs)
•   •	_	US19							
	CHPB400 4" x SQ	\$15.58							30 Pcs (27lbs)
	CHPB402 4" x 1/4"R	\$15.58							30 Pcs (27lbs)
	CHPB405 4" x 5/8"R	\$15.58							30 Pcs (27lbs)
	CNPB400 4" x SQ - NRP	\$17.64							30 Pcs (27lbs)
	CNPB402 4" x 1/4"R - NRP	\$17.64							30 Pcs (27lbs)
	CNPB405 4" x 5/8"R - NRP	\$17.64							30 Pcs (27lbs)
	+	CHPB40 & 0	CNPB40 hinges	comes standa	rd with #12 x 1	-1/4" wood scre	ews & #12 x 1/2	2" (12-24NC)	machine screws.

Standard Weight Hinge	· 4" BB	US26D	US10B	USP	US4	US15	US3	US26	Carton Qty (lbs)
	CHBB400 4" x SQ	\$17.15	\$19.29	\$13.32	\$13.32	\$17.15	\$19.45	\$19.45	30 Pcs (27lbs)
	CHBB402 4" x 1/4"R	\$17.15	\$19.29	\$13.32	\$13.32	\$17.15	\$19.45	\$19.45	30 Pcs (27lbs)
	CHBB405 4" x 5/8"R	\$17.15	\$19.29		\$13.32	\$17.15	\$19.45	\$19.45	30 Pcs (27lbs)
	CNBB400 4" x SQ - NRP	\$19.45	\$20.60	\$16.77	\$16.77	\$19.45	\$22.93	\$22.93	30 Pcs (27lbs)
4" x 1/4"R	CNBB402 4" x 1/4"R - NRP	\$19.45	\$20.60	\$16.77	\$16.77	\$19.45	\$22.93	\$22.93	30 Pcs (27lbs)
	CNBB405 4" x 5/8"R - NRP	\$19.45	\$20.60		\$16.77	\$19.45	\$22.93	\$22.93	30 Pcs (27lbs)
	_	US19	US32D						
	CHBB400 4" x SQ	\$18.88	\$62.58						30 Pcs (27lbs)
0 0	CHBB402 4" x 1/4"R	\$18.88	\$62.58						30 Pcs (27lbs)
	CHBB405 4" x 5/8"R	\$18.88							30 Pcs (27lbs)
	CNBB400 4" x SQ - NRP	\$22.66	\$71.89						30 Pcs (27lbs)
		\$22.66 \$22.66	\$71.89 \$71.89						30 Pcs (27lbs) 30 Pcs (27lbs)
	4" x SQ - NRP CNBB402								
	4" x SQ - NRP  CNBB402 4" x 1/4"R - NRP  CNBB405 4" x 5/8"R - NRP	\$22.66 \$22.66	\$71.89	comes standa	rd with #12 x 1	-1/4" wood scr	ews & #12 x 1/:	2" (12-24NC)	30 Pcs (27lbs)



.0	03200	03100	USF	034	033	0320	0313	Carton Qty (ibs)
CHPB450 4.5" x SQ	\$14.40	\$15.99	\$12.00	\$12.00	\$18.43	\$18.43	\$17.61	30 Pcs (34lbs)
CNPB450 4.5" x SQ - NRP	\$17.89	\$19.45	\$15.47	\$15.47	\$21.91	\$21.91	\$21.40	30 Pcs (34lbs)
-	+ CHPB45 & 0	CNPB45 hinges	comes standa	ard with #12 x 1	-1/4" wood scr	ews & #12 x 1/	2" (12-24NC)	machine screws.

Standard Weight Hir	nge - 4.5" BB	US26D	US10B	USP	US4	US15	US3	US26	Carton Qty (lbs)
0月0	CHBB450 4.5" x SQ	\$16.48	\$18.30	\$14.75	\$14.75	\$16.48	\$21.08	\$21.08	30 Pcs (34lbs)
	CNBB450 4.5" x SQ - NRP	\$19.94	\$21.67	\$18.21	\$18.21	\$19.94	\$24.56	\$24.56	30 Pcs (34lbs)
	CHBB450S 4.5" x SQ - Swing Clear	\$93.51							24 Pcs (34lbs)
4		US19	US32D						
	CHBB450 4.5" x SQ	\$20.13	\$62.58						30 Pcs (34lbs)
	CNBB450 4.5" x SQ - NRP	\$23.84	\$65.35						30 Pcs (34lbs)
. 4.	CHBB450S 4.5" x SQ - Swing Clear								24 Pcs (34lbs)

Standard Weight Hinge - 5" BB	US26D	US10B	US19	US32D	Carton Qty (lbs)
CNBB50450 5" x 4.5" - NRP	\$33.62	\$36.34	\$39.97	\$90.85	30 Pcs (34lbs)

+ CNBB5045 hinges comes standard with #12 x 1-1/4" wood screws & #12 x 1/2" (12-24NC) machine screws.

+ CHBB45 & CNBB45 hinges comes standard with #12 x 1-1/4" wood screws & #12 x 1/2" (12-24NC) machine screws.

Heavy Weight Hin	ge - BB	US26D	US10B	US19	US32D	Carton Qty (lbs)
•	CN4BB450 4.5" x SQ - NRP	\$49.39	\$51.41	\$56.53	\$71.72	30 Pcs (40lbs)
	CN4BB50450 5" x 4.5" x SQ - NRP	\$57.86	\$63.39	\$69.70	\$108.46	30 Pcs (40lbs)
	CN4BB500 5" x SQ - NRP	\$60.24	\$65.74	\$72.31	\$122.91	30 Pcs (40lbs)
+ CN4BB hinges comes standard with #12 x 1-1/4" wood screws & #12 x 1/2" (12-24NC) machine screws.						

Standard Weight Hinge - Electrified Standard Duty		US26D	US10B	US19	US32D	Carton Qty (lbs)
	CHBBE400W4 4" x SQ - 4 Wires (4 - 26ga)	\$174.03	\$174.82	\$192.30	\$234.37	10 Pcs (12lbs)
	CHBBE450W4 4.5" x SQ - 4 Wires (4 - 26ga)	\$174.03	\$174.82	\$192.30	\$234.37	10 Pcs (12lbs)
0	CHBBE450W6 4.5" x SQ - 6 Wires (6 - 26ga)	\$196.27	\$197.90	\$217.69	\$273.73	10 Pcs (12lbs)
	CHBBE450W8 4.5" x SQ - 8 Wires (8 - 26ga)	\$218.53	\$219.31	\$241.24	\$295.97	10 Pcs (12lbs)

+ CHBB40 & CHBB45 hinges comes standard with #12 x 1-1/4" wood screws & #12 x 1/2" (12-24NC) machine screws.



<sup>+</sup> CHBB45 hinges comes standard with #12 x 1-1/4" wood screws & #12 x 1/2" (12-24NC) machine screws.

Standard Weight Hinge - Elect	trified Heavy Duty	US26D	US10B	US19	US32D	Carton Qty (lbs)
	CHBBE450WH4 4.5" x SQ - 4 Wires (2 - 18ga + 2 - 26ga)	\$217.52	\$218.79	\$240.67	\$271.90	10 Pcs (12lbs)
	CHBBE450WH6 4.5" x SQ - 6 Wires (2 - 18ga + 4 - 28ga)	\$245.34	\$247.30	\$272.03	\$306.68	10 Pcs (12lbs)
0	CHBBE450WH8 4.5" x SQ - 8 Wires (2 - 18ga + 6 - 28ga)	\$273.14	\$273.96	\$301.35	\$341.43	10 Pcs (12lbs)

<sup>+</sup> CHBB45 hinges comes standard with #12 x 1-1/4" wood screws & #12 x 1/2" (12-24NC) machine screws.

Heavy Weight Hinge - Electrified Heavy Duty		US26D	US10B	US19	US32D	Carton Qty (lbs)
	CH4BBE450WH4 4.5" x SQ - 4 Wires (2 - 18ga + 2 - 26ga)	\$291.03	\$292.29	\$321.52	\$364.69	10 Pcs (16lbs)
	CH4BBE450WH6 4.5" x SQ - 6 Wires (2 - 18ga + 4 - 28ga)	\$319.59	\$320.98	\$353.08	\$392.62	10 Pcs (16lbs)
	CH4BBE450WH8 4.5" x SQ - 8 Wires (2 - 18ga + 6 - 28ga)	\$349.48	\$350.78	\$385.86	\$420.74	10 Pcs (16lbs)

<sup>+</sup> CHBB45 hinges comes standard with #12 x 1-1/4" wood screws & #12 x 1/2" (12-24NC) machine screws.

#### Spring Hinge





SP352 3.5" x 1/4"R Template Pattern	\$22.60			\$22.60	\$24.60		\$28.17	40 Pcs (28lbs)
SP355 3.5" x 5/8"R Template Pattern	\$22.60			\$22.60	\$24.60	\$28.17	\$28.17	40 Pcs (28lbs)
SP400 4" x SQ Template Pattern	\$24.07				\$28.06	\$30.42	\$30.42	40 Pcs (35lbs)
SP402 4" x 1/4"R Template Pattern	\$24.07			\$24.07	\$28.06	\$30.42	\$30.42	40 Pcs (35lbs)
RSP405 4" x 5/8"R Residential Pattern	\$24.07	\$24.07	\$24.07	\$24.07	\$28.06		\$30.42	40 Pcs (35lbs)
CSP405 4" x SQ x 5/8"R Castlegate / Masonite	\$24.07	\$24.07			\$28.06			40 Pcs (35lbs)
TSP405 4" x SQ x 5/8"R Therma-Tru	\$24.07	\$24.07	\$24.07	\$24.07	\$28.06	\$30.52		40 Pcs (35lbs)
BSP405 4" x 5/8"R Benchmark	\$24.07			\$24.07				40 Pcs (35lbs)
SP450 4.5" x SQ Template Pattern				\$34.96	\$44.02	\$44.02	\$44.02	40 Pcs (47lbs)

US26D

US10B

US19

#### **Advantage Hinges**



SP352 3.5" x 1/4"R Template Pattern	\$24.60	\$25.13	\$27.64			40 Pcs (28lbs)
SP355 3.5" x 5/8"R Template Pattern	\$24.60	\$25.13	\$27.64			40 Pcs (28lbs)
SP400 4" x SQ Template Pattern	\$28.06	\$28.61	\$31.45			40 Pcs (35lbs)
SP402 4" x 1/4"R Template Pattern	\$28.06	\$28.61	\$31.45			40 Pcs (35lbs)
RSP405 4" x 5/8"R Residential Pattern	\$28.06	\$28.61	\$31.45			40 Pcs (35lbs)
CSP405 4" x SQ x 5/8"R Castlegate / Masonite	\$28.06	\$28.61				40 Pcs (35lbs)
TSP405 4" x SQ x 5/8"R Therma-Tru	\$28.06	\$28.61				40 Pcs (35lbs)
BSP405 4" x 5/8"R Benchmark	\$28.06					40 Pcs (35lbs)
SP450 4.5" x SQ Template Pattern	\$34.96	\$44.02	\$48.40	\$66.26		40 Pcs (47lbs)

US32D

- + SP35 hinges come standard with #10 x 3/4" wood screws & #10 x 1/2" (10-24NC) machine screws. + SP40 & RSP40 hinges come standard with #10 x 1" wood screws & #10 x 1/2" (10-24NC) machine screws.
- + CSP40, TSP40 & BSP40 hinges come standard with #10 x 1" wood screws & #10 x 1/2" (12-24NC) machine screws. + SP45 hinges come standard with #12 x 1-1/4" wood screws & #12 x 1/2" (12-24NC) machine screws.

Wood Screw	USP	US4	US3	US26	US26D	US15	US10B	Carton Qty (lbs)
WS934 #9 x 3/4" Wood Screw	\$0.18	\$0.18	\$0.18	\$0.18	\$0.18	\$0.18	\$0.18	600 Pcs (3lbs)
WS910 #9 x 1" Wood Screw	\$0.18	\$0.18	\$0.18	\$0.18	\$0.18	\$0.18	\$0.18	800 Pcs (4lbs)
WS1034 #10 x 3/4" Wood Screw	\$0.18	\$0.18	\$0.18		\$0.18	\$0.18	\$0.18	600 Pcs (4lbs)
WS1010 #10 x 1" Wood Screw	\$0.18	\$0.18	\$0.18	\$0.18	\$0.18	\$0.18	\$0.18	300 Pcs (4lbs)
WS10214 #10 x 2-1/4" Wood Screw				\$0.31		\$0.31	\$0.31	200 Pcs (4lbs)
WS1234 #12 x 3/4" Wood Screw					\$0.28	\$0.28	\$0.28	400 Pcs (5lbs)
WS12114 #12 x 1-1/4" Wood Screw		\$0.18		\$0.18	\$0.18	\$0.18	\$0.18	300 Pcs (4lbs)
WS12212 #12 x 2-1/2" Wood Screw					\$0.81		\$0.81	400 Pcs (12lbs)
	US32D							
WS934 #9 x 3/4" Wood Screw	\$0.32							600 Pcs (3lbs)
WS910 #9 x 1" Wood Screw	\$0.34							800 Pcs (4lbs)
WS1034 #10 x 3/4" Wood Screw								600 Pcs (4lbs)
WS1010 #10 x 1" Wood Screw								300 Pcs (4lbs)
WS10214 #10 x 2-1/4" Wood Screw								200 Pcs (4lbs)
WS1234 #12 x 3/4" Wood Screw								400 Pcs (5lbs)
WS12114								
#12 x 1-1/4" Wood Screw								300 Pcs (4lbs)

# **Advantage Hinges**

Machine Screw	USP	US4	US3	US26	US15	US26D	US10B	Carton Qty (lbs)
MS1012 #10 x 1/2" Machine Screw (10-24NC)	\$0.18	\$0.18	\$0.18		\$0.18	\$0.18	\$0.18	600 Pcs (3lbs)
MS1014 #10 x 1/4" Machine Screw (10-24NC)			\$0.18	\$0.18	\$0.18	\$0.18	\$0.18	600 Pcs (3lbs)
MS1012 #10 x 1/2" Machine Screw (12-24NC)		\$0.18	\$0.18	\$0.18	\$0.18	\$0.18	\$0.18	400 Pcs (4lbs)
MS1212 #12 x 1/2" Machine Screw (12-24NC)	\$0.18		\$0.18	\$0.18	\$0.18	\$0.18	\$0.18	400 Pcs (4lbs)
_	US32D							
MS1012 #10 x 1/2" Machine Screw (10-24NC)								600 Pcs (3lbs)
MS1014 #10 x 1/4" Machine Screw (10-24NC)								600 Pcs (3lbs)
MS1012 #10 x 1/2" Machine Screw (12-24NC)								400 Pcs (4lbs)
MS1212 #12 x 1/2" Machine Screw (12-24NC)	\$0.71							400 Pcs (4lbs)

HD Geared Hing	e - Concealed	Aluminum	Bronze	Carton Qty (lbs)
	AGH112HD83 83" - 112HD Concealed Geared Hinge	\$164.30	\$170.01	
1	AGH112HD95 95" - 112HD Concealed Geared Hinge	\$188.26	\$195.11	
	AGH224HD83 83" - 224HD Concealed Geared Hinge	\$182.56	\$189.17	
	AGH224HD95 95" - 224HD Concealed Geared Hinge	\$209.93	\$216.78	

# **Advantage Hinges**

HD Geared Hing	e - Full Surface	Aluminum	Bronze		Carton Qty (lbs)
	AGH057HD83 83" - 057HD Full Surface Geared Hinge	\$212.22	\$217.92		
	AGH057HD95 95" - 057HD Full Surface Geared Hinge	\$242.34	\$248.04		
	AGH157HD83 83" - 157HD Full Surface Geared Hinge	\$209.93	\$215.65		
	AGH157HD95 95" - 157HD Full Surface Geared Hinge	\$239.60	\$246.45		
	AGH210HD83 83" - 210HD Full Surface Geared Hinge	\$209.93	\$215.65		
ile.	AGH210HD95 95" - 210HD Full Surface Geared Hinge	\$239.60	\$246.45		
HD Geared Hing	e - Half Surface	Aluminum	Bronze		Carton Qty (lbs)
	AGH053HD83 83" - 053HD Full Surface Geared Hinge	\$205.37	\$211.08		
	AGH053HD95 95" - 053HD Full Surface Geared Hinge	\$232.75	\$238.47		
Geared Hi	nge Parts	Aluminum	Bronze	US32D	Carton Qty (lbs)
	FSP4 Fire Stud Package (Set of 4)			\$39.93	
	GC183 GC-1 Channel Cover - 83"	\$23.28	\$24.42		
	GC195 GC-1 Channel Cover - 95"	\$24.65	\$25.78		
	GC283 GC-2 Channel Cover - 83"	\$24.65	\$25.78		
	GC295 GC-2 Channel Cover - 95"	\$26.01	\$27.16		
	GC383 GC-3 Channel Cover - 83"	\$31.95	\$33.10		
	GC395 GC-3 Channel Cover - 95"	\$35.38	\$37.65		
	GC483 GC-4 Channel Cover - 83"	\$36.51	\$37.65		
	GC495 GC-4 Channel Cover - 95"	\$39.93	\$41.08		F10



**List Price** 

List Price EACH

Standard keyway is Schlage C (SCC). Additional keyways are availble with upcharge. LH Standard. Other handing available upon request.

### **How To Order**

#### Series - Function - Lever Option - Finish - Handing - Keyway

	Series MEN	Function 720	Lever Option CT	Finish 26D	Handing	Keyway
	IVIEN	720	Ci	260	LH	SCC
eries						
EN - MEN Series -	Narrow Escutcheon					
EW - MEW Series	- Wide Escutcheon					
SN - MSN Series -	Sectional					
TD - No Trim Dead	bolt					
O - Case Only						
OMEN - MEN Serie	es Trim Only					
OMEW - MEW Seri	ies Trim Only					
OMSN - MSN Serie	es Trim Only					
LEC - Electrified						
ingle Cylinder w/o	Deadbolt	Double Cylinder w/o Deadbolt				
04 - Office (with tog		709 - Apartment				
05 - Storeroom	,	730 - Institution				
07 - Classroom		732 - Intruder Latch Bolt				
ingle Cylinder with		Double Cylinder with Deadbolt				
08 - Front / Corridor		711 - Dormitory (with toggle)				
13 - Corridor / Dorm	nitory	714 - Store Door				
15 - Hotel Guest		733 - Intruder Deadbolt				
20 - Entry (with togg	gle)					
on Key						
01 - Passage	722 - Privacy with Coin Turn (No	Deadbolt)				
02 - Privacy	776 - Double Dummy					
19 - Privacy	778 - Single Dummy					
		Lever Optio	ons			
ever Options T - Charlotte	DN Pozomon CT					
	BN - Bozeman CT ST - Scottsdale	SD MD	BN ST			
D - San Diego MD - Madison	ST - Scottsdale					
D - Mauison						
inish						
S26D - Dull Chrome	е					
S19 - Black						
		Inside	•			
anding		LH Outside	RH L			
H - Left Hand	LHR - Left Hand Reverse	- Cutotus				
RH - Right Hand	RHR - Right Hand Reverse	¬ Inside¬	Г			
		Outside  Undicates Keyed Side of Lockset	RHR			
eyway						
CC - Schlage C*	C60 - Corbin 60	SLA - Sargent LA	SCE - Schlage E*	WE - Weiser E	ICBA - Small Format IC Best	A*
W1 - Kwikset*	CL4 - Corbin L4	SLALD - Sargent LA ~ LD	SCF - Schlage F*	Y8 - Yale 8	ICBF - Small Format IC Best	F*
RA - Arrow A	RD1 - Russwin D1	SRA - Sargent RA	SCCK - Schlage C ~ K*	YGA - Yale GA	ICSC - Large Format IC Schl	age C*
	•=•	<b>J</b>	J ··			J -

MEN Series - Narrow Escutcheon	US26D	US19	Carton Qty (lbs)
Single Cylinder without Deadbolt			
MEN704 - Office (with Toggle)	\$295.68	\$312.48	4 Pcs (36lbs)
MEN705 - Classroom	\$295.68	\$312.48	4 Pcs (36lbs)
MEN707 - Storeroom	\$295.68	\$312.48	4 Pcs (36lbs)
Single Cylinder with Deadbolt			
MEN708 - Front / Corridor (with Toggle)	\$295.68	\$312.48	4 Pcs (36lbs)
MEN713 - Corridor / Dormitory	\$295.68	\$312.48	4 Pcs (36lbs)
MEN715 - Hotel Guest	\$295.68	\$312.48	4 Pcs (36lbs)
MEN720 - Entry (with Toggle)	\$295.68	\$312.48	4 Pcs (36lbs)
MEN721 - Dormitory / Bedroom	\$295.68	\$312.48	4 Pcs (36lbs)
MEN765 - Closet / Storeroom	\$295.68	\$312.48	4 Pcs (36lbs)
Double Cylinder without Deadbolt			
MEN709 - Apartment	\$321.72	\$338.52	4 Pcs (36lbs)
MEN730 - Institution	\$321.72	\$338.52	4 Pcs (36lbs)
MEN732 - Intruder Latch Bolt	\$321.72	\$338.52	4 Pcs (36lbs)
Double Cylinder with Deadbolt			
MEN711 - Dormitory (with Toggle)	\$321.72	\$338.52	4 Pcs (36lbs)
MEN714 - Store Door	\$321.72	\$338.52	4 Pcs (36lbs)
MEN733 - Intruder Deadbolt	\$321.72	\$338.52	4 Pcs (36lbs)
Non Key			
MEN701 - Passage	\$290.64	\$307.44	4 Pcs (36lbs)
MEN702 - Privacy	\$290.64	\$307.44	4 Pcs (36lbs)
MEN719 - Privacy	\$290.64	\$307.44	4 Pcs (36lbs)
MEN722 - Privacy with Coin Turn (No Deadbolt)	\$290.64	\$307.44	4 Pcs (36lbs)
MEN776 - Double Dummy	\$290.64	\$307.44	4 Pcs (36lbs)
MEN778 - Single Dummy	\$290.64	\$307.44	4 Pcs (36lbs)

MEW Series - Wide Escutcheon	US26D	US19	Carton Qty (lbs)
Single Cylinder without Deadbolt			
MEW704 - Office (with Toggle)	\$334.32	\$351.12	4 Pcs (36lbs)
MEW705 - Classroom	\$334.32	\$351.12	4 Pcs (36lbs)
MEW707 - Storeroom	\$334.32	\$351.12	4 Pcs (36lbs)
Single Cylinder with Deadbolt			
MEW708 - Front / Corridor (with Toggle)	\$334.32	\$351.12	4 Pcs (36lbs)
MEW713 - Corridor / Dormitory	\$334.32	\$351.12	4 Pcs (36lbs)
MEW715 - Hotel Guest	\$334.32	\$351.12	4 Pcs (36lbs)
MEW720 - Entry (with Toggle)	\$334.32	\$351.12	4 Pcs (36lbs)
MEW721 - Dormitory / Bedroom	\$334.32	\$351.12	4 Pcs (36lbs)
MEW765 - Closet / Storeroom	\$334.32	\$351.12	4 Pcs (36lbs)
Double Cylinder without Deadbolt			
MEW709 - Apartment	\$360.36	\$377.16	4 Pcs (36lbs)
MEW730 - Institution	\$360.36	\$377.16	4 Pcs (36lbs)
MEW732 - Intruder Latch Bolt	\$360.36	\$377.16	4 Pcs (36lbs)
Double Cylinder with Deadbolt			
MEW711 - Dormitory (with Toggle)	\$360.36	\$377.16	4 Pcs (36lbs)
MEW714 - Store Door	\$360.36	\$377.16	4 Pcs (36lbs)
MEW733 - Intruder Deadbolt	\$360.36	\$377.16	4 Pcs (36lbs)
Non Key			
MEW701 - Passage	\$329.28	\$346.08	4 Pcs (36lbs)
MEW702 - Privacy	\$329.28	\$346.08	4 Pcs (36lbs)
MEW719 - Privacy	\$329.28	\$346.08	4 Pcs (36lbs)
MEW722 - Privacy with Coin Turn (No Deadbolt)	\$329.28	\$346.08	4 Pcs (36lbs)
MEW776 - Double Dummy	\$329.28	\$346.08	4 Pcs (36lbs)
MEW778 - Single Dummy	\$329.28	\$346.08	4 Pcs (36lbs)

MSN Series - Sectional	US26D	US19	Carton Qty (lbs)
Single Cylinder without Deadbolt			
MSN704 - Office (with Toggle)	\$264.60	\$281.40	4 Pcs (36lbs)
MSN705 - Classroom	\$264.60	\$281.40	4 Pcs (36lbs)
MSN707 - Storeroom	\$264.60	\$281.40	4 Pcs (36lbs)
Single Cylinder with Deadbolt			
MSN708 - Front / Corridor (with Toggle)	\$264.60	\$281.40	4 Pcs (36lbs)
MSN713 - Corridor / Dormitory	\$264.60	\$281.40	4 Pcs (36lbs)
MSN715 - Hotel Guest	\$264.60	\$281.40	4 Pcs (36lbs)
MSN720 - Entry (with Toggle)	\$264.60	\$281.40	4 Pcs (36lbs)
MSN721 - Dormitory / Bedroom	\$264.60	\$281.40	4 Pcs (36lbs)
MSN765 - Closet / Storeroom	\$264.60	\$281.40	4 Pcs (36lbs)
Double Cylinder without Deadbolt			
MSN709 - Apartment	\$290.64	\$307.44	4 Pcs (36lbs)
MSN730 - Institution	\$290.64	\$307.44	4 Pcs (36lbs)
MSN732 - Intruder Latch Bolt	\$290.64	\$307.44	4 Pcs (36lbs)
Double Cylinder with Deadbolt			
MSN711 - Dormitory (with Toggle)	\$290.64	\$307.44	4 Pcs (36lbs)
MSN714 - Store Door	\$290.64	\$307.44	4 Pcs (36lbs)
MSN733 - Intruder Deadbolt	\$290.64	\$307.44	4 Pcs (36lbs)
Non Key			
MSN701 - Passage	\$259.56	\$276.36	4 Pcs (36lbs)
MSN702 - Privacy	\$259.56	\$276.36	4 Pcs (36lbs)
MSN719 - Privacy	\$259.56	\$276.36	4 Pcs (36lbs)
MSN722 - Privacy with Coin Turn (No Deadbolt)	\$259.56	\$276.36	4 Pcs (36lbs)
MSN776 - Double Dummy	\$259.56	\$276.36	4 Pcs (36lbs)
MSN778 - Single Dummy	\$259.56	\$276.36	4 Pcs (36lbs)

NTD - No Trim Deadbolt	US26D	US19	Carton Qty (lbs)
NTD716 - Double Cylinder	\$126	.00	12 Pcs (32lbs)
NTD717 - Cylinder & Thumb Turn	\$126	.00	12 Pcs (32lbs)
NTD718 - Single Cylinder	\$126	.00	12 Pcs (32lbs)
NTD729 - Classroom	\$126	.00	12 Pcs (32lbs)
CO - Case Only, TO - Trim Only & Parts	US26D	US19	Carton Qty (lbs)
CO7 <u>XX</u> - Case Only (All Keyed Function)	\$126.00		
CO7 <u>XX</u> - Case Only (All Non Keyed Function)	\$120.96		
TOMEN7XX - MEN Series Trim Only (All Functions)	\$169.68	\$186.48	
TOMEW7XX - MEW Series Trim Only (All Functions)	\$208.32	\$225.12	
TOMSN7 <u>XX</u> - MSN Series Trim Only (All Functions)	\$138.60	\$155.40	
MXI - Indicator For MSN Series Only	\$70.56		
MXTT - ADA Thumbturn For MSN Series Only	\$15.62		

 $\underline{XX}$  Need to specify functions

ELEC - Electrified	US26D	US10B	Carton Qty (lbs)
MEN707EU - Electronically Unlock (Fail Secure)	\$514.45	\$514.45	4 Pcs (36lbs)
MEN707EL - Electronically Lock (Fail Safe)	\$514.45	\$514.45	4 Pcs (36lbs)
MEW707EU - Electronically Unlock (Fail Secure)	\$514.45	\$514.45	4 Pcs (36lbs)
MEW707EL - Electronically Lock (Fail Safe)	\$514.45	\$514.45	4 Pcs (36lbs)
MSN707EU - Electronically Unlock (Fail Secure)	\$514.45	\$514.45	4 Pcs (36lbs)
MSN707EL - Electronically Lock (Fail Safe)	\$514.45	\$514.45	4 Pcs (36lbs)
EMLREX - ADD REX Switch (Request to Exit)	\$76.41		
EMLDPS - ADD DPS Switch (Door Position)	\$76.41		
EMLLBM - ADD LBM Switch (Latch Bolt Monitoring)	\$76.41		
EMLDBM - ADD DBM Switch (Deadbolt Monitoring)	\$76.41		



**List Price** 

#### List Price EACH

Standard keyway is Schlage C (SCC). Additional keyways are availble with upcharge.

### **How To Order**

#### Series - Function - Lever Style - Finish - Strike - Latch - Keyway

Series FC	:	Function 500	Lever Style CT	Finish 26D	Strike 9109	Latch 234M	Keyway SCC
Series							
FC - GR1 Lever, Cylindrical, Clutched	RH - GR2 Lever, Tubular						
FKL - GR1 Lever, Cylindrical, Clutched, ICS	EA - GR2 Knob						
FK - GR1 Lever, Cylindrical, Cllutched, ICB	EI - GR2 Knob, ICB						
EV - GR2 Lever, Cylindrical, Clutched	CA - GR2 Knob						
EC - GR2 Lever, Cylindrical, Clutched, ICB	NE - GR3 Lever, Cylindrical						
ES - GR2 Lever, Cylindrical, Clutched	LM - GR1 Deadbolt						
HV - GR2 Lever, Cylindrical, Non Clutched	LU - GR2 Deadbolt						
HC - GR2 Lever, Cylindrical, Non Clutched, ICB	IL - GR 2 Interconnected Lock - 4"CTC						
HS - GR2 Lever, Cylindrical, Non Clutched		1					
Function							
500/100 - Entry 514/114 - Institution	200 - Deadbolt, Single Cylinder						
501/101 - Passage 515/115 - Single Dummy	205 - Deadbolt, One Sided (Half Bore)						
502/102 - Privacy 519 - Classroom Intruder	206 - Deadbolt, One Sided with Plate (Fu	ull Bore)					
504/104 - Storeroom 517/117 - Office	210 - Deadbolt, Double Cylinder						
506/106 - Patio 521 - Corridor	230 - Deadbolt, Classroom						
507/107 - Communicating Passage	300 - Interconnected, Double Locking						
508/108 - Store Door 522 - Vestibule	301 - Interconnected, Single Locking						
509/109 - Classroom 525 - Double Dummy	304 - Interconnected, Storeroom						
511/111 - Communicating Keyed	321 - Interconnected, Indicator						
512/112 - Communicating			]				
Lever Styles	_						
	Ge .						
CT - Charlotte SD - San Diego	MD - Madison						
Finish							
US26D - Dull Chrome US10B - Oil Rubbed Bronze	e US19 - Black						
US3 - Bright Brass US26 - Bright Chrome							
Strike	120° miles						
0106	9121						
9106							
9109 9109D							
Latch							
234M - 2-3/4" Mortise In Latch	234D - 2-3/4" Drive In Latch						
238M - 2-3/8" Mortise In Latch	238D - 2-3/8" Drive In Latch						
M							
Keyway  SCC - Schlage C* RD1 - Russwin D1	SCF - Schlage F*	ICBA - Small Form	at IC Best Δ*				
	-						
KW1 - Kwikset* SLA - Sargent LA	SCCK - Schlage C ~ K*	ICBF - Small Form					
ARA - Arrow A SLALD - Sargent LA ~ LD	WE - Weiser E	ICSC - Large Form					
C60 - Corbin 60 SRA - Sargent RA	Y8 - Yale 8	ICSE - Large Form	at IC Schlage E*				
CL4 - Corbin L4 SCE - Schlage E*	YGA - Yale GA						
	her keyways come standard 0 bitted.						

FX Series - GR1 Keypad Lever

US26D

Carton Qty (lbs)



FX500 - Entry\* \$756.50

6 Pcs (32lbs)

\* Specify handing (L / R)

FC Series	s - GR1 Lever	US26D	US10B	US19	Carton Qty (lbs)
	FC500 - Entry (F109)	\$149.30	\$161.44	\$177.57	6 Pcs (32lbs)
	FC517 - Office (F82)	\$149.30	\$161.44	\$177.57	6 Pcs (32lbs)
123	FC504 - Storeroom (F86)	\$149.30	\$161.44	\$177.57	6 Pcs (32lbs)
	FC509 - Classroom (F84)	\$179.63	\$191.78	\$210.96	6 Pcs (32lbs)
0	FC521 - Corridor (F90)	\$179.63	\$191.78	\$210.96	6 Pcs (32lbs)
	FC508 - Store Door (F91)	\$298.60	\$322.86	\$355.15	6 Pcs (32lbs)
	FC512 - Communicating (F80)	\$298.60	\$322.86	\$355.15	6 Pcs (32lbs)
	FC514 - Institution (F87)	\$298.60	\$322.86	\$355.15	6 Pcs (32lbs)
FCS	519 - Classroom Intruder (F110)	\$298.60	\$322.86	\$355.15	6 Pcs (32lbs)
	FC522 - Vestibule (F88)	\$429.75	\$458.80	\$504.67	6 Pcs (32lbs)
FC511	- Communicating Keyed (F113)	\$149.30	\$161.44	\$177.57	6 Pcs (32lbs)
FC507 - 0	Communicating Passage (F111)	\$118.94	\$131.09	\$144.21	6 Pcs (32lbs)
	FC501 - Passage (F75)	\$118.94	\$131.09	\$144.21	6 Pcs (32lbs)
	FC502 - Privacy (F76)	\$127.44	\$140.76	\$154.85	6 Pcs (32lbs)
	FC515 - Single Dummy	\$66.76	\$78.89	\$86.78	12 Pcs (22lbs)
FS	E504EU - Electronically Unlock* (Fail Secure)	\$318.12	\$343.98	\$378.38	6 Pcs (36lbs)

<sup>\*</sup> Specify 12V or 24V

	- GR1 Lever (ICB)	US26D	US10B	US19	Carton Qty (lbs)
SFIC	- Less Core				
	FK500 - Entry (F109)	\$149.30	\$161.44	\$177.57	6 Pcs (32lbs)
	FK517 - Office (F82)	\$149.30	\$161.44	\$177.57	6 Pcs (32lbs)
	FK504 - Storeroom (F86)	\$149.30	\$161.44	\$177.57	6 Pcs (32lbs)
	FK509 - Classroom (F84)	\$179.63	\$191.78	\$210.96	6 Pcs (32lbs)
	FK521 - Corridor (F90)	\$179.63	\$191.78	\$210.96	6 Pcs (32lbs)
	FK508 - Store Door (F91)	\$298.60	\$322.86	\$355.15	6 Pcs (32lbs)
	FK512 - Communicating (F80)	\$298.60	\$322.86	\$355.15	6 Pcs (32lbs)
	FK514 - Institution (F87)	\$298.60	\$322.86	\$355.15	6 Pcs (32lbs)
F	K519 - Classroom Intruder (F110)	\$298.60	\$322.86	\$355.15	6 Pcs (32lbs)
	FK522 - Vestibule (F88)	\$429.75	\$458.80	\$504.67	6 Pcs (32lbs)
FK5 <sup>2</sup>	11 - Communicating Keyed (F113)	\$149.30	\$161.44	\$177.57	6 Pcs (32lbs)
F	FKE504EU - Electronically Unlock* (Fail Secure)	\$318.12	\$343.98	\$378.38	6 Pcs (36lbs)

FKL Series - GF	R1 Lever (ICS)	US26D	US10B	US19	Carton Qty (lbs)
LFIC - Le	ss Core				
	FKL500 - Entry (F109)	\$186.84	\$198.04	\$217.85	6 Pcs (32lbs)
	FKL517 - Office (F82)	\$186.84	\$198.04	\$217.85	6 Pcs (32lbs)
	FKL504 - Storeroom (F86)	\$186.84	\$198.04	\$217.85	6 Pcs (32lbs)
8 4	FKL509 - Classroom (F84)	\$201.53	\$212.74	\$234.02	6 Pcs (32lbs)
	FKL521 - Corridor (F90)	\$201.53	\$212.74	\$234.02	6 Pcs (32lbs)
	FKL508 - Store Door (F91)	\$334.99	\$358.14	\$393.97	6 Pcs (32lbs)
Fk	(L512 - Communicating (F80)	\$334.99	\$358.14	\$393.97	6 Pcs (32lbs)
	FKL514 - Institution (F87)	\$334.99	\$358.14	\$393.97	6 Pcs (32lbs)
FKL519	9 - Classroom Intruder (F110)	\$334.99	\$358.14	\$393.97	6 Pcs (32lbs)
	FKL522 - Vestibule (F88)	\$482.16	\$508.94	\$559.84	6 Pcs (32lbs)
FKL511 - 0	Communicating Keyed (F113)	\$186.84	\$212.74	\$234.02	6 Pcs (32lbs)
FKLE5	04EU - Electronically Unlock* (Fail Secure)	\$349.93	\$378.38	\$416.22	6 Pcs (36lbs)

*	Specify.	121/	or	241	,
_	Specify	12V	or	241	/

EV Series - 0	GR2 Lever	US26D	US10B	US19	US3	US26	Carton Qty (lbs)
	EV500 - Entry (F109)	\$112.29	\$125.52	\$138.08	\$115.60	\$115.60	6 Pcs (29lbs)
	EV517 - Office (F82)	\$112.29	\$125.52	\$138.08	\$115.60	\$115.60	6 Pcs (29lbs)
	EV504 - Storeroom (F86)	\$112.29	\$125.52	\$138.08	\$115.60	\$115.60	6 Pcs (29lbs)
	EV509 - Classroom (F84)	\$123.53	\$130.53	\$143.58	\$127.16	\$127.16	6 Pcs (29lbs)
	EV521 - Corridor (F90)	\$123.53	\$130.53	\$143.58	\$127.16	\$127.16	6 Pcs (29lbs)
	EV508 - Store Door (F91)	\$224.58	\$251.06	\$276.17	\$231.18	\$231.18	6 Pcs (29lbs)
E	V512 - Communicating (F80)	\$224.58	\$251.06	\$276.17	\$231.18	\$231.18	6 Pcs (29lbs)
	EV514 - Institution (F87)	\$224.58	\$251.06	\$276.17	\$231.18	\$231.18	6 Pcs (29lbs)
EV511 - C	communicating Keyed (F113)	\$112.29	\$125.52	\$138.08	\$115.60	\$115.60	6 Pcs (29lbs)
EV507 - Con	nmunicating Passage (F111)	\$102.07	\$104.20	\$114.61	\$104.70	\$104.70	6 Pcs (29lbs)
	EV501 - Passage (F75)	\$102.07	\$104.20	\$114.61	\$104.70	\$104.70	6 Pcs (29lbs)
	EV502 - Privacy (F76)	\$104.20	\$106.82	\$117.50	\$106.82	\$106.82	6 Pcs (29lbs)
	EV515 - Single Dummy	\$48.86	\$52.35	\$57.57	\$50.01	\$50.01	12 Pcs (18lbs)
	EV525 - Double Dummy	\$97.73	\$104.68	\$115.15	\$100.02	\$100.02	12 Pcs (18lbs)

EC Series - G	GR2 Lever (ICB)	US26D	US10B	US19	Carton Qty (lbs)
SFIC - I	Less Core				
	EC500 - Entry (F109)	\$112.29	\$125.52	\$138.08	6 Pcs (29lbs)
	EC517 - Office (F82)	\$112.29	\$125.52	\$138.08	6 Pcs (29lbs)
	EC504 - Storeroom (F86)	\$112.29	\$125.52	\$138.08	6 Pcs (29lbs)
03	EC509 - Classroom (F84)	\$123.53	\$130.53	\$143.58	6 Pcs (29lbs)
	EC521 - Corridor (F90)	\$123.53	\$130.53	\$143.58	6 Pcs (29lbs)
	EC508 - Store Door (F91)	\$224.58	\$251.06	\$276.17	6 Pcs (29lbs)
	EC512 - Communicating (F80)	\$224.58	\$251.06	\$276.17	6 Pcs (29lbs)
	EC514 - Institution (F87)	\$224.58	\$251.06	\$276.17	6 Pcs (29lbs)
EC511	- Communicating Keyed (F113)	\$112.29	\$125.52	\$138.08	6 Pcs (29lbs)
FS Series	- GR2 Lever	US26D			Carton Qty (lbs)
20 001100	- GRZ Level	U326D			Carton Qty (ibs)
20 001100	ES500 - Entry (F109)	\$94.69			6 Pcs (29lbs)
20 33/10					
20 00.110	ES500 - Entry (F109)	\$94.69			6 Pcs (29lbs)
20 001100	ES500 - Entry (F109) ES517 - Office (F82)	\$94.69 \$94.69			6 Pcs (29lbs) 6 Pcs (29lbs)
	ES500 - Entry (F109) ES517 - Office (F82) ES504 - Storeroom (F86)	\$94.69 \$94.69 \$94.69			6 Pcs (29lbs) 6 Pcs (29lbs) 6 Pcs (29lbs)
	ES500 - Entry (F109) ES517 - Office (F82) ES504 - Storeroom (F86) ES509 - Classroom (F84)	\$94.69 \$94.69 \$94.69 \$98.78			6 Pcs (29lbs) 6 Pcs (29lbs) 6 Pcs (29lbs) 6 Pcs (29lbs)
	ES500 - Entry (F109) ES517 - Office (F82) ES504 - Storeroom (F86) ES509 - Classroom (F84) ES501 - Passage (F75)	\$94.69 \$94.69 \$94.69 \$98.78 \$85.83			6 Pcs (29lbs)
	ES500 - Entry (F109) ES517 - Office (F82) ES504 - Storeroom (F86) ES509 - Classroom (F84) ES501 - Passage (F75) ES502 - Privacy (F76)	\$94.69 \$94.69 \$94.69 \$98.78 \$85.83 \$87.43			6 Pcs (29lbs)
	ES500 - Entry (F109)  ES517 - Office (F82)  ES504 - Storeroom (F86)  ES509 - Classroom (F84)  ES501 - Passage (F75)  ES502 - Privacy (F76)  ES515 - Single Dummy	\$94.69 \$94.69 \$94.69 \$98.78 \$85.83 \$87.43 \$28.80			6 Pcs (29lbs) 12 Pcs (18lbs)
	ES500 - Entry (F109)  ES517 - Office (F82)  ES504 - Storeroom (F86)  ES509 - Classroom (F84)  ES501 - Passage (F75)  ES502 - Privacy (F76)  ES515 - Single Dummy  ES500ICB - Entry (F109)*	\$94.69 \$94.69 \$94.69 \$98.78 \$85.83 \$87.43 \$28.80 \$103.55			6 Pcs (29lbs) 12 Pcs (18lbs) 6 Pcs (29lbs)

HV Series - G	R2 Lever	US26D	US10B	US19	Carton Qty (Ibs)
	HV500 - Entry (F109)	\$89.13	\$102.23	\$112.46	6 Pcs (29lbs)
	HV517 - Office (F82)	\$89.13	\$102.23	\$112.46	6 Pcs (29lbs)
	HV504 - Storeroom (F86)	\$89.13	\$102.23	\$112.46	6 Pcs (29lbs)
	HV509 - Classroom (F84)	\$101.52	\$115.52	\$127.07	6 Pcs (29lbs)
	HV521 - Corridor (F90)	\$101.52	\$115.52	\$127.07	6 Pcs (29lbs)
	HV508 - Store Door (F91)	\$178.26	\$204.47	\$224.91	6 Pcs (29lbs)
HV	/512 - Communicating (F80)	\$178.26	\$204.47	\$224.91	6 Pcs (29lbs)
	HV514 - Institution (F87)	\$178.26	\$204.47	\$224.91	6 Pcs (29lbs)
HV511 - C	ommunicating Keyed (F113)	\$89.13	\$102.23	\$112.46	6 Pcs (29lbs)
	HV506 - Patio (F77)	\$89.13	\$102.23	\$112.46	6 Pcs (29lbs)
HV507 - Com	nmunicating Passage (F111)	\$81.27	\$86.51	\$95.17	6 Pcs (29lbs)
	HV501 - Passage (F75)	\$81.27	\$86.51	\$95.17	6 Pcs (29lbs)
	HV502 - Privacy (F76)	\$82.59	\$87.83	\$96.61	6 Pcs (29lbs)
	HV515 - Single Dummy	\$48.86	\$52.35	\$57.57	12 Pcs (18lbs)
	HV525 - Double Dummy	\$97.69	\$104.70	\$115.16	12 Pcs (18lbs)
HC Series - GR2	Lever (ICB)	US26D	US10B	US19	Carton Qty (Ibs)
SFIC - Les	` '	00205	00102	00.0	outon dis (186)
	HC500 - Entry (F109)	\$112.29	\$125.52	\$138.08	6 Pcs (29lbs)
	HC517 - Office (F82)	\$112.29	\$125.52	\$138.08	6 Pcs (29lbs)
	HC504 - Storeroom (F86)	\$112.29	\$125.52	\$138.08	6 Pcs (29lbs)
	HC509 - Classroom (F84)	\$123.53	\$130.53	\$143.58	6 Pcs (29lbs)
	HC521 - Corridor (F90)	\$123.53	\$130.53	\$143.58	6 Pcs (29lbs)
	HC508 - Store Door (F91)	\$224.58	\$251.06	\$276.17	6 Pcs (29lbs)
НС	C512 - Communicating (F80)	\$224.58	\$251.06	\$276.17	6 Pcs (29lbs)
	HC514 - Institution (F87)	\$224.58	\$251.06	\$276.17	6 Pcs (29lbs)
HC511 - C	ommunicating Keyed (F113)	\$112.29	\$125.52	\$138.08	6 Pcs (29lbs)

HS Ser	ies - GR2 Lever	US26D	Carton Qty (lbs)
	HS500 - Entry (F109)	\$79.09	6 Pcs (29lbs)
	HS517 - Office (F82)	\$79.09	6 Pcs (29lbs)
	HS504 - Storeroom (F86)	\$79.09	6 Pcs (29lbs)
	HS509 - Classroom (F84)	\$82.66	6 Pcs (29lbs)
	HS501 - Passage (F75)	\$72.69	6 Pcs (29lbs)
	HS502 - Privacy (F76)	\$74.29	6 Pcs (29lbs)
	HS515 - Single Dummy	\$24.75	12 Pcs (18lbs)
	HS500ICB - Entry (F109)*	\$89.27	6 Pcs (29lbs)
	HS504ICB - Storeroom (F86)*	\$89.27	6 Pcs (29lbs)
	HS509ICB - Classroom (F84)*	\$93.30	6 Pcs (29lbs)
	*	SFIC (Less Core)	

ı	EA Series - GR2 Knob	US32D	US10B	US19	US3	Carton Qty (lbs)
	EA100 - Entry (F109)	\$55.41	\$69.31	\$76.24	\$69.31	10 Pcs (34lbs)
	EA117 - Office (F82)	\$55.41	\$69.31	\$76.24	\$69.31	10 Pcs (34lbs)
	EA104 - Storeroom (F86)	\$55.41	\$69.31	\$76.24	\$69.31	10 Pcs (34lbs)
20	EA109 - Classroom (F84)	\$67.65	\$81.62	\$89.78	\$81.62	10 Pcs (34lbs)
	EA108 - Store Door (F91)	\$110.83	\$138.63	\$152.49	\$138.63	10 Pcs (34lbs)
	EA112 - Communicating (F80)	\$110.83	\$138.63	\$152.49	\$138.63	10 Pcs (34lbs)
	EA114 - Institution (F87)	\$110.83	\$138.63	\$152.49	\$138.63	10 Pcs (34lbs)
	EA111 - Communicating Keyed (F113)	\$55.41	\$69.31	\$76.24	\$69.31	10 Pcs (34lbs)
	EA107 - Communicating Passage (F111)	\$49.16	\$60.91	\$67.00	\$60.91	10 Pcs (34lbs)
	EA101 - Passage (F75)	\$49.16	\$60.91	\$67.00	\$60.91	10 Pcs (34lbs)
	EA102 - Privacy (F76)	\$49.52	\$64.56	\$71.02	\$64.56	10 Pcs (34lbs)
	EA115 - Single Dummy	\$21.69	\$33.48	\$36.83	\$33.48	10 Pcs (13lbs)
EI	Series - GR2 Knob (ICB)	US32D	US10B	US19		Carton Qty (lbs)
	SFIC - Less Core EI100 - Entry (F109)	\$89.34	\$91.18	\$100.30		10 Pcs (34lbs)
	EI117 - Office (F82)	\$89.34	\$91.18	\$100.30		10 Pcs (34lbs)
941	EI104 - Storeroom (F86)	\$89.34	\$91.18	\$100.30		10 Pcs (34lbs)
	EI109 - Classroom (F84)	\$107.36	\$109.08	\$118.09		10 Pcs (34lbs)
	EI111 - Communicating Keyed (F113)	\$89.34	\$91.18	\$100.30		10 Pcs (34lbs)

IL301ICS - Passage (F95) Single Keying - LFIC (Less Core)

\$199.78

\$199.78

++ IL Series is available only with CT & SD Lever Styles

\$213.96

\$235.36

### **Advantage Commercial Lock**

CA Series - 6	GR2 Knob	US32D				Carton Qty (lbs)
	CA100 - Entry (F109)	\$51.20				10 Pcs (34lbs)
	CA117 - Office (F82)	\$51.20				10 Pcs (34lbs)
	CA104 - Storeroom (F86)	\$51.20				10 Pcs (34lbs)
0	CA109 - Classroom (F84)	\$53.51				10 Pcs (34lbs)
	CA101 - Passage (F75)	\$38.40				10 Pcs (34lbs)
	CA102 - Privacy (F76)	\$40.23				10 Pcs (34lbs)
	CA115 - Single Dummy	\$16.02				10 Pcs (13lbs)
RH Series - 0	GR2 Lever	US26D	US10B	US19		Carton Qty (lbs)
	J. 2010.	GGZGD	00105	0013		Carton aty (ibs)
6	RH500 - Entry (F109)	\$70.85	\$85.94	\$94.53		10 Pcs (25lbs)
	RH504 - Storeroom (F86)	\$70.85	\$85.94	\$94.53		10 Pcs (25lbs)
4	RH509 - Classroom (F84)	\$74.29	\$89.54	\$98.50		10 Pcs (25lbs)
RH507 - Cor	mmunicating Passage (F111)	\$62.55	\$75.40	\$82.94		10 Pcs (25lbs)
	RH501 - Passage (F75)	\$62.55	\$75.40	\$82.94		10 Pcs (25lbs)
	RH502 - Privacy (F76)	\$66.65	\$79.52	\$87.47		10 Pcs (25lbs)
	RH515 - Single Dummy	\$38.87	\$42.77	\$47.04		20 Pcs (20lbs)
	+	+ RH Series	is available only	with CT & SD	Lever Styles	
NE Series - (	GR3 Lever	US26D				Carton Qty (Ibs)
	NEEDL D. (ETC.)	004.04				00 D (05H )
	NE501 - Passage (F75)	\$34.81				20 Pcs (25lbs)
	NE502 - Privacy (F76)	\$37.54	::	ith OT I	- 04.1-	20 Pcs (25lbs)
	*	+ NE Series	is available only	with CT Lever	Style	
IL Series - GR2 Inte	erconnected Lock	US26D	US15	US10B	US19	Carton Qty (lbs)
	IL300 - Entry (F97) Double Keying	\$173.81	\$173.81	\$194.79	\$214.27	10 Pcs (50lbs)
	IL304 - Storeroom (F98) Double Keying	\$173.81	\$173.81	\$194.79	\$214.27	10 Pcs (50lbs)
	IL301 - Passage (F95) Single Keying	\$169.74	\$169.74	\$181.79	\$199.97	10 Pcs (50lbs)
	IL324 - Indicator Storeroom	\$179.82	\$179.82			10 Pcs (50lbs)
	IL321 - Indicator Passage	\$175.60	\$175.60	\$187.66	\$206.42	10 Pcs (50lbs)
Sing	IL301ICB - Passage (F95) lle Keying - SFIC (Less Core)	\$169.74	\$169.74	\$181.79	\$199.97	10 Pcs (50lbs)

10 Pcs (50lbs)

LM Series - GR1	Deadbolt	US26D	US10B	US19				Carton Qty (lbs)
	LM200 Single Cylinder (E0151)	\$90.35	\$94.38	\$103.82				12 Pcs (32lbs)
	LM210 Double Cylinder (E0141)	\$114.47	\$118.86	\$130.75				12 Pcs (32lbs)
	LM230 Classroom (E0171)	\$98.30	\$102.80	\$113.07				12 Pcs (32lbs)
	LM200ICB Single Cylinder (E0151) SFIC (Less Core	\$90.35	\$94.38	\$103.82				12 Pcs (32lbs)
	LM230ICB Classroom (E0171) SFIC (Less Core	\$98.30	\$102.80	\$113.07				12 Pcs (32lbs)
	LM200ICS Single Cylinder (E0151) LFIC (Less Core	\$122.87	\$128.37	\$141.21				12 Pcs (32lbs)
	LM230ICS Classroom (E0171) LFIC (Less Core	\$133.68	\$139.80	\$153.77				12 Pcs (32lbs)
LU Series - GR2	Deadbolt	US32D	US26D	US10B	US19	US3	US26	Carton Qty (lbs)
	LU200 Single Cylinder (E0152)	\$50.57	\$52.46	\$55.26	\$60.78	\$52.46	\$52.46	20 Pcs (40lbs)
	LU210 Double Cylinder (E0142)	\$65.92	\$68.22	\$71.86	\$79.04	\$68.22	\$68.22	20 Pcs (40lbs)
60	LU230 Classroom (E0172)	\$58.29	\$60.17	\$62.75	\$69.02	\$60.17	\$60.17	20 Pcs (40lbs)
	LU240 One Way (E0162)	\$52.54	\$54.55	\$57.25	\$62.97	\$54.55	\$54.55	20 Pcs (40lbs)
On	LU206 e Sided with Plate (E0112)	\$31.66	\$39.53	\$40.76	\$44.84			20 Pcs (17lbs)
	LU220 Indicator	\$44.28	\$48.72	\$50.23	\$55.25			20 Pcs (17lbs)
	LU200ICB Single Cylinder (E0151) SFIC (Less Core)	\$50.57	\$52.46	\$55.26	\$60.78			20 Pcs (40lbs)



**List Price** 

#### List Price EACH

Standard keyway is Schlage C (SCC). Additional keyways are availble with upcharge.

### **How To Order - Exit Device**

Series - ED - Size - Type - Finish

	Series 95		ED	Size 36	Type R	Finish AL
Series						
95 - 9500 Series	88 - 8800 Series	25 - 2500 Series				
97 - 9700 Series	89 - 8900 Series	27 - 2700 Series				
98 - 9800 Series	70 - 7000 Series	27 - 27 00 Delles				
99 - 9900 Series	71 - 7100 Series					
ED - Exit Device			•			
ED - EXIL Device						
Size						
36 - 36"	3684 - 36" x 84"					
48 - 48"	4896 - 48" x 96"					
Туре						
R - Rim		LBR - Less Bottom Ro	d	CVR - Concealed V	ertical Rod	
FR - Fire Rated Rim	ı	FLBR - Fire Rated Les	s Bottom Rod	FCVR - Fire Rated	Concealed Vertical Rod	
SVR - Surface Verti	cal Rod	M - Mortise Rim		CLBR - Concealed	Less Bottom Rod	
FSVR - Fire Rated S	Surface Vertical Rod	FM - Fire Rated Mortis	e Rim	FCLBR - Fire Rated	Concealed Less Bottom Rod	
Finish						
AL - Aluminum	DU - Duro	19 - Black	32D - Stainless			

### **How To Order - Exit Device Trim**

### Trim Type - Function - Lever Style - Finish - Keyway

	Trim Type <mark>ETL</mark>			Function 900	Lever Style CT	Finish AL	Keyway SCC
Туре							
EL / L - Lever Trim	ETL - Escutcheon Lever Tri	im - Std Exit Device					
TP - Thumb Piece Tri	m ELM - Escutcheon Lever Tr	rim - Mortise Exit Device	9				
PT - Pull Trim	ELC - Escutcheon Lever Tr	im - CVR Exit Device					
OP - Outside Plate							
Function				611 - With Cylinder			
900 / 908 / 500 / 400	- Entry	901 / 914 / 501 / 401	- Passage	615 - Dummy			
904 / 909 / 504 / 404	- Storeroom	915 / 902 / 515 / 415	- Dummy	630 - Plate Only			
Lever Style	Stock Levers:						
Lever Style	SD MD	) MD - Madison					
CT - Charlotte	SD MD	MD - Madison					
CT - Charlotte	SD MD	MD - Madison 19 - Black	32D - Stainless				
CT - Charlotte  Finish AL - Aluminum	SD - San Diego		32D - Stainless				
CT - Charlotte  Finish AL - Aluminum	SD - San Diego		32D - Stainless	WE - Weiser E	ICBF - Small Forma	t IC Best F*	
CT - Charlotte  Finish AL - Aluminum  Keyway  SCC - Schlage C*	SD - San Diego  DU - Duro	19 - Black	32D - Stainless	WE - Weiser E Y8 - Yale 8	ICBF - Small Forma ICSC - Large Forma		
CT - Charlotte  Finish AL - Aluminum  Keyway  SCC - Schlage C*	SD - San Diego  DU - Duro  CL4 - Corbin L4	19 - Black SRA - Sargent RA	32D - Stainless			t IC Schlage C*	
-	SD - San Diego  DU - Duro  CL4 - Corbin L4	19 - Black SRA - Sargent RA	32D - Stainless				

	9900 Series aled Vertical Rod	US32D	US10B	US19	US26*	Carton Qty (lbs)
	99ED3684CVR 36" x 84" CVR	\$607.43	\$654.15	\$719.57	\$775.64	4 Pcs (50lbs)
	99ED4896CVR 48" x 96" CVR	\$654.15	\$705.55	\$776.11	\$855.07	4 Pcs (55lbs)
	99ED3684FCVR 36" x 84" Fire Rated CVR	\$700.88	\$747.60	\$822.36	\$869.09	4 Pcs (50lbs)
10	99ED4896FCVR 48" x 96" Fire Rated CVR	\$747.60	\$799.00	\$878.90	\$948.52	4 Pcs (55lbs)
	99ED3684FCLBR 36" x 84" Fire Rated CLBR	\$700.88	\$747.60	\$822.36	\$869.09	4 Pcs (50lbs)
1	99ED4896FCLBR 48" x 96" Fire Rated CLBR	\$747.60	\$799.00	\$878.90	\$948.52	4 Pcs (55lbs)

<sup>\*</sup> Non stocking items. Production lead time required.

	9900 Series		US32D	ALUM	Carton Qty (Ibs
Par	ts & Accessories				
ala sed	ETR12C - 12" Extension CVR Exit Device			\$9.22	
1	9172C Standard Top Strike CVR Exit Device	\$12.83			
Section 1	9573C Alternative Bottom Strike CVR Exit Device	\$12.83			
	SVRCBS75 Standard Mortise In Bottom Strike CVR Exit Device	\$12.83			
110	1344 - Sex Bolts 1-3/4" ~ 2" Door 98 / 99 Series (4 Pcs)	\$8.71			
34 [[]	2144 - Sex Bolts 2-1/4" Door 98 / 99 Series (4 Pcs)	\$8.71			

	9900 Series ELC Trim  Escutcheon Lever Trim - CVR Exit Device		US10B	US19	US26*	Carton Qty (Ibs)
Esculcheon Lever III						
- T	908ELC - Entry (F08)	\$225.69	\$245.31	\$269.84	\$255.12	10 Pcs (65lbs)
10-5/8"	909ELC - Storeroom (F09)	\$225.69	\$245.31	\$269.84	\$255.12	10 Pcs (65lbs)
1	914ELC - Passage (F14)	\$225.69	\$245.31	\$269.84	\$255.12	10 Pcs (65lbs)
Using Hammer Shape Spindle	902ELC - Dummy (F02)	\$225.69	\$245.31	\$269.84	\$255.12	10 Pcs (65lbs)

<sup>\*</sup> Non stocking items. Production lead time required. ++ ELC Trim is available only with CT & SD Lever Styles

9800 Se Morti:		US32D	US10B	US19	US26*	Carton Qty (lbs)
	98ED36M 36" Mortise	\$584.06	\$626.12	\$688.73	\$714.89	4 Pcs (50lbs)
	98ED48M 48" Mortise	\$626.12	\$672.84	\$740.12	\$794.33	4 Pcs (55lbs)
	98ED36FM 36" Fire Rated Mortise	\$668.17	\$710.22	\$832.64	\$756.95	4 Pcs (50lbs)
	98ED48FM 48" Fire Rated Mortise	\$710.22	\$756.95	\$756.95	\$836.38	4 Pcs (55lbs)

<sup>\*</sup> Non stocking items. Production lead time required.

9800 Series Carton Qty (lbs) Parts & Accessories

1344 - Sex Bolts 1-3/4" ~ 2" Door 98 / 99 Series (4 Pcs)

> 2144 - Sex Bolts 2-1/4" Door \$8.71 98 / 99 Series (4 Pcs)

9800 Series ELM Trim Escutcheon Lever Trim - Mortise Exit Device		US32D	US10B	US19	US26*	Carton Qty (Ibs)
Esculcheon Lever In	ESCUTCHEON Lever 171m - Mortise Exit Device					
	908ELM - Entry (F08)	\$225.69	\$245.31	\$269.84	\$255.12	10 Pcs (65lbs)
	909ELM - Storeroom (F09)	\$225.69	\$245.31	\$269.84	\$255.12	10 Pcs (65lbs)
10-5/8"						
	914ELM - Passage (F14)	\$225.69	\$245.31	\$269.84	\$255.12	10 Pcs (65lbs)
Using Square Spindle	902ELM - Dummy (F02)	\$225.69	\$245.31	\$269.84	\$255.12	10 Pcs (65lbs)

<sup>\*</sup> Non stocking items. Production lead time required.

<sup>++</sup> ELM Trim is available only with CT & SD Lever Styles

9500 / 9700 Series		US32D	US10B	US19	US26*	C	Carton Qty (lbs)
Rim, Surface Vertical Rod & Less Bo	ottom Rod						
	95ED36R 36" Rim	\$402.55	\$442.80	\$487.09	\$563.28		4 Pcs (38lbs)
	95ED48R 48" Rim	\$427.08	\$469.80	\$516.77	\$619.06		4 Pcs (47lbs)
36'	95ED36FR " Fire Rated Rim	\$445.35	\$466.55	\$513.20	\$748.77		4 Pcs (38lbs)
48'	95ED48FR " Fire Rated Rim	\$461.62	\$518.07	\$569.88	\$823.23		4 Pcs (47lbs)
	97ED3684SVR 36" x 84" SVR	\$507.73	\$556.43	\$612.07	\$748.77		4 Pcs (50lbs)
W	97ED4896SVR 48" x 96" SVR	\$556.47	\$612.12	\$673.33	\$823.23		4 Pcs (55lbs)
	97ED3684FSVR Fire Rated SVR	\$532.07	\$585.28	\$643.81	\$787.34		4 Pcs (50lbs)
	97ED4896FSVR Fire Rated SVR	\$582.62	\$640.89	\$704.98	\$861.66		4 Pcs (55lbs)
36"	97ED36FLBR Fire Rated LBR	\$532.07	\$585.28	\$643.81	\$787.34		4 Pcs (50lbs)
48"	97ED48FLBR Fire Rated LBR	\$582.62	\$640.89	\$704.98	\$861.66		4 Pcs (55lbs)

<sup>\*</sup> Non stocking items. Production lead time required.

	9500 / 9700 Series arts & Accessories		US32D	US10B	US19	US26*	ALUM	Carton Qty (lbs)
2	ETR12 - 12" Extension SVR Exit Device		\$9.22	\$10.15	\$11.16	\$12.36	\$9.22	
	9570 Standard Strike Rim Exit Device	\$14.72						
	9571 1/8" Thick Shim for 9570 Strike	\$3.02						
	SVRTS72 Standard Top Strike SVR Exit Device	\$12.83						
To d	SVRBS73 Standard Bottom Strike SVR Exit Device	\$12.83						
0	SVRABS74 Alternative Bottom Strike SVR Exit Device	\$12.83						
	SVRCBS75 Standard Mortise In Bottom Strike SVR Exit Device	\$12.83						
000	9585 Overlapping Strike with 1/8" Shim	\$18.65						
	1346 - Sex Bolts 1-3/4" ~ 2" Door 95 / 88 / 70 Series (6 Pcs)	\$13.07						
1110	2146 - Sex Bolts 2-1/4" Door 95 / 88 / 70 Series (6 Pcs)	\$13.07						
34 []]	1310 - Sex Bolts 1-3/4" ~ 2" Door 97 Series (10 Pcs)	\$21.76						
	2110 - Sex Bolts 2-1/4" Door 97 Series (10 Pcs)	\$21.76						
Electrified (	Option - 9 Series Exit Device							Carton Qty (lbs)
	689ELR* Electrified Latch Retraction	\$623.08						
	689ELR-REX* Electrified Latch Retraction With Request to Exit	\$726.11						
	689REX* Request to Exit Switch	\$103.03						
	69EDREE* Request to Enter Switch	\$73.59						

<sup>\*</sup> Prices are ADD ON to 9 Series Exit Device or Electrified Trim

8800 / 8900 Series	US32D	US19	ALUM	DURO	Carton Qty (lbs)
Rim, Surface Vertical Rod & Less Bottom Rod					
88ED36R 36" Rim	\$329.59	\$180.23	\$170.15	\$170.15	4 Pcs (38lbs)
88ED48R 48" Rim	\$372.17	\$206.55	\$194.99	\$194.99	4 Pcs (47lbs)
88ED36FR 36" Fire Rated Rim	\$427.11	\$247.91	\$234.05	\$234.05	4 Pcs (38lbs)
88ED48FR 48" Fire Rated Rim	\$452.66	\$263.16	\$248.44	\$248.44	4 Pcs (47lbs)
89ED3684SVR 36" x 84" SVR	\$486.68	\$295.60	\$279.07	\$279.07	4 Pcs (50lbs)
89ED4896SVR 48" x 96" SVR	\$516.06	\$307.53	\$290.32	\$290.32	4 Pcs (55lbs)
89ED3684FSVR 36" x 84" Fire Rated SVR	\$562.65	\$392.44	\$370.48	\$370.48	4 Pcs (50lbs)
89ED4896FSVR 48" x 96" Fire Rated SVR	\$599.21	\$407.42	\$384.63	\$384.63	4 Pcs (55lbs)
89ED36FLBR 36" Fire Rated LBR	\$562.65	\$392.44	\$370.48	\$370.48	4 Pcs (50lbs)
89ED48FLBR 48" Fire Rated LBR	\$599.21	\$407.42	\$384.63	\$384.63	4 Pcs (55lbs)
7000 / 7100 Series	US32D	US19	ALUM	DURO	Carton Qtv (lbs)
	US32D	US19	ALUM	DURO	Carton Qty (lbs)
7000 / 7100 Series Rim, Surface Vertical Rod & Less Bottom Rod 70ED36R 36" Rim	<b>US32D</b> \$238.13	<b>US19</b> \$158.10	<b>ALUM</b> \$154.37	<b>DURO</b> \$154.37	Carton Qty (Ibs) 4 Pcs (36lbs)
Rim, Surface Vertical Rod & Less Bottom Rod 70ED36R					
Rim, Surface Vertical Rod & Less Bottom Rod 70ED36R 36" Rim 70ED48R	\$238.13	\$158.10	\$154.37	\$154.37	4 Pcs (36lbs)
Rim, Surface Vertical Rod & Less Bottom Rod 70ED36R 36" Rim 70ED48R 48" Rim 70ED36FR	\$238.13 \$260.80	\$158.10 \$180.69	\$154.37 \$176.43	\$154.37 \$176.43	4 Pcs (36lbs) 4 Pcs (45lbs)
Rim, Surface Vertical Rod & Less Bottom Rod 70ED36R 36" Rim 70ED48R 48" Rim 70ED36FR 36" Fire Rated Rim 70ED48FR	\$238.13 \$260.80 \$249.46	\$158.10 \$180.69 \$166.88	\$154.37 \$176.43 \$162.95	\$154.37 \$176.43 \$162.95	4 Pcs (36lbs) 4 Pcs (45lbs) 4 Pcs (36lbs)
Rim, Surface Vertical Rod & Less Bottom Rod 70ED36R 36" Rim 70ED48R 48" Rim 70ED36FR 36" Fire Rated Rim 70ED48FR 48" Fire Rated Rim 71ED3684SVR	\$238.13 \$260.80 \$249.46 \$272.13	\$158.10 \$180.69 \$166.88 \$192.34	\$154.37 \$176.43 \$162.95 \$187.80	\$154.37 \$176.43 \$162.95 \$187.80	4 Pcs (36lbs) 4 Pcs (45lbs) 4 Pcs (36lbs) 4 Pcs (45lbs)
Rim, Surface Vertical Rod & Less Bottom Rod 70ED36R 36" Rim 70ED48R 48" Rim 70ED36FR 36" Fire Rated Rim 70ED48FR 48" Fire Rated Rim 71ED3684SVR 36" x 84" SVR	\$238.13 \$260.80 \$249.46 \$272.13 \$325.30	\$158.10 \$180.69 \$166.88 \$192.34 \$251.93	\$154.37 \$176.43 \$162.95 \$187.80 \$246.00	\$154.37 \$176.43 \$162.95 \$187.80 \$246.00	4 Pcs (36lbs) 4 Pcs (45lbs) 4 Pcs (36lbs) 4 Pcs (45lbs) 4 Pcs (45lbs)
Rim, Surface Vertical Rod & Less Bottom Rod  70ED36R 36" Rim  70ED48R 48" Rim  70ED36FR 36" Fire Rated Rim  70ED48FR 48" Fire Rated Rim  71ED3684SVR 36" x 84" SVR  71ED3684FSVR	\$238.13 \$260.80 \$249.46 \$272.13 \$325.30 \$346.12	\$158.10 \$180.69 \$166.88 \$192.34 \$251.93 \$269.08	\$154.37 \$176.43 \$162.95 \$187.80 \$246.00 \$262.74	\$154.37 \$176.43 \$162.95 \$187.80 \$246.00 \$262.74	4 Pcs (36lbs) 4 Pcs (45lbs) 4 Pcs (36lbs) 4 Pcs (45lbs) 4 Pcs (45lbs) 4 Pcs (48lbs) 4 Pcs (52lbs)
Rim, Surface Vertical Rod & Less Bottom Rod  70ED36R 36" Rim  70ED48R 48" Rim  70ED36FR 36" Fire Rated Rim  70ED48FR 48" Fire Rated Rim  71ED3684SVR 36" x 84" SVR  71ED4896SVR 48" x 96" SVR  71ED3684FSVR 36" x 84" Fire Rated SVR  71ED4896FSVR	\$238.13 \$260.80 \$249.46 \$272.13 \$325.30 \$346.12 \$366.93	\$158.10 \$180.69 \$166.88 \$192.34 \$251.93 \$269.08 \$297.70	\$154.37 \$176.43 \$162.95 \$187.80 \$246.00 \$262.74 \$290.69	\$154.37 \$176.43 \$162.95 \$187.80 \$246.00 \$262.74 \$290.69	4 Pcs (36lbs) 4 Pcs (45lbs) 4 Pcs (36lbs) 4 Pcs (45lbs) 4 Pcs (45lbs) 4 Pcs (48lbs) 4 Pcs (52lbs) 4 Pcs (48lbs)

8800 / 89	900 / 7000 / 7100 Series		US32D	US10B	US19	US26*	ALUM	Carton Qty (lbs)
Pai	rts & Accessories							
Can man	ETR12 - 12" Extension SVR Exit Device		\$9.22	\$10.15	\$11.16			
	9170S Standard Strike Rim Exit Device	\$14.72						
	9171 1/8" Thick Shim for 9170 Strike	\$3.02						
1.11	9167 2-3/8" Backset Strike Rim Exit Device	\$14.72						
	SVRTS72 Standard Top Strike SVR Exit Device	\$12.83						
11.01	SVRBS73 Standard Bottom Strike SVR Exit Device	\$12.83						
25 3	SVRABS74 Alternative Bottom Strike SVR Exit Device	\$12.83						
	SVRCBS75 Standard Mortise In Bottom Strike SVR Exit Device	\$12.83						
0 0 0	9285 Overlapping Strike with 1/8" Shim	\$18.65						
	1346 - Sex Bolts 1-3/4" ~ 2" Door 95 / 88 / 70 Series (6 Pcs)	\$13.07						
	2146 - Sex Bolts 2-1/4" Door 95 / 88 / 70 Series (6 Pcs)	\$13.07						
1/17	1314 - Sex Bolts 1-3/4" ~ 2" Door 89 / 71 Series (14 Pcs)	\$34.82						
	2114 - Sex Bolts 2-1/4" Door 89 / 71 Series (14 Pcs)	\$34.82						



2500	0 / 2700 Series	US32D	US19	ALUM	DURO	Carton Qty (lbs)
Rim, Surface Verti	ical Rod & Less Bottom Rod					
36" Rim 25ED48R 48" Rim	25ED36R 36" Rim	\$222.55	\$147.77	\$144.29	\$144.29	4 Pcs (36lbs)
	25ED48R 48" Rim	\$243.74	\$169.03	\$165.04	\$165.04	4 Pcs (45lbs)
	25ED36FR 36" Fire Rated Rim	\$233.14	\$155.95	\$152.28	\$152.28	4 Pcs (36lbs)
	\$254.33	\$169.03	\$165.04	\$165.04	4 Pcs (45lbs)	
	\$319.21	\$235.45	\$229.89	\$229.89	4 Pcs (48lbs)	
	27ED4896SVR 48" x 96" SVR	\$323.47	\$251.48	\$245.56	\$245.56	4 Pcs (52lbs)
48" x \$	27ED3684FSVR 36" x 84" Fire Rated SVR	\$342.93	\$278.22	\$271.67	\$271.67	4 Pcs (48lbs)
	27ED4896FSVR 48" x 96" Fire Rated SVR	\$362.38	\$294.28	\$287.34	\$287.34	4 Pcs (52lbs)
	27ED36FLBR 36" Fire Rated LBR	\$342.93	\$278.22	\$271.67	\$271.67	4 Pcs (48lbs)
	27ED48FLBR 48" Fire Rated LBR	\$362.38	\$294.28	\$287.34	\$287.34	4 Pcs (52lbs)

	500 / 2700 Series		US32D	US10B	US19	US26*	ALUM	Carton Qty (lbs)
Oug.	ETR12 - 12" Extension SVR Exit Device		\$9.22	\$10.15	\$11.16	\$12.36	\$9.22	
	2570 Standard Strike Rim Exit Device	\$14.72						
	2571 1/8" Thick Shim for 2570 Strike	\$3.02						
	SVRTS72 Standard Top Strike SVR Exit Device	\$12.83						
	SVRBS73 Standard Bottom Strike SVR Exit Device	\$12.83						
DE O	SVRABS74 Alternative Bottom Strike SVR Exit Device	\$12.83						
	SVRCBS75 Standard Mortise In Bottom Strike SVR Exit Device	\$12.83						
	2285 Overlapping Strike with 1/8" Shim	\$18.65						
	1345 - Sex Bolts 1-3/4" ~ 2" Door 25 Series (5 Pcs)	\$10.88						
1100	2145 - Sex Bolts 2-1/4" Door 25 Series (5 Pcs)	\$10.88						
31 11	1349 - Sex Bolts 1-3/4" ~ 2" Door 27 Series (9 Pcs)	\$19.59						
	2149 - Sex Bolts 2-1/4" Door 27 Series (9 Pcs)	\$19.59						
	692REX* Request to Exit Switch	\$103.03						

<sup>\*</sup> Prices is ADD ON to 2 Series Exit Device

	ETL Trim	US32D	US26D	US10B	US19	US26*	ALUM	DURO	Carton Qty (lbs)
St	andard Exit Device								
	ETL900 - Entry (F08)	\$204.41		\$225.40	\$247.94	\$232.33			20 Pcs (65lbs)
	ETL904 - Storeroom (F09)	\$204.41		\$225.40	\$247.94	\$232.33			20 Pcs (65lbs)
(a)	ETL901 - Passage (F14)	\$204.41		\$225.40	\$247.94	\$232.33			20 Pcs (65lbs)
	ETL915 - Dummy (F02)	\$204.41		\$225.40	\$247.94	\$232.33			20 Pcs (65lbs)
	ETL900ICB - Entry (F08) SFIC (Less Core)	\$236.38		\$257.38	\$279.91	\$264.31			20 Pcs (65lbs)
	ETL904ICB - Storeroom (F09) SFIC (Less Core)	\$236.38		\$257.38	\$279.91	\$264.31			20 Pcs (65lbs)
	ETL900ICS - Entry (F08) LFIC (Less Core)	\$236.38		\$257.38	\$279.91	\$264.31			20 Pcs (65lbs)
	ETL904ICS - Storeroom (F09) LFIC (Less Core)	\$236.38		\$257.38	\$279.91	\$264.31			20 Pcs (65lbs)
	ETL904EU - Electronically Unlock** (Fail Secure)		\$520.29	\$520.29	\$572.32				4 Pcs (36lbs)
	ETL700 - Entry (F08)		\$130.34		\$137.13		\$113.33	\$124.66	20 Pcs (58lbs)
	ETL704 - Storeroom (F09)		\$130.34		\$137.13		\$113.33	\$124.66	20 Pcs (58lbs)
	ETL701 - Passage (F14)		\$130.34		\$137.13		\$113.33	\$124.66	20 Pcs (58lbs)
E.	ETL715 - Dummy (F02)		\$130.34		\$137.13		\$113.33	\$124.66	20 Pcs (58lbs)
	ETL700ICB - Entry (F08) SFIC (Less Core)		\$162.32		\$169.11		\$145.31	\$156.64	20 Pcs (58lbs)
	ETL704ICB - Storeroom (F09) SFIC (Less Core)		\$162.32		\$169.11		\$145.31	\$156.64	20 Pcs (58lbs)
	ETL700ICS - Entry (F08) LFIC (Less Core)		\$162.32		\$169.11		\$145.31	\$156.64	20 Pcs (58lbs)
	ETL704ICS - Storeroom (F09) LFIC (Less Core)		\$162.32		\$169.11		\$145.31	\$156.64	20 Pcs (58lbs)

<sup>\*</sup> Non stocking items. Production lead time required.

\*\* Specify 12V or 24V

++ ETL Trim is available only with CT & SD Lever Styles

L Trim Standard Exit Device		US26D	US10B	US19	Carton Qty (lbs)
Standard	L900 - Entry (F08)	\$90.83	\$99.92	\$109.91	20 Pcs (40lbs)
	L904 - Storeroom (F09)	\$90.83	\$99.92	\$109.91	20 Pcs (40lbs)
200	L901 - Passage (F14)	\$90.83	\$99.92	\$109.91	20 Pcs (40lbs)
	L915 - Dummy (F02)	\$90.83	\$99.92	\$109.91	20 Pcs (40lbs)
	L900ICB - Entry (F08) SFIC (Less Core)	\$110.76	\$121.84	\$134.03	20 Pcs (40lbs)
	L904ICB - Storeroom (F09) SFIC (Less Core)	\$110.76	\$121.84	\$134.03	20 Pcs (40lbs)
	L900ICS - Entry (F08) LFIC (Less Core)	\$126.21	\$137.29	\$151.02	20 Pcs (40lbs)
	L904ICS - Storeroom (F09) LFIC (Less Core)	\$126.21	\$137.29	\$151.02	20 Pcs (40lbs)
	L500 - Entry (F08)	\$75.67	\$80.36	\$88.39	20 Pcs (40lbs)
	L504 - Storeroom (F09)	\$75.67	\$80.36	\$88.39	20 Pcs (40lbs)
	L501 - Passage (F14)	\$75.67	\$80.36	\$88.39	20 Pcs (40lbs)
(0)	L515 - Dummy (F02)	\$75.67	\$80.36	\$88.39	20 Pcs (40lbs)
	L500ICB - Entry (F08) SFIC (Less Core)	\$75.67	\$80.36	\$88.39	20 Pcs (40lbs)
	L504ICB - Storeroom (F09) SFIC (Less Core)	\$75.67	\$80.36	\$88.39	20 Pcs (40lbs)
	EL500 - Entry (F08)	\$64.18			20 Pcs (40lbs)
	EL504 - Storeroom (F09)	\$64.18			20 Pcs (40lbs)
	EL501 - Passage (F14)	\$64.18			20 Pcs (40lbs)
(0)	EL500ICB - Entry (F08) SFIC (Less Core)	\$64.18			20 Pcs (40lbs)
	EL504ICB - Storeroom (F09) SFIC (Less Core)	\$64.18			20 Pcs (40lbs)

<sup>++ 9</sup> Series L Trim is available only with CT & SD Lever Styles

	TP Trim	US32D	US19	ALUM	DURO	Carton Qty (lbs)
Sta	andard Exit Device					
	TP400 - Entry (F05)	\$121.80	\$133.98	\$109.93	\$121.80	20 Pcs (60lbs)
	TP404 - Storeroom (F06)	\$121.80	\$133.98	\$109.93	\$121.80	20 Pcs (60lbs)
	TP401 - Passage (F15)	\$121.80	\$133.98	\$109.93	\$121.80	20 Pcs (60lbs)
	TP415 - Dummy (F02)	\$121.80	\$133.98	\$109.93	\$121.80	20 Pcs (60lbs)
	TP400ICB - Entry (F05) SFIC (Less Core)	\$153.77	\$165.96	\$141.91	\$153.77	20 Pcs (60lbs)
	TP404ICB - Storeroom (F06) SFIC (Less Core)	\$153.77	\$165.96	\$141.91	\$153.77	20 Pcs (60lbs)
	TP400ICS - Entry (F05) LFIC (Less Core)	\$153.77	\$165.96	\$141.91	\$153.77	20 Pcs (60lbs)
	TP404ICS - Storeroom (F06) LFIC (Less Core)	\$153.77	\$165.96	\$141.91	\$153.77	20 Pcs (60lbs)

PT Trim		US32D	US10B	US19	ALUM			Carton Qty (lbs)
Stan	dard Exit Device							
	PT611 - With Cylinder (F03)	\$75.06	\$75.06	\$82.57	\$75.06			20 Pcs (47lbs)
	PT615 - Dummy (F02)	\$65.38	\$65.38	\$71.92	\$65.38			20 Pcs (37lbs)
	PT630 - Cover Plate	\$40.86	\$40.86	\$44.95	\$40.86			20 Pcs (24lbs)
7	PT611ICB - With Cylinder (F03) SFIC (Less Core)	\$107.04	\$107.04	\$114.55	\$107.04			20 Pcs (47lbs)
1	PT611ICS - With Cylinder (F03) LFIC (Less Core)	\$107.04	\$107.04	\$114.55	\$107.04			20 Pcs (47lbs)
	OP Trim	US19	ALUM	DURO				Carton Qty (lbs)
Stan	dard Exit Device							
	OP611 - With Cylinder (F03)	\$47.29	\$43.00	\$43.00				20 Pcs (63lbs)
_	OP615 - Dummy (F02)	\$17.81	\$16.19	\$16.19				20 Pcs (43lbs)
	OP630 - Cover Plate	\$16.70	\$15.18	\$15.18				20 Pcs (25lbs)
•	OP611ICB - With Cylinder (F03) SFIC (Less Core)	\$79.27	\$74.97	\$74.97				20 Pcs (63lbs)
	OP611ICS - With Cylinder (F03) LFIC (Less Core)	\$79.27	\$74.97	\$74.97				20 Pcs (63lbs)
Alaum	Kit for Exit Device	110000	110405	11040	11000+		DUDO	0.40( (0.4)
Alailii	Rit for Exit Device	US32D	US10B	US19	US26*	ALUM	DURO	Carton Qty (lbs)
	9AK36 - Alarm Kit 9 Series 36" Exit Device	\$162.89	\$179.17	\$197.09	\$228.04			
DBA	9AK48 - Alarm Kit 9 Series 48" Exit Device	\$166.56	\$183.22	\$201.55	\$241.52			
3)	78AK36 - Alarm Kit 7 & 8 Series 36" Exit Device	\$136.11		\$149.72		\$136.11	\$136.11	
	78AK48 - Alarm Kit 7 & 8 Series 48" Exit Device	\$142.04		\$156.24		\$142.04	\$142.04	
	2AK36 - Alarm Kit 2 Series 36" Exit Device	\$136.11		\$149.72		\$136.11	\$136.11	
	2AK48 - Alarm Kit 2 Series 48" Exit Device	\$142.04		\$156.24		\$142.04	\$142.04	

Cylinder Dogg	ing Kit for Exit Device	US32D	US10B	US19	US26*	ALUM	DURO	Carton Qty (lbs)
	9CDK36 - Cylinder Dogging Kit 9 Series 36" Exit Device	\$96.07	\$105.66	\$116.23	\$134.49			
	9CK48 - Cylinder Dogging Kit 9 Series 48" Exit Device	\$99.74	\$109.72	\$120.69	\$144.63			
,	78CDK36 - Cylinder Dogging Kit 7 & 8 Series 36" Exit Device	\$55.30		\$60.83		\$55.30	\$55.30	
	78CDK48 - Cylinder Dogging Kit 7 & 8 Series 48" Exit Device	\$58.72		\$64.60		\$58.72	\$58.72	
	2CDK36 - Cylinder Dogging Kit 2 Series 36" Exit Device	\$55.30		\$60.83		\$55.30	\$55.30	
	2CDK48 - Cylinder Dogging Kit 2 Series 48" Exit Device	\$58.72		\$64.60		\$58.72	\$58.72	
Exit Device	Parts & Accessories		US2G	US10B	BLACK			Carton Qty (lbs)
Security Plate	SP500 - Security Plate with Thru Bolts for L Trim	\$16.48						
Mounting	2595 - Mounting Plate for L Trim	\$2.47						
© ©	9222 - 1-1/8" x 2-1/4" Filler		\$1.53	\$1.69				
	9209 - 1-1/4" x 4-7/8" Filler		\$2.80	\$3.68				
	9201-29 - Dogging Key 9 & 2 Series Exit Device	\$1.30						
	9201-78 - Dogging Key 8 & 7 Series Exit Device	\$1.30						
	9501 - 1/8" Glass Bead Shim Kit 9 Series Rim Exit Device	\$17.42						
	9706 - 1/8" Glass Bead Shim Kit 9 Series SVR Exit Device	\$31.61						
0.0000	1101 - 1/8" Glass Bead Shim Kit 8 Series Rim Exit Device	\$22.25						
	1106 - 1/8" Glass Bead Shim Kit 8 Series SVR Exit Device	\$40.28						
	1001 - 1/8" Glass Bead Shim Kit 7 Series Rim Exit Device	\$20.40						
<u> </u>	1006 - 1/8" Glass Bead Shim Kit 7 Series SVR Exit Device	\$37.53						
	2101 - 1/8" Glass Bead Shim Kit 2 Series Rim Exit Device	\$20.40						
	2106 - 1/8" Glass Bead Shim Kit 2 Series SVR Exit Device	\$37.53						

Fire Rated Mullion		USP	Carton Qty (lbs)	
71		9100 - Screw Locking Kit Only	\$245.31	
n	, a	9200 - Key Locking Kit Only	\$245.31	
7		M84 - 84" Removable Mullion Only	\$171.72	
		M96 - 96" Removable Mullion Only	\$186.44	
		M120 - 120" Removable Mullion Only	\$215.87	



# **Advantage Door Closers**

**List Price** 

### **Advantage Door Closers**

#### List Price EACH

Adjustable size door closers are tri packed with thru bolts.

### **How To Order - Door Closer**

Series - DC - Finish

	Series			Finish		
	80		DC	689		
Series						
80 - 8000 Series	(Adjustable Size #1~6)					
90 - 9000 Series	(Adjustable Size #1~6)					
60 - 6000 Series	(Adjustable Size #1~6)					
44 - 4400 Series	(Adjustable Size #1~6)					
40 - 4000 Series	(Fixed Size #4)					
30 - 3000 Series	(Fixed Size #3)					
20 - 2000 Series	(Fixed Size #2)					
DC - Door Close	r					
Finish						
689 - Alum	693 - Black	652 - US26D				
695 - Duro	696 - Gold					

8000 Series		689	695	693	696	652	Carton Qty (Ibs)
	80DC - Door Closer	\$156.84	\$156.84	\$172.54	\$186.72	\$209.95	3 Pcs (38lbs)
	80DCDA - Door Closer Delay Action	\$170.43	\$170.43	\$187.47	\$202.89	\$232.18	3 Pcs (38lbs)
1/11	1348 - Sex Bolts (4 Pcs)	\$5.36	\$5.36	\$5.36	\$6.38		
	HFW01 - Flat Wrench Tool for Hold Open Arm	\$15.88					
	8001HO - Hold Open Arm	\$68.33	\$68.33	\$75.17	\$81.35		
	8002C - Parallel Rigid Cush Arm	\$46.33	\$46.33	\$50.96	\$55.16		
	8002SC - Parallel Rigid Spring Cush Arm	\$55.83	\$55.83	\$61.42	\$66.47		
	8003HOC - Parallel Rigid Hold Open Cush Arm	\$51.37	\$51.37	\$56.52	\$61.16		
	8003HOSC - Parallel Rigid Spring Hold Open Cush Arm	\$66.60	\$66.60	\$73.26	\$79.29		
•	8004EF - Extended Forearm for Top Jamb	\$27.87	\$27.87	\$30.65	\$33.18		
	8005A - Parallel Rigid Arm	\$44.98	\$44.98	\$49.48	\$53.55		
	8006TA - Slide Track Arm with Hold Open	\$65.34	\$65.34	\$71.89	\$77.79		
	80DPPA - Mounting Drop Plate Parallel	\$24.23	\$24.23	\$26.65	\$28.84		
	80DPST - Mounting Drop Plate Standard	\$24.23	\$24.23	\$26.65	\$28.84		
	80DPTJ - Mounting Drop Plate Top Jamb	\$24.23	\$24.23	\$26.65	\$28.84		
	80DPTG - Mounting Drop Plate Top Jamb Flush Ceiling	\$24.23	\$24.23	\$26.65	\$28.84		
	80CO - Cover Only	\$11.12	\$11.12	\$12.23	\$13.24		
	BSS01 - Blade Stop Spacer	\$18.38					
29	ASB01 - Arm Support Bracket	\$20.89					
	PAB01 - Parallel Bracket for HO Arm (9 / 8 / 6 Series)	\$13.36	\$13.36	\$13.36	\$15.90		



9000 Series		689	695	693	696	652	Carton Qty (lbs)
	90DC - Door Closer	\$108.72	\$108.72	\$119.60	\$129.43	\$189.30	4 Pcs (31lbs)
	90DCDA - Door Closer Delay Action	\$116.80	\$116.80	\$128.48	\$139.05		4 Pcs (31lbs)
1/17	1344 - Sex Bolts (4 Pcs)	\$3.56	\$3.56	\$3.56	\$4.24		
1	HFW01 - Flat Wrench Tool for Hold Open Arm	\$15.88					
	9001HO - Hold Open Arm	\$46.59	\$46.59	\$51.23	\$55.46		
	9002C - Parallel Rigid Cush Arm	\$46.33	\$46.33	\$50.96	\$55.16		
	9003HOC - Parallel Rigid Hold Open Cush Arm	\$51.37	\$51.37	\$56.52	\$61.16		
	9004EF - Extended Forearm for Top Jamb	\$27.87	\$27.87	\$30.65	\$33.18		
	9005A - Parallel Rigid Arm	\$44.98	\$44.98	\$49.48	\$53.55		
	9006TA - Slide Track Arm with Hold Open	\$44.98	\$44.98	\$49.48	\$53.55		
·	90DPPA - Mounting Drop Plate Parallel	\$24.23	\$24.23	\$26.65	\$28.84		
	90CO - Cover Only	\$10.90	\$10.90	\$12.00	\$12.98		
0000	BSS02 - Blade Stop Spacer	\$18.38					
	PAB01 - Parallel Bracket for HO Arm (9 / 8 / 6 Series)	\$13.36	\$13.36	\$13.36	\$15.90		

	6000 Series	689	695	693	696	Carton Qty (Ibs)
	60DC - Door Closer	\$112.19	\$112.19	\$123.40	\$133.56	4 Pcs (31lbs)
W. D.	60DCDA - Door Closer Delay Action	\$119.17	\$119.17	\$131.08	\$141.87	4 Pcs (31lbs)
	60SDC - Slim Cover Door Closer	\$112.19	\$112.19	\$123.40	\$133.56	4 Pcs (31lbs)
	60SDCDA - Silm Cover Door Closer Delay Action	\$119.17	\$119.17	\$131.08	\$141.87	4 Pcs (31lbs)
1/11	1344 - Sex Bolts (4 Pcs)	\$3.56	\$3.56	\$3.56	\$4.24	
	HFW01 - Flat Wrench Tool for Hold Open Arm	\$15.88				
	6001HO - Hold Open Arm	\$46.59	\$46.59	\$51.23	\$55.46	
	6002C - Parallel Rigid Cush Arm	\$46.33	\$46.33	\$50.96	\$55.16	
	6003HOC - Parallel Rigid Hold Open Cush Arm	\$51.37	\$51.37	\$56.52	\$61.16	
•	6004EF - Extended Forearm for Top Jamb	\$27.87	\$27.87	\$30.65	\$33.18	
	6005A - Parallel Rigid Arm	\$44.98	\$44.98	\$49.48	\$53.55	
	6006TA - Slide Track Arm with Hold Open	\$44.98	\$44.98	\$49.48	\$53.55	
P	60DPPA - Mounting Drop Plate Parallel	\$24.23	\$24.23	\$26.65	\$28.84	
· · · · · · · · · · · · · · · · · · ·	60DPST - Mounting Drop Plate Standard	\$24.23	\$24.23	\$26.65	\$28.84	
	60DPTJ - Mounting Drop Plate Top Jamb	\$24.23	\$24.23	\$26.65	\$28.84	
	60CO - Full Cover Only	\$10.90	\$10.90	\$12.00	\$12.98	
	60SCO - Slim Cover Only	\$10.90	\$10.90	\$12.00	\$12.98	
0000	BSS02 - Blade Stop Spacer	\$18.38				
	PAB01 - Parallel Bracket for HO Arm (9 / 8 / 6 Series)	\$13.36	\$13.36	\$13.36	\$15.90	

4400 Series		689	695	693	696	Carton Qty (lbs)
0	44DC - Door Closer	\$88.24	\$88.24	\$97.07	\$105.05	6 Pcs (38lbs)
1/11	1344 - Sex Bolts (4 Pcs)	\$3.56	\$3.56	\$3.56	\$4.24	
N. P.	HFW01 - Flat Wrench Tool for Hold Open Arm	\$15.88				
	4001HO - Hold Open Arm	\$46.59	\$46.59	\$51.23	\$55.46	
	4002C - Parallel Rigid Cush Arm	\$46.33	\$46.33	\$50.96	\$55.16	
	4003HOC - Parallel Rigid Hold Open Cush Arm	\$51.37	\$51.37	\$56.52	\$61.16	
	40DPPA - Mounting Drop Plate Parallel	\$13.70	\$13.70	\$15.07	\$16.31	
·	40DPTJ - Mounting Drop Plate Top Jamb	\$13.70	\$13.70	\$15.07	\$16.31	
	40CO - Cover Only	\$10.92	\$10.92	\$12.00	\$13.00	
600	BSS02 - Blade Stop Spacer	\$18.38				
	PAB02 - Parallel Bracket for HO Arm (4 / 3 / 2 Series)	\$13.36	\$13.36	\$13.36	\$15.90	
40	000 Series	689	695	693	696	Carton Qty (lbs)
1/11	40DC - Door Closer	\$70.67	\$70.67	\$77.73	\$84.13	10 Pcs (55lbs)
1/17	1344 - Sex Bolts (4 Pcs)	\$3.56	\$3.56	\$3.56	\$4.24	
	HFW01 - Flat Wrench Tool for Hold Open Arm	\$15.88				
	4001HO - Hold Open Arm	\$46.59	\$46.59	\$51.23	\$55.46	
· · · · · · · · · · · · · · · · · · ·	40DPPA - Mounting Drop Plate Parallel	\$13.70	\$13.70	\$15.07	\$16.31	
. 4.	40DPTJ - Mounting Drop Plate Top Jamb	\$13.70	\$13.70	\$15.07	\$16.31	
600	40CO - Cover Only	\$10.92	\$10.92	\$12.00	\$13.00	
	PAB02 - Parallel Bracket for HO Arm (4 / 3 / 2 Series)	\$13.36	\$13.36	\$13.36	\$15.90	

30	00 Series	689	695	693	696	Carton Qty (lbs)
0-	30DC - Door Closer	\$53.78	\$53.78	\$59.16	\$64.02	10 Pcs (53lbs)
1/11	1344 - Sex Bolts (4 Pcs)	\$3.56	\$3.56	\$3.56	\$4.24	
No. of the last of	HFW01 - Flat Wrench Tool for Hold Open Arm	\$15.88				
•	3001HO - Hold Open Arm	\$28.62	\$28.62	\$31.47	\$34.07	
0000	30DPPA - Mounting Drop Plate Parallel	\$13.30	\$13.30	\$14.63	\$15.83	
	PAB02 - Parallel Bracket for HO Arm (4 / 3 / 2 Series)	\$13.36	\$13.36	\$13.36	\$15.90	
2000 Series		689	695	693	696	Carton Qty (lbs)
0-	20DC - Door Closer	\$44.07	\$44.07	\$48.48	\$52.46	10 Pcs (46lbs)
1111	1344 - Sex Bolts (4 Pcs)	\$3.56	\$3.56	\$3.56	\$4.24	
0000	20DPPA - Mounting Drop Plate Parallel	\$13.30	\$13.30	\$14.63	\$15.83	
	PAB02 - Parallel Bracket for HO Arm (4 / 3 / 2 Series)	\$13.36	\$13.36	\$13.36	\$15.90	



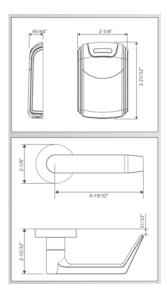
# Advantage Access Control & CitiLoc Access Control

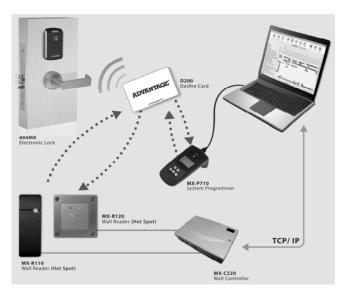
**List Price** 

### **Advantage Access Control**

### List Price EACH

Standard keyway is Schlage C (SCC). Additional keyways are availble with upcharge.

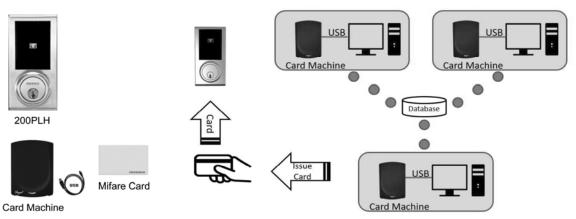




### **CitiLoc Access Control**

### List Price EACH

Standard is KW1 keyway. SCC keyway is available with upcharge.



### **Access Control**

Advantage Access Control	US26D	Carton Qty (lbs)
MX800CT* MX Mortise Lock	\$793.80	4 Pcs (36lbs)
MXP710 Encoder, Software & Laptop Computer	\$7,276.50	
MXID22 Mifare Desfire 2K KeyCard	\$14.23	
MXID20 Mifare Desfire 2K KeyFob	\$14.23	
MXR110 R110 Indoor Wall Reader	\$463.05	
MXR120 R120 Outdoor Wall Reader	\$595.35	
MXC221 C221 Wall Controller	\$1,190.70	
MXP900 P900 NFC Adapter	\$99.23	
PMU000 Lock & User Database Setup	Inquire	
PMT000E Tech Support	Inquire	
PMT000 Training	Inquire	
	*Specify handing (L / F	R)
CitiLoc Access Control	US15	Carton Qty (lbs)
PLH200 PLH Single Cylinder Deadbolt	\$408.96	10 Pcs (36lbs)
PMS001 Encoder, Software & Laptop Computer	\$5,083.05	
PMC001 Mifare Classic 1K KeyCard	\$7.56	
RFK001 Mifare Classic 8K KeyFob	\$7.56	
PMU000 Lock & User Database Setup	Inquire	
PMT000E Tech Support	Inquire	
PMT000 Training	Inquire	



List Price EACH

Keying Charges & Misc Charges are NET PRICED (BOLD, ITALIC, UNDERLINED).

Residential Lock - Latches	US32D	US3	US26	US19	
9045 2-1/4" x 1" Square Corner Face Plate Mortise Dead Latch	\$9.01	\$9.01		\$9.01	
9045R 2-1/4" x 1" Round Corner Face Plate Mortise Dead Latch	\$9.01	\$9.01		\$9.01	
9045C 1" Diameter Drive In Dead Latch	\$9.01	\$9.01			
9071 2-1/4" x 1" Square Corner Face Plate Mortise Dead Latch	\$9.01	\$9.01		\$9.01	
9073 2-1/4" x 1" Round Corner Face Plate Mortise Dead Latch	\$9.01	\$9.01		\$9.01	
9075 1" Diameter Drive In Dead Latch	\$9.01	\$9.01			
G90A3T 2-1/4" x 1" Square Face Plate Mortise Dead Latch			\$13.76	\$15.14	
G90A3R 2-1/4" x 1" Round Face Plate Mortise Dead Latch			\$13.76	\$15.14	
G90A3C 1" Diameter Drive In Dead Latch			\$13.76		
9072* 2-1/4" x 1" Square Corner Face Plate Mortise Spring Latch	\$9.01	\$9.01		\$9.01	
9074* 2-1/4" x 1" Round Corner Face Plate Mortise Spring Latch	\$9.01	\$9.01		\$9.01	
9076* 1" Diameter Drive In Spring Latch	\$9.01	\$9.01			
9091 2-1/4" x 1" Square Face Plate Mortise Deadbolt Latch	\$10.77	\$10.77		\$10.77	
9092 2-1/4" x 1" Round Face Plate Mortise Deadbolt Latch	\$10.77	\$10.77		\$10.77	
9093 1" Diameter Drive In Deadbolt Latch	\$10.77	\$10.77			

<sup>+</sup> UL option is available with upcharge ++ All residential latch is adjustable for 2-3/8" or 2-3/4". Specify lock series when ordering. \* Specify lock series

Residential Lock - Strikes	US32D	US3	US19	US15	US26	US26D
9101 - 1-1/8" x 2-1/4" T Strike	\$1.81	\$1.81				
9102 - 1-3/4" x 2-1/4" Full Lip Square Corner Strike	\$1.81	\$1.81				
9103 - 1-3/4" x 2-1/4" Full Lip Round Corner Strike	\$1.81	\$1.81				
9125 - 1-1/4" x 2-3/4" Adjustable T Strike	\$3.13	\$3.13				\$3.13
9119 - 1-1/4" x 3-5/8" Round Corner Deadbolt Strike	\$4.21	\$4.21	\$4.21			
9119F - 1-7/8" x 3-5/8" Full Lip Round Corner Deadbolt Strike	\$4.41		\$4.41			
9111 - 1-1/8" x 2-3/4" Square Corner Deadbolt Strike	\$1.81	\$1.81	\$1.81			
9112 - 1" x 2-1/4" Square Corner Deadbolt Strike	\$1.81	\$1.81	\$1.81			
9113 - 1" x 2-1/4" Round Corner Deadbolt Strike	\$1.81	\$1.81	\$1.81			
9117 - 1-3/4" x 2-1/4" Full Lip Round Corner Deadbolt Strike	\$1.81	\$1.81	\$1.81			
Particular Association						
Residential Lock - Accessories	US32D	US3	US19			
D924 - Dead Latch Drive In Cap For Lever	\$1.05					
D904 - Dead Latch Drive In Cap For Knob	\$1.05					
D927 - Spring Latch Drive In Cap For Contemporary Lever	\$1.05					
D907 - Spring Latch Drive In Cap For Lever / Knob	\$1.05					
D909 - Deadbolt Latch Drive In Cap	\$1.05					
9782 - 1" x 2-1/4" 4 Way Square Corner Plate	\$1.81	\$1.81	\$1.81			
9783 - 1" x 2-1/4" 4 Way Round Corner Plate	\$1.81	\$1.81	\$1.81			

Commercial Lock - Latches	US26D	US10B
Grade 1		
F9070T - For F Series 2-1/4" x 1-1/8" Face Plate 2-3/4" Mortise Dead Latch	\$29.18	\$29.18
F9070T3 - For F Series 2-1/4" x 1-1/8" Face Plate 2-3/4" Anti Friction Mortise Dead Latch	\$97.02	\$97.02
F9073T - For F Series 2-1/4" x 1-1/8" Face Plate 2-3/4" Mortise Spring Latch (Kick Off)	\$29.18	\$29.18
F9079T - For F Series 2-1/4" x 1-1/8" Face Plate 2-3/4" Mortise Dead Latch (Kick Off)	\$29.18	\$29.18
L9070TA - For LM Series 2-1/4" x 1-1/8" Face Plate 2-3/4" Mortise Deadbolt Latch	\$29.18	\$29.18

Commercial Lock - Latches	US32D	US10B	US3
Grade 2			
E9060T - For E, H, EA & IL Series 2-1/4" x 1" Face Plate 2-3/8" Mortise Dead Latch	\$14.58	\$14.58	\$14.58
E9070T - For E, H, EA & IL Series 2-1/4" x 1-1/8" Face Plate 2-3/4" Mortise Dead Latch	\$14.58	\$14.58	\$14.58
E9063T - For E, H, & EA Series 2-1/4" x 1" Face Plate 2-3/8" Mortise Spring Latch (Kick Off)	\$14.58	\$14.58	\$14.58
E9073T - For E, H, & EA Series 2-1/4" x 1-1/8" Face Plate 2-3/4" Mortise Spring Latch (Kick Off)	\$14.58	\$14.58	\$14.58
E9068T - For IL Series 2-1/4" x 1" Face Plate 2-3/8" Mortise Spring Latch	\$14.58	\$14.58	
E9078T - For IL Series 2-1/4" x 1-1/8" Face Plate 2-3/4" Mortise Spring Latch	\$14.58	\$14.58	
E9069T - For E, H, & EA Series 2-1/4" x 1" Face Plate 2-3/8" Mortise Dead Latch (Kick Off)	\$14.58	\$14.58	
E9079T - For E, H, & EA Series 2-1/4" x 1-1/8" Face Plate 2-3/4" Mortise Dead Latch (Kick Off)	\$14.58	\$14.58	
E9060C - For E, H, & EA Series 2-3/8" Drive In Dead Latch	\$14.58		
E9070C - For E, H, & EA Series 2-3/4" Drive In Dead Latch	\$14.58		
E9063C - For E, H, & EA Series 2-3/8" Drive In Spring Latch (Kick Off)	\$14.58		
E9073C - For E, H, & EA Series 2-3/4" Drive In Spring Latch (Kick Off)	\$14.58		
T90A0T - For RH Series 2-1/4" x 1" Face Plate Adjustable Mortise Dead Latch	\$14.58	\$14.58	
T90A3T - For RH Series 2-1/4" x 1" Face Plate Adjustable Mortise Spring Latch	\$14.58	\$14.58	
L90A0T - For LU Series 2-1/4" x 1" Face Plate Adjustable Mortise Deadbolt Latch	\$14.58	\$14.58	\$14.58

Commercial Lock - Strikes	US32D	US10B	US3	US26		
9109 - 1-1/4" x 4-7/8" ASA Strike	\$6.91	\$6.91	\$6.91	\$6.91		
9106 - 1-1/8" x 2-3/4" T Strike	\$3.13	\$3.13	\$3.13			
9125 - 1-1/4" x 2-3/4" Adjustable T Strike	\$3.13	\$3.13	\$3.13			
9109D - 1-1/4" x 4-7/8" ASA Deadbolt Strike	\$6.91					
9121 - 1-1/8" x 2-3/4" Deadbolt Strike	\$3.13	\$3.13	\$3.13			
9109M - 1-1/4" x 4-7/8" Mortise Lock Strike	\$12.60					
9221 - Wood Frame Reinforcer Package	\$4.85					
Commercial Lock - Accessories	US2G	Black				
D90A0 - Dead Latch Drive In Cap	\$1.81					
D90A3 - Spring Latch Drive In Cap	\$1.81					
1138 - GR1 Extension Tube For 3-3/4" Backset	\$16.11					
1214 - GR1 Extension Tube For 5" Backset	\$17.50					
2138 - GR2 Extension Tube For 3-3/4" Backset	\$7.71					
2214 - GR2 Extension Tube For 5" Backset	\$8.40					
1180 - Latch Front Adapter		\$1.22				
Residential Lock - Cylinders	US26D	US10B				
RKCKW1 - Kwikset Keyway Residential Knob Cylinder	\$13.23	\$13.23				
RLCKW1 - Kwikset Keyway Residential Lever Cylinder	\$13.23	\$13.23				
RDCKW1 - Kwikset Keyway Residential Deadbolt Cylinder	\$13.23	\$13.23				
RKCSCC - Schlage C Keyway Residential Knob Cylinder	\$13.23	\$13.23				
RLCSCC - Schlage C Keyway Residential Lever Cylinder	\$13.23	\$13.23				
RDCSCC - Schlage C Keyway Residential Deadbolt Cylinder	\$13.23	\$13.23				

Commercial Lock - IC Cores	US26D
ICB6A- Best A 6 Pin Small Format IC Core	\$28.63
ICB7A- Best A 7 Pin Small Format IC Core	\$28.63
ICB6F- Best F 6 Pin Small Format IC Core	\$28.63
ICB7F- Best F 7 Pin Small Format IC Core	\$28.63
ICB6TCB- Temp Core 6 Pin - Blue Small Format IC Core	\$28.63
ICB6TCG- Temp Core 6 Pin - Green Small Format IC Core	\$28.63
ICB6TCR- Temp Core 6 Pin - Red Small Format IC Core	\$28.63
ICS6C- Schlage C 6 Pin Large Format IC Core	\$54.58
ICS6E- Schlage E 6 Pin Large Format IC Core	\$54.58

Commercial Lock - Key In Cylinders	US26D
KDCSCC - Schlage C* Key In Deadbolt Cylinder	\$14.55
KDCKW1 - Kwikset* Key In Deadbolt Cylinder	\$14.55
KCSCC - Schlage C* Key In Cylinder	\$14.55
KCKW1- Kwikset* Key In Cylinder	\$14.55
KCARRA - Arrow A Key In Cylinder	\$27.56
KCCOR60 - Corbin 60 Key In Cylinder	\$27.56
KCCORL4 - Corbin L4 Key In Cylinder	\$27.56
KCRUSD1 - Russwin D1 Key In Cylinder	\$27.56
KCSARLA - Sargent LA Key In Cylinder	\$27.56
KCSARLALD - Sargent LA~LD Key In Cylinder	\$27.56
KCSARRA - Sargent RA Key In Cylinder	\$27.56
KCSCE - Schlage E* Key In Cylinder	\$27.56
KCSCF - Schlage F* Key In Cylinder	\$27.56
KCSCCK - Schlage C~K* Key In Cylinder	\$27.56
KCWEIE - Weiser E Key In Cylinder	\$27.56
KCYAL8 - Yale 8 Key In Cylinder	\$27.56
KCYALGA - Yale GA Key In Cylinder	\$27.56

<sup>\*</sup> PHG can provide keying for these keyways. All other keyways come standard 0 bitted.

Commercial Lock - Rim Cylinders	US26D	US10B
RC118SCC - Schlage C* Rim Cylinder	\$29.24	\$29.24
RC118KW1- Kwikset* Rim Cylinder	\$29.24	\$29.24
RC118ICB - SFIC (Less Core)* Rim Cylinder	\$35.93	\$35.93
RC118ICS - LFIC (Less Core)* Rim Cylinder	\$35.93	\$35.93
RC118ARRA - Arrow A Rim Cylinder	\$34.18	
RC118COR60 - Corbin 60 Rim Cylinder	\$34.18	
RC118CORL4 - Corbin L4 Rim Cylinder	\$34.18	
RC118RUSD1 - Russwin D1 Rim Cylinder	\$34.18	
RC118SARLA - Sargent LA Rim Cylinder	\$34.18	
RC118SARLALD - Sargent LA~LD Rim Cylinder	\$34.18	
RC118SARRA - Sargent RA Rim Cylinder	\$34.18	
RC118SCE - Schlage E* Rim Cylinder	\$34.18	
RC118SCF - Schlage F* Rim Cylinder	\$34.18	
RC118SCCK - Schlage C~K* Rim Cylinder	\$34.18	
RC118WEIE - Weiser E Rim Cylinder	\$34.18	
RC118YAL8 - Yale 8 Rim Cylinder	\$34.18	
RC118YALGA - Yale GA Rim Cylinder	\$34.18	

<sup>\*</sup> PHG can provide keying for these keyways. All other keyways come standard 0 bitted.

Commercial Lock - Mortise Cylinders	US26D	US10B	
MC118SCC - Schlage C* 1-1/8" Mortise Cylinder	\$26.64	\$26.64	
MC114SCC - Schlage C* 1-1/4" Mortise Cylinder	\$27.73	\$27.73	
MC118KW1- Kwikset* 1-1/8" Mortise Cylinder	\$26.64	\$26.64	
MC114KW1- Kwikset* 1-1/4" Mortise Cylinder	\$27.73	\$27.73	
MC114ICB - SFIC (Less Core)** 1-1/4" Mortise Cylinder	\$35.93	\$35.93	
MC138ICB - SFIC (Less Core)** 1-3/8" Mortise Cylinder	\$35.93	\$35.93	
MC112ICS - LFIC (Less Core)** 1-1/2" Mortise Cylinder	\$35.93	\$35.93	
MC118TT- Thumb Turn 1-1/8" Mortise Cylinder	\$21.66	\$21.66	
MC100TT- Thumb Turn 1" Mortise Cylinder	\$20.57	\$20.57	
MC118D- Dummy 1-1/8" Mortise Cylinder	\$20.57	\$20.57	
MC114ARRA - Arrow A 1-1/4" Mortise Cylinder	\$34.18		
MC114COR60 - Corbin 60 1-1/4" Mortise Cylinder	\$34.18		
MC114CORL4 - Corbin L4 1-1/4" Mortise Cylinder	\$34.18		

MC114RUSD1 - Russwin D1 1-1/4" Mortise Cylinder	\$34.18
MC114SARLA - Sargent LA 1-1/4" Mortise Cylinder	\$34.18
MC114SARLALD - Sargent LA~LD 1-1/4" Mortise Cylinder	\$34.18
MC114SARRA - Sargent RA 1-1/4" Mortise Cylinder	\$34.18
MC114SCE - Schlage E* 1-1/4" Mortise Cylinder	\$34.18
MC114SCF - Schlage F* 1-1/4" Mortise Cylinder	\$34.18
MC114SCCK - Schlage C~K* 1-1/4" Mortise Cylinder	\$34.18
MC114WEIE - Weiser E 1-1/4" Mortise Cylinder	\$34.18
MC114YAL8 - Yale 8 1-1/4" Mortise Cylinder	\$34.18
MC114YALGA - Yale GA 1-1/4" Mortise Cylinder	\$34.18

<sup>\*</sup> PHG can provide keying for these keyways. All other keyways come standard 0 bitted. \*\* Specify function (Classroom / Night Latch)

Commercial Lock - Mortise Cylinders Parts	US26D	US10B	
CR2 - 2 Sided Reversible Collar	\$12.98	\$13.59	
C10 - 24/64" Collar	\$12.98	\$13.59	
C13 - 1/2" Collar	\$15.16	\$15.77	
C16 - 5/8" Collar	\$17.35	\$17.94	
C20 - 13/16" Collar	\$20.01	\$20.62	

### Keying Kits, Key Blanks & Parts

9301K - Keying Kit - KW	\$100.52		
9301S - Keying Kit - SC	\$100.52		
KBKW1C - Key Blank - Kwikset CitiLoc Key Bow	\$2.06		
KBKW1E - Key Blank - Kwikset EZ Set Key Bow	\$2.06		
KBSCC5 - Key Blank - Schlage 5 Pin	\$2.06		
KBSCC6 - Key Blank - Schlage 6 Pin	\$3.64		
KBICB6A - Key Blank - SFIC A 6 Pin	\$5.46		
KBICB6F - Key Blank - SFIC F 6 Pin	\$5.46		
KBICB7A - Key Blank - SFIC A 7 Pin	\$5.46		
KBICB7F - Key Blank - SFIC F 7 Pin	\$5.46		
KBICSC - Key Blank - LFIC Schlage C	\$5.46		
MMPKW <u>xx</u> - Master Middle Pin - KW*	\$22.23		
TBPKW <u>xx</u> - Tumbler Bottom Pin - KW*	\$22.23		
MMPSC <u>xx</u> - Master Middle Pin - SC*	\$22.23		
TBPSC <u>xx</u> - Tumbler Bottom Pin - SC*	\$22.23		
UTP - Universal Top Pin	\$22.23		
CB - Construction Ball	\$22.23		
	* Need to specify	oin number	

## Keying Charge - <u>NET PRICED</u>

920013 - Keyway Substitute Upcharge	<u>\$1.65</u>
Keying Only	
KA0010 - Key Alike	<u>\$2.20</u>
KA0020 - Master Keying (includes KA)	<u>\$3.05</u>
KA0030 - Construction Master Keying (includes MK & KA)	<u>\$3.05</u>
KA0040 - Construction Keying (includes MK & KA)	<u>\$3.05</u>
KA0035 - Grand Master Keying (includes MK & KA)	<u>\$4.40</u>
KA0050 - Common Keying (includes MK & KA)	<u>\$4.40</u>
KA0036 - Great Grand Master Keying (includes GMK, MK & KA)	<u>\$5.80</u>

<sup>\*</sup> Need to specify pin number ++ Pins and construction balls are 100 pcs per bag

### Keying with 2 Keys Per Lock

KA2010 - Key Alike \$4.40

KA2020 - Master Keying <u>\$5.80</u>

(includes KA)

KA2030 - Construction Master Keying \$5.80

(includes MK & KA)

KA2040 - Construction Keying \$5.80

(includes MK & KA)

KA2035 - Grand Master Keying \$8.80

(includes MK & KA)

KA2050 - Common Keying \$8.80 (includes MK & KA)

KA2036 - Great Grand Master Keying

\$11.55 (includes GMK, MK & KA)

### IC Core Keying with 2 Unit Keys & 1 Control Key

KA3010 - Key Alike \$5.80

KA3020 - Master Keying \$8.80

(includes KA)

KA3030 - Construction Master Keying (includes MK & KA) \$8.80

KA3040 - Construction Keying \$8.80

(includes MK & KA)

KA3035 - Grand Master Keying \$11.55

(includes MK & KA)

KA3050 - Common Keying <u>\$11.55</u>

(includes MK & KA)

KA3036 - Great Grand Master Keying \$14.30

(includes GMK, MK & KA)

### Misc Keying Charge

CK0000 - Cut Key Charge \$1.40

ICK0000 - IC Core Cut Key Charge \$2.75

ST1202 - Key / Cylinder Stamping \$2.20

### Misc Charges - <u>NET PRICED</u>

291203 - Door Knocker Engraving Charge (per door knocker)	<u>\$11.55</u>
791001 - Lead Line for Mortise Lock	<u>\$109.45</u>
791111 - Tactile Option for F, E, H & M Series Locks	<u>\$18.70</u>
920000 - Split Finish Surcharge for Residential Handleset	<u>\$6.60</u>
920001 - Split Finish Surcharge for Residential Lever, Knob or Deadbolt	<u>\$4.40</u>
920003 - UL Latch Surcharge for Residential Lock (per latch)	<u>\$2.20</u>
920004 - Surcharge to Add On 9119 Strike for Deadbolt	<u>\$1.65</u>
920010 - Interior Standard Lever Substitute for Residential Handleset	<u>\$1.65</u>
920011 - Interior Contemporary Lever Substitute for Residential Handleset	<u>\$30.00</u>
920009 - Interior Contemporary Trim Set for Residential Handleset	<u>\$30.00</u>
920020 - Lever Substitute Surcharge for IS/IQ/IP Series Interconnected Lock (Each Side)	<u>\$4.40</u>
920021 - Schlage 6 Pin Housing Surcharge for IS/IQ/IP Series Interconnected Lock	<u>\$8.80</u>
109001 - Spring Hinge Tension Pin	<u>\$0.30</u>
781100 - Dust Cover for ASA Strike	<u>\$1.20</u>
288880 - Dust Box for Lock (specify series)	<u>\$1.20</u>
288880 - Dust Box for Deadbolt (specify series)	<u>\$1.20</u>
920015H - 2" ~ 2-1/4" Extension Kit for Residential Handleset	<u>\$5.50</u>
920015 - 2" ~ 2-1/4" Extension Kit for Residential Lock	<u>\$3.30</u>
920016D - 2" ~ 2-1/4" Extension Kit for LM/LU Series Deadbolt	<u>\$5.80</u>
920017 - Tailpiece Removing Tool for B Series Deadbolt	<u>\$5.80</u>
620017 - Tailpiece Removing Tool for T Series Deadbolt	<u>\$5.80</u>

<u>\$0.30</u>	920018P - Emergency Key for Privacy or Indicator Lock (specify series)
<u>\$2.50</u>	LFICTP - Tailpiece for LFIC IC Core
<u>\$1.65</u>	SFICTP - Tailpiece for SFIC IC Core
<u>\$1.65</u>	MCCSTD - STD Mortise Cylinder Cam Only (Specify Cam Style)
<u>\$1.65</u>	MCCSFIC - SFIC Mortise Cylinder Cam Only (Specify Function)
<u>\$1.65</u>	MCCLFIC - LFIC Mortise Cylinder Cam Only (Specify Function)
\$0.55	693300 - Set Screw for Cam Locking

San Diego Distribution Center Chicago Distribution Center 6590 Top Gun St. 3687 Darlene Court San Diego, CA. 92121 Aurora, IL. 60504 Atlanta Distribution Center Dallas Distribution Center 2611 Irving Blvd. 422 Thornton Rd. #105 Lithia Springs, GA. 30122 Dallas, TX. 75207 www.philadelphiahardware.com