# Solutions for network closets and server rooms

The most manageable, most adaptable infrastructure for small IT environments



Integrating management into our product solutions, APC™ by Schneider Electric™ provides the answer to your customers rising energy costs and lack of on-site resources.

Our highly manageable power infrastructure allows energy usage monitoring, outlet control, and automation, and we keep installation costs down with our ready-to-install, easy-to-configure products, making our solutions truly "plug and play."



# Table of contents

NetShelter™ SX solutions	Page 3
NetShelter cable management	Page 7
Shelves and mounting hardware	Page 10
Rack components	Page 11
Open frame racks	Page 12
NetShelter CX	Page 14
Specialty enclosures	Page 16
Rack cooling and airflow management	Page 16
Rack power distribution	Page 18
NetBotz <sup>™</sup> security and environmental monitoring	Page 22
Software	Page 24
LCD monitors and KVM switches	Page 26
Smart-UPS <sup>™</sup>	Page 27
Symmetra <sup>™</sup>	Page 34
Online resources and more	Page 36

### NetShelter SX enclosure features

#### More standard features for faster installation

#### Cable access roof

- Eight cable entry slots
- Toolless mounting of overhead cable trough system
- Snap-in mounting to allow easy roof removal and installation with cables in place



#### Integrated baying brackets

- Pre-installed on frame front and back
- Spacing options at 24 in. or 600 mm
- Bays with other APC power and cooling products

#### 3 Pre-installed levelling feet and castors

- Easily adjustable levelling from top down
- · Castors standard on all enclosures

# Toolless, zero-U accessory channel

- Toollessly mount Rack PDUs
- Toollessly mount vertical cable organizers



# Easily adjustable vertical mounting rails

- Simple screw and cam engagement
- Captive screws no loose hardware
- Easy visual alignment for quick adjustment
- Adjust in .25 in. increments through enclosure
- Hole cutouts for 0U installation (AR8469) of APC Data Distribution Cable (DDC) accessories

### 6 Half-height side panels

- Easy and safe handling
- Quick release latch
- Lockable same key as doors
- Enclosure width remains the same with or without sides attached





#### Other standard features include:

- Integrated electrical bonding of sides, doors, roof, and rails to frame
- Ventilated front and rear doors
- Split-rear ventilated rear doors for better clearance in hot aisle
- Numbered U positions front and back
- Open bottom for unobstructed under floor access
- 3,000 lb. (1,365 kg) static load, 2,250 lb. (1,025 kg) dynamic (rolling) load
- UL Listed
- Energy Information Administration (EIA)/ECA-310-E compliant

### NetShelter SX enclosure and selection

#### Applications for height

24U Enclosures - Remote offices and small spaces

42U Enclosures - Standard height used globally, designed to fit through standard doorways

45U Enclosures - Enclosures with additional U-spaces for environments that standardize on a 45U 7 ft. enclosure height

48U Enclosures - More U-spaces for more equipment in the same footprint



#### Applications for width

24 in. (600 mm) wide enclosures are the standard for most server applications. For higher densities a deeper enclosure may be required

30 in. (750 mm) wide enclosures offer more space for high-capacity cable management and power distribution. Typically wider enclosures are used for networking applications, but the extra side space is often requested in blade sever applications



#### Applications for depth

32.5 in. (825 mm) is the preferred depth for AV equipment

42 in. (1,070 mm) is the standard depth and meets most low to medium density applications

The 47.5 in. (1,200 mm) NetShelter has double the toolless mounting locations for more Rack PDU and cable management options (excluding AR3x4x enclosures)

The 47 – 48 in. (1,195 – 1,220 mm) depth enclosures are becoming the new standard because of increasing server depth crowding cable and power space



NetShelter SKU	Height	Width	Depth	Application
AR3100	42U	600 mm (24 in.)	1,070 mm (42 in.)	Low-medium density servers
AR3107	48U	600 mm (24 in.)	1,070 mm (42 in.)	Low-medium density servers
AR3150	42U	750 mm (30 in.)	1,070 mm (42 in.)	Networking and blade applications
AR3157	48U	750 mm (30 in.)	1,070 mm (42 in.)	Networking and blade applications
AR3300	42U	600 mm (24 in.)	1,200 mm (47.5 in.)	Medium-high density servers
AR3307	48U	600 mm (24 in.)	1,200 mm (47.5 in.)	Medium-high density servers
AR3350	42U	750 mm (30 in.)	1,200 mm (47.5 in.)	High density networking and blade applications
AR3357	48U	750 mm (30 in.)	1,200 mm (47.5 in.)	Networking and blade applications
AR3140	42U	750 mm (30 in.)	1,070 mm (42 in.)	High-density networking
AR3340	42U	750 mm (30 in.)	1,200 mm (47.5 in.)	Very high-density networking
AR3347	48U	750 mm (30 in.)	1,200 mm (47.5 in.)	Very high-density networking
AR3200	42U	600 mm (24 in.)	1,070 mm (42 in.)	2 x 20U compartments for colocation
AR3104	24U	600 mm (24 in.)	1,070 mm (42 in.)	Remote server applications
AR3810	42U	600 mm (24 in.)	825 mm (32.5 in.)	Audiovisual applications
AR3812	42U	600 mm (24 in.)	825 mm (32.5 in.)	Audiovisual applications
AR3814	24U	600 mm (24 in.)	825 mm (32.5 in.)	Audiovisual applications

# NetShelter SX networking enclosure

Optimized NetShelter SX design for enhanced networking application support and a superior solution for side airflow Cisco Nexus® 7018, Catalyst®, and MDS networking switches

#### Cable access roof

- Extra large cable access slots for high-density cabling and brush strips for air containment
- Two spring-loaded pins allow for easy roof removal and installation with cables in place

#### Networking-style mounting rails

- Easily align rails that adjust in .25 in. increments
- Left vertical mounting rail contains additional cable channel
- Rail position preset to accommodate Cisco switches and cable management

#### Pre-installed vertical cable managers

- Front vertical mounting rails feature pre-installed single-sided vertical cable managers
- Smooth plastic fingers provide proper bend radius for cables

#### Vertical mounting rails for side-to-side airflow

 Front right vertical mounting rail open for improved side airflow











AR3140 - 42U x 30 in. W x 42 in. D AR3340 - 42U x 30 in. W x 47.5 in. D AR3347 - 48U x 30 in. W x 47.5 in. D

# Side airflow cooling

Support cooling for small and large networking switches mounted within an enclosure

- Side airflow solution (AR7742/AR7747) for Cisco Nexus 7018
- Side airflow duct kit (AR7715) mounts inside 30 in. (750 mm) wide enclosures for Cisco 6509, 6513, 9509, 9513, and 9500 series switches
- Directs cool air at the front of the enclosure directly and predictably to the intake at the side of side airflow switches
- Consists of two duct assemblies that act as diverters, utilizing the existing fan power of the switch
- Systems of baffles are located throughout the enclosure to mitigate exhaust air from recirculating back into the air intake



AR3340 Networking enclosure and AR7742 side airflow solution for Nexus 7018

### **Toolless accessories**

#### Vertical cable management

APC specializes in toolless install accessories by the use of the zero-U channels located in the rear of every NetShelter SX enclosure

#### 1 Vertical 0U accessory channels

- Allows toolless mounting of vertical Rack PDUs
- Toolless mount vertical cable organizers
- Additional vertical OU accessory channels:
  - AR7502 Vertical OU accessory channel, 42U, gty. 2
- AR7552 Vertical OU accessory channel, 45U, gty. 2
- AR7572 Vertical OU accessory channel, 48U, qty. 2
- AR7511 Narrow vertical OU accessory channel, 42U
- AR7505 Vertical cable organizer, center rear mount

# 2 AR8442 - Vertical cable organizer, eight cable rings, zero U

- Supports 35 to 55 CAT 6/CAT 6A data cables
- Mounts toollessly on the vertical OU accessory channel

#### AR8443A - Vertical fiber organizer

- Installs toollessly
- Takes up one bay of channel
- Fiber spool only kit available (AR8444)

#### AR8457 - Data distribution 0U SX panel

- Installs toollessly
- Takes up one bay of channel
- Toollessly mount up to four DDC cable heads, 24 ports for rack-to-rack connections

# AR7710 - Cable containment brackets with Rack PDU mounting

- Low profile vertical cable management
- Support 60 to 90 CAT 6/CAT 6A data cables
- Mount toollessly on the vertical OU accessory channel

#### 6 AR7711 - Zero-U accessory bracket

- Mount Rack PDUs in rear facing orientation
- Support third party accessories in numerous mounting configurations
- Mount 1U or 2U patch panels or other networking accessories


#### AR8621 - Hook-and-loop cable managers, qty. 10

- Mount toollessly on the vertical OU accessory channel
- Secure and bundle cables with hook-and-loop ties





AR8442



# NetShelter SX cable management

#### Server and networking applications

As the number of IT components within each rack enclosure continues to increase, so do the number of power and data cables. APC by Schneider Electric offers a large selection of vertical and horizontal cable managers to address today's cable routing demands. From toolless-install ring-style managers for server applications to high-density finger-type managers for supporting patching and switches, APC by Schneider Electric is a leader in innovative, application-driven solutions. Our unique overhead cable management system turns the top of the enclosure into a cable tray eliminating the need to use space under a raised floor and permitting better organization in non-raised floor environments.

APC by Schneider Electric has a strong history supporting the server applications in data centers around the world. The innovative, toolless, snap-in accessories have become the benchmark for server cable management.





High-capacity cable managers can be used to support fiber and copper cable bundles.

- 1 AR7580 High-capacity vertical cable manager for NetShelter SX 30 in. (750 mm) wide enclosures (AR3x5x), supports 190 to 250 CAT 6A/CAT 6 data cables per section. 190 CAT 6A (.25 in. .30 in. dia.) per channel section. Each kit covers one corner of the enclosure
- Hinged covers for AR7580 vertical cable managers
- Fiber slack spools for mounting to the vertical mounting rails of NetShelter SX 30 in. (750 mm) wide enclosures (AR3x5x)









AR3150 with wide vertical mounting rails shown

### NetShelter SX cable management

#### Horizontal cable managers

#### Finger-type horizontal cable managers

Cable managers for patching and crossover applications featuring smooth radius plastic fingers that protect the cable from kinking and binding. Hinged, snap-on covers provide a clean look and retain large cable bundles. Cable managers with 6 in. fingers include hardware for double-sided configurations with two units.

- AR8602 1U horizontal cable manager with 4 in. fingers and snap-on cover
- AR8600 2U horizontal cable manager with 4 in. fingers and snap-on cover
- AR8601 2U double-sided horizontal cable manager with 4 in. fingers and snap-on covers
- AR8612 1U horizontal cable manager with 6 in. fingers and snap-on cover
- AR8606 2U horizontal cable manager with 6 in. fingers and snap-on cover
- AR8603A 2U horizontal cable manager with 6 in. fingers, snap-on cover, rear cable pass-through holes, and slots for AR8008BLK/AR8016ABLK horizontal cable channel
- AR8605 3U horizontal cable manager with 6 in. fingers, snap-on cover, rear cable pass-through holes, and cable channel slots



Economical cable managers for patching applications featuring various configurations to meet specific needs

- AR8425A 1U horizontal cable manager with four rings
- AR8426A 2U horizontal cable manager with four rings
- AR8428 2U horizontal cable manager with four rings and pass-through holes
- AR8427A 2U horizontal cable manager with multiple rings and small cable retainers
- AR8113A Cable management rings (qty. 5 large, 5 small)
- AR7707 Cable management rings 8 in. deep for 30 in. wide enclosures (AR3x5x), qty. 8

#### Horizontal cable management accessories

- AR8429 1U cable pass-through manager with brush strip
- AR8129 Cable management arm for use with sliding shelves
- AR8008BLK Horizontal cable side channel (18 to 30 in. adjustment) for routing cable front-to-back between the standard wide rack mounting rails or AR8603 and AR8428 horizontal cable managers
- AR8016ABLK Horizontal cable side channel (10 to 18 in. adjustment) for routing cable front-to-back between the standard wide rack mounting rails or AR8603 and AR8428 horizontal cable manager
- AR7706 Mounting rail brush strips for 30 in. wide enclosures (AR3x5x), qty. 6







### NetShelter SX cable management

#### Overhead cable troughs and partitions

- NetShelter enclosures feature the ability to integrate a system of troughs and partitions for routing power and data cable across the top of the enclosures
- Troughs and partitions reduce the need for expensive suspended cable tray systems
- Troughs and partitions install toollessly with snap-in tabs and have standard attachment points for cable ladder systems
- For information on other troughs and partitions not shown here see the APC website

#### Power cable trough

- Supports power distribution cables
- Provides separation from data cables
- Data cables pass through underneath to front partitioned area
- AR8561 Cable trough, 24 in. enclosures
- AR8571 Cable trough, 30 in. enclosures

#### Pass-through data cable partition

- Partitions the top of the enclosure into cable routing areas
- Pass-through hole provides cable access into multiple cable areas
- AR8163ABLK Pass-through data partition, 24 in. enclosures
- AR8173BLK Pass-through data partition, 30 in. enclosures

### Solid data cable partition

- Partitions the top of the enclosure into cable routing areas
- Solid face provides clean appearance at the front of the enclosure
- AR8162ABLK Solid data partition, 24 in. enclosures
- AR8172BLK Solid data partition, 30 in. enclosures







#### Cable ladders and accessories

Cable ladders and attachment kits for routing power and data cabling overhead from rack to rack



Cable ladders and attachment kits	SKU	Ladder accessories	SKU
Cable Ladder 6 in. (AR8164AKIT 6 in. ladder with attach kit)	AR8164ABLK	Ladder Corner Clamp	AR8461
Cable Ladder 12 in. (AR8165AKIT 12 in. ladder with attach kit)	AR8165ABLK	Ladder Angle Clamp	AR8462
Alternate mounting - Ladder to Power Troughs	AR8576	Ladder Stacking	AR8463
Alternate mounting - Ladder to Data Partitions	AR8177BLK	Ladder Wall Termination	AR8465
Ladder to NetShelter SX Roof	AR8168BLK	Ladder Clamp Kit	AR8169
Ladder Elevation Bracket	AR8186		
Ladder to Two-post Rack	AR8460		

# Shelves and mounting hardware

# Mounting accessories to aid in the installation of IT equipment and secure racks into position


#### **Shelving**

Fixed and sliding shelves to enable the mounting of tower units, monitors, and other equipment into the rack environment

- AR8105BLK Fixed shelf 50 lb. (22.7 kg)
- AR8122BLK Fixed shelf 250 lb. (114 kg)
- AR8123BLK Sliding shelf 100 lb. (45.5 kg)
- AR8128BLK Sliding shelf 200 lb. (91 kg)
- AR8422 Double side fixed shelf for two-post rack
- AR8126ABLK 17 in. Sliding keyboard shelf
- AR8127BLK 19 in. Sliding rotating keyboard shelf
- AR8006A Misc. equipment support rails for 24 in. wide enclosure



AR8105BLK



AR8122BLK



AR8128BLK



AR8422



AR8126ABLK/AR8127BLK



AR8006A

#### Bolt-down and stabilization

Stabilization plates and hardware to prevent tip-over in standalone rack applications and meet specific anchoring requirements

- AR7701 NetShelter SX bolt-down kit meets IBC seismic requirements
- AR7700 NetShelter SX stabilization plate to prevent tipping when sliding out equipment



AR7701



AR7700

#### Miscellaneous mounting brackets

Variety of mounting brackets for mounting IT equipment

- AR7711 Zero-U multi-purpose accessory mounting bracket for side mounting of 1U/2U products and Rack PDUs
- AR8150BLK 23 to 19 in. mounting adapter brackets for use with AR7510 23 in. EIA mounting rails



AR7711




AR8150BLK

#### Hardware kits

Available for additional hardware needs or to accommodate equipment mounted in varying mounting options

- AR8100 M6 Cage nuts and screws, qty. 32
- AR8400 #12-24 screws, qty. 100
- AR8005 #10-32 cage nuts, qty. 36



AR8100

# Rack components

#### Replacement doors, side panels, roofs

Standard doors, side panels, and roofs are available for all enclosure sizes. Check the enclosure product page options tab on www.apc.com for a list of these rack components.







#### Specialty roofs, side panels and accessories

- AR7252 Networking roof for high-density cabling 30 in. (750 mm) wide x 42 in. (1,070 mm) deep
- AR7716 Networking roof for high-density cabling 30 in. (750 mm) wide x
   42 in. (1,070 mm) deep
- AR7215 NetShelter AV enclosure top mount conduit access adapter
- AR7209 Open roof support bridge for overhead troughs and partitions
- AR7305A NetShelter SX pass-through side panel 42U x 42 in. deep
- AR7313 NetShelter SX pass-through side panel 42U x 47.5 in. deep
- AR7315 NetShelter SX pass-through side panel 45U x 42 in. deep
- AR7316 NetShelter SX pass-through side panel 45U x 47.5 in. deep
- AR7375 NetShelter SX pass-through side panel 48U x 42 in. deep
- AR7314 NetShelter SX pass-through side panel 48U x 47.5 in. deep
- AR7714 Replacement snap-in brush strips for SX roofs
- ACF501 Roof fan for 24 in. wide x 42 in. deep enclosures, 120 VAC
- ACF502 Roof fan for 24 in. wide x 42 in. deep enclosures, 208 230 VAC
- ACF503 Roof fan for 30 in. wide x 42 in. deep enclosures, 120 VAC
- ACF504 Roof fan for 30 in. wide x 42 in. deep enclosures, 208 230 VAC
- ACF505 Roof fan for NetShelter AV 24 in. wide x 32.5 in. deep, 115 VAC
- AR8132A Combination lock handle for NetShelter SX enclosures, qty. 2



#### Rails

#### Mounting rails

Vertical EIA rail mounting kits for different widths and depths

• AR7510 - 23 in. (585 mm) EIA mounting rails for 42U x 30 in. (750 mm) wide enclosures

AR7510



#### Recessed rail kits

Intermediate mounting rails for supporting shallow depth equipment

- AR7503 42U x 24 in. (600 mm) wide
- AR7504 48U x 24 in. (600 mm) wide
- AR7508 42U x 30 in. (750 mm) wide
- AR7578 48U x 30 in. (750 mm) wide







AR7305A

# Open frame racks

#### Vertical cable management

#### NetShelter two- and four-post open frame racks

The NetShelter two- and four-post open frame racks offer a quality solution for the economical installation of rack-mountable equipment, where security at the individual rack level is not required. Open frame racks provide unobstructed airflow and fast, easy access to installed equipment, and can be paired with high-density vertical cable managers for maximum cable volume. The two-post rack offers cost conscious customers a simple solution for supporting networking equipment and patching applications. The four-post offers more strength and features for supporting servers and networking equipment. Recent improvements to the four-post racks increase cable management options and flexibility.

# Performance, high-capacity, finger-type vertical cable managers

- Fits two- and four-post open frame racks
- Slam-to-latch full length door opens to left or right
- Cable management backplate or midspan bracket for toollessly mounting cable management accessories and Rack PDUs
- AR8615 6 in. (152 mm) wide, single-sided
- AR8625 6 in. (152 mm) wide, double-sided
- AR8635 10 in. (253 mm) wide, single-sided
- AR8645 10 in. (253 mm) wide, single-sided
- AR8665 12 in. (304 mm) wide, single-sided
- AR8675 12 in. (304 mm) wide, double-sided



AR8615/AR8625



AR8440A/AR8441A

#### Channel-type vertical cable managers

- AR8440A 3 in. (91 mm) wide, black
- AR8441A 6 in. (152 mm) wide, black



#### Two-post rack

- Self squaring design
- 45U mounting spaces 84 in. (2,136 mm) tall
- Black finish
- 6061-T6 Structural grade aluminum
- Weight capacity (static load) 750.00 lbs. (340.19 kg)

#### Four-post rack

- Threaded #12-24 holes (AR204A)
- Square holes for cage nuts and server mounts (AR203A)
- New design for easier assembly
- Steel construction
- 44U mounting spaces 84 in. (2,136 mm) tall
- Black finish
- Multiple toolless mounting points for hook-and-loop fasteners
- Multi-position Rack PDU mounting bracket
- Reversible stabilization plates
- Grounding inserts
- Weight capacity (static load) 2,000.00 lb. (909 kg)





# Open frame racks

#### **Applications**

- 1 AR8444 Cable slack spools
  - Toollessly mounts on back panel
  - Provides smooth radius support for cable slack



- 2 AR8621 Toolless hook and loop cable managers
  - 18 in. (457 mm) straps for large data cable bundles
  - Various mounting positions on back panel of vertical cable managers



- 3 AR8680 Cable divider/organizer
  - For creating multiple cable pathways within vertical cable managers
  - Includes tie-off features for securing cabling using toolless hook-and-loop cable managers (AR8621)





- 4 Vertical Rack PDUs and patching
  - Cable management backplate (single-sided) or midspan brackets (double-sided) allow:
    - Toollesslly mount, front or rear, multiple vertical Rack PDUs
    - 19 in. (483 mm) patch panels can be installed vertically (double-sided only)

### Accessories

#### AR8652 - Rack PDU mounting bracket

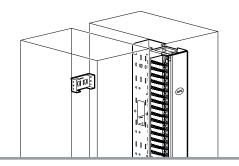
- Mounts on sides as a spacer when using vertical cable managers between two racks
- Mounts on face of vertical rails, perpendicular, for single rack applications
- Designed to toollessly mount APC Rack PDUs

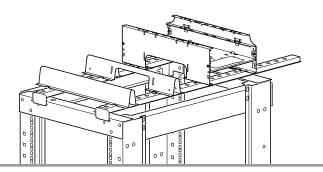


#### AR8450A - Trough and partition adapter

• Provides mounting locations for APC overhead trough and partition cable management system







#### NetShelter CX enclosure

# Soundproofed "Server room in a box" which allows for IT deployment wherever and whenever it is needed

Conveniently deploy servers and networking equipment in a quiet, ventilated, secure, and office-ready cabinet. The NetShelter CX is a cost-effective alternative for when there is no space, budget, or time for a traditional server room or wiring closet.



#### **NetShelter CX features**

#### Cable management

Full height vertical cable trays, front, middle, and rear of all units

#### Composite wood structure

Composite structure with acoustic foam lining keeps hardware quiet and secure

#### Integrated fan module

Each unit is outfitted with fan module providing up to 3.6 kW thermal capacity

#### Zero-U Rack PDU

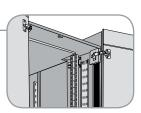
Each unit includes a Basic Rack PDU (AP9567) pre-installed, providing 13 available outlets with AR4018, 12 with AR4024, and 11 with AR4038

#### Cable egress

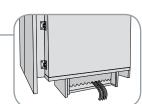
Cable egress provides discrete and quiet exit of up to 400 CAT5/6 cables

#### Castors

Each unit sits on four castors, two swivel and two fixed, for ease of deployment and mobility







#### Standard features

Floor space requirements: Enclosures are designed to be placed directly against a wall. Clearance of 200 mm/8 in. on both sides of the cabinet is essential for normal operation

**Cooling system:** One ultra-low-noise exhaust fan module 1.2 kW maximum recommended total thermal load (or 4,100 BTU/hr.). One module with AR4018, two with AR4024, and three with AR4038

Noise reduction: 18.5 dB broadband noise reduction, measured 39 in. (1.0 m) in front of the enclosure (HP® and Dell® servers were used as noise source in noise reduction measurements)

#### Mobility:

- Four heavy-duty castor-type wheels
- Front wheels have 360° rotation for maneuverability — rear wheels have fixed front-to-back motion for stability

#### Rear and side access:

- Detachable rear side panels, left and right, for equipment installation and maintenance access
- Detachable rear fan modules gives completely open rear rack access

**Cable management:** 3 in. (75 mm) width full-height vertical 0U accessory channels located on each side at the front, middle, and rear of the rack

Grounding: All equipment installed within a NetShelter CX should have conventional grounding via power cables, but unlike conventional metal-case cabinets, the NetShelter CX has no requirement for additional grounding in the form of ground strapping or pipe earthing, etc. The enclosure shell is constructed entirely from non-conductive materials and the rack is completely isolated from outside contact

Door locking: Key operated lock

#### NetShelter CX accessories - 18, 24, 38U

- AR4601 Bolt-down kit two L-shaped brackets secure the enclosure to the floor.
- AR4701 Dust Filter pack for 18 and 24U.
   Increases the Ingress Protection Rating (IP) from IP44 to IP54 and reduces the risk of dust related equipment issues.
- AR4702 Dust filter pack for 38U. Includes filters for bottom and top of enclosure air intake holes.

#### NetShelter CX accessories - Mini

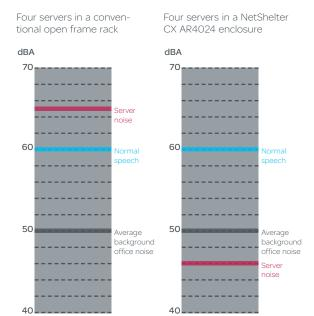
- AR4000MV12U 12U Vertical Mounting Rail Kit for NetShelter CX Mini. Converts basic enclosure to a 12U rack enclosure.
- AR4000MV-FR Fixed rail kit for NetShelter CX Mini provides two horizontal mounting ledges for equipment placement. Must be used with AR4000MV12U vertical mounting rail kit.
- AR4601 Bolt-down kit two L-shaped brackets secure the enclosure to the floor.





#### Soundproofing

The NetShelter CX achieves 18.5 decibels of noise reduction. In real terms that means it is quiet enough to put in the open office and even quiet enough to sit next to it.



# NetShelter CX Mini enclosure

The CX "Mini" is a purpose built tower-server enclosure aimed at small, non-IT spaces such as Home Office, School, AV, Small Office, and Remote Office environments.

#### **NetShelter CX Mini features**

- Ventilation system The ultra-low-noise exhaust fan module has a 800 W maximum recommended total thermal load
- Cable management Two cable ports allow passage into and out of the enclosure for power and networking cables
- Mobility Four office-style castors
- Access A detachable and lockable rear panel ensures security and quick access to the equipment inside



 Integrated power strip - Includes three IEC outlets and two sets of quantity of three regional specific equipment cords. The power strip is removeable to allow installation through the rear, without power-off equipment

# Speciality enclosures

#### NetShelter seismic enclosure

Enclosure designed for essential facilities and carrier applications in seismic environments.

Meets NEBS test standard GR-63-CORE Zone 4 at 1,000 lb. (454.5 kg) equipment load

- AR2144BLK 42U x 24 in. (600 mm) wide x 42 in. (1,070 mm) deep, NEBS enclosure, with sides
- AR2145BLK 42U x 24 in. (600 mm) wide x 42 in. (1,070 mm) deep, NEBS enclosure, without sides



AR2145BI K

#### NetShelter WX wall-mount enclosure

Support remote patching and networking applications in a convenient wall-mount rack with an easy install rear hinged section, and reversible doors

- AR100 13U x 23 in. (580 mm) wide x 25 in. (630 mm) deep, wall-mount enclosure with vented sides and glass front door
- AR100HD 13U x 23 in. (580 mm) wide x 25 in. (630 mm) deep, wall-mount enclosure with vented sides and full vented front door
- AR8206ABLK Roof fan tray 120 V
- AR8207BLK Roof fan tray 208/230 V
- AR8359 Castor kit for NetShelter WX
- AR8355 Ventilation plates for NetShelter WX



AR100

# Cooling and airflow management

#### Blanking panels

Covers open rack space to prevent air recirculation and reduce bypass airflow to improve cooling efficiency

- AR8136BLK 1U toolless snap-in blanking panel, 10 pk
- AR8136BLK200 1U toolless snap-in blanking panel, 200 pk
- AR8108BLK 1U standard metal blanking panel, 2 pk
- AR8101BLK 1U, 2U, 4U, 8U, blanking panel kit
- AR7708 NetShelter SX Air Recirculation Prevention Kit for closing gaps and pass-through holes between side panels and equipment mounting rails





AR8101BLK



# Cooling and airflow management

#### Side airflow cooling

Support cooling for small and large networking switches mounted within networking enclosures

- AR7742 (42U)/AR7747 (48U) Side airflow solution for Cisco Nexus 7018 attaches to sides of 47.5 in. (1,200 mm) deep enclosures
- AR7715 Side airflow duct kit mounts inside 30 in. (750 mm) wide enclosures for Cisco 6509, 6513, 9509, 9513, and 9500 series switches
- Consists of two duct assemblies that act as diverters, utilizing the existing fan power of the switch
- Systems of baffles are located throughout the enclosure to mitigate exhaust air from recirculating back into the air intake





AR7715

#### **Ducting only**

Vertical Exhaust Duct (VED) for NetShelter SX is an easy to install, low-cost cooling option that can increase the efficiency of the attached cooling system

- AR7751 VED for 24 in. enclosures, short range
- AR7752 VED for 24 in. enclosures, tall range
- AR7753 VED for 30 in. enclosures, short range
- AR7754 VED for 30 in. enclosures, tall range
- AR7755 Overhead cable extension for VED 24 in.
- AR7756 Overhead cable extension for VED 30 in.

Roof fan trays available for 42 in. (1,070 mm) deep enclosures, see Rack Components on page 11.

AR7751 and AR7755 installed on AR3300 with cable management



#### KoldLok® raised floor grommets

Seal a variety of cutouts in a raised floor environment to reduce cold air leakage and improve cooling efficiency under the raised floor

- AR7720 Integral raised floor grommet (enclosed) for new installation, 10 pk
- AR7730 Surface-mount raised floor grommet (split) for existing cables, 10 pk
- AR7740 Extended raised floor grommet to cover length of floor tile, 10 pk



#### Rack fan panel

2U rack-mounted fan panel and accessories

- ACF600 2U Rack fan panel
- ACF601 Rack fan panel temperature controller
- ACAC40000 2U vent panel with temperature display
- ACAC40001 2U vent panel



# Rack power distribution

Global power densities are increasing and becoming more unpredictable. Whether deploying rack power distribution in a wiring closet, server room, or data center, APC by Schneider Electric offers a consistent way to meet a variety of power density applications up to 22 kW per strip.

APC Rack PDUs have sufficient power and receptacle outputs to meet high kW loads in a minimal amount of space. Their ease of installation accelerates speed of deployment and reduces installation costs. With advanced rack power distribution, APC offers real-time remote load monitoring of connected equipment and individual outlet power control for remote power recycling.

# Manage power at the rack level with pinpoint control

- Basic Rack PDU Entry-level power distribution for rack-mount equipment
- Metered Rack PDU Advanced power distribution provides real-time remote monitoring of connected loads
- Switched Rack PDU Premium power distribution allows remote control of individual outlets and monitoring of aggregate current consumption
- Metered-by-Outlet Provide real-time remote monitoring of each individual outlet
- Rack automatic transfer switch Provides redundant power to single-corded equipment




# The Metered and Switched Rack PDU offers advanced features to meet today's data center demands


Monitors input and all breakers on the strip (local and remote) and offers user-customizable warning and overload settings, plus automated alarm notifications. Enables enhanced capacity management and network management.

- Web interface
- Telnet, SNMP
- Security
- Schneider Electric StruxureWare<sup>™</sup> for Data Centers

#### Rack PDU local display



Local two-digit LED current monitoring display Network management: access, configure, and receive warnings from remote locations via Web, SNMP, and Telnet



CAN In/Out ports for future functionality

Local USB port for flash firmware updates and downloading data/event logs (not to be used as serial port)

# Rack power distribution selection

#### **Basic Rack PDUs**

Mounting U-space	Input Circuit	Nominal Power	Input Plug Typ		C	Output Recepta	acles	Cord Length	SKU
120 V Input V	oltage								
Vertical, OU	15 A	1.4 kW	NEMA 5-15P	<b>(i)</b>	(14) 5-15 🕚			12 ft.	AP9567
Vertical, OU	20 A	1.9 kW	NEMA L5-20P	<b>③</b>	(24) 5-20 🚯			10 ft.	AP7530
Vertical, OU	20 A	1.9 kW	NEMA L5-20P	<b>③</b>	(14) 5-15 🕚			12 ft.	AP9551
Vertical, OU	30 A	2.9 kW	NEMA L5-30P	<b>③</b>	(24) 5-20 🚯			10 ft.	AP7532
Horizontal, 1U	15 A	1.4 kW	NEMA 5-15P	<b>(1)</b>	(10) 5-15 🕚			12 ft.	AP9562
Horizontal, 1U	20 A	1.9 kW	NEMA 5-20P	<b>③</b>	(10) 5-20 🕦			12 ft.	AP9563
Horizontal, 1U	20 A	1.9 kW	NEMA L5-20P	<b>③</b>	(10) 5-20 🚱			12 ft.	AP9564
Horizontal, 1U	30 A	2.9 kW	NEMA L5-30P	<b>③</b>	(10) 5-20 🚱			12 ft.	AP9560
208 V Input V	/oltage								
Vertical, OU	15 A	2.5 kW	IEC 320 C14	••	(15) C13 🐨			6.5 ft.	AP9568
Vertical, OU	20 A	3.3 kW	IEC 320 C20	<b>=</b>	(15) C13 🐨			8.2 ft.	AP9572
Vertical, OU	20 A	3.3 kW	IEC 320 C20	<b>=</b>	(20) C13 💷	(4) C19	00	10 ft.	AP7552
Vertical, OU	20 A	3.3 kW	NEMA L6-20P	<b>③</b>	(20) C13 💷	(4) C19	-0	10 ft.	AP7540
Vertical, OU	30 A	5.0 kW	NEMA L6-30P	<b>③</b>	(20) C13 🐨	(4) C19	00	10 ft.	AP7541
Horizontal, 1U	20 A	3.3 kW	IEC 320 C20	<b>=</b>	(10) C13	(2) C19 C	-0	8.2 ft.	AP9559
Horizontal, 1U	20 A	3.3 kW	IEC 320 C20	<b>=</b>	(12) C13			8.2 ft.	AP9565
Horizontal, 1U	20 A	3.3 kW	NEMA L6-20P	<b>③</b>	(12) C13			12 ft.	AP9566
Horizontal, 1U	30 A	5.0 kW	NEMA L6-30P	<b>③</b>	(4) C19			10 ft.	AP9570
Horizontal, 1U	30 A	5.0 kW	NEMA L6-30P	<b>③</b>	(10) C13 🐨			12 ft.	AP9571A
208 V Three-	phase Input	Voltage							
Vertical, OU	20 A, 3ø	5.8 kW	NEMA L21-20P	<b>②</b>	(42) 5-20 🚱			3 ft.	AP7562
Vertical, OU	20 A, 3ø	5.8 kW	NEMA L21-20P	<b>②</b>	(42) 5-20 🚱			10 ft.	AP7592
Vertical, OU	20 A, 3ø	5.8 kW	NEMA L21-20P	<b>②</b>	(21) 5-20 🚱	(6) L6-20 <sup>(</sup>	3	3 ft.	AP7563
Vertical, OU	20 A, 3ø	5.8 kW	NEMA L21-20P	<b>②</b>	(21) 5-20 🚱	(6) L6-20 <sup>(</sup>	<u> </u>	10 ft.	AP7593
Vertical, OU	20 A, 3ø	5.8 kW	NEMA L21-20P	<b>②</b>	(36) C13 💷	(6) C19	0	3 ft.	AP7564
Vertical, OU	20 A, 3ø	5.8 kW	NEMA L21-20P	<b>②</b>	(36) C13 💷	(6) C19	00	10 ft.	AP7594
Vertical, OU	50 A, 3ø	12.5 kW	CS8365C	<b>③</b>	(30) C13 💷	(6) C19	00	3 ft.	AP7568
Vertical, OU	50 A, 3ø	12.5 kW	CS8365C	<b>③</b>	(30) C13 💷	(6) C19	0	10 ft.	AP7598
Vertical, OU	50 A, 3ø	14.4 kW	CS8365C	<b>②</b>	(24) C13 💷	(4) C19	2) L6-30	3 ft.	AP7569
Vertical, OU	50 A, 3ø	14.4 kW	CS8365C	<b>②</b>	(24) C13 👊	(4) C19	2) L6-30	10 ft.	AP7599
Vertical, OU	50 A, 3ø	12.5 kW	CS8365C	<b>②</b>	(3) C13	(6) C19 (5	00	6 ft.	AP7567A
Horizontal, 1U	50 A, 3ø	14.4 kW	CS8365C	<b>②</b>	(6) C19 🖫			8 ft.	AP7516
Horizontal, 2U	30 A, 3ø	5.0 kW	NEMA L14-30P	<b>©</b>	(4) L6-20 3			28 ft.	AP7581
Horizontal, 2U	30 A, 3ø	5.0 kW	NEMA L14-30P	<b>©</b>	(12) 5-20 🕦			28 ft.	AP7582
Horizontal, 2U	30 A, 3ø	5.0 kW	NEMA L14-30P	<b>©</b>	(4) L6-30 ③			28 ft.	AP7584
415 V Three- <sub>I</sub>	phase Input	Voltage							
Vertical, OU	20 A, 3ø	11.5 kW	IEC 309 3P+PE	<b>®</b>	(36) C13 💷	(6) C19	0 0	10 ft.	AP7557NA

# Rack power distribution selection

#### Metered Rack PDUs

Mounting U-space	Input Circuit	Nominal Power	Input Plug Typ	е	Output	Receptacles		Cord Length	SKU
120 V input volta	ge								
Vertical, OU	15 A	1.4 kW	NEMA 5-15P	<b>(i)</b>	(16) 5-15 🕚			10 ft.	AP7831
Vertical, OU	20 A	1.9 kW	NEMA L5-20P	<b>③</b>	(24) 5-20 🚱			10 ft.	AP7830
Vertical, OU	30 A	2.9 kW	NEMA L5-30P	<b>③</b>	(24) 5-20 🚱			10 ft.	AP7832
Horizontal, 1U	15 A	1.4 kW	NEMA 5-15P	<b>①</b>	(8) 5-15 🕚			12 ft.	AP7800
Horizontal, 1U	20 A	1.9 kW	NEMA L5-20P	<b>③</b>	(8) 5-20			12 ft.	AP7801
Horizontal, 2U	30 A	2.9 kW	NEMA L5-30P	<b>③</b>	(16) 5-20 🚱			12 ft.	AP7802
208 V input volta	age								
Vertical, OU	15 A	2.5 kW	IEC 320 C14	<b></b>	(16) C13 🐨			10 ft.	AP7850
Vertical, OU	20 A	3.3 kW	NEMA L6-20P	<b>③</b>	(20) C13 👊	(4) C19	-0	10 ft.	AP7840
Vertical, OU	20 A	3.3 kW	NEMA L6-20P	<b>③</b>	(18) C13 💷	(2) C19 (		10 ft.	AP8858NA3
Vertical, OU	20 A	3.3 kW	IEC 320 C20	⊞	(18) C13 💷	(2) C19 (		Inlet	AP8858
Vertical, OU	30 A	5.0 kW	NEMA L6-30P	<b>③</b>	(20) C13 👊	(4) C19		10 ft.	AP7841
Vertical, OU	30 A	5.0 kW	NEMA L6-30P	<b>③</b>	(36) C13 💷	(6) C19 (		10 ft.	AP8841
Horizontal, 1U	15 A	2.5 kW	IEC 320 C14	<u> </u>	(8) C13			6.5 ft.	AP7820
Horizontal, 1U	20 A	3.3 kW	IEC 320 C20	⊡	(8) C13			8 ft.	AP7821
Horizontal, 2U	30 A	5.0 kW	NEMA L6-30P	<b>③</b>	(12) C13 🐨	(4) C19	0	12 ft.	AP7811

#### Switched Rack PDUs

Mounting U-space	Input circuit	Nominal power	Input Plug Type	Output receptacles	Cord length	SKU
120 V Input volta	ige			·		
Vertical, OU	15 A	1.4 kW	NEMA 5-15P 🕜	(16) 5-15 🛈	10 ft.	AP7931
Vertical, OU	20 A	1.9 kW	NEMA L5-20P 3	(24) 5-20 🚱	10 ft.	AP7930
Vertical, OU	30 A	2.9 kW	NEMA L5-30P 3	(24) 5-20 🚱	10 ft.	AP7932
Horizontal, 1U	15 A	1.4 kW	NEMA 5-15P 🕜	(8) 5-15 🛈	12 ft.	AP7900
Horizontal, 1U	20 A	1.9 kW	NEMA L5-20P 3	(8) 5-20 🔞	12 ft.	AP7901
Horizontal, 2U	30 A	2.9 kW	NEMA L5-30P 3	(16) 5-20 🚱	12 ft.	AP7902
208 V Input volta	age					
Vertical, OU	20 A	3.3 kW	NEMA L6-20P 3	(7) C13	10 ft.	AP8958NA3
Vertical, OU	20 A	3.3 kW	IEC 320 C20 <b>□</b>	(7) C13	Inlet	AP8958
Vertical, OU	20 A	3.3 kW	NEMA L6-20P ③	(21) C13	10 ft.	AP7940
Vertical, OU	20 A	3.3 kW	NEMA L6-20P ③	(21) C13	10 ft.	AP8959NA3
Vertical, OU	20 A	3.3 kW	IEC 320 C20 <b>□</b>	(21) C13	Inlet	AP8959
Vertical, OU	30 A	5.0 kW	NEMA L6-30P ③	(21) C13	10 ft.	AP8641
Vertical, OU	30 A	5.0 kW	NEMA L6-30P ③	(21) C13	10 ft.	AP7941
Vertical, OU	30 A	5.0 kW	NEMA L6-30P ③	(21) C13	10 ft.	AP8941
Horizontal, 1U	15 A	2.5 kW	IEC 320 C14 😈	(8) C13 👊	6.5 ft.	AP7920
Horizontal, 1U	20 A	3.3 kW	IEC 320 C20 <b>□</b>	(8) C13 👊	8 ft.	AP7921
Horizontal, 2U	30 A	5.0 kW	NEMA L6-30P ③	(16) C13 📵	10 ft.	AP7911A

# Rack power distribution selection

#### **Locking IEC Power Cords**

PDU input	Server input	Cord length	Cords per SKU	SKU
IEC C14	IEC C13	2 ft.	6	AP8702S
Straight		4 ft	6	AP8704S
_		6 ft.	6	AP8706S
IEC C14	IEC C13 [0]	2 ft.	6	AP8702R
(3 right, 3 left)		4 ft.	6	AP8704R
		6 ft.	6	AP8706R
IEC C20	IEC C19	2 ft.	6	AP8712S
Straight		4 ft.	6	AP8714S
B. 40 ( Table 18)		6 ft.	6	AP8716S
IEC C20	IEC C19	2 ft.	6	AP8712R
(3 right, 3 left)		4 ft.	6	AP8714R
		6 ft.	6	AP8716R



Locking IEC power cords provide a mechanism to secure power cord connections to the Rack PDU when used with any AP8000 Series unit.

Every AP8000 Rack PDU includes one input jack for environmental monitoring probes.

#### Environmental

Description	Connector type	Cord length	SKU
Temp. sensor	RJ-45	13 ft.	AP9335T
Temp. and humidity sensor	RJ-45	13 ft.	AP9335TH

#### Rack ATS

Mounting U-space	Input Circuit	Input Plug Type	Output Receptacles	Cord Length	SKU
120 V Voltage					
1	15 A	NEMA 5-15P	(8) 5-15	8 ft.	AP7750
1	20 A	NEMA L5-20P	(10) 5-20	8 ft.	AP7752
2	30 A	NEMA L5-30P	(16) 5-20	8 ft.	AP7753
208 V Voltage					
1	15 A	IEC C14 Inlet	(12) C13	None	AP7721
1	20 A	IEC C20 Inlet	(8) C13, (1) C19	None	AP7723
1	20 A	NEMA L6-20P	(8) C13, (1) C19	8 ft.	AP7730
2	30 A	NEMA L6-30P	(16) C13, (2) C19	8 ft.	AP7732

#### **Rack-mount PDU accessories**

Vertical-mount bracket kits for third-party enclosures and alternate mounting configurations.

Bracket kits	SKU
Vertical, OU mounting brackets for Dell and Rittal® enclosures	AP7400*
Vertical, OU mounting brackets for HP enclosures	AP7406*
NetShelter SX, OU accessory and Rack PDU multiple orientation mounting bracket	AR7711
Horizontal to Vertical, OU mounting bracket for horizontal 1U Rack PDUs	AR8417

<sup>\*</sup>Brackets for AP7000 Series Rack PDUs only

#### Rack-mount transfer switches

Provides redundant power to single-corded equipment.



# NetBotz security and environmental monitoring

# Security and environmental monitoring for network closets to data centers

#### NetBotz

#### Surveillance

 Leverage NetBotz, Pelco<sup>™</sup> IP, and CCTV camera technology to monitor IT assets remotely

#### Management capabilities

- Alarming allows alerts, multiple notification methods, scheduling, graph and video attachments, and escalation
- StruxureWare Central available for centralized monitoring of multiple appliances

#### **Environmental monitoring**

- Wide range of sensor support to monitor the health of your IT assets
- Temperature, humidity, leak, door, smoke, vibration, dew point, airflow, dry contact, 4 – 20 mA, and 0 – 5 V

#### Access control

 Control and manage access privileges for APC NetShelter SX enclosures over the network



NBPD0160



NBRK0201



**NBRK0451** 

#### High-level security option for NetShelter SX

#### NetBotz rack access PX - HID system AP9361

- Configure individual HID proximity cards for access or schedule access to equipment for maintenance purposes
- Control and manage rack access privileges from a Web browser
- Perform audit trails on rack access
- Receive alarm notification when the rack is in a compromised security state

#### NetBotz rack access pod 170 - NBPD0171

- Rack access pod connects via A-Link and mounts in the rack basement, minimizing space usage
- Rack access solution scales easily and can be used with any NetShelter SX brand enclosures



AP9361



NBPD0171





# NetBotz security and environmental monitoring

#### Features and benefits

#### **Availability**

- Prevent equipment failure from a full range of threatening environmental conditions
- Detect and prevent access to equipment from unauthorized personnel
- Real-time event notification minimizes response times to critical physical infrastructure situations.
   Enables IT Administrators to reduce mean time to repair, improve efficiency, and maximize uptime
- Detect and record motion, allowing a visual record to be paired with an access or environmental alert, which speeds root cause analysis
- Video storage prompted by motion or alert
- Grant authorized people access to equipment through proximity card authentication

#### **Protection**


- User-selectable password protection prevents unauthorized access
- Share access without risking unauthorized configuration changes with read-only options

#### **Agility**

- Customize threshold definitions (multiple thresholds per sensor, scheduling, severity levels) to individual requirements
- Alerts are managed according to user specific escalation policies and received in multiple formats
- Add sensors to compatible NetBotz Appliances for monitoring temperature, humidity, fluid, vibration, dust particles, etc.
- View the user interface with a browser or from a mobile device. Provides quick access from anywhere on a secure network
- Video storage prompted by motion or alert

#### Manageability

- Robust appliance interface provides historic alerts, graphs, and configuration
- Easily review and correlate alerts. Provide context to alerts by attaching video clips, graphs, and maps
- Integrates seamlessly with StruxureWare Central



"Anchor Glass Container Corporation is the third-largest manufacturer of glass containers in the United States. Our NetBotz monitoring gives us the peace of mind of having a complete monitoring picture and understanding of our data center environment."

- Dennis W. Grow Manager MIS Technical Service Anchor Glass Container Corp.

#### StruxureWare Central

#### Centralized, multi-vendor, real-time monitoring of data center physical infrastructure

StruxureWare Central is easy to use and deploy with a user-friendly interface to monitor, manage, and control the hundreds or thousands of devices a company might have from a wide range of manufacturers. These devices include equipment that provides power, cooling, security, and environmental monitoring.



- Multi-vendor capable of monitoring any networked device from any manufacturer
- Real-time monitoring, user-defined reports and graphs, and instant fault notification and escalation enable quick resolution of critical infrastructure events.
- Centralized repository of critical information accessible by multiple users from anywhere on the network.
- Customized alarming alarm and escalate by device, by rack, by location to the right people at the right time.
- Open and flexible architecture expands with changing business needs through additional device licenses, add-on surveillance, operations, capacity, and change modules.

# StruxureWare Central options

Specifications	Basic	Standard	Enterprise	Virt	ual Machine
SKU	AP9465	AP9470	AP9475	AP94VMTRL	AP94VMACT
Device Support (1 node = 1 IP address)	Up to 525 devices	Up to 2,025 devices	Up to 4,025 devices	Up to 5 devices	Up to 325 devices with (1) CPU and (1) GB RAM
					Up to 1,025 devices with (1) CPU and (2) GB RAM
					Up to 2,025 devices with (2) CPU and (2) GB RAM
					Up to 4,025 devices with (4) CPU and (4) GB RAM
NetBotz Appliance Surveillance Support	Up to 15 appliances	Up to 125 appliances	Up to 250 appliances	Up to 1 appliance	Up to 250 appliances
StruxureWare Operations					
StruxureWare Capacity					
StruxureWare Mobile	Up to 20 racks	Up to 200 racks	l In to	o 1,000 racks (2,500	) podos)
StruxureWare Energy Efficiency	Op to 20 facks	Op to 200 facks	Op to	) 1,000 facks (2,500	o nodes)
StruxureWare Energy Cost					
StruxureWare Change					
Building Management System Integration	Yes	Yes	Yes		Yes
Multi-vendor SNMP and Modbus® Support	Yes	Yes	Yes		Yes
Power	Single supply	Single supply	Dual supply		n/a
Supported device types					
All: UPS Models, Chillers, Power Distribution Units (PDU), Rack PDUs, Computer Room Air Conditioners, Environmental Sensors, Power Metering Equipment, Surveillance Appliances, Static Transfer Switches, Standby Generators	Yes	Yes	Yes		Yes
Client system and web brow	wser prerequisites				
Operating system	Microsoft® Windo	ows®, XP SP2, Server 2003	, Vista® or Red Hat® Ente	rprise, Linux® 5.x (3:	2-bit platforms only)
CPU speed		1 GHz o	or better AMD/Intel proces	ssor	
System memory			1 GB RAM		
Screen resolution			1024 x 768		
Browser requirements	The browser must be Java	aScript® enabled, Mozilla Fire	fox® version 3.0.8 or higher	, Microsoft Internet E	xplorer® version 6.0 or higher
Communication and storag	ge				
Onboard RAM	1 GB	2 GB	4 GB	1	oorts VMware® Fault e"/"High Availability"
Data storage	160 GB available for data storage	250 GB available for data storage	1 TB available for data storage		n (includes required space and 1 GB of data storage)
Support VMware fault tolerance	n/a	n/a	n/a	(1) CPU, (1) GB RAM, up to 325 devices (1) CPU, (2) GB RAM, up to 1,025 devices	
Support VMware high availability	n/a	n/a	n/a	(1) CPU, (1) GB RAM, up to 325 devices (1) CPU, (2) GB RAM, up to 1,025 devices (2) CPU, (2) GB RAM, up to 2,025 devices (4) CPU, (4) GB RAM, up to 4,025 devices	
Protocols	DNS, HTTP,	HTTPS, SMS, SMTP, SSL, T	CP/IP, SNMP		PS, SMS, SMTP, SSL, TCP/IP, P, Modbus TCP
Network interface connections		RJ	-45 10/100/1000 Base-T		

### LCD monitors and KVM switches

# Optimize rack space. Maximize system visibility.

APC Rack LCD Consoles are a keyboard, mouse, 17 in./19 in. LCD console, and optional integrated 8/16 port analog KVM Switch (17 in. model only) all in a compact 1U design. This compact design allows a KVM switch to be mounted in the rear of the Rack LCD Console, or, eliminate the need for a separate KVM switch altogether by choosing a Rack LCD Console with Integrated 8/16 port analog KVM Switch. The console is easily installed and minimizes support and maintenance costs, ensuring lower cost of ownership. The ultra-thin LCD screen, touchpad technology, and easy-to-install single user rackmount kit combine to form a high-quality, streamlined solution built for server management. The Rack LCD Consoles can be used in a variety of IT environments, from computer rooms to large data centers.

- Ultra-thin 17 in. or 19 in. LCD Monitor
- Integrated keyboard with number pad
- USB Port for external media
- Space-saving 1U design
- Touchpad mouse
- · Easy to install

SKU
AP5717
AP5719



LCD Console with Integrated KVM Switch	SKU
17 in. Rack LCD Console with Integrated 8-port KVM Switch	AP5808
17 in. Rack LCD Console with Integrated 16-port KVM Switch	AP5816
KVM USB Cable, 6 ft. (1.8 m)	AP5821
KVM USB Cable, 12 ft. (3 m)	AP5822
(KVM USB Cable, 25 ft. (5 m)	AP5823



AP5816

# Access your servers across the room or across the world

APC Rack KVM switches empower IT administrators through both local and remote POST and BIOS-level access and control of connected servers. APC Analog, CAT-5 Analog, and IP KVM switches help reduce total cost of ownership — minimizing space, hardware, electricity, and cabling by leveraging just one keyboard, monitor, and mouse for multiple servers. Improve return on investment and flexibility through enterprise-level scalability with centralized management. IT infrastructure management in data centers, computer rooms, and remote branch offices is now possible with greater control and peace of mind with APC Rack KVM switches.



Δ	P52	n1

KVM Switches with Coaxial-type Connection	SKU
8-port Analog KVM	AP5201
16-port Analog KVM	AP5202

KVM Switches with CAT-5-type Connection	SKU
32-port Digital Enterprise IP KVM with Virtual Media, two remote users	KVM2132P
16-port Digital Enterprise IP KVM with Virtual Media, two remote users	KVM2116P
16-port Digital IP KVM with Virtual Media, one remote user	KVM1116P
16-port Analog Enterprise KVM with Virtual Media, two local users	KVM0216A
16-port Analog KVM, one local user	KVM0116A
8-port Analog KVM, one local user	KVM0108A
KVM USB Server Module	KVM-USB
KVM PS/2 Server Module	KVM-PS2
KVM USB Server Module with Virtual Media	KVM-USBVM
KVM PS/2 Server Module with Virtual Media	KVM-PS2VM
KVM USB Server Module with Virtual Media and CAC Support	KVM-USBVMCAC
KVM Serial Server Module	KVM-SERIAL
KVM to APC Rack PDU Power Management Cable	AP5641
KVM 1U Bracket for rear mount behind Rack LCD Console	KVM-LCDMOUNT
KVM Access Software License Upgrade to Enterprise (1,024 Nodes)	SEKVM1024N

Cables	2ft.	3 ft.	6ft.	12 ft.	25 ft.
KVM USB cable			AP5253	AP5257	AP5261
KVM PS/2 cable		AP5264	AP5250	AP5254	AP5258
KVM Daisy-chain cable	AP5262		AP5263		

#### **APC Smart-UPS**



#### The world's most popular network and server UPS

Award-winning Smart-UPS protects critical data by supplying reliable, network-grade power in either traditional tower or rack-optimized convertible form factor. Included PowerChute™ management software provides IT administrators the comfort of safe system shutdown and advanced UPS management.





Tower 750-3000 VA

#### Standard features:

- 1 Alpha/numeric LCD display Intuitive interface provides detailed and accurate information with ability to configure locally.
- 2 High efficiency green mode
  Optimum efficiency which saves utility
  and cooling costs.
- Network grade power conditioning
  Extended range automatic voltage regulation
  (AVR), noise filtering, and surge protection.
- Advanced battery management
  Temperature compensated charging
  extends life and advanced algorithms
  recommend replacement date.
- **Communication ports**Serial, USB, and SmartSlot for accessory cards.
- 6 Switched outlet group
  Reboot hung devices, shed non-critical loads
  to conserve runtime, sequenced start-up/
  turn off.
- Battery disconnect Convenient way to disconnect battery for transport.

### **APC Smart-UPS Extended Run**

Convertible extended run models ideal for critical servers and voice/data switches





#### Extended Run 750 - 1,500 VA



#### Additional features from standard:

- 1 Slim 2U Rack/tower convertible form Display rotates easily for use in or out of a rack.
- 2 High-frequency design
  Reduces size of (or eliminates) bulky
  transformers making installation even easier.
- Models available with pre-installed network cards

  Models with "NC" suffix have pre-installed AP9631 network cards with temperature monitoring.
- 4 Smart external battery connector
  Accept external batteries and increases
  runtime automatically to increase availability.
- Switched outlet groups
  Reboot hung devices, shed non-critical loads to conserve runtime, sequenced start-up/turn off.
- 6 Emergency power off (EPO)
  Provides for remote UPS shutoff in the event of a fire or other emergency.

# **APC Smart-UPS display**

#### Intuitive, easy to use LCD interface

1 LCD Display Screen

Clear, consistent, and detailed information in your choice of basic or advanced menus.

#### **Power Status**

- Operating mode and efficiency
- Load VA/Watts/Amps
- Input/Output Voltage and frequency
- Battery capacity and runtime
- Energy meter and more

#### Control

• UPS and outlet group settings

#### Configuration

- Language
- Power quality setting
- Sensitivity
- Voltage transfer points
- Alarm, delay, and threshold settings

#### Test and diagnostics

• Initiate battery and runtime calibration tests

#### Loas

• See explanation of last ten transfers and faults

#### About

- UPS and replacement battery part numbers
- Serial numbers
- Battery install and suggested replacement dates

#### 2 High frequency design

Reduces size of (or eliminates) bulky transformers making installation even easier.

# Models available with Pre-installed network cards

Models with "NC" suffix have pre-installed AP9631 network cards with temperature monitoring.

#### 4 Smart external battery connector

Accept external batteries and increases runtime automatically to increase availability.

#### Switched outlet groups

Reboot hung devices, shed non-critical loads to conserve runtime, sequenced start-up/turn off.



On all SMT and SMX models

# Standard tower models

Product feature	SMT750	SMT1000	SMT1500	SMT2200	SMT3000	
Output						
Power capacity	500 W/750 VA	670 W/1,000 VA	980 W/1,500 VA	1980 W/2,200 VA	2700 W/3,000 VA	
Nominal output voltage	120 V					
Output frequency			57-63Hz			
Wave form type			Sine wave			
Output connections	(6) NEMA 5-15R	(8) NEM	1A 5-15R	(8) NEMA 5-15R,	(2) NEMA 5-20R	
Input						
Nominal input voltage			120 V			
Input voltage range for main operations (Max adjustable range)			82 - 144 V (75 - 154 V)	)		
Input frequency		50/6	0 Hz +/-3 Hz (auto sen	sing)		
Input connection		NEMA 5-15P, 6 ft. cord		NEMA 5-20P	NEMA L5-30P	
Batteries and runtime						
Battery type	Mainte	nance-free sealed lead	l-acid battery with susp	pended electrolyte; lea	ak proof	
Typical backup time at 1/2 Load (minutes)	15.9	20.6	23.9	24.1	13.6	
Typical backup time at full Load (minutes)	4.6	6.1	6.7	6.7	5.5	
Replacement battery	RBC48	RBC6	RBC7	RB	C55	
Communication and management						
Interface ports		Serial	(RJ45), USB, and Sma	rtSlot		
Control panel and audible alarms	Al	pha-numeric LCD disp distinctive low	lay with LED status ind battery alarm and conf	,	ery,	
Emergency power off (EPO)		Optional		Y	es	
Surge protection and filtering						
Surge energy rating	540 J		45	9 J		
Filtering	Full time multi-pole i	noise filtering: 0.3% IEE	EE surge let-through, ze	ero clamping response	time, meets UL1449	
Physical						
Maximum height (inches)	6.20	8.50	8.50	17.0	17.0	
Maximum width (inches)	5.40	6.70	6.70	7.7	7.7	
Maximum depth (inches)	14.10	17.3	17.3	21.5	21.5	
Net weight (pounds)	29	42	53	112	116	
Conformance						
Regulatory	UL 1778, FCC Part 15 Class A, CSA					
Warranty and equipment protection policy	3 years electronics, 2 years battery, and \$150,000 lifetime EPP					

# Extended run rack/tower convertible models

Product feature	SMX750	SMX1000	SMX1500RM2U	
Output				
Power capacity	500 W, 750 VA	800 W, 1,000 VA	1,200 W, 1,500 VA	
Nominal output voltage		120 V		
Output frequency		57 – 63 Hz		
Wave form type		Sine wave		
Output connections	(8) 5-15	R, (750 has 1 group, 1000 has 2, 1500	) has 3)	
Input				
Nominal input voltage		120 V		
Input voltage range for main operations (Max adjustable range)		82 - 143 V (75 - 153 V)		
Input frequency		50/60 Hz +/-3 Hz (auto sensing)		
Input connection		NEMA 5-15P 8 ft. cord		
Batteries and runtime				
Battery type	Maintenance-free seal	ed lead-acid battery with suspended	electrolyte; leak proof	
Typical backup time at half load (minutes)	24	20	14	
Typical backup time at full Load (minutes)	12	8	5	
Replacement battery	APCRI	BC116	APCRBC115	
External Battery Pack		SMX48RMBP2U		
Communication and management				
Interface ports		Serial (RJ45), USB, and SmartSlot		
Control panel and audible alarms		D display with LED status indicators; a ve low battery alarm, and configurable		
Emergency power off (EPO)		Yes		
Surge protection and filtering				
Surge energy rating		645 J		
Filtering	Full time multi-pole noise filtering: 0	.3% IEEE surge let-through, zero clam	ping response time, meets UL 1449	
Physical				
Maximum height (inches)		3.5 (2U)		
Maximum width (inches)	17			
Maximum depth (inches)	19			
Net weight (pounds)	49 50		55	
Conformance				
Regulatory	UL 1778, FCC Part 15 Class A, CSA			
Warranty and equipment protection policy	3 years electronics, 2 years battery, and \$150,000 lifetime EPP			

#### Smart-UPS On-Line

#### 1.5 - 20 kVA rack/tower convertible 2U - 12U

Performance power protection with scalable runtime for spaceconstrained server rooms, and voice and data networks.

APC Smart-UPS On-Line is a family of high-density, performance UPS units for voice and data networks, server rooms, and light industrial applications. Capable of supporting up to 20 kVA in a 12U rack/tower convertible form, users can support power hungry blade servers or heavily loaded equipment racks. This flexible form factor allows standardization across multiple applications.

#### **Features**

- Automatic internal bypass: Supplies utility power to the connected loads in the event of a UPS overload condition or fault.
- Scalable runtime: Allows quick addition of more runtime when needed.
- Intelligent battery management: Provides higher availability through intelligent precision charging that maximizes battery performance, life, and reliability.
- Hot-swappable batteries: Ensures clean, uninterrupted power to protected equipment throughout battery replacement.
- Plug-and-Play external batteries: Ensures clean, uninterrupted power to the loads when adding extra runtime to the UPS.
- Rack/tower convertible: Protects the initial investment in the UPS when migrating from tower to rack-mount environment.
- Flash-upgradeable firmware: Allows implementation of new firmware upgrades.
- Network manageable: Monitor and control the UPS and access environmental information remotely via included PowerChute software or the APC Network Management Card with temperature monitoring (included in all models above 3 kVA).
- SmartSlot: Customize UPS capabilities with management cards.
- LED status indicators: Enables quick understanding and response to visual indicators showing UPS status.
- Serial connectivity: Provides management of the UPS via a serial port.



#### **Environments**

Network closets: Convergence of voice and data makes availability all the more critical. High power internal chargers allow virtually unlimited additional matching battery packs to comply with aggressive runtime demands of business-critical systems.

Server rooms: Smart-UPS On-Line small footprint and versatile form factor is very much suitable to enhance availability of the small server rooms drawing single-phase power and supporting 5 - 10 racks worth of IT gear.

Light industrial: The on-line double conversion topology of Smart-UPS On-Line with input power factor correction is ideal for industrial applications protecting a small control or operations room requiring single-phase power. Even the smallest power disruptions can cause work flow disruptions causing thousands and even millions of dollars of damage.

# **Smart-UPS On-Line specifications**

Available models	Runtime half/full load (minutes)	Watt capacity	Input	Output*	Integrated network management card
Smart-UPS On-Line 1,500 VA	22/8	1,050	5-15P	(6) 5-15	
Smart-UPS On-Line 2,000 VA	15/5	1,400	5-20P	(6) 5-15	
Smart-UPS On-Line 3,000 VA	34/14	2,100	L5-30P (120 V), L6-30P (208 V)	(6) 5-15, (2) 5-20 (120 V), (2) L6-20, (2) L6-30 (208 V)	
Smart-UPS On-Line 5,000 VA (208 V/120 V)	12/4	4,000	L14-30P	(4) 5-20, (2) L6-30, L14-30	×
Smart-UPS On-Line 6,000 VA (208 V/120 V)	11/3	4,200	L14-30P	(4) 5-20, (2) L6-30, L14-30	×
Smart-UPS On-Line 5,000 VA	16/6	3,500	L6-30P	(2) L6-20, L6-30	X
Smart-UPS On-Line 6,000 VA	15/5	4,200	L6-30P	(2) L6-20, L6-30, (1) Hardwire (2P & G)	X
Smart-UPS On-Line 8,000 VA	18/6	6,400	Hardwire (2PH & G)	(2) L6-20, (2) L6-30, (1) Hardwire (2P & G)	×
Smart-UPS On-Line 10,000 VA	13/4	8,000	Hardwire (2PH & G)	(2) L6-20, (2) L6-30, (1) Hardwire (2P & G)	×
Smart-UPS On-Line 15,000 VA	22/8	12,000	Hardwire (2PH & G)	(2) L6-20, L6-30, (1) Hardwire (2P & G)	×
Smart-UPS On-Line 20,000 VA	15/5	16,000	Hardwire (2PH & G)	(2) L6-20, L6-30, (1) Hardwire (2P & G)	×

# Available optional products

#### Output stepdown transformer

Output stepdown transformers for use with Smart-UPS On-Line



3,000/5,000/6,000/8,000/10,000 VA models

Steps down 208 V to 120 V

SURT003 Tower stepdown/isolation transformer, rated at 5,000 VA, rack-mountable with rail kit (SURTRK2), 3U inside rack

AP9626 Rack optimized stepdown transformer, rated at 5,000 VA, 2U inside rack

#### **Battery packs**

An unlimited number of rack/tower convertible external battery packs can be added to achieve desired levels of runtime. Smart-UPS On-Line battery packs are hot-swappable so you never have to bring down your mission critical loads to service the unit.

SURT192XLBP battery pack for Smart-UPS On-Line 3,000/5,000/6,000/8,000/10,000 VA models, 3U inside the rack

SURTA48XLBP battery pack for APC Smart-UPS On-Line 1,500/2,000 VA models, 2U inside the rack

#### Rail kits

AP9625 two-post rail kit for Smart-UPS On-Line



SURTRK2 four-post rail kit for Smart-UPS On-Line

3,000/5,000/6,000/8,000/10,000 VA models, SURT192XLBP, SURT003, and AP9626

# **Symmetra**

#### 4 - 16 kVA N+1 redundant, rack or tower



#### High-performance, redundant power protection with scalable power and runtime for space-constrained server rooms, and voice and data networks.

Engineered to deliver the highest level of business continuity possible, the Symmetra LX uses a modular redundant architecture that can scale power and runtime as demand increases or when higher levels of availability are required. With built-in network manageability, and rack-optimized and tower models available from 4 – 16 kVA N+1 redundant, the online Symmetra LX is the choice to protect high-performance IT and Telecom equipment in business-critical server and network rooms.

#### **Environments**

**Network Closets:** Convergence of voice and data makes availability all the more critical. Redundant and manageable power protection provides scalable runtime for network applications in addition to cellular sites, VoIP applications, and PBX systems.

**Server Rooms:** Symmetra LX provides remote management over the network to manage and maintain unpredictable changes in the environment. The modular design and N+1 redundancy offers high availability and serviceability.

**Retail:** Extended power outages can disrupt an entire store, including point of sale terminals, servers, and network switches in the back room. Symmetra LX allows for uninterruptible operation for business-critical systems.

**Light Industrial:** The on-line double conversion topology of input power factor correction is ideal for industrial applications protecting a small control. Even the smallest power disruptions can cause work flow disruptions causing thousands and even millions of dollars of damage.

#### **Features**

- Scalable runtime: Allows quick addition of more runtime when needed.
- Scalable power: Reduces UPS over-sizing costs today by allowing quick upgrades later.
- Manageable external batteries: Reduces preventative maintenance service needs by monitoring the health and status of the external batteries and their expected runtime.
- Configurable for N+1 internal redundancy: Provides high availability through redundancy by allowing configuration with one more Power Module than is necessary to support the connected load
- Rack/tower convertible: Protects the initial investment in the UPS when migrating from tower to rack-mount environment.
- Modular design: Provides fast serviceability and reduced maintenance requirements via self-diagnosing, hot-swappable, and fieldreplaceable modules.
- Network manageable: Provides remote management of the UPS over the network.
- LCD display: Manage the UPS locally through a text-based display that allows quick diagnosis via stored alarm conditions and events.
- Automatic internal bypass: Supplies utility power to the connected loads in the event of a UPS overload condition or fault.
- Removable input/output wiring tray:
   Allows quick and easy installation and maintenance of the UPS.
- Field-replaceable power distribution panel: Ensures compatibility with equipment that has different plug types

# Symmetra specifications

Available models	Runtime half/full load (minutes)	Watt capacity	Input	Output	Integrated network management card
Symmetra LX 4 kVA scalable to 8 kVA N+1	16/6	3,200	208/240 V Hardwire	4 – 8 kVA (RM) HW + (2) NEMA L14-	×
Symmetra LX 8 kVA scalable to 16 kVA N+1	17/6	6,400	208/240 V Hardwire	30R and (4) NEMA L5-20R, (4) L14-30, (8) L5-20 8 – 16 kVA (RM) HW +(4) NEMA L14-30R and (8) NEMA L5-20R	×
Symmetra LX 12 kVA scalable to 16 kVA N+1	17/6	9,600	208/240 V Hardwire		×
Symmetra LX 16 kVA scalable to 16 kVA N+1	17/6	12,800	208/240 V Hardwire		×
Symmetra LX 16 kVA scalable to 16 kVA N+1 Ext. Run Tower	47/20	12,800	208/240 V Hardwire	208/240 and 120 V Hardwire (Tower models)	×

# Additional solutions enhancement options

#### **Battery systems**

Additional battery modules or external battery frames can be added to achieve desired levels of runtime.



Symmetra LX battery modules and frames are hotswappable so you never have to bring down your mission critical loads to service the unit.

**SYBT5** Battery module for APC Symmetra LX.

**SYARMXR9B9, SYAXR9B9, and SYARMXR3B3.**Symmetra LX Extended Run Battery Frames.

#### Services

Services to extend the coverage beyond the original factory warranty or on site to diagnose or repair your APC equipment



WEXTWAR1YR-SY-16

One-year extended warranty

WEXTWAR3YR-SY-16 Three-year extended warranty

**WONSITEBE-SY-16** One-year best endeavor response on-site service for Symmetra

**WONSITENBD-SY-16** One-year next business day on-site service for Symmetra

#### Service bypass

Service Bypass Panels featuring quick transfer time and wraparound service bypass.



SBP16KP 200/208/240 V; 100 A; MBB; Hardwire input/output

SBP16KRMP4U Input: 208 V, Input connections: Hardwire three-wire (2PH + G), Hardwire four-wire (2PH + N + G), Output: 200 V, 208 V, Output Connections: NEMA L14-30R L6-30R output

SBP16KRMP4U-HW Input: 208 V, Input Connections: Hardwire three-wire (2PH + G), Hardwire four-wire (2PH + N + G), Output: 120 V, 200 V, 208 V, Output Connections: Hardwire three-wire (2PH + G), Hardwire four-wire (2PH + N + G), NEMA L14-30R, NEMA L5-20R

#### Power distribution

Field replaceable receptacle panels allow direct connection, enabling fast installation of new IT equipment.



SYPD1 Power distribution panel; (1) L14-30, (2) L5-20

**SYPD3** 208/240 V Backplate kit with (2) L6-20R and (1) L6-30R

SYPD7 208V/240 V Backplate kit with (3) L6-20R

SYPD11 208/240 V Backplate kit with (2) L6-30R



#### Learn more

#### **APC Solutions**

Visit www.apc.com/site/Solutions/index.cfm/solutions/server-rooms/

#### See for myself

#### NetShelter SX multimedia product demo

Receive a guided tour of the NetShelter SX enclosures — at your convenience. Free online multimedia demo walks you through ease of use, power distribution, cooling, and cable management benefits.

Visit www.apc.com/tours/netsheltersxtour

#### Additional resources

#### White Paper #103:

How monitoring systems reduce human error in Distributed Server rooms and remote wiring closets. **Visit** www.apc.com/wp?wp=103

#### White Paper #68:

Cooling strategies for IT wiring closets and small rooms Visit www.apc.com/wp?wp=68

#### White Paper #69:

Power and cooling for VoIP and IP telephony applications **Visit** www.apc.com/wp?wp=69

#### **APC Podcast Portal**

Visit www.apc.com/podcast

#### **Energy University™ online education**

Energy University courses offer industry-leading education for IT professionals and deliver real-world expertise, where and when you need it.

Visit www.myenergyuniversity.com

To learn more about Schneider Electric solutions visit www.schneider-electric.com

Try our FREE, web-based applications to experiment with virtualization, efficiency, and more at tools.apc.com

### Make the most of your energy<sup>™</sup>

APC by Schneider Electric

132 Fairgrounds Road West Kingston, RI 02892-1517 (800) 788-2208

