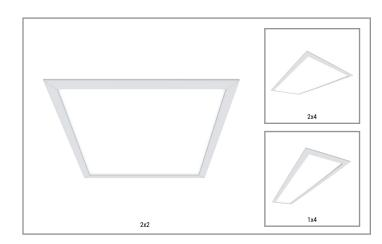
Project	Catalog #	Туре	
Prepared by	Notes	Date	



## **Interactive Menu** P

- Order Information page 2
- Photometric Data page 4
- Product Warranty

# **Metalux**

CGT

damp location

LED Backlit Panel

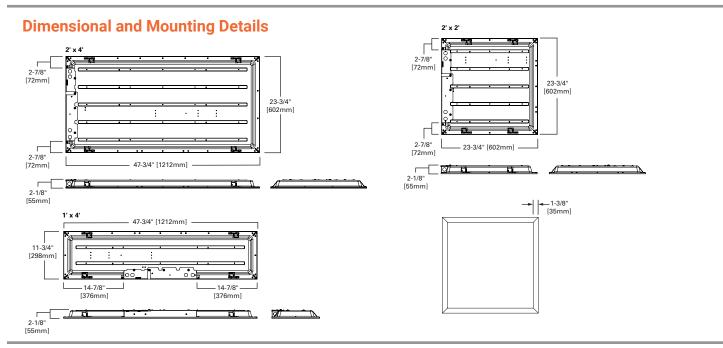
**Typical Applications** Offices • Education • Healthcare • Retail

# **Product Certification**



# **Top Product Features**

- · Steel housing is post-painted to increase efficacy, facilitate installation, and inhibit corrosion
- Acrylic micro-optics provide uniform illumination across the entire lens
- · Extruded aluminum door frame with welded and ground mitered corners, tightly seals to the housing for optimal performance and aesthetics
- 2-1/8" overall height ideal for shallow plenums
- Projected lumen maintenance based on TM21 testing standards is >L84, @60,000 hours





# **Ordering Information/Performance**

## UNV (120-277)

				0.01	Delivered	Wa	atts	Efficacy	(lm/W)	Input Cu	rrent (A)
Catalog	Size	UPC	сст	CRI (Min)	Nominal Lumens	120V	277V	120V	277V	120V	277V
14CGT4035C		080083879526	3500K	80	4189			106	108		
14CGT4040C	1x4	080083879540	4000K	80	4351	39.4	38.8	110	112	0.33	0.15
14CGT4050C		080083879861	5000K	80	4351			110	112		
22CGT3535C		080083880003	3500K	80	3449			110	109		
22CGT3540C	2x2	080083880027	4000K	80	3582	31.4	31.7	114	113	0.2	0.09
22CGT3550C		080083880041	5000K	80	3582	]		114	113		
24CGT4535C		080083880089	3500K	80	4268			110	112		
24CGT4540C		080083880102	4000K	80	4432	38.8	38	114	117	0.33	0.15
24CGT4550C		080083880126	5000K	80	4432	1		114	117	1	
24CGT5535C	2x4	080083880164	3500K	80	5139			110	111		
24CGT5540C		080083880188	4000K	80	5337	46.8	46.4	114	115	0.39	0.18
24CGT5550C		080083880201	5000K	80	5337			114	115		

\* All SKUs stocked in multiple North American DC's.

#### 347V

Catalog	Size	UPC	сст	CRI (Min)	Delivered Nominal Lumens	Watts	Efficacy (Im/W)	Input Current (A)
14CGT4035C-347		080083880249	3500K	80	4190		105	
14CGT4040C-347	1x4	080083880263	4000K	80	4351	39.9	109	0.11
14CGT4050C-347		080083880287	5000K	80	4351		109	
22CGT3535C-347		080083880409	3500K	80	3449		106	
22CGT3540C-347	2x2	080083880423	4000K	80	3582	32.6	110	0.09
22CGT3550C-347		080083880454	5000K	80	3582		110	
24CGT4535C-347		080083880492	3500K	80	4268		113	
24CGT4540C-347		080083880515	4000K	80	4432	37.9	117	0.11
24CGT4550C-347	04	080083880539	5000K	80	4432		117	
24CGT5535C-347	2x4	080083880577	3500K	80	5139		110	
24CGT5540C-347		080083880591	4000K	80	5337	46.7	114	0.13
24CGT5550C-347		080083880614	5000K	80	5337		114	

 $\star$  All SKU's stocked at Canada DC(s). 347V SKUs not available at Elk Grove Village.

#### Options

Catalog	Description	Example	Notes
EL7W (1)	7W EM Pack, Installed	22CGT3540-EL7W	Remote Indicator/Test Switch
EL14W <sup>(1)</sup>	14W EM Pack, Installed	14CGT4040C-EL14W	Remote Indicator/Test Switch
A3/8-4/18GDIM	6' Length, 3/8" Cable, 2 Wire, 2 Dimming Leads, Ground	24CGT4535C-A3/8-4/18G DIM	
A3/8-5/18GDIM	6' Length, 3/8" Cable, 3 Wire, 2 Dimming Leads, Ground	24CGT5540C-A3/8-5/18G DIM	
EL7W-A3/8-5/18GDIM	7W EM Pack, Installed, and 6' Flex, 3/8" Cable, 3 Wire, 2 Dimming Leads, Ground	14CGT4050C-EL14W-A3/8-5/18GDIM 22CGT3535C-EL7W-A3/8-4/18GDIM	EL7W and EL14W can be used with any of the optional flex. EM pack is always specified before (to the left of) the flex, in the catalog number.
	1x4 Regress Mount Kit, Installed	14CGT-4050-RMK2	
RMK2	2x2 Regress Mount Kit, Installed	22CGT-4050-RMK2	
	2x4 Regress Mount Kit, Installed	24CGT-4050-RMK2	

Notes: (1) Factory installed with remote test switch/indicator/laser test. For approximate delivered lumens multiply the lumens per watt of the desired fixture by the wattage of the emergency battery pack (100 lm/W x 7=700 lumens). IES-format photometry for luminaire under emergency operation available. Battery option increases total height by 1 inch.



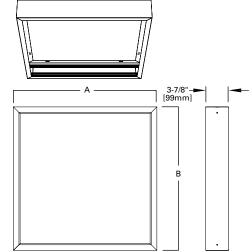
# Metalux

### Surface Mounting Options (1)

Catalog No.	Description	UPC	А	В	
CGTSURF24	2x4 CGT Surface Mount Kit	080083083107	24-5/8" [625mm]	48-5/8" [1235mm]	
CGTSURF22	2x2 CGT Surface Mount Kit	080083083121	24-5/8" [625mm]	24-5/8" [625mm]	
CGTSURF14 1x4 CGT Surface Mount Kit 080083083145 12-5/8" [321mm] 48-5/8" [1235mm]					
Note: (1) Cannot be used with EL7W or EL14W options.					

### **Drywall Frame Kit**

Catalog No.	Description	UPC	Size
DF-24W-U	2x4 dry wall frame kit	0662401232970	2x4
DF-22W-U	2x2 dry wall frame kit	0662401232963	2x2
DF-14W-U	1x4 dry wall frame kit	0662401232949	1x4



Regress Panel Field Assembly Luminaire

Kit ↓ 2" ↓ [51mm]

Ceiling Grid (by others)

#### **Regress Mount Kit**

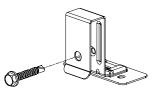
Catalog No.	Description	UPC	Size
RMK2-14-W	1x4 Regress Mount Kit	080083288021	1x4
RMK2-22-W	2x2 Regress Mount Kit	080083287185	2x2
RMK2-24-W	2x4 Regress Mount Kit	080083288007	2x4

### Suspension Kit

Catalog	UPC	Description		
FPSUS24-B	080083876686	2 point Y-hanger suspension kit includes sleeved aircraft cable, carabiner, ceiling connection, SO cord, cord connectors and round 4" J-box cover plate		
FPSUS24	080083258895	2 point Y-hanger suspension kit includes aircraft cable, carabiner, ceiling connection, SO cord, cord connectors and round 4" J-box cover plate		
Mounting height from ceiling Min.=7-1/4" [184mm] Max.=27" [286mm]				

#### **Ceiling Retention**

Catalog	UPC				
CGTEQ	080083083084				
Required by some local codes. Order one set for each fixture (Four clips per kit)					



#### Shipping Data

	1x4	2x2	2x4
Product Weight (lb.)	7.3	6.8	11.9
Packaged Weight (lb.)	8.4	8.4	14.5
Pallet Qty	54	36	18
Pallet Size	52" x 40"	53" >	( 49"

Load Data			
THD	<15% THD		
PF	>.94 PF		



# **Product Specifications**

#### Construction

- · Robust die-formed steel back plate is post-painted to ensure durability
- · Housing is absent of holes to resist debris/bug intrusion
- Aluminum door frame with mitered corners, tightly fastened to the housing

#### Mounting

- · Integral grid clips provided and include suspension / wire retention features
- Grid clip includes fold up hang points. Use FPSUS24 or other desired suspension methods for direct suspension
- "Earthquake clip" accessories available
- · Junction box constructed of code gauge galvanized steel with access plate
- Multiple Trade size KO provided and JBox is suitable for up to 12AWG wiring
- Surface and suspension kits available for use in grid or hard surfaces
- · Factory installed flexible with dimming leads available

#### Controls

- · Standard UNV 120 277V driver with 0-10V dimming, 10% standard
- Optional 347V driver with 0-10V dimming driver
- Can be used with tile mounted sensor or other remote mount controls

376 —		180° 170° 16	< 150°
032 —		$\dashv H$	140°
688 —			120° 110°
344 —			100°
0.0	X		90° 80° 70° 60° 50° 30°
		0° 10° 21	
	nah-0	15-doa	90-dea

# **Photometric Data**

#### Electrical

- Projected lumen maintenance based on TM21 testing standards is >L84 @60,000 hours
- Driver rated for FCC part 15 Class B for use in residential or commercial applications
- LEDs are 80 CRI (minimum) and available in 3500K, 4000K. and 5000K CCT

#### **Emergency Options**

- 120V-277V integral emergency battery pack comes in 7-watts or 14-watts
- Constant power to the LED system for controlled, predictable discharge
- Remote indicator test switch
- · Min. 90-minute backup period for code compliance

#### **Optical Shielding**

- · Acrylic micro-optics enable uniform distribution of the LEDs for uniform lens illumination
- · Frosted lens with smooth pattern delivers uniform illumination across the entire lens
- Durable lens with surface texture to minimize scratch and impact damage

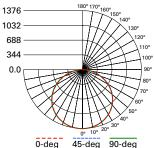
#### Compliance

- cULus listed for 25C ambient environments, indoor applications
- · IC rated for direct insulation contact
- Damp location listed
- · IESNA LM-79 and LM-80 standards compliant
- DesignLights Consortium® Qualified and classified for DLC Standard, refer to www.designlights.org for details
- Suitable for State of California Title 24 high efficacy luminaire
- · FCC part 15 class B (residential) compliant · Meets IP5X rating from the room side with no
- modification needed
- Fixture is rated for NSF/ANSI standard 2 Light fixture for Splash Zone and Non-Food Zone

#### Warranty

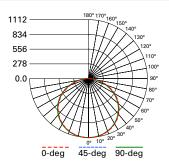
- Five year warranty
- · Extended warranty to 10 years available

## **View IES files**



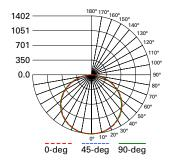
## 14CGT4040C Electronic Driver

Linear LED 4000K Spacing criterion: (II) 1.31 x mounting height, ( $\perp$ ) 1.31 x mounting height Lumens: 4351 Input Watts: 39.4W Efficacy: 110.4 LPW Test Report: 14CGT4040C.IES



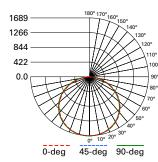
#### 22CGT3540C Electronic Driver

Linear LED 4000K Spacing criterion: (II) 1.32 x mounting height, ( $\perp$ ) 1.32 x mounting height Lumens: 3582 Input Watts: 31.4W Efficacy: 114.1 LPW Test Report: 22CGT3540C.IES



#### 24CGT4540C

Electronic Driver Linear LED 4000K Spacing criterion: (II) 1.31 x mounting height,  $(\bot)$  1.31 x mounting height Lumens: 4432 Input Watts: 38.8W Efficacy: 114.2 LPW Test Report: 24CGT4540C.IES



#### 24CGT5540C

Electronic Driver Linear LED 4000K Spacing criterion: (II) 1.31 x mounting height,  $(\perp)$  1.31 x mounting height Lumens: 5337 Input Watts: 46.8W Efficacy: 114.0 LPW Test Report: 24CGT5540C.IES



Cooper Lighting Solutions 1121 Highway 74 South Peachtree City, GA 30269 P: 770-486-4800 www.cooperlighting.com

© 2024 Cooper Lighting Solutions All Rights Reserved.

Specifications and dimensions subject to change without notice.