

Twin Diplexer, DCS 1800/UMTS 2100, AISG compatible, dc pass on Low port for Unit 1 and dc pass on High port for Unit 2

- Industry leading PIM performance
- Designed for network Modernization, introduction of LTE1800 on existing site
- Designed for network Modernization, introduction of UMTS2100 on existing site
- Twin configuration

OBSOLETE

This product was discontinued on: June 30, 2022

Replaced By:

E14F05P17 Twin Diplexer, DCS 1800/UMTS 2100, AISG compatible, dc pass all ports, with 4.3-10 connectors

Product Classification

Product Type Diplexer

General Specifications

Product Family CBC1821

Color Gray

Common Port Label COMM

Modularity 1+1-Pair

Mounting Pole | Wall

Mounting Pipe HardwareBand clamps (2)RF Connector Interface7-16 DIN Female

RF Connector Interface Body Style Long neck

Dimensions

 Height
 149 mm | 5.866 in

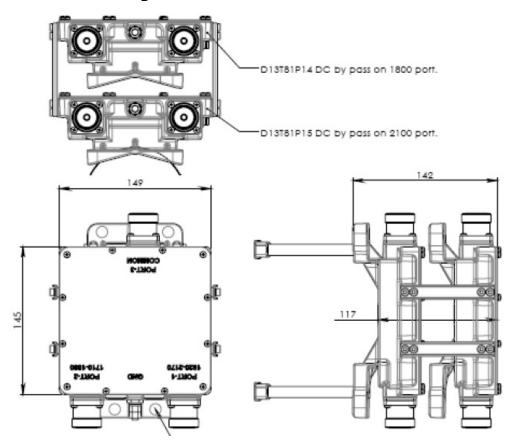
 Width
 145 mm | 5.709 in

 Depth
 117 mm | 4.606 in

Mounting Pipe Diameter Range 40–160 mm



Outline Drawing



Electrical Specifications

Impedance 50 ohm

License Band, Band Pass DCS 1800 | IMT 2100

Electrical Specifications, dc Power/Alarm

dc/AISG Pass-through, combinerBranch 1Branch 2dc/AISG Pass-through, demultiplexerBranch 1Branch 1Branch 2

Lightning Surge Current 3 kA

Lightning Surge Current Waveform 10/350 waveform

Electrical Specifications

 Sub-module
 1 | 2
 1 | 2

 Branch
 1
 2

Port Designation PORT 2 1710-1880 Port 1 1920-2170

Page 2 of 4

License Band

DCS 1800, Band Pass IMT 2100, Band Pass

Electrical Specifications, Band Pass

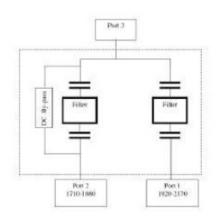
Frequency Range, MHz	1710-1880	1920-2170
Insertion Loss, typical, dB	0.15	0.25
Return Loss, minimum, dB	18	18
Return Loss, typical, dB	20	20
Isolation, minimum, dB	50	50
Input Power, RMS, maximum, W	250	250
3rd Order PIM, typical, dBc	-161	
3rd Order PIM Test Method	Two +43 dBm	

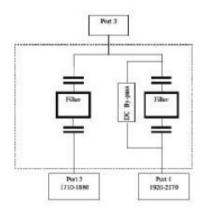
carriers

7th Order PIM, typical, dBc -168
7th Order PIM Test Method Two +43 d

Two +43 dBm carriers

Block Diagram





Environmental Specifications

Operating Temperature $-40 \, ^{\circ}\text{C} \text{ to } +60 \, ^{\circ}\text{C} \, (-40 \, ^{\circ}\text{F to } +140 \, ^{\circ}\text{F})$

Corrosion Test Method IEC 60068-2-11, 30 days

Ingress Protection Test Method IEC 60529:2001, IP67

Packaging and Weights

Included Mounting hardware

Volume 2.5 L

COMMSCOPE®

Weight, net

3.5 kg | 7.716 lb

Regulatory Compliance/Certifications

Agency

Classification

ISO 9001:2015

Designed, manufactured and/or distributed under this quality management system

