

DG JRC – Directorate E – Space, Security and Migration Cyber and Digital Citizens' Security Unit E3

Common Criteria Protection Profile

Digital Tachograph – Vehicle Unit (VU PP)

Compliant with Commission Implementing Regulation (EU) 2016/799 of 18 March 2016 implementing Regulation (EU) 165/2014 (Annex IC), as amended by (new regulation for mobility package), and as amended by:

- Commission Implementing Regulation (EU) 2018/502 of 28 February 2018
- Commission Implementing Regulation (EU) (new regulation for implementing mobility package and OSNMA)



Common Criteria Protection Profile	
Digital Tachograph – Vehicle Unit (VU PP)	

Foreword

This Protection Profile (PP) has been developed to outline the IT security requirements as defined in the Commission Implementing Regulation 2016/799 of 18 March 2016 implementing Regulation 165/2014 of the European Parliament and of the Council, Annex IC of [5] using the Common Criteria (CC) language and format (CC version 3.1 [1], [2],[3], Revision 5).

Regulation 2016/799 has been amended by the Commission Implementing Regulation (EU) 2018/502 of 28 February 2018.

(New regulation for implementing mobility package and OSNMA) has amended Regulation 165/2014 and Regulation 2016/799.

This is to enable developers of vehicle unit products to create their specific Security Target document according to CC, in order for the products to undergo a CC evaluation and certification process. The vehicle unit product certificate is one pre-requisite to obtain type approval for a vehicle unit product.

The development of this PP has been sponsored by the Joint Research Centre of the European Commission. The PP has been approved by the governmental IT security certification bodies organized within the Joint Interpretation Working Group (JIWG), which supports the mutual recognition of certificates under the umbrella of the European SOGIS-MRA (Agreement on Mutual Recognition of Information Technology Security Evaluation Certificates).

The authors are grateful to Bundesamt für Sicherheit in der Informationstechnik (BSI) for permission to use text from BSI-CC-PP-0057 in preparation of this protection profile.

The PP supports the intent of the European Commission to ensure a common and comparable level of assurance for the technical components of the Digital Tachograph System in Europe. This PP reflects the security requirements of the Regulation [5]. Detail is added to the security requirements, but in the event of any conflict the wording of the Regulation shall prevail. The coverage of the requirements of [5] by the CC Security Requirements defined in the current PP is stated in Annex B of this PP.

Notes and comments to this Protection Profile should be referred to:

European Commission
DG JRC – Directorate E – Space, Security and Migration
Cyber and Digital Citizens' Security Unit E3

PP Context

This section is informative and does not form part of the protection profile requirements.

Reference [5] identifies the need for a family of protection profiles covering the major elements of digital tachograph operation:

- A Protection Profile for the vehicle unit (VU),
- A Protection Profile for the tachograph card (TC),
- A Protection Profile for the motion sensor (MS),
- A Protection Profile for the external GNSS facility (EGF).

This document contains the protection profile for the vehicle unit only. As the vehicle unit is required to interface with the other elements, care has been taken to align the security functional requirements between them. The protection profile for vehicle unit also addresses two different cases related to possible interaction of the VU to an external GNSS facility. In case the VU is designed to be used with an EGF, the security requirements of the external GNSS facility are provided in the dedicated protection profile. In case the VU does not interact with an EGF, the GNSS facility is internal to the VU, and the PP for the external GNSS facility does not apply.

For these reasons the security functional requirements are presented in a modular manner, such that the consistency within the set of documents can be more easily determined.

The following diagram illustrates the operational environment and the relationship between the protection profiles.

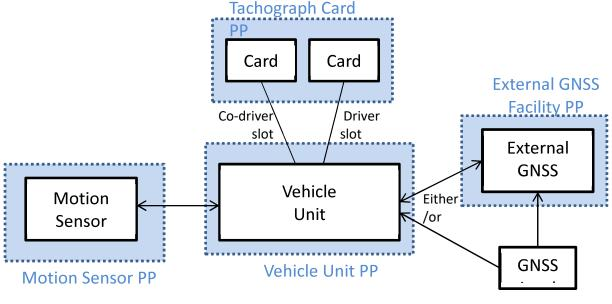


Figure 1 – Protection Profile context¹

The motion sensor monitors the vehicle and provides signals to the vehicle unit that are representative of vehicle movement and/or speed. The vehicle unit processes and stores the input

¹ As mentioned in Annex I C [5], when the vehicle unit is used with an external GNSS facility, the external GNSS facility is then considered to be a part of the vehicle unit. When the GNSS receiver is within the same physical boundary as the vehicle unit it is covered by this PP. When it has a separate physical boundary its protection is addressed through the relevant PP.

Common Criteria Protection Profile
Digital Tachograph – Vehicle Unit (VU PP)

data, associates data with human users, and provides external connectivity. Tachograph cards identify and authenticate human users to the vehicle unit, and provide data storage. A GNSS receiver receives GNSS satellite signals and based on those calculates the vehicle's position and speed, among other quantities. The GNSS receiver can be within the same physical boundary as the vehicle unit. Alternatively, the receiver may have separate physical boundary in the form of an External GNSS Facility (EGF).

This family of protection profiles addresses the evaluation of version 2 of the second generation digital tachograph components only. However, given the need to allow for a gradual migration from older to more recent components, it has been necessary to mandate a level of interoperability with first generation and version 1 of second generation components. This necessitates the support (mandatory or optional according to situation) for the communication protocols of the earlier generation to be expressed within the new protection profiles. Again, these security functional requirements have been separated for clarity.

Table of Contents

1	F	PP Intro	oduction	9
	1.1	PF	Reference	9
	1.2	TC	DE overview	9
	1	1.2.1	TOE definition and operational usage	9
	1	1.2.2	TOE configurations	11
	1	1.2.3	TOE major security features for operational use	13
	1	1.2.4	TOE type	15
	1	1.2.5	TOE connectivity	17
2	C	Confor	mance Claims	20
	2.1	CC	Conformance claim	20
	2.2	PF	claim	20
	2.3	Pa	ickage claim	20
	2.4	Co	onformance claim rationale	20
	2.5	Co	onformance statement	20
3	S	Securit	y Problem Definition	21
	3.1	In	troduction	21
	3	3.1.1	Assets	21
	3	3.1.2	Subjects and external entities	23
	3.2	Th	reats	24
	3.3	As	sumptions	26
	3.4	Oı	ganisational security policies	27
4	S	Securit	y Objectives	28
	4.1	Se	curity objectives for the TOE	28
	4.2	Se	curity objectives for the operational environment	29
5	E	Extend	ed Components Definition	32
	5.1	Ra	itionale for extended component	32
	5.2	Ex	tended component definition	32
	5	5.2.1	FCS_RNG Generation of random numbers	32
6	Т	ΓOE Se	curity Requirements	34
	6.1	Se	curity functional requirements for the TOE	34

6.1.1 Security functional requirements for the VU	34
6.1.2 Security functional requirements for external communication	s (2 nd Generation)54
6.1.3 Security functional requirements for external communication	s (1st generation)60
6.2 Security assurance requirements for the TOE	63
7 Rationale	64
7.1 Security objectives rationale	64
7.2 Security requirements rationale	68
7.2.1 Rationale for SFRs' dependencies	
7.2.2 Security functional requirements rationale	
7.2.3 Security assurance requirements rationale	
7.2.4 Security requirements – internal consistency	
8 Glossary and Acronyms	
8.1 Glossary	
8.2 Acronyms	
9 Bibliography	
Annex A – Key & Certificate Tables	
Annex B – Operations for FCS_RNG.1	
11.1 Class PTG.2	
11.2 Class PTG.3	
11.3 Class DRG.2	
11.4 Class DRG.3	116
11.5 Class DRG.4	117
11.6 Class NTG.1	118
Table of Tables	
Table 1 – Mode of operation	
Table 2 – Primary assets	
Table 3 – Secondary assets	
Table 4 – Subjects and external entities	
Table 6 – Threats addressed by the TOE and its operational environment	
Table 7 – Assumptions	

Table 8 – Organisational security policy	27
Table 9 – Security objectives for the TOE	29
Table 10 – Security objectives for the operational environment	31
Table 11 – Standardised domain parameters	57
Application note 32: Table 12 – Cipher suites	57
Table 13 – Security objectives rationale	65
Table 14 – SFRs' dependencies	71
Table 15 – Coverage of security objectives for the TOE by SFRs	75
Table 16 – Suitability of the SFRs	87
Table 17 – SARs' dependencies (additional to EAL4 only)	88
Table 18 – First-generation asymmetric keys generated, used or stored by a VU	100
Table 19 – First-generation symmetric keys generated, used or stored by a VU	101
Table 20 – First-generation certificates used or stored by a VU	102
Table 21 – Second-generation asymmetric keys generated, used or stored by a VU	105
Table 22 – Second-generation symmetric keys generated, used or stored by a VU	109
Table 23 – Second-generation certificates used or stored by a VU	113
Table of Figures	
Figure 1 – Protection Profile context	4
Figure 2 – VU configuration 1 (internal remote early detection communication facility and int	ternal
GNSS receiver)	12
Figure 3 – VU configuration 3 (external remote early detection communication facility and ex	cternal
GNSS receiver)	13
Figure 4 – VU typical lifecycle	16
Figure 5 – VU operational environment (internal remote early detection communication facil	ity /
internal GNSS receiver)	17
$ \label{figure 6-VU} \textbf{Figure 6-VU operational environment (external remote early detection communication facilities) } \\$	lity /
external GNSS facility)	18

1 PP Introduction

- 1 This section provides document management and overview information being required to register the protection profile and to enable a potential user of the PP to determine, whether the PP is of interest.
- 2 Annex IC of [5] requirements not included in this protection profile are not the subject of security certification.
- The vehicle unit general characteristics, functions and modes of operation are described in [5] Annex 1C, Chapter 2. The VU construction and functional requirements are specified in [5] Annex 1C, Chapter 3.

1.1 PP Reference

Title: Common Criteria Protection Profile: Digital Tachograph – Vehicle Unit

(VU PP)

Sponsor: Joint Research Centre, European Commission

Editors: Julian Straw, David Bakker, Jacques Kunegel, Luigi Sportiello

CC version: 3.1(Revision 5)

Assurance level: EAL4 augmented with ATE_DPT.2 and AVA_VAN.5

Version number: 1.15

Registration: BSI-CC-PP-0094-V2

Keywords: Digital Tachograph, Vehicle Unit

1.2 TOE overview

1.2.1 TOE definition and operational usage

- The Target of Evaluation (TOE) addressed by this protection profile is a second generation vehicle unit (VU) in the sense of [5] Annex 1C, intended to be installed in road transport vehicles. Its purpose is to record, store, display, print and output data related to driver activities. The VU records and stores human user activities data in its internal data memory. It also records human user activities data in tachograph cards. The VU outputs data to display, printer and external devices.
- The TOE is connected to a motion sensor from which it obtains the vehicle's motion data. Information from the motion sensor is corroborated by vehicle motion information derived from a GNSS receiver, and optionally by other sources independent of the motion sensor. The TOE may be connected to
 - an external remote early detection facility (a DSRC communication module), to allow remote early detection equipment to detect possible manipulation or misuse of the VU, and to
 - b. an external GNSS facility, to allow for recording of the position of the vehicle at certain points during the daily working period, and providing a second source of vehicle motion information.
- Both of these devices may alternatively be embedded in the VU, which may in these cases be connected to suitable external antennas or contain embedded antennas. The VU may also

communicate with external devices involved in Intelligent Transport Systems through an optional wireless interface.

- 7 With regard to security requirements of GNSS and remote early detection functionalities:
 - a. When the GNSS receiver is within the same physical boundary as the VU, its protection is addressed by this PP. When the VU is used with an external GNSS facility, the external GNSS facility has to be considered to be a part of the VU. However, the external GNSS facility has then a separate physical boundary, its protection is explicitly addressed through the External GNSS Facility PP, and it is outside the boundary of the TOE for this PP.
 - b. When the VU is used with an external remote early detection communication facility, the latter is considered to be a part of the VU. However, no security requirement from this PP applies directly to it, and it is outside the boundary of the TOE defined in this PP. When the remote early detection communication facility is within the same physical boundary as the VU no security requirement is directly applicable to it. However, it may benefit from the protections against physical attacks provided by the VU housing, and it is shown inside the boundary of the TOE in Figure 2.
- 8 Human users identify themselves to the TOE using tachograph cards.
- 9 The physical scope of the TOE is a device to be installed in a vehicle. The TOE consists of
 - a. a hardware box including
 - i. a processing unit,
 - ii. a data memory,
 - iii. a real time clock,
 - iv. two smart card interface devices for driver and co-driver,
 - v. a printer,
 - vi. a display,
 - vii. a visual warning system,
 - viii. facilities for entry of human user's inputs,
 - ix. embedded software
 - b. related user manual(s), in whichever form.
- 10 The TOE must also support external connections or interfaces to the following:
 - a. a motion sensor (MS);
 - b. two smart cards;
 - c. a power supply;
 - d. global navigation system(s) (GNSS);
 - e. a remote early detection communication reader;
 - f. external device(s) for ITS applications;

- g. other devices used for calibration, software update and diagnostics;
- h. intelligent dedicated equipment for data download.
- 11 The TOE supports connection to GNSS either through equipment contained within the TOE enclosure, or through connection to an external device supporting the connection.
- 12 The TOE receives motion data from the motion sensor, activity data via the facilities for entry of user data, as well as GNSS data. It stores all these user data internally and can export them to the tachograph cards inserted, to the display, to the printer, and to electrical interfaces.
- 13 The TOE has four modes of operation:
 - operational mode,
 - control mode,
 - calibration mode,
 - company mode.
- 14 The TOE switches to the appropriate mode of operation according to the valid tachograph cards inserted into the card interface devices, as shown in the table below. The modes of operation are significant in that certain operations can be carried out only whilst in certain modes of operation (see [5] Annex 1C, section 2.3]). Note that the shaded boxes below denote a card conflict, and will trigger an audit event.

Mode of operation		Driver slot					
		No card	Driver card	Control card	Workshop card	Company card	
	No card	Operational	Operational	Control	Calibration	Company	
slot	Driver card	Operational	Operational	Control	Calibration	Company	
Co-driver	Control card	Control	Control	Control	Operational	Operational	
p-03	Workshop card	Calibration	Calibration	Operational	Calibration	Operational	
_	Company card	Company	Company	Operational	Operational	Company	

Table 1 - Mode of operation

1.2.2 TOE configurations

15 The following figures depict two different possible TOE configurations. It should be noted that although the printer mechanism is part of the TOE, the paper documents that it produces are not. Also Bluetooth pairing and Bluetooth connection of the ITS interface are outside the scope of the TOE.

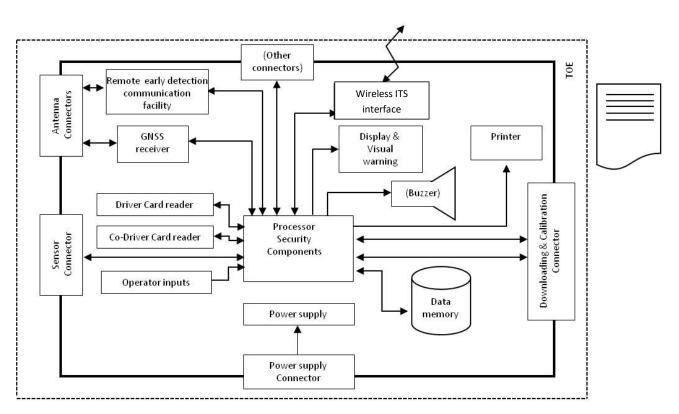


Figure 2 – VU configuration 1 (internal remote early detection communication facility and internal GNSS receiver)

In Figure 2, antenna connectors need not be used, in the case antennas are internal to the VU.

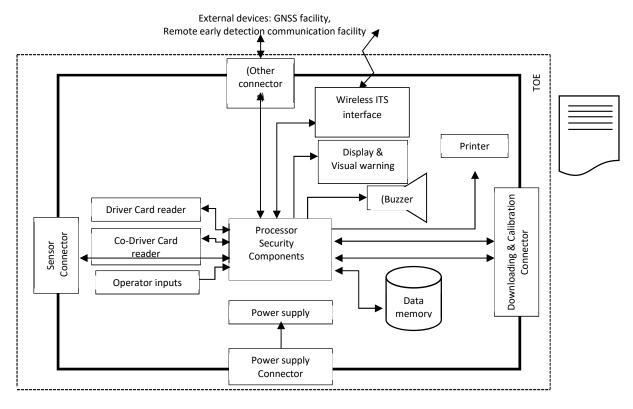


Figure 3 – VU configuration 3 (external remote early detection communication facility and external GNSS receiver)

- The TOE addressed by the protection profile will have one of four different configurations (external/internal relating to the TOE physical boundary):
 - Configuration 1: Internal GNSS receiver and internal remote early detection communication facility (Figure 2),
 - Configuration 2: Internal GNSS receiver and external remote early detection communication facility,
 - Configuration 3: External GNSS receiver and external remote early detection communication facility (
 - Figure 3),
 - Configuration 4: External GNSS receiver and internal remote early detection communication facility.
- 17 A VU may conform to this protection profile in any of these configurations. The applicable configuration shall be stated in the security target.

1.2.3 TOE major security features for operational use

- 18 The TOE security features aim to:
 - protect the data memory in such a way as to prevent unauthorised access to and manipulation of the data and detecting any such attempts,

- protect the confidentiality, integrity and authenticity of data exchanged between the motion sensor and the vehicle unit,
- protect the integrity, authenticity and, where applicable, confidentiality of data exchanged between the vehicle unit and the tachograph cards,
- protect the integrity and authenticity of data exchanged between the vehicle unit and the external GNSS facility, if and only if the TOE is connected to an EGF,
- protect the confidentiality, integrity and authenticity of data output through the remote early detection communication for control purposes, and
- protect the integrity, authenticity and non-repudiation of data downloaded.
- 19 These main security features are provided by the security services described below.

1.2.3.1 Identification and authentication

The TOE identifies and authenticates tachograph cards and motion sensors. The TOE identifies and authenticates the external GNSS facility, if no internal GNSS receiver is present.

1.2.3.2 Access control to functions and stored data

- 21 The TOE controls access to stored data and functions based on the mode of operation.
- The TOE regularly sends its current remote early detection data to the internal or external remote early detection communication facility (REDCF). This data is encrypted and authenticated. The data can be accessed by any remote early detection communication reader that interrogates the REDCF, without any authentication being necessary. Access to remote early detection communication data is controlled on the basis of possession of the correct key from which the TOE-specific decryption key can be derived.

1.2.3.3 Accountability of users

User activity is recorded such that users can be held accountable for their actions.

1.2.3.4 Audit of events and faults

24 The TOE detects and records a range of events and faults.

1.2.3.5 Residual information protection for secret data

25 Encryption keys and certificates are deleted from the TOE when no longer needed, such that the information can no longer be retrieved.

1.2.3.6 Integrity and authenticity of exported data

The integrity and authenticity of user data exported (downloaded) to an external storage medium, in accordance with [5] Annex 1C, Appendix 7, is assured through the use of digital signatures.

1.2.3.7 Stored data accuracy

27 Data stored in the TOE fully and accurately reflects the input values from all sources (motion sensor, VU real time clock, calibration connector, Tachograph cards, VU keyboard, GNSS, external GNSS facility (if applicable)).

1.2.3.8 Reliability of services

The TOE provides features that aim to assure the reliability of its services. These features include, but are not limited to self-testing, physical protection, control of executable code, resource management, and secure handling of events. If the TOE allows applications other than the tachograph application, then separation of application execution and security data must be implemented.

1.2.3.9 Data exchange

The confidentiality and integrity of data exchange with the remote early detection communication reader and the control or workshop card is maintained as required by [5] Annex 1C, Appendix 11.

1.2.4 TOE type

- The TOE type is a second-generation digital tachograph vehicle unit². Second generation digital tachographs, called smart tachographs, include a connection to the global navigation satellite system (GNSS) facility, a remote early detection communication facility, and an interface with intelligent transport systems.
- 31 The typical life cycle of the VU is depicted in Figure 4 below.
- The security policy defined by this protection profile focuses on the operational phase in the end user environment. However, some single properties of the calibration phase, being significant for the security of the TOE in its operational phase, are also considered by the current PP. The TOE distinguishes between its calibration and operational phases by modes of operation as defined in [5]: operational, control and company modes presume the operational phase, whereby the calibration mode presumes the calibration phase of the VU.
- A security evaluation/certification conformant to this PP will have to consider all life phases to the extent required by the assurance package chosen here for the TOE (see section 6.2 below). Usually, the TOE delivery from its manufacturer to the first customer (an approved workshop³) happens exactly at the transition from the manufacturing to the calibration phase.

² Note that if the VU is designed to operate with an external GNSS facility, the TOE is only a part of the VU. The terms VU or vehicle unit is often used within the PP interchangeably with the term TOE, but it is important to recognise the distinction when an external GNSS facility is present.

³ A vehicle manufacturer may also be an approved workshop.

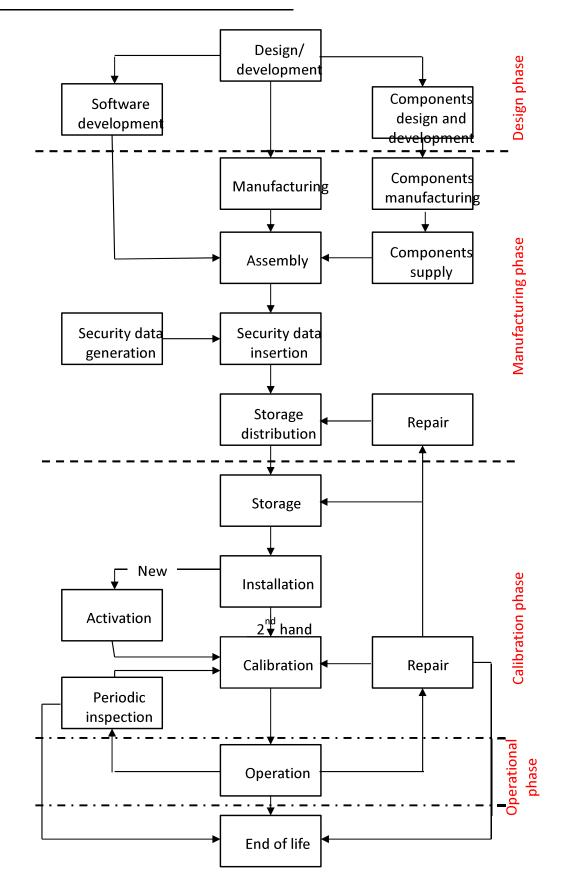


Figure 4 – VU typical lifecycle

Note that Repair in the above diagram may include refurbishment, in which case depersonalisation may be required. The ST author should show the lifecycle model for the TOE.

1.2.5 TOE connectivity

The vehicle unit's operational environment is depicted in Figure 5 and

35 Figure 6 below.

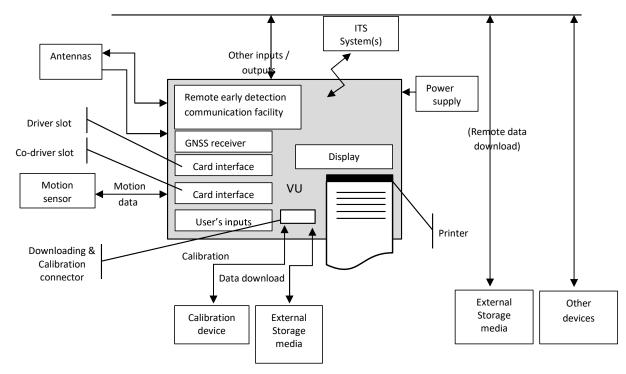


Figure 5 – VU operational environment (internal remote early detection communication facility / internal GNSS receiver)

- 36 The following TOE-external components are
 - a) mandatory for a proper TOE operation:
 - power supply (e.g. from the vehicle in which the TOE is installed)
 - motion sensor
 - access to GNSS signals (either provided within the TOE or through an external GNSS facility (see [5] Annex 1C, Appendix 12))
 - DSRC connection to a remote early detection communication reader (either provided within the TOE or through an external remote early detection communication facility (see [5] Annex 1C, Appendix 14));
 - b) functionally necessary for an Annex I C compliant operation:
 - calibration device (calibration phase only)
 - tachograph cards (four different types)
 - printer paper
 - external storage media for data download

- connection to ITS systems (see [5] Annex 1C, Appendix 13);
- c) helpful for a convenient TOE operation, but not required:
 - connection to the vehicle network (e.g. CAN-connection, see [7]).

Application note 1: The TOE will verify whether the connected motion sensor, tachograph cards, and external GNSS facility (if applicable) possess appropriate credentials showing that they belong to the digital tachograph system. A security certification according to [5], Annex 1C, Appendix 10 is a prerequisite for the type approval of a motion sensor, tachograph cards, and of an external GNSS facility.

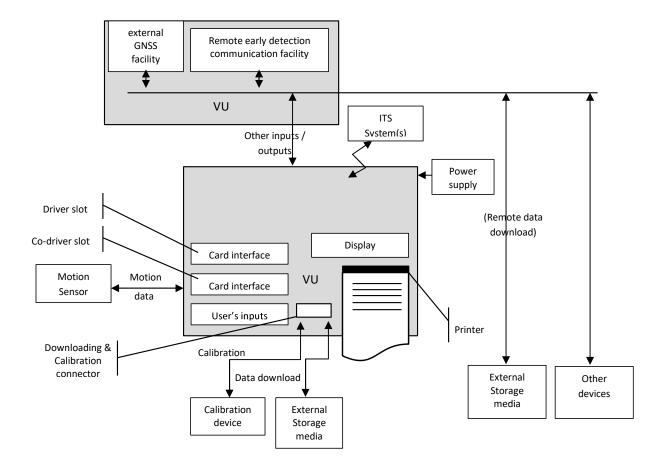


Figure 6 - VU operational environment (external remote early detection communication facility / external GNSS facility)

Application note 2: Due to the necessity of ensuring a smooth transition between the 1st generation digital tachograph system and the 2nd generation specified in [5], Annex IC, the TOE is operated and used not only with 2nd generation tachograph cards, but also with 1st generation tachograph cards (i.e. using the security mechanisms and card interface protocol specified in [5] Annex 1C for the 1st generation). This applies to 1st generation driver, company and control cards, but not to workshop cards, mainly because 1st generation workshop cards do not contain the security

elements necessary to pair the TOE with 2nd generation motion sensors. The capability of the TOE to be used with 1st generation tachograph cards may be suppressed once and forever by workshops, so that 1st generation tachograph cards can no longer be accepted by the TOE. This may only be done after the European Commission has launched a procedure aiming to request workshops to do so, for example during the periodic inspection of recording equipment. Such procedure may be needed according to the results of a digital tachograph system threat assessment.

The TOE therefore contains both 1^{st} generation and 2^{nd} generation security elements, and is able to execute both 1^{st} generation and 2^{nd} generation security mechanisms, according to the generation of the cards that are inserted in the TOE.

Full details of inter-generational operability requirements are in [5], Annex IC, Appendix 15.

2 Conformance Claims

2.1 CC conformance claim

- 37 This protection profile claims conformance to:
 - Common Criteria for Information Technology Security Evaluation, Part 1: Introduction and General Model; CCMB-2017-04-001, Version 3.1, Revision 5, April 2017 [1]
 - Common Criteria for Information Technology Security Evaluation, Part 2: Security Functional Components; CCMB-2017-04-002, Version 3.1, Revision 5, April 2017 [2]
 - Common Criteria for Information Technology Security Evaluation, Part 3: Security Assurance Components; CCMB-2017-04-003, Version 3.1, Revision 5, April 2017 [3]

as follows:

Part 2 extended,

Part 3 conformant (EAL4 augmented by ATE_DPT.2 and AVA_VAN.5).

2.2 PP claim

38 This protection profile does not claim conformance to any other protection profile.

2.3 Package claim

This protection profile claims conformance to the assurance package defined in [5] Annex 1C, Appendix 10, as follows:

"SEC_006 The assurance level for each Protection Profile shall be EAL4 augmented by the assurance components ATE_DPT.2 and AVA_VAN.5"

2.4 Conformance claim rationale

This protection profile does not claim any conformance with other protection profiles. Therefore, no conformance claim rationale is provided here.

2.5 Conformance statement

This protection profile requires *strict* conformance of any security target or protection profile claiming conformance to this protection profile.

3 Security Problem Definition

3.1 Introduction

3.1.1 Assets

The primary assets to be protected by the TOE are (please refer to the glossary in section 8 for the term definitions):

No.	Asset	Definition	Property to be maintained by the current security policy
1	user data (recorded by or stored in the TOE)	Any data, other than security data (see Annex A) recorded or stored by the VU, as required by [5], Annex 1C, Sections 3.12.1 and 3.12.3 to 3.12.18.	Integrity Authenticity
2	user data transferred between the TOE and an external connected device ⁴	All user data being transferred from or to the TOE. A TOE communication partner can be: - a motion sensor, - a tachograph card - an external GNSS facility (if present) - a remote early detection communication facility, or - an external medium for data download - GNSS, including the Open Service of Galileo, supporting Navigation Messages Authentication (OSNMA). Motion data and location data are part of this asset. User data can be received and sent.	Integrity Authenticity

Table 2 – Primary assets

- 43 All these primary assets represent User Data in the sense of the CC.
- The secondary assets also having to be protected by the TOE in order to achieve a sufficient protection of the primary assets are:

⁴ No security functions are prescribed for the protection of data transferred through an ITS interface. Therefore for the purposes of this PP it is not an asset to be protected, and it is not listed here

No.	Asset	Definition	Property to be maintained by the current security policy
3	TOE design information	Design information for the TOE that could facilitate an attack.	Confidentiality Integrity Authenticity
4	TOE software	Source code (uncompiled or reverse engineered) for the TOE that could facilitate an attack, and executable code in the TOE.	Confidentiality ⁵ Integrity Authenticity
5	TOE hardware	Hardware used to implement and support TOE functions.	Integrity
6	TOE immanent secret security data	Secret security elements (i.e. symmetric and private keys) used by the TOE in order to enforce its security functionality (see Annex A).	Confidentiality Integrity Authenticity
7	TOE immanent non-secret security data	Non-secret security elements (i.e. certificates and public keys) used by the TOE in order to enforce its security functionality (see Annex A).	Integrity Authenticity
8	TOE internal clock	Time source within a vehicle unit.	Integrity
9	Digital map	Digital map stored in the TOE, supporting TOE functions, as required by [5], Annex 1C, Section 3.12.19.	Integrity Authenticity

Table 3 – Secondary assets

Application note 3: The workshop card requires authentication of a human user by requiring him to present a correct PIN value to the card. The vehicle unit (i) transmits the PIN verification value input by the human user to the card, and (ii) receives the card response to this verification attempt. A workshop tachograph card can only be used within the calibration phase (see A.Card_Availability below), which is presumed to be trustworthy (see A.Approved_Workshops below). Hence, no threat agent is presumed while using a workshop tachograph card. In this context, the VU is not required to secure a PIN verification value and any card response to a verification attempt.

45 The secondary assets represent the TSF and TSF-data in the sense of the CC.

⁵ The confidentiality property applies to some parts of the TOE software only, which process confidential assets

3.1.2 Subjects and external entities

The subjects and external entities considered by this protection profile are listed in the following table:

No.	Role	Definition	
1	Human user	Human users are to be understood as legitimate human user of the TOE. The legitimate human users of the VU comprise drivers, controllers, workshops and companies. A human user is in possession of a valid tachograph card.	
2	Unknown user	Unauthenticated user	
3	Motion sensor	Part of the recording equipment, providing a signal representative of vehicle speed and/or distance travelled. A MS possesses credentials for its authentication and their validity is verifiable. Valid credentials are MS serial number encrypted with the identification key together with pairing key encrypted with the master key.	
4	Tachograph card	Smart cards intended for use with the recording equipment. Tachograph cards allow for identification by the recording equipment of the identity (or identity group) of the cardholder and allow for data transfer and storage. A tachograph card is one of the following types: - driver card,	
		- control card,	
		- workshop card,	
		- company card.	
		A tachograph card possesses valid credentials for its authentication and their validity is verifiable. Valid credentials for 1 st generation cards are a certified key pair for authentication being verifiable up to EUR.PK. Valid credentials for 2 nd generation cards are a certified key pair for authentication, being verifiable up to a EUR certificate known by the VU (possibly via a link certificate). ⁶	
5	External GNSS facility	An external GNSS facility possesses credentials for its authentication and their validity is verifiable. Only applicable if an external GNSS facility is used.	
		Valid credentials are a certified key pair for authentication, being verifiable up to a EUR certificate known by the VU (possibly via a link certificate).	
6	Remote early detection communication reader	The equipment used to perform targeted roadside checks.	

 $^{\rm 6}$ See Annex A for definitions of European level (EUR) keys and certificates.

No.	Role	Definition
7	External ITS device	Intelligent Transport Systems (ITS) connected using a standardised interface.
8	Unknown equipment	A technical device not possessing valid credentials for its authentication, or for which validity of its credentials is not verifiable.
9	Attacker	An attacker is a threat agent (a person or a process acting on his behalf) trying to undermine the security policy defined by the current PP, especially to change properties of the assets that have to be maintained. The attacker is assumed to possess an at most <i>high</i> attack potential. Please note that the attacker might assume any subject role recognised by the TOE.
10	GNSS	Satellites supporting authentication of navigation messages, e.g. Open Service of Galileo, supporting Navigation Messages Authentication (OSNMA) This role is only applicable for the internal GNSS receiver configuration.

Table 4 – Subjects and external entities

The table above defines the subjects in the sense of the CC that can be recognised by the TOE independent of their nature (human or connected entity). Where a successful appropriate identification and authentication process takes place, the TOE creates – for each of those respective external entities – an 'image' inside, and 'works' then with this TOE internal image (also called subject in the CC). From this point of view, the TOE itself does not distinguish between 'subjects' and 'external entities'. There is no dedicated subject with the role 'attacker' within the current security policy, whereby an attacker might 'capture' any subject role recognised by the TOE.

3.2 Threats

- 47 This section describes the threats to be averted by the TOE independently or in collaboration with its IT environment. These threats arise from the assets protected by the TOE and the method of TOE's use in the operational environment.
- 48 The threats are defined in the following tables.

Label	Threat
T.Card_Data_Exchange	Attackers could try to modify user data while being exchanged between VU and tachograph cards (addition, modification, deletion, replay of data).
T.Remote_Detect_Data	Attackers could try to modify user data, concerning possible manipulation or misuse, targeted to remote early detection equipment roadside checks (addition, modification, deletion, replay of data).
T.Output_Data	Attackers could try to modify, and thus misrepresent, user data during output (print, display or download).

Table 5 – Threats addressed solely by the TOE.

Label	Threat
T.Access	Attackers (e.g. human users) could try to access functions not allowed to them (e.g. drivers gaining access to calibration function), to modify or delete user data.
T.Calibration_Parameters	Human users could try to use a miscalibrated TOE (through calibration data modification, or through organisational weaknesses) to misrepresent activity data. Both calibration data and activity data are part of user data.
T.Clock	Attackers could try to modify the internal clock of the TOE, and interfere with the correct operation of the TOE.
T.Design	Attackers could try to gain illicit knowledge of TOE design information and TOE software, either from manufacturer's material (e.g. through theft or bribery) or from reverse engineering, interfere with the correct operation of the TOE.
T.Environment	Attackers could use environmental attacks (thermal, electromagnetic, optical, chemical or mechanical) to interfere with processing of user data.
T.Fake_Devices	Attackers could try to connect unknown equipment (fake motion sensor, tachograph card or external GNSS facility) to the TOE to misrepresent user activity data (data at rest or being transferred between the TOE and an external connected device).
T.Hardware	Attackers could try to modify TOE hardware, and interfere with the correct operation of the TOE.
T.Identification	Human users could try to use several identities or no identity to misrepresent user activity data.
T.Motion_Sensor	Attackers could try to modify motion data (addition, modification, deletion, replay of signal), to misrepresent user activity data.
T.Location_Data	Attackers could try to modify location data when transmitted by an external GNSS facility (addition, modification, deletion, replay of signal) ⁷ to misrepresent user activity data.
T.Power_Supply	Attackers could try to interfere with the recording or transmission of user data by modifying (cutting, reducing, increasing) the TOE's power supply to interfere with its correct operation.
T.Security_Data	Attackers could try to gain illicit knowledge of TOE immanent security data during security data generation or transport or storage in the equipment, and attempt to misrepresent user activity data.
T.Software	Attackers could try to modify TOE software in order to interfere with the correct operation of the TOE.

 7 T.Location_Data may be regarded as not applicable when an internal GNSS receiver is used.

T.Stored_Data	Attackers could try to modify stored data (TOE immanent security data or user data) in order to misrepresent user activity data).
T.Tests	The use of non-invalidated test modes or of existing back doors by an attacker could interfere with the correct recording or transmission of user data.

Table 6 – Threats addressed by the TOE and its operational environment

3.3 Assumptions

- 49 This section describes the assumptions that are made about the operational environment in order to be able to provide the security functionality. If the TOE is placed in an operational environment that does not uphold these assumptions it may be unable to operate in a secure manner.
- 50 The assumptions are provided in the following table.

Short name	Assumption
A.Activation	Vehicle manufacturers and fitters or workshops activate the TOE after its installation at the latest before the vehicle is used in scope of Regulation (EC) N° 561/2006.
A.Approv_Workshops	The Member States approve, regularly control and certify trusted fitters and workshops to carry out installations, calibrations, checks, inspections, repairs.
A.Card_Availability	Tachograph cards are available to the TOE human users and delivered by Member State authorities to authorised persons only.
A.Card_Traceability	Card delivery is traceable (white lists, black lists), and black lists are used during security audits.
A.Cert_Infrastructure	Within the European Smart Tachograph system required key pairs and corresponding certificates are generated, managed and communicated using standardised and secure methods (see [5] Annex 1C, Chapter 3).
A.Controls	Law enforcement controls of the TOE will be performed regularly and randomly, and must include security audits (as well as visual inspection of the TOE).
A.Driver_Card_Unique	A driver possesses, at one time, one valid driver card only.
A.Faithful_Calibration	Approved fitters and workshops enter proper vehicle parameters in recording equipment during calibration.
A.Inspections	Recording equipment will be periodically inspected and calibrated.
A.Compliant_Drivers	Drivers use their cards in accordance with provided guidance, and properly select their activity for those that are manually selected.

A.Type_Approved_Dev	The TOE will only be operated together with a motion sensor and an external GNSS facility (if applicable) that are type approved according to [5] Annex 1C.8
A.Bluetooth	Bluetooth pairing and Bluetooth connection of the ITS interface are sufficiently secure not to compromise the objectives of this PP.

Table 7 – Assumptions

3.4 Organisational security policies

- This section shows the organisational security policies that are to be enforced by the TOE, its operational environment, or a combination of the two.
- 52 The organisational security policies are provided in the following table.

Short name	Organisational Security Policy
P.Crypto	The cryptographic algorithms described in [5] Annex 1C, Appendix 11 shall be used where data confidentiality, integrity, authenticity and/or non-repudiation need to be protected.

Table 8 – Organisational security policy

 $^{^{8}}$ Type approval requirements include Common Criteria certification against the relevant digital tachograph protection profile.

4 Security Objectives

- This section identifies the security objectives for the TOE and for its operational environment. The security objectives are a concise and abstract statement of the intended solution to the problem defined by the security problem definition. The role of the security objectives is threefold:
 - provide a high-level, natural-language solution of the problem;
 - divide this solution into two part-wise solutions, that reflect that different entities each have to address a part of the problem;
 - demonstrate that these part-wise solutions form a complete solution to the problem.

4.1 Security objectives for the TOE

The TOE security objectives address the protection to be provided by the TOE, independent of the TOE environment, and are listed in the table below.

Short name	Security objective for the TOE
O.Access	The TOE must control user access to functions and data on the basis of user type and identity.
O.Authentication	The TOE must authenticate users and connected entities (when a trusted path or trusted channel ⁹ needs to be established towards these users).
O.Accountability	The TOE must collect accurate accountability data.
O.Audit	The TOE must audit attempts to undermine system security and trace them to associated users.
O.Integrity	The TOE must maintain stored data integrity.
O.Output	The TOE must ensure that data output accurately reflects data measured or stored.
O.Processing	The TOE must ensure that processing of inputs to derive user data is accurate.
O.Reliability	The TOE must provide a reliable service.
O.Secure_Exchange	The TOE must secure data exchanges with the motion sensor, with tachograph cards, with the external GNSS facility (if applicable) and with the remote early detection communication reader.

⁹ Trusted channel is referred to in [5], Annex IC, Appendix 11 as a secure messaging session.

O.Software_Update	The TOE must check the authenticity and integrity of TOE software updates before installing them. 10
	Software apaates before mistaining trieffi.

Table 9 – Security objectives for the TOE

4.2 Security objectives for the operational environment

The security objectives for the operational environment address the protection that must be provided by the TOE environment, independent of the TOE itself, and are listed in the table below.

Specific phase	Short name	Security objective for the environment
Design phase	OE.Development	VU developers must ensure that the assignment of responsibilities during development is done in a manner which maintains IT security
Manufacturing phase	OE.Manufacturing	VU manufacturers must ensure that the assignment of responsibilities during manufacturing is done in a manner which maintains IT security and that during the manufacturing process the VU is protected from physical attacks which might compromise IT security
	OE.Data_Generation	Security data generation algorithms must be accessible to authorised and trusted persons only.
	OE.Data_Transport	Security data must be generated, transported, and inserted into the TOE, in such a way to preserve its appropriate confidentiality and integrity
	OE.Delivery	VU manufacturers, vehicle manufacturers and fitters or workshops must ensure that handling of the TOE is done in a manner which maintains IT security.
	OE.Software_Update	Software revisions must be granted security certification before they can be implemented in the TOE.
	OE.Data_Strong	Security data inserted into the TOE for compatibility with 2 nd generation tachograph cards, motion sensors, EGFs (if present) and remote early detection communication readers

 $^{^{10}}$ The ST author must add iterations of FCS components to describe the approach employed to protect the authenticity and integrity of the software update.

Specific phase	Short name	Security objective for the environment
		must be as cryptographically strong as required by [5] Annex 1C, Appendix 11 Part B. Security data inserted into the TOE for compatibility with 1 st generation tachograph cards and motion sensors must be as cryptographically strong as required by [5] Annex 1C, Appendix 11 Part A.
	OE.Test_Points	All commands, actions or test points, specific to the testing needs of the manufacturing phase of the VU must be disabled or removed before the end of the manufacturing process.
Calibration phase	OE.Activation	Vehicle manufacturers and fitters or workshops must activate the TOE after its installation before the vehicle is used in scope of Regulation (EC) N° 561/2006.
	OE.Approv_Workshops	Installation, calibration and repair of recording equipment must be carried out by trusted and approved fitters or workshops.
	OE.Faithful_Calibration	Approved fitters and workshops must enter proper vehicle parameters in recording equipment during calibration.
Operational phase	OE.Card_Availability	Tachograph cards must be available to TOE human users and delivered by Member State Authorities to authorised persons only.
	OE.Card_Traceability	Card delivery shall be traceable (white lists, black lists), and black lists must be used during security audits.
	OE.Controls	Law enforcement controls must be performed regularly and randomly, and must include security audits.
	OE.Driver_Card_Unique	A driver must possess, at one time, one valid driver card only.
	OE.Compliant_Drivers	Drivers must use their cards in accordance with provided guidance, and must properly select their activity for those that are manually selected.
	OE.Regular_Inspection	Recording equipment must be periodically inspected and calibrated.

Specific phase **Short name** Security objective for the environment OE.Type_Approval_MS The Motion Sensor of the recording equipment connected to the TOE must be type approved according to [5] Annex 1C. OE.Type_Approval_EGF The external GNSS facility connected to the TOE (if applicable) must be type approved according to [5] Annex 1C12. **OE.Bluetooth** Bluetooth pairing and Bluetooth connection of the ITS interface must be established such that they are sufficiently secure not to allow compromise of the assets. OE.EOL When no longer in service the TOE must be disposed of in a secure manner, which means, as a minimum, that the confidentiality of symmetric and private cryptographic keys has to be safeguarded..

Table 10 – Security objectives for the operational environment

Please note that the design and the manufacturing phases are not the intended usage environments for the TOE (see section 1.2.4). The security objectives for these phases being due to the current security policy (OE.Development, OE.Manufacturing, OE.Test_Points, OE.Delivery) are subject to the assurance class ALC. Hence, the related security objectives for the design and the manufacturing phases do not address any potential *TOE user* and, therefore, cannot be reflected in the documents of the assurance class AGD. The remaining security objectives for the manufacturing phase (OE.Sec_Data_Generation, OE.Sec_Data_Transport and OE.Sec_Data_Strong) are subject to the ERCA and MSA Policies and, therefore, are not specific for the TOE.

¹¹ Identification and authentication of the motion sensor depends on the motion sensor having implemented the required mechanisms to support it.

¹² OE.Type_Approval_EGF may be regarded as trivially met when an internal GNSS facility is used.

5 Extended Components Definition

- 57 This protection profile uses a component that is defined as an extension to CC Part 2.
- The extended component is FCS_RNG.1 Generation of random numbers. This component is fully defined and justified in [8] Section 3. This PP defines a restricted set of ways in which the extended component can be used in a security target. These are set out in Annex B, and further information is provided in [8].

5.1 Rationale for extended component

59 CC Part 2 [2] defines two components FIA_SOS.2 and FCS_CKM.1 that are similar to FCS_RNG.1. However, FCS_RNG.1 allows the specification of requirements for the generation of random numbers in a manner that includes necessary information for intended use, as is required here. These details describe the quality of the generated data that other security services rely upon. Thus by using FCS_RNG a PP or ST author is able to express a coherent set of SFRs that include the generation of random numbers as a security service.

5.2 Extended component definition

This section describes the functional requirements for the generation of random numbers, which may be used as secrets for cryptographic purposes or authentication. The IT security functional requirements for a TOE are defined in an additional family (FCS_RNG) of the Class FCS (Cryptographic support).

5.2.1 FCS_RNG Generation of random numbers

Family behaviour

This family defines quality requirements for the generation of random numbers that are intended to be used for cryptographic purposes.

Component levelling

FCS_RNG: Generation of random numbers 1

FCS_RNG.1 Generation of random numbers, requires that the random number generator implements defined security capabilities and that the random numbers meet a defined quality metric.

Management: FCS_RNG.1

63 There are no management activities foreseen.

Audit: FCS RNG.1

64 There are no auditable events foreseen

FCS_RNG.1 Generation of random numbers

Hierarchical to:

Dependencies: -

FCS_RNG.1.1 The TSF shall provide a [selection: physical, non-physical true,

deterministic, hybrid physical, hybrid deterministic] random number generator that implements: [assignment: list of security capabilities].

FCS_RNG.1.2 The TSF shall provide random numbers that meet [assignment: a

defined quality metric].

6 TOE Security Requirements

- This section defines the detailed security requirements that shall be satisfied by the TOE. The statement of **TOE security requirements** defines the *functional* and *assurance* security requirements that the TOE needs to satisfy in order to meet the security objectives for the TOE.
- The CC allows several operations to be performed on security requirements (on the component level); refinement, selection, assignment, and iteration are defined in paragraph 8.1 of Part 1 [1] of the CC. Each of these operations is used in this PP.
- The **refinement** operation is used to add detail to a requirement, and, thus, further restricts a requirement. Refinements of security requirements are denoted in such a way that added words are in **bold text** and changed words are crossed out.
- The **selection** operation is used to select one or more options provided by the CC in stating a requirement. Selections that have been made by the PP author are denoted by <u>underlined text</u>. Selections to be filled in by the ST author appear in square brackets with an indication that a selection is to be made, [selection:], and are *italicised*.
- The **assignment** operation is used to assign a specific value to an unspecified parameter, such as the length of a password. Assignments that have been made by the PP author are denoted by <u>underlined text</u>. Assignments to be filled in by the ST author appear in square brackets with an indication that an assignment is to be made [assignment:], and are *italicised*. In some cases the assignment made by the PP authors defines a selection to be performed by the ST author. Thus, this text is underlined and italicised like *this*.
- 70 The **iteration** operation is used when a component is repeated with varying operations. Iteration is denoted by showing a number and identifier in brackets after the component name, and the iteration number after each element designator.

6.1 Security functional requirements for the TOE

This section is subdivided to show security functional requirements that relate to the TOE itself, and those that relate to external communications. This is to facilitate comparison of the communication requirements between this PP and others in the PP family. Section 6.1.1 addresses requirements for the VU. Section 6.1.2 addresses the communication requirements for 2nd generation tachograph cards to be used with the TOE. Section 6.1.3 addresses the communication requirements for 1st generation tachograph cards to be used with the TOE.

6.1.1 Security functional requirements for the VU

6.1.1.1 Class FAU Security Audit

6.1.1.1.1 FAU GEN.1 Security audit data generation

Hierarchical to: -

Dependencies: FPT_STM.1 Reliable time stamps

FAU_GEN.1.1 The TSF shall be able to generate an audit record and display a visual

warning of the following auditable events:

a) Start-up and shutdown of the audit functions;

- b) All auditable events for the [selection, choose one of: *minimum, basic, detailed, not specified*] level of audit; and
- c) [The events listed in [5] Annex 1C, section 3.9].
- FAU_GEN.1.2 The TSF shall record within each audit record at least the following information:
 - a) Date and time of event, type of event, subject identity, and the outcome (success or failure) of the event¹³, and
 - b) For each audit event type, based on the auditable event definitions of the functional components included in the PP/ST, [the data to be recorded for each event type listed in [5] Annex 1C, sections 3.12.8 and 3.12.9].

6.1.1.1.2 FAU_SAR.1 Audit review

Hierarchical to:

Dependencies: FAU GEN.1 Audit data generation

FAU SAR.1.1 The TSF shall provide [anyone, subject to the requirements of [5] Annex

<u>1C paragraph 13</u>] with the capability to read [the information required to be recorded by FAU GEN.1 and imported motion sensor audit data]

from the audit records.

FAU_SAR.1.2 The TSF shall provide the audit records in a manner suitable for the user

to interpret the information.

6.1.1.1.3 FAU_STG.1 Protected audit trail storage

Hierarchical to: -

Dependencies: FAU GEN.1 Audit data generation

FAU_STG.1.1 The TSF shall protect the stored audit records in the audit trail from

unauthorised deletion.

FAU_STG.1.2 The TSF shall be able to [selection, choose one of: *prevent*, *detect*¹⁴]

unauthorised modifications to the stored audit records in the audit trail.

6.1.1.1.4 FAU_STG.4 Prevention of audit data loss

Hierarchical to: FAU STG.3 Action in case of possible audit data loss

Dependencies: FAU_STG.1 Protected audit trail storage

¹³ The outcome of the event need only be recorded where such a concept is relevant to the event.

¹⁴ Audit records are "events/faults" defined in [5] Annex 1C, Sections 3.9, 3.12.8 and 3.12.9. A compromised audit record will trigger a "(code:14H) Stored user data integrity error", see Appendix 1, 2.70 "EventFaultType".

FAU_STG.4.1 The TSF shall [overwrite the oldest stored audit records] and

[assignment: other actions to be taken in case of audit storage failure] if

the audit trail is full.

Application note 4: As a minimum the data memory shall be able to hold events data as required by [5] Annex 1C, section 3.12.8 without overwriting.

Application note 5: The requirements in FAU_STG.1 and FAU_STG.4 apply equally to imported motion sensor audit data as to audit data generated by the TOE.

6.1.1.2 Class FCO Communication

6.1.1.2.1 FCO NRO.1 Selective proof of origin

Hierarchical to:

Dependencies: FIA_UID.1 Timing of identification

FCO_NRO.1.1 The TSF shall be able to generate evidence of origin for [data downloads

to external media and DSRC transmissions to the remote early detection

<u>communication reader</u>] at the request of the [<u>originator¹⁵</u>] **in**

accordance with [5], Annex 1C, Appendix 11, Chapters 14 and 13,

respectively.

FCO_NRO.1.2 The TSF shall be able to relate the [identity (VU private key (VU Sign.SK)

and VU DSRC key (VU_{DSRC} MAC))] of the originator (vehicle unit) of the information, and the [user data to be downloaded to external media and remote tachograph monitoring data transmitted to the remote early detection communication reader] of the information to which the

evidence applies.

FCO NRO.1.3 The TSF shall provide a capability to verify the evidence of origin of

information to [recipient] given [that the digital signature or the MAC can be verified (see [5], Annex 1C, Appendix 11, Chapters 14 and 13].

6.1.1.3 Class FDP User data protection

6.1.1.3.1 FDP ACC.1 Subset access control (1:FIL)

Hierarchical to:

Dependencies: FDP_ACF.1 Security attribute based access control

FDP_ACC.1.1(1:FIL)The TSF shall enforce the [File Structure SFP¹⁶] on [assignment: list of

subjects, objects, and operations among subjects and objects covered by

the SFP].

¹⁵ The originator is the vehicle unit.

¹⁶ As defined in FDP_ACC.1(1:FIL) and FDP_ACF.1.1(1:FIL)

Application note 6: Tachograph application and data files structure shall be created during the manufacturing process and then locked against any non authorised modification or deletion. Through software update, an authorised modification or deletion may occur. This SFR iteration relates to application and data file structures themselves.

6.1.1.3.2 FDP_ACF.1 Security attribute based access control (1:FIL)

Hierarchical to: -

Dependencies: FDP_ACC.1 Subset access control

FMT_MSA.3 Static attribute initialisation

FDP_ACF.1.1(1:FIL)The TSF shall enforce the [File Structure SFP] to objects based on the following [assignment: list of subjects and objects controlled under the indicated SFP, and for each, the SFP-relevant security attributes, or named groups of SFP-relevant attributes].

- FDP_ACF.1.2(1:FIL)The TSF shall enforce the following rules to determine if an operation among controlled subjects and controlled objects is allowed: [none].
- FDP_ACF.1.3(1:FIL)The TSF shall explicitly authorise access of subjects to objects based on the following additional rules: [none].
- FDP_ACF.1.4(1:FIL)The TSF shall explicitly deny access of subjects to objects based on the following additional rules: [application and data files structure and access conditions shall be created during the manufacturing process, and then locked from any non authorised future modification or deletion].

6.1.1.3.3 FDP_ACC.1 Subset access control (2:FUN)

Hierarchical to: -

Dependencies: FDP_ACF.1 Security attribute based access control

FDP_ACC.1.1(2:FUN) The TSF shall enforce the [Function SFP¹⁷] on [assignment: list of subjects, objects, and operations among subjects and objects covered by the SFP].

Application note 7: The assignment in this iteration relates to control over access to operational modes, calibration functions, time adjustment, manual entry of data, and tachograph card removal.

6.1.1.3.4 FDP_ACF.1 Security attribute based access control (2:FUN)

Hierarchical to: -

Dependencies: FDP ACC.1 Subset access control

FMT MSA.3 Static attribute initialisation

FDP_ACF.1.1(2:FUN) The TSF shall enforce the [Function SFP] to objects based on the following [assignment: list of subjects and objects controlled under the

¹⁷ As defined in FDP_ACC.1(2:FUN) and FDP_ACF.1.1(2:FUN)

indicated SFP, and for each, the SFP-relevant security attributes, or named groups of SFP-relevant attributes].

FDP_ACF.1.2(2:FUN) The TSF shall enforce the following rules to determine if an operation among controlled subjects and controlled objects is allowed: [

- the rules listed in [5], Annex 1C, section 2.3 related to mode of operation;
- <u>before its activation the VU shall give access to the calibration</u> function, even if not in calibration mode;
- <u>after its activation the VU shall fully enforce functions and data access rights as follows:</u>
 - <u>a)</u> the calibration function shall be accessible in the calibration mode only,
 - b) the roadside calibration checking function shall be accessible in the control mode only,
 - c) the company locks management function shall be accessible in the company mode only,
 - <u>d)</u> the monitoring of control activities function shall be operational in the control mode only,
 - <u>e)</u> the downloading function shall not be accessible in the operational mode, with the following exceptions
 - i) as an optional feature, the recording equipment may, in any mode of operation, download data through any another means to a company authenticated through this channel (in such a case, company mode data access rights shall apply to this download),
 - ii) downloading a driver card when no other card type is inserted into the VU;
- the time adjustment function shall also allow for triggered adjustment of the current time, in calibration mode;
- driver activity and location data, stored on valid driver and/or workshop cards, shall be updated with activity and location data manually entered by the cardholder only for the period from last card withdrawal to current insertion;
- the release of tachograph cards shall function only when the vehicle is stopped and after the relevant data have been stored on the cards, and the release of the card shall require positive action by the human user].
- FDP_ACF.1.3(2:FUN) The TSF shall explicitly authorise access of subjects to objects based on the following additional rules: [none].
- FDP_ACF.1.4(2:FUN) The TSF shall explicitly deny access of subjects to objects based on the following additional rules: [
 - the TOE shall deny access to first generation tachograph cards if their use has been suppressed by a workshop].

_

6.1.1.3.5 FDP_ACC.1 Subset access control (3:DAT)

Hierarchical to: -

Dependencies: FDP_ACF.1 Security attribute based access control

FDP_ACC.1.1(3:DAT) The TSF shall enforce the [Data SFP¹⁸] on [assignment: list of subjects, objects, and operations among subjects and objects covered by

the SFP].

Application note 8: The assignment in this iteration relates to control over access to VU identification data, MS identification data, External GNSS Facility identification data, calibration data, security data and MS audit records¹⁹.

6.1.1.3.6 FDP_ACF.1 Security attribute based access control (3:DAT)

Hierarchical to: -

Dependencies: FDP ACC.1 Subset access control

FMT_MSA.3 Static attribute initialisation

FDP_ACF.1.1(3:DAT) The TSF shall enforce the [Data SFP] to objects based on the following [assignment: list of subjects and objects controlled under the indicated SFP, and for each, the SFP-relevant security attributes, or named groups of SFP-relevant attributes].

FDP_ACF.1.2(3:DAT) The TSF shall enforce the following rules to determine if an operation among controlled subjects and controlled objects is allowed:

- vehicle unit identification data is stored by the manufacturer and cannot be modified (except for software version related data, the approval number and the digital map version identifier which may be changed in case of a software update);
- the vehicle unit is able to record and store in its data memory, and prevent unauthorised modification of the serial number, approval number pairing date related to the 20 most recent pairings of motion sensors ²⁰;
- the vehicle unit is able to record and store in its data memory, and prevent unauthorised modification of the serial number, approval number and coupling date related to the 20 most recent coupled external GNSS facilities (if applicable)²¹;
- the vehicle unit is able to record and store in its data memory, and prevent unauthorised modification of known calibration parameters at the moment of activation, and data relevant to the first calibration following activation, the first calibration in the current vehicle, the

¹⁸ As defined in FDP ACC.1(3:DAT) and FDP ACF.1.1(3:DAT)

¹⁹ These data are generated by the Motion Sensor, rather than by the TOE. Hence they represent, from the point of view of the TOE, just a kind of data to be stored.

²⁰ This shall be done as a minimum on pairing.

²¹ This shall be done as a minimum on coupling.

<u>five most recent calibrations (if several calibrations happen in the</u> same day only the last one of the day shall be saved);

- the vehicle unit is able to record and store in its data memory, and prevent unauthorised modification of data relevant to the most recent time adjustment and the five largest time adjustments outside the frame of a regular calibration;
- the vehicle unit is able to store, and prevent unauthorised modification of the keys and certificates identified in Annex A, managed by the manufacturer;
- the vehicle unit is able to store in its data memory, and prevent unauthorised modification of the name of the manufacturer, address of the manufacturer, part number, serial number, software version number, software version installation date, year of manufacture, approval number and digital map version identifier;
- the vehicle unit is able to record and store in its data memory, and prevent unauthorised modification of audit records generated by the motion sensor;
- the vehicle unit is able to record and store in its data memory, and prevent unauthorised modification of audit records generated by the external GNSS facility (if applicable);
- the vehicle unit is able to record and store in its data memory, and prevent unauthorised modification of the digital map used for border crossing monitoring].

FDP_ACF.1.3(3:DAT) The TSF shall explicitly authorise access of subjects to objects based on the following additional rules: [none].

FDP_ACF.1.4(3:DAT) The TSF shall explicitly deny access of subjects to objects based on the following additional rules: [

- The TSF shall prevent access to secret cryptographic keys other than for use by the TSF in its cryptographic operations].

6.1.1.3.7 FDP_ACC.1 Subset access control (4:UDE)

Hierarchical to:

Dependencies: FDP_ACF.1 Security attribute based access control

FDP_ACC.1.1(4:UDE) The TSF shall enforce the [<u>User_Data_Export_SFP</u>²²] on [assignment: list of subjects, objects, and operations among subjects and objects covered by the SFP].

Application note 9: The assignment in this iteration relates to control over access to data exported to a tachograph card that is related to the cardholder for the period of insertion.

Page 40 of 118

²² As defined in FDP_ACC.1(4:UDE) and FDP_ACF.1.1(4:UDE)

6.1.1.3.8 FDP ACF.1 Security attribute based access control (4:UDE)

Hierarchical to: -

Dependencies: FDP ACC.1 Subset access control

FMT_MSA.3 Static attribute initialisation

FDP_ACF.1.1(4:UDE) The TSF shall enforce the [<u>User Data Export SFP</u>] to objects based on the following [assignment: *list of subjects and objects controlled under the indicated SFP, and for each, the SFP-relevant security attributes, or named groups of SFP-relevant attributes*].

FDP_ACF.1.2(4:UDE) The TSF shall enforce the following rules to determine if an operation among controlled subjects and controlled objects is allowed:

- the vehicle unit shall update data stored on valid driver, workshop and control cards with all necessary data relevant to the period while the card is inserted and relevant to the cardholder²³;
- the recording equipment shall update driver activity and places data stored on valid driver and/or workshop cards, with activity and places data manually entered by the cardholder;
- <u>only a controller can read remote early detection communication</u> facility data].
- FDP_ACF.1.3(4:UDE) The TSF shall explicitly authorise access of subjects to objects based on the following additional rules: [assignment: rules, based on security attributes, that explicitly authorise access of subjects to objects].
- FDP_ACF.1.4(4:UDE) The TSF shall explicitly deny access of subjects to objects based on the following additional rules: [
 - In operational mode the TOE shall not output to display, printer or external devices any personal identification²⁴ or card number²⁵ unless they correspond to an inserted tachograph card;
 - <u>In company mode driver related data shall only be output for periods</u> where no lock exists or no other company holds a lock;
 - When no card is inserted driver related data shall be output relating only to the current and previous 8 calendar days].

6.1.1.3.9 FDP ACC.1 Subset access control (5:IS)

Hierarchical to:

Dependencies: FDP ACF.1 Security attribute based access control

FDP_ACC.1.1(5:IS) The TSF shall enforce the [Input_Sources SFP²⁶] on [assignment: list of subjects, objects, and operations among subjects and objects covered by the SFP].

²³ See [5] Annex 1C, Chaper 3.14.1 and 3.14.2.

²⁴ Personal identification (surname and first name) shall be blanked.

²⁵ Card number shall be partially blanked (every odd character).

²⁶ As defined in FDP_ACC.1(5:IS) and FDP_ACF.1.1(5:IS)

Application note 10: The assignment in this iteration relates to control over use of data only from a valid source. This covers vehicle motion data, the VU's real time clock, recording equipment calibration parameters, tachograph cards and human user inputs. It also covers prevention of external inputs being accepted as executable code.

6.1.1.3.10 FDP_ACF.1 Security attribute based access control (5:IS)

Hierarchical to: -

Dependencies: FDP_ACC.1 Subset access control

FMT_MSA.3 Static attribute initialisation

FDP_ACF.1.1(5:IS) The TSF shall enforce the [Input Sources SFP] to objects based on the

following [assignment: list of subjects and objects controlled under the indicated SFP, and for each, the SFP-relevant security attributes, or

named groups of SFP-relevant attributes].

FDP_ACF.1.2(5:IS) The TSF shall enforce the following rules to determine if an operation among controlled subjects and controlled objects is allowed: [

the vehicle unit shall ensure that data related to vehicle motion,
 GNSS signals, the real-time clock, recording equipment calibration
 parameters, tachograph cards and human user's inputs may only be
 processed from the right input sources].

FDP_ACF.1.3(5:IS) The TSF shall explicitly authorise access of subjects to objects based on the following additional rules: [none].

FDP_ACF.1.4(5:IS) The TSF shall explicitly deny access of subjects to objects based on the following additional rules: [

- <u>inputs from external sources shall not be accepted as executable</u> code].

6.1.1.3.11 FDP_ETC.2 Export of user data with security attributes

Hierarchical to: -

Dependencies: FDP ACC.1 Subset access control, or

FDP IFC.1 Subset information flow control

FDP_ETC.2.1 The TSF shall enforce the [User Data Export SFP] when exporting user

data controlled under the SFP(s), outside the TOE.

FDP_ETC.2.2 The TSF shall export the user data with the user data's associated

security attributes.

FDP ETC.2.3 The TSF shall ensure that the security attributes, when exported outside

the TOE, are unambiguously associated with the exported user data.

FDP ETC.2.4 The TSF shall enforce the following rules when user data is exported

from the TOE: [

 tachograph cards data update shall be such that, when needed and taking into account card actual storage capacity, most recent data replace oldest data; the vehicle unit shall export data to tachograph cards with
 associated security attributes such that the card will be able to verify
 its integrity and authenticity;

- the vehicle unit shall download data to external storage media with associated security attributes such that downloaded data integrity and authenticity can be verified].

6.1.1.3.12 FDP_ITC.1 Import of user data without security attributes

Hierarchical to: -

Dependencies: [FDP_ACC.1 Subset access control, or

FDP_IFC.1 Subset information flow control] FMT_MSA.3 Static attribute initialisation

FDP_ITC.1.1 The TSF shall enforce the [Input Sources SFP] when importing user data,

controlled under the SFP, from outside of the TOE.

FDP_ITC.1.2 The TSF shall ignore any security attributes associated with the user

data when imported from outside the TOE.

FDP ITC.1.3 The TSF shall enforce the following rules when importing user data

controlled under the SFP from outside the TOE: [

- the vehicle unit shall ensure that data related to recording equipment calibration parameters, human user's inputs and GNSS data may only be processed from the right input sources].

6.1.1.3.13 FDP_ITC.2 Import of user data with security attributes

Hierarchical to: -

Dependencies: [FDP ACC.1 Subset access control, or

FDP_IFC.1 Subset information flow control]
[FTP ITC.1 Inter-TSF trusted channel, or

FTP TRP.1 Trusted path]

FPT_TDC.1 Inter-TSF basic TSF data consistency

FDP_ITC.2.1 The TSF shall enforce the [Input Sources SFP] when importing user data,

controlled under the SFP, from outside of the TOE.

FDP ITC.2.2 The TSF shall use the security attributes associated with the imported

user data.

FDP_ITC.2.3 The TSF shall ensure that the protocol used provides for the

unambiguous association between the security attributes and the user

data received.

FDP_ITC.2.4 The TSF shall ensure that interpretation of the security attributes of the

imported user data is as intended by the source of the user data.

FDP ITC.2.5 The TSF shall enforce the following rules when importing user data

controlled under the SFP from outside of the TOE: [

- the vehicle unit shall ensure that data related to vehicle motion,
 tachograph cards and external GNSS facility (if applicable) may only
 be processed from the right input sources;
- the vehicle unit shall verify the integrity and authenticity of motion data and audit data imported from the motion sensor;
- upon detection of a motion data integrity or authenticity error the <u>TOE</u> shall generate an audit record, and continue to use the imported data;
- the vehicle unit shall verify the integrity and authenticity of data imported from tachograph cards;
- upon detection of a card data integrity or authenticity error the TOE shall generate an audit record, and not use the data;
- the vehicle unit shall verify the integrity and authenticity of data imported from the external GNSS facility (if applicable);
- upon detection of an external GNSS facility data integrity or authenticity error the TOE shall generate an audit record, and not use the data;
- inputs from external sources shall not be accepted as executable code;
- software updates shall be verified by cryptographic security attribute before being implemented].

Application note 11: Software update is a mandatory function of the vehicle unit, as per [5], Annex 1C. Updating the stored digital map belongs to this function.

6.1.1.3.14 FDP_ITT.1 Basic internal transfer protection

Hierarchical to: -

Dependencies: FDP_ACC.1 Subset access control or

FDP IFC.1 Subset information flow control

FDP ITT.1.1 The TSF shall enforce the [Data SFP] to prevent [modification] of user

data when it is transmitted between physically-separated parts of the

TOE.

6.1.1.3.15 FDP RIP.1 Subset residual information protection

Hierarchical to: Dependencies: -

FDP_RIP.1.1 The TSF shall ensure that any previous information content of a

temporarily stored resource is made unavailable upon the [selection: allocation of the resource to, deallocation of the resource from] the

following objects: [

Temporarily stored cryptographic keys that are listed in Table 18,
 Table 19, Table 21 and Table 22;

- <u>PIN:</u> the verification value of the workshop card PIN temporarily stored in the TOE during its calibration (at most by the end of the calibration phase);

[assignment: list of further objects]].

Application note 12: The component FDP_RIP.1 concerns in this PP only the temporarily stored (e.g. in RAM) instantiations of objects in question. In contrast, the component FCS_CKM.4 relates to any instantiation of cryptographic keys, independent of whether it is of temporary or permanent nature. Making the permanently stored instantiations of the keys in Annex A – Key & Certificate Tables that are marked as having to be made unavailable at decommissioning the TOE is a matter of the related organisational policy.

Application note 13: The functional family FDP_RIP possesses a general character, so that it is applicable not only to user data (as assumed by the class FDP), but also to TSF-data. Applied to cryptographic keys, FDP_RIP.1 requires a quality metric ('any previous information content of a resource is made unavailable') for key destruction in addition to FCS_CKM.4 that merely requires a fact of key destruction according to a method/standard.

6.1.1.3.16 FDP_SDI.2 Stored data integrity monitoring and action (1)

Hierarchical to: FDP_SDI.1 Stored data integrity monitoring

Dependencies:

FDP_SDI.2.1(1) The TSF shall monitor user data stored in containers controlled by the TSF

in the TOE's data memory for [integrity errors]-on all objects, based on

the following attributes [assignment: user data attributes].

FDP_SDI.2.2(1) Upon detection of a data integrity error, the TSF shall [generate an audit

record].

6.1.1.3.17 FDP_SDI.2 Stored data integrity monitoring and action (2)

Hierarchical to: FDP_SDI.1 Stored data integrity monitoring

Dependencies: -

FDP_SDI.2.1(2) The TSF shall monitor user data stored in containers controlled by the TSF

in the TOE's data memory for [inconsistency between motion data and GNSS data, [assignment: other motion data integrity errors]] on all objects, based on the following attributes [selection: user data

attributes].

FDP_SDI.2.2(2) Upon detection of a data integrity error, the TSF shall [generate an audit

record].

6.1.1.3.18 FDP_SDI.2 Stored data integrity monitoring and action (3)

Hierarchical to: FDP_SDI.1 Stored data integrity monitoring

Dependencies: -

The TSF shall monitor user data stored in containers controlled by the TSF in the TOE's data memory for [inconsistency between motion data and stored driver activity data, [assignment: other motion data integrity errors]] on all objects, based on the following attributes [selection: user data].

Application note 14: Driver activity data are specified in [5] Annex 1C, Section 3.12.4

FDP_SDI.2.2(3) Upon detection of a data integrity error, the TSF shall [generate an audit record].

6.1.1.4 Class FIA Identification and authentication

6.1.1.4.1 FIA_AFL.1 Authentication failure handling (1:TCL)

Hierarchical to: -

Dependencies: FIA_UAU.1 Timing of authentication

FIA_AFL.1.1(1:TCL) The TSF shall detect when [5] unsuccessful authentication attempts occur related to [local tachograph card authentication].

FIA_AFL.1.2(1:TCL) When the defined number of unsuccessful authentication attempts has been [surpassed], the TSF shall [

- a) Generate an audit record of the event,
- b) Warn the human user,
- c) Assume the human user to be an Unknown User and the card to be non-valid].

Application note 15: A vehicle unit has to perform a mutual authentication procedure with a company card independent of whether this card is connected locally or remotely. Therefore, the functional security requirements concerning identification and authentication of the company card are independent of the physical card location. The only difference is in the required reaction to an unsuccessful authentication attempt.

6.1.1.4.2 FIA_AFL.1 Authentication failure handling (2:TCR)

Hierarchical to: -

Dependencies: FIA UAU.1 Timing of authentication

FIA_AFL.1.1(2:TCR)The TSF shall detect when [5] unsuccessful authentication attempts occur related to [remote tachograph company card authentication].

FIA_AFL.1.2(2:TCR)When the defined number of unsuccessful authentication attempts has been [surpassed], the TSF shall [warn the remotely connected company].

Application note 16: FIA_AFL.1(2:TCR) is only applicable if the TOE provides a remote download facility (see [5] Annex 1C paragraph 193).

6.1.1.4.3 FIA AFL.1 Authentication failure handling (3:MS)

Hierarchical to:

Dependencies: FIA_UAU.1 Timing of authentication

FIA_AFL.1.1(3:MS) The TSF shall detect when [assignment: positive integer number] unsuccessful authentication attempts occur related to [motion sensor authentication], while not in calibration mode.

- FIA_AFL.1.2(3:MS) When the defined number of unsuccessful authentication attempts has been [surpassed], the TSF shall [
 - a) Generate an audit record of the event,
 - b) Warn the user,
 - c) Continue to accept and use non-secured motion data sent by the motion sensor].

Application note 17: The positive integer number expected in FIA_AFL.1.1(3:MS) and FIA_AFL.1.1(4:EGF) shall be \leq 3, outside the calibration mode.

6.1.1.4.4 FIA AFL.1 Authentication failure handling (4:EGF)

Hierarchical to: -

Dependencies: FIA_UAU.1 Timing of authentication

FIA_AFL.1.1(4:EGF)The TSF shall detect when [positive integer number] unsuccessful authentication attempts occur related to [external GNSS facility authentication].

FIA_AFL.1.2(4:EGF)When the defined number of unsuccessful authentication attempts has been [surpassed], the TSF shall [generate an audit record of the event].

6.1.1.4.5 FIA_ATD.1 User attribute definition (1:TC)

Hierarchical to: Dependencies: -

FIA_ATD.1.1(1:TC) The TSF shall maintain the following list of security attributes belonging to individual users tachograph cards:[

- a) User group:
 - i) <u>Driver (driver card)</u>
 - ii) Controller (control card),
 - iii) Workshop (workshop card),
 - iv) Company (company card),
 - v) <u>Unknown (no card inserted);</u>
- b) <u>User ID:</u>
 - i) The card issuing member state code and the card number,
 - ii) <u>Unknown if the user group is Unknown</u>].

Application note 18: For further details see [5] Annex 1C, section 3.12.13 and Appendix 1 2.73 and 2.74.

6.1.1.4.6 FIA_UAU.3 Unforgeable authentication

Hierarchical to:
Dependencies: -

FIA_UAU.3.1 The TSF shall [detect and prevent] use of authentication data that has

been forged by any user of the TSF.

FIA_UAU.3.2 The TSF shall [detect and prevent] use of authentication data that has

been copied from any other user of the TSF.

Application note 19: This requirement relates to the motion sensor, tachograph cards, and, if applicable, the external GNSS facility.

6.1.1.4.7 FIA_UAU.5 Multiple authentication mechanisms

Hierarchical to: Dependencies: -

FIA_UAU.5.1 The TSF shall provide [authentication using the methods described in

[5], Annex 1C, Appendix 11, Chapter 10 (certificate chain authentication

<u>and PIN)</u>] to support user authentication.

FIA_UAU.5.2 The TSF shall authenticate any user's claimed identity according to the

[rule: if the card is a workshop card then authentication using both certificate chain authentication and a PIN of at least 4 digits is required].

Application note 20: FIA_UAU.5 applies only to authentication using a workshop card, where a PIN is required.

6.1.1.4.8 FIA_UAU.6 Re-authenticating

Hierarchical to: Dependencies: -

FIA_UAU.6.1 The TSF shall re-authenticate the user tachograph card under the

conditions [at power supply recovery, when the secure messaging session is aborted as described in [5] Annex 1C, Appendix 11

[assignment: list of other conditions under which re-authentication is

required]].

6.1.1.4.9 FIA_UID.2 User identification before any action

Hierarchical to: FIA_UID.1 Timing of identification

Dependencies: -

FIA_UID.2.1 The TSF shall require each user to be successfully identified before

allowing any other TSF-mediated actions on behalf of that user.

6.1.1.5 Class FMT Security management

6.1.1.5.1 FMT_MSA.1 Management of security attributes

Hierarchical to:

Dependencies: [FDP ACC.1 Subset access control or

FDP IFC.1 Subset information flow control]

FMT_SMR.1 Security roles

FMT SMF.1 Specification of management functions

FMT_MSA.1.1 The TSF shall enforce the [FUNCTION SFP] to restrict the ability to

[change default] the security attributes [User Group, User ID] to

[nobody].

6.1.1.5.2 FMT_MSA.3 Static attribute initialization (1:FIL)

Hierarchical to: -

Dependencies: FMT MSA.1 Management of security attributes

FMT SMR.1 Security roles

FMT MSA.3.1(1:FIL) The TSF shall enforce the [FILE STRUCTURE FUNCTION SFP] to

provide [restrictive] default values for security attributes that are used

to enforce the SFP.

FMT_MSA.3.2(1:FIL) The TSF shall allow [nobody] to specify alternative initial values to

override the default values when an object or information is created.

6.1.1.5.3 FMT MSA.3 Static attribute initialization (2:FUN)

Hierarchical to: -

Dependencies: FMT_MSA.1 Management of security attributes

FMT_SMR.1 Security roles

FMT_MSA.3.1(2:FUN) The TSF shall enforce the [FUNCTION SFP] to provide [restrictive]

default values for security attributes that are used to enforce the SFP.

FMT_MSA.3.2(2:FUN) The TSF shall allow [nobody] to specify alternative initial values to

override the default values when an object or information is created.

6.1.1.5.4 FMT MSA.3 Static attribute initialization (3:DAT)

Hierarchical to: -

Dependencies: FMT_MSA.1 Management of security attributes

FMT SMR.1 Security roles

FMT_MSA.3.1(3:DAT) The TSF shall enforce the [DATA SFP] to provide [restrictive] default

values for security attributes that are used to enforce the SFP.

FMT MSA.3.2(3:DAT) The TSF shall allow [nobody] to specify alternative initial values to

override the default values when an object or information is created.

6.1.1.5.5 FMT_MSA.3 Static attribute initialization (4:UDE)

Hierarchical to: -

Dependencies: FMT_MSA.1 Management of security attributes

FMT_SMR.1 Security roles

FMT_MSA.3.1(4:UDE) The TSF shall enforce the [<u>USER DATA EXPORT SFP</u>] to provide [<u>restrictive</u>] default values for security attributes that are used to enforce the SFP.

FMT_MSA.3.2(4:UDE) The TSF shall allow [nobody] to specify alternative initial values to override the default values when an object or information is created.

6.1.1.5.6 FMT_MSA.3 Static attribute initialization (5:IS)

Hierarchical to:

Dependencies: FMT MSA.1 Management of security attributes

FMT_SMR.1 Security roles

FMT MSA.3.1(5:IS) The TSF shall enforce the [INPUT SOURCES SFP] to provide

[restrictive] default values for security attributes that are used to

enforce the SFP.

FMT_MSA.3.2(5:IS) The TSF shall allow [nobody] to specify alternative initial values to override the default values when an object or information is created.

6.1.1.5.7 FMT_MOF.1 Management of security functions behaviour (1)

Hierarchical to: -

Dependencies: FMT_SMR.1 Security roles

FMT_SMF.1 Specification of management functions

FMT MOF.1.1(1) The TSF shall restrict the ability to [enable] the functions [all commands,

actions or test points, specific to the testing needs of the manufacturing

phase of the VU] to [nobody].

6.1.1.5.8 FMT MOF.1 Management of security functions behaviour (2)

Hierarchical to: -

Dependencies: FMT SMR.1 Security roles

FMT SMF.1 Specification of management functions

FMT MOF.1.1(2) The TSF shall restrict the ability to [enable] the functions [calibration] to

[workshop].

Application note 21: The calibration mode functions include the deactivation of the TOE's ability to use first generation tachograph cards.

6.1.1.5.9 FMT MOF.1 Management of security functions behaviour (3)

Hierarchical to: -

Dependencies: FMT SMR.1 Security roles

FMT_SMF.1 Specification of management functions

FMT_MOF.1.1(3) The TSF shall restrict the ability to [enable] the functions [manage

company locks] to [company].

6.1.1.5.10 FMT MOF.1 Management of security functions behaviour (4)

Hierarchical to: -

Dependencies: FMT SMR.1 Security roles

FMT_SMF.1 Specification of management functions

FMT MOF.1.1(4) The TSF shall restrict the ability to [enable] the functions [performing

control activities] to [controller].

6.1.1.5.11 FMT_MOF.1 Management of security functions behaviour (5)

Hierarchical to: -

Dependencies: FMT SMR.1 Security roles

FMT_SMF.1 Specification of management functions

FMT_MOF.1.1(5) The TSF shall restrict the ability to [enable] the functions [downloading

when VU is in operational mode] to [remotely authenticated company (if applicable), or driver (downloading driver card with no other card

inserted)].

6.1.1.5.12 FMT MTD.1 Management of TSF data

Hierarchical to: -

Dependencies: FMT_SMR.1 Security roles

FMT SMF.1 Specification of management functions

FMT_MTD.1.1 The TSF shall restrict the ability to [manually change] the [clock time] to

[workshop (calibration mode)].

6.1.1.5.13 FMT_SMF.1 Specification of management functions

Hierarchical to: Dependencies: -

FMT_SMF.1.1 The TSF shall be capable of performing the following management

functions: [

- a) Calibration (workshop card inserted);
- b) Time adjustment (workshop card inserted);
- c) Company locks management (company card inserted);
- d) Performance of control activities (control card inserted);
- e) <u>VU data downloading to external media (control, workshop or company card inserted)</u>].

6.1.1.5.14 FMT SMR.1 Security management roles

Hierarchical to: -

Dependencies: FIA_UID.1 Timing of identification

FMT_SMR.1.1 The TSF shall maintain the roles [

- a) Driver (driver card);
- b) Controller (control card);
- c) Workshop (workshop card);

- d) Company (company card);
- e) Unknown (no card inserted);
- f) Motion sensor;
- g) External GNSS facility (if applicable);
- h) Intelligent dedicated equipment (if applicable)].

FMT SMR.1.2 The TSF shall be able to associate users with roles.

6.1.1.6 Class FPT Protection of the TSF

6.1.1.6.1 FPT_FLS.1 Failure with preservation of secure state

Hierarchical to: Dependencies:

FPT_FLS.1.1 The TSF shall preserve a secure state²⁷ when the following types of

failures occur [

a) Detection of an internal fault;

b) Deviation from the specified values of the power supply;

c) Transaction stopped before completion;

d) Any other reset condition].

6.1.1.6.2 FPT_PHP.2 Notification of physical attack

Hierarchical to: FPT PHP.1 Passive detection of physical attack

Dependencies: FMT MOF.1 Management of security functions behaviour

FPT PHP.2.1 The TSF shall provide unambiguous detection of physical tampering that

might compromise the TSF.

FPT PHP.2.2 The TSF shall provide the capability to determine whether physical

tampering with the TSF's devices or TSF's elements has occurred.

FPT PHP.2.3 For [power supply], the TSF shall monitor the devices and elements and

notify [the human user] when physical tampering with the TSF's devices

or TSF's elements has occurred.

In FPT PHP.2.3 physical tampering means deviation Application note 22: from the specified values of electrical inputs to the power supply, including cut-off. Data stored into the TOE data memory shall not be affected by an external power supply cut-off of less than twelve months in type approval conditions.

Application note 23: If the TOE is designed so that it can be opened, the TOE shall detect any case opening, except in calibration mode, even without external power supply for a minimum of six months. In such a case, the TOE shall generate an audit record (it is acceptable that the audit record is generated and stored after power supply reconnection). If the TOE is

²⁷ A secure state is defined in CC as a state in which the TSF data are consistent and the TSF continues correct enforcement of the SFRs.

designed so that it cannot be opened, it shall be designed such that physical tampering attempts can be easily detected (e.g. through visual inspection). After its activation, the TOE shall detect specified hardware sabotage (details to be provided by the ST author).

6.1.1.6.3 FPT_PHP.3 Resistance to physical attack

Hierarchical to:

Dependencies: -

FPT_PHP.3.1 The TSF shall resist [physical tampering attacks] to the [TSF software

and TSF data once implemented in the TOE] by responding automatically such that the SFRs are always enforced.

6.1.1.6.4 FPT_STM.1 Reliable time stamps

Hierarchical to: -

Dependencies:

FPT_STM.1.1 The TSF shall be able to provide reliable time stamps.

Application note 24: Time stamps are derived from the internal clock of the vehicle unit. Requirements on time measurement and time adjustment are defined in [5] Annex 1C, Chapter 2, Sections 3.3 and 3.23.

6.1.1.6.5 FPT TST.1 TSF testing

Hierarchical to: Dependencies: -

FPT_TST.1.1 The TSF shall run a suite of self tests [during initial start-up, periodically

during normal operation and at the request of an operator/external equipment] to demonstrate the correct operation of [data memory, card interface devices, remote early detection communication facility, link to external GNSS facility (if applicable), link to motion sensor, link to

IDE for data downloading].

FPT TST.1.2 The TSF shall provide authorised users with the capability to verify the

integrity of [data memory].

FPT TST.1.3 The TSF shall provide authorised users with the capability to verify the

integrity of [TSF software, the GNSS receiver software, software implementing functions specified in [5] Annex 1C, Chapter 3].

Application note 25: If the facility to provide a link to an external GNSS is not provided by the TOE, then this may be omitted from FPT_TST.1.1 and FPT_TST.1.3 in the ST.

Application note 26: Self-test of the link to IDE for data downloading required by FPT_TST.1 need only be carried out during downloading.

6.1.1.7 Class FTP Trusted path/channels

6.1.1.7.1 FTP_ITC.1 Inter-TSF trusted channel (1:MS)

Hierarchical to: Dependencies: -

FTP_ITC.1.1(1:MS) The TSF shall provide a communications channel between itself and another trusted IT product the motion sensor that is logically distinct from other communication channels and provides assured identification of its end points and protection of the channel data from modification or disclosure.

FTP_ITC.1.2(1:MS) The TSF shall permit [the TSF] to initiate communication via the trusted channel.

FTP_ITC.1.3(1:MS) The TSF shall initiate communication via the trusted channel for [all data $exchange^{28}$].

Application note 27: Details of the communication channel can be found in [5] Appendix 11, Chapter 12.

6.1.2 Security functional requirements for external communications (2nd Generation)

72 The security functional requirements in this section are required to support communications specifically with 2nd generation tachograph cards, 2nd generation motion sensors, external GNSS facilities (if applicable) and remote early detection communication readers.

6.1.2.1 Class FCS Cryptographic support

6.1.2.1.1 FCS CKM.1 Cryptographic key generation (1)

Hierarchical to: -

Dependencies: [FCS CKM.2 Cryptographic key distribution or

FCS_COP.1 Cryptographic operation]
FCS_CKM.4 Cryptographic key destruction

FCS_CKM.1.1(1) The TSF shall generate keys in accordance with a specified key

generation algorithm [assignment: cryptographic key generation algorithm] and specified cryptographic key sizes [for the keys indicated in tables 21 and 22 as being generated by the TOE the key sizes required by [5] Annex 1C, Appendix 11, Part B for those keys] that meet the following: [Reference [8] predefined RNG class [selection: PTG.2, PTG.3,

DRG.2, DRG.3, DRG.4, NTG.1]].

Application note 28: The ST author selects one of the permitted predefined RNG classes from [8], and completes the operations in FCS_CKM.1(1) and FCS_RNG.1 as required. The permitted RNG classes are included in Annex B.

²⁸ A trusted channel is not required for motion pulses.

_

6.1.2.1.2 FCS_CKM.2 Cryptographic key distribution (1)

Hierarchical to: -

Dependencies: [FDP_ITC.1 Import of user data without security attributes or

FDP_ITC.2 Import of user data with security attributes or

FCS_CKM.1 Cryptographic key generation] FCS_CKM.4 Cryptographic key destruction

FCS_CKM.2.1(1) The TSF shall distribute cryptographic keys in accordance with a

specified key distribution method <u>[secure messaging AES session key agreement as specified in [5] Annex 1C, Appendix 11, Part B]</u> that meets

the following [[5] Annex 1C, Appendix 11, Part B].

Application note 29: FCS_CKM.1(1) and FCS_CKM.2(1) relate to AES session key agreement with the motion sensor, tachograph cards, and external GNSS facility (if applicable).

6.1.2.1.3 FCS CKM.4 Cryptographic key destruction (1)

Hierarchical to: -

Dependencies: [FDP ITC.1 Import of user data without security attributes or

FDP_ITC.2 Import of user data with security attributes or

FCS_CKM.1 Cryptographic key generation]

FCS_CKM.4.1(1) The TSF shall destroy cryptographic keys in accordance with a specified

cryptographic key destruction method [assignment: cryptographic key

destruction method] that meets the following [

- Requirements in Table 21 and Table 22;
- Temporary private and secret cryptographic keys shall be destroyed in a manner that removes all traces of the keying material so that it cannot be recovered by either physical or electronic means²⁹;
- [assignment: list of further standards]].

6.1.2.1.4 FCS COP.1 Cryptographic operation (1: AES)

Hierarchical to: -

Dependencies: [FDP ITC.1 Import of data without security attributes, or

FDP ITC.2 Import of user data with security attributes, or

FCS_CKM.1 Cryptographic key generation] FCS_CKM.4 Cryptographic key destruction

FCS_COP.1.1(1:AES) The TSF shall perform [the following:

- a) pairing of a vehicle unit and a motion sensor;
- b) mutual authentication between a vehicle unit and a motion sensor;
- c) <u>ensuring confidentiality, authenticity and integrity of data exchanged</u> between a vehicle unit and a motion sensor;

²⁹ Simple deletion of the keying material might not completely obliterate the information. For example, erasing the information might require overwriting that information multiple times with other non-related information.

- d) <u>ensuring authenticity and integrity of data exchanged between a</u> <u>vehicle unit and a tachograph card;</u>
- e) where applicable, ensuring confidentiality of data exchanged between a vehicle unit and a tachograph card;
- f) ensuring authenticity and integrity of data exchanged between a vehicle unit and an external GNSS facility]

in accordance with a specified cryptographic algorithm [AES] and cryptographic key sizes [128, 192, 256 bits] that meet the following: [FIPS PUB 197: Advanced Encryption Standard and [5] Appendix 11, Part B].

6.1.2.1.5 FCS_COP.1 Cryptographic operation (2: SHA-2)

Hierarchical to:

Dependencies: [FDP_ITC.1 Import of data without security attributes, or

FDP_ITC.2 Import of user data with security attributes, or

FCS_CKM.1 Cryptographic key generation] FCS_CKM.4 Cryptographic key destruction

Application note 30: FCS_COP.1.1(2:SHA-2) The TSF shall perform [cryptographic hashing] in accordance with a specified cryptographic algorithm [SHA-256, SHA-384, SHA-512] and cryptographic key sizes [not applicable] that meet the following: [Federal Information Processing Standards Publication (FIPS) PUB 180-4: Secure Hash Standard (SHS)].

6.1.2.1.6 FCS_COP.1 Cryptographic operation (3: ECC)

Hierarchical to: -

Dependencies: [FDP_ITC.1 Import of data without security attributes, or

FDP_ITC.2 Import of user data with security attributes, or

FCS_CKM.1 Cryptographic key generation] FCS_CKM.4 Cryptographic key destruction

FCS_COP.1.1(3:ECC) The TSF shall perform [the following cryptographic operations:

- a) digital signature generation;
- b) digital signature verification;
- c) cryptographic key agreement;
- d) mutual authentication between a vehicle unit and a tachograph card;
- e) coupling of a vehicle unit and an external GNSS facility³⁰;
- f) <u>mutual authentication between a vehicle unit and an external GNSS facility;</u>
- g) <u>ensuring authenticity, integrity and non-repudation of data</u> downloaded from a vehicle unit]

³⁰ Items e) and f) are only applicable where the TOE supports connection to an external GNSS facility.

in accordance with a specified cryptographic algorithm [[5] Appendix 11, Part B, ECDSA, ECKA-EG] and cryptographic key sizes [in accordance with [5] Appendix 11, Part B] that meet the following: [[5] Appendix 11, Part B; FIPS PUB 186-4: Digital Signature Standard; BSI Technical Guideline TR-03111 – Elliptic Curve Cryptography – version 2, and the standardised domain parameters in Table 11

Name	Size (bits)	Object identifier
NIST P-256	256	secp256r1
BrainpoolP256r1	256	brainpoolP256r1
NIST P-384	384	secp384r1
BrainpoolP384r1	384	brainpoolP384r1
BrainpoolP512r1	512	brainpoolP512r1
NIST P-521	521	secp521r1

Table 11 – Standardised domain parameters

].

Application note 31: Where a symmetric algorithm, an asymmetric algorithm and/or a hashing algorithm are used together to form a security protocol, their respective key lengths and hash sizes shall be of (roughly) equal strength. Table 12 shows the allowed cipher suites. ECC keys sizes of 512 bits and 521 bits are considered to be equal in strength for all purposes within this PP.

Cipher suite Id	ECC key size (bits)	AES key length (bits)	Hashing algorithm	MAC length (bytes)
CS#1	256	128	SHA-256	8
CS#2	384	192	SHA-384	12
CS#3	512/521	256	SHA-512	16

Application note 32: Table 12 – Cipher suites

6.1.2.1.7 FCS_RNG.1 Generation of random numbers

Hierarchical to: Dependencies: -

FCS_RNG.1.1 The TSF shall provide a [selection: physical, non-physical true,

deterministic, hybrid physical, hybrid deterministic] random number generator that implements: [assignment: list of security capabilities].

FCS_RNG.1.2 The TSF shall provide random numbers that meet [assignment: a

defined quality metric].

6.1.2.2 Class FIA Identification and authentication

6.1.2.2.1 FIA_ATD.1 User attribute definition (2:MS)

Hierarchical to: Dependencies: -

FIA_ATD.1.1(2:MS)The TSF shall maintain the following list of security attributes belonging to individual users generation 2 motion sensors: [

- a) Motion sensor identification data:
 - i) Serial number
 - ii) Approval number
- b) Motion sensor pairing data:
 - i) Pairing date].

Application note 33: For further details see [5] Annex 1C, section 3.1.12.2, and Appendix 1 2.140 and 2.144.

6.1.2.2.2 FIA_ATD.1 User attribute definition (3:EGF)

Hierarchical to: Dependencies: -

FIA_ATD.1.1(3:EGF) The TSF shall maintain the following list of security attributes belonging to individual users external GNSS facilities:[

- a) External GNSS facility identification data:
 - i) Serial number
 - ii) Approval number
- b) External GNSS facility coupling data:
 - i) <u>Coupling date</u>].

Application note 34: For further details see [5] Annex 1C, section 3.12.1.3, and Appendix 1 2.133 and 2.134.

6.1.2.2.3 FIA_UAU.1 Timing of authentication (1:TC)

Hierarchical to:

Dependencies: FIA_UID.1 Timing of Identification

FIA_UAU.1.1(1:TC) The TSF shall allow [<u>reading out of audit records</u>] on behalf of the user to be performed before the user tachograph card is authenticated.

FIA_UAU.1.2(1:TC) The TSF shall require each user tachograph card to be successfully authenticated using the method described in [5] Annex 1C, Appendix 11, Chapter 10 before allowing any other TSF-mediated actions on behalf of that user tachograph card.

6.1.2.2.4 FIA_UAU.2 User authentication before any action (1:MS)

Hierarchical to: FIA_UAU.1 Timing of authentication

Dependencies: FIA_UID.1 Timing of Identification

FIA_UAU.2.1(1:MS) The TSF shall require each user motion sensor to be successfully authenticated using the method described in [5] Annex 1C, Appendix 11, Chapter 12 before allowing any other TSF-mediated actions on behalf of that user motion sensor.

6.1.2.2.5 FIA_UAU.2 User authentication before any action (2:EGF)

Hierarchical to: FIA_UAU.1 Timing of authentication

Dependencies: FIA_UID.1 Timing of Identification

FIA_UAU.2.1(2:EGF) The TSF shall require each user external GNSS facility to be

successfully authenticated using the method described in [5] Annex 1C, Appendix 11, Chapter 11 before allowing any other TSF-mediated

actions on behalf of that user external GNSS facility.

6.1.2.3 Class FPT Protection of the TSF

6.1.2.3.1 FPT_TDC.1 Inter-TSF basic TSF data consistency (1)

Hierarchical to:
Dependencies: -

FPT_TDC.1.1(1) The TSF shall provide the capability to consistently interpret [secure

messaging attributes as defined by [5] Annex 1C, Appendix 11] when

shared between the TSF and another trusted IT product.

FPT TDC.1.2(1) The TSF shall use [the interpretation rules (communication protocols) as

defined by [5] Annex 1C, Appendix 11] when interpreting the TSF data

from another trusted IT product.

Application note 35: "Trusted IT product" in this requirement refers to generation 2 tachograph cards, motion sensor, external GNSS facility (if applicable).

6.1.2.4 Class FTP Trusted path/channels

6.1.2.4.1 FTP ITC.1 Inter-TSF trusted channel (2:TC)

Hierarchical to: Dependencies: -

FTP_ITC.1.1(2:TC) The TSF shall provide a communications channel between itself and

another trusted IT product each tachograph card that is logically distinct from other communication channels and provides assured identification of its end points and protection of the channel data from

modification or disclosure.

FTP_ITC.1.2(2:TC) The TSF shall permit [the TSF] to initiate communication via the trusted

channel.

 $\label{eq:ftp_iteration} \textit{FTP_ITC.1.3(2:TC)} \quad \textit{The TSF shall initiate communication via the trusted channel for } [\underline{\textit{all}}]$

<u>commands</u> and <u>responses</u> exchanged with a tachograph card after successful chip authentication and until the end of the session].

Application note 36: Details of the communication channel can be found in [5] Appendix 11, Chapter 10.

6.1.2.4.2 FTP_ITC.1 Inter-TSF trusted channel (3:EGF)

Hierarchical to: Dependencies: -

FTP_ITC.1.1(3:EGF)The TSF shall provide a communications channel between itself and

another trusted IT product the external GNSS facility that is logically distinct from other communication channels and provides assured identification of its end points and protection of the channel data from

modification or disclosure.

FTP_ITC.1.2(3:EGF)The TSF shall permit [the TSF] to initiate communication via the trusted channel.

FTP_ITC.1.3(3:EGF)The TSF shall initiate communication via the trusted channel for [all data exchange].

Application note 37: Details of the communication channel can be found in [5] Appendix 11, Chapter 11.

6.1.3 Security functional requirements for external communications (1st generation)

The following requirements shall be met only when the TOE is communicating with 1st generation driver, company and control tachograph cards.

6.1.3.1 Class FCS Cryptographic support

6.1.3.1.1 FCS_CKM.1 Cryptographic key generation (2)

Hierarchical to: -

Dependencies: [FCS_CKM.2 Cryptographic key distribution or

FCS_COP.1 Cryptographic operation]
FCS_CKM.4 Cryptographic key destruction

FCS_CKM.1.1(2) The TSF shall generate keys in accordance with a specified key

generation algorithm [cryptographic key derivation algorithms (for the session key] and specified cryptographic key sizes [112 bits] that meet the following: [two-key TDES as specified in [5] Annex 1C,

Appendix 11 Part A, Chapter 3].

6.1.3.1.2 FCS_CKM.2 Cryptographic key distribution (2)

Hierarchical to: -

Dependencies: [FDP_ITC.1 Import of user data without security attributes or

FDP_ITC.2 Import of user data with security attributes or

FCS_CKM.1 Cryptographic key generation] FCS_CKM.4 Cryptographic key destruction

FCS_CKM.2.1(2) The TSF shall distribute cryptographic keys in accordance with a

specified key distribution method [for triple DES session key as specified

in [5] Annex 1C, Appendix 11 Part A] that meets the following [[5] Annex 1C, Appendix 11 Part A, Chapter 3].

6.1.3.1.3 FCS_CKM.4 Cryptographic key destruction (2)

Hierarchical to: -

Dependencies: [FDP ITC.1 Import of user data without security attributes or

FDP_ITC.2 Import of user data with security attributes or

FCS_CKM.1 Cryptographic key generation]

FCS_CKM.4.1(2) The TSF shall destroy cryptographic keys in accordance with a specified

cryptographic key destruction method [assignment: cryptographic key

destruction method] that meets the following [

- Requirements in Table 18 and Table 19;

- Temporary private and secret cryptographic keys shall be destroyed in a manner that removes all traces of the keying material so that it

cannot be recovered by either physical or electronic means³¹;

- [assignment: list of further standards]].

6.1.3.1.4 FCS_COP.1 Cryptographic operation (4:TDES)

Hierarchical to: -

Dependencies: [FDP_ITC.1 Import of data without security attributes, or

FDP ITC.2 Import of user data with security attributes, or

FCS_CKM.1 Cryptographic key generation] FCS_CKM.4 Cryptographic key destruction

FCS_COP.1.1(4:TDES) The TSF shall perform [the cryptographic operations (encryption,

<u>decryption</u>, <u>Retail-MAC</u>)] in accordance with a specified cryptographic algorithm [<u>Triple DES in CBC mode</u>] and cryptographic key sizes [<u>112 bits</u>] that meet the following: [[5] Annex 1C, Appendix 11 Part A,

Chapter 3].

6.1.3.1.5 FCS_COP.1 Cryptographic operation (5:RSA)

Hierarchical to: -

Dependencies: [FDP_ITC.1 Import of data without security attributes, or

FDP_ITC.2 Import of user data with security attributes, or

FCS_CKM.1 Cryptographic key generation] FCS_CKM.4 Cryptographic key destruction

FCS_COP.1.1(5:RSA) The TSF shall perform [the cryptographic operations (decryption,

<u>verification</u>)] in accordance with a specified cryptographic algorithm [RSA] and cryptographic key sizes [1024 bits] that meet the following:

[[5] Annex 1C, Appendix 11 Part A, Chapter 3].

³¹ Simple deletion of the keying material might not completely obliterate the information. For example, erasing the information might require overwriting that information multiple times with other non-related information.

6.1.3.1.6 FCS_COP.1 Cryptographic operation (6: SHA-1)

Hierarchical to: -

Dependencies: [FDP_ITC.1 Import of data without security attributes, or

FDP ITC.2 Import of user data with security attributes, or

FCS_CKM.1 Cryptographic key generation] FCS_CKM.4 Cryptographic key destruction

FCS_COP.1.1(6:SHA-1) The TSF shall perform [cryptographic hashing] in accordance with a

specified cryptographic algorithm [SHA-1] and cryptographic key sizes

[not applicable] that meet the following: [Federal Information Processing Standards Publication (FIPS) PUB 180-4: Secure Hash

Standard (SHS)].

6.1.3.2 Class FIA Identification and authentication

6.1.3.2.1 FIA_UAU.1 Timing of authentication (2:TC)

Hierarchical to: -

Dependencies: FIA UID.1 Timing of Identification

FIA_UAU.1.1(2:TC) The TSF shall allow [reading out of audit records] on behalf of the user

to be performed before the user tachograph card is authenticated.

FIA_UAU.1.2(2:TC) The TSF shall require each user tachograph card to be successfully

authenticated using the method described in [5] Annex 1C, Appendix 11, Part A, Chapter 5 before allowing any other TSF-mediated actions

on behalf of that user tachograph card.

6.1.3.3 Class FPT Protection of the TSF

6.1.3.3.1 FPT_TDC.1 Inter-TSF basic TSF data consistency (2)

Hierarchical to:

Dependencies:

FPT_TDC.1.1(2) The TSF shall provide the capability to consistently interpret [secure

messaging attributes as defined by [5] Annex 1C, Appendix 11 Part A, Chapter 5] when shared between the TSF and another trusted IT

product.

FPT_TDC.1.2(2) The TSF shall use [the interpretation rules (communication protocols) as

<u>defined by [5] Annex 1C, Appendix 11 Part A, Chapter 5</u>] when interpreting the TSF data from another trusted IT product.

Application note 38: "Trusted IT product" in this requirement refers to generation 1 tachograph cards and motion sensor.

6.1.3.4 Class FTP Trusted path/channels

6.1.3.4.1 FTP_ITC.1 Inter-TSF trusted channel (4:TC)

Hierarchical to:

Dependencies: -

FTP_ITC.1.1(4:TC) The TSF shall provide a communications channel between itself and another trusted IT product each tachograph card that is logically distinct from other communication channels and provides assured identification of its end points and protection of the channel data from modification or disclosure.

FTP_ITC.1.2(4:TC) The TSF shall permit [the TSF] to initiate communication via the trusted channel.

FTP_ITC.1.3(4:TC) The TSF shall initiate communication via the trusted channel for [data import from and export to a tachograph card after successful chip authentication and until the end of the session].

Application note 39: Details of the communication channel can be found in [5] Appendix 11, Chapters 4 and 5.

6.2 Security assurance requirements for the TOE

The assurance level for this protection profile is EAL4 augmented by the assurance components ATE_DPT.2 and AVA_VAN.5, as defined in [3].

These security assurance requirements are derived from [5] Annex 1C, Appendix 10 (SEC_006).

7 Rationale

7.1 Security objectives rationale

The following table provides an overview for security objectives coverage (TOE and its operational environment), also giving an evidence for *sufficiency* and *necessity* of the security objectives defined. It shows that all threats and OSPs are addressed by the security objectives. It also shows that all assumptions are addressed by the security objectives for the TOE environment.

	T.Card Data Exchange	T. Remote Detect Data	T.Qutput Data	T.Access	T.Calibration Parameters	T.Clock	T.Design	T.Environment	T.Fake Devices	T.Hardware	T.Identification	T.Motion Sensor	T.Location Data	T.Power Supply	T.Security Data	T.Software	T.Stored Data	T.Tests	A.Activation	A.Approv Workshops	A.Card Availability	A.Card Traceability	A.Cert Infrastructure	A.Controls	A.Driver Card Unique	A.Faithful Calibration	A Inspections	A Compliant Drivers	A.Tvpe Approved Dev	A.Bluetooth	P.Crvato
O.Access				х	х	х			х						х		х														x
O.Authentication				х	х	х			х		х	х	х																		x
O.Accountability											х																				
O.Audit	х	Χ	х	х					х	х	х	х	х	х		х	х														
O.Integrity					х												х														x
O.Output			х							х						х	x														
O.Processing	х				х	х		х	х	х					х	х															
O.Reliability	х						х	х	х	х		Х		х	Х	Х	х	х													
O.Secure_Exchange	х	х							х			Х	х		х																x
O.Software_Update																х															
OE.Development							х									х															
OE.Manufacturing							х											х													
OE.Data_Generation															х								х								
OE.Data_Transport															х								х								х
OE.Delivery															х								х								
OE.Software_Update															х		х														
OE.Data_Strong															х								х								x
OE.Test_Points																		х													
OE.Activation				х															х												
OE.Approv_Workshops					х	х														х						х					
OE.Faithful_Calibration					х	х																				х					
OE.Card_Availability											х										х										

	T.Card Data Exchange	ote De	Data	T.Calibration Parameters	T.Clock	T Design	T Environment	T.Fake Devices	T.Hardware	T.Identification	T.Motion Sensor	T.Location Data	T.Power Supply	T.Security Data	T.Software	T.Stored Data	T.Tests	A.Activation	A.Approv Workshops	A.Card Availability	A.Card Traceability	A.Cert Infrastructure	A.Controls	A.Driver Card Unique	A.Faithful Calibration	A.Inspections	A.Compliant Drivers	A.Tvne Approved Dev	A.Bluetooth	P.Crvato
OE.Card_Traceability										х											х									
OE.Controls				х	х		х	х	х				х	х	х	х							х							
OE.Driver_Card_Unique										х														х						
OE.Compliant_Drivers																											х			
OE.Regular_Inspection				х				х	х		х		х		х											х				
OE.Type_Approval_MS ³²								х			х																	х		
OE.Type_Approval_EGF								х																				х		
OE.Bluetooth																													х	
OE.EOL						х								х																

Table 13 – Security objectives rationale

- A detailed justification required for *suitability* of the security objectives to cope with the security problem definition is given below.
- 77 T.Card_Data_Exchange is addressed by O.Secure_Exchange. O.Audit contributes to address the threat by recording events related to card data exchange integrity or authenticity errors.
 O.Reliability, O.Processing also contribute by providing for accurate and reliable processing.
- 78 **T.Remote_Detect_Data** is addressed through O.Secure_Exchange, which requires secure data exchange with the remote early detection facility; and through O.Audit, which requires audit of attempts to undermine system security.
- 79 **T.Output_Data** is addressed by O.Output. O.Audit also contributes to addressing the threat by recording events related to data display, print and download.
- 80 **T.Access** is addressed by O.Authentication to ensure the identification of the user, O.Access to control access of the user to functions, and O.Audit to trace attempts of unauthorised accesses. OE.Activation: The activation of the TOE after its installation ensures access of the user to functions.
- T.Identification is addressed by O.Authentication to ensure the identification of the user,
 O.Audit to trace attempts of unauthorised accesses. O.Accountability contributes to address this
 threat by storing all activity carried (even without an identification) with the VU. The
 OE.Driver_Card_Unique, OE.Card_Availability and OE.Card_Traceability objectives, also required
 from Member States by law, help addressing the threat.

³² Identification and authentication of the motion sensor depends on the motion sensor having implemented the required mechanisms to support it.

T.Design is addressed by OE.Development and OE.Manufacturing before activation, and after activation by O.Reliability. OE.EOL helps to safeguard access to the TOE design through secure disposal of equipment at end of life.

- 83 T.Calibration_Parameters is addressed by O.Access to ensure that the calibration function is accessible to workshops only and by O.Authentication to ensure the identification of the workshop and by O.Processing to ensure that processing of inputs made by the workshop to derive calibration data is accurate, by O.Integrity to maintain the integrity of calibration parameters stored. Workshops are approved by Member States authorities and are therefore trusted to calibrate properly the equipment (OE.Approv_Workshops, OE.Faithful_Calibration). Periodic inspections and calibration of the equipment contribute to addressing the threat (OE Regular_Inspection). Finally, OE.Controls includes controls by law enforcement officers of calibration data records held in the VU, which helps addressing the threat.
- T.Clock is addressed by O.Access to ensure that the full time adjustment function is accessible to workshops only and by O.Authentication to ensure the identification of the workshop and by O.Processing to ensure that processing of inputs made by the workshop to derive time adjustment data is accurate. Workshops are approved by Member States authorities and are therefore trusted to properly set the clock (OE.Approv_Workshops). Periodic calibration of the equipment, OE.Faithful_Calibration, contributes to address the threat. Finally, OE.Controls includes controls by law enforcement officers of time adjustment data records held in the VU, which helps in addressing the threat.
- **T.Environment**: is addressed by O.Processing to ensure that processing of inputs to derive user data is accurate, and by O.Reliability to ensure that physical attacks are countered. OE.Controls includes controls by law enforcement officers of time adjustment data records held in the VU, which helps in addressing the threat.
- **T.Fake_Devices** is addressed by O.Access, O.Authentication, O.Audit, O.Processing, O.Reliability and O.Secure_Exchange. OE.Controls, OE.Regular_Inspections, OE_Type_Approval_MS and OE.Type_Approval_EGF help addressing the threat through visual inspection of the whole installation and visible type approval seals.
- 7. Hardware is mostly addressed in the operational phase by O.Reliability, O.Output, O.Processing and by O.Audit contributes to address the threat by recording events related to hardware manipulation. The OE.Controls and OE.Regular_Inspection help in addressing the threat through visual inspection of the installation.
- 88 **T.Motion_Sensor** is addressed by O.Authentication, O.Reliability, O.Secured_Exchange, OE.Type_Approval_MS and OE.Regular_Inspection. O.Audit contributes to address the threat by recording events related to motion data exchange integrity or authenticity errors.
- **T.Location_Data** is addressed by O.Authentication, which requires that the source of location data is authenticated; and by O.Secure_Exchange, which requires that a secure channel is used. O.Audit also contributes through audit of attempts to undermine system security.
- T.Power_Supply is mainly addressed by O.Reliability to ensure appropriate behaviour of the VU against the attack. O.Audit contributes to addressing the threat by keeping records of attempts to tamper with power supply. OE.Controls includes controls by law enforcement officers of power supply interruption records held in the VU, which helps to address the threat. OE.Regular_Inspection helps in addressing the threat through installations, calibrations, checks, inspections and repairs carried out by trusted fitters and workshops.

- T.Security_Data is addressed by the OE.Data_Generation, OE.Data_Strong, OE.Data_Transport, OE.Delivery, OE.Software_Update and OE.Controls objectives for the environment. It is also addressed by the O.Access, O.Processing and O.Secured_Exchange objectives to ensure appropriate protection while stored in the VU. O.Reliability also helps in addressing the threat, and OE.EOL helps to safeguard access to the security data through secure disposal of equipment at end of life.
- 92 **T.Software** is addressed in the operational phase by the O.Output, O.Processing, and O.Reliability to ensure the integrity of the code. O.Audit contributes to addressing the threat by recording events related to integrity errors. O.Software_Update addresses the possibility of unauthorised software updates. During design and manufacture, the threat is addressed by the OE.Development objective. OE.Controls, OE.Regular_Inspection (checking for the audit records related) also contribute.
- T.Stored_Data is addressed mainly by O.Integrity, O.Access, O.Output and O.Reliability to ensure that no illicit access to data is possible. O.Audit contributes to address the threat by recording data integrity errors. OE.Software_Update is included such that software revisions shall be security certified before they can be implemented in the TOE to prevent to alter or delete any stored driver activity data. OE.Controls includes controls by law enforcement officers of integrity error records held in the VU helping to address the threat.
- 94 T.Tests is addressed by O.Reliability, OE.Manufacturing and OE.Test_Points. If the TOE provides a reliable service as required by O.Reliability, and its security cannot be compromised during the manufacturing process (OE.Manufacturing), the TOE can neither enter any invalidated test mode nor have any back door. OE_Test_Points requires removal of commands, actions and test points before the end of the manufacturing phase, ensuring that they cannot be used to attack the TOE during the operational phase. Hence, the related threat will be mitigated.
- 95 **A.Activation** is upheld by OE.Activation.
- 96 **A.Approv_Workshops** is upheld by OE.Approv_Workshops.
- 97 **A.Card_Availability** is upheld by OE.Card_Availability.
- 98 A.Card_Traceability is upheld by OE.Card_Traceability.
- 99 **A.Cert_Infrastructure** is upheld by OE.Data_Generation, OE.Data_Transport, OE.Delivery and OE.Data_Strong.
- 100 **A.Controls** is upheld by OE.Controls.
- 101 A.Driver_Card_Unique is upheld by OE.Driver_Card_Unique.
- 102 A.Faithful_Calibration is upheld by OE.Faithful_Calibration and OE.Approv_Workshops.
- 103 A.Compliant_Drivers is upheld by OE.Compliant_Drivers.
- 104 **A. Inspections** is upheld by OE.Regular_Inspection.
- 105 A.Type_Approved_Dev is upheld by OE.Type_Aprroval_MS and OE_Type_Approval_EGF.
- 106 A.Bluetooth is upheld by OE.Bluetooth.
- 107 **P.Crypto** is addressed through the cryptographic methods used to fulfil O.Access, O.Authentication, O.Integrity, O.Secure_Exchange, OE.Data_Transport and OE.Data_Strong.

7.2 Security requirements rationale

7.2.1 Rationale for SFRs' dependencies

108 The following table shows how the dependencies for each SFR are satisfied.

SFR	Dependencies	Rationale
VU core		
FAU_GEN.1	FPT_STM.1	Satisfied by FPT_STM.1
FAU_SAR.1	FAU_GEN.1	Satisfied by FAU_GEN.1
FAU_STG.1	FAU_GEN.1	Satisfied by FAU_GEN.1
FAU_STG.4	FAU_STG.1	Satisfied by FAU_STG.1
FCO_NRO.1	FIA_UID.1	Satisfied by FIA_UID.2
FDP_ACC.1(1:FIL)	FDP_ACF.1	Satisfied by FDP_ACF.1(1:FIL)
FDP_ACF.1(1:FIL)	FDP_ACC.1, FMT_MSA.3	Satisfied by FDP_ACC.1(1:FIL) and FMT_MSA.3(1:FIL)
FDP_ACC.1(2:FUN)	FDP_ACF.1	Satisfied by FDP_ACF.1(2:FUN)
FDP_ACF.1(2:FUN)	FDP_ACC.1, FMT_MSA.3	Satisfied by FDP_ACC.1(2:FUN) and FMT_MSA.3(2:FUN)
FDP_ACC.1(3:DAT)	FDP_ACF.1	Satisfied by FDP_ACF.1(3:DAT)
FDP_ACF.1(3:DAT)	FDP_ACC.1, FMT_MSA.3	Satisfied by FDP_ACC.1(3:DAT) and FMT_MSA.3(3:DAT)
FDP_ACC.1(4:UDE)	FDP_ACF.1	Satisfied by FDP_ACF.1(4:UDE)
FDP_ACF.1(4:UDE)	FDP_ACC.1, FMT_MSA.3	Satisfied by FDP_ACC.1(4:UDE) and FMT_MSA.3(4:UDE)
FDP_ACC.1(5:IS)	DP_ACF.1	Satisfied by FDP_ACF.1(5:IS)
FDP_ACF.1(5:IS)	FDP_ACC.1, FMT_MSA.3	Satisfied by FDP_ACC.1(5:IS) and FMT_MSA.3(5:IS)
FDP_ETC.2	FDP_ACC.1 or FDP_IFC.1	Satisfied by FDP_ACC.1(4:UDE)
FDP_ITC.1	FDP_ACC.1 or FDP_IFC.1, FMT_MSA.3	Satisfied by FDP_ACC.1(5:IS) and FMT_MSA.3(5:IS)
FDP_ITC.2	FDP_ACC.1 or FDP_IFC.1, FTP_ITC.1 or FTP_TRP.1, FPT_TDC.1	Satisfied by FDP_ACC.1(5:IS), FTP_ITC.1(1:MS, 2:TC, 3:EGF & 4:TC) and FPT_TDC.1(1&2)
FDP_ITT.1	FDP_ACC.1 or FDP_IFC.1	Satisfied by FDP_ACC.1(3:DAT)
FDP_RIP.1	-	-
FDP_SDI.2(1)	-	-

SFR	Dependencies	Rationale
FDP_SDI.2(2)	-	-
FDP_SDI.2(3)	-	-
FIA_AFL.1(1:TCL)	FIA_UAU.1	Satisfied by FIA_UAU.1(1:TC)
FIA_AFL.1(2:TCR)	FIA_UAU.1	Satisfied by FIA_UAU.1(1:TC)
FIA_AFL.1(3:MS)	FIA_UAU.1	Satisfied by FIA_UAU.2(1:MS)
FIA_AFL.1(4:EGF)	FIA_UAU.1	Satisfied by FIA_UAU.2(2:EGF)
FIA_ATD.1(1:TC)	-	-
FIA_UAU.3	-	-
FIA_UAU.5	-	-
FIA_UAU.6	-	-
FIA_UID.2	-	-
FMT_MSA.1	FDP_ACC.1 or FDP_IFC.1, FMT_SMR.1, FMT_SMF.1	Satisfied by FDP_ACC.1(2:FUN), FMT_SMR.1 and FMT_SMF.1
FMT_MSA.3(1:FIL)	FMT_MSA.1, FMT_SMR.1	Satisfied by FMT_MSA.1 and FMT_SMR.1
FMT_MSA.3(2:FUN)	FMT_MSA.1, FMT_SMR.1	Satisfied by FMT_MSA.1 and FMT_SMR.1
FMT_MSA.3(3:DAT)	FMT_MSA.1, FMT_SMR.1	Satisfied by FMT_MSA.1 and FMT_SMR.1
FMT_MSA.3(4:UDE)	FMT_MSA.1, FMT_SMR.1	Satisfied by FMT_MSA.1 and FMT_SMR.1
FMT_MSA.3(5:IS)	FMT_MSA.1, FMT_SMR.1	Satisfied by FMT_MSA.1 and FMT_SMR.1
FMT_MOF.1(1)	FMT_SMR.1, FMT_SMF.1	Satisfied by FMT_SMR.1 and FMT_SMF.1
FMT_MOF.1(2)	FMT_SMR.1, FMT_SMF.1	Satisfied by FMT_SMR.1 and FMT_SMF.1
FMT_MOF.1(3)	FMT_SMR.1, FMT_SMF.1	Satisfied by FMT_SMR.1 and FMT_SMF.1
FMT_MOF.1(4)	FMT_SMR.1, FMT_SMF.1	Satisfied by FMT_SMR.1 and FMT_SMF.1
FMT_MOF.1(5)	FMT_SMR.1, FMT_SMF.1	Satisfied by FMT_SMR.1 and FMT_SMF.1
FMT_MTD.1	FMT_SMR.1, FMT_SMF.1	Satisfied by FMT_SMR.1 and FMT_SMF.1

SFR	Dependencies	Rationale
FMT_SMF.1	-	-
FMT_SMR.1	FIA_UID.1	Satisfied by FIA_UID.2
FPT_FLS.1	-	-
FPT_PHP.2	FMT_MOF.1	Not applicable as there is no management of the list of users to be notified or list of devices that should notify.
FPT_PHP.3	-	-
FPT_STM.1	-	-
FPT_TST.1	-	-
FTP_ITC.1(1:MS)	-	-
2 nd generation specific		
FCS_CKM.1(1)	FCS_CKM.2 or FCS_COP.1, FCS_CKM.4	Satisfied by FCS_CKM.2(1), FCS_COP.1(1:AES & 3:ECC) and FCS_CKM.4(1)
FCS_CKM.2(1)	FDP_ITC.1 or FDP_ITC.2 or FCS_CKM.1, FCS_CKM.4	Satisfied by FCS_CKM.1(1) and FCS_CKM.4(1)
FCS_CKM.4(1)	FDP_ITC.1 or FDP_ITC.2 or FCS_CKM.1	Satisfied by FDP_ITC.2 and FCS_CKM.1(1)
FCS_COP.1(1:AES)	FDP_ITC.1 or FDP_ITC.2 or FCS_CKM.1, FCS_CKM.4	Satisfied by FDP_ITC.2, FCS_CKM.1(1) and FCS_CKM.4(1)
FCS_COP.1(2:SHA-2)	FDP_ITC.1 or FDP_ITC.2 or FCS_CKM.1, FCS_CKM.4	Not applicable as no keys are used for SHA-2
FCS_COP.1(3:ECC)	FDP_ITC.1 or FDP_ITC.2 or FCS_CKM.1, FCS_CKM.4	Satisfied by FDP_ITC.2, FCS_CKM.1(1) and FCS_CKM.4(1)
FCS_RNG.1 ³³	-	-
FIA_ATD.1(2:MS)	-	-
FIA_ATD.1(3:EGF)	-	-
FIA_UAU.1(1:TC)	FIA_UID.1	Satisfied by FIA_UID.2
FIA_UAU.2(1:MS)	FIA_UID.1	Satisfied by FIA_UID.2
FIA_UAU.2(2:EGF)	FIA_UID.1	Satisfied by FIA_UID.2
FPT_TDC.1(1)	-	-

³³ Extended component

SFR	Dependencies	Rationale
FTP_ITC.1(2:TC)	-	-
FTP_ITC.1(3:EGF)	-	-
1 st generation specific		
FCS_CKM.1(2)	FCS_CKM.2 or FCS_COP.1, FCS_CKM.4	Satisfied by FCS_CKM.2(2), FCS_COP.1(4:TDES & 5:RSA) and FCS_CKM.4(2)
FCS_CKM.2(2)	FDP_ITC.1 or FDP_ITC.2 or FCS_CKM.1, FCS_CKM.4	Satisfied by FCS_CKM.1(2) and FCS_CKM.4(2)
FCS_CKM.4(2)	FDP_ITC.1 or FDP_ITC.2 or FCS_CKM.1	Satisfied by FDP_ITC.2 and FCS_CKM.1(2)
FCS_COP.1(4:TDES)	FDP_ITC.1 or FDP_ITC.2 or FCS_CKM.1, FCS_CKM.4	Satisfied by FDP_ITC.2,FCS_CKM.1(2) and FCS_CKM.4(2)
FCS_COP.1(5:RSA)	FDP_ITC.1 or FDP_ITC.2 or FCS_CKM.1, FCS_CKM.4	Satisfied by FDP_ITC.2, FCS_CKM.1(2) and FCS_CKM.4(2)
FCS_COP.1(6:SHA-1)	FDP_ITC.1 or FDP_ITC.2 or FCS_CKM.1, FCS_CKM.4	Not applicable as no keys are used for SHA-1
FIA_UAU.1(2:TC)	FIA_UID.1	Satisfied by FIA_UID.2
FPT_TDC.1(2)	-	-
FTP_ITC.1(4:TC)	-	-

Table 14 – SFRs' dependencies

7.2.2 Security functional requirements rationale

109 The following table provides an overview for security functional requirements coverage also giving an evidence for *sufficiency* and *necessity* of the SFRs chosen.

		O.Access	O.Accountability	O.Audit	O.Authentication	O.Integrity	O.Output	O.Processing	O.Reliability	O.Secure_Exchange	O.Software_Update
FAU_GEN.1	Security audit data generation		х	х							
FAU_SAR.1	Audit review		Х	Х							
FAU_STG.1	Protected audit trail storage		х	х		Х					

				ı					ı	ı	
		O.Access	O.Accountability	O.Audit	O.Authentication	O.Integrity	O.Output	O.Processing	O.Reliability	O.Secure_Exchange	O.Software_Update
FAU_STG.4	Prevention of audit data loss		х	х							
FCO_NRO.1	Selective proof of origin						х			х	
FDP_ACC.1	Subset access control (1:FIL)	х									
FDP_ACF.1	Security attribute based access control (1:FIL)	х									
FDP_ACC.1	Subset access control (2:FUN)	х						х	х	х	
FDP_ACF.1	Security attribute based access control (2:FUN)	х						х	х	х	
FDP_ACC.1	Subset access control (3:DAT)	х									
FDP_ACF.1	Security attribute based access control (3:DAT)	x									
FDP_ACC.1	Subset access control (4:UDE)	х			х					х	
FDP_ACF.1	Security attribute based access control (4:UDE)	х			х					х	
FDP_ACC.1	Subset access control (5:IS)	х						х	х		
FDP_ACF.1	Security attribute based access control (5:IS)	x						x	x		
FDP_ETC.2	Export of user data with security attributes		х			х	х			х	
FDP_ITC.1	Import of user data without security attributes							x	x		
FDP_ITC.2	Import of user data with security attributes							х	х	х	х
FDP_ITT.1	Basic internal transfer protection						Х	х	х		
FDP_RIP.1	Subset residual information protection	х						х	х		
FDP_SDI.2	Stored data integrity monitoring and action (1)			х		х	х		х		

		O.Access	O.Accountability	O.Audit	O.Authentication	O.Integrity	O.Output	O.Processing	O.Reliability	O.Secure_Exchange	O.Software_Update
FDP_SDI.2	Stored data integrity monitoring and action (2)							x	х		
FDP_SDI.2	Stored data integrity monitoring and action (3)							x	х		
FIA_AFL.1	Authentication failure handling (1:TCL)			x	х				х		
FIA_AFL.1	Authentication failure handling (2:TCR)			х	х				х		
FIA_AFL.1	Authentication failure handling (3:MS)			х	х				х		
FIA_AFL.1	Authentication failure handling (4:EGF)			х	х				х		
FIA_ATD.1	User attribute definition (1:TC)			х						х	
FIA_UAU.3	Unforgeable authentication				х						
FIA_UAU.5	Multiple authentication mechanisms				х						
FIA_UAU.6	Re-authenticating				х					х	
FIA_UID.2	User authentication before any action	х	х	х	х					х	
FMT_MSA.1	Management of security attributes	х								х	
FMT_MSA.3	Static attribute initialization (1:FIL)	х									
FMT_MSA.3	Static attribute initialization (2:FUN)	х						х	х	х	
FMT_MSA.3	Static attribute initialization (3:DAT)	x									
FMT_MSA.3	Static attribute initialization (4:UDE)	х									
FMT_MSA.3	Static attribute initialization (5:IS)	х						х	х		
FMT_MOF.1	Management of security functions behaviour (1)	х				х	х	х	х		
FMT_MOF.1	Management of security functions behaviour (2)	х							х		

		O.Access	O.Accountability	O.Audit	O.Authentication	O.Integrity	O.Output	O.Processing	O.Reliability	O.Secure_Exchange	O.Software_Update
FMT_MOF.1	Management of security functions behaviour (3)	х			х						
FMT_MOF.1	Management of security functions behaviour (4)	x			x						
FMT_MOF.1	Management of security functions behaviour (5)	х			х						
FMT_MTD.1	Management of TSF data	Х			Х	х		х	х		
FMT_SMF.1	Specification of management functions	х								х	
FMT_SMR.1	Security management roles	х								х	
FPT_FLS.1	Failure with preservation of secure state								х		
FPT_PHP.2	Notification of physical attack						х		х		
FPT_PHP.3	Resistance to physical attack						х	х	х		
FPT_STM.1	Reliable time stamps		х	х				Х	х		
FPT_TST.1	TSF testing			х					х		
FTP_ITC.1	Inter-TSF trusted channel (1:MS)									х	
FCS_CKM.1	Cryptographic key generation (1)				х					х	
FCS_CKM.2	Cryptographic key distribution (1)				х					х	
FCS_CKM.4	Cryptographic key destruction (1)				х					х	
FCS_COP.1	Cryptographic operation (1:AES)				х					х	
FCS_COP.1	Cryptographic operation	(2:SH	4-2)				Х				х
FCS_COP.1	Cryptographic operation						х				х
FCS_RNG.1	Random number generation				х					х	
FIA_ATD.1	User attribute definition (2:MS)				х					х	
FIA_ATD.1	User attribute definition (3:EGF)				х					х	

		O.Access	O.Accountability	O.Audit	O.Authentication	O.Integrity	O.Output	O.Processing	O.Reliability	O.Secure_Exchange	O.Software_Update
FIA_UAU.1	Timing of authentication (1:TC)				х					x	
FIA_UAU.2	User authentication before any action (1:MS)				х					х	
FIA_UAU.2	User authentication before any action (2:EGF)				х					х	
FPT_TDC.1	Inter-TSF basic TSF data consistency (1)							х	х		
FTP_ITC.1	Inter-TSF trusted channel (2:TC)									х	
FTP_ITC.1	Inter-TSF trusted channel (3:EGF)									х	
FCS_CKM.1	Cryptographic key generation (2)									х	
FCS_CKM.2	Cryptographic key distribution (2)									х	
FCS_CKM.4	Cryptographic key destruction (2)									х	
FCS_COP.1	Cryptographic operation (4:TDES)									х	
FCS_COP.1	Cryptographic operation (5:RSA)									х	
FCS_COP.1	Cryptographic operation (6:SHA-1)									х	
FIA_UAU.1	Timing of authentication (2:TC)				х					х	
FPT_TDC.1	Inter-TSF basic TSF data consistency (2)							х	х		
FTP_ITC.1	Inter-TSF trusted channel (4:TC)									х	

Table 15 – Coverage of security objectives for the TOE by SFRs

110 A detailed justification required for *suitability* of the security functional requirements to achieve the security objectives is given below.

Security Objective	SFR	Rationale
O.Access	FDP_ACC.1(1:FIL) FDP_ACF.1(1:FIL)	The File Structure SFP defines the policy for restricting modification or deletion of the

Security Objective	SFR	Rationale
		application and data files structure and access conditions.
	FDP_ACC.1(2:FUN) FDP_ACF.1(2:FUN)	The Function SFP defines the policy for control of access to specific functions (e.g. in calibration mode only).
	FDP_ACC.1(3:DAT) FDP_ACF.1(3:DAT)	The Data SFP defines the policy for control of access to cryptographic keys and vehicle identification data. It also defines data that must be stored by the VU.
	FDP_ACC.1(4:UDE) FDP_ACF.1(4:UDE)	The User Data Export SFP defines the policy for data storage on tachograph cards, for output of driver related data, and for printing and display.
	FDP_ACC.1(5:IS) FDP_ACF.1(5:IS)	The Input Sources SFP defines policy to ensure that data is processed only from the right input sources. This restricts attempts to undermine TOE security through use of incorrect input sources (e.g. input and execution of unauthorised code).
	FDP_RIP.1	Any previous information content of a resource is made unavailable upon allocation or deallocation of resource.
	FIA_UID.2	Connected devices have to be successfully authenticated before allowing any other action.
	FMT_MSA.1	Supports the Function SFP by restricting the ability to change defaults for the security attributes User Group, User ID to nobody.
	FMT_MSA.3(1:FIL)	Supports the File StructureE SFP to provide restrictive default values for security attributes that are used to enforce the SFP and allows nobody to specify alternative initial values to override the default values when an object or information is created.
	FMT_MSA.3(2:FUN)	Supports the Funtion SFP to provide restrictive default values

Security Objective	SFR	Rationale
		for security attributes that are used to enforce the SFP and allows nobody to specify alternative initial values to override the default values when an object or information is created.
	FMT_MSA.3(3:DAT)	Supports the Data SFP to provide restrictive default values for security attributes that are used to enforce the SFP and allows nobody to specify alternative initial values to override the default values when an object or information is created.
	FMT_MSA.3(4:UDE)	Supports the User Data Export SFP to provide restrictive default values for security attributes that are used to enforce the SFP and allows nobody to specify alternative initial values to override the default values when an object or information is created. Also Restricts the ability to read remote early detection communication facility data to control cards.
	FMT_MSA.3(5:IS)	Supports the Input_Sources SFP to provide restrictive default values for security attributes that are used to enforce the SFP and allows nobody to specify alternative initial values to override the default values when an object or information is created.
	FMT_MOF.1(1)	Restricts the ability to enable the test functions as specified in {RLB_201} to nobody and, thus, prevents an unintended access to data in the operational phase.
	FMT_MOF.1(2)	Restricts the ability to enter calibration mode to workshop cards.
	FMT_MOF.1(3)	Restricts the ability to carry out company locks management to company cards.

Security Objective	SFR	Rationale
	FMT_MOF.1(4)	Restricts the ability to monitor control activities to control cards.
	FMT_MOF.1(5)	Restricts access to the download functions.
	FMT_MTD.1	Restricts the ability to carry out manual time setting to workshop cards.
	FMT_SMF.1	Identifies the capability to carry out specified management functions.
	FMT_SMR.1	Defines the management roles that provide the basis for access control.
O.Accountability	FAU_GEN.1	Generates correct audit records.
	FAU_SAR.1	Allows users to read accountability audit records.
	FAU_STG.1	Protects the stored audit records from unauthorised deletion.
	FAU_STG.4	Prevents loss of audit data loss (overwrites the oldest stored audit records and behaves correctly if the audit trail is full).
	FDP_ETC.2	Provides export of user data with security attributes using the SFP User_Data_Export.
	FIA_UID.2	Devices are successfully identified before allowing any other action.
	FPT_STM.1	Provides accurate time.
O.Audit	FAU_GEN.1	Generates correct audit records.
	FAU_SAR.1	Allows users to read accountability audit records.
	FAU_STG.1	Protects the stored audit records from unauthorised deletion.
	FAU_STG.4	Prevents loss of audit data loss (overwrites the oldest stored audit records and behaves correctly if the audit trail is full).
	FDP_SDI.2(1)	Monitors stored user data for integrity errors.
	FIA_AFL.1(1:TCL)	Detects and records authentication failure events for the local use of tachograph cards.

-		

Security Objective	SFR	Rationale
	FIA_AFL.1(2:TCR)	Detects and records authentication failure events for the remote card use (company card).
	FIA_AFL.1(3:MS)	Detects and records authentication failure events for the motion sensor.
	FIA_AFL.1(4:EGF)	Detects and records authentication failure events for the external gateway facility.
	FIA_ATD.1(1:TC)	Defines user attributes for tachograph cards to support traceability of audited events.
	FIA_UID.2	Devices are successfully identified before allowing any other action, supporting traceability of audited events.
	FPT_STM.1	Provides accurate time to be recorded when audit records are generated.
	FPT_TST.1	Detects integrity failure events for security data and stored executable code.
O.Authentication	FDP_ACC.1(4:UDE) FDP_ACF.1(4:UDE)	Restricts the ability to read remote early detection communication facility data to control cards.
	FIA_AFL.1(1:TCL)	Detects and records authentication failure events for the local use of tachograph cards.
	FIA_AFL.1(2:TCR)	Detects and reports authentication failure events for the remote use of company tachograph cards.
	FIA_AFL.1(3:MS)	Detects and records authentication failure events for the motion sensor.
	FIA_AFL.1(4:EGF)	Detects and records authentication failure events for the external GNSS facility.
	FIA_ATD.1(2:MS) FIA_ATD.1(3:EGF)	These attributes identify the motion sensor or external GNSS facility connected to the vehicle unit.

Security Objective	SFR	Rationale
	FIA_UAU.3	Provides unforgeable authentication.
	FIA_UAU.5	Multiple authentication methods are required for use of workshop cards.
	FIA_UAU.6	Periodically re-authenticates tachograph cards.
	FIA_UID.2	Connected devices are successfully authenticated before allowing any other action.
	FMT_MOF.1(3)	Restricts the ability to carry out company locks management to company cards.
	FMT_MOF.1(4)	Restricts the ability to monitor control activities to control cards.
	FMT_MOF.1(5)	Restricts access to the download functions.
	FMT_MTD.1	Restricts the ability to carry out manual time setting to workshop cards.
	FCS_CKM.1(1)	Key generation to support the authentication process.
	FCS_CKM.2(1)	Key distribution to support the authentication processs.
	FCS_CKM.4(1)	Key destruction when temporary keys are no longer required.
	FCS_COP.1(1:AES)	Cryptographic algorithm used to support authentication.
	FCS_COP.1(2:SHA-2)	Cryptographic algorithm used to support authentication.
	FCS_COP.1(3:ECC)	Cryptographic algorithm used to support authentication.
	FCS_RNG.1	Random numbers are generated in support of cryptographic key generation for authentication.
	FIA_UAU.1(1:TC & 2:TC)	A tachograph card has to be successfully authenticated.
	FIA_UAU.2(1:MS)	A motion sensor has to be successfully authenticated before allowing any action.
	FIA_UAU.2(2:EGF)	An external GNSS facility has to be successfully authenticated before allowing any action.

Security Objective	SFR	Rationale
O.Integrity	FAU_STG.1	Protects the stored audit records from unauthorised deletion.
	FDP_ETC.2	Provides export of user data with security attributes using the User_Data_Export SFP.
	FDP_SDI.2(1)	Monitors user data stored for integrity errors.
	FMT_MOF.1(1)	Prevents access to commands used in manufacturing that may be used to affect integrity.
	FMT_MTD.1	Prevents unauthorised time changes that may affect data integrity.
O.Output	FCO_NRO.1	Generates an evidence of origin for the data to be downloaded to external media.
	FDP_ETC.2	Provides export of user data with security attributes using the SFP User_Data_Export. Data downloaded is protected by signature against undetected modification.
	FDP_ITT.1	Provides protection for user data during transfer to the printer and display.
	FDP_SDI.2(1)	Monitors user data stored for integrity errors.
	FMT_MOF.1(1)	Prevents access to commands used in manufacturing that may be used to affect outputs.
	FPT_PHP.2 FPT_PHP.3	Requires resistance to physical attack to the TOE software in the field, and detection of attempted attacks on the TOE.
O.Processing	FDP_ACC.1(2:FUN) FDP_ACF.1(2:FUN)	The Function SFP defines the policy for control of access to specific functions (e.g. in calibration mode only).
	FDP_ACC.1(5:IS) FDP_ACF.1(5:IS)	The Input Sources SFP defines policy to ensure that data is processed only from the right input sources. This restricts attempts to undermine TOE security through use of incorrect input sources (e.g. input and

input sources (e.g. input and execution of unauthorised code).

Security Objective	SFR	Rationale
	FDP_ITC.1	Implements the Input Sources SFP to control processing of data only from the correct input sources.
	FDP_ITC.2	Handles integrity and authenticity errors in data imported with security attributes.
	FDP_ITT.1	Where the TOE is implemented as physically separated components this provides integrity protection of transferred data.
	FDP_RIP.1	Any previous information content of a resource is made unavailable upon allocation or deallocation of resource.
	FDP_MSA.3(2:FUN)	Supports the Function SFP to provide restrictive default values for security attributes that are used to enforce the SFP and allows nobody to specify alternative initial values to override the default values when an object or information is created.
	FDP_MSA.3(5:IS)	Supports the Input Sources SFP to provide restrictive default values for security attributes that are used to enforce the SFP and allows nobody to specify alternative initial values to override the default values when an object or information is created.
	FDP_SDI.2(2)	Requires consistency between motion sensor data and GNSS data.
	FDP_SDI.2(3)	Requires consistency between motion sensor data and driver activity data.
	FMT_MOF.1(1)	Prevents access to commands used in manufacturing that may be used to interfere with accurate processing.
	FMT_MTD.1	Restricts the ability to carry out manual time setting to workshop cards.

Security Objective	SFR	Rationale
	FPT_PHP.3	Requires resistance to physical attack to the TOE software in the field once implemented.
	FPT_STM.1	Provides accurate time to support processing.
	FPT_TDC.1(1)	Requires correct interpretation of attributes and data between trusted products.
	FPT_TDC.1(2)	Requires correct interpretation of attributes and data between trusted products.
O.Reliability	FDP_ACC.1(2:FUN) FDP_ACF.1(2:FUN)	The Function SFP defines the policy for control of access to specific functions (e.g. in calibration mode only).
	FDP_ACC.1(5:IS) FDP_ACF.1(5:IS)	The Input Sources SFP defines policy to ensure that data is processed only from the right input sources. This restricts attempts to undermine TOE security through use of incorrect input sources (e.g. input and execution of unauthorised code).
	FDP_SDI.2(1 & 2)	Requires consistency between motion sensor data and GNSS data.
	FDP_SDI.2(3)	Requires consistency between motion sensor data and driver activity data.
	FDP_ITC.1	Implements the Input Sources SFP to control processing of data only from the correct input sources.
	FDP_ITC.2	Handles integrity and authenticity errors in data imported with security attributes.
	FDP_ITT.1	Where the TOE is implemented as physically separated components this provides integrity protection of transferred data.
	FDP_RIP.1	Any previous information content of a resource is made unavailable upon allocation or deallocation of resource.

Security Objective	SFR	Rationale
	FDP_SDI.2(1&2)	Monitors user data stored for integrity errors.
	FIA_AFL.1(1:TCL)	Detects and records authentication failure events for the local use of tachograph cards.
	FIA_AFL.1(2:TCR)	Detects and reports authentication failure events for the remote use of company tachograph cards.
	FIA_AFL.1(3:MS)	Detects and records authentication failure events for the motion sensor.
	FIA_AFL.1(4:EGF)	Detects and records authentication failure events for the external GNSS facility.
	FDP_MSA.3(2:FUN)	Supports the Function SFP to provide restrictive default values for security attributes that are used to enforce the SFP and allows nobody to specify alternative initial values to override the default values when an object or information is created.
	FDP_MSA.3(5:IS)	Supports the Input Sources SFP to provide restrictive default values for security attributes that are used to enforce the SFP and allows nobody to specify alternative initial values to override the default values when an object or information is created.
	FMT_MOF.1(1)	Prevents access to commands used in manufacturing that may be used to interfere with accurate processing.
	FMT_MOF.1(2)	Restricts the ability to enter calibration mode to workshop cards.
	FMT_MTD.1	Restricts the ability to carry out manual time setting to workshop cards.
	FPT_FLS.1	Preserves a secure state when specified types of failures occur.

Security Objective	SFR	Rationale
	FPT_PHP.2	Detection of physical tampering (Power_Deviation) and generation of an audit record.
	FPT_PHP.3	Requires resistance to physical attack to the TOE software once implemented.
	FPT_STM.1	Provides accurate time to support processing.
	FPT_TST.1	Detects integrity failure events for security data and stored executable code.
	FPT_TDC.1(1)	Requires correct interpretation of attributes and data between trusted products.
	FPT_TDC.1(2)	Requires correct interpretation of attributes and data between trusted products.
O.Secure_Exchange	FCO_NRO.1	Generates an evidence of origin for the data to be downloaded to external media.
	FDP_ACC.1(2:FUN) FDP_ACF.1(2:FUN)	The Function SFP defines the policy for control of access to specific functions (e.g. in calibration mode only).
	DP_ACC.1(4:UDE) FDP_ACF.1(4:UDE)	Restricts the ability to read remote early detection communication facility data to control cards.
	FDP_ETC.2	Provides export of user data with security attributes using the User_Data_Export SFP.
	FDP_ITC.2	Handles integrity and authenticity errors in data imported with security attributes.
	FIA_ATD.1(1:TC)	Defines user attributes for tachograph cards.
	FIA_ATD.1(2:MS) FIA_ATD.1(3:EGF)	These attributes identify the motion sensor or external GNSS facility connected to the vehicle unit.
	FIA_UAU.6	Periodically reauthenticates Tachograph cards.
	FIA_UID.2	Connected devices are successfully authenticated before allowing any other action.

Security Objective	SFR	Rationale
	FMT_MSA.1	Supports the Function SFP to restrict the ability to change_default the security attributes User Group, User ID to nobody.
	FMT_MSA.3(2:FUN)	Supports the Function SFP to provide restrictive default values for security attributes that are used to enforce the SFP and allows nobody to specify alternative initial values to override the default values when an object or information is created.
	FMT_MTD.1	Restricts the ability to carry out manual time setting to workshop cards.
	FMT_SMF.1	Identifies the capability to carry out specified management functions.
	FMT_SMR.1	Defines the management roles that provide the basis for access control.
	FCS_CKM.1(1)	Key generation used to support authentication for the exchange.
	FCS_CKM.2(1)	Key distribution used to support authentication for the exchange.
	FCS_CKM.4(1)	Specifies the requirements for key destruction.
	FCS_COP.1(1:AES)	Cryptographic algorithm used to support authentication.
	FCS_COP.1(2:SHA-2)	Cryptographic algorithm used to support authentication.
	FCS_COP.1(3:ECC)	Cryptographic algorithm used to support authentication.
	FCS_RNG.1	Random numbers are generated in support of cryptographic key generation.
	FIA_UAU.1(1:TC)	Tachograph card has to be successfully authenticated.
	FIA_UAU.2(1:MS)	Motion sensor has to be successfully authenticated before allowing any action.
	FIA_UAU.2(2:EGF)	External GNSS facility has to be successfully authenticated before allowing any action.

Security Objective	SFR	Rationale
	FTP_ITC.1(1:MS)	Provides a trusted channel for the motion sensor.
	FTP_ITC.1(2:TC)	Provides a trusted channel for generation 2 tachograph cards.
	FTP_ITC.1(3:EGF)	Provides a trusted channel for the external GNSS facility.
	FTP_ITC.1(4:TC)	Provides a trusted channel for generation 1 tachograph cards.
	FCS_CKM.1(2)	Key generation used to support authentication for the exchange.
	FCS_CKM.2(2)	Key distribution used to support authentication for the exchange.
	FCS_CKM.4(2)	Specifies the requirements for key destruction.
	FCS_COP.1(4:DES)	Cryptographic algorithm used to support authentication.
	FCS_COP.1(5:RSA)	Cryptographic algorithm used to support authentication.
	FCS_COP.1(6:SHA-1)	Cryptographic algorithm used to support authentication.
	FIA_UAU.1(2:TC)	Tachograph card has to be successfully authenticated.
O.Software_Update	FDP_ITC.2	Provides verification of imported software updates.

Table 16 – Suitability of the SFRs

7.2.3 Security assurance requirements rationale

- 111 The chosen assurance package represents the predefined assurance package EAL4 augmented by the assurance components ATE_DPT.2 and AVA_VAN.5. This package is mandated by [5] Annex I C, Appendix 10.
- 112 This package permits a developer to gain maximum assurance from positive security engineering based on good commercial development practices which, though rigorous, do not require substantial specialist knowledge, skills, and other resources. EAL4 is the highest level, at which it is likely to retrofit to an existing product line in an economically feasible way. EAL4 is applicable in those circumstances where developers or TOE users require a moderate to high level of independently assured security in conventional commodity TOEs and are prepared to incur additional security specific engineering costs.
- 113 The selection of the component ATE_DPT.2 provides a higher assurance than the pre-defined EAL4 package due to requiring the functional testing of SFR-enforcing modules
- 114 The selection of the component AVA_VAN.5 provides a higher assurance than the pre-defined EAL4 package, namely requiring a vulnerability analysis to assess the resistance to penetration attacks performed by an attacker possessing a high attack potential (see also Table 3: Subjects,

entry 'Attacker'). This decision represents a part of the conscious security policy for the recording equipment required by the Regulation [5] and reflected by the current PP.

- 115 The set of assurance requirements being part of EAL4 fulfils all dependencies a priori.
- 116 The augmentation of EAL4 chosen comprises the following assurance components:
 - ATE_DPT.2 and
 - AVA_VAN.5.

For these additional assurance components, all dependencies are met or exceeded in the EAL4 assurance package.

Component	Dependencies required by CC Part 3	Dependency satisfied by
ATE_DPT.2	ADV_ARC.1	ADV_ARC.1
	ADV_TDS.3	ADV_TDS.3
	ATE_FUN.1	ATE_FUN.1
AVA_VAN.5	ADV_ARC.1	ADV_ARC.1
	ADV_FSP.4	ADV_FSP.4
	ADV_TDS.3	ADV_TDS.3
	ADV_IMP.1	ADV_IMP.1
	AGD_OPE.1	AGD_OPE.1
	AGD_PRE.1	AGD_PRE.1
	ATE_DPT.1	ATE_DPT.2

Table 17 – SARs' dependencies (additional to EAL4 only)

7.2.4 Security requirements – internal consistency

- 117 This part of the security requirements rationale shows that the set of security requirements for the TOE consisting of the security functional requirements (SFRs) and the security assurance requirements (SARs) together form an internally consistent whole.
 - a) SFRs
- 118 The dependency analysis in section 7.2.1 for the security functional requirements shows that the basis for internal consistency between all defined functional requirements is satisfied. All dependencies between the chosen functional components are analysed and non-satisfied dependencies are appropriately explained.
- 119 All subjects and objects addressed by more than one SFR in sec. 6.1 are also treated in a consistent way: the SFRs impacting them do not require any contradictory property and behaviour of these 'shared' items. The current PP accurately reflects the requirements of Commission Implementing Regulation 2016/799 implementing Regulation 165/799 of the European Parliament and of the Council, Annex IC [5], which is assumed to be internally consistent.
 - b) SARs

- 120 The assurance package EAL4 is a pre-defined set of internally consistent assurance requirements. The dependency analysis for the assurance components in section 7.2.3 shows that the assurance requirements are internally consistent, because all (additional) dependencies are satisfied and no inconsistency appears.
- 121 Inconsistency between functional and assurance requirements could only arise, if there are functional-assurance dependencies being not met an opportunity having been shown not to arise in sections 7.2.1 and 7.2.3. Furthermore, as also discussed in section 7.2.3, the chosen assurance components are adequate for the functionality of the TOE. So, there are no inconsistencies between the goals of these two groups of security requirements.

8 Glossary and Acronyms

8.1 Glossary

122 Terms used in this document and defined in [5] shall take the meaning defined in that document. Terms used in this document and not defined in [5] have the meaning specified in this Glossary.

Glossary Term	Definition
Activity data	Activity data include user activity data (specified in [5] Annex 1C, Sections 3.12.3 to 3.12.7 and 3.12.12 to 3.12.18), and events and faults data (specified in [5] Annex 1C, Sections 3.12.8 and 3.12.9).
	Activity data are part of user data.
Application note	Informative part of the PP containing supporting information that is relevant or useful for the construction, evaluation or use of the TOE.
Approved Workshops	Fitters and workshops installing, calibrating and (optionally) repairing VU, and being approved to do so by an EU Member State, so that the assumption A.Approv_Workshops is fulfilled.
Attacker	Threat agent (a person or a process acting on his behalf) trying to undermine the security policy defined by the current PP, especially to change properties of the assets that have to be maintained.
Audit data	Audit data generated by the VU, contained in the audit records, which are the "events/faults" defined in [5] Annex 1C, Sections 3.9, 3.12.8 and 3.12.9.
	The VU can also read motion sensor audit data in the paired motion sensor audit records, as defined in [7], Section 6.1.1.1.1.
Authentication	A function intended to establish and verify a claimed identity.
Authentication data	Data used to support verification of the identity of an entity.
Authenticity	The property that information is coming from a party whose identity can be verified.
Calibration	Updating or confirming vehicle parameters to be held in the data memory. Vehicle parameters include vehicle identification (VIN, VRN and registering Member State) and vehicle characteristics (w, k, l, tyre size, speed limiting device setting (if applicable), current UTC time, current odometer value); during the calibration of a recording equipment, the types and identifiers of all type approval relevant seals in place shall also be stored in the data memory. Any update or confirmation of UTC time only, shall be considered as a time adjustment and not as a calibration. Calibration of a recording equipment requires the use of a workshop card.
Calibration data	Calibration data are specified in [5], Annex 1C, Sections 3.12.10 and 3.12.11.

Glossary Term	Definition
Company card	A tachograph card issued by the authorities of a Member State to a transport undertaking needing to operate vehicles fitted with a tachograph, which identifies the transport undertaking, and allows for the displaying, downloading and printing of the data, stored in the tachograph, which have been locked by that transport undertaking.
Control card	A tachograph card issued by the authorities of a Member State to a national competent control authority that identifies the control body and, optionally, the control officer. It allows access to the data stored in the data memory or in the driver cards and, optionally, in the workshop cards for reading, printing and/or downloading. It also gives access to the roadside calibration checking function, and to data on the remote early detection communication reader.
Data memory	An electronic data storage device built into the recording equipment.
Digital Signature	Data appended to, or a cryptographic transformation of, a block of data that allows the recipient of the block of data to prove the authenticity and integrity of the block of data.
Downloading	The copying, together with the digital signature, of a part, or of a complete set, of data files recorded in the data memory of the vehicle unit or in the memory of a tachograph card, provided that this process does not alter or delete any stored data.
Driver card	A tachograph card, issued by the authorities of a Member State to a particular driver that identifies the driver and allows for the storage of driver activity data.
European Root Certification Authority (ERCA)	An organisation responsible for implementation of the ERCA policy and for the provision of key certification services to the Member States. It is represented by Digital Tachograph Root Certification Authority Traceability and Vulnerability Assessment Unit European Commission Joint Research Centre, Ispra Establishment (TP.360) Via E. Fermi, 2749 21027 Ispra (VA), Italy
Event	An abnormal operation detected by the smart tachograph that may result from a fraud attempt.
External GNSS Facility	A facility that contains the GNSS receiver when the vehicle unit is not a single unit as well as other components needed to protect the communication of position data to the rest of the vehicle unit.
Fault	An abnormal operation detected by the smart tachograph that may arise from an equipment malfunction or failure.

Glossary Term	Definition	
GNSS Receiver	An electronic device that receives and digitally processes the signals from one or more Global Navigation Satellite System(s) (GNSS) in order to provide position, speed and time information.	
Human user	A legitimate user of the TOE, being a driver, controller, workshop or company. A human user is in possession of a valid tachograph card.	
Identification data	Identification data include: VU identification data, specified in [5], Annex 1C, Section 3.12.1.1 MS identification data, specified in [5], Annex 1C, Section 3.12.1.2	
Installation	The mounting of a tachograph in a vehicle.	
Integrity	The property of accuracy and completeness of information.	
Intelligent Dedicated Equipment	The equipment used to perform data downloading to the external storage medium (e.g. personal computer).	
Interface	A facility between systems that provides the media through which they can connect and interact.	
Interoperability	The capacity of systems and the underlying business processes to exchange data and to share information.	
Location data	Location data are specified in [5], Annex 1C, in which they are referred to as "position data" (which is a synonym).	
	Location data are related to the geographical coordinates of the vehicle at a given time and are stored in the VU as specified [5], Annex 1C, Sections 3.12.5, 3.12.10, 3.12.17, 3.12.18.	
	Location data include:	
	 places and positions where the driver and/or the co-driver begins or ends his daily work period, positions where the accumulated driving time reaches a multiple of three hours, 	
	 positions where the vehicle has crossed the border between two Member States, 	
	positions where an operation of load or unload has taken place,the country in which the calibration has been performed.	
	Location data are part of user data.	
Manufacturer	The generic term for a VU Manufacturer producing and completing the VU as the TOE.	

Glossary Term	Definition
Member State Authority (MSA)	Each Member State of the European Union establishes its own national Member State Authority (MSA) usually represented by a state authority, e.g. Ministry of Transport. The national MSA runs some services, among others the Member State Certification Authority (MSCA). The MSA has to define an appropriate Member State Policy (MSA policy) being compliant with the ERCA policy. MSA (MSA component personalisation service) is responsible for issuing of
	equipment keys, wherever these keys are generated: by equipment manufacturers, equipment personalisers or MSA itself. Confidentiality, integrity and authenticity of the entities to be transferred between the different levels of the hierarchy within the tachograph system are subject to the ERCA and MSA policies.
Member State Certification Authority (MSCA)	An organisation established by a Member State Authority, responsible for implementation of the MSA policy and for signing certificates for public keys to be inserted in equipment (vehicle units or tachograph cards).
Motion data (or vehicle motion data)	The data exchanged from the Motion Sensor to the VU, representative of speed and distance travelled.
Motion Sensor	A part of the tachograph, providing a signal representative of vehicle speed and/or distance travelled.
Motion sensor audit data	Motion sensor audit data are defined in [7], Section 6.1.1.1.1. Motion sensor audit data can be read by the VU, in the paired motion sensor audit records.
Motion sensor identification data	Data identifying the motion sensor: name of manufacturer, serial number, approval number, embedded security component identifier and operating system identifier. Motion sensor identification data are part of the security data. These are stored in clear in the motion sensor's permanent memory.
Motion sensor pairing data	Motion sensor pairing data contains encrypted information about the date of pairing, VU type approval number, and VU serial number of the vehicle unit with which the motion sensor was paired.
Non-valid Card	A card detected as faulty, or for which initial authentication failed, or for which the start of validity date is not yet reached, or for which the expiry date has passed.
Personal Identification Number (PIN)	A secret password necessary for using a workshop card and only known to the approved workshop to which that card is issued.
Periodic Inspection	A set of operations performed to check that the tachograph works properly, that its settings correspond to the vehicle parameters, and that no manipulation devices are attached to the tachograph.

Glossary Term	Definition
Personalisation	The process by which the equipment-individual data are stored in and unambiguously, inseparably associated with the related equipment.
Physically separated parts	Physical components of the vehicle unit that are distributed in the vehicle as opposed to physical components gathered into the vehicle unit casing.
Printer	Component of the recording equipment that provides printouts of stored user data.
Remote Early Detection Communication	Communication between the remote early detection communication facility and the remote early detection communication reader during targeted roadside checks with the aim of remotely detecting possible manipulation or misuse of recording equipment.
Remote Early Detection Communication Facility	The equipment of the vehicle unit that is used to perform targeted roadside checks (sometimes referred to as Remote Communication Facility).
Remote Early Detection Communication Reader	A system used by control officers for targeted roadside checks of vehicle units, using a DSRC connection.
Repair	Any repair of a motion sensor or of a vehicle unit or of a cable that requires the disconnection of its power supply, or its disconnection from other tachograph components, or the opening of the motion sensor or vehicle unit.
Security Certification	Process to certify, by a Common Criteria certification body, that the recording equipment (or component) or the tachograph card fulfils the security requirements defined in the relevant Protection Profile.
Security data	The specific data needed to support security enforcing functions (e.g. cryptographic keys). The list of security data is provided in Annex A.
Self Test	Test run cyclically and automatically, or following an external request, by the recording equipment to detect faults. When used in this document "self test" designates either a built-in test or a self test, as defined in [5] Annex 1C.
Smart Tachograph System	The recording equipment, tachograph cards and the set of all directly or indirectly interacting equipment during their construction, installation, use, testing and control, such as cards, remote early detection communication reader and any other equipment for data downloading, data analysis, calibration, generating, managing or introducing security elements, etc.

Glossary Term	Definition
Time Adjustment	An automatic adjustment of current time at regular intervals and within a maximum tolerance of one minute, or an adjustment performed during calibration.
TSF data	Data created by and for the TOE that might affect the operation of the TOE (CC part 1 [1]). In the context of this PP, the term security data is also used.
TSF software	The part of the TOE software which implements the SFR specified in this document.
Unknown equipment	A technical device not possessing valid credentials for its authentication or validity of its credentials is not verifiable.
Unknown User	A user that has not been authenticated by the TOE.
User	A human user or connected IT entity.
User Data	Any data, other than security data, recorded or stored by the VU, as required by [5], Annex 1C, Sections 3.12.1 to 3.12.18. User data include identification data (specified in [5], Annex 1C, Sections 3.12.1.1 – VU identification data –, 3.12.1.2 – pairings of motion sensors – and 3.12.1.3 – couplings of external GNSS facilities –), calibration data (specified in [5], Annex 1C, Sections 3.12.10 and 3.12.11) and activity data (specified in [5], Annex 1C, Sections 3.12.3 to 3.12.9, and 3.12.12 to 3.12.18). The CC gives the following generic definitions for user data: Data created by and for the user that does NOT affect the operation of the TSF (CC part 1 [1]). Information stored in TOE resources that can be operated upon by users in accordance with the SFRs and upon which the TSF places no special meaning (CC part 2 [2]).
Vehicle Unit	The tachograph excluding the motion sensor and the cables connecting the motion sensor. The vehicle unit may be a single unit or several units distributed in the vehicle, provided that it complies with the security requirements of Regulation 2016/799. The vehicle unit includes a processing unit, a data memory, a time measurement function, two smart card interface devices for driver and co-driver, a printer, a display, connectors and facilities for entering the user's inputs.
Verification data	Data provided by an entity in an authentication attempt to prove their identity to the verifier. The verifier checks whether the verification data match the reference data known for the claimed identity.
VU identification data	VU identification data, specified in [5], Annex 1C, Section 3.12.1.1, include: - name of the manufacturer, - address of the manufacturer,

Glossary Term	Definition	
	 part number, serial number, VU generation, ability to use first generation tachograph cards, software version number, software version installation date, year of equipment manufacture, approval number, digital map version identifier. 	
Workshop Card	A tachograph card issued by the authorities of a Member State to designated staff of a tachograph manufacturer, a fitter, a vehicle manufacturer or a workshop, approved by that Member State, which identifies the cardholder and allows for the testing, calibration and activation of tachographs, and/or downloading from them.	

8.2 Acronyms

AES	Advanced Encryption Standard
CA	Certification Authority
СВС	Cipher Block Chaining (an operation mode of a block cipher)
СС	Common Criteria
DSRC	Dedicated Short Range Communications
DES	Data Encryption Standard (see FIPS PUB 46-3)
EAL	Evaluation Assurance Level (a pre-defined package in CC)
EGF	External GNSS Facility
ERCA	European Root Certification Authority (see Administrative Agreement 17398-00-12 (DG-TREN))
GNSS	Global Navigation Satellite System
IDE	Intelligent Dedicated Equipment
MAC	Message Authentication Code
MD	Management Device
MS	Motion Sensor
MSA	Member State Authority
MSCA	Member State Certification Authority (see Administrative Agreement 17398-00-12 (DG-TREN))
OSP	Organisational Security Policy
PIN	Personal Identification Number
PKI	Public Key Infrastructure

PP	Protection Profile	
SAR	Security Assurance Requirer	ment

PP	Protection Profile
SAR	Security Assurance Requirement
SFR	Security Functional Requirement
ST	Security Target
TC	Tachograph Card
TDES	Triple-DES
TOE	Target of Evaluation
TSF	TOE Security Functionality
TSP	TOE Security Policy
VU	Vehicle Unit

9 Bibliography

Common Criteria

- [1] Common Criteria for Information Technology Security Evaluation, Part 1: Introduction and General Model; CCMB-2017-04-001, Version 3.1, Revision 5, April 2017
- [2] Common Criteria for Information Technology Security Evaluation, Part 2: Security Functional Components; CCMB-2017-04-001, Version 3.1, Revision 5, April 2017
- [3] Common Criteria for Information Technology Security Evaluation, Part 4: Security Assurance Requirements; CCMB-2017-04-001, Version 3.1, Revision 5, April 2017
- [4] Common Methodology for Information Technology Security Evaluation, Evaluation Methodology; CCMB-2017-04-001, Version 3.1, Revision 5, April 2017

Digital tachograph: directives and standards

- [5] Commission Implementing Regulation (EU) 2016/799 of 18 March 2016 implementing Regulation (EU) 165/2014 of the European Parliament and of the Council laying down the requirements for the construction, testing, installation, operation and repair of tachographs and their components, Annex I C, as amended by
 - Commission Implementing Regulation (EU) 2018/502 of 28 February 2018 amending Implementing Regulation (EU) 2016/799 laying down the requirements for the construction, testing, installation, operation and repair of tachographs and their components, and
 - (New regulation for implementing mobility package and OSNMA)

Other standards

[6] A proposal for: Functionality classes for random number generators, Wolfgang Killmann (T-Systems) and Werner Schindler (BSI), Version 2.0, 18 September 2011

Other Protection Profiles

[7] Common Criteria Protection – Digital Tachograph – Motion Sensor (MS PP), Version 1.0, 9May 2017 (BSI-CC-PP-0093)

10 Annex A – Key & Certificate Tables

123 This annex provides details of the cryptographic keys and certificates required by the VU during its lifetime, and to support communication with 1^{st} and 2^{nd} generation devices.

Table 18	– First-generation asymmetric keys generated, used or stored by a VU
Table 19	– First-generation symmetric keys generated, used or stored by a VU
Table 20	– First-generation certificates used or stored by a VU
Table 21	– Second-generation asymmetric keys generated, used or stored by a VU
Table 22	– Second-generation symmetric keys generated, used or stored by a VU
Table 23	– Second-generation certificates used or stored by a VU

- 124 In general, a vehicle unit will not be able to know when it has reached end of life and thus will not be able to make permanent secret keys unavailable. Therefore, for the purposes of the tables below, 'end of life' is defined as one of following circumstances:
 - a) When support for the Generation-1 cryptography is suppressed by a workshop, as described in Application note 2;
 - b) When the (Gen. 2) vehicle unit sign certificate has reached its end of validity. If other circumstances necessitate the decommissioning of a vehicle unit, making unavailable the permanently stored keys mentioned in this table, if feasible, is a matter of organisational policy.

Common Criteria Protection Profile Digital Tachograph – Vehicle Unit (VU PP)

Stored in	VU non- volatile memory	VU non- volatile memory	VU non- volatile memory	VU non- volatile memory
Destruction method and time	Made unavailable when the VU has reached end of life	Not applicable	Not applicable	Not applicable
Generation method	See section 6.1.3.1.1 if done by VU. Otherwise, not in scope of this PP.	Out of scope for this PP	Out of scope for this PP	Out of scope for this PP
Source	Generated by VU or VU manufacturer at the end of the manufacturing phase	Generated by ERCA; inserted in VU by manufacturer at the end of the manufacturing phase	Generated by card or card manufacturer; obtained by VU in card certificate during mutual authentication	Generated by (foreign) MSCA; obtained by VU in MS certificate presented by a card during mutual authentication
Туре	RSA	RSA	RSA	RSA
Purpose	Used by the VU to perform VU authentication towards tachograph cards and for signing downloaded data files	Used by VU to perform verification of MS certificates presented by (foreign) cards during mutual authentication. See also notes for EUR.KID in Table 20	Used by VU to perform card authentication (see also notes for Card.C contents in Table 20)	Used by VU to perform verification of card certificates signed by this (foreign) MSCA. See also notes for MS.C contents in Table 20.
Description	VU private key	Public key of ERCA	Card public key	Public key of an MSCA other than the MSCA responsible for signing the
Key Symbol	VU.SK	EUR.PK	Card.PK (conditional, possibly multiple)	MS.PK (conditional, possibly multiple)

Table 18 – First-generation asymmetric keys generated, used or stored by a VU

Key Symbol	Description	Purpose	Туре	Source	Generation method	Destruction method and time	Stored in
	Secure Messaging session key	Session key for data protection between VU and a card during a Secure Messaging session	TDES	Agreed between VU and card during mutual authentication	See section 6.1.3.1.2	Made unavailable when the Secure Messaging session is aborted	Not permanently stored

Table 19 – First-generation symmetric keys generated, used or stored by a VU

Application note 40: Note: As it is not possible to pair a second-generation VU to a first-generation motion sensor, the VU does not contain any symmetric keys related to first-generation motion sensors.

Certificate Symbol	Description	Purpose	Source	Stored in	Note
VU.C	VU certificate for signing and Mutual Authentication	Used by cards or IDE to obtain and verify the VU.PK that they will subsequently use to perform VU authentication or verification of signatures created by the VU	Created and signed by MSCA based on VU manufacturer input; inserted by manufacturer at the end of the manufacturing phase	VU general non- volatile memory	
MS.C	Certificate of MSCA responsible for signing VU certificate	Used by cards or IDE to obtain and verify the MS.PK that they will subsequently use to verify the VU.C	Created and signed by ERCA based on MSCA input; inserted by manufacturer at the end of the manufacturing phase	VU general non- volatile memory	
Card.C contents (conditional, possibly multiple)	CHR and other card certificate contents	If a VU has verified a card certificate before, it may store the public key (see Table 18), the CHR and possibly the validity period and other data in order to authenticate that card again in the future	Created and signed by MSCA based on card manufacturer input; inserted in card by card manufacturer; obtained and stored by VU during a previous successful card authentication.	VU general non- volatile memory	Presence in VU is conditional; only if VU is designed to store card certificate contents for future reference and has encountered cards in the past. The VU may store the contents of multiple Card.C.

Common Criteria Protection Profile Digital Tachograph – Vehicle Unit (VU PP)

MS.C contents (conditional, possibly multiple)	CHR and other MS certificate contents	If a VU has verified a MS certificate before, it may store the public key (see Table 18), the CHR and possibly the validity period and other data in order to verify card certificates based on that MS certificate in the future	Created and signed by ERCA based on MSCA input, inserted in card by card manufacturer; obtained and stored by VU after successful verification during a previous mutual authentication process with a (foreign) card.	VU general non- volatile memory	Presence in VU is conditional; only if VU is designed to store MSCA certificate contents for future reference and has encountered cards containing a foreign MS certificate in the past. The VU may store the contents of multiple MS.C.
EUR.KID	Key Identifier for public key of ERCA	This identifier will be used by the VU to reference the European root public key during mutual authentication towards cards or EGFs	Inserted in VU by manufacturer at the end of the manufacturing phase	VU general non- volatile memory	

Table 20 – First-generation certificates used or stored by a VU

VU non-volatile VU non-volatile VU non-volatile Stored in memory memory memory **Destruction method** reached end of life reached end of life Made unavailable Made unavailable when the VU has when the VU has Not applicable See section 6.1.2.1.1 if Generation See section 6.1.2.1.1 if Otherwise, Otherwise, method scope for done by done by scope of scope of this PP. this PP. this PP Out of not in not in VU. in VU by manufacturer at the Generated by ERCA; inserted manufacturer at the end of manufacturer at the end of end of the manufacturing the manufacturing phase the manufacturing phase Generated by VU or VU Generated by VU or VU Source phase Type ECC ECC ECC VU authentication towards Used by the VU to perform certificate. See also notes certificates issued under external GNSS facilities Used by the VU to sign Used by the VU for the tachograph cards and downloaded data files the current ERCA root contents in Table 23. verification of MSCA for EUR.C (current) Purpose VU private key for signing VU private key Authentication time of issuing Description public key of ERCA (at the The current for Mutual of VU) **Key Symbol** VU_Sign.SK VU_MA.SK EUR.PK (current)

VU non-volatile memory (conditional; only present if existing at time of VU issuance)	VU general non-volatile memory (conditional; only if the VU has successfully authenticated a next-generation card or EGF)	Not permanently stored	Not permanently stored	VU non-volatile memory(conditional, possibly multiple)
Not applicable	Not applicable	Made unavailable at the latest when the Secure Messaging session is aborted	Not applicable	Not applicable
Out of scope for this PP	Out of scope for this PP	See section 6.1.2.1.1	See section 6.1.2.1.1	Out of scope for this PP
Generated by ERCA; inserted in VU by manufacturer at the end of the manufacturing phase	Generated by ERCA; inserted by manufacturer in a card or EGF issued under the next generation of EUR.C as part of the EUR.Link.C; obtained by VU during mutual authentication towards such card or EGF	Generated by VU during mutual authentication with a card or EGF	Generated by VU during mutual authentication with a card or EGF, together with VU.SK _{eph}	Generated by card or card manufacturer; obtained by VU in card certificate during mutual authentication
ECC	ECC	ECC	ECC	ECC
Used by the VU to verify MSCA certificates issued under the previous ERCA root certificate. See also notes for EUR.C (previous) contents in Table 23	Used by the VU to verify MSCA certificates issued under the next ERCA root certificate. Note that EUR.Link.PK is the same as the next EUR.PK. See also Error! Reference source not found. and notes for EUR.Link.C contents in Table 23.	Used by the VU to perform session key agreement with a tachograph card or external GNSS facility	Used by tachograph cards or external GNSS facilities to perform session key agreement with the VU	Used by VU to perform card authentication and session key agreement (See also notes for Card_MA.C contents in Table 23)
The previous public key of ERCA (at the time of issuing of VU)	The public key of ERCA following the public key that was current at the time of issuing of the VU	VU ephemeral private key	VU ephemeral public key	Card public key for Mutual Authentication
EUR.PK (previous)	EUR.Link.PK	VU.SK _{EPH}	VU.PK _{EPH}	Card_MA.PK

Common Criteria Protection Profile Digital Tachograph – Vehicle Unit (VU PP)

Common Criteria Protection Profile Digital Tachograph – Vehicle Unit (VU PP)

EGF_MA.PK	EGF public key for Mutual Authentication	Used by VU to perform EGF authentication and session key agreement (See also notes for Card_MA.C contents in Table 23)	ECC	Generated by EGF or EGF manufacturer; obtained by VU in EGF certificate during mutual authentication as part of the coupling process	Out of scope for this PP	Not applicable	VU non-volatile memory (conditional, possibly multiple)
MSCA_Card.PK	Public key of MSCA responsible for signing card certificates	Used by VU to verify the certificate of a card signed by this (foreign) MSCA. See also notes for MSCA_Card.C contents in Table 23	ECC	Generated by MSCA; obtained by VU in MSCA_Card certificate during mutual authentication	Out of scope for this PP	Not applicable	VU non-volatile memory (conditional, possibly multiple)
MSCA_VU- EGF.PK	Public key of MSCA responsible for signing VU and EGF certificates	Used by VU to verify the certificate of an EGF signed by this (foreign) MSCA. See also notes for MSCA_VU-EGF.C contents in Table 23.	ECC	Generated by MSCA; obtained by VU in MSCA_VU-EGF certificate during coupling to an EGF	Out of scope for this PP	Not applicable	VU non-volatile memory (conditional, possibly multiple)

Table 21 – Second-generation asymmetric keys generated, used or stored by a VU

Key Symbol	Description	Purpose	Туре	Source	Generation method	Destruction method and time	Stored in
KM-vu	Motion sensor master key – VU part	Allowing a VU to derive the Motion Sensor Master Key if a workshop card is inserted into the VU	AES	Generated by ERCA; inserted by VU manufacturer at the end of the manufacturing phase. Note: as explained in [5] Annex 1C, Appendix 11, section 12.2, a VU contains only one KM-VU.	Out of scope for this PP	Made unavailable when the VU has reached end of life	VU non- volatile memory
KM-WC	Motion sensor master key – workshop card part	Allowing a VU to derive the Motion Sensor Master Key if a workshop card is inserted into the VU	AES	Generated by ERCA; retrieved by VU from inserted workshop card. Note: as explained in [5] Annex 1C, Appendix 11, section 12.2, a workshop card may contain up to three keys KM-Wc (of consecutive key generations). However, a VU will retrieve only one of these keys during the pairing process.	Out of scope for this PP	Made unavailable at the latest by end of calibration phase	Not permanently stored; only present during pairing to a 2 nd generation motion sensor

Common Criteria Protection Profile Digital Tachograph – Vehicle Unit (VU PP)

See section Made unavailable when VU non- the VU is paired to volatile another (or the same) memory motion sensor. (conditional, only if the VU has been paired with a motion sensor)	See section Made unavailable when Not 6.1.2.1.2 the Secure Messaging permanently session is aborted stored	See section Made unavailable when Not 6.1.2.1.2 the Secure Messaging permanently session is aborted stored	Out of scope Made unavailable when VU non-for this PP the VU has reached end of volatile life memory
Generated by VU during See secti pairing to a motion sensor 6.1.2.1.1	Agreed between VU and card See section See section 6.1.2.1.2 authentication	Agreed between VU and card See section See section 6.1.2.1.2 authentication	Derived by MSCA based on DSRC Master Key and VU serial number received from VU manufacturer; inserted by VU manufacturer at the end
AES	AES	AES	AES
Session key for confidentiality between VU and motion sensor in operational phase	Session key for authenticity between VU and a card or EGF during a Secure Messaging session	Session key for confidentiality between VU and a card or EGF during a Secure Messaging session	To ensure confidentiality of data sent over a remote communication channel between a VU and a remote early detection communication reader
Motion sensor session key ³⁴	Secure Messaging session key for authenticity	Secure Messaging session key for confidentiality	VU-specific DSRC key for confidentiality
Ş	Кмас	Kenc	K_VU _{DSRC} _ENC

 34 Note that a 'session' can last up to two years, until the next calibration of the VU in a workshop.

Common Criteria Protection Profile Digital Tachograph – Vehicle Unit (VU PP)

K_VU _{DSRC}	_VU _{DSRC} VU-specific	To ensure integrity and	AES	Derived by MSCA based on	Out of scope	Made unavailable when	VU non-
_MAC	DSRC key for	authenticity of data sent over a		DSRC Master Key and VU	for this PP	the VU has reached end of volatile	volatile
	authenticity	remote communication channel		serial number received from		life	memory
		between a VU and a remote early		VU manufacturer; inserted by			
		detection communication reader		VU manufacturer at the end			
				of the manufacturing phase			

Table 22 – Second-generation symmetric keys generated, used or stored by a VU

Certificate Symbol	Description	Purpose	Source	Stored in	Note
VU_MA.C	VU certificate for Mutual Authentication	Used by card or EGF to obtain and verify the VU_MA.PK they will subsequently use to perform VU authentication	Created and signed by MSCA based on VU manufacturer input; inserted by manufacturer at the end of the manufacturing phase	VU general non- volatile memory	
VU_Sign.C	VU certificate for signing	Used by IDE or control card to obtain and verify the VU_Sign.PK they will subsequently use to verify the signature over a data file signed by the VU.	Created and signed by MSCA based on VU manufacturer input; inserted by manufacturer at the end of the manufacturing phase	VU general non- volatile memory	
MSCA_VU-EGF.C	Certificate of MSCA responsible for signing the VU_MA and VU_Sign certificates	Used by a card, EGF or IDE to obtain and verify the MSCA_VU-EGF.PK they will subsequently use to verify the VU_MA or VU_Sign certificate	Created and signed by ERCA based on MSCA input; inserted by manufacturer at the end of the manufacturing phase	VU general non- volatile memory	

EUR.Link.C	Link Certificate signed by previous EUR.SK (see Application Note below)	Used by a card, EGF or IDE issued under the previous ERCA root certificate to obtain and verify the current EUR.PK they will subsequently use to verify the MSCA_VU-EGF certificate	Created and signed by ERCA; inserted in VU by manufacturer at the end of the manufacturing phase	VU general non- volatile memory	Presence in VU is conditional; only if a previous ERCA root certificate existed at the moment of VU manufacturing
EUR.C (current) contents	CHR and other contents of current European root certificate	This CHR will be used by the VU to reference the current European root public key during verification of the VU certification of the VU certification chain by a card or EGF. The VU will also read this CHR from the MSCA certificate of a card or EGF issued under the current European root public key during verification of the card or EGF certificate chain. The CHR then serves to reference the VU's EUR.PK (current) key (see Table 21). The VU may store the validity period and other certificate data as well.	Generated by ERCA; inserted in VU by manufacturer at the end of the manufacturing phase	VU general non-volatile memory	

EUR.C (previous)	CHR and other contents of previous European root certificate	: The VU will read this CHR from the MSCA certificate of a card or EGF issued under the previous European root key during verification of the card or EGF certificate chain. The CHR serves to reference the VU's EUR.PK (previous) key (see Table 21). The VU may store the validity period and other certificate data as well.	Generated by ERCA; inserted in VU by manufacturer at the end of the manufacturing phase	VU general non- volatile memory	Presence in VU is conditional; only if a previous ERCA root certificate existed at the moment of VU manufacturing
EUR.Link.C contents	CHR and other contents of next European root certificate	The VU will read this CHR from the MSCA certificate of a card or EGF issued under the next European root key during verification of the card or EGF certificate chain. The CHR serves to reference the VU's EUR.Link.PK key (see Table 21). The VU may store the validity period and other certificate data as well.	Generated by ERCA; inserted by manufacturer in a card or EGF issued under the next generation of EUR.C as part of the EUR.Link.C; obtained by VU during mutual authentication towards such card or EGF	VU general non- volatile memory	Presence in VU is conditional; only if the VU has successfully authenticated a next-generation card or EGF

Common Criteria Protection Profile Digital Tachograph – Vehicle Unit (VU PP)

Card_MA.C contents	CHR and other contents of Card certificate for Mutual Authentication	If a VU has verified a Card_MA certificate before, it may store the public key (see Table 21), the CHR and possibly the validity period and other data in order to authenticate that card again in the future	Created and signed by MSCA based on card manufacturer input; inserted in card by card manufacturer; obtained and stored by VU during mutual authentication after successful verification.	VU general non- volatile memory	Presence in VU is conditional; only if VU is designed to store card certificate contents for future reference and has encountered cards in the past. The VU may store the contents of multiple Card_MA.C.
EGF_MA.C content	CHR and other contnents of EGF certificate for Mutual Authentication	If a VU has verified an EGF_MA certificate before, it may store the public key (see Table 21), the CHR and possibly the validity period and other data in order to authenticate that EGF again in the future	Created and signed by MSCA_VU-EGF based on EGF manufacturer input, inserted in EGF by EGF manufacturer, obtained and stored by VU during mutual authentication after successful verification.	VU general non- volatile memory	Presence in VU is conditional; only if VU has been coupled to an EGF. The VU shall store the contents of only one EGF_MA.C at any given time.
MSCA_Card.C contents	CHR and other of certificate of MSCA responsible for signing card certificates	If a VU has verified a MSCA certificate before, it may store the public key (see Table 21), the CHR and possibly the validity period and other data in order to verify card certificates based on that MSCA certificate in the future	Created and signed by ERCA based on MSCA input, inserted in card by card manufacturer obtained and stored by VU after successful verification during a previous mutual authentication process with a card.	VU general non- volatile memory	Presence in VU is conditional; only if VU is designed to store card certificate contents for future reference and has encountered cards in the past. The VU may store the contents of multiple MSCA_Card.C, e.g. different MSCAs and/or generations.

Common Criteria Protection Profile Digital Tachograph – Vehicle Unit (VU PP)

Presence in VU is conditional;	only if VU has been coupled	to an EGF and is designed to	store MSCA certificate	contents for future reference.			
VU general non-	volatile memory						
Created and signed by ERCA	based on MSCA input, inserted	in EGF by EGF manufacturer;	obtained and stored by VU	after successful verification	during a previous mutual	authentication process with a	card.
If a VU has verified a MSCA	certificate before, it may store	the public key (see Table 21),	the CHR and possibly the validity	period and other data in order to after successful verification	verify EGF certificates based on	that MSCA certificate in the	future
CHR and other	contents of certificate	of MSCA responsible	for signing VU and	EGF certificates			
MSCA_VU-EGF.C	contents						

Table 23 – Second-generation certificates used or stored by a VU

During its lifetime, the VU can be confronted with two different link certificates: Application note 41:

- If at the time of issuance of the VU, there are cards or EGFs in the field that are issued under a previous EUR.C, then the VU shall be issued with both the previous EUR.C and a EUR.Link.C signed with the previous EUR.SK. The VU will need the first one to check the authenticity of the old cards. The VU will need the second one to prove its authenticity towards old cards.
- If, after the issuance of the VU, a new EUR.C is generated and cards or EGFs are issued under this new root certificate, then such a new card or EGF will present the VU with a EUR. Link. C signed by the current EUR. SK to prove its authenticity. The VU can check this certificate with its current EUR.PK. If correct, the VU shall store the EUR.Link.PK as a new trust point.

11 Annex B – Operations for FCS_RNG.1

125 This annex provides further information on the use of FCS_RNG.1 and FCS_CKM.1(1) in compliant security targets. The security target author should select one of these classes, as appropriate to the TOE, to complete the selection in FCS_CKM.1(1), and should complete the operations in FCS_RNG.1 correspondingly. Further information on the application of these classes can be found in [8].

11.1 Class PTG.2

126 Functional security requirements of the class PTG.2 are defined by component FCS_RNG.1 with specific operations as given below.

FCS_RNG.1 Generation of random numbers (Class PTG.2)

- FCS_RNG.1.1 The TSF shall provide a [physical] random number generator that implements:
 - (PTG.2.1) A total failure test detects a total failure of entropy source immediately when the RNG has started. When a total failure is detected, no random numbers will be output.
 - (PTG.2.2) If a total failure of the entropy source occurs while the RNG is being operated, the RNG [selection: prevents the output of any internal random number that depends on some raw random numbers that have been generated after the total failure of the entropy source, generates the internal random numbers with a post-processing algorithm of class DRG.2 as long as its internal state entropy guarantees the claimed output entropy].
 - (PTG.2.3) The online test shall detect non-tolerable statistical defects of the raw random number sequence (i) immediately when the RNG has started, and (ii) while the RNG is being operated. The TSF must not output any random numbers before the power-up online test has finished successfully or when a defect has been detected.
 - (PTG.2.4) The online test procedure shall be effective to detect non-tolerable weaknesses of the random numbers soon.
 - (PTG.2.5) The online test procedure checks the quality of the raw random number sequence. It is triggered [selection: externally, at regular intervals, continuously, applied upon specified internal events]. The online test is suitable for detecting non-tolerable statistical defects of the statistical properties of the raw random numbers within an acceptable period of time.
- FCS_RNG.1.2 The TSF shall provide [selection: bits, octets of bits, numbers [assignment: format of the numbers]] that meet:

- (PTG.2.6) Test procedure A³⁵ [assignment: additional standard test suites] does not distinguish the internal random numbers from output sequences of an ideal RNG.
- (PTG.2.7) The average Shannon entropy per internal random bit exceeds 0.997.

11.2 Class PTG.3

127 Functional security requirements of the class PTG.3 are defined by component FCS_RNG.1 with specific operations as given below.

FCS_RNG.1 Generation of random numbers (Class PTG.3)

- FCS_RNG.1.1 The TSF shall provide a [hybrid physical] random number generator that implements:
 - (PTG.3.1) A total failure test detects a total failure of entropy source immediately when the RNG has started. When a total failure is detected, no random numbers will be output.
 - (PTG.3.2) If a total failure of the entropy source occurs while the RNG is being operated, the RNG [selection: prevents the output of any internal random number that depends on some raw random numbers that have been generated after the total failure of the entropy source, generates the internal random numbers with a post-processing algorithm of class DRG.3 as long as its internal state entropy guarantees the claimed output entropy].
 - (PTG.3.3) The online test shall detect non-tolerable statistical defects of the raw random number sequence (i) immediately when the RNG has started, and (ii) while the RNG is being operated. The TSF must not output any random numbers before the power-up online test and the seeding of the DRG.3 post-processing algorithm have been finished successfully or when a defect has been detected.
 - (PTG.3.4) The online test procedure shall be effective to detect non-tolerable weaknesses of the random numbers soon.
 - (PTG.3.5) The online test procedure checks the raw random number sequence. It is triggered [selection: externally, at regular intervals, continuously, upon specified internal events]. The online test is suitable for detecting non-tolerable statistical defects of the statistical properties of the raw random numbers within an acceptable period of time.
 - (PTG.3.6) The algorithmic post-processing algorithm belongs to Class DRG.3 with cryptographic state transition function and

_

³⁵ See [8] Section 2.4.4.

cryptographic output function, and the output data rate of the post-processing algorithm shall not exceed its input data rate.

- FCS_RNG.1.2 The TSF shall provide [selection: bits, octets of bits, numbers [assignment: format of the numbers]] that meet:
 - (PTG.3.7) Statistical test suites cannot practically distinguish the internal random numbers from output sequences of an ideal RNG. The internal random numbers must pass test procedure A³⁵ [assignment: additional test suites].
 - (PTG.3.8) The internal random numbers shall [selection: use PTRNG of class PTG.2 as random source for the post-processing, have [assignment: work factor], require [assignment: guess work]].

11.3 Class DRG.2

128 Functional security requirements of the class DRG.2 are defined by component FCS_RNG.1 with specific operations as given below.

FCS_RNG.1 Generation of random numbers (Class DRG.2)

- FCS_RNG.1.1 The TSF shall provide a [deterministic] random number generator that implements:
 - (DRG.2.1) If initialized with a random seed [selection: using a PTRNG of class PTG.2 as random source, using a PTRNG of class PTG.3 as random source, using an NPTRNG of class NTG.1 [assignment: other requirements for seeding]], the internal state of the RNG shall [selection: have [assignment: amount of entropy], have [assignment: work factor], require [assignment: guess work]].
 - (DRG.2.2) The RNG provides forward secrecy.
 - (DRG.2.3) The RNG provides backward secrecy.
- FCS_RNG.1.2 The TSF shall provide random numbers that meet:
 - (DRG.2.4) The RNG, initialized with a random seed [assignment: requirements for seeding], generates output for which [assignment: number of strings] strings of bit length 128 are mutually different with probability [assignment: probability].
 - (DRG.2.5) Statistical test suites cannot practically distinguish the random numbers from output sequences of an ideal RNG. The random numbers must pass test procedure A³⁵ [assignment: additional test suites].

11.4 Class DRG.3

129 Functional security requirements of the class DRG.3 are defined by component FCS_RNG.1 with specific operations as given below.

FCS_RNG.1 Generation of random numbers (Class DRG.3)

- FCS_RNG.1.1 The TSF shall provide a [deterministic] random number generator that implements:
 - (DRG.3.1) If initialized with a random seed [selection: using a PTRNG of class PTG.2 as random source, using a PTRNG of class PTG.3 as random source, using an NPTRNG of class NTG.1 [assignment: other requirements for seeding]], the internal state of the RNG shall [selection: have [assignment: amount of entropy], have [assignment: work factor], require [assignment: guess work]].
 - (DRG.3.2) The RNG provides forward secrecy.
 - (DRG.3.3) The RNG provides backward secrecy even if the current internal state is known.
- FCS_RNG.1.2 The TSF shall provide random numbers that meet:
 - (DRG.3.4) The RNG, initialized with a random seed [assignment: requirements for seeding], generates output for which [assignment: number of strings] strings of bit length 128 are mutually different with probability [assignment: probability].
 - (DRG.3.5) Statistical test suites cannot practically distinguish the random numbers from output sequences of an ideal RNG. The random numbers must pass test procedure A³⁵ [assignment: additional test suites].

11.5 Class DRG.4

130 Functional security requirements of the class DRG.4 are defined by component FCS_RNG.1 with specific operations as given below.

FCS RNG.1 Generation of random numbers (Class DRG.4)

- FCS_RNG.1.1 The TSF shall provide a [hybrid deterministic] random number generator that implements:
 - (DRG.4.1) The internal state of the RNG shall [selection: use PTRNG of class PTG.2 as random source, have [assignment: work factor], require [assignment: quess work]].
 - (DRG.4.2) The RNG provides forward secrecy.
 - (DRG.4.3) The RNG provides backward secrecy even if the current internal state is known.
 - (DRG.4.4) The RNG provides enhanced forward secrecy [selection: on demand, on condition [assignment: condition], after [assignment: time]].
 - (DRG.4.5) The internal state of the RNG is seeded by an [selection: internal entropy source, PTRNG of class PTG.2, PTRNG of class PTG.3, [other selection]].
- FCS_RNG.1.2 The TSF shall provide random numbers that meet:

- (DRG.4.6) The RNG generates output for which [assignment: number of strings] strings of bit length 128 are mutually different with probability [assignment: probability].
- (DRG.4.7) Statistical test suites cannot practically distinguish the random numbers from output sequences of an ideal RNG. The random numbers must pass test procedure A³⁵ [assignment: additional test suites].

11.6 Class NTG.1

131 Functional security requirements of the class NTG.1 are defined by component FCS_RNG.1 with specific operations as given below.

FCS_RNG.1 Generation of random numbers (Class NTG.1)

- FCS_RNG.1.1 The TSF shall provide a [non-physical true] random number generator that implements:
 - (NTG.1.1) The RNG shall test the external input data provided by a non-physical entropy source in order to estimate the entropy and to detect non-tolerable statistical defects under the condition [assignment: requirements for NPTRNG operation].
 - (NTG.1.2) The internal state of the RNG shall have at least [assignment: Min-entropy]. The RNG shall prevent any output of random numbers until the conditions for seeding are fulfilled.
 - (NTG.1.3) The RNG provides backward secrecy even if the current internal state and the previously used data for reseeding, resp. for seed-update, are known.
- FCS RNG.1.2 The TSF shall provide random numbers that meet:
 - NTG.1.4) The RNG generates output for which [assignment: number of strings] strings of bit length 128 are mutually different with probability [assignment: probability].
 - (NTG.1.5) Statistical test suites cannot practically distinguish the internal random numbers from output sequences of an ideal RNG. The internal random numbers must pass test procedure A³⁵ [assignment: additional test suites].
 - (NTG.1.6) The average Shannon entropy per internal random bit exceeds 0.997.