
1, 2, 3 or 4-Input Secondary Containment Leak/Point-Level Audible/Visual Alarm Console





Product Description

The LC1000-A series is a cost-effective solution for use as a secondary containment leak alarm console, single or multi-point level alarm or control, or simply as a remote audible/visual alarm indicator. The console is available in one, two, three or four sensor input configurations, with a corresponding number of super-bright visual LED indicators and Form C relay contact outputs. Front panel, industrial quality pushbuttons are provided to test system operation and acknowledge alarm conditions, and a front panel LED indicates input power status. The LC1000-A comes standard with a NEMA 4X(IP56) weatherproof and corrosionproof FRP enclosure, stainless steel or NEMA 7 explosionproof available as options. Please consult factory.

Console

• Dimensions (W x H x D): 1, 2-Input: 7.3" x 9.5" x 5.9" (186 mm x 242 mm x 149 mm)

3, 4-Input: 11.4" x 9.3" x 6.4" (291 mm x 236 mm x 162 mm)

• Weight: 1, 2-Input: 4.7 lb (2.2 kg) 3, 4-Input: 7.4 lb (3.4 kg)

• Operating Temperature: -40 °F to 160 °F (-40 °C to 70 °C)

Humidity: 95% Non-condensing
 Enclosure Rating: NEMA 4X (IP56)

Power Requirements: Universal 95-250 VAC, 50-60 Hz, 10 W Max.

• Audible Alarm: 103 dB w/Louvered Volume Control

• Visual Alarm Indicators: Superbright Red LEDs, Wide Viewing Angle

Power Indicator: Superbright Green LED

• Controls: TEST, RESET

Relay Outputs: Form C, Rated: 10 A @120 VAC; 6A @240 VAC, One Relay Output per Sensor Input

Sensor Capacities: 1, 2, 3 or 4 Normally Open or Normally Closed Sensors

Standard Programming*: NORMALLY OPEN/CLOSED and HORN ENABLE/DISABLE per Sensor Input

NORMAL or FAILSAFE Relay Mode and FRONT PANEL ACKNOWLEDGE per Relay Output

Horn AUTO SILENCE OFF, 1-9 MINUTES

*Consult factory for special applications and custom programming.



LC1000-A Series **Specifications**

Sensors

LS600-LDBN Float-Type Leak Sensor, Containment, Manway and Piping Sumps, Dispenser Pan LS600-LDSS Float, Containment, Manway and Piping Sumps for Solvent and Chemical Applications

Standard Multi-Float, High / Low Level and Pump Control LS600 LS600F4 Heavy Duty, Bulk Tank Multi-Float, High / Low Level

LS600M Sub-Base Generator Mini Series Multi-Float, High / Low Level

LS600W Oil/Water Separator Multi-Float, High / Low Level

LS600X Fully Submergible Multi-Float, High / Low Level and Pump Control

RSU800/810 Float, Tank Wet Annular / Reservoir RSU810 Float, Collar Wet Annular / Reservoir

LS610 Float, Dry Annular

Certifications / Approvals

FM/cFM Approved, File # FM16US0281X/FM16CA0143X

Third-Party Approved, EPA-Compliant for Secondary Leak Detection



Note: Specifications subject to change without notice. 2-26-18

Tel: 631-293-8450 Fax: 631-293-8533 Hauppauge, New York 11788 http://www.pneumercator.com

4, 8, 12 or 16-Input Discriminating/Non-Discriminating Secondary Containment Leak/Point Level Alarm Console with Printer Option



Console

Dimensions (W x H x D): 11.8" x 11.5" x 4.75" (300 mm x 292 mm x 121 mm)

• Weight: 14 lb (6.4 kg) (w/ Printer)

• Operating Temperature: -40 °F to 160 °F (-40 °C to 70 °C) w/o Printer

-5 °F to 140 °F (-20 °C to 60 °C) w/ Printer

Humidity: 95% Non-condensing

Enclosure Rating: Locking NEMA 12 (IP52), NEMA 4 (IP56) or NEMA 4X (IP56) (304 S.S.)

Power Paguiroments: 115/330 VAC +15% (w/o Printer) Switchable 50 60 Hz 20 W May

Power Requirements: 115/230 VAC ±15% (w/o Printer) Switchable, 50-60 Hz, 20 W Max.

8-16 VDC or 16-60 VDC Optional

Memory: Configuration / Setup Data – EEPROM, 50 year data retention, no batteries

Log Reports and Real-Time Clock - Lithium Battery-Backed RAM, 5-10 year data retention

Audible Alarm: 85 dl

Summary Visual Alarm: Optional White LED Strobe Summary Alarm Indicator, Visible from 300' (91 m)

Display: Ultra-High Intensity Normal (Green), Product (Red) and Water (Yellow) Alarm LEDs, Green Power

LED, Visible from 75' (23 m)

Insert Labels: Pre-Printed or User-Printable/Writeable Polyester Pocket Insert Labels and Emergency Contact Label

Communications: RS-232 Included Standard, RJ-13 Jack

RS-485 Included Standard, Plug-In Terminal Block (For Pneumercator Peripherals)

Internal, Secured Modem, Fax / Modem, Ethernet Network Interface or ModBus Optional

Sensor Capacities: 4, 8, 12 or 16 Discriminating or Non-Discriminating Sensors, Supervised Wiring Ready

I / O, Non-Haz.: Standard: 2 Relays, 1 Form C, Rated: 10 A @120 VAC; 6 A @240 VAC, w/ 2 Opto-Isolated Inputs

Expansion Options: (1 slot available)

4 Relays, 1 Form C, Rated: 10 A @120 VAC; 6A @240 VAC, w/ 4 Opto-Isolated Inputs

8 Relays, 1 Form A, Rated: 5 A @120 VAC; 5A @240 VAC w/8 Opto-Isolated Inputs

16 Relays, 1 Form A, Rated: 5 A @120 VAC; 5A @240 VAC



LC2000 Series — Specifications

Sensors

ES825-200F Electronic, Discriminating - Containment, Manway and Piping Sumps,

Dispenser Pan, Dry Annular

ES825-100F
 Electronic, Non-Discriminating - Containment, Manway and Piping Sumps,

Dispenser Pan, Dry Annular

LS600LD Float, Containment, Manway and Piping Sumps, Dispenser Pan

• LS600xx Multi-Float, High / Low Level and Pump Control

RSU800/810
 Float, Wet Annular / Reservoir

LS610 Float, Dry Annular

HS100D Polymer / Float – Wet Well, 10' (3 m) to 25' (7.6 m) depth
 HS100ND Polymer – Dry Containment, 1' (0.3 m) to 45' (13.7 m) length

Most sensors are available with Fault-Detect Supervised sensor and wiring option. Add "F" Suffix to Model Number

Remote Audible/Visual Alarms

RA400 Addressable (up to 16), Multi-Drop, Programmable Remote Annunciator
 RA400W Wireless Programmable Remote Annunciator (Requires MPX200)

Certifications / Approvals

- UL/cUL Approved, File #E139464
- FCC Part 15B, Part 68
- City agency approvals pending
- Third-Party Approved, EPA-Compliant for Secondary Leak Detection



Note: Specifications subject to change without notice. 04-01-2015

Low Cost, Two-Tank Gauging System w/ EPA-Compliant In-Tank and Secondary Containment Leak Detection



Console

• Dimensions (W x H x D): 11.8" x 11.5" x 4.75" (300 mm x 292 mm x 121 mm)

Weight: 14 lb (6.4 kg) (w/ Printer)

Operating Temperature: -40 °F to +160 °F (-40 °C to +70 °C) w/o Printer
 -5 °F to +140 °F (-20 °C to +60 °C) w/ Printer

Humidity: 95% Non-condensing

Enclosure Rating: Locking NEMA 12 (IP52), NEMA 4 (IP56) or NEMA 4X (IP56) (304 SS)
 Power Requirements: 115/230 VAC ±15% (w/o Printer) Switchable, 50-60 Hz, 20 W Max.

8-16 VDC or 16-60 VDC Optional

Memory: Configuration / Setup Data – EEPROM, 50 year data retention, no batteries

Log Reports and Real-Time Clock - Lithium Battery-Backed RAM, 5-10 year data retention

Audible Alarm: 85 db

Display: 9-Character, Super Bright LED Data Display, Readable from 25' (7.6 m)

Ultra-High Intensity Alarm LEDS, Visible from 75' (22.9 m)

Communications: RS-232 Included Standard, RJ-13 Jack

RS-485 Included Standard, RJ-13 Jack (For Pneumercator Peripherals)

Internal, Secured Modem, Fax / Modem, Network Interface or ModBus Optional

Probe / Sensor Capacities: 2 Magnetostrictive Probes

8 Leak Sensors, Supervised Wiring Ready

I/O, Non-Haz.: Standard: 2 Relays, 1 Form C, Rated 10A@120 VAC, 6A@240 VAC, w/ 2 Opto-Isolated Inputs

Expansion Options: (1 slot available)

4 Relays, 1 Form C, Rated 10A@120 VAC, 6A@240 VAC, w/ 4 Opto-Isolated Inputs 8 Relays, 1 Form A, Rated 5A@120 VAC, 5A@240 VAC w/ 8 Opto-Isolated Inputs

16 Relays, 1 Form A, Rated 5A@120 VAC, 5A@240 VAC

6 or 12-Ch. Programmable Analog Outputs:

0-1 mA, 0-20 mA, 0-24 mA, 4-20 mA, 0-5 VDC, 1-5 VDC



Probe

Technology: Magnetostrictive, Dual Float, w/ reflection resolution doubling

Accuracy (Minimum): MP45xS: MP46x:

 Product Level:
 0.0005" (0.013 mm)
 Product Level:
 0.01" (0.25 mm)

 Water Level:
 0.001" (0.025 mm)
 Water Level:
 0.01" (0.25 mm)

 Temperature:
 0.001 °F (0.0006 °C)
 Temperature:
 0.001 °F (0.0006 °C)

Materials: Shaft: 316 SS or PVDF

Floats: 316 SS, Buna-N, Urethane, or PVDF

Mounting: In-Tank Leak Testing: 4" (102 mm) diameter riser

Inventory Only: 2" (51 mm) minimum riser or direct bushing / flange mount

• Temperature Sensing: 5 Thermistors in shaft, 1 in probe head

• Location Approval: UL Class I, Div 1, Groups C and D; cUL Class I, Zone 0, Group IIB

• Operating Temperature: -40 °F to 175 °F (-40 °C to 80 °C)

Operating Pressure: 150 PSIG (1034 kPa) 316 SS, 50 PSIG (345 kPa) PVDF

Field Wiring: 22AWG, 2-Conductor twisted pair w/ shield

Belden 8441, Belden 8761, Alpha 1736C or equiv., maximum length 3000' to 4600' (914 m to 1402 m)
 Models: MP45xS Series rigid SS max. length 24' (7.3 m), MP46x Series flex. PVDF max. length 70' (21.3 m)

Sensors

ES825-200F Electronic, Discriminating - Containment, Manway and Piping Sumps,

Dispenser Pan, Dry Annular

ES825-100F
 Electronic, Non-Discriminating - Containment, Manway and Piping Sumps,

Dispenser Pan, Dry Annular

LS600LD Float, Containment, Manway and Piping Sumps, Dispenser Pan

LS600xx Multi-Float, High / Low Level and Pump Control

• RSU800 Float, Wet Annular / Reservoir

LS610 Float, Dry Annular

HS100D2 Polymer / Float – Wet Well, up to 45' (up to 13.7 m) depth
 HS100ND Polymer – Dry Containment, 1' to 45' (0.3 m to 13.7 m) length

• LLP203 3 GPH Catastrophic Line Leak Detector

Most sensors are available with Fault-Detect Supervised sensor and wiring option. Add "F" Suffix to Model Number

Remote Displays

• ETD1000 Addressable (up to 16), Multi-Drop, Remote Electronic Tank Display Panel

TD1000 Tandem Remote Display

Certifications / Approvals

UL/cUL Approved, File #E139464

FCC Part 15B, Part 68

Third-Party Approved, EPA-Compliant for In-Tank Leak Testing:

Up to 20,000 Gal. (75,708 Liter) tank capacity, minimum tank inventory for test 20%

0.2 GPH (0.8 LPH) Leak Test: Pd = 99.9%, Pfa = 0.1% 0.2 GPH (0.8 LPH) Quick Test: Pd = 95%, Pfa = 5% 0.1 GPH (0.4 LPH) Precision Test: Pd = 95.3%, Pfa = 4.7%

Up to 75,000 Gal. (283,906 Liter) tank capacity, minimum tank inventory for test 50%

0.2 GPH (0.8 LPH) Leak Test: Pd = 97.3%, Pfa = 2.7%

NYC, City of LA and various other state and local agencies



Modular, Multi-Tank Gauging System w/ EPA-Compliant In-Tank and Secondary Containment Leak Detection



Console

Dimensions (W x H x D): 11.8" x 11.5" x 7.7" (300mm x 292mm x 178mm)

Weight: 19 lb (8.6 kg) (4-Tank w/ Printer), 21.5 lb (9.8 kg) (12-Tank w/ Printer)

• Operating Temperature: -40 °F to 160 °F (-40 °C to 70 °C) w/o Printer

-5 °F to 140 °F (-20 °C to 60 °C) w/ Printer

Humidity: 95% Non-condensing

Enclosure Rating: Locking NEMA 12 (IP52), NEMA 4 (IP56) or NEMA 4X (IP56) (304 SS)

Power Requirements: 115/230 VAC ±15% (w/o Printer) Switchable, 50-60 Hz, 20 W Max.

8-16 VDC or 16-60 VDC Optional

Memory: Configuration/Setup Data – EEPROM, 50 year data retention, no batteries

Log Reports and Real-Time Clock - Lithium Battery-Backed RAM, 5-10 year data retention

Audible Alarm: 85 db

Display: 9-Character, Super-Bright Sunlight-Readable LED Data Display, Readable from 25' (7.6 m)

Ultra-High Intensity Alarm LEDS, Visible from 75' (22.9 m)

Communications: RS-232 Included Standard, RJ-13 Jack

(Additional RS-232 port accessible when configured without printer or modem)

RS-485 Included Standard, RJ-13 Jack (For Pneumercator Peripherals)

Internal, Secured Modem, Fax / Modem, Network Interface or ModBus Optional

• Probe / Sensor Capacities: 4/40, 8/32 or 12/24 (Probes/Sensors)

All Sensor Inputs Supervised-Wiring-Ready

• I/O, Non-Haz.: Expansion Options (2 slots available):

4 Relays, 1 Form C, Rated 10 A@120, 6 A@240 VAC, w/ 4 Opto-Isolated Inputs 8 Relays, 1 Form A, Rated 5 A@120, 5 A@240 VAC, w/ 8 Opto-Isolated Inputs

16 Relays, 1 Form A, Rated 5 A@120, 5 A@240 VAC

6 or 12-Ch. Programmable Analog Outputs:

0-1 mA, 0-20 mA, 0-24 mA, 4-20 mA, 0-5 VDC, 1-5 VDC



Probe

Technology: Magnetostrictive, Dual Float, w/ reflection resolution doubling

• Accuracy (Minimum): MP45xS: MP46x:

 Product Level:
 0.0005" (0.013 mm)
 Product Level:
 0.01" (0.25 mm)

 Water Level:
 0.001" (0.025 mm)
 Water Level:
 0.01" (0.25 mm)

 Temperature:
 0.001 °F (0.0006 °C)
 Temperature:
 0.001 °F (0.0006 °C)

Materials: Shaft: 316 SS or PVDF

Floats: 316 SS, Buna-N, Urethane, or PVDF

Mounting: In-Tank Leak Testing: 4" (102mm) diameter riser

Inventory Only: 2" (51 mm) minimum riser or direct bushing / flange mount

• Temperature Sensing: 5 Thermistors in shaft, 1 in probe head

Location Approval: UL Class I, Div 1, Groups C and D; cUL Class I, Zone 0, Group IIB

• Operating Temperature: -40 °F to 175 °F (-40 °C to 80 °C)

Operating Pressure: 150 PSIG (1034 kPa) 316 SS, 50 PSIG (345 kPa) PVDF

Field Wiring: 22AWG, 2-Conductor twisted pair w/ shield

Belden 8441, 8761, Alpha 1736C or equiv., max. length 3000' to 4600' (914 m to 1402 m)

Models: MP45xS Series rigid SS max. length 24' (7.3 m)

MP46xS Series flex. PVDF max. length 70' (21.3 m)

Sensors

ES825-200F Electronic, Discriminating - Containment, Manway and Piping Sumps,

Dispenser Pan, Dry Annular, Includes Fault Detection Feature as Standard

• ES825-100F Electronic, Non-Discriminating - Containment, Manway and Piping Sumps,

Dispenser Pan, Dry Annular, Includes Fault Detection Feature as Standard

LS600LD Float, Containment, Manway and Piping Sumps, Dispenser Pan

• LS600xx Multi-Float, High / Low Level and Pump Control

RSU800 Float, Wet Annular / Reservoir

• LS610 Float, Dry Annular

HS100D2 Polymer / Float – Wet Well, up to 45' (up to 13.7 m) depth
 HS100ND Polymer – Dry Containment, 1' to 45' (0.3 m to 13.7 m) length

• LLP203 3 GPH Catastrophic Line Leak Detector

Most sensors are available with Fault-Detect Supervised sensor and wiring option. Add "F" Suffix to Model Number

Remote Displays

ETD1000 Addressable (up to 16), Multi-Drop, Remote Electronic Tank Display Panel

• TD1000 Tandem Remote Display

Certifications / Approvals

- UL/cUL Approved, File #E139464
- FCC Part 15B, Part 68
- Third-Party Approved, EPA-Compliant:

Up to 20,000 Gal. (75,708 liter) tank capacity, minimum tank inventory for test 20%

0.2 GPH (0.8 LPH) Leak Test: Pd = 99.9%, Pfa = 0.1% 0.2 GPH (0.8 LPH) Quick Test: Pd = 95%, Pfa = 5% 0.1 GPH (0.4 LPH) Precision Test: Pd = 95.3%, Pfa = 4.7%

Up to 75,000 Gal. (283,906 liter) tank capacity, minimum tank inventory for test 50%

0.2 GPH (0.8 LPH) Leak Test: Pd = 97.3%, Pfa = 2.7%

NYC, City of LA and various other state and local agencies



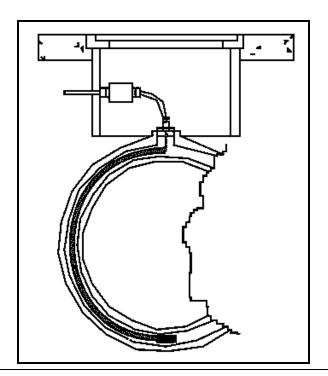
Note: Specifications subject to change without notice. 10-07-2022

Float Switch Sensor LS 610

PNEUMERCATOR
Liquid Level Control Systems

120 Finn Court, Farmingdale, NY. 11735 (631)293-8450 Fax (631)293-8533 www.pneumercator.com

The LS 610 is a float switch sensor that is specifically designed to monitor for the presence of liquid within the "dry" annular space of a double-wall fiberglass tank. It consists of a single float switch that actuates in the presence of 1/8" of liquid. The sensor can not distinguish between water or hydrocarbon. It must be installed in a "Horizontal" position in the annular space.





SPECIFICATIONS:

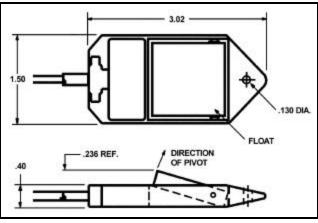
Float and Pivot Pin Isoplastic Construction

Connector Cable 2 conductor, 18 AWG, 25' length, PVC coated

Installation Distance 5000' from Control Panel

Power Source Provided by Alarm Panel

Switch Rating 10 Watts, .1 AMP



Sensor Housing

1.5" W x .4" H x 3.02" L Isoplastic construction

Sensor

Dry Reed Switch (normally closed)

Alarm Set Point

1/8" from base

Temperature Range

-40° to 150° F (-40° to 65.5° C)

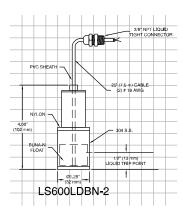
Pressure

Full vacuum to 100 PSI



Narrow Body Secondary Containment Leak Sensor





Product Description

The LS600LDBN-2 float-actuated leak sensor provides secondary containment leak detection for above ground and underground storage tank applications where the LS600LDBN-1 cannot be used due to the smaller opening. The sensor assembly may be suspended at the desired point of actuation via the sensor cable and compression fitting, or allowed to rest at the bottom of the containment area being monitored. The compact size and favorable displacement properties of the LS600LDBN-2 make it ideal for monitoring shallow liquid levels. The LS600LDBN-2 optionally supports Pneumercator's FAULT-DETECT supervised wiring technology, which automatically detects field wiring faults when connected with a TMS series or LC2000 controller.

Applications

- Containment, Manway and Piping Sumps
- Dispenser Pan
- Turbine Enclosure

- Double-Wall Steel Tank
- Narrow Body Version For 1.25" NPT Opening

Specifications

Magnetic Float, Hermetically Sealed Reed Switch Technology:

Float: Buna-N Wetted Materials:

Housing: 304SS and Nylon

Stem: Brass

Cable: 22AWG, 2-Conductor, 25' (7.5 m) Length, PVC-jacketed

Operating Temperature: -20 °F to 175 °F (-30 °C to 80 °C) Pass-thru Opening Size: Minimum 1.25" NPT (38 mm)

Location Approval*: UL Class I, Div 1, Groups C and D; cUL Class I, Zone 0, Group IIB

Installation

Sensor may be suspended by its cable or placed on the containment or sump floor.

Certifications/Approvals

- UL/cUL Approved*, File #E139464
- Third-Party EPA Listed*

Ordering

LS600LDBN-2(-F,-FL) Buna-N Float, Brass Shaft, and PVC wiring

(-F) denotes Fault-Detect Option for LC2000/TMS2000/3000/4000 (-FL) denotes Fault Detect Option for TMS1000/2000W/4000W/WiDAM

*When used in conjunction with the LC2000/TMS series controllers or TMS2000W/4000W series WiDAM Wireless Data Acquisition Module



Note: Specifications subject to change without notice. 09-26-2016 Pneumercator Company, Inc. Tel: 631-293-8450 1785 Expressway Drive North Fax: 631-293-8533 Hauppauge, New York 11788 http://www.pneumercator.com

Tel: 631-293-8450

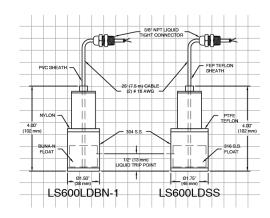
Fax: 631-293-8533

http://www.pneumercator.com

Secondary Containment Leak Sensor







Product Description

The LS600LD float-actuated leak sensor provides secondary containment leak detection for above ground and underground storage tank applications. The sensor assembly may be suspended at the desired point of actuation via the sensor cable and compression fitting, or allowed to rest at the bottom of the containment area being monitored. The compact size and favorable displacement properties of the LS600LD make it ideal for monitoring shallow liquid levels. The LS600LD Leak Switch is available with a Buna-N or stainless steel float for monitoring in most petrochemical and chemical storage tank applications. The LS600LD optionally supports Pneumercator's FAULT-DETECT supervised wiring technology, which automatically detects field wiring faults when connected with a TMS series controller.

Applications

- Containment, Manway and Piping Sumps
- Dispenser Pan

- Turbine Enclosure
- Double-Wall Steel Tank

Specifications

Technology: Magnetic Float, Hermetically Sealed Reed Switch

• Wetted Materials: Float: Buna-N (BN, SN), 316SS (SS)

Housing: 304SS and Nylon, (304SS and PTFE Teflon for SS)

Stem: Brass, (316SS for SN, SS)

• Cable: 22AWG, 2-Conductor, 25' (7.5 m) Length, PVC-jacketed, (FEP Teflon-jacketed for SS)

Operating Temperature: -20 °F to 175 °F (-30 °C to 80 °C), -40 °F to 220 °F (-40 °C to 100 °C) for SS

Pass-thru Opening Size: Minimum 1-1/2" NPT (43 mm), (2" NPT (55 mm) for SS)

Location Approval*: UL Class I, Div 1, Groups C and D; cUL Class I, Zone 0, Group IIB

Installation

Sensor may be suspended by its cable or placed on the containment or sump floor.

Certifications/Approvals

- UL/cUL Approved*, File #E139464
- Third-Party EPA Listed*

Ordering

LS600LDBN-1(-F,-FL)
 Buna-N Float, Brass Shaft, and PVC wiring
 LS600LDSN-1(-F,-FL)
 Buna-N Float, 316 SS Shaft, and PVC wiring
 LS600LDSS(-F,-FL)
 316 SS Float, 316 SS Shaft, and Teflon wiring

(-F) denotes Fault-Detect Option for LC2000/TMS2000/3000

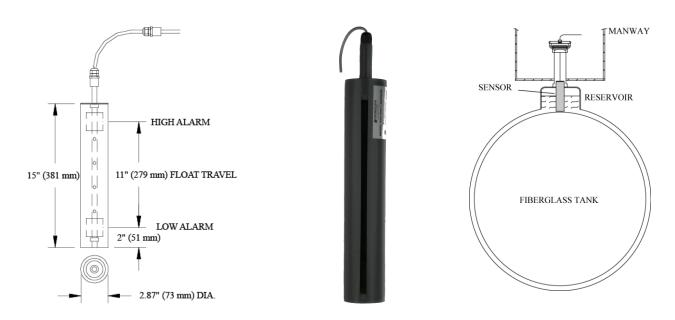
(-FL) denotes Fault Detect Option for TMS1000/TMS2000W/WiDAM

*When used in conjunction with the LC2000/TMS series controllers or TMS2000W series WiDAM Wireless Data Acquisition Module

Note: Specifications subject to change without notice. 04-01-2013



Dual Float Reservoir Sensor



Product Description

Model RSU800-2 is a dual float normally closed sensor that detects level changes within the reservoir. A breach of the inner tank wall will trigger a high alarm, and a breach of the outer wall will trigger a low alarm as the reservoir level changes. Fluctuations due to temperature and barometric pressure changes should not trigger an alarm. The sensor can be wired as non-discriminating (one alarm for high and low levels) requiring (1) N.C. input, or as discriminating (individual alarms for high and low levels) requiring (2) N.C. inputs.

Application

Brine or glycol filled fiberglass double wall tank reservoirs

Specifications

Technology: Magnetic Floats, Hermetically Sealed Reed Switches

Wetted Materials: PVC, Buna-N

• Operating Temperature: $-40 \,^{\circ}\text{F} \text{ to } 175 \,^{\circ}\text{F} (-40 \,^{\circ}\text{C to } 80 \,^{\circ}\text{C})$

• Cable: 22 AWG, 4-conductor, PVC Jacket, 16' (4.9 m) Length

• Pass-thru Opening Size: 3" (76 mm) Riser, Schedule 40 PVC

Location Approval: UL Class I, Div 1, Groups C and D; cUL Class I, Zone 0, Group IIB

Installation

Sensor is installed through a minimum 3" riser and rests on the reservoir floor. The reservoir fluid level is typically set at halfway up the sensor housing.

Certifications/Approvals

- UL/cUL Approved*, File #E139464
- NYC, LA City and various other City and State Approvals
- Third-Party EPA Listed

*When used in conjunction with the TMS/LC2000 series controllers or TMS2000W series WiDAM Wireless Data Acquisition Module

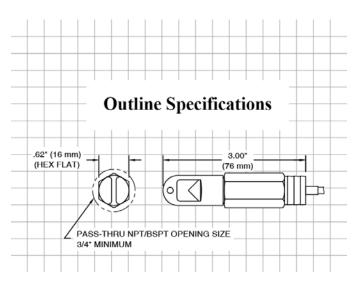


Note: Specifications subject to change w/o notice. 04-01-2013

Tel: 631-293-8450 Fax: 631-293-8533 http://www.pneumercator.com

Solid-State, Electro-Optic Secondary Containment Leak Sensor for Chemical Applications with Fault Detection





Product Description

The Model ES825-100CF is a solid-state, electronic leak sensor utilizing electro-optic technology to detect the presence of liquids in secondary containment applications. The "C" version includes all of the features of the standard ES825-100F, with the addition of a chemical-resistant sensor body and cable resistant to most acids, alkalines and solvents. The sensor contains no moving parts, is unaffected by vapors, and due to its compact size is ideal for interstitial spaces. When connected with a LC2000/TMS series controller, the ES825-100CF supports Pneumercator's FAULT-DETECT supervised wiring technology, which automatically detects sensor or field wiring faults.

Applications

- Dry Annular Space in Double-Wall Tanks
- Containment, Manway and Piping Sumps

Specifications

• Technology: Electro-optic, no moving parts

Wetted Materials:
 PFA Teflon, FEP Teflon, Epoxy, and Polypropylene

• Operating Temperature: -40 °F to 175 °F (-40 °C to 80 °C)

Cable: 22AWG, 3-Conductor, FEP Teflon Jacket, 20' Length

Pass-thru NPT/BSPT Opening Size: Minimum ¾"

• Location Approval*: UL Class I, Div 1, Groups C and D; cUL Class I, Zone 0, Group IIB

Compatible with: LC2000, TMS2000, TMS3000, and TMS4000

Installation

Sensor may be suspended by its cable, placed on the containment or sump floor, or thru-wall mounted via a ¼" FNPT opening. For dry annular applications, sensor may be pulled through using fish tape attached to sensor pull ring, or pushed through with a section of ½" ENT (not included) attached to the back end of the sensor.

Certifications/Approvals

- UL/cUL Approved, File #E139464
- Third-Party EPA Listed*

*When used in conjunction with the LC2000/TMS series controllers



Note: Specifications subject to change without notice. 04-29-2022