

One Piece Fixing Ties

One Piece Fixing Ties bring together a solution for the need to bundle a product whilst at the same time providing a fixing solution HellermannTyton's one piece fixing ties offer the ideal combination of high specification materials and superior design to give the perfect solution for both bundling and installation of cable bundles, hoses or pipes. Long acknowledged as the market leader for innovative fixings, HellermannTyton has now met the challenges set by the automotive, aviation, domestic appliance and electrical industries by combining the best "fixing design" with the best "cable tie design" - to produce the new One Piece Fixing Ties.



The additional seal protects against the ingress of moisture or dirt.

One Piece Fixing Ties with Arrowhead and Disc

Features and Benefits

A simple one piece bundling and fixing tie with an arrowhead mount. When inserted into the hole the arrowhead locks into place and the "disc", between the fixing and the head of the cable tie, covers the hole and minimises the ingress of dust, dirt and water, whilst adjusting for variations in panel thickness thereby ensuring a secure fixing at all times.

The RT versions are releasable and reusable, ideal for the removal or addition of cables after the initial installation is complete.

The T50SST type has a small "tab" placed below the head which gives additional protection against axial forces and is particularly useful to assist retention on convoluted tubing.

Application

With a diverse range of fixing possibilities this range of fixing ties are ideal for use in many different industries, for example: automotive, aerospace, white goods manufacture and panel building.




Material Data	
Material	Polyamide 6.6 (PA66)
Operating Temperature	-40 °C to +85 °C Continuous, (+105 °C for 500 h)
Flammability	UL94 V2
	halogenfree

Material Data			
Mate	rial	Polyamide 6.6 Heat Stabilised (PA66HS)	
Operati Temperati	_	-40 °C to +105 °C Continuous, (+145 °C for 500 h)	•
Flammabi	lity	UL94 V2	1
		halogenfree	



One Piece Fixing Ties with Arrowhead and Disc

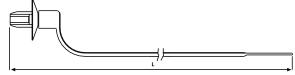


The flexible 'discs' adjusts to take up variations in panel thickness – ensuring a firm fixing at all times.

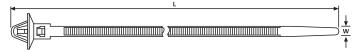


Common head/fixing design.

Material Data	
Material	Polyamide 4.6 (PA46)
Operating Temperature	-40 °C to +150 °C for 5000 h, (+195 °C for 500 h)
Flammability	UL94 V2, Limited Fire Hazard, Halogen free, Low smoke generation, Low generation of toxic gases and corrosive acid







One piece fixing tie with arrowhead and disc, standard design.

Technical Ta	able										
Article-No.	Type	Length	Width (W)	Bundle Ø max.	Disc Ø	Min. Tensile Strength (N)	Hole Ø	Panel Thickness min.	Panel Thickness	Material	Colour
	Туре	(L)	. ,			J			max.		
126-01401	T50SD6	160	5.0	31.0	18.0	180	6.3-7.5	0.6	1.8	PA66	Natural (NA)
111-85350	T50SD6	160	5.1	31.0	18.0	225	6.3-7.5	0.6	1.2	PA66HS	Black (BK)
126-00015	T50SDOP*	160	5.0	30	22.0	225	6.2x12.2	0.7	2.0	PA66HS	Black (BK)
126-01601	T50SDOR*	160	5.0	30	22.0	225	6.2x12.2	0.5	1.5	PA66HS	Black (BK)
126-02300	T50SST5	170	4.6	31.0	16.2	225	6.1-6.5	0.7	1.5	PA66	Natural (NA)
126-00017	T50SST5	170	4.6	31.0	16.2	225	6.1-6.5	0.7	1.5	PA66HS	Black (BK)
150-35395	T50SST5	170	4.6	31.0	16.2	225	6.1-6.5	0.7	1.5	PA46	Grey (GY)
111-85850	T50MD7	225	5.0	59.0	16.0	225	6.8-7.2	0.8	2.0	PA66HS	Black (BK)
126-03100	T50SOSSFT6.5E-MD	160	4.6	35.0	16.0	225	6.3-6.7	0.6	1.8	PA66HS	Green (GN)
156-00264	T50SOSSFT6.5E-MD	160	4.6	35.0	16.0	225	6.3-6.7	0.6	1.8	PA66HS	Black (BK)
126-03102	T50SOSSFT6.5E	160	4.6	35.0	16.0	225	6.3-6.7	1.9	2.5	PA66HS	Black (BK)
Releasable											
111-85480	RT50SD6	160	5.0	31.0	18.0	180	6.3-7.5	0.6	1.8	PA66HS	Black (BK)

All dimensions in mm. Subject to technical changes.

^{*} for oval hole



One Piece Fixing Tie with Arrowhead

Features and Benefits

The arrowhead is simply pushed through the panel and locks into place, the design of the arrowhead (without "legs") ensures that the minimum amount of space is used, and yet offers a firm, secure fixing.

Application

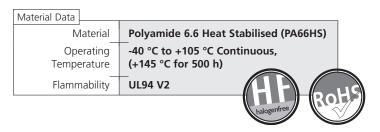
The arrowhead design allows these ties to be used in areas with limited space.

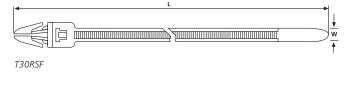


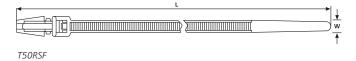
The arrowhead design allows these ties to be used in areas with limited space.

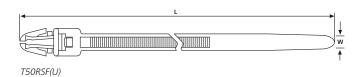
Application Tool	Registration Numbers		
MK3SP	1		
MK3PNSP2, MK7P	2		
MK7	3		
MK7HT	4		
MK20	5		
MK6	6		
MK9P, MK6PN	7		
MK9	8		
MK9HT	9		
MK21	10		
For more information, please turn			

IVIKZ I		П
For more information, please	turn	
to page 410		









Technical Ta	able										
		Length	Width	Bundle		Hole	Panel Thickness	Panel Thickness			Application
Article-No.	Туре	(L)	(W)	Ø max.	Strength (N)	Ø	min.	max.	Material	Colour	Tool
111-85603	T30RSF(U)	161	3.6	31.0	135	4.8-5.6	0.9	2.36	PA66	Natural (NA)	1–3, 5
111-85610	T30RSF(U)	161	3.6	31.0	135	4.8-5.6	0.9	2.3	PA66HS	Black (BK)	1–3, 5
111-85789	T50RSF(U)	210	4.7	44.0	225	6.4-7.1	1.0	3.56	PA66	Natural (NA)	1–3, 5
111-85799	T50RSF(E)	210	4.6	50.0	225	6.2-6.4	2.9	3.1	PA66	Natural (NA)	1–3, 5
126-01001	T50RSF(E)	210	4.6	50.0	225	6.2-6.4	2.9	3.1	PA66	Black (BK)	1–3, 5









One Piece Fixing Ties with Arrowhead

Features and Benefits

The arrowhead design, in conjunction with the supporting "legs", ensures a firm and secure fixing. The "legs" take up any variation in panel thickness enabling one part to suit many applications.

Both the RT and FBS versions are releasable and reusable, with the FBS type having the added feature of a ladder type strap as opposed to the conventional serrated strap – this ladder type strap has the benefit of being very flexible.

Application

to page 410.

For the bundling and fixing of cable harnesses, pipes and hoses in the automotive, aerospace, white goods industries and panel building.



A wide range of arrowhead fixing ties which are suitable for panel thicknesses of 0.5 mm to 4.5 mm and hole diameters of 4.4 mm to 8.0 mm.

Application Tool	Registration Numbers
MK3SP	1
MK3PNSP2, MK7P	2
MK7	3
MK7HT	4
MK20	5
MK6	6
MK9P, MK6PN	7
MK9	8
MK9HT	9
MK21	10
For more information, pla	ease turn

Material Data	
Material	Polyamide 6.6 (PA66)
Operating Temperature	-40 °C to +85 °C Continuous, (+105 °C for 500 h)
Flammability	UL94 V2
	halogenfree

Material Data		
Material	Polyamide 6.6 Heat Stabilised (PA66HS)	
Operating Temperature	-40 °C to +105 °C Continuous, (+145 °C for 500 h)	
Flammability	UL94 V2	ug
	halogenfree	

Material Data	
Material	Polyamide 6.6 UV Resistant (PA66W)
Operating Temperature	-40 °C to +85 °C Continuous, (+105 °C for 500 h)
Flammability	UL94 V2
	halogenfree

Material P	
	olyamide 4.6 (PA46)
	40 °C to +150 °C for 5000 h, (+195 °C for 500 h)
	JL94 V2, Limited Fire Hazard, Halogen free, Low smoke generation, Low generation of toxic gases and corrosive acid



One Piece Fixing Ties with Arrowhead

Technical T	able											
Article-No.	Туре	Length (L)	Width (W)	Bundle Ø max.	Min. Tensile Strength (N)	Hole Ø	Panel Thickness min.	Panel Thickness max.	Material	Colour	Application Tool	
4 91	'	L	'		-		•					
		(11111111111111111111111		mmmi	$\longrightarrow \frac{1}{\underline{w}}$							
		<u></u>			<u>₩</u>							
<u> </u>											1 2 5	
111-85519	T18RSF	100	2.5	16.0	80	4.6-4.8	1.0	3.0	PA66	Natural (NA)	1–3, 5	
111-85560	T18RSF	100	2.5	16.0	80	4.6-4.8	1.0	3.0	PA66W	Black (BK)	1–3, 5	
												
						↓ W						
						†						
111-85719	T50SSFM	160	4.7	25.0	225	6.0-6.4	1.0	3.0	PA66	Natural (NA)	1–3, 5	
126-01104	T50SSFM	160	4.7	25.0	225	6.0-6.4	1.0	3.0	PA66HS	Natural (NA)	1–3, 5	
126-00032	T50SSFM	160	4.7	25.0	225	6.0-6.4	1.0	3.0	PA66HS	Black (BK)	1–3, 5	
111-85729	T50RSFM	200	4.7	45.0	225	6.0-6.4	1.0	3.0	PA66	Natural (NA)	1–3, 5	
-	•	L			>		•		•			
		<u> </u>			<u>₩</u>							
111-85329	T50VSL5	100	4.6	16.0	225	6.1-6.3	1.0	2.6	PA66	Natural (NA)	1–3, 5	
111-85339	T50SSL5	135	4.6	27.0	225	6.1-6.5	0.8	2.7	PA66	Natural (NA)	1–3, 5	
111-85349	T50SSL5	135	4.6	27.0	225	6.1-6.5	0.8	2.7	PA66	Natural (NA)	1–3, 5	
126-02207		135	4.6	27.0	225	6.1-6.5	0.8	2.7	PA66HS	Black (BK)	1–3, 5	
111-85395	T50SSL5	135	4.6	27.0	225	6.1-6.5	0.8	2.7	PA46	Grey (GY)	1–3, 5	
126-00005	T50SL5	165	4.6	34.0	225	6.1-6.3	0.8	2.7	PA66HIRHS	Black (BK)	1–3, 5	
111-85369	T50SL5	165	4.6	34.0	225	6.1-6.3	0.8	2.7	PA66	Natural (NA)	1–3, 5	
126-00001	T50SL5	165	4.6	34.0	225	6.1-6.3	0.8	2.7	PA66HS	Black (BK)	1–3, 5	
111-85469	T50SL6	165	4.6	34.0	225	6.3-7.5	0.5	2.5	PA66	Natural (NA)	1–3, 5	
111-85460	T50SL6	165	4.6	34.0	225	6.3-7.5	0.5	2.5	PA66	Black (BK)	1–3, 5	
111-85479	T50SL7	165	4.6	34.0	225	6.9-7.1	0.8	2.5	PA66	Natural (NA)	1–3, 5	
126-00027	T50SL7	165	4.6	34.0	225	6.9-7.1	0.8	2.5	PA66	Black (BK)	1–3, 5	
4	1	L				1	1	1	ı	1		
						<u>↓</u>						
						<u>₩</u>						
111-85781	YQR10050	165	4.6	34.0	225	6.9-7.1	1.6	4.0	PA66	Brown (BN)	1–3, 5	
150-48396	T80RFT6X12*	228	4.6	45.0	225	6.3x12.3		3.0	PA66	Black (BK)	,	
150-48396		228	4.6	45.0	225	6.3x12.3	0.6	3.0	PA66		1–3, 5 1–3, 5	
	ons in mm. Subject				223	U.3X1Z.3	0.0	3.0	PA40	Grey (GY)	1-3, 3	
	ons in min. subjec	et to tecili	ııcaı cı iai iç	jcs.								

^{*} for slotted hole drilling

1.3

Fixing Ties



One Piece Fixing Ties with Arrowhead

Technical Tab	ole											
Article-No.	Туре	Length (L)	Width (W)	Bundle Ø max.	Min. Tensile Strength (N)	Hole Ø	Panel Thickness min.	Panel Thickness max.	Material	Colour		
Releasable												
—		L			→							
					↓							
₩ •												
126-03001	YQR10016	165	4.6	34.0	225	6.9-7.1	1.6	4.0	PA66	Black (BK)		
126-03000	YQR10016	165	4.6	34.0	225	6.9-7.1	1.6	4.0	PA66	Grey (GY)		
115-07010	RT50RSF	215	4.6	50.0	225	7.8-8.2	0.6	2.5	PA66	Black (BK)		
126-00011	RT50SL7	165	4.6	34.0	225	7.0	_	2.5	PA66	Black (BK)		
Releasable	1											
		L										
					<u> </u>							
					Ľ w A							
115-01900	RT18RSF	132	3.0	27.0	80	3.8-4.2	_	2.3	PA66	Natural (NA)		
115-01900	RT50SFK	225	5.0	50.0	225	6.4-7.0	0.8	3.0	PA66	Black (BK)		
115-00024	RT50SFK	225	5.0	50.0	225	6.4-7.0	0.8	3.0	PA66HS	Black (BK)		
Releasable	KIJOJIK	223	3.0	30.0	223	0.4-7.0	0.0	3.0	1 / 00113	DIACK (DIK)		
Hereusubie					,	^						
	L			→	`	/ كال						
		3 A A		' <u>▼</u>		\mathcal{A}						
				w			000	01(0 0	o o ammo			
				<u></u>								
150-26100	FBS100	115	10.0	27.0	_	6.3-6.7	0.7	3.9	PA66	Black (BK)		
150-26140	FBS140	160	10.0	42.0	_	6.3-6.7	0.7	3.9	PA66	Black (BK)		
150-26180	FBS185	200	10.0	53.0	_	6.3-6.7	0.7	3.9	PA66	Black (BK)		
130-20100	. 55 105		10.0	33.0		0.5-0.7	0.7	ر.ر	1 700	DIGCK (DIK)		



One Piece Fixing Ties with Arrowhead in the Strap

Features and Benefits

The arrowhead fixing is located in the mid-section of the strap of the cable tie which ensures that the cable bundle sits directly above the fixing point, minimising the space taken.

The head of the T80RSF tie is moulded in a raised position to ease assembly when the fixing is already in place in the panel.

The T50SSF type has specially moulded retainers to hold battery cables parallel and firmly in place

Application

This range of fixing ties are ideal for use in many different industries, for example: automotive, aerospace, rail and panel building.

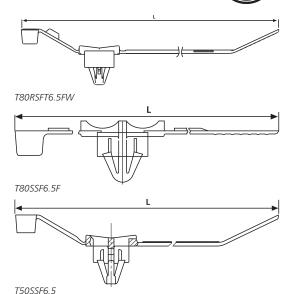


Designed to secure battery cables the T50SSF6.5 offers a simple and secure fixing.

Material Data	
Material	Polyamide 6.6 Heat Stabilised (PA66HS)
Operating Temperature	-40 °C to +105 °C Continuous, (+145 °C for 500 h)
Flammability	UL94 V2
Material Data	
Material_	Polyamide 4.6 (PA46)
Operating	-40 °C to +150 °C for 5000 h,
Temperature	(+195 °C for 500 h)
Flammability	UL94 V2



Material specification please see page 40.



Technical Table	

Technical Ta	Technical Table												
Article-No.	Туре	Length (L)	Width (W)	Bundle Ø max.	Min. Tensile Strength (N)	Hole Ø	Panel Thickness min.	Panel Thickness max.	Material	Colour	Application Tool		
	T80RSF6.5F	209	4.6	45.0	300	6.3-6.5	0.6	3.0	PA66	Black (BK)	1–3, 5		
150-39393	T80SSF6.5F	179	4.6	43.0	300	6.3-6.5	0.6	3.0	PA66HS	Black (BK)	1–3, 5		
126-02600	T80RSF6.5F	209	4.6	45.0	300	6.3-6.5	0.6	3.0	PA66HS	Black (BK)	1–3, 5		
150-39385	T80RSF6.5FW	209	4.6	45.0	300	6.3-6.5	0.6	3.0	PA66HS	Black (BK)	1–3, 5		
150-39392	T80SSF6.5F	179	4.6	43.0	225	6.3-6.5	0.6	3.0	PA46	Grey (GY)	1–3, 5		
150-39395	T80RSF6.5F	209	4.6	45	300	6.3-6.5	0.6	3.0	PA46	Grey (GY)	1–3, 5		





One Piece Fixing Ties with Arrowhead and Disc in the strap

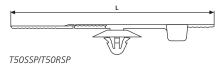
Features and Benefits

The arrowhead fixing is located in the midsection of the strap of the cable tie which ensures that the cable bundle sits directly above the fixing point, minimising the space taken.

The 'disc' on types T50SSP and T50RSP completely covers the hole in the panel minimising the ingress of dust, dirt and water. The 'discs' on all three types flex to suit variations in panel thickness, ensuring a firm but secure fixing. A particular design feature of these ties is the 'tab' on the end of the head - this is to facilitate easy location and orientation of the head for assembly.

Application

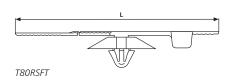
With a diverse range of fixing possibilities (from 5.7 mm to 6.5 mm hole diameters and 0.7 mm to 3.5 mm panel thickness) this range of fixing ties are ideal for use in many different industries, for example: automotive, aerospace, rail, and panel building.





The "tab" on the head of the tie makes it easy to locate and lift the head for assembly.

Material Data	laterial	Polyamide 6.6	
		Heat Stabilised (PA66HS)	
	erating	-40 °C to +105 °C Continuous,	
Tempe	erature	(+145 °C for 500 h)	
Flamn	nability	UL94 V2	18
		halogenfree	



1
Polyamide 4.6 (PA46)
-40 °C to +150 °C for 5000 h, (+195 °C for 500 h)
UL94 V2, Limited Fire Hazard, Halogen free, Low smoke generation, Low generation of toxic gases and corrosive acid

Technical Ta	Technical Table												
Article-No.	Туре	Length (L)	Width (W)	Bundle Ø max.	Disc Ø	Min. Tensile Strength (N)	Hole Ø	Panel Thickness min.	Panel Thickness max.	Material	Colour	Application Tool	
150-35932	T50SSP	120	4.6	24	18.0	225	6.0-6.5	0.7	1.3	PA66	Black (BK)	1–3, 5	
150-35930	T50RSP	190	4.6	45.0	18.0	225	6.0-6.5	0.75	1.3	PA66	Black (BK)	1–3, 5	
150-15493	T80RSFT	190	4.6	45.0	24.4	355	5.7-6.3	1.0	3.5	PA66	Black (BK)	1–3, 5	
150-15492	T80RSFT	190	4.6	45.0	24.4	355	5.7-6.3	1.0	3.5	PA66HS	Natural (NA)	1–3, 5	
126-02500	T80RSFT	190	4.6	45.0	24.4	355	5.7-6.3	1.0	3.5	PA66HS	Black (BK)	1–3, 5	
150-15498	T80RSFT	190	4.6	45.0	24.4	355	5.7-6.3	1.0	3.5	PA46	Grey (GY)	1–3, 5	



Cable Tie and Arrowhead Mount Assemblies

Features and Benefits

These two piece fixing ties are supplied ready assembled and offer a simple and versatile method of bundling and fixing cables, pipes and hoses.

The arrowhead base will easily push into pre-punched holes in panels and offers a very secure fixing. The two piece design enables the head of the tie to be orientated to the required position to ease assembly, whilst the 'disc' on the top of the arrowhead takes up variation in panel thickness ensuring a stable fixing at all times.

Available as either inside serrated or outside serrated 'standard' cable ties or 'double headed' ties.

Application

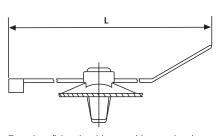
Primarily designed for fixing cable harnesses in the automotive industry, their simplicity and ease of use has resulted in these parts being used in other industries, for example: aviation, switch-gear manufacturers, white goods manufacturers.

Other dimensions available, please contact us for further information.



Being a two piece assembly allows the tie head to be located in the most convenient position.

Material Data	
Material	Polyamide 6.6 High Impact Modified, Heat Stabilised (PA66HIRHS)
Colour	Black (BK)
Operating Temperature	-40 °C to +105 °C
Flammability	UL94 HB
	(13(0))



Two piece fixing tie with moveable arrowhead.

Material Data		
M	laterial	Polyamide 6.6 Heat Stabilised (PA66HS)
(Colour	Black (BK)
'	erating erature	-40 °C to +105 °C Continuous, (+145 °C for 500 h)
Flamm	nability	UL94 V2
		halogenfree

Technical Ta	ıble					I					
		Length	Width	Bundle	Disc	Min. Tensile	Hole	Panel Thickness	Panel Thickness	Mat	terial
Article-No.	Туре	(L)	(W)	Ø max.	Ø	Strength (N)	Ø	min.	max.	Cable Tie	Foot Part
150-13593	T50SSFT6.5	150	4.6	31.0	22.4	225	6.3-6.7	0.7	2.0	PA66HS	PA66HS
150-13591	T50RSFT6.5	200	4.6	45.0	22.4	225	6.3-6.7	0.9	2.0	PA66HS	PA66HS
150-37691	T50RSFT6.5D18	200	4.6	45.0	18.0	225	6.5-6.8	0.4	1.6	PA66HS	PA66HIRHS
117-05160	T50RDHSFT6.5	210	4.7	45	22.4	225	6.3-6.7	0.7	2.0	PA66HS	PA66HS
150-13596	T80ISFT6.5	300	4.6	81.0	22.4	355	6.3-6.7	0.7	2.0	PA66HS	PA66HS





Rivet Fixing Ties

Features and Benefits

These ties are simply installed by pushing the rivet part of the tie into a hole and firmly tapping the rivet pin until flush to the surface. The pin expands the wings of the rivet and the tie is firmly locked in place.

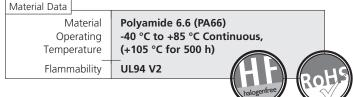
All three versions listed are releasable and reusable allowing for the removal or addition of cables after installation.

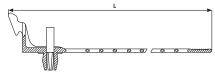
The RELF and RI ranges are conventional 'serrated' cable ties, whilst the FBR range have a 'ladder-type' design which is locked by stretching the strap over the head of the tie. The design of the FBR gives a very flexible strap.



FBR cable ties have a flexible 'ladder' design of strap - Ideal for secure fixing into thin panels (up to 2.5 mm thick).







Fixing ties type FBR

Material Data			
N	1 1aterial	Polyamide 12 (PA12)	
	erating erature	-40 °C to +85 °C Continuous, (+105 °C for 500 h)	
Flamn	nability	UL94 HB	13
		halogenfree	



Fixing ties type RELF

 <u>(M)</u>		
	L	

Fixing ties type RI

Material	Polyamide 6.6 High Impact Modified (PA66HIR)	
Operating Temperature	-40 °C to +80 °C Continuous, (+105 °C for 500 h)	
Flammability	UL94 HB	

Technical Table													
Article-No.	Type	Length (L)	Width (W)	Bundle Ø max.	Min. Tensile Strength (N)	Hole Ø	Panel Thickness min.	Panel Thickness max.	Material	Colour			
150-27100	FBR6/100	115	10.0	27.0	-	6.2-6.5	0.8	2.4	PA66	Black (BK)			
150-27140	FBR6/140	160	10.0	42.0	-	6.2-6.5	0.8	2.4	PA66	Black (BK)			
150-27180	FBR6/185	200	10.0	53.0	-	6.2-6.5	0.8	2.4	PA66	Black (BK)			
150-27110	FBR7/100	115	10.0	27.0	-	7.2-7.5	0.8	2.4	PA66	Black (BK)			
150-27150	FBR7/140	160	10.0	42.0	-	7.2-7.5	0.8	2.4	PA66	Black (BK)			
150-27190	FBR7/185	200	10.0	53.0	-	7.2-7.5	0.8	2.4	PA66	Black (BK)			
131-31710	RELF170	180	8.0	44.0	180	6.5	2.5	2.5	PA66	Black (BK)			
115-40902	RELF170	180	8.0	44.0	180	6.3	2.5	2.5	PA66HIR	Black (BK)			
131-14080	RI 80	80	7.0	16.0	265	6.9-7.1	0.8	2.2	PA12	Black (BK)			
131-14120	RI 120	120	9.0	28.0	265	6.9-7.1	0.8	2.2	PA12	Black (BK)			
131-14160	RI 160	160	9.0	41.0	265	6.9-7.1	0.8	2.2	PA12	Black (BK)			



One Piece Fixing Ties with Fir Tree Mount

Features and Benefits

This one piece cable tie with fir tree fixing offers a simple and easy to use method of bundling and fixing cables, pipes and hoses. The design of the fir tree ensures a positive and secure fixing into panels from 0.8mm to 7.0 mm deep or threaded blind holes.

The "disc" on the top of the fir tree covers the hole and minimises the ingress of dust, dirt and water.

Type REL are releasable and reusable and are ideal for the removal or addition of cables after the initial installation is completed.

Application

Primarily designed for fixing cable harnesses in the automotive industry their simplicity and ease of use has resulted in these parts being used in many other industries, for example: aviation, switch-gear manufacture and white goods.



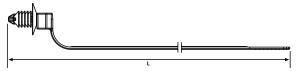
Ideal for use in deep panels and threaded, blind holes.

Material Data		
Material Operating Temperature	Polyamide 6.6 (PA66) -40 °C to +85 °C Continuous, (+105 °C for 500 h)	
Flammability	UL94 V2	d
	halogenfree	

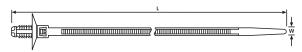


Common head/fixing design.

Material Data L		
M	aterial	Polyamide 6.6 Heat Stabilised (PA66HS)
Ope Tempe	erating rature	-40 °C to +105 °C Continuous, (+145 °C for 500 h)
Flamm	ability	UL94 V2



Special design without a gap between head and bundle; FT220DP7.



One piece fixing tie with fir tree mount, standard design.

Technical Tak	Technical Table														
Article-No.	Туре	Length (L)	Width (W)	Bundle Ø max.	Disc Ø	Min. Tensile Strength (N)	Hole Ø	Panel Thickness min.	Panel Thickness max.	Material	Colour				
	T18RDP5		2.5			• • • •			-						
150-55610	ו ואאטוי	110	2.5	20.0	13.0	80	4.9-5.1	3.0	4.0	PA66	Black (BK)				
155-05800	T50SOSFT6E	160	4.6	35.0	_	150	6.5-7.0	0.75	3.0	PA66HIRHS	Black (BK)				
157-01104	T50SDP6	170	5.0	31	22.0	225	6.3-7.1	0.8	7.0	PA66	Natural (NA)				
150-55550	T50SDP6	170	5.0	31	22.0	225	6.3-7.1	0.8	7.0	PA66HIRHS(S)	Black (BK)				
150-01700	FT220DP7	230	4.7	40.0	16.0	225	6.8-7.2	0.8	5.0	PA66	Black (BK)				
Releasable															
150-55500	REL30SDP6	170	5.0	31.0	22.0	135	6.3-7.0	3.0	7.0	PA66	Black (BK)				





Cable Tie and Fir Tree Mount Assemblies

Features and Benefits

These two piece fixings are supplied ready assembled and offer a simple and versatile method of bundling and fixing cables.

The fir tree base will easily push into prepunched holes in panels or threaded, blind holes, and offers a very secure fixing.

The two piece design enables the head of the tie to be orientated to the required position to ease assembly, whilst the "disc" on the top of the fir tree covers the hole and minimises the ingress of dust, dirt and water.

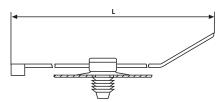
Application

Primarily designed for fixing cable harnesses in the automotive industry their simplicity and ease of use, has resulted in these parts being used in many industries, for example: aviation, switch gear manufacture and white goods.



These Fir Tree fixings can also be used in threaded, blind holes.

Other dimensions available on request. Please contact us.



One piece fixing tie with fir tree mount

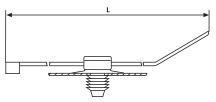
Technical Ta	able											
		Length	Width	Bundle	Disc	Min. Tensile	Hole	Panel Thickness	Panel Thickness		Ma	terial
Article-No.	Туре	(L)	(W)	Ø max.	Ø	Strength (N)	Ø	min.	max.	Colour	Cable Tie	Foot Part
150-55940	T30RFT5	150	3.6	34.0	16.0	135	4.5-5.0	0.7	3.0	Black (BK), Grey (GY)	PA66HS	PA66
150-55850	T30RFT5	148	3.6	34.0	16.0	135	4.5-5.0	0.7	3.0	Black (BK)	PA66HS	PA66HIRHS
150-55948	T30RFT5	150	3.6	34.0	16.0	135	4.5-5.0	0.7	3.0	Natural (NA), Grey (GY)	PA46	PA46
150-55942	T30LRFT5	260	3.3	61.0	16.0	180	4.5-5.0	0.7	3.0	Black (BK), Grey (GY)	PA66HS	PA66
150-55941	T50RFT5	200	4.6	45.0	16.0	225	4.5-5.0	0.7	3.0	Black (BK), Grey (GY)	PA66HS	PA66
156-00025	T50RFT5	200	4.6	45.0	16.0	225	4.5-5.0	0.7	3.0	Black (BK)	PA66HS	PA66HIRHS
150-55943	T50SFT5	150	4.6	34.0	16.0	225	4.5-5.0	0.7	3.0	Black (BK), Grey (GY)	PA66HS	PA66
150-09110	T18RFT6	100	2.5	20.0	16.0	80	6.4-7.1	0.75	3.0	Black (BK)	PA66	PA66
150-77935	T18RFT6	100	2.5	20.0	16.0	80	6.4-7.1	0.75	3.0	Black (BK)	PA66W	PA66
150-31097	T30LFT6LG	190	3.6	45.0	16.0	135	6.4-7.1	0.75	6.0	Black (BK)	PA66	PA66HIRHS
150-77932	T30LRFT6	260	3.3	65.0	16.0	180	6.4-7.1	0.75	3.0	Black (BK)	PA66HS	PA66HIRHS
150-77950	T30RFT6	150	3.6	34.0	16.0	135	6.4-7.1	0.75	3.0	Black (BK)	PA66HS	PA66HIRHS
150-31090	T30RFT6LG	148	3.6	35.0	16.0	135	6.4-7.1	0.75	6.0	Black (BK)	PA66HS	PA66HIRHS
150-77936	T50RDHFT6	210	4.7	19.0	16.0	225	6.4-7.1	0.75	3.0	Black (BK)	PA66HS	PA66HIRHS
156-05308	T50RFT6	200	4.6	45.0	16.0	225	6.4-7.1	0.75	3.0	Black (BK)	PA66	PA66
150-77938	T50RFT6	200	4.6	45.0	16.0	225	6.4-7.1	0.75	3.0	Grey (GY)	PA46	PA46
150-77941	T50RFT6	200	4.6	45.0	16.0	225	6.4-7.1	0.75	3.0	Black (BK)	PA66HS	PA66
156-05300	T50RFT6	200	4.6	45.0	16.0	225	6.4-7.1	0.75	3.0	Black (BK)	PA66HS	PA66HS
150-31091	T50RFT6LG	200	4.6	44.0	16.0	225	6.4-7.1	0.75	6.0	Black (BK)	PA66HS	PA66HIRHS
156-00076	T50ROSFT6	200	4.6	45.0	16.0	225	6.4-7.1	0.75	3.0	Black (BK)	PA66HS	PA66HIRHS
156-01500	T50SFT6	150	4.6	31.0	16.0	225	6.4-7.1	0.75	3.0	Black (BK)	PA66	PA66





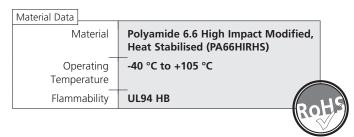


Cable Tie and Fir Tree Mount Assemblies



One piece fixing tie with fir tree mount

Other dimensions available on request. Please contact us for further information.



Material Data		
Material	Polyamide 6.6 Heat Stabilised (PA66HS)	
Operating Temperature	-40 °C to +105 °C Continuous, (+145 °C for 500 h)	
Flammability	UL94 V2	6 Hg
		KO

Material Data	
Material	Polyamide 6.6 Heat Stabilised (PA66HS)
Operating Temperature	-40 °C to +105 °C Continuous, (+145 °C for 500 h)
Flammability	UL94 V2
	halogenfree

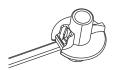
Technical Ta	able	T									Г	
		Length	Width	Bundle	Disc	Min. Tensile	Hole	Panel Thickness	Panel Thickness		Mat	erial
Article-No.	Туре	(L)	(W)	Ø max.	Ø	Strength (N)	Ø	min.	max.	Colour	Cable Tie	Foot Part
150-77933	T50SFT6	150	4.6	31.0	16.0	225	6.4-7.1	0.75	3.0	Black (BK)	PA66HS	PA66
150-31093	T50SFT6LG	160	4.6	35.0	16.0	225	6.4-7.1	0.75	6.0	Black (BK)	PA66HS	PA66HIRHS
156-05902	T50ROSFT6SD	200	4.6	46.0	16.0	225	6.4-7.1	0.75	3.0	Black (BK)	PA66HS	PA66HIR
150-77934	T80LFT6	390	4.6	108	16.0	355	6.4-7.0	0.75	3.0	Black (BK)	PA66HS	PA66HIRHS
150-77937	T80IFT6	300	4.6	81.0	16.0	355	6.4-7.1	0.75	3.0	Black (BK)	PA66HS	PA66HIRHS
150-31096	T80IFT6LG	300	4.6	81.0	16.0	355	6.4-7.1	0.75	6.0	Black (BK)	PA66HS	PA66HIRHS
156-01503	T50SFT7	160	4.6	31.0	16.0	225	6.5-7.0	0.8	7.0	Black (BK)	PA66	PA66
111-85870	T50RFT7	200	4.6	45.0	16.0	225	6.5-7.0	0.8	7.0	Black (BK)	PA66HS	PA66HS
156-05312	T50RFT7	200	4.6	45.0	16.0	225	6.5-7.0	0.8	7.0	Black (BK)	PA66	PA66
156-05311	T50RFT7	200	4.6	45.0	16.0	225	6.5-7.0	0.8	7.0	Black (BK)	PA66HS	PA66HS
111-05350	T50IFT7	300	4.6	85.0	16.0	225	6.5-7.0	0.8	7.0	Black (BK)	PA66	PA66
156-00903	T50IFT7	300	4.6	81.0	16.0	225	6.5-7.0	0.8	7.0	Black (BK)	PA66	PA66
150-00700	T50IFT7	300	4.6	81.0	16.0	225	6.5-7.0	0.8	7.0	Black (BK)	PA66HS	PA66HS
156-05320	T50RFT8	200	4.6	45.0	16.0	225	7.7-8.0	0.8	6.0	Black (BK)	PA66	PA66
111-85880	T50RFT8	200	4.6	45.0	16.0	225	7.7-8.0	0.8	6.0	Black (BK)	PA66HS	PA66HS
156-00044	T50RFT8	200	4.6	45.0	16.0	225	7.7-8.0	0.8	6.0	Black (BK)	PA66HS	PA66HS
156-00200	T120IFT9	300	7.6	75.0	20.0	535	8.8-9.4	4.0	8.0	Black (BK)	PA66HIR(S)	PA66HIR(S)
156-05301	T50RFT10	200	4.6	45.0	18.0	225	9.7-10.0	0.8	5.0	Black (BK)	PA66	PA66
111-85810	T50RFT10	200	4.6	45.0	18.0	225	9.7-10.0	0.8	5.0	Black (BK)	PA66HS	PA66HS





T50SOSSBH5E

This cable tie offers three distinct benefits to the user. Firstly it offers the opportunity to retain insulation material. Secondly, it allows cables, pipes or hoses to be bundled. Thirdly it has a simple "soft push" mechanism which allows it to be installed onto a weld stud without the use of any tools. The unique head design allows the cable tie to firmly hold bundles as small as 1.6 mm diameter.



T50SOSSBH5E



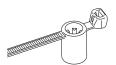
The new head design offers additional fixing of soft materials.

Technical Tak	ole							
Article-No.	Type	Length	Width (W)	Bundle Ø max.	Min. Tensile Strength (N)	Stud Ø	Material	Colour
Article-No.	туре	(L)	(00)	Ø max.	(IV)	Ø	iviateriai	Colour
155-05701	T50SOSSBH5E	165	4.6	35.0	225	5	PA66HS	Black (BK)

All dimensions in mm. Subject to technical changes.

T50SSBS50TE

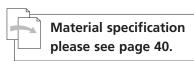
Using the "soft push" technology, this inside serrated tie is mounted on the top of the stud. The additional height gained by this design gives a clear "stand off" from the panel. Ideal applications include mass transit industries, panel builders, and white goods manufacturers.



T50SSBS50TE



The T50SSBS50TE allows very precise routing of cable bundles.



Technical Tak	ole							
Article-No.	Туре	Length (L)	Width (W)	Bundle Ø max.	Min. Tensile Strength (N)	Stud Ø	Material	Colour
155-30602	T50SSBS50TE*	160	4.6	35.0	200	5	PA66HS	Black (BK)

All dimensions in mm. Subject to technical changes.

^{*} Since the bundled cables lie directly above or on the weld stud, care must be taken to ensure that the length of the weld stud does not exceed the height of the sheath. To avoid damage, we recommend a maximum weld stud length of 16.5 mm.







T50SOSSB5HEC T50SOSSB6 High E

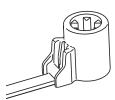
The special oval shape of the fixing on this stud mounted fixing tie provides a 5-6 mm lateral adjustment to cater for any misalignment of the stud or incorrect positioning of the tie on the cables. The simple "soft push" mechanism allows for easier installation onto a weld stud without the use of any tools.

T50SOSSBS5E

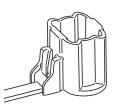
Providing an especially strong fixing method, the design of this fixing tie offers the "soft push" mounting technology with the ability to mount the cables very close to the fixing stud. The outside serrations present a smooth surface to the cables preventing chafe and damage to the insulation, especially in mass transit applications.



This outside serrated cable tie with weld stud mounting keeps the cables close to the fixing stud.







T50SOSSBS5E

T50SOSSB5HEC

T50SOSSB6HE

T50SOSWSP5E

The unique shape of the head on this fixing tie provides a 5-6 mm lateral adjustment to cater for any misalignment of the stud or incorrect positioning of the tie on the cables. The low profile of the fixing allows for several ties to be installed one on top of the other on the same stud, to accommodate different cable routings.

This is both space saving and versatile.

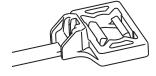


T50SOSWSP5E, parallel installation using two fixing ties.



Technical Table

Material specification please see page 40.



15	USU	SVI	/SP	5
-				

recrimear rai	SIC							
Article-No.	Туре	Length (L)	Width (W)	Bundle Ø max.	Min. Tensile Strength (N)	Stud Ø	Material	Colour
155-05400	T50SOSSB5HEC	160	4.6	35.0	170	5	PA66HS	Black (BK)
155-46302	T50SOSSB6HE	160	4.6	35.0	170	6	PA66HS	Black (BK)
155-12300	T50SOSSBS5E	160	4.6	35.0	225	5	PA66HS	Black (BK)
155-23601	T50SOSWSP5E	163	4.6	35.0	200	5	PA66HS	Black (BK)





Wide Strap Heavy Duty Stud Mount Cable Ties

Features and Benefits

The wide strap stud mount cable tie minimizes pinching on soft bundles and features a low profile head to provide compact bundling. A thinner strap provides increased flexibility for improved ergonomics. Available with a 6 mm and 9 mm stud mount, the wide strap tie utilizes a strong hinge between the stud mount and head to provide superior holding ability on a threaded stud.

- Wide strap to minimize pinching of soft hoses and convoluted tubing
- Clamping rails to increase grip on round bundles
- Wide variation of bundle diameters: 9.5 mm 104.7 mm
- Flexible strap
- Flexible hinge
- Mount provides low insertion and high extraction forces

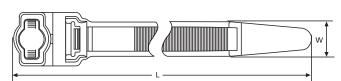
Application

Primarily designed for use in the automotiveor truck industry, these parts can be used in a wide variety of industries and applications where 6 mm/9 mm weld studs or 6 mm/ 9 mm ISO bolts are used and cables need to be bundled and secured.



The wide strap stud mount cable tie minimizes pinching on soft bundles.

Material Data	
Material	Polyamide 6.6 High Impact Modified, Heat Stabilised (PA66HIRHS)
Operating Temperature	-40 °C to +110 °C
Flammability	UL94 HB
	(80)



Wide Strap Heavy Duty Stud Mount Cable Ties

Technical Tal	ole		ı	1	Г		I
Article-No.	Туре	Length (L)	Width (W)	Bundle Ø max.	Min. Tensile Strength (N)	Material	Colour
Wide Strap T	ies with 6mm Stu	d Mount					
157-00400	WSS250	246.38	12.7	57.1	534	PA66HIRHS	Black (BK)
157-00401	WSI250	322.58	12.7	82.5	534	PA66HIRHS	Black (BK)
157-00402	WSR250	398.78	12.7	104.8	534	PA66HIRHS	Black (BK)
Wide Strap T	ies with 9mm Stu	d Mount					
157-00406	WSS380	246	12.7	57.0	534	PA66HIRHS	Black (BK)
157-00403	WSS380	246.38	12.7	57.1	534	PA66HIRHS	Black (BK)
157-00407	WSI380	322	12.7	82.0	534	PA66HIRHS	Black (BK)
157-00404	WSI380	322.58	12.7	82.5	534	PA66HIRHS	Black (BK)
157-00408	WSR380	398	12.7	104	534	PA66HIRHS	Black (BK)
157-00405	WSR380	398.78	12.7	104.8	534	PA66HIRHS	Black (BK)





Cable Ties for Weld Studs

Features and Benefits

This one piece cable tie and fixing offers a simple and easy to use method of bundling and fixing cables, pipes and hoses. The design of the stud fixing ensures simple mounting while giving a positive and secure fixing.

A variety of designs gives the choice of a soft 'push fit' or 'hammer fit'. Both designs give excellent 'pull off' forces in relation to the application forces.

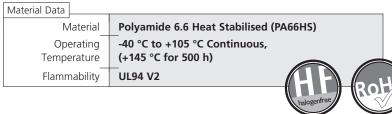


FBB one piece fixing ties for weld studs, can be easily removed by unscrewing in an anti-clockwise direction.



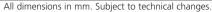
Material specification please see page 40.

Polyamide 4.6 (PA46)
-40 °C to +150 °C for 5000 h, (+195 °C for 500 h)
UL94 V2, Limited Fire Hazard, Halogen free, Low smoke generation, Low generation of toxic gases and corrosive acid



Technical Tab	ole						
Article-No.	Туре	Length (L)	Width (W)	Bundle Ø max.	Min. Tensile Strength (N)	Material	Colour
	L 2-2-2-	• • • • • • • • • • • • • • • • • • •				w	
150-28100	FBB100	110	10.0	23.0	-	PA66	Black (BK)
150-28140	FBB140	142	10.0	38.0	-	PA66	Black (BK)
150-28180	FBB185	200	10.0	50.0	-	PA66	Black (BK)
		s summin				N	
150-29100	FBB100M	110	10.0	23.0	_	PA66	Black (BK)
150-29140	FBB140M	145	10.0	38.0	_	PA66	Black (BK)
150-29180	FBB185M	200	10.0	50.0	-	PA66	Black (BK)
-	L	-			<u></u>	<u></u> w	

151-01000 SBR5 220 6.0 40.0 300 PA66 Black (BK) 131-60060 SBR5 220 6.0 40.0 300 PA66HS Black (BK) 131-60058 PA46 SBR8S 6.0 40.0 300 Grey (GY)







Dual Clamp Ties

Features and Benefits

Dual clamp ties are designed to provide parallel separation between hoses, wires, cables and tubing, protecting them from abrasion. These ties have an optional mounting hole for securing bundles along the chassis of trucks, trailers, and heavy duty equipment. The unique, one-piece design features the dual head centered on the strap.

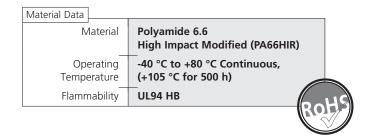
Available in two lengths, the dual clamp ties accommodate bundles ranging from 6 mm to 58 mm. The flexible wide straps minimize pinching of hoses and convoluted tubing. The straps are also releasable.

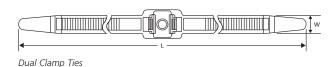
Application

Primarily designed for use in the automotive/ truck industry, these parts can be used in a wide variety of industries and applications where 6 mm/9 mm weld studs or 6 mm/ 9 mm ISO bolts are used and cables need to be bundled and secured.



Dual clamp ties are designed to provide parallel separation between hoses, wires, cables and tubing, protecting them from abrasion.





Technical Tab	ole							
Article-No.	Туре	Length (L)	Width (W)	Bundle Ø max.		Stud Ø	Material	Colour
115-00034	DCT9	330	12.7	33.0	670	6.35	PA66HIR	Black (BK)
115-00033	DCT11	489	12.7	58.0	670	6.35	PA66HIR	Black (BK)

All dimensions in mm. Subject to technical changes.







Standoff Mounting Dual Clamp Ties

Features and Benefits

HellermannTyton's standoff dual clamp tie offers the same features as the standard dual clamp tie with a standoff mount that secures the bundle away from the side of the frame rail, protecting the bundles from bolts and other protrusions.

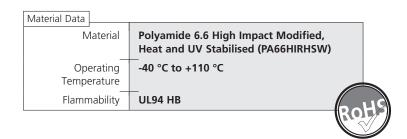
- Wide strap minimizes pinching of soft hoses & convoluted tubing
- Clamping rails increase circumferential grip on varying bundle diameters
- Locking stud mount pawls allow for easy hand insertion
- Nut or weld nesting counter bore provides flush mounting at the base
- Socket counter bore for fastening a nut provides added retention

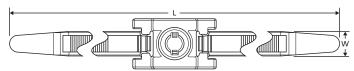


Standoff Mounting Dual Clamp Ties.

Application

Primarily designed for use in the automotive/ truck industry, these parts can be used in a wide variety of industries and applications where bundles need a standoff mounting position.





Standoff Mounting Dual Clamp Ties

Technical Tak	ole							
Article-No.	Туре	Length (L)	Width (W)	Bundle Ø max.	Min. Tensile Strength (N)	Stud Ø	Material	Colour
117-00012	SDCTR312	511	12.7	58.0	445	7.94	PA66HIRHSW	Black (BK)

.3 Fixing Ties



Cable Ties for Weld Studs


Features and Benefits

These weld stud fixing ties are designed to be fitted onto 5 mm studs or 5 mm ISO $\,$ threaded studs. The types T50RS5, RT50RS5 and SBS9/230 are designed to be applied by hand (Soft Push). Types SB14 and SB9 are designed to be hammered onto the stud (Hard Push).

Both types give excellent "pull-off" forces in relation to the application forces.



With the RT50RS5 and the SB14/172 you can mount pipes or cables to a weld stud.



Simple fixing to a weld stud or 5mm ISO bolt.

Material	Polyamide 6.6 (PA66)
Colour	Black (BK)
Operating Temperature	-40 °C to +85 °C Continuous, (+105 °C for 500 h)
Flammability	UL94 V2

Technical Tab	ole	1		I								
Article-No.	Туре	Length (L)	Width (W)	Height (H2)	Bundle Ø max.	Min. Tensile Strength (N)	Material	Colour				
□□□□□□□□□□□□□□□□□□□□□□□□□□□□□□□□□□□□□												
111-07110	T50RS5	190	4.6	14.5	40.0	225	PA66	Black (BK)				
115-07110	RT50RS5	190	4.6	14.5	40.0	225	PA66	Black (BK)				
150-10901	SBS9/230	L 230	5.0	10.0	60.0	245	PA66	Black (BK)				
H2			3.0		33.0	2 10	17.00					
131-80050	SB9/172	172	5.0	10.0	40.0	245	PA66	Black (BK)				
150-10900	SB9/230	230	5.0	10.0	60.0	245	PA66	Black (BK)				
150-10690	SB14/172	172	5.0	15.5	40.0	245	PA66	Black (BK)				
Hellern	nannTyto	230	5.0	15.5	60.0	245	PA66	Black (BK)				



Cable Tie and Weld Stud Fixing Assemblies

Features and Benefits

These two piece fixing ties consist of the cable tie from the "inside" or "outside serrated" series with the foot part for fixing to weld studs already mounted on the strap.

They are easy to press onto a 5 mm type weld stud (also suitable for M5 screws) without the need for separate application tools.

Because the foot part slides along the cable tie, the head can be rotated into the best position both during fitting and also for installation.

Series SBH5 and SBH5SD features a flat plate on the foot part which can simultaneously fix an insulation mat.

Series SB5 and SBS5 have a cable guide on the weld stud.

Series SB5 has an oval weld stud for equalisation of the cable loom if out of line with

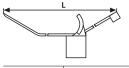


Cable ties illustrating the variety of application methods for weld stud fixing.

Application

Series SBH5 and SBH5SD are used mainly in the automotive industry. The SD variant is for the smallest bundle diameters, from 1.0 mm. Suitable for bundling and fastening cables, pipes and hoses in a multitude of industries, for example: switch gear manufacture, automotive and machine manufacture.

Technical Tak	ole								
Article-No.	Туре	Length (L)	Width (W)	Bundle Ø max.	Disc Ø	Min. Tensile Strength (N)	Mat Cable Tie	terial Foot Part	Application Tool
	L			SBH5			SBH5SD	5	
150-16941	T30RSBH5	150	3.5	31.0	30.0	135	PA66HS	PA66HS	1–3, 5
150-16942	T40RSBH5	175	4.0	40.0	30.0	180	PA66HS	PA66HS	1–3, 5
150-16943	T50RSBH5	200	4.6	45.0	30.0	225	PA66HS	PA66HS	1–5
156-05905	T50ROSSBH5SD	200	4.6	45.0	30.0	225	PA66HS	PA66HS	1–5
150-16945	T80ISBH5	300	4.6	81.0	30.0	355	PA66HS	PA66HS	1–5
150-21290	T30RSBS5	150	3.5	31.0	-	135	PA66HS	PA66HS	1–3, 5
150-21299	T50ROSSBS5	200	4.6	45.0	-	225	PA66HS	PA66HS	1–5
150-21291	T50RSBS5	200	4.6	45.0	-	225	PA66HS	PA66HS	1–5
150-21293	T50SSBS5	150	4.6	31.0	-	225	PA66HS	PA66HS	1–5
150-21297	T80ISBS5	300	4.6	81.0	-	355	PA66HS	PA66HS	1–5





Other dimensions available on request.

Please contact us for further information.

150-10140	T30RSB5	150	3.5	31.0	-	135	PA66HS	POM	1–3, 5
150-10142	T40RSB5	175	4.0	38.0	_	180	PA66HS	POM	1–3, 5
150-10144	T50SSB5	150	4.6	31.0	-	225	PA66HS	POM	1–5
150-10141	T50RSB5	200	4.6	45.0	-	225	PA66HS	POM	1–5
150-10149	T50ROSSB5	200	4.6	45.0	-	225	PA66HS	POM	1–5



Double Mounting Base For Weld Studs

Features and Benefits

These are three part fixing ties, with a stud fix mounting base and two cable ties. The mounting base can be fitted to the weld stud prior to installing the cables, the cables are simply laid alongside the base and the cable ties then pulled tight. Having two separate "cradles" allows for the installation of the two cable runs at different times.

The design of the stud retainer means excessive force is not required for installation – it is simply a "soft push" action by hand.

Having separate ties to the fixing means that the head of the tie can be easily rotated to ensure the easiest possible assembly.

Application

Many applications require cables to be run parallel to each other but separated to avoid abrasion, the double mounting base, when used with two cable ties allow this to be achieved simply and quickly. Widely used for securing cables, pipes and hoses in the automotive and truck building industries, the mounting base is simply pushed onto a 5mm diameter weld stud or bolt.

Application Tool	Registration Numbers
MK3SP	1
MK3PNSP2, MK7P	2
MK7	3
МК7НТ	4
MK20	5
MK6	6
MK9P, MK6PN	7
MK9	8
МК9НТ	9
MK21	10

For more information, please turn to page 410.

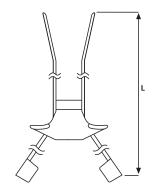


Parallel fixation of two cables.

Material Data			
Fo	ot Part	Polyamide 6.6 High Impact Modified, Heat Stabilised (PA66HIRHS)	
	erating erature	-40 °C to +105 °C	
Flamn	nability	UL94 HB	L
		1300	<u> </u>

Material Data		
Ca	ble Tie	Polyamide 6.6 Heat Stabilised (PA66HS)
'	erating erature	-40 °C to +105 °C Continuous, (+145 °C for 500 h)
Flamn	nability	UL94 V2
		halogenfree

Other dimensions available on request. Please contact us for further information.



T50SDSBS5, T50ROSDSBS5

	Technical Tab	ole									
			Length	Width	Bundle	Min. Tensile	Stud	Mat	erial		Application
	Article-No.	Туре	(L)	(W)	Ø max.	Strength (N)	Ø	Cable Tie	Foot Part	Colour	Tool
	150-56193	T50SDSBS5	150	4.6	31.0	225	5.0	PA66HS	PA66HIRHS	Black (BK)	1–5
	150-56199	T50ROSDSBS5	200	4.6	45.0	225	5.0	PA66HS	PA66HIRHS	Black (BK)	1–5







T50SVC5

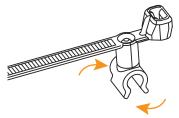
This simple to use inside serrated tie provides the opportunity to attach an additional 5 mm diameter cable, pipe or hose to an existing bundle. Offering the facility of a full 360 degrees of rotation, the second bundle can be orientated in any direction in relation to the main harness. Ideally suited for any application where the cable, pipe or hose can move in relation to the fixing point.



T50SVC5 rotates in any direction.







T50SVC5

Material Data			
Cak	ole Tie	Polyamide 6.6 Heat Stabilised (PA66HS)	
Ope Tempe	rating rature	-40 °C to +105 °C Continuous, (+145 °C for 500 h)	_
Flamm	ability	UL94 V2	d
		halogenfree	

Technical Tabl	le							
Article-No.	Туре	Length (L)	Width (W)	Bundle Ø max.		Attach to Ø	Material	Colour
155-31202	TENSVCE	155	17	35.0	225	15-52 mm	PVEEHS	Black (BK)





Cable Ties and Edge Clips

Features and Benefits

Available with either "inside" or "outside" serrated ties these two piece assemblies simply push onto metal or plastic "edges" with thicknesses from 1.0 to 3.0 mm and from 3.0 to 6.0 mm. The high "pull off" forces are due to the integrated metal clamp.

Different Edge Clip variations are available. One version allows for cables to run parallel to the metal/plastic edge, whilst another allows for installation at 90 degrees to the metal edge.

The clip is simply pushed on by hand and held firmly in place by the integrated metal clamp. No fixing hole is necessary.

Combined with the outside serrated (OS) ties, specially designed to protect cables from chafing (see section 1.1) and wear, the Edge Clip family provides an excellent fastening solution.

Application


These cable ties and Edge Clip assemblies are ideal for use where holes are not acceptable or where due to temperature problems adhesives will fail. These assemblies are widely used for fixing and bundling cables, pipes and hoses within the automotive industry, harness making, panel builling and electrical industry.



T50ROSEC10 fitted onto a plastic panel to hold a Ø 6mm harness.



T50ROSEC5B – the cable runs 90 degrees to the edge.



T50ROSEC4A – the cable bundle runs across the edge.



For more Edge Clip products please see Chapter 1.4 page 133.

Material Data Material	Polyamide 6.6 Heat Stabilised (PA66HS)
Colour	Black (BK)
Operating Temperature	-40 °C to +105 °C Continuous, (+145 °C for 500 h)
Flammability	UL94 V2
	halogenfree

Material Data	
Material	Polyamide 6.6 High Impact Modified, Heat Stabilised (PA66HIRHS)
Colour	Black (BK)
Operating Temperature	-40 °C to +105 °C
Flammability	UL94 V2
	RO



Cable Ties and Edge Clips for Panel Thickness 1.0 to 3.0 mm

With the Edge Clip family the bundled cables can be located either above or to the side of a fixing. In all two piece mounting ties, the edge clip moves freely along the tie. This allows the head of the tie to be rotated during mounting for installation in the ideal position.

Technical Tal	ole								
Article-No.	Туре	Length (L)	Width (W)	Bundle Ø max.	Min. Tensile Strength (N)	Mat Cable Tie	terial Foot Part	Application Tool	Drawing
Two piece, p	anel thickness 1.0 -	3.0 mm							
150-76090	T30REC4A	150	3.5	33.0	135	PA66HS	PA66HIRHS	1–3, 5	
150-76099	T50ROSEC4A	200	4.6	45.0	225	PA66HS	PA66HIRHS	1–5	
150-76080	T30REC4B	150	3.5	33.0	135	PA66HS	PA66HIRHS	1–3, 5	
150-76079	T50ROSEC4B	200	4.6	45.0	225	PA66HS	PA66HIRHS	1–5	
150-40591	T50ROSEC5A	200	4.6	45.0	225	PA66HS	PA66HIRHS	1–5	
150-40581	T50ROSEC5B	200	4.6	45.0	225	PA66HS	PA66HIRHS	1–5	
156-05903	T50ROSEC9	200	4.6	45.0	225	PA66HS	PA66HIRHS	1–5	
156-05904	T50ROSEC10	200	4.6	45.0	225	PA66HS	PA66HIRHS	1–5	
156-00010	T50ROSEC21	200	4.6	45.0	225	PA66HS	PA66HIRHS	1–5	
156-00011	T50ROSEC22	200	4.6	45.0	225	PA66HS	PA66HIRHS	1–5	
One piece, p	anel thickness 1.0 -	3.0 mm							
148-00200	T50SOSEC12E	160	4.6	35.0	180	PA66HS	PA66HS	1–5	
126-00000	T50SOSEC13E	160	4.6	35.0	180	PA66HS	PA66HS	1–5	





Cable Ties and Edge Clips for Panel Thickness 3.0 to 6.0 mm

The Edge Clips are produced as two part mounting clips for metal or plastic edge mounting of 3.0 to 6.0 mm. The "loose" tie means the head can be rotated during fitting for installation in the best position with respect to the tie closure. Combined with our outside-serrated (OS) ties, they reduce the risk of chafe and cable damage by offering a smooth surface to the cable insulation and are suitable for minimum bundle diameters of 1.0 mm.

Application Tool	Registration Numbers
MK3SP	1
MK3PNSP2, MK7P	2
MK7	3
MK7HT	4
MK20	5
MK6	6
MK9P, MK6PN	7
MK9	8
MK9HT	9
MK21	10
For more information ple to page 410.	ease turn



For more Edge Clip products please see Chapter 1.4 page 133. Combinations with other cable ties are possible. For further information please contact us.

Technical Tak	ole		1			1			
Article-No.	Туре	Length (L)	Width (W)	Bundle Ø max.	Min. Tensile Strength (N)	Ma Cable Tie	terial Foot Part	Application Tool	Drawing
Two piece, p	anel thickness 3.0	- 6.0 mm	1						
156-04602	T50ROSEC19	200	4.6	45.0	225	PA66HS	PA66HIRHS	1–5	
156-00020	T50ROSEC20	200	4.6	45.0	225	PA66HS	PA66HIRHS	1–5	
156-00006	T50ROSEC23	200	4.6	45.0	225	PA66HS	PA66HIRHS	1–5	
156-00007	T50ROSEC24	200	4.6	45.0	225	PA66HS	PA66HIRHS	1–5	





New – Automation of fixing applications!

It is now possible to fit fixings (sometimes known as foot parts) in conjunction with automatic cable tying. This is best suited to applications where either high volume manufacture or flexible production methods are needed.



Fixing Clip ATS EC36



Fixing Clip ATS EC35



The footpart is placed, ...



Autotool System 3080.





Fir Tree ATS FT6



 \dots the strap is tied automatically through the head of the footpart, \dots



... and the harness is completely bundled including the footpart.





MR range of Mounting Head Ties

Features and Benefits

A one piece bundling and fixing tie offering quick and easy installation.

Application

This range of one piece cable ties has a mounting hole fixing method. Once fastened around the cables the bundle can be simply secured to the panel with a screw or bolt.

Ideal for fixing cables, pipes and hoses onto solid surfaces with pre-drilled holes or holes in metal plates.

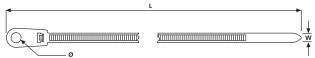
These ties are used in many industries, for example: building construction, panel builders and white goods manufacturers.



The mounting head ties can be easily screwed onto a panel.



Material specification please see page 40.



Material Data

| Material | Polyamide 6.6 | UV Resistant (PA66W) |
|-40 °C to +85 °C Continuous, (+105 °C for 500 h) |
| Flammability | UL94 V2 | Flammability | UL94 V2 | Flammability | ROFE | Flamm

Material Data

Material

Polyamide 6.6
Heat Stabilised (PA66HS)

Operating
Temperature
Flammability

Polyamide 6.6
Heat Stabilised (PA66HS)

-40 °C to +105 °C Continuous,
(+145 °C for 500 h)

Technical Ta	ble							1	T-
Article-No.	Туре	Length (L)	Width (W)	Bundle Ø max.	Min. Tensile Strength (N)	Hole Ø	Material	Colour	Application Tool
113-01819	T18MR	110	2.5	20.0	80	3.1	PA66	Natural (NA)	1–3, 5
113-01810	T18MR	110	2.5	20.0	80	3.1	PA66	Black (BK)	1–3, 5
113-01801	T18MR	110	2.5	20.0	80	3.1	PA66HS	Natural (NA)	1–3, 5
113-03019	T30MR	160	3.5	32.0	135	4.3	PA66	Natural (NA)	1–3, 5
113-03020	T30MR	160	3.5	32.0	135	4.3	PA66	Natural (NA)	1–3, 5
113-03010	T30MR	160	3.5	32.0	135	4.3	PA66	Black (BK)	1–3, 5
113-00004	T30MR	160	3.5	32.0	135	4.3	PA66	Black (BK)	1–3, 5
113-00006	T30MR	160	3.5	32.0	135	4.3	PA66W	Black (BK)	1–3, 5
113-03160	T30MR	160	3.5	32.0	135	4.3	PA66W	Black (BK)	1–3, 5
113-05019	T50MR	215	4.7	45.0	225	5.4	PA66	Natural (NA)	1–10
113-05010	T50MR	215	4.7	45.0	225	5.4	PA66	Black (BK)	1–10
113-05060	T50MR	215	4.7	45.0	225	5.4	PA66W	Black (BK)	1–10
113-05819	T50MS	165	4.6	32.0	225	5.3	PA66	Natural (NA)	1–10
113-05820	T50MS	165	4.6	32.0	225	5.3	PA66	Black (BK)	1–10
113-05419	T50ML	390	4.7	100	225	5.5	PA66	Natural (NA)	1–10
113-05400	T50ML	390	4.7	100	225	5.5	PA66	Black (BK)	1–10
113-12017	T120MR(E)	395	7.6	102	535	6.5	PA66W	Black (BK)	6–10
113-12018	T120MR(E)	395	7.6	102	535	6.5	PA66	Natural (NA)	6–10
113-00001	T120MR(E)	395	7.6	102	535	6.5	PA66	Black (BK)	6–10

All dimensions in mm. Subject to technical changes.



Please Note for Product Specific Approvals please refer to the Appendix







WPT ties

Features and Benefits

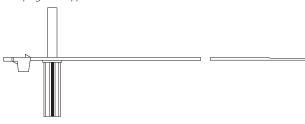
One piece fixing and cable tie can be fixed to brick, cement or wood. This product is often used in the construction industry and is both time saving and versatile.

Application

Simply drill an 8 mm hole and knock in the peg. Used to fasten cables, pipes or hoses in place.



Wall plug tie in application.



Material Data		
Mat	erial	Polyamide 6.6 High Impact Modified (PA66HIR)
Opera Tempera		-40 °C to +80 °C Continuous, (+105 °C for 500 h)
Flammal	oility	UL94 HB

Techni	ical Tabl	le						
Article	e-No.	Туре	Length (L)	Width (W)	Bundle Ø max.	Fixing Hole Ø (FH)	Material	Colour
126-0	0020	WPT230	230	8.0	59.0	8.0	PA66HIR	Black (BK)

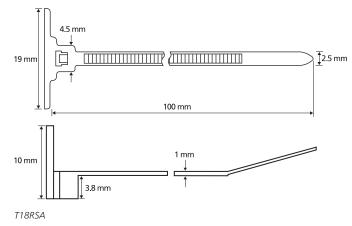
All dimensions in mm. Subject to technical changes.

T18RSA Self Adhesive Cable Tie **Features and Benefits**

This cable tie and integral self adhesive base ensures a firm securement of wiring bundles to a variety of materials. The T18RSA is both quick and easy to install.

Application

Ideal for use in a variety of clean applications.



Material Data		
Material	Polyamide 6.6 (PA66)	
Operating Temperature	-40 °C to +85 °C Continuous, (+105 °C for 500 h)	
Flammability	UL94 V2	a
	halogenfree	

Technical Tak	ole						naic
Article-No.	Туре	Length (L)	Width (W)	Bundle Ø max.	Min. Tensile Strength (N)	Material	Colour
148-00001	T18RSA	100	2.5	16.0	80	PA66	Natural (NA)

11KV 33KV CABLE JOINTS & CABLE TERMINATIONS FURSE EARTHING



