# WD2S Series Factory Sealed Disconnect Switches

# **Fused and Non-Fused**

No External Seals Required.

NEC/CEC — Unfused: Class I, Division 2, Groups B, C, D Class II, Division 1 and 2, Groups E, F, G Ex de IÍB + H<sub>2</sub>; Class I, Zone 1, AEx de IIB + H<sub>2</sub>T5 Types 3, 4, 4X, 5 NEC/CEC - Fused: Class I, Division 2, Groups B, C, D Class II, Division 1 and 2, Groups E, F, G Types 3, 4, 4X, 5

# **Applications**

· Functions as load disconnect switch or as individual motor control switch.

# **Features**

- · Factory sealed; no external seals required.
- Available fused and non-fused versions.
- Stainless steel latches for easy access and corrosion resistance.
- Standard epoxy powder coating delivers exceptional corrosion
- resistance. Ergonomically designed rugged cast aluminum handle.
- Removable hinged cover allows for ease of installation and maintenance
- Short circuit withstand rated to 10,000 RMS symmetrical amperes (unfused).
- Single top and bottom conduit entries supplied, drilled and tapped 1-1/4" NPT.
- Key-hole mounting feet for easy installation.
- Unit is equipped with defeatable door interlock which allows emergency access when switch is energized.
- Cover can be padlocked closed.
- Operating handle can be locked in the OFF position with provision to lock in the ON position.
- Line side accommodates #8-#4/0 AWG copper wire. Load side accommodates #8-#4/0 copper wire.
- 100 Amp models and smaller are suitable for use with DC voltages (250 Vdc Max) as well as AC voltages.
- All models are suitable for use with AC voltages to 600 Vac max.

## **Standard Materials**

- Enclosure: copperfree (4/10 of 1% max.) aluminum
- Operating handle: durable cast aluminum
- Hardware: stainless steel

# **Standard Finishes**

· Enclosure: epoxy powder coating

## Options


**DISTRIBUTION EQUIPMENT: NEC/CEC HAZARDOUS LOCATION SWITCHES** 

- Must be listed in alphanumeric sequence at the end of the catalog number.
  - Auxilliary Contacts. One set of NO/NC contacts. Add ٠ suffix -AUX.
  - Breather/Drain. Factory installed. Add suffix -BD.
  - LED indicator lights: one light indicates there is power to unit and other indicates switch is in ON position add suffix -IL.


# **NEC/CEC Certifications and Compliances**

- CSA Standard: C22.2 No. 4
- UL Standard: UL 698
- cCSAus Certified: 039569





ETON



# **WD2S Series Factory Sealed Disconnect Switches**

**Fused and Non-Fused** No External Seals Required.

NEC/CEC — Unfused: Class I, Division 2, Groups B, C, D Class II, Division 1 and 2, Groups E, F, G Ex de IIB + H<sub>2</sub>; Class I, Zone 1, AEx de IIB + H<sub>2</sub> T5 Types 3, 4, 4X, 5

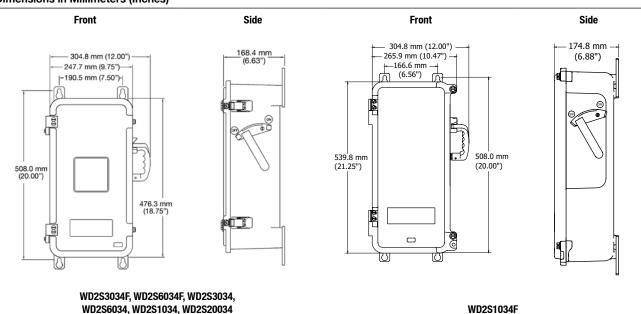
NEC/CEC — Fused: Class I, Division 2, Groups B, C, D Class II, Division 1 and 2, Groups E, F, G Types 3, 4, 4X, 5

					Catalog Number	
	Amps	Max 240 Vac	HP 480 Vac	600 Vac	Fused ①	Non-Fused
	30	7.5	15	20	WD2S3034F	WD2S3034
	60	15	30	50	WD2S6034F	WD2S6034
	100	25	40	50	WD2S1034F	WD2S1034
U U	200	_	_	_	_	WD2S20034

## **Operating Temperatures**

Classification	T Number
Class I, Division 2	T3C
Class II, Division 1 and 2	Т6

### **Dimensions in Millimeters (Inches)**



① Fuses not included in fused units. For maximum horsepower please consult fuse manufacturer.

 $\geq$ **EMERSON**  APPLETON

**DISTRIBUTION EQUIPMENT: NEC/CEC HAZARDOUS LOCATION SWITCHES**