



Lenovo System x3550 M5 (E5-2600 v4) Product Guide

Designed in a compact, versatile 1U two-socket rack server, the Lenovo System x3550 M5 (E5-2600 v4) server (Machine Type 8869) fuels almost any workload in the software-defined data center from infrastructure to high-performance computing (HPC) to cloud or big data with leadership security, efficiency, and reliability features. With support for Intel Xeon processor E5-2600 v4 product family and faster, energy-efficient TruDDR4 memory, the System x3550 M5 delivers exceptional performance. Flexible and scalable internal storage configurations include up to 12x 2.5-inch or 4x 3.5-inch drives with a wide selection of drive sizes and types.

Suggested use: Database, virtualization and cloud computing, infrastructure security, systems management, enterprise applications, collaboration/email, streaming media, web, and HPC.

The following figure shows the System x3550 M5.



Figure 1. Lenovo System x3550 M5

Did you know?

The System x3550 M5 incorporates energy smart features for minimized costs and efficient performance. Dual fan zones support operation in up to 40°C environments. 80 PLUS Titanium power supply units (PSUs) can deliver 96% efficiency at 50% load.

The System x3550 M5 has outstanding memory performance that is achieved by supporting two-RDIMM-perchannel configurations at speeds up to 12% faster than the Intel specification, while still maintaining world-class reliability.

System x® servers achieved the highest reliability of any x86 servers (ITIC 2015-2016 Global Server Hardware, Server OS Reliability Survey:

http://www.lenovo.com/images/products/system-x/pdfs/white-papers/itic_2015_reliability_wp.pdf

The System x3550 M5 integrates leadership security and reliability. System x Trusted Platform Assurance, an exclusive set of System x features and practices, establishes a solid security foundation for your workloads. Enterprise-class data protection is provided with optional self-encrypting drives, and advanced diagnostic tools facilitate reduced downtime and costs.

Key features

The System x3550 M5 is a cost- and density-balanced 1U, dual-socket business-critical server, offering improved performance and pay-as-you grow flexibility along with new features that improve server management capability. New, innovative, energy-smart design with powerful high-performance processors, a large capacity of high-performing DDR4 memory, and an improved feature set are ideal for business-critical applications and cloud deployments.

Combining balanced performance and flexibility, the System x3550 M5 is a great choice for small and medium businesses and up to the large enterprise. It can provide outstanding uptime to keep business-critical applications and cloud deployments running safely. Ease-of-use and comprehensive systems management tools make it easy to deploy. Outstanding reliability, availability, and serviceability (RAS) and high-efficiency design improve your business environment and help save operational costs.

Scalability and performance

The System x3550 M5 offers numerous features to boost performance, improve scalability, and reduce costs:

- Improves productivity by offering superior system performance with the Intel Xeon processor E5-2600 v4
 product family with up to 22-core processors, up to 55 MB of L3 cache, and up to 9.6 GT/s QPI
 interconnect links.
 - Support for up to two processors, 44 cores, and 88 threads allows to maximize the concurrent execution of multithreaded applications.
 - Intelligent and adaptive system performance with energy efficient Intel Turbo Boost Technology allows CPU cores to run at maximum speeds during peak workloads by temporarily going beyond processor thermal design power (TDP).
 - Intel Hyper-Threading Technology boosts performance for multithreaded applications by enabling simultaneous multithreading within each processor core, up to two threads per core.
 - Intel Virtualization Technology integrates hardware-level virtualization hooks that allow operating system vendors to better utilize the hardware for virtualization workloads.
- Up to 2400 MHz memory speeds with two DIMMs per channel running at 2400 MHz to help maximize system performance.
- Up to 1.5 TB of memory capacity with 64 GB Load Reduced DIMMs (LRDIMMs)
- 12 Gbps serial-attached SCSI (SAS) internal storage connectivity doubles the data transfer rate compared to 6 Gb SAS solutions to maximize performance of storage I/O-intensive applications.
- Flexible and scalable internal storage configurations provide up to 46 TB with 3.84 TB 2.5-inch solid-state drives (SSDs) or up to 32 TB of storage capacity with 8 TB 3.5-inch hard disk drives (HDDs) in a 1U rack form factor.
- The use of SSDs instead of or along with traditional spinning HDDs can significantly improve I/O
 performance. An SSD can support a significantly higher number of I/O operations per second (IOPS) than a
 typical HDD.
- The server has four integrated Gigabit Ethernet ports and optional 10 Gb Ethernet ports with mezzanine LOM (ML2) adapters.
- The server offers up to four PCI Express (PCIe) 3.0 I/O expansion slots in a dense 1U rack form factor.
- With Intel Integrated I/O Technology, the PCI Express 3.0 controller is integrated into the Intel Xeon processor E5-2600 v4 product family. This helps to dramatically reduce I/O latency and increase overall system performance.

Availability and serviceability

The System x3550 M5 provides many features to simplify serviceability and increase system uptime:

- Tool-less cover removal provides easy access to upgrades and serviceable parts, such as processors, memory DIMMs, and adapter cards.
- The server offers hot-swap drives supporting RAID redundancy for data protection and greater system uptime.
- The server offers redundant hot-swap power supplies and hot-swap redundant fans to provide availability for business-critical applications.
- The new next-gen light path diagnostics LCD display panel simplifies servicing, speeds up problem resolution, and helps improve system availability.
- Predictive Failure Analysis (PFA) detects when system components (processors, VRMs, memory, disks, fans, and power supplies) operate outside standard thresholds and generates proactive alerts in advance of possible failure, therefore increasing uptime.
- SSDs offer significantly better reliability than traditional mechanical HDDs for greater uptime.
- Built-in Integrated Management Module II (IMM2.1) continuously monitors system parameters, triggers alerts, and performs recovery actions in case of failure, to minimize downtime.
- Built-in diagnostics using Dynamic Systems Analysis (DSA) Preboot speed up troubleshooting to reduce service time.

Manageability and security

Powerful systems management features simplify local and remote management of the System x3550 M5 and deliver enterprise-class data protection:

- The server includes an Integrated Management Module II (IMM2.1) to monitor server availability and perform remote management.
- An integrated industry-standard Unified Extensible Firmware Interface (UEFI) enables improved setup, configuration, and updates, and simplifies error handling.
- Lenovo XClarity Administrator offers comprehensive hardware management tools that help to increase uptime, reduce costs and improve productivity through advanced server management capabilities.
- Two integrated Trusted Platform Modules (TPMs) support the enablement of advanced cryptographic functionality, such as digital signatures and remote attestation.
- System x Trusted Platform Assurance, an exclusive set of System x security features and practices, establishes a solid security foundation for workloads by delivering firmware that is securely built, tested, digitally signed, and verified prior to execution.
- The server offers enterprise-class data protection with optional self-encrypting drives.

Energy efficiency

The System x3550 M5 offers the following energy-efficiency features to save energy, reduce operational costs, increase energy availability, and contribute to a green environment:

- Energy-efficient planar components help lower operational costs.
- High-efficiency power supplies with 80 PLUS Platinum and Titanium certifications.
- Intel Intelligent Power Capability powers individual processor elements on and off as needed, to reduce power draw.
- Low-voltage Intel Xeon processors draw less energy to satisfy the demands of power and thermally constrained data centers and telecommunication environments.
- Low-voltage 1.2 V DDR4 memory DIMMs offer energy savings compared to 1.35 V and 1.5 V DDR3 DIMMs.
- The server uses hexagonal ventilation holes, a part of Calibrated Vectored Cooling™ technology. Hexagonal
 holes can be grouped more densely than round holes, providing more efficient airflow through the system.
- Lenovo XClarity Energy Manager provide advanced data center power notification, analysis, and policy-based management to help achieve lower heat output and reduced cooling needs.

Components and connectors

The following figure shows the front of the System x3550 M5 server with up to eight 2.5-inch drive bays and the Front IO cage Entry (default).

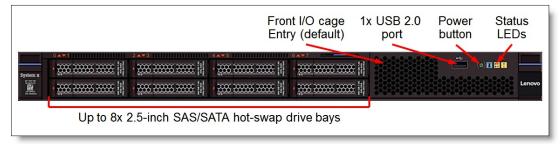


Figure 2. Front view of the System x3550 M5: 8x 2.5-inch drive bays; Front IO cage Entry (default)

The following figure shows the front of the System x3550 M5 server with up to eight 2.5-inch drive bays and the Front IO cage Standard (optional).

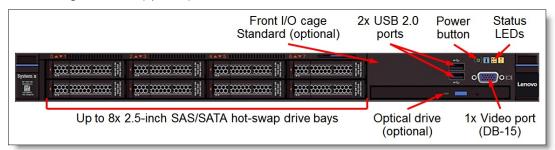


Figure 3. Front view of the System x3550 M5: 8x 2.5-inch drive bays; Front IO cage Standard (optional)

The following figure shows the front of the System x3550 M5 server with up to eight 2.5-inch drive bays and the Front IO cage Advanced (optional).




Figure 4. Front view of the System x3550 M5: 8x 2.5-inch drive bays; Front IO cage Advanced (optional)

The following figure shows the front of the System x3550 M5 server with ten 2.5-inch drive bays.




Figure 5. Front view of the System x3550 M5: 10x 2.5-inch drive bays

The following figure shows the front of the System x3550 M5 server with four 3.5-inch drive bays.

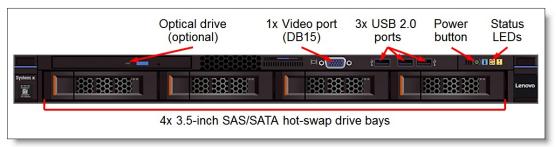


Figure 6. Front view of the System x3550 M5: 4x 3.5-inch drive bays

The following figure shows the rear of the System x3550 M5 server with three PCIe low profile slots.




Figure 7. Rear view of the System x3550 M5

The following figure shows the locations of key components inside the server.

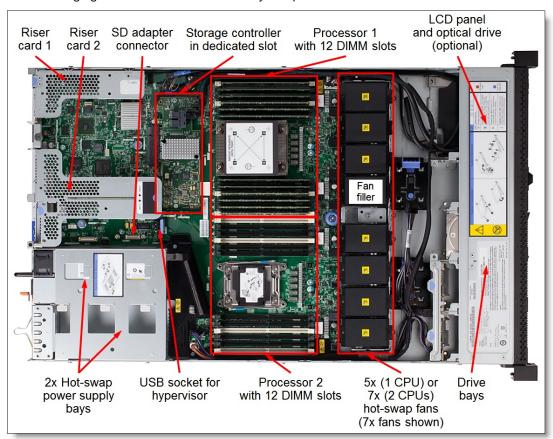


Figure 8. Internal view of the System x3550 M5

System specifications

The following table lists the system specifications.

Table 1. System specifications

Components	Specification
Machine type	8869
Form factor	1U rack-mount
Processor	Up to two processors of the Intel Xeon processor E5-2600 v4 product family: • Up to 22 cores (2.2 GHz core speeds) • Up to 3.5 GHz core speeds (4 cores) • Two QPI links up to 9.6 GT/s each • Up to 55 MB cache • Up to 2400 MHz memory speed
Chipset	Intel C612.
Memory	Up to 24 DIMM sockets (12 DIMMs per processor; four memory channels per processor with three DIMMs per channel). Support for RDIMMs and LRDIMMs. Memory types cannot be intermixed. Memory speed up to 2400 MHz.
Memory	With RDIMMs: Up to 768 GB with 24x 32 GB RDIMMs and two processors
maximums	With LRDIMMs: Up to 1.5 TB with 24x 64 GB LRDIMMs and two processors
Memory protection	Error correction code (ECC), Chipkill (for x4-based memory DIMMs), memory mirroring, and memory rank sparing.
Drive bays	 Up to 12x 2.5" SAS/SATA hot-swap drive bays: 10x 2.5" (front) + 2x 2.5" (rear) Up to 8x 2.5" SAS/SATA hot-swap drive bays: 4x 2.5" (front) + 4x 2.5" (front) 4x 3.5" SAS/SATA hot-swap drive bays (front)
Maximum internal storage	 Up to 46 TB with 3.84 TB 2.5" SAS SSDs Up to 32 TB with 8 TB 3.5" NL SAS or NL SATA HDDs Up to 24 TB with 2 TB 2.5" NL SATA HDDs Up to 21.6 TB with 1.8 TB 2.5" SAS HDDs.
	Intermix of SAS and SATA drives is supported.
Storage controller	 12 Gb SAS/SATA RAID: RAID 0, 1, 10 with M1215 or M5210. Optional upgrade to RAID 5, 50 is available for M1215. Optional upgrade to RAID 5, 50 is available for M5210 (zero-cache; 1 GB non-backed cache; 1 GB, 2 GB, or 4 GB flash-backed cache). Optional upgrade to RAID 6, 60 is available for M5210 (requires a cache upgrade). Optional SSD Caching and Performance Accelerator upgrades are available for M5210.
	• 12 Gb SAS/SATA non-RAID: N2215 HBA
Optical drive bays	One, optional, for models with 4 or 8 drive bays (models with 10 drive bays do not support an internal optical drive). Support for DVD-ROM or Multiburner.
Tape drive bays	None. Support for an external backup unit.
Network interfaces	Four integrated RJ-45 Gigabit Ethernet 1000BASE-T ports (BCM5719); optional Mezzanine LOM (ML2) slot for dual-port or quad-port 10 GbE cards with SFP+ or RJ-45 connectors or quad-port GbE cards with RJ-45 connectors.
PCI Expansion slots	Up to four slots, depending on the riser cards installed. The slots are as follows: • Slot 1: PCle 3.0 x16 or ML2; low profile, half-length (not present if the HDD Rear Kit is installed)
	 Slot 2: PCle 3.0 x16 or PCle 3.0 x8; low profile or full-height, half-length (PCle 3.0 x16 slot requires the second processor to be installed) (not present if the HDD Rear Kit is installed)
	Slot 3: PCle 3.0 x16 or PCle 3.0 x8; low profile, half-length
	Slot 4: PCle 3.0 x8 (dedicated for an internal storage controller)

Components	Specification
Ports	 Front: 4x 3.5" and 10x 2.5" drive bay models: 3x USB 2.0 and 1x DB-15 video ports. 8x 2.5" drive bay models: 1x USB 2.0 (standard); or 2x USB 2.0 and 1x DB-15 video ports (optional).
	 Rear: 2x USB 3.0, 1x DB-15 video, 1x RJ-45 systems management, 4x RJ-45 GbE network ports. Optional 1x DB-9 serial port.
	 Internal: 1x USB 2.0 port (for embedded hypervisor), 1x SD Media Adapter slot (for embedded hypervisor)
Cooling	Calibrated Vectored Cooling with up to seven redundant hot-swap system fans (five fans standard, two additional fans with the second processor or with the optional fan kit for models with one processor and with select adapters used); dual fan zones with N+1 fan redundancy; each fan has two motors.
Power supply	Up to two redundant hot-swap 550 W, 750 W, or 900 W (100-240V), or 1500 W (200-240V) High Efficiency Platinum AC power supplies, or 750 W (200-240V) High Efficiency Titanium AC power supplies, or 900 W High Efficiency -48 V DC power supplies.
Hot-swap parts	Hard drives, power supplies, and fans.
Systems management	Unified Extensible Firmware Interface (UEFI), Integrated Management Module II (IMM2.1) based on Renesas SH7758, Predictive Failure Analysis, light path diagnostics, Automatic Server Restart, ToolsCenter, XClarity Administrator, and XClarity Energy Manager. Optional IMM2.1 Advanced Upgrade for remote presence (graphics, keyboard and mouse, virtual media).
Security features	Power-on password, administrator's password, two Trusted Platform Modules (TPMs): on the IMM2.1 (TPM 1.2) and on the host (TPM 1.2 [firmware] / 2.0 [hardware]). Optional lockable front bezel.
Video	Matrox G200eR2 with 16 MB memory integrated into the IMM2.1. Maximum resolution is 1600x1200 at 75 Hz with 16 M colors.
Operating systems	Microsoft Windows Server 2012 R2 and 2012; Red Hat Enterprise Linux 7; SUSE Linux Enterprise Server 11 and 12; VMware vSphere (ESXi) 5.5 and 6.0.
Warranty	Three-year customer-replaceable unit and onsite limited warranty with 9x5/Next Business Day.
Service and support	Optional service upgrades are available through the Lenovo Services: 4-hour or 2-hour response time, 8 hours fix time, one-year or two-year warranty extension, remote technical support for System x hardware and selected System x and third-party (Microsoft, Linux, VMware) software.
Dimensions	Height: 43 mm (1.7 in), width: 434 mm (17.1 in), depth: 734 mm (28.9 in)
Weight	Minimum configuration: 13.8 kg (30.4 lb), maximum: 19.3 kg (42.5 lb)

Standard models

The following table lists the standard models of the System x3550 M5.

Product availability: Standard models of the System x3550 M5 (E5-2600 v4) are not available in North America.

Table 2. Standard models

Model number*	Intel Xeon processor# (2 maximum)	Memory (RDIMM)	RAID	Drive bays (std / max)	Drives	NIC	I/O slots (std / max)	Optical drive	LCD panel	Power supply (std / max)§
Models ar	nounced March 2016									
8869A2x	1x E5-2603 v4 6C 1.7GHz 15MB 1866MHz 85W	1x 8GB**	M1215	4x 2.5" HS / 8	Open bay	4x GbE	2/4	Optional†	Optional‡	1x 550W HS / 2
8869B2x	1x E5-2609 v4 8C 1.7GHz 20MB 1866MHz 85W	1x 8GB**	M1215	4x 3.5" HS / 4	Open bay	4x GbE	2/4	Optional	None	1x 550W HS / 2
8869C2x	1x E5-2620 v4 8C 2.1GHz 20MB 2133MHz 85W	1x 16GB	M1215	4x 2.5" HS / 8	Open bay	4x GbE	2/4	Optional†	Optional‡	1x 550W HS / 2
8869C4x	1x E5-2620 v4 8C 2.1GHz 20MB 2133MHz 85W	1x 16GB	M1215	4x 3.5" HS / 4	Open bay	4x GbE	2/4	Optional	None	1x 550W HS / 2
8869D2x	1x E5-2630 v4 10C 2.2GHz 25MB 2133MHz 85W	1x 16GB	M5210 1GB (F)	4x 2.5" HS / 8	Open bay	4x GbE	2/4	Optional†	Optional‡	1x 550W HS / 2
8869F2x	1x E5-2640 v4 10C 2.4GHz 25MB 2133MHz 90W	1x 16GB	M5210 1GB (F)	4x 2.5" HS / 8	Open bay	4x GbE	2/4	Optional†	Optional‡	1x 550W HS / 2
8869G2x	1x E5-2650 v4 12C 2.2GHz 30MB 2400MHz 105W	1x 16GB	M5210 1GB (F)	10x 2.5" HS / 12	Open bay	4x GbE	2/4	None	None	1x 900W HS / 2
8869R2x	1x E5-2660 v4 14C 2.0GHz 35MB 2400MHz 105W	1x 16GB	M5210 2GB (F)	4x 2.5" HS / 8	Open bay	4x GbE	2/4	Optional	Included	1x 750W HS / 2
8869Q2x	1x E5-2667 v4 8C 3.2GHz 25MB 2400MHz 135W	1x 16GB	M5210 2GB (F)	4x 2.5" HS / 8	Open bay	4x GbE	2/4	Optional	Included	1x 750W HS / 2
8869L2x	1x E5-2690 v4 14C 2.6GHz 35MB 2400MHz 135W	1x 16GB	M5210 2GB (F)	4x 2.5" HS / 8	Open bay	4x GbE	2/4	Optional†	Optional‡	1x 750W HS / 2***
8869N2x	1x E5-2697 v4 18C 2.3GHz 45MB 2400MHz 145W	1x 16GB	M5210 2GB (F)	4x 2.5" HS / 8	Open bay	4x GbE	2/4	Optional	Included	1x 900W HS / 2

^{*} x in the Model number represents a country-specific letter (for example, the EMEA model number is 8869A2G). Ask a Lenovo representative for specifics.

The standard models of the System x3550 M5 that are listed in Table 2 are shipped with the following items:

- Statement of Limited Warranty
- Important Notices
- Rack Installation Instructions
- Documentation CD containing Installation and User's Guide
- System x3550 M5 non-ball bearing slide

Notes:

- Cable Management Arm (CMA) is not included; see Rack installation for ordering information.
- Power cables are not included; see Power supplies and cables for ordering information.

[#] Processor detail: Processor quantity and model, cores, core speed, cache, memory speed, and thermal design power (TDP).

[§] Unless otherwise specified in a footnote, the power supplies are 80 PLUS Platinum certified.

^{** 8} GB 1Rx4 memory DIMM (46W0825).

[†] An optional optical drive requires the front IO cage Standard (00MV367) or Advanced (00MV368).

[‡] An optional LCD panel is included in the front IO cage Advanced (00MV368).

*** Titanium power supply; supports 200-240 V AC only.

TopSeller models

The following table lists the TopSeller models of the System x3550 M5.

Note: TopSeller models are country-specific; that is, each country may define their own server models, and not all server models are available in every country.

Table 3. TopSeller models

Model number	Intel Xeon processor# (2 maximum)	Memory (RDIMM)	RAID	Drive bays (std / max)	Drives	NIC	I/O slots (std / max)	Optical drive	LCD panel	Power supply (std / max)§
TopSeller -	United States, Canada	•			·					
8869KAU	1x E5-2603 v4 6C 1.7GHz 15MB 1866MHz 85W	1x 16GB	M1215	4x 2.5" HS / 8	Open bay	4x GbE	1/4	Optional†	Optional‡	1x 900W HS / 2
8869KBU	1x E5-2603 v4 6C 1.7GHz 15MB 1866MHz 85W	1x 16GB	M1215	4x 3.5" HS / 4	Open bay	4x GbE	1/4	Optional	None	1x 900W HS / 2
8869KCU	1x E5-2609 v4 8C 1.7GHz 20MB 1866MHz 85W	1x 16GB	M1215	4x 2.5" HS / 8	Open bay	4x GbE	1/4	Optional†	Optional‡	1x 900W HS / 2
8869KDU	1x E5-2609 v4 8C 1.7GHz 20MB 1866MHz 85W	1x 16GB	M1215	4x 3.5" HS / 4	Open bay	4x GbE	1/4	Optional	None	1x 900W HS / 2
8869KXU	1x E5-2609 v4 8C 1.7GHz 20MB 1866MHz 85W	4x 16GB	M1215	4x 3.5" HS / 4	4x 1TB 7.2K	4x GbE	1/4	Optional	None	2x 900W HS / 2
8869KEU	1x E5-2620 v4 8C 2.1GHz 20MB 2133MHz 85W	1x 16GB	M1215	4x 2.5" HS / 8	Open bay	4x GbE	1/4	Optional†	Optional‡	1x 900W HS / 2
8869KFU	1x E5-2620 v4 8C 2.1GHz 20MB 2133MHz 85W	1x 16GB	M1215	4x 3.5" HS / 4	Open bay	4x GbE	1/4	Optional	None	1x 900W HS / 2
8869KGU	1x E5-2630 v4 10C 2.2GHz 25MB 2133MHz 85W	1x 16GB	M5210	4x 2.5" HS / 8	Open bay	4x GbE	1/4	Optional†	Optional‡	1x 900W HS / 2
8869KHU	1x E5-2630 v4 10C 2.2GHz 25MB 2133MHz 85W	1x 16GB	M5210	4x 3.5" HS / 4	Open bay	4x GbE	1/4	Optional	None	1x 900W HS / 2
8869KYU	1x E5-2630 v4 10C 2.2GHz 25MB 2133MHz 85W	4x 16GB	M1215	4x 3.5" HS / 4	4x 1TB 7.2K	4x GbE	1/4	Optional	None	2x 900W HS / 2
8869KQU	1x E5-2637 v4 4C 3.5GHz 15MB 2400MHz 135W	1x 16GB	M5210	4x 2.5" HS / 8	Open bay	4x GbE	1/4	Optional†	Optional‡	1x 900W HS / 2
8869KJU	1x E5-2640 v4 10C 2.4GHz 25MB 2133MHz 90W	1x 16GB	M5210	4x 2.5" HS / 8	Open bay	4x GbE	1/4	Optional†	Optional‡	1x 900W HS / 2
8869KKU	1x E5-2640 v4 10C 2.4GHz 25MB 2133MHz 90W	1x 16GB	M5210	4x 3.5" HS / 4	Open bay	4x GbE	1/4	Optional	None	1x 900W HS / 2
8869KLU	1x E5-2650 v4 12C 2.2GHz 30MB 2400MHz 105W	1x 16GB	M5210	4x 2.5" HS / 8	Open bay	4x GbE	1/4	Optional†	Optional‡	1x 900W HS / 2
8869KRU	1x E5-2667 v4 8C 3.2GHz 25MB 2400MHz 135W	1x 16GB	M5210	4x 2.5" HS / 8	Open bay	4x GbE	1/4	Optional†	Optional‡	1x 900W HS / 2
8869KNU	1x E5-2680 v4 14C 2.4GHz 35MB 2400MHz 120W	1x 16GB	M5210	4x 2.5" HS / 8	Open bay	4x GbE	1/4	Optional†	Optional‡	1x 900W HS / 2
8869KMU	1x E5-2690 v4 14C 2.6GHz 35MB 2400MHz 135W	1x 16GB	M5210	4x 2.5" HS / 8	Open bay	4x GbE	1/4	Optional†	Optional‡	1x 900W HS / 2
8869KPU	1x E5-2690 v4 14C 2.6GHz 35MB 2400MHz 135W	1x 16GB	M5210	4x 2.5" HS / 8	Open bay	4x GbE	1/4	Optional†	Optional‡	1x 900W HS / 2
8869KSU	1x E5-2697 v4 18C 2.3GHz 45MB 2400MHz 145W	1x 16GB	M5210	4x 2.5" HS / 8	Open bay	4x GbE	1/4	Optional†	Optional‡	1x 900W HS / 2
8869KTU	1x E5-2699 v4 22C 2.2GHz 55MB 2400MHz 145W	1x 16GB	M5210	4x 2.5" HS / 8	Open bay	4x GbE	1/4	Optional†	Optional‡	1x 900W HS / 2
8869KZU	2x E5-2609 v4 8C 1.7GHz 20MB 1866MHz 85W	2x 16GB	M1215	4x 2.5" HS / 8	Open bay	4x GbE	1/4	Optional†	Optional‡	2x 900W HS / 2
8869K3U	2x E5-2620 v4 8C 2.1GHz 20MB 2133MHz 85W	2x 16GB	M5210	4x 2.5" HS / 8	Open bay	4x GbE	1/4	Optional†	Optional‡	2x 900W HS / 2
8869KUU	2x E5-2640 v4 10C 2.4GHz 25MB 2133MHz 90W	2x 16GB	M5210	4x 2.5" HS / 8	Open bay	4x GbE	1/4	Optional†	Optional‡	2x 900W HS / 2

Model number	Intel Xeon processor# (2 maximum)	Memory (RDIMM)	RAID	Drive bays (std / max)	Drives	NIC	I/O slots (std / max)	Optical drive	LCD panel	Power supply (std / max)§
8869KVU	2x E5-2660 v4 14C 2.0GHz 35MB 2400MHz 105W	2x 16GB	M5210	4x 2.5" HS / 8	Open bay	4x GbE	1/4	Optional	Optional‡	2x 900W HS / 2
8869KWU	2x E5-2690 v4 14C 2.6GHz 35MB 2400MHz 135W	2x 16GB	M5210	4x 2.5" HS / 8	Open bay	4x GbE	1/4	Optional	Optional‡	2x 900W HS / 2
TopSeller -	Europe, Middle East and Afric	a								
8869ECG	1x E5-2603 v4 6C 1.7GHz 15MB 1866MHz 85W	1x 8GB	M1215	4x 2.5" HS / 8	Open bay	4x GbE	1/4	Optional†	Optional‡	1x 550W HS / 2
8869EDG	1x E5-2620 v4 8C 2.1GHz 20MB 2133MHz 85W	1x 16GB	M1215	4x 2.5" HS / 8	Open bay	4x GbE	1/4	Optional†	Optional‡	1x 550W HS / 2
8869ETG	1x E5-2620 v4 8C 2.1GHz 20MB 2133MHz 85W	1x 16GB	M5210	10x 2.5" HS / 12	Open bay	4x GbE	1/4	None	None	1x 750W HS / 2
8869EFG	1x E5-2620 v4 8C 2.1GHz 20MB 2133MHz 85W	1x 16GB	M5210	4x 2.5" HS / 8	Open bay	4x GbE	1/4	Optional†	Optional‡	1x 550W HS / 2
8869EJG	1x E5-2620 v4 8C 2.1GHz 20MB 2133MHz 85W	1x 16GB	M5210	4x 2.5" HS / 8	Open bay	4x GbE	1/4	Optional†	Optional‡	1x 750W HS / 2
8869EAG	1x E5-2620 v4 8C 2.1GHz 20MB 2133MHz 85W	1x 16GB	M5210	4x 3.5" HS / 4	Open bay	4x GbE	1/4	Optional	None	1x 750W HS / 2
8869ENG	1x E5-2620 v4 8C 2.1GHz 20MB 2133MHz 85W	1x 8GB	M5210 1GB (F)	8x 2.5" HS / 8	Open bay	4x GbE	1/4	Optional	Optional‡	1x 550W HS / 2
8869E3G	1x E5-2620 v4 8C 2.1GHz 20MB 2133MHz 85W	1x 16GB	M5210 2GB (F)	8x 2.5" HS / 8	Open bay	4x GbE	1/4	Optional	Optional‡	1x 750W HS / 2
8869EEG	1x E5-2630 v4 10C 2.2GHz 25MB 2133MHz 85W	1x 16GB	M1215	4x 2.5" HS / 8	Open bay	4x GbE	1/4	Optional†	Optional‡	1x 550W HS / 2
8869EGG	1x E5-2630 v4 10C 2.2GHz 25MB 2133MHz 85W	1x 16GB	M5210	4x 2.5" HS / 8	Open bay	4x GbE	1/4	Optional†	Optional‡	1x 550W HS / 2
8869EKG	1x E5-2630 v4 10C 2.2GHz 25MB 2133MHz 85W	1x 16GB	M5210	4x 2.5" HS / 8	Open bay	4x GbE	1/4	Optional†	Optional‡	1x 750W HS / 2
8869EQG	1x E5-2630 v4 10C 2.2GHz 25MB 2133MHz 85W	1x 16GB	M5210 2GB (F)	4x 2.5" HS / 8	2x 300GB 10K	4x GbE	1/4	Optional†	Optional‡	2x 750W HS / 2
8869EBG	1x E5-2630L v4 10C 1.8GHz 25MB 2133MHz 55W	1x 16GB	M5210	4x 2.5" HS / 8	Open bay	4x GbE	1/4	Optional†	Optional‡	1x 550W HS / 2
8869EHG	1x E5-2640 v4 10C 2.4GHz 25MB 2133MHz 90W	1x 16GB	M5210	4x 2.5" HS / 8	Open bay	4x GbE	1/4	Optional†	Optional‡	1x 550W HS / 2
8869ELG	1x E5-2640 v4 10C 2.4GHz 25MB 2133MHz 90W	1x 16GB	M5210	4x 2.5" HS / 8	Open bay	4x GbE	1/4	Optional†	Optional‡	1x 750W HS / 2
8869EPG	1x E5-2640 v4 10C 2.4GHz 25MB 2133MHz 90W	1x 16GB	M5210 2GB (F)	8x 2.5" HS / 8	Open bay	4x GbE	1/4	Optional†	Optional‡	1x 750W HS / 2
8869EUG	1x E5-2650 v4 12C 2.2GHz 30MB 2400MHz 105W	1x 16GB	M5210	10x 2.5" HS / 12	Open bay	4x GbE	1/4	None	None	1x 900W HS / 2
8869E2G	1x E5-2650 v4 12C 2.2GHz 30MB 2400MHz 105W	1x 16GB	M5210	4x 2.5" HS / 8	Open bay	4x GbE	1/4	Optional†	Optional‡	1x 550W HS / 2
8869EMG	1x E5-2650 v4 12C 2.2GHz 30MB 2400MHz 105W	1x 16GB	M5210	4x 2.5" HS / 8	Open bay	4x GbE	1/4	Optional†	Optional‡	1x 750W HS / 2
8869ERG	1x E5-2680 v4 14C 2.4GHz 35MB 2400MHz 120W	1x 16GB	M5210	4x 2.5" HS / 8	Open bay	4x GbE	1/4	Optional†	Optional‡	1x 750W HS / 2
8869EVG	1x E5-2690 v4 14C 2.6GHz 35MB 2400MHz 135W	1x 16GB	M5210	10x 2.5" HS / 12	Open bay	4x GbE	1/4	None	None	1x 900W HS / 2
8869ESG	1x E5-2690 v4 14C 2.6GHz 35MB 2400MHz 135W	1x 16GB	M5210	4x 2.5" HS / 8	Open bay	4x GbE	1/4	Optional†	Optional‡	1x 750W HS / 2
TopSeller -	Japan									
8869EWJ	1x E5-2603 v4 6C 1.7GHz 15MB 1866MHz 85W	1x 8GB*	M1215	4x 3.5" HS / 4	Open bay	4x GbE	2/4	Optional	None	1x 550W HS / 2
8869EXJ	1x E5-2603 v4 6C 1.7GHz 15MB 1866MHz 85W	1x 8GB*	M5210 1GB (F)	4x 2.5" HS / 8	Open bay	4x GbE	2/4	Optional	Included	1x 550W HS / 2

Model number	Intel Xeon processor# (2 maximum)	Memory (RDIMM)	RAID	Drive bays (std / max)	Drives	NIC	I/O slots (std / max)	Optical drive	LCD panel	Power supply (std / max)§
8869EYJ	1x E5-2609 v4 8C 1.7GHz 20MB 1866MHz 85W	1x 8GB*	M5210 1GB (F)	4x 2.5" HS / 8	Open bay	4x GbE	2/4	Optional	Included	1x 550W HS / 2
8869EZJ	1x E5-2620 v4 8C 2.1GHz 20MB 2133MHz 85W	1x 8GB*	M5210 1GB (F)	4x 2.5" HS / 8	Open bay	4x GbE	2/4	Optional	Included	1x 550W HS / 2

[#] Processor detail: Processor quantity and model, cores, core speed, cache, memory speed, and thermal design power (TDP).

The TopSeller models of the System x3550 M5 that are listed in Table 3 are shipped with the following items:

- · Statement of Limited Warranty
- Important Notices
- Rack Installation Instructions
- Documentation CD containing Installation and User's Guide
- System x3550 M5 non-ball bearing slide
- One or two 2.8 m IEC 320-C13 to C14 rack power cords (matches the quantitiy of power supplies)

Note: Cable Management Arm (CMA) is not included; see Rack installation for ordering information.

Processors

The System x3550 M5 supports up to two processors of the Intel Xeon processor E5-2600 v4 product family. The following table lists the specifications of the processors for the System x3550 M5.

Table 4. CPU specifications (HT = Hyper-Threading, TB = Turbo Boost, VT = Virtualization Technology)

Processor model	Core frequency (Base / TB Max)	Number of cores / threads	Cache	Max DDR4 frequency	QPI speed	TDP	нт	тв	VT-x	VT-d
E5-2603 v4	1.7 GHz	6/6	15 MB	1866 MHz	6.4 GT/s	85 W	No	No	Yes	Yes
E5-2608L v4	1.6 GHz	8/16	20 MB	1866 MHz	6.4 GT/s	50 W	Yes	No	Yes	Yes
E5-2609 v4	1.7 GHz	8/8	20 MB	1866 MHz	6.4 GT/s	85 W	No	No	Yes	Yes
E5-2618L v4	2.2 / 3.2 GHz	10 / 20	25 MB	2133 MHz	8.0 GT/s	75 W	Yes	Yes	Yes	Yes
E5-2620 v4	2.1 / 3 GHz	8/16	20 MB	2133 MHz	8.0 GT/s	85 W	Yes	Yes	Yes	Yes
E5-2623 v4	2.6 / 3.2 GHz	4/8	10 MB	2133 MHz	8.0 GT/s	85 W	Yes	Yes	Yes	Yes
E5-2628L v4	1.9 / 2.4 GHz	12 / 24	30 MB	2133 MHz	8.0 GT/s	75 W	Yes	Yes	Yes	Yes
E5-2630 v4	2.2 / 3.1 GHz	10 / 20	25 MB	2133 MHz	8.0 GT/s	85 W	Yes	Yes	Yes	Yes
E5-2630L v4	1.8 / 2.9 GHz	10 / 20	25 MB	2133 MHz	8.0 GT/s	55 W	Yes	Yes	Yes	Yes
E5-2637 v4	3.5 / 3.7 GHz	4/8	15 MB	2400 MHz	9.6 GT/s	135 W	Yes	Yes	Yes	Yes
E5-2640 v4	2.4 / 3.4 GHz	10 / 20	25 MB	2133 MHz	8.0 GT/s	90 W	Yes	Yes	Yes	Yes
E5-2643 v4	3.4 / 3.7 GHz	6/12	20 MB	2400 MHz	9.6 GT/s	135 W	Yes	Yes	Yes	Yes
E5-2648L v4	1.8 / 2.5 GHz	14 / 28	35 MB	2400 MHz	9.6 GT/s	75 W	Yes	Yes	Yes	Yes
E5-2650 v4	2.2 / 2.9 GHz	12 / 24	30 MB	2400 MHz	9.6 GT/s	105 W	Yes	Yes	Yes	Yes
E5-2650L v4	1.7 / 2.5 GHz	14 / 28	35 MB	2400 MHz	9.6 GT/s	65 W	Yes	Yes	Yes	Yes
E5-2658 v4	2.3 / 2.8 GHz	14 / 28	35 MB	2400 MHz	9.6 GT/s	105 W	Yes	Yes	Yes	Yes
E5-2660 v4	2 / 3.2 GHz	14 / 28	35 MB	2400 MHz	9.6 GT/s	105 W	Yes	Yes	Yes	Yes
E5-2667 v4	3.2 / 3.6 GHz	8/16	25 MB	2400 MHz	9.6 GT/s	135 W	Yes	Yes	Yes	Yes
E5-2680 v4	2.4 / 3.3 GHz	14 / 28	35 MB	2400 MHz	9.6 GT/s	120 W	Yes	Yes	Yes	Yes
E5-2683 v4	2.1 / 3 GHz	16 / 32	40 MB	2400 MHz	9.6 GT/s	120 W	Yes	Yes	Yes	Yes

[§] The power supplies are 80 PLUS Platinum certified.

^{* 8} GB 1Rx4 memory DIMM (46W0825).

[†] An optional optical drive requires the front IO cage Standard (00MV367) or Advanced (00MV368).

[‡] An optional LCD panel is included in the front IO cage Advanced (00MV368).

Processor model	Core frequency (Base / TB Max)	Number of cores / threads	Cache	Max DDR4 frequency	QPI speed	TDP	нт	тв	VT-x	VT-d
E5-2690 v4	2.6 / 3.5 GHz	14 / 28	35 MB	2400 MHz	9.6 GT/s	135 W	Yes	Yes	Yes	Yes
E5-2695 v4	2.1 / 3.3 GHz	18 / 36	45 MB	2400 MHz	9.6 GT/s	120 W	Yes	Yes	Yes	Yes
E5-2697 v4	2.3 / 3.6 GHz	18 / 36	45 MB	2400 MHz	9.6 GT/s	145 W	Yes	Yes	Yes	Yes
E5-2698 v4	2.2 / 3.6 GHz	20 / 40	50 MB	2400 MHz	9.6 GT/s	135 W	Yes	Yes	Yes	Yes
E5-2699 v4	2.2 / 3.6 GHz	22 / 44	55 MB	2400 MHz	9.6 GT/s	145 W	Yes	Yes	Yes	Yes

For System x3550 M5 server models that come standard with one processor, the second processor can be ordered, if required (see the following table for ordering information). The second processor must be of the same model as the first processor. The second processor option includes two system fans.

Table 5. Processor options

Description	Part number	Feature codes*
Intel Xeon Processor E5-2603 v4 6C 1.7GHz 15MB Cache 1866MHz 85W	00YE893	ATLT / ATMH
Intel Xeon Processor E5-2608L v4 8C 1.6GHz 20MB Cache 1866MHz 50W	00YJ695	ATMC / ATN3
Intel Xeon Processor E5-2609 v4 8C 1.7GHz 20MB Cache 1866MHz 85W	00YE894	ATLU / ATMJ
Intel Xeon Processor E5-2618L v4 10C 2.2GHz 25MB Cache 2133MHz 75W	00YJ696	ATMD / ATN4
Intel Xeon Processor E5-2620 v4 8C 2.1GHz 20MB Cache 2133MHz 85W	00YE895	ATLV / ATMK
Intel Xeon Processor E5-2623 v4 4C 2.6GHz 10MB Cache 2133MHz 85W	00YJ694	ATMB / ATN2
Intel Xeon Processor E5-2628L v4 12C 1.9GHz 30MB Cache 2133MHz 75W	00YJ697	ATME / ATN5
Intel Xeon Processor E5-2630 v4 10C 2.2GHz 25MB Cache 2133MHz 85W	00YE896	ATLW / ATML
Intel Xeon Processor E5-2630L v4 10C 1.8GHz 25MB Cache 2133MHz 55W	00YJ693	ATMA / ATN1
Intel Xeon Processor E5-2637 v4 4C 3.5GHz 15MB Cache 2400MHz 135W	00YJ692	ATM9 / ATN0
Intel Xeon Processor E5-2640 v4 10C 2.4GHz 25MB Cache 2133MHz 90W	00YE897	ATLX / ATMM
Intel Xeon Processor E5-2643 v4 6C 3.4GHz 20MB Cache 2400MHz 135W	00YJ691	ATM8 / ATMZ
Intel Xeon Processor E5-2648L v4 14C 1.8GHz 35MB Cache 2400MHz 75W	00YJ698	ATMF / ATN6
Intel Xeon Processor E5-2650 v4 12C 2.2GHz 30MB Cache 2400MHz 105W	00YE898	ATLY / ATMN
Intel Xeon Processor E5-2650L v4 14C 1.7GHz 35MB Cache 2400MHz 65W	00YJ690	ATM7 / ATMY
Intel Xeon Processor E5-2658 v4 14C 2.3GHz 35MB Cache 2400MHz 105W	00YJ699	ATMG / ATN7
Intel Xeon Processor E5-2660 v4 14C 2.0GHz 35MB Cache 2400MHz 105W	00YJ101	ATM1 / ATMR
Intel Xeon Processor E5-2667 v4 8C 3.2GHz 25MB Cache 2400MHz 135W	00YJ102	ATM2 / ATMS
Intel Xeon Processor E5-2680 v4 14C 2.4GHz 35MB Cache 2400MHz 120W	00YJ686	ATM3 / ATMU
Intel Xeon Processor E5-2683 v4 16C 2.1GHz 40MB Cache 2400MHz 120W	00YJ689	ATM6 / ATMX
Intel Xeon Processor E5-2690 v4 14C 2.6GHz 35MB Cache 2400MHz 135W	00YE899	ATLZ / ATMP
Intel Xeon Processor E5-2695 v4 18C 2.1GHz 45MB Cache 2400MHz 120W	00YJ688	ATM5 / ATMW
Intel Xeon Processor E5-2697 v4 18C 2.3GHz 45MB Cache 2400MHz 145W	00YJ103	ATLS / ATMT
Intel Xeon Processor E5-2698 v4 20C 2.2GHz 50MB Cache 2400MHz 135W	00YJ687	ATM4 / ATMV
Intel Xeon Processor E5-2699 v4 22C 2.2GHz 55MB Cache 2400MHz 145W	00YJ100	ATM0 / ATMQ

^{*} The first feature code is for the first processor; the second feature code is for the second processor.

Memory

The System x3550 M5 supports TruDDR4 memory. TruDDR4 memory uses the highest-quality components sourced from Tier 1 DRAM suppliers and only memory that meets strict requirements is selected. It is compatibility tested and tuned on every System x server to maximize performance and reliability.

TruDDR4 memory has a unique signature programmed into the DIMM, which enables System x servers to verify whether the memory installed is qualified and supported. Because TruDDR4 memory is authenticated, certain extended memory performance features can be enabled to extend performance over industry standards. From a service and support standpoint, System x memory automatically assumes the system's warranty, and service and support provided worldwide.

The System x3550 M5 server supports up to 12 DIMMs when one processor is installed and up to 24 DIMMs when two processors are installed. Each processor has four memory channels, and there are three DIMMs per channel.

The following rules apply when selecting the memory configuration:

- The server supports RDIMMs and LRDIMMs.
- Mixing different types of memory (RDIMMs and LRDIMMs) is not supported.
- All DIMMs in the server operate at the same speed, which is determined as the lowest value of the following speeds:
 - Memory speed that is supported by the specific processor.
 - Memory speed for selected quantity of DIMMs per channel.

The following memory protection technologies are supported:

- ECC
- Chipkill (for x4-based memory DIMMs)
- Memory mirroring
- Memory rank sparing

Chipkill works only in independent channel mode (the default operational mode) and supports only x4-based memory DIMMs.

If memory mirroring is used, then DIMMs must be installed in pairs (a minimum of one pair per each processor), and both DIMMs in a pair must be identical in type and size.

If memory rank sparing is used, then a minimum of one quad-rank DIMM or two single-rank or dual-rank DIMMs must be installed per populated channel (the DIMMs do not need being identical). In rank sparing mode, one rank of a DIMM in each populated channel is reserved as spare memory. The size of a rank varies depending on the DIMMs installed.

Chipkill, memory mirroring, and memory rank sparing modes are mutually exclusive. Only one operational memory mode can be enabled on a server, and it is a system-wide setting.

System x engineering tested and validated system designs that support memory speeds beyond Intel memory specifications, which provides benefits for workloads that require memory speed and density. System x TruDDR4 memory is fully supported up to the rated speeds that are shown in the following table.

Table 6. System x3550 M5 maximum memory speeds and capacities

	RDI	IMM	LR-I	DIMM
DIMMs per channel	Memory bus speed	Maximum capacity*	Memory bus speed	Maximum capacity*
1 DPC	2400 MHz	256 GB (8x 32 GB)	2400 MHz	512 GB (8x 64 GB)
2 DPC	2400 MHz	512 GB (16x 32 GB)	2400 MHz	1,024 GB (16x 64 GB)
3 DPC	1866 MHz	768 GB (24x 32 GB)	2133 MHz	1,536 GB (24x 64 GB)

^{*} Maximum memory capacity is achieved with two processors installed. With one processor, the maximum memory capacity is a half of what is shown.

The following table lists memory options available for the System x3550 M5 server.

Table 7. Memory options

Description	Part number	Feature code	Maximum supported*
RDIMMs - 2400 MHz			
8GB TruDDR4 Memory (1Rx4, 1.2V) PC4-19200 CL17 2400MHz LP RDIMM	46W0821	ATC8	12 / 24
8GB TruDDR4 Memory (2Rx8, 1.2V) PC4-19200 CL17 2400MHz LP RDIMM	46W0825	ATC9	12 / 24
16GB TruDDR4 Memory (2Rx4, 1.2V) PC4-19200 CL17 2400MHz LP RDIMM	46W0829	ATCA	12 / 24
32GB TruDDR4 Memory (2Rx4, 1.2V) PC4-19200 CL17 2400MHz LP RDIMM	46W0833	ATCB	12 / 24
LRDIMMs - 2400 MHz			
64GB TruDDR4 Memory (4Rx4, 1.2V) PC4-19200 PC4 2400MHz LP LRDIMM	46W0841	ATGG	12 / 24

^{*} One processor / two processors

Internal storage

The System x3550 M5 server supports the following internal drive bay configurations:

- 1. 4x 2.5-inch SAS/SATA hot-swap drive bay server models that can be upgraded to 8x 2.5-inch SAS/SATA hot-swap drive bays
- 2. 10x 2.5-inch SAS/SATA hot-swap drive bay server models that can be upgraded to 12x 2.5-inch SAS/SATA hot-swap drive bays (10x front drive bays and 2x rear drive bays)
- 3. 4x 3.5-inch SAS/SATA hot-swap drive bay server models
- 4. 4x 2.5-inch SATA Simple Swap drive bay server models that can be upgraded to 8x 2.5-inch SATA Simple Swap drive bays
- 5. 4x 3.5-inch SATA Simple Swap drive bay server models

The following figure shows these configurations.




Figure 9. Internal drive configurations

4x 3.5-inch drive bay models of the System x3550 M5 have one optical drive bay. For models with up to 8x 2.5-inch drive bays, the optional Front IO cage Standard or Advanced provides one optical drive bay, 2x USB 2.0 ports, and 1x DB-15 video port. In addition, the Front IO cage Advanced option includes a light path LCD panel.

The Front IO cage Standard and Advanced options are listed in the following table.

Table 8. Front IO cage options

Description	Part number		Maximum supported
System x3550 M5 front IO cage Standard	00MV367	ATLJ	1
System x3550 M5 front IO cage Advanced	00MV368	ATLK	1

The following table shows the internal storage options available for the System x3550 M5 server.

Table 9. Internal storage options

Description	Part number	Feature code	Maximum supported
Base drive kits	·		
System x3550 M5 4x 2.5" HS HDD Kit	None*	A59W	1
System x3550 M5 4x 3.5" HS HDD Kit	None*	A5A4	1
System x3550 M5 10x 2.5" HS HDD Kit	None*	A5A0	1
Upgrade drive kits (require the base drive kit)			
System x3550 M5 2x 2.5" HS HDD Rear Kit	00KA058	A5A2	1
System x3550 M5 4x 2.5" HS HDD Kit PLUS	00KA055	A59X	1

^{*} Available in standard or CTO models, or both.

Base drive kits are always factory installed in either standard or custom (CTO) models. Upgrade drive kits can be factory installed or can be installed as a field upgrade for supported standard or custom models.

The following table lists possible internal storage configurations.

Table 10. Internal storage configurations (FC=Feature Code, PN=Part Number)

Drive bay configuration	Storage controller*	Drive kits required
4x 2.5-inch SAS/SATA hot-swap (front)	1x RAID or HBA	Factory installed: • 1x System x3550 M5 4x 2.5" HS HDD Kit (FC A59W)
8x 2.5-inch SAS/SATA hot-swap (front)	1x RAID or HBA	Factory installed: • 1x System x3550 M5 4x 2.5" HS HDD Kit (FC A59W); and • 1x System x3550 M5 4x 2.5" HS HDD Kit PLUS (FC A59X) Field upgrade for the 4-drive bay model: • 1x System x3550 M5 4x 2.5" HS HDD Kit PLUS (PN 00KA055)
10x 2.5-inch SAS/SATA hot-swap (front)	1x RAID or HBA	Factory installed: • 1x System x3550 M5 10x 2.5" HS HDD Kit (FC A5A0)
10x 2.5-inch (front) + 2x 2.5-inch (rear) SAS/SATA hot-swap	1x RAID or HBA	Factory installed: • 1x System x3550 M5 10x 2.5" HS HDD Kit (FC A5A0); and • 1x System x3550 M5 2x 2.5" HS HDD Rear Kit (FC A5A2) Field upgrade for the 10-drive bay model: • 1x System x3550 M5 2x 2.5" HS HDD Rear Kit (PN 00KA058)
4x 3.5-inch SAS/SATA hot-swap	1x RAID or HBA	Factory installed: • 1x System x3550 M5 4x 3.5" HS HDD Kit (FC A5A4)

^{*} In the Storage controller column, RAID or HBA means any supported controller for internal storage: M1215, M5210, or N2215.

HDD Rear Kit configuration notes:

- The HDD Rear Kit (00KA058) is supported only for models with 10x 2.5-inch drive bays; the HDD Rear Kit is connected to the SAS expander on the 10-drive backplane.
- The HDD Rear Kit is installed in place of the PCle slots 1 and 2 (see I/O expansion), and it includes a special riser that provides PCle 3.0 x16 slot 3. No other riser cards can be used with the HDD Rear Kit.
- 145 W and 135 W processors cannot be used when the HDD Rear Kit is installed.

Controllers for internal storage

The following table lists the storage controllers and the additional options used for the internal storage of the System x3550 M5 server. The internal storage controllers are installed into a dedicated PCIe slot 4.

Table 11. RAID controllers and HBAs for internal storage

Description	Part number	Feature code	Maximum supported
12 Gb SAS/SATA controllers			
ServeRAID M5210 SAS/SATA Controller	46C9110	A3YZ	1
ServeRAID M1215 SAS/SATA Controller	46C9114	A45W	1
N2215 SAS/SATA HBA	47C8675	A3YY	1
Hardware upgrades for the M5210 (per one controller)			
ServeRAID M5200 Series 1GB Cache/RAID 5 Upgrade	47C8656	A3Z0	1
ServeRAID M5200 Series 1GB Flash/RAID 5 Upgrade	47C8660	A3Z1	1
ServeRAID M5200 Series 2GB Flash/RAID 5 Upgrade	47C8664	A3Z2	1
ServeRAID M5200 Series 4GB Flash/RAID 5 Upgrade	47C8668	A3Z3	1
Features on Demand upgrades for the M5210 (system-wide)**			
ServeRAID M5200 Series Zero Cache/RAID 5 Upgrade	47C8708	A3Z6	1
ServeRAID M5200 Series RAID 6 Upgrade	47C8706	A3Z5	1*
ServeRAID M5200 Series Performance Accelerator	47C8710	A3Z7	1*
ServeRAID M5200 Series SSD Caching Enabler	47C8712	A3Z8	1*
Features on Demand upgrades for the M1215 (system-wide)***			
ServeRAID M1200 Zero Cache/RAID 5 Upgrade	00AE930	A5H5	1

^{*} Requires cache memory upgrade (47C8656, 47C8660, 47C8664, or 47C8668).

The following table summarizes features of supported storage controllers.

Table 12. Storage controller features and specifications summary

Feature	M1215	M5210	N2215
Part number	46C9114	46C9110	47C8675
Form factor	PCIe low profile	PCIe low profile	PCIe low profile
Controller chip	LSI SAS3008	LSI SAS3108	LSI SAS3008
Host interface	PCle 3.0 x8	PCle 3.0 x8	PCle 3.0 x8
Port interface	12 Gbps SAS	12 Gbps SAS	12 Gbps SAS
Number of ports	8	8	8
Port connectors	2x Mini-SAS HD x4 (SFF-8643)	2x Mini-SAS HD x4 (SFF-8643)	2x Mini-SAS HD x4 (SFF-8643)
Drive interface	SAS, SATA	SAS, SATA	SAS, SATA
Drive type	HDD, SSD, SED	HDD, SSD, SED	HDD, SSD

^{**} One FoD upgrade enables the feature on all ServeRAID M5200 Series adapters (M5210, M5225) installed in the server.

^{***} One FoD upgrade enables the feature on all ServeRAID M1200 Series adapters (M1215) installed in the server.

Feature	M1215	M5210	N2215
Drive form factor	SFF, LFF	SFF, LFF	SFF, LFF
Maximum number of devices	32 (RAID); 64 (JBOD)	240	1024
RAID levels	0/1/10; Optional 5/50 (00AE930)	0/1/10; Optional 5/50 (RAID 5 FoD, 47C8708, or cache upgrades); Optional 6/60 (47C8706)	None
JBOD mode	Yes	Yes (without cache)	Yes
Cache	None	1 GB no backup (47C8656) 1 GB flash backup (47C8660) 2 GB flash backup (47C8664) 4 GB flash backup (47C8668)	None
SED support (SafeStore)	Yes (with RAID 5 FoD upgrade)	Yes (with RAID 5 FoD upgrade or any cache upgrade)	No
Performance Accelerator (FastPath)	No	Optional (47C8710)	No
SSD Caching (CacheCade Pro 2.0)	No	Optional (47C8712)	No

For more information, see the list of Product Guides in the RAID adapters category: https://lenovopress.com/servers/options/raid

The following table lists supported combinations of the storage controllers and drive types for the System x3550 M5 drive bay configurations.

Table 13. Storage controllers, drive types, and internal drive bays

		Drive type						
Drive bays	Storage Controller	SAS HDD	NL SAS HDD	NL SATA HDD	SAS SED	SAS SSD	SATA SSD	PCIe SSD
Front drive bays	•		-	*	-	•	•	
4/8/10x 2.5-inch SAS/SATA	M1215	Yes	Yes	Yes	Yes*	Yes	Yes	No
hot-swap (front)	M5210	Yes	Yes	Yes	Yes**	Yes	Yes	No
	N2215	Yes	Yes	Yes	No	Yes	Yes	No
4x 3.5-inch SAS/SATA	M1215	Yes	Yes	Yes	No	No	Yes	No
hot-swap (front)	M5210	Yes	Yes	Yes	No	No	Yes	No
	N2215	Yes	Yes	Yes	No	No	Yes	No
Rear drive bays								
2x 2.5-inch SAS/SATA	M1215	Yes	Yes	Yes	Yes*	Yes	Yes	No
hot-swap (rear)#	M5210	Yes	Yes	Yes	Yes**	Yes	Yes	No
	N2215	Yes	Yes	Yes	No	Yes	Yes	No

[#] Rear drives are supported only for 10x 2.5-in. front drive bay models and connected to the SAS expander on the 10-drive backplane.

^{*} SEDs are supported with the RAID 5 FoD upgrade (00AE930).

^{**} SEDs are supported with the RAID 5 FoD upgrade (47C8708) or any cache upgrade (47C8656, 47C8660, 47C8664, 47C8668).

Drives for internal storage

The following tables list currently available drive options for internal storage of the System x3550 M5 server.

Table 14. Internal drive options: 2.5-inch hot-swap drives

2.5-inch hot-swap HDDs - 12 Gbps SAS 300GB 10K 12Gbps SAS 2.5" G3HS HDD 300GB 15K 12Gbps SAS 2.5" G3HS HDD 300GB 15K 12Gbps SAS 2.5" G3HS HDD 300GB 15K 12Gbps SAS 2.5" G3HS 512e HDD 600GB 10K 12Gbps SAS 2.5" G3HS HDD 600GB 10K 12Gbps SAS 2.5" G3HS HDD 600GB 10K 12Gbps SAS 2.5" G3HS HDD 600GB 15K 12Gbps SAS 2.5" G3HS HDD 600GB 15K 12Gbps SAS 2.5" G3HS 512e HDD 600GB 15K 12Gbps SAS 2.5" G3HS 512e HDD 600GB 10K 12Gbps SAS 2.5" G3HS 512e HDD 600GB 10K 12Gbps SAS 2.5" G3HS HDD 600GB 10K 12Gbps SAS 2.5" G3HS HDD 600GB 10K 12Gbps SAS 2.5" G3HS 512e HDD 600A251 1.2TB 10K 12Gbps SAS 2.5" G3HS HDD 600A261 1.8TB 10K 12Gbps SAS 2.5" G3HS 512e HDD 600A261 1.8TB 10K 12Gbps SAS 2.5" G3HS 512e HDD 600A271 2.5-inch hot-swap HDDs - 12 Gbps NL SAS 1TB 7.2K 12Gbps NL SAS 2.5" G3HS HDD 600A491 2TB 7.2K 12Gbps NL SAS 2.5" G3HS HDD 600AJ121 2.5-inch hot-swap HDDs - 6 Gbps NL SAS		
300GB 15K 12Gbps SAS 2.5" G3HS HDD 300GB 15K 12Gbps SAS 2.5" G3HS 512e HDD 00NA221 600GB 10K 12Gbps SAS 2.5" G3HS HDD 600GB 10K 12Gbps SAS 2.5" G3HS HDD 00NA241 600GB 15K 12Gbps SAS 2.5" G3HS HDD 00NA241 600GB 15K 12Gbps SAS 2.5" G3HS HDD 00NA231 900GB 15K 12Gbps SAS 2.5" G3HS 512e HDD 00NA231 900GB 10K 12Gbps SAS 2.5" G3HS HDD 00WG695 900GB 10K 12Gbps SAS 2.5" G3HS HDD 00NA251 1.2TB 10K 12Gbps SAS 2.5" G3HS HDD 00NA261 1.8TB 10K 12Gbps SAS 2.5" G3HS 512e HDD 00NA271 2.5-inch hot-swap HDDs - 12 Gbps NL SAS 1TB 7.2K 12Gbps NL SAS 2.5" G3HS HDD 00NA491 2TB 7.2K 12Gbps NL SAS 2.5" G3HS HDD 00NA496 2.5-inch hot-swap HDDs - 6 Gbps NL SAS 500GB 7.2K 6Gbps NL SAS 2.5" G3HS HDD 00AJ121	T T	
300GB 15K 12Gbps SAS 2.5" G3HS 512e HDD 600GB 10K 12Gbps SAS 2.5" G3HS HDD 600GB 10K 12Gbps SAS 2.5" G3HS HDD 600GB 10K 12Gbps SAS 2.5" G3HS HDD 600GB 15K 12Gbps SAS 2.5" G3HS 512e HDD 600GB 15K 12Gbps SAS 2.5" G3HS 512e HDD 600GB 10K 12Gbps SAS 2.5" G3HS 512e HDD 600GB 10K 12Gbps SAS 2.5" G3HS 512e HDD 600GB 10K 12Gbps SAS 2.5" G3HS 512e HDD 600KG700 1.2TB 10K 12Gbps SAS 2.5" G3HS 512e HDD 600KG700 1.2TB 10K 12Gbps SAS 2.5" G3HS 512e HDD 600K271 2.5-inch hot-swap HDDs - 12 Gbps NL SAS 1TB 7.2K 12Gbps NL SAS 2.5" G3HS HDD 600KA491 2TB 7.2K 12Gbps NL SAS 2.5" G3HS HDD 600KA496 2.5-inch hot-swap HDDs - 6 Gbps NL SAS 600GB 7.2K 6Gbps NL SAS 2.5" G3HS HDD 600AJ121	AT89	12
600GB 10K 12Gbps SAS 2.5" G3HS HDD 600GB 10K 12Gbps SAS 2.5" G3HS 512e HDD 600GB 15K 12Gbps SAS 2.5" G3HS HDD 00WG665 600GB 15K 12Gbps SAS 2.5" G3HS 512e HDD 00NA231 900GB 10K 12Gbps SAS 2.5" G3HS HDD 00WG695 900GB 10K 12Gbps SAS 2.5" G3HS HDD 00NA251 1.2TB 10K 12Gbps SAS 2.5" G3HS HDD 00WG700 1.2TB 10K 12Gbps SAS 2.5" G3HS 512e HDD 00NA261 1.8TB 10K 12Gbps SAS 2.5" G3HS 512e HDD 00NA271 2.5-inch hot-swap HDDs - 12 Gbps NL SAS 1TB 7.2K 12Gbps NL SAS 2.5" G3HS HDD 00NA491 2TB 7.2K 12Gbps NL SAS 2.5" G3HS HDD 00NA496 2.5-inch hot-swap HDDs - 6 Gbps NL SAS	AT84	12
600GB 10K 12Gbps SAS 2.5" G3HS 512e HDD 600GB 15K 12Gbps SAS 2.5" G3HS HDD 00NA231 900GB 15K 12Gbps SAS 2.5" G3HS 512e HDD 00NA231 900GB 10K 12Gbps SAS 2.5" G3HS HDD 00WG695 900GB 10K 12Gbps SAS 2.5" G3HS HDD 00NA251 1.2TB 10K 12Gbps SAS 2.5" G3HS HDD 00NA261 1.2TB 10K 12Gbps SAS 2.5" G3HS 512e HDD 00NA261 1.8TB 10K 12Gbps SAS 2.5" G3HS 512e HDD 00NA271 2.5-inch hot-swap HDDs - 12 Gbps NL SAS 1TB 7.2K 12Gbps NL SAS 2.5" G3HS HDD 00NA491 2TB 7.2K 12Gbps NL SAS 2.5" G3HS HDD 00NA496 2.5-inch hot-swap HDDs - 6 Gbps NL SAS	ASBB	12
600GB 15K 12Gbps SAS 2.5" G3HS HDD 600GB 15K 12Gbps SAS 2.5" G3HS 512e HDD 900GB 10K 12Gbps SAS 2.5" G3HS HDD 900GB 10K 12Gbps SAS 2.5" G3HS HDD 1.2TB 10K 12Gbps SAS 2.5" G3HS HDD 1.2TB 10K 12Gbps SAS 2.5" G3HS HDD 1.2TB 10K 12Gbps SAS 2.5" G3HS HDD 00NA261 1.8TB 10K 12Gbps SAS 2.5" G3HS 512e HDD 00NA261 1.8TB 10K 12Gbps SAS 2.5" G3HS 512e HDD 00NA271 2.5-inch hot-swap HDDs - 12 Gbps NL SAS 1TB 7.2K 12Gbps NL SAS 2.5" G3HS HDD 00NA491 2TB 7.2K 12Gbps NL SAS 2.5" G3HS HDD 00NA496 2.5-inch hot-swap HDDs - 6 Gbps NL SAS 500GB 7.2K 6Gbps NL SAS 2.5" G3HS HDD 00AJ121	AT8A	12
600GB 15K 12Gbps SAS 2.5" G3HS 512e HDD 00NA231 900GB 10K 12Gbps SAS 2.5" G3HS HDD 00WG695 900GB 10K 12Gbps SAS 2.5" G3HS 512e HDD 00NA251 1.2TB 10K 12Gbps SAS 2.5" G3HS HDD 00WG700 1.2TB 10K 12Gbps SAS 2.5" G3HS 512e HDD 00NA261 1.8TB 10K 12Gbps SAS 2.5" G3HS 512e HDD 00NA271 2.5-inch hot-swap HDDs - 12 Gbps NL SAS 1TB 7.2K 12Gbps NL SAS 2.5" G3HS HDD 00NA491 2TB 7.2K 12Gbps NL SAS 2.5" G3HS HDD 00NA496 2.5-inch hot-swap HDDs - 6 Gbps NL SAS 500GB 7.2K 6Gbps NL SAS 2.5" G3HS HDD 00AJ121	ASBF	12
900GB 10K 12Gbps SAS 2.5" G3HS HDD 00WG695 900GB 10K 12Gbps SAS 2.5" G3HS 512e HDD 00NA251 1.2TB 10K 12Gbps SAS 2.5" G3HS HDD 00WG700 1.2TB 10K 12Gbps SAS 2.5" G3HS 512e HDD 00NA261 1.8TB 10K 12Gbps SAS 2.5" G3HS 512e HDD 00NA271 2.5-inch hot-swap HDDs - 12 Gbps NL SAS 1TB 7.2K 12Gbps NL SAS 2.5" G3HS HDD 00NA491 2TB 7.2K 12Gbps NL SAS 2.5" G3HS HDD 00NA496 2.5-inch hot-swap HDDs - 6 Gbps NL SAS 500GB 7.2K 6Gbps NL SAS 2.5" G3HS HDD 00AJ121	AT85	12
900GB 10K 12Gbps SAS 2.5" G3HS 512e HDD 00NA251 1.2TB 10K 12Gbps SAS 2.5" G3HS HDD 00WG700 1.2TB 10K 12Gbps SAS 2.5" G3HS 512e HDD 00NA261 1.8TB 10K 12Gbps SAS 2.5" G3HS 512e HDD 00NA271 2.5-inch hot-swap HDDs - 12 Gbps NL SAS 1TB 7.2K 12Gbps NL SAS 2.5" G3HS HDD 00NA491 2TB 7.2K 12Gbps NL SAS 2.5" G3HS HDD 00NA496 2.5-inch hot-swap HDDs - 6 Gbps NL SAS 500GB 7.2K 6Gbps NL SAS 2.5" G3HS HDD 00AJ121	ASBD	12
1.2TB 10K 12Gbps SAS 2.5" G3HS HDD 00WG700 1.2TB 10K 12Gbps SAS 2.5" G3HS 512e HDD 00NA261 1.8TB 10K 12Gbps SAS 2.5" G3HS 512e HDD 00NA271 2.5-inch hot-swap HDDs - 12 Gbps NL SAS 00NA491 1TB 7.2K 12Gbps NL SAS 2.5" G3HS HDD 00NA491 2TB 7.2K 12Gbps NL SAS 2.5" G3HS HDD 00NA496 2.5-inch hot-swap HDDs - 6 Gbps NL SAS 500GB 7.2K 6Gbps NL SAS 2.5" G3HS HDD 00AJ121	AT8B	12
1.2TB 10K 12Gbps SAS 2.5" G3HS 512e HDD 00NA261 1.8TB 10K 12Gbps SAS 2.5" G3HS 512e HDD 00NA271 2.5-inch hot-swap HDDs - 12 Gbps NL SAS 1TB 7.2K 12Gbps NL SAS 2.5" G3HS HDD 00NA491 2TB 7.2K 12Gbps NL SAS 2.5" G3HS HDD 00NA496 2.5-inch hot-swap HDDs - 6 Gbps NL SAS 500GB 7.2K 6Gbps NL SAS 2.5" G3HS HDD 00AJ121	ASBH	12
1.8TB 10K 12Gbps SAS 2.5" G3HS 512e HDD 00NA271 2.5-inch hot-swap HDDs - 12 Gbps NL SAS 00NA491 1TB 7.2K 12Gbps NL SAS 2.5" G3HS HDD 00NA491 2TB 7.2K 12Gbps NL SAS 2.5" G3HS HDD 00NA496 2.5-inch hot-swap HDDs - 6 Gbps NL SAS 500GB 7.2K 6Gbps NL SAS 2.5" G3HS HDD 00AJ121	AT8C	12
2.5-inch hot-swap HDDs - 12 Gbps NL SAS 1TB 7.2K 12Gbps NL SAS 2.5" G3HS HDD 00NA491 2TB 7.2K 12Gbps NL SAS 2.5" G3HS HDD 00NA496 2.5-inch hot-swap HDDs - 6 Gbps NL SAS 500GB 7.2K 6Gbps NL SAS 2.5" G3HS HDD 00AJ121	ASBK	12
1TB 7.2K 12Gbps NL SAS 2.5" G3HS HDD 00NA491 2TB 7.2K 12Gbps NL SAS 2.5" G3HS HDD 00NA496 2.5-inch hot-swap HDDs - 6 Gbps NL SAS 500GB 7.2K 6Gbps NL SAS 2.5" G3HS HDD 00AJ121	ASBM	12
2TB 7.2K 12Gbps NL SAS 2.5" G3HS HDD 00NA496 2.5-inch hot-swap HDDs - 6 Gbps NL SAS 500GB 7.2K 6Gbps NL SAS 2.5" G3HS HDD 00AJ121		
2.5-inch hot-swap HDDs - 6 Gbps NL SAS 500GB 7.2K 6Gbps NL SAS 2.5" G3HS HDD 00AJ121	AT7Z	12
500GB 7.2K 6Gbps NL SAS 2.5" G3HS HDD 00AJ121	AT80	12
The state of the s		
2.5-inch hot-swap HDDs - 6 Gbps NL SATA	A4TT	12
500GB 7.2K 6Gbps NL SATA 2.5" G3HS HDD 00AJ136	A4TW	12
1TB 7.2K 6Gbps NL SATA 2.5" G3HS HDD 00AJ141	A4TX	12
2TB 7.2K 6Gbps NL SATA 2.5" G3HS 512e HDD 00NA526	AT81	12
2.5-inch hot-swap SEDs - 12 Gbps SAS		
300GB 10K 12Gbps SAS 2.5" G3HS SED 00WG705	AT8D	12
600GB 10K 12Gbps SAS 2.5" G3HS SED 00WG710	AT8E	12
600GB 10K 12Gbps SAS 2.5" G3HS 512e SED 00NA291	ASBR	12
900GB 10K 12Gbps SAS 2.5" G3HS SED 00WG715	AT8F	12
1.2TB 10K 12Gbps SAS 2.5" G3HS SED 00WG720	AT8G	12
1.2TB 10K 12Gbps SAS 2.5" G3HS 512e SED 00NA301	ASBT	12
2.5-inch hot-swap SSDs - Enterprise 12 Gbps SAS		•
200GB 12G SAS 2.5" MLC G3HS Enterprise SSD 00FN379	AS7C	12
400GB 12G SAS 2.5" MLC G3HS Enterprise SSD 00FN389	AS7E	12
800GB 12G SAS 2.5" MLC G3HS Enterprise SSD 00FN399	AS7G	12
1.6TB 12G SAS 2.5" MLC G3HS Enterprise SSD 00FN409	AS7J	12
2.5-inch hot-swap SSDs - Enterprise Mainstream 12 Gbps SAS		
400GB Enterprise Mainstream 12Gb SAS G3HS 2.5" SSD 00YC460	AT9M	12
800GB Enterprise Mainstream 12Gb SAS G3HS 2.5" SSD 00YC465	AT9N	12
1.6TB Enterprise Mainstream 12Gb SAS G3HS 2.5" SSD 00YC470	AT9P	12
2.5-inch hot-swap SSDs - Enterprise 6 Gbps SAS		•
200GB SAS 2.5" MLC G3HS Enterprise SSD 00AJ207		

Description	Part number	Feature code	Maximum supported
400GB SAS 2.5" MLC G3HS Enterprise SSD	00AJ212	A4UB	12
800GB SAS 2.5" MLC G3HS Enterprise SSD	00AJ217	A4UC	12
2.5-inch hot-swap SSDs - Enterprise Performance 6 Gbps SATA			
Intel S3710 200GB Enterprise Performance SATA G3HS 2.5" SSD	00YC320	AT9C	12
Intel S3710 400GB Enterprise Performance SATA G3HS 2.5" SSD	00YC325	AT9D	12
Intel S3710 800GB Enterprise Performance SATA G3HS 2.5" SSD	00YC330	AT9E	12
2.5-inch hot-swap SSDs - Enterprise Entry 6 Gbps SATA			
120GB Enterprise Entry SATA G3HS 2.5" SSD	00YC385	AT8R	12
240GB Enterprise Entry SATA G3HS 2.5" SSD	00YC390	AT8S	12
480GB Enterprise Entry SATA G3HS 2.5" SSD	00YC395	AT8T	12
960GB Enterprise Entry SATA G3HS 2.5" SSD	00YC400	AT8U	12
Intel S3510 120GB Enterprise Entry SATA G3HS 2.5" SSD	00WG620	AT93	12
Intel S3510 240GB Enterprise Entry SATA G3HS 2.5" SSD	00WG625	AT94	12
Intel S3510 480GB Enterprise Entry SATA G3HS 2.5" SSD	00WG630	AT95	12
Intel S3510 800GB Enterprise Entry SATA G3HS 2.5" SSD	00WG635	AT96	12
2.5-inch hot-swap SSDs - Enterprise Value 6 Gbps SATA			
120GB SATA 2.5" MLC G3HS Enterprise Value SSD	00AJ395	A577	12
240GB SATA 2.5" MLC G3HS Enterprise Value SSD	00AJ400	A578	12
480GB SATA 2.5" MLC G3HS Enterprise Value SSD	00AJ405	A579	12
800GB SATA 2.5" MLC G3HS Enterprise Value SSD	00AJ410	A57A	12
2.5-inch hot-swap SSDs - Enterprise Capacity 6 Gbps SAS			
3.84TB 6Gb SAS Enterprise Capacity G3HS MLC SSD	00NA671	ASW6	12

Table 15. Internal drive options: 3.5-inch hot-swap drives

Description	Part number	Feature code	Maximum supported
3.5-inch hot-swap HDDs - 12Gbps SAS			
300GB 15K 12Gbps SAS 3.5" G2HS HDD	00WG675	AT87	4
600GB 15K 12Gbps SAS 3.5" G2HS HDD	00WG680	AT88	4
3.5-inch hot-swap HDDs - 12 Gbps NL SAS			
2TB 7.2K 12Gbps NL SAS 3.5" G2HS 512e HDD	00FN188	A5VP	4
4TB 7.2K 12Gbps NL SAS 3.5" G2HS 512e HDD	00FN208	A5VQ	4
6TB 7.2K 12Gbps NL SAS 3.5" G2HS 512e HDD	00FN228	A5VR	4
8TB 7.2K 12Gbps NL SAS 3.5" G2HS 512e HDD	00WH121	ATRS	4
3.5-inch hot-swap HDDs - 6 Gbps NL SAS			
1TB 7.2K 6Gbps NL SAS 3.5" G2HS HDD	90Y8567	A26M	4
2TB 7.2K 6Gbps NL SAS 3.5" G2HS HDD	90Y8572	A2U0	4
3.5-inch hot-swap HDDs - 6 Gbps NL SATA			
500GB 7.2K 6Gbps NL SATA 3.5" G2HS HDD	81Y9786	A22Y	4
1TB 7.2K 6Gbps NL SATA 3.5" G2HS HDD	81Y9790	A22P	4
2TB 7.2K 6Gbps NL SATA 3.5" G2HS HDD	81Y9794	A22T	4
2TB 7.2K 6Gbps NL SATA 3.5" G2HS 512e HDD	00FN113	A5VD	4
4TB 7.2K 6Gbps NL SATA 3.5" G2HS 512e HDD	00FN143	A5VH	4

Description	Part number	Feature code	Maximum supported
6TB 7.2K 6Gbps NL SATA 3.5" G2HS 512e HDD	00FN173	A5VM	4
8TB 7.2K 6Gbps NL SATA 3.5" G2HS 512e HDD	00WH126	ATRT	4
3.5-inch hot-swap SSDs - Enterprise Performance 6 Gbps SATA			
Intel S3710 400GB Enterprise Performance SATA HS 3.5" SSD	00YC340	AT9G	4
Intel S3710 800GB Enterprise Performance SATA HS 3.5" SSD	00YC345	АТ9Н	4
3.5-inch hot-swap SSDs - Enterprise Value 6 Gbps SATA			
120GB SATA 3.5" MLC HS Enterprise Value SSD	00AJ435	A57F	4
480GB SATA 3.5" MLC HS Enterprise Value SSD	00AJ445	A57H	4
3.5-inch hot-swap SSDs - Enterprise Entry 6 Gbps SATA			
960GB Enterprise Entry SATA HS 3.5" SSD	00YC420	AT8Y	4

Optical drives

The System x3550 M5 server supports the optical drive options listed in the following table.

Configuration notes:

- Server models with 10x 2.5-inch drive bays on the front do not support an internal optical drive; a supported external optical drive can be used instead.
- Server models with up to 8x 2.5-inch drive bays require the Front IO cage Standard (00MV367) or Advanced (00MV368) for optical drive support.

Table 16. Optical drives

Description	Part number	Feature code	Maximum supported
Ultraslim 9.5mm SATA DVD-ROM	00AM066	A5KG	1
Ultraslim 9.5mm SATA Multi Burner	00AM067	A5KH	1

Ultraslim 9.5mm SATA DVD-ROM (part number 00AM066) supports the following media and speeds for reading:

- CD-ROM 24X
- CD-DA (DAE) 24X
- CD-R 24X
- CD-RW 24X
- DVD-ROM 8X
- DVD-R 8X
- DVD+R 8X
- DVD-R DL 6X
- DVD+R DL 8X
- DVD-RW 8X
- DVD+RW 8X
- DVD-RAM (4.7 GB) 5X

Ultraslim 9.5mm SATA Multi Burner (part number 00AM067) supports the same media and speeds for reading as DVD-ROM (part number 00AM066). This drive also supports the following media and speeds for writing:

- CD-R 24X
- CD-RW 4X
- High-Speed CD-RW 10X
- Ultra Speed CD-RW 24X
- DVD-R 8X
- DVD+R 8X
- DVD-R DL 6X
- DVD+R DL 6X
- DVD-RW 6X
- DVD+RW 8X
- DVD-RAM 5X

I/O expansion

The System x3550 M5 server supports up to four PCle slots: one on the system planar that is dedicated for an internal storage controller and up to three with different riser cards installed into two riser sockets on the system planar (one riser socket supports the installation of one riser card). The slot form factors are listed:

- Slot 1: PCle 3.0 x16 or ML2; low profile, half-length (not present if the HDD Rear Kit is installed)
- Slot 2: PCle 3.0 x16 or PCle 3.0 x8; low profile or full-height, half-length (PCle 3.0 x16 slot requires the second processor to be installed) (not present if the HDD Rear Kit is installed)
- Slot 3: PCle 3.0 x16 or PCle 3.0 x8; low profile, half-length
- Slot 4: PCle 3.0 x8 (dedicated for an internal RAID controller)

The locations of the PCle slots are shown in the following figure.

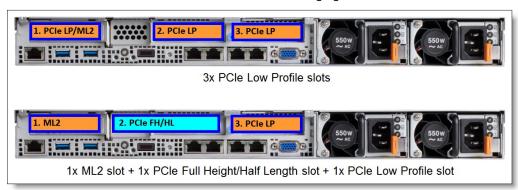


Figure 10. PCIe slot locations

Riser 1 supplies slot 1, and Riser 2 supplies slots 2 and 3. The slots that are available for use depend on the number of riser cards that are installed and whether the second processor is installed:

- One or two processors and no riser cards: Slot 4 is available for use
- One or two processors and one riser card in riser slot 1: Slots 1 and 4 are available for use
- One processor and one PCle x16 riser card in riser slot 2: Slots 3 and 4 are available for use
- One processor and one PCle x8 riser card in riser slot 2: Slots 2, 3 and 4 are available for use
- Two processors and one riser card in riser slot 2: Slots 2, 3 and 4 are available for use
- Two processors and two riser cards: All slots (1, 2, 3, and 4) are available for use

All standard models have one riser card (Riser 1) installed, which provides one low profile PCle x16 Gen 3 slot (riser option part number 00KA061). You can replace or add riser cards with the riser card options that are listed in the following table (or configure these riser cards to be factory-integrated using CTO).

Table 17. PCI riser card options

Description	Part number	Feature code	Maximum supported
Riser 1 (supplies slots 1)			
System x3550 M5 PCle Riser 1 (1x LP x16 CPU0)	00KA061	A5AG	1
System x3550 M5 PCle Riser 1 (1x ML2 x16 CPU0)	00KA063	A5AH	1
Riser 2 (supplies slots 2 and 3)			
System x3550 M5 PCle Riser 2, 1 CPU (2xLP, LP x8 CPU0 + LP x8 CPU0)	00KA062	A5AC	1
System x3550 M5 PCle Riser 2, 1-2 CPU (FHHL x16 CPU1 + LP x16 CPU0)	None*	A5AD	1
System x3550 M5 PCle Riser 2, 1 CPU (FHHL x8 CPU0 +LP x8 CPU0)	None*	A5AE	1
System x3550 M5 PCle Riser 2, 1-2 CPU (LP x16 CPU1 + LP x16 CPU0)	00KA066	A5AF	1

^{*} Only available via CTO or special bid.

Configuration notes:

- The 1 CPU Riser 2 options (feature codes A5AC and A5AE) are supported only in configurations with one processor. If two processors are selected, these options cannot be used.
- If the FHHL x16 Riser 2 option (feature code A5AD) is selected, the x16 Riser 1 option (feature code A5AG) cannot be used.
- If both ML2 Riser 1 (feature code A5AH) and FHHL x8 or x16 Riser 2 option (feature code A5AE or A5AD) are selected, one of the following ML2 network adapters is allowed for selection:
 - Broadcom NetXtreme II ML2 Dual Port 10GbaseT (part number 00D2026)
 - Broadcom NetXtreme II ML2 Dual Port 10GbE SFP+ (part number 00D2028)
 - Emulex VFA5 ML2 Dual Port 10GbE SFP+ Adapter (part number 00D1996)
 - Intel X540 ML2 Dual Port 10GbaseT Adapter (part number 00D1994)
 - Intel I350-T4 ML2 Quad Port GbE Adapter (part number 00D1998)
- If the FHHL x8 or x16 Riser 2 options (feature codes A5AD and A5AE) are selected, the following adapters cannot be used:
 - Mellanox ConnectX-3 Pro ML2 2x40GbE/FDR VPI Adapter (part number 00FP650)
 - Intel X710 ML2 4x10GbE SFP+ Adapter (part number 94Y5200)
- The HDD Rear Kit (00KA058; see Internal storage) is installed in place of the PCle slots 1 and 2; it includes a special riser that provides PCle 3.0 x16 slot 3, and no other riser cards can be used.

Serial ports

The COM Port Bracket, part number 00KA161, is used for mounting the external DB-9 serial port on the rear of the System x3550 M5. This option includes the bracket and the cable. The COM Port option is mounted in place of the PCle slot 3, and only PCle slots 1 and 2 remain available. The following table lists the serial port option.

Table 18. Serial port

Description	Part number	Feature code	Maximum supported
COM Port Bracket	00KA161	A5AN	1

Network adapters

The System x3550 M5 supports four integrated Gigabit Ethernet ports. The integrated network interface controller (NIC) has the following features:

- A Broadcom BCM5719 chip
- Four Gigabit Ethernet ports
- NIC Teaming (load balancing and failover)
- Ethernet features:
 - Compliant with 1 Gb Ethernet IEEE 802.3, 802.3u, and 802.3ab PHY specifications
 - Integrated PHY for 10/100/1000 Mbps for multispeed, full, and half-duplex auto-negotiation
 - Automatic MDI crossover
 - IEEE 802.3x-compliant flow control support
 - IEEE 1588 protocol and 802.1AS time synchronization implementation
 - IEEE802.3az Energy Efficient Ethernet (EEE)
- I/O Virtualization features:
 - I/O Virtualization support for VMware NetQueue and Microsoft virtual machine queue (VMQ)
 - Function Level Reset (FLR)
 - IEEE 802.1q Virtual Local Area Network (VLAN) tagging support
- Stateless offload and performance features:
 - TCP, IP, and User Datagram Protocol (UDP) checksum offload
 - TCP segmentation offload (TCO)
 - Large Send Offload (LSO)
 - Receive Side Scaling (RSS) and Transmit Side Scaling (TSS)
 - Message Signal Interrupt (MSI) and Message Signal Interrupt Extension (MSI-X) support
 - Support for jumbo frames up to 9600 bytes

Optionally, the System x3550 M5 server supports ML2 adapters that are installed in the custom ML2 slot provided by the PCle ML2 riser card (part number 00KA063). This slot supports adapters with either two or four 10 Gb ports or four Gigabit ports and supports direct connectivity to the IMM2.1 service processor for out-of-band systems management.

The following table lists additional supported network adapters.

Table 19. Network adapters

Description	Part number	Feature code	Maximum supported
40 Gb Ethernet - ML2			
Mellanox ConnectX-3 Pro ML2 2x40GbE/FDR VPI Adapter	00FP650	A5RK	1*
10 Gb Ethernet - ML2			
Broadcom NetXtreme II ML2 Dual Port 10GbaseT	00D2026	A40S	1
Broadcom NetXtreme II ML2 Dual Port 10GbE SFP+	00D2028	A40T	1*
Emulex VFA5 ML2 Dual Port 10GbE SFP+ Adapter	00D1996	A40Q	1*
Emulex VFA5.2 ML2 Dual Port 10GbE SFP+ Adapter	00AG560	AT7U	1*
Emulex VFA5 ML2 FCoE/iSCSI License (FoD) (FoD upgrade for 00D1996 and 00AG560 - one for each adapter)	00D8544	A4NZ	1
Intel X540 ML2 Dual Port 10GbaseT Adapter	00D1994	A40P	1
Intel X710 ML2 4x10GbE SFP+ Adapter	94Y5200	AS74	1*
1 Gb Ethernet - ML2			
Intel I350-T4 ML2 Quad Port GbE Adapter	00D1998	A40R	1
40 Gb Ethernet / FDR InfiniBand - PCle Low Profile (supported in Low Profile and Half-High PCle slots)			
Mellanox ConnectX-3 40GbE / FDR IB VPI Adapter	00D9550	A3PN	3*
10 Gb Ethernet - PCle Low Profile (supported in Low Profile and Half-High PCle slots)			
Broadcom NetXtreme 2x10GbE BaseT Adapter	44T1370	A5GZ	3

Description	Part number	Feature code	Maximum supported
Broadcom NetXtreme Dual Port 10GbE SFP+ Adapter	94Y5180	A4Z6	3*
Emulex VFA5 2x10 GbE SFP+ PCle Adapter	00JY820	A5UT	3*
Emulex VFA5.2 2x10 GbE SFP+ PCle Adapter	00AG570	AT7S	3*
Emulex VFA5 FCoE/iSCSI SW for PCle Adapter (FoD) (FoD upgrade for 00JY820 and 00AG570 - one for each adapter)	00JY824	A5UV	3
Emulex VFA5 2x10 GbE SFP+ Adapter and FCoE/iSCSI SW	00JY830	A5UU	3*
Emulex VFA5.2 2x10 GbE SFP+ Adapter and FCoE/iSCSI SW	00AG580	AT7T	3*
Intel X520 Dual Port 10GbE SFP+ Adapter	49Y7960	A2EC	3*
Intel X540-T2 Dual Port 10GBaseT Adapter	49Y7970	A2ED	3
Intel X710-DA2 2x10GbE SFP+ Adapter	01DA900	AU2Y	3*
Mellanox ConnectX-3 10 GbE Adapter	00D9690	АЗРМ	3*
QLogic 8200 Dual Port 10GbE SFP+ VFA	90Y4600	A3MR	3*
QLogic 8200 VFA FCoE/iSCSI License (FoD for 90Y4600 - one per adapter)	00Y5624	A3MT	3
Solarflare SFN5162F 2x10GbE SFP+ Performant Adapter	47C9952	A47H	3*
Solarflare SFN7122F 2x10GbE SFP+ Flareon Ultra	47C9977	A522	3*
1 Gb Ethernet - PCle (supported in Low Profile and Half-High PCle slots)			
Broadcom NetXtreme 2xGbE BaseT Adapter	42C1780	2995	3
Broadcom NetXtreme I Dual Port GbE Adapter	90Y9370	A2V4	3
Broadcom NetXtreme I Quad Port GbE Adapter	90Y9352	A2V3	3
Intel I350-F1 1xGbE Fiber Adapter	00AG500	A56K	3
Intel I350-T2 2xGbE BaseT Adapter	00AG510	A56L	3
Intel I350-T4 4xGbE BaseT Adapter	00AG520	A56M	3
40 GbE QSFP+ transceivers and DAC cables (for 40 GbE QSFP+ adapters)			
Lenovo 40GBASE-SR4 QSFP+ Transceiver	49Y7884	A1DR	Port qty**
Lenovo 1m Passive QSFP+ DAC Cable	49Y7890	A1DP	Port qty**
Lenovo 3m Passive QSFP+ DAC Cable	49Y7891	A1DQ	Port qty**
10 GbE SFP+ transceivers and DAC cables (for 10 GbE SFP+ adapters)			
Lenovo 10GBASE-SR SFP+ Transceiver	46C3447	5053	Port qty**
Brocade 10Gb SFP+ SR Optical Transceiver	49Y4216	0069	Port qty**
QLogic 10Gb SFP+ SR Optical Transceiver	49Y4218	0064	Port qty**
Lenovo 0.5m Passive SFP+ DAC Cable	00D6288	A3RG	Port qty**
Lenovo 1m Passive SFP+ DAC Cable	90Y9427	A1PH	Port qty**
Lenovo 1.5m Passive SFP+ DAC Cable	00AY764	A51N	Port qty**
Lenovo 2m Passive SFP+ DAC Cable	00AY765	A51P	Port qty**
Lenovo 3m Passive SFP+ DAC Cable	90Y9430	A1PJ	Port qty**
Lenovo 5m Passive SFP+ DAC Cable	90Y9433	A1PK	Port qty**
Lenovo 7m Passive SFP+ DAC Cable	00D6151	A3RH	Port qty**

^{*} SFP+ and QSFP+ based adapters require supported transceivers or DAC cables that must be purchased for the adapter (See "40 Gb QSFP+ transceivers and DAC cables" and "10 Gb SFP+ transceivers and DAC cables" in the table above).

Configuration note: If the QLogic 8200 Dual Port 10GbE SFP+ VFA (90Y4600) or Intel X540 ML2 Dual Port 10GbaseT Adapter (00D1994) is used, the additional system fans might be required (see Cooling for details).

For more information, see the list of Product Guides in the Ethernet adapters category: https://lenovopress.com/servers/options/ethernet

^{**} The maximum number of transceivers or cables that are supported per adapter equals the quantity of the adapter ports. All adapter ports must have the same type of transceiver or DAC cable selected.

SAS adapters for external storage

The following table lists SAS RAID controllers and HBAs for external storage attachments that are supported by the System x3550 M5 server.

Table 20. SAS RAID adapters and HBAs for external storage

Description	Part number	Feature code	Maximum supported
12 Gbps SAS RAID adapters - PCle Low Profile (supported in full-high and low profile	slots)		
ServeRAID M5225-2GB SAS/SATA Controller	00AE938	A5ND	3
Feature on Demand (FoD) upgrades for the M5225 (one per server)*			
ServeRAID M5200 Series RAID 6 Upgrade	47C8706	A3Z5	1*
ServeRAID M5200 Series Performance Accelerator	47C8710	A3Z7	1*
ServeRAID M5200 Series SSD Caching Enabler	47C8712	A3Z8	1*
12 Gbps SAS HBAs - PCle Low Profile (supported in full-high and low profile slots)			
N2225 SAS/SATA HBA	00AE912	A5M0	3

^{*} One FoD upgrade for the M5225 activates the feature on all M5200 series controllers (M5210, M5225) installed in a server.

The following table summarizes features of supported HBAs.

Table 21. SAS RAID controller and HBA features and specifications summary (PN = Part number)

Feature	M5225-2GB	N2225
Part number	00AE938	00AE912
Form factor	Low profile	Low profile
Controller chip	LSI SAS3108	LSI SAS3008
Host interface	PCIe 3.0 x8	PCle 3.0 x8
Port interface	12 Gbps SAS	12 Gbps SAS
Number of external ports	8	8
External port connectors	2x Mini-SAS HD (SFF-8644)	2x Mini-SAS HD (SFF-8644)
Drive interface	SAS, SATA	SAS, SATA
Drive type	HDD, SED, SSD	HDD, SSD
Maximum number of devices	240	1024
RAID levels	0/1/10/5/50; Optional 6/60 (PN 47C8706)	None
JBOD mode	No	Yes
Cache	2 GB (included)	None
Cache protection	Flash (included)	None
Performance Accelerator (FastPath)	Optional (PN 47C8710)	None
SSD Caching (CacheCade Pro 2.0)	Optional (PN 47C8712)	None

For more information about the ServeRAID M5225-2GB, see the Lenovo Press Product Guide: http://lenovopress.com/tips1258

For more information about SAS HBAs, see the list of Product Guides in the Host bus adapters category: https://lenovopress.com/servers/options/hba

Fibre Channel host bus adapters

The following table lists Fibre Channel HBAs supported by the System x3550 M5 server.

Table 22. Fibre Channel HBAs

Description	Part number	Feature code	Maximum supported
16 Gb Fibre Channel - PCle Low Profile (supported in Low Profile and Half-High Po	Cle slots)	+	•
Emulex 16Gb FC Dual-port HBA	81Y1662	A2W6	2*
Emulex 16Gb FC Single-port HBA	81Y1655	A2W5	2*
QLogic 16Gb FC Single-port HBA	00Y3337	A3KW	3
QLogic 16Gb FC Dual-port HBA	00Y3341	A3KX	3
8 Gb Fibre Channel - PCle Low Profile (supported in Low Profile and Half-High PC	le slots)		
Emulex 8Gb FC Dual-port HBA	42D0494	3581	3
Emulex 8Gb FC Single-port HBA	42D0485	3580	3
QLogic 8Gb FC Dual-port HBA	42D0510	3579	3
QLogic 8Gb FC Single-port HBA	42D0501	3578	3

^{*} Supported only in the PCIe slots 2 and 3.

For more information, see the list of Product Guides in the Host bus adapters category: https://lenovopress.com/servers/options/hba

Flash storage adapters

The System x3550 M5 server supports the Flash storage adapters listed in the following table.

Table 23. Flash storage adapters (LP = Low Profile PCle adapter, FH = Full-High PCle adapter)

Description	Part number	Feature code	Maximum supported	
Enterprise Performance				
Intel P3700 1.6TB NVMe Enterprise Performance Flash Adapter (LP)	00YA812	AT7L	3	
Intel P3700 2.0TB NVMe Enterprise Performance Flash Adapter (LP)	00YA815	AT7M	3	
Enterprise Mainstream				
io3 1.25TB Enterprise Mainstream Flash Adapter (LP)	00YA800	AT7N	3	
io3 1.6TB Enterprise Mainstream Flash Adapter (LP)	00YA803	AT7P	3	
io3 3.2TB Enterprise Mainstream Flash Adapter (LP)	00YA806	AT7Q	3	
io3 6.4TB Enterprise Mainstream Flash Adapter (FH)	00YA809	AT7R	1*	
Enterprise				
1000GB Enterprise io3 Flash Adapter (LP)	00AE995	ARYP	3	
1300GB Enterprise io3 Flash Adapter (LP)	00AE998	ARYQ	3	
2600GB Enterprise io3 Flash Adapter (LP)	00JY001	ARYR	3	
Enterprise Value				
1250GB Enterprise Value io3 Flash Adapter (LP)	00AE983	ARYK	3	
1600GB Enterprise Value io3 Flash Adapter (LP)	00AE986	ARYL	3	
3200GB Enterprise Value io3 Flash Adapter (LP)	00AE989	ARYM	3	
6400GB Enterprise Value io3 Flash Adapter (FH)	00AE992	ARYN	1*	

^{*} Supported only in the PCle slot 2 and requires the FHHL x16 Riser Card 2 (feature code A5AD) and the second processor or the FHHL x8 Riser Card 2 (feature code A5AE).

Configuration notes:

- The Flash Adapters might require the use of the additional system fans (see Cooling for details).
- Low profile Flash Adapters are supported in low profile and half-high slots; full-high Flash Adapters are supported only in the PCIe slot 2 and require the FHHL x8 or x16 Riser Card 2 (feature code A5AE or A5AD, respectively); FHHL x16 Riser requires the second processor.
- The io3 Flash Adapters cannot be factory installed; they are supported as field-installable options only. The server cannot be shipped with these adapters installed.

For more information, see the list of Product Guides in the Flash storage adapters category: http://lenovopress.com/servers/options/ssdadapter

GPU adapters

The System x3550 M5 server supports graphics processing units (GPUs) listed in the following table.

Table 24. GPU adapters

Description	Part number	Feature code	Maximum supported
NVIDIA Quadro K420	00YL370	ASPN	1
NVIDIA Quadro K600	None*	A3WH	1
NVIDIA Quadro K620	00YL371	ASPP	1

^{*} Available only through CTO or special bid.

Configuration notes:

- The NVIDIA Quadro adapters are full-high adapters that are supported only in the PCle slot 2.
- The FHHL x16 PCle Riser 2 (feature code A5AD) and the second processor are required.
- The maximum memory that can be installed is 1 TB.

Cooling

The System x3550 M5 server supports up to seven system fans that provide dual fan zones cooling with N+1 fan redundancy, and each system fan has two motors.

System x3550 M5 server models with one processor include five system fans, and server models with two processors include seven system fans. Additional system fans are required for models with one processor if any of the following adapters are present in the configuration:

- Intel X540 ML2 Dual Port 10GbaseT Adapter (part number 00D1994)
- QLogic 8200 Dual Port 10GbE SFP+ VFA (part number 90Y4600)
- io3 Enterprise Flash Adapters (part numbers 00AE995, 00AE998, and 00JY001)
- io3 Enterprise Value Flash Adapters (part numbers 00AE983, 00AE986, 00AE989, and 00AE992)
- io3 Enterprise Mainstream Flash Adapters (part numbers 00YA800, 00YA803, 00YA806, and 00YA809)
- P3700 NVMe Enterprise Performance Flash Adapters (part numbers 00YA812 and 00YA815)

The following table lists the additional system fan option for the System x3550 M5. The option contains two additional fans.

Table 25. Additional system fans

	Part number	Feature code	Maximum supported
x3550 M5 Fan Gen 2	00MV373	ATL1	1

Power supplies and cables

The System x3550 M5 server supports up to two redundant power supplies, and is capable of N+N redundancy depending on the configuration. Standard models come with one power supply. The following table lists the power supplies.

Table 26. Power supplies

Description	Part number	Feature code	Maximum supported
System x 550W High Efficiency Platinum AC Power Supply	00KA094	A5AX	2
System x 750W High Efficiency Platinum AC Power Supply	00KA096	A5AY	2
System x 750W High Efficiency Titanium AC Power Supply (200-240V)	00KA097	A5AZ	2
System x 900W High Efficiency Platinum AC Power Supply	00KA098	A5B0	2
System x 900W High Efficiency -48 V DC Power Supply	00MV212	ASPR	2
System x 1500W High Efficiency Platinum AC Power Supply (200-240V)	00MV211	ASPQ	2

General power supply rules are as follows:

- Minimum of one and maximum of two power supplies per system
- If two are installed, power supplies must be identical

Important: The Standalone Solution Configuration Tool (SSCT) and Lenovo Hardware Configurator power supply selection rules allow a subset of possible configurations due to power restrictions. Configurations that cannot be built in SSCT or Hardware Configurator due to power restrictions may still be supported. To verify support and ensure that the right power supply is chosen for optimal performance, you should always validate your server configuration using the latest version of the System x Power Configurator:

https://www.ibm.com/support/entry/portal/docdisplay?Indocid=LNVO-PWRCONF

The System x3550 M5 servers ship standard with or without a power cord (model dependent). A hot-swap power supply option ships standard with one 2.8m, 10A/100-250V, IEC 320-C13 to C14 rack power cable.

Country-specific line cords and rack power cables can be ordered, if needed (see the following table).

Table 27. Power cables

Description	Part number	Feature code
Rack power cables		
1.5m, 10A/100-250V, C13 to IEC 320-C14 Rack Power Cable	39Y7937	6201
2.8m, 10A/100-250V, C13 to IEC 320-C20 Rack Power Cable	39Y7938	6204
4.3m, 10A/100-250V, C13 to IEC 320-C14 Rack Power Cable	39Y7932	6263
Country-specific line cords		
Argentina 10A/250V C13 to IRAM 2073 2.8m line cord	39Y7930	6222
Australia/NZ 10A/250V C13 to AS/NZ 3112 2.8m line cord	39Y7924	6211
Brazil 10A/125V C13 to NBR 6147 2.8m line cord	39Y7929	6223
China 10A/250V C13 to GB 2099.1 2.8m line cord	39Y7928	6210
Denmark 10A/250V C13 to DK2-5a 2.8m line cord	39Y7918	6213
European 10A/230V C13 to CEE7-VII 2.8m line cord	39Y7917	6212
India 10A/250V C13 to IS 6538 2.8m line cord	39Y7927	6269
Israel 10A/250V C13 to SI 32 2.8m line cord	39Y7920	6218
Italy 10A/250V C13 to CEI 23-16 2.8m line cord	39Y7921	6217
Korea 12A/250V C13 to KETI 2.8m line cord	39Y7925	6219
South Africa 10A/250V C13 to SABS 164 2.8m line cord	39Y7922	6214

Description	Part number	Feature code
Switzerland 10A/250V C13 to SEV 1011-S24507 2.8m line cord	39Y7919	6216
Taiwan 10A/250V C13 to CNS 10917-3 2.8m line cord	00CG265	6317
Taiwan 15A/125V C13 to CNS 10917-3 2.8m line cord	00CG267	6386
United Kingdom 10A/250V C13 to BS 1363/A 2.8m line cord	39Y7923	6215
United States 10A/125V C13 to NEMA 5-15P 4.3m line cord	39Y7931	6207
United States 10A/250V C13 to NEMA 6-15P 2.8m line cord	46M2592	A1RF

Integrated virtualization

The System x3550 M5 server supports VMware ESXi installed on a USB memory key or one or two SD cards in the SD Media Adapter. The USB memory key is installed in a USB socket inside the server. The SD Media Adapter is installed in a dedicated slot inside the server.

When only one SD card is installed in the SD Media Adapter, you can create up to 16 volumes, each of which is presented to UEFI as a bootable device. When two SD Media cards are inserted, volumes can be mirrored (RAID 1) across both cards, up to a total of eight mirrored volumes. The RAID functionality is handled internally by the SD Media Adapter.

The following table lists virtualization options.

Table 28. Virtualization options

Description	Part number	Feature code	Maximum supported
USB memory key			
USB Memory Key for VMware ESXi 5.1 Update 2	00ML233	ASN6	1
USB Memory Key for VMware ESXi 5.5 Update 2	00ML235	ASN7	1
USB Memory Key 4G for VMware ESXi 6.0 Update 1A	00WH138	ATRL	1
Blank USB Memory Key 4G SLC for VMware ESXi Downloads	00WH140	ATRM	1
Blank USB Memory Key for VMware ESXi Downloads	41Y8298	A2G0	1
SD Media Adapter and SD cards			
SD Media Adapter (Option 00ML706 includes 2 blank 32GB SD cards)	00ML706*	A5TJ	1
Blank SD Media	00ML700	AS2V	2
RAID Adapter for SD Media w/ VMware ESXi 5.1 U2 (1 SD Media)	None**	ASCG	1
RAID Adapter for SD Media w/ VMware ESXi 5.1 U2 (2 SD Media, RAIDed)	None**	AS4B	1
RAID Adapter for SD Media w/ VMware ESXi 5.5 U2 (1 SD Media)	None**	ASCH	1
RAID Adapter for SD Media w/ VMware ESXi 5.5 U2 (2 SD Media, RAIDed)	None**	AS4C	1
RAID Adapter for SD Media w/VMware ESXi 6.0 U1A (1 SD Media)	None**	ATSA	1
RAID Adapter for SD Media w/VMware ESXi 6.0 U1A (2 SD Media, RAIDed)	None**	ATS9	1

^{*} Option 00ML706 includes two 32 GB SD cards; however, for CTO orders, feature code A5TJ does not include SD media and the 32 GB cards and VMware vSphere preload must be selected separately.

^{**} CTO only.

Operating systems

The System x3550 M5 server supports the following operating systems:

- · Microsoft:
 - Microsoft Windows Server 2012 R2
 - Microsoft Windows Server 2012
- · Red Hat:
 - Red Hat Enterprise Linux 7.2
 - Red Hat Enterprise Linux 6.7 Server x64 Edition
- SUSE:
 - SUSE Linux Enterprise Server 12 SP1
 - SUSE Linux Enterprise Server with Xen 12 SP1
 - SUSE Linux Enterprise Server 11 for AMD64/EM64T SP4
 - SUSE Linux Enterprise Server 11 with Xen for AMD64/EM64T SP4
- VMware:
 - VMware vSphere 6.0 (ESXi) 6.0 Update 2
 - VMware vSphere 5.5 (ESXi) Update 3

See the ServerProven® website for the latest information about the specific versions and service levels supported and any other prerequisites:

http://www.lenovo.com/us/en/serverproven/

Systems management

The System x3550 M5 supports the following systems management tools:

- Integrated Management Module 2.1
- Light path diagnostics
- Lenovo ToolsCenter
- Lenovo XClarity Administrator
- Lenovo XClarity Energy Manager

Integrated Management Module 2.1

The System x3550 M5 server contains Integrated Management Module II (IMM2.1), which provides advanced service-processor control, monitoring, and an alerting function. If an environmental condition exceeds a threshold or if a system component fails, the IMM2.1 lights LEDs to help you diagnose the problem, records the error in the event log, and alerts you to the problem. Optionally, the IMM2.1 also provides a virtual presence capability for remote server management capabilities.

The IMM2.1 provides remote server management through industry-standard interfaces:

- Intelligent Platform Management Interface (IPMI) Version 2.0
- Simple Network Management Protocol (SNMP) Version 3
- Common Information Model (CIM)
- · Web browser

The optional Integrated Management Module Advanced Upgrade is required to enable the remote presence and blue-screen capture features. The remote presence feature provides the following functions:

- Remotely viewing video with graphics resolutions up to 1600x1200 at 75 Hz with up to 23 bits per pixel
- · Remotely accessing the server using the keyboard and mouse from a remote client
- Mapping the CD or DVD drive, diskette drive, and USB flash drive on a remote client, and mapping ISO and diskette image files as virtual drives that are available for use by the server
- Uploading a diskette image to the IMM memory and mapping it to the server as a virtual drive

The blue-screen capture feature captures the video display contents before the IMM2.1 restarts the server when the IMM2.1 detects an operating system hang condition. A system administrator can use the blue-screen capture to assist in determining the cause of the hang condition.

The following table lists the remote management option.

Table 29. Remote management option

Description	Part number	Feature code	Maximum supported
Integrated Management Module Advanced Upgrade	90Y3901	A1ML	1

Light path diagnostics

All System x3550 M5 server models include basic light path diagnostics, which provides the system LEDs on the front of the server (see Components and connectors) and the LEDs near the monitored components (for example, the DIMM error LED on the system board).

Models with 4x or 8x 2.5-inch drive bays support an optional next-gen light path LCD display panel. The LCD display enables you to have quick access to system status, firmware, network, and health information.

Models with 4x 3.5-inch or 10x 2.5-inch front drive bays do not support an LCD display panel.

The LCD panel can be configured via CTO or is included in the Front IO cage Advanced (see the following table).

Table 30. Light path diagnostics options

Description	Part number	Feature code	Maximum supported
System x3550 M5 front IO cage Advanced	00MV368*	ATLK**	1
System x Advanced LCD Light Path Kit	None**	ATYV	1

^{*} The option part number for the front IO cage Advanced (00MV368) includes the LCD panel.

Lenovo ToolsCenter

Lenovo offers the following ToolsCenter software tools that can help you set up, use, and maintain the server at no additional cost:

- Lenovo ToolsCenter Suite
 - The ToolsCenter Suite tool is a consolidation of server management tools that helps simplify the management of System x servers. It provides functions to collect full system health information (including health status), configure system setting, update system firmware and drivers, and FoD mass activation key management for multiple endpoints.
- Lenovo ServerGuide
 - The ServerGuide tool simplifies the process of configuring RAID and installing supported Microsoft Windows Server operating systems and device drivers on a System x server.
- Lenovo UpdateXpress System Packs
 - The UpdateXpress System Packs (UXSPs) are integration-tested bundles that enable you to maintain your server firmware and device drivers up-to-date and help you avoid unnecessary server outages.
- Lenovo Dynamic System Analysis
 The Dynamic System Analysis (DSA) pre-boot or standalone diagnostics software speeds up troubleshooting tasks to reduce service time.

For more information and downloads, visit the ToolsCenter web page:

https://www-947.ibm.com/support/entry/myportal/docdisplay?Indocid=LNVO-CENTER

^{**} If configured via CTO, the LCD panel (feature code ATYV) is NOT included in the front IO cage Advanced (feature code ATLK); both front IO cage Advanced (feature code ATLK) and LCD Light Path Kit (feature code ATYV) must be selected.

Lenovo XClarity Administrator

Lenovo XClarity is a centralized systems management solution that helps administrators deliver infrastructure faster. This solution integrates easily with Lenovo x86 rack servers, Flex System, and RackSwitch switches, providing automated agent-less discovery, monitoring, firmware updates, configuration management, and bare metal deployment of operating systems and hypervisors across multiple systems.

Lenovo XClarity is an optional software component for the System x3550 M5 that is licensed on a per managed server basis, that is, each managed server requires a license.

The following table lists the geo-specific Lenovo XClarity software license options.

Table 31. Lenovo XClarity software options

Description	Part number (NA, AP, Japan)*	Part number (EMEA, LA)**	Quantity
Lenovo XClarity Administrator			
Lenovo XClarity Administrator, per Mngd Server w/1 Yr SW S&S	00JY340	00JY346	1
Lenovo XClarity Administrator, per Mngd Server w/3 Yr SW S&S	00JY341	00JY347	1
Lenovo XClarity Administrator, per Mngd Server w/5 Yr SW S&S	00JY342	00JY348	1
Lenovo XClarity Pro			
Lenovo XClarity Pro, per Mngd Server w/1 Yr SW S&S	00MT201	00MT207	1
Lenovo XClarity Pro, per Mngd Server w/3 Yr SW S&S	00MT202	00MT208	1
Lenovo XClarity Pro, per Mngd Server w/5 Yr SW S&S	00MT203	00MT209	1

^{*} NA = North America; AP = Asia Pacific

Lenovo XClarity Administrator offers the following features:

- Auto-discovery and monitoring of Lenovo x86 servers, RackSwitch switches, and Flex System chassis
- Firmware updates and compliance enforcement
- Pattern-based configuration management that allows to define configurations once and apply repeatedly without errors when deploying new servers or redeploying existing servers without disrupting the fabric
- Bare metal deployment of operating systems and hypervisors to streamline infrastructure provisioning
- · External alerts and notifications via SNMP traps, syslog remote logging, and e-mail
- · Secure connections to managed endpoints
- NIST 800-131A or FIPS 140-2 compliant cryptographic standards between the management solution and managed endpoints
- Integration into existing higher level management systems such as cloud automation and orchestration tools through REST APIs, providing extensive external visibility and control over hardware resources
- An intuitive, easy-to-use GUI
- · Scripting with Windows PowerShell, providing command-line visibility and control over hardware resources

Lenovo XClarity Pro includes Lenovo XClarity Administrator and two software plug-in modules:

- · Lenovo XClarity Integrator for Microsoft System Center
- Lenovo XClarity Integrator for VMware vCenter

Lenovo XClarity Pro delivers all the features of Lenovo XClarity Administrator, while also allowing administrators to manage physical infrastructure from leading external virtualization management software tools from Microsoft and VMware.

^{**} EMEA = Europe, Middle East, Africa; LA = Latin America

Lenovo XClarity Pro offers the following additional features:

- Ability to discover, manage, and monitor Lenovo server hardware from VMware vCenter or Microsoft System Center
- Deployment of firmware updates and configuration patterns to System x M5 and X6 rack servers and Flex System from the virtualization management tool
- Non-disruptive server maintenance in clustered environments that reduces workload downtime by dynamically migrating workloads from affected hosts during rolling server updates or reboots
- Greater service level uptime and assurance in clustered environments during unplanned hardware events by dynamically triggering workload migration from impacted hosts when impending hardware failures are predicted

For more information, refer to the Lenovo XClarity Administrator Product Guide: http://lenovopress.com/tips1200

Lenovo XClarity Energy Manager

Lenovo XClarity Energy Manager provides a stand-alone, web-based agent-less power management console that provides real time data and enables you to observe, plan and manage power and cooling for Lenovo System x and ThinkServer x86 servers. Using built-in intelligence, it identifies server power consumption trends and ideal power settings and performs cooling analysis so that you can define and optimize power-saving policies.

Lenovo XClarity Energy Manager offers the following capabilities:

- Reports vital server information, such as power, temperature and resource utilization
- Monitors inlet temperature to locate hot spots, reducing the risk of data or device damage
- Provides finely-grained controls to limit platform power in compliance with IT policy
- Generates alerts when a user-defined threshold is reached

Lenovo XClarity Energy Manager is an optional software component for the System x3550 M5 that is licensed on a per managed node basis, that is, each managed server requires a license.

The following table lists the geo-specific Lenovo XClarity Energy Manager software license options.

Table 32. Lenovo XClarity Energy Manager software options

Description	Part number (NA, AP, Japan)*	Part number (EMEA, LA)**	Quantity
Lenovo XClarity Energy Manager, 1 Node w/ 1 Yr S&S	01DA225	01DA228	1
Lenovo XClarity Energy Manager, 5 Nodes w/ 1 Yr S&S	01DA226	01DA229	1
Lenovo XClarity Energy Manager, 50 Nodes w/ 1 Yr S&S	01DA227	01DA230	1

^{*} NA = North America; AP = Asia Pacific

^{**} EMEA = Europe, Middle East, Africa; LA = Latin America

Rack installation

The following table lists the rack installation options that are available for the System x3550 M5 server.

Table 33. Rack installation options

Description	Part number	Feature code	Maximum supported
4-post rail kits (distance between the front and rear mounting flanges; mounting hole	types)	ļ	
System x3550 M5 Non-ball Bearing Slide (617 mm - 812 mm; round/square)	00MV369	ATL0	1
System x3550 M5 Slide Kit G4 (617 mm - 812 mm; round/square)	00KA606	A5AK	1
System x Gen-II Universal Slides Kit (617 mm - 812 mm; threaded/round/square)	00KA500	A5FW	1
System x M5 Custom Rail Kit (595 mm - 746 mm; round/square; no CMA support)	00MW239	ATLQ	1
Cable management arm (CMA)			
System x Enterprise 1U Cable Management Arm (CMA)	00KA607	A5AL	1
Lockable front bezel			
System x3550 M5 Security Bezel	00KA162	A5AP	1

Note: The System x3550 M5 Non-ball Bearing Slide, part number 00MV369, is included with the standard models that are listed in Table 2 and TopSeller models that are listed in Table 3.

Physical specifications

The System x3550 M5 server has the following dimensions and weight (approximate):

- Height: 43 mm (1.7 in)
- Width: 434 mm (17.1 in)
- Depth: 734 mm (28.9 in)
- Weight:
 - Minimum configuration: 13.8 kg (30.4 lb)
 - Maximum configuration: 19.3 kg (42.5 lb)

Operating environment

The System x3550 M5 server is supported in the following environment:

- Air temperature:
 - Server on: 5 °C to 40 °C (41 °F to 104 °F); altitude: 0 to 950 m (3,117 ft); decrease the maximum system temperature by 1 °C for every 175-m increase in altitude above 950 m.
 - Server off: 5 °C to 45 °C (41 °F to 113 °F)
 - Maximum altitude: 3,050 m (10,000 ft), 5 °C to 28 °C (41 °F to 82 °F)
 - Shipment: -40 °C to +60 °C (-40 °F to 140 °F) at up to 10,700 m (35,105 ft)
- Humidity:
 - Server on: 8% to 85%, maximum dew point 24 °C, maximum rate of change 5 °C/hr
 - Server off: 8% to 85%, maximum dew point 27 °C
- Design to ASHRAE Class A3, ambient of 40 °C (104 °F), with relaxed support:
 - Supports cloud-like workload with no performance degradation acceptable (Turbo-Off).
 - Under no circumstance can any combination of worst case workload and configuration result in system shutdown or design exposure at 40 °C.
- Electrical:
 - Models with 1500 W AC Platinum power supplies:
 - 200 240 (nominal) V ac; 50 Hz or 60 Hz; 8.35 A
 - Input kilovolt-amperes (kVA) (approximately):
 - Minimum configuration: 0.14 kVA
 - Maximum configuration: 1.967 kVA

- Models with 900 W AC Platinum power supplies:
 - 100 to 127 (nominal) V ac; 50 Hz or 60 Hz; 10.3 A
 - 200 to 240 (nominal) V ac; 50 Hz or 60 Hz; 5.0 A
 - Input kilovolt-amperes (kVA) (approximately):
 - Minimum configuration: 0.14 kVA
 - Maximum configuration: 1.194 kVA
- Models with 750 W Platinum AC power supplies:
 - 100 to 127 (nominal) V ac; 50 Hz or 60 Hz; 8.6 A
 200 to 240 (nominal) V ac; 50 Hz or 60 Hz; 4.2 A
 - Input kilovolt-amperes (kVA) (approximately):
 - Minimum configuration: 0.14 kVA
 - Maximum configuration: 1.015 kVA
- Models with 750 W Titanium AC power supplies:
 - 200 to 240 (nominal) V ac; 50 Hz or 60 Hz; 4.2 A
 - Input kilovolt-amperes (kVA) (approximately):
 - Minimum configuration: 0.14 kVA
 - Maximum configuration: 0.965 kVA
- Models with 550 W AC power supplies:
 - 100 to 127 (nominal) V ac: 50 Hz or 60 Hz: 6.5 A
 - 200 to 240 (nominal) V ac; 50 Hz or 60 Hz; 3.3 A
 - Input kilovolt-amperes (kVA) (approximately):
 - Minimum configuration: 0.14 kVA
 - Maximum configuration: 0.732 kVA
- Models with -48Vdc 900 W power supplies:
 - -48 -60 (nominal) V dc; 25.8 A
 - Input kilovolt-amperes (kVA) (approximately):
 - Minimum configuration: 0.14 kVA
 - Maximum configuration: 1.237 kVA
- BTU output:
 - Minimum configuration: 461 Btu/hr (135 watts)
 - Maximum configuration: 6667 Btu/hr (1954 watts)
- Noise level:
 - 6.6 bels (operating)
 - o 6.4 bels (idle)

Warranty

The System x3550 M5 has a three-year warranty with 24x7 standard call center support and 9x5 Next Business Day onsite coverage. Also available are Lenovo Services warranty maintenance upgrades and post-warranty maintenance agreements, with a well-defined scope of services, including service hours, response time, term of service, and service agreement terms and conditions.

Lenovo warranty service upgrade offerings are country-specific. Not all warranty service upgrades are available in every country. For more information about Lenovo warranty service upgrade offerings that are available in your country, visit the Lenovo Services website:

https://www-304.ibm.com/sales/gss/download/spst/servicepac

The following table explains warranty service definitions in more detail.

Table 34. Warranty service definitions

Term	Description
On-site service	A service technician will arrive at the client's location for equipment service.
24x7x2 hour	A service technician is scheduled to arrive at the client's location within two hours after remote problem determination is completed. Lenovo provides service around the clock, every day, including Lenovo holidays.

Term	Description
24x7x4 hour	A service technician is scheduled to arrive at the client's location within four hours after remote problem determination is completed. Lenovo provides service around the clock, every day, including Lenovo holidays.
9x5x4 hour	A service technician is scheduled to arrive at the client's location within four business hours after remote problem determination is completed. Lenovo provides service 8:00 am - 5:00 pm in the client's local time zone, Monday-Friday, excluding Lenovo holidays. For example, if a customer reports an incident at 3:00 pm on Friday, the technician will arrive by 10:00 am the following Monday.
9x5 next business day	A service technician is scheduled to arrive at the client's location on the business day after remote problem determination is completed. Lenovo provides service 8:00 am - 5:00 pm in the client's local time zone, Monday - Friday, excluding Lenovo holidays. Calls received after 4:00 pm local time require an extra business day for service dispatch. Next business day service is not guaranteed.
Committed Repair	Problems receive priority handling so that repairs are completed within the committed time of 6, 8, or 24 hours. Lenovo provides service 24 hours/day, every day, including Lenovo holidays.

The following Lenovo warranty service upgrades are available:

- Warranty and maintenance service upgrades:
 - Three, four, or five years of 9x5 or 24x7 service coverage
 - Onsite response from next business day to 2 or 4 hours
 - Committed repair service
 - Warranty extension of up to 5 years
 - · Post warranty extensions
- Committed Repair Service

Committed Repair Services enhances the level of Warranty Service Upgrade or Post Warranty/Maintenance Service offering associated with the selected systems. Offerings vary and are available in select countries.

- Priority handling to meet defined time frames to restore the failing machine to good working condition
- Committed repair service levels are measured within the following coverage hours:
 - 24x7x6: Service performed 24 hours per day, 7 days per week, within 6 hours
 - 24x7x8: Service performed 24 hours per day, 7 days per week, within 8 hours
 - 24x7x24: Service performed 24 hours per day, 7 days per week, within 24 hours

· Hard Drive Retention

Lenovo's Hard Drive Retention service is a multi-drive hard drive retention offering that ensures your data is always under your control, regardless of the number of hard drives that are installed in your Lenovo server. In the unlikely event of a hard drive failure, you retain possession of your hard drive while Lenovo replaces the failed drive part. Your data stays safely on your premises, in your hands. The Hard Drive Retention service can be purchased in convenient bundles with our warranty upgrades and extensions.

• Microcode Support

Keeping microcode current helps prevent hardware failures and security exposure. There are two levels of service: analysis of the installed base and analysis and update where required. Offerings vary by country and can be bundled with other warranty upgrades and extensions.

• Remote Technical Support Services (RTS)

RTS provides comprehensive technical call center support for covered servers, storage, operating systems, and applications. Providing a single source for support of hardware and software issues, RTS can reduce problem resolution time, decreasing the cost to address technical problems and increasing uptime.

Offerings are available for Windows, Linux, IBM Systems Director, VMware, Microsoft business applications, and Lenovo System x storage devices, and IBM OEM storage devices.

Regulatory compliance

The server conforms to the following regulations:

- FCC Verified to comply with Part 15 of the FCC Rules, Class A
- Canada ICES-003, issue 5, Class A
- UL/IEC 60950-1
- CSA C22.2 No. 60950-1
- NOM-019
- Argentina IEC60950-1
- Japan VCCI, Class A
- Australia/New Zealand AS/NZS CISPR 22, Class A; AS/NZS 60950.1
- China CCC GB4943.1, GB9254 Class A, GB17625.1
- Taiwan BSMI CNS13438, Class A; CNS14336-1
- Korea KN22, Class A; KN24
- Russia, Belorussia and Kazakhstan, TR CU 020/2011 (for EMC) and TR CU 004/2011 (for safety)
- IEC 60950-1 (CB Certificate and CB Test Report)
- CE Mark (EN55022 Class A, EN60950-1, EN55024, EN61000-3-2, EN61000-3-3)
- CISPR 22, Class A
- TUV-GS (EN60950-1/IEC60950-1,EK1-ITB2000)
- RoHS Directive

External drive enclosures

The following table lists the external drive enclosures that are offered by Lenovo that can be used with the System x3550 M5 for storage expansion.

Table 35. External drive enclosures

Description	Part number
Lenovo Storage E1012 LFF Disk Expansion Single SAS IO Module, Rail Kit, 9x5 NBD	64111B1
Lenovo Storage E1012 LFF Disk Expansion Dual SAS IO Module, Rail Kit, 9x5 NBD	64111B2
Lenovo Storage E1024 SFF Disk Expansion Single SAS IO Module, Rail Kit, 9x5 NBD	64111B3
Lenovo Storage E1024 SFF Disk Expansion Dual SAS IO Module, Rail Kit, 9x5 NBD	64111B4

For details about supported drives and cables for the Lenovo Storage E1012 and E1024, see the Lenovo Press Product Guide:

http://lenovopress.com/lp0043

External storage systems

The following table lists the external storage systems that are offered by Lenovo that can be used in System x3550 M5 solutions.

Table 36. External storage systems

Description	Part number
Lenovo N Series	·
Lenovo Storage N3310	70FX / 70FY*
Lenovo Storage N4610	70G0 / 70G1*
Lenovo Storage S2200	·
Lenovo Storage S2200 LFF Chassis SAS Single Controller, Rack Kit, 9x5NBD	64112B1
Lenovo Storage S2200 LFF Chassis SAS Dual Controller, Rack Kit, 9x5NBD	64112B2
Lenovo Storage S2200 LFF Chassis FC/iSCSI Single Controller, Rack Kit, 9x5NBD	64114B1
Lenovo Storage S2200 LFF Chassis FC/iSCSI Dual Controller, Rack Kit, 9x5NBD	64114B2
Lenovo Storage S2200 SFF Chassis SAS Single Controller, Rack Kit, 9x5NBD	64112B3
Lenovo Storage S2200 SFF Chassis SAS Dual Controller, Rack Kit, 9x5NBD	64112B4
Lenovo Storage S2200 SFF Chassis FC/iSCSI Single Controller, Rack Kit, 9x5NBD	64114B3
Lenovo Storage S2200 SFF Chassis FC/iSCSI Dual Controller, Rack Kit, 9x5NBD	64114B4
Lenovo Storage S3200	·
Lenovo Storage S3200 LFF Chassis SAS Single Controller, Rack Kit, 9x5NBD	64113B1
Lenovo Storage S3200 LFF Chassis SAS Dual Controller, Rack Kit, 9x5NBD	64113B2
Lenovo Storage S3200 LFF Chassis FC/iSCSI Single Controller, Rack Kit, 9x5NBD	64116B1
Lenovo Storage S3200 LFF Chassis FC/iSCSI Dual Controller, Rack Kit, 9x5NBD	64116B2
Lenovo Storage S3200 SFF Chassis SAS Single Controller, Rack Kit, 9x5NBD	64113B3
Lenovo Storage S3200 SFF Chassis SAS Dual Controller, Rack Kit, 9x5NBD	64113B4
Lenovo Storage S3200 SFF Chassis FC/iSCSI Single Controller, Rack Kit, 9x5NBD	64116B3
Lenovo Storage S3200 SFF Chassis FC/iSCSI Dual Controller, Rack Kit, 9x5NBD	64116B4
IBM Storwize	<u> </u>
IBM Storwize V3500 3.5-inch Dual Control Storage Controller Unit	6096CU2
IBM Storwize V3500 2.5-inch Dual Control Storage Controller Unit	6096CU3
IBM Storwize V3700 3.5-inch Storage Controller Unit	6099L2C
IBM Storwize V3700 2.5-inch Storage Controller Unit	6099S2C
IBM Storwize V3700 2.5-inch DC Storage Controller Unit	6099T2C
IBM Storwize V5000 LFF Control Enclosure	6194L2C
IBM Storwize V5000 SFF Control Enclosure	6194S2C
IBM Storwize V7000 2.5-inch Storage Controller Unit	6195SC5

^{*} Machine Type; see the respective Product Guide in the NAS Storage category (http://lenovopress.com/storage/nas) for models.

For more information, see the list of Product Guides in the following categories:

- Lenovo N Series storage: http://lenovopress.com/storage/nas
- Lenovo S Series storage: http://lenovopress.com/storage/san/lenovo
- IBM storage: http://lenovopress.com/storage/san/ibm

External backup units

The following table lists the external backup options that are offered by Lenovo that can be used with the System x3550 M5 in backup solutions.

Table 37. External backup options

Description	Part number	
External RDX USB drives		
RDX External USB 3.0 Dock with 320GB Cartridge	362532Y	
RDX External USB 3.0 Dock with 500GB Cartridge	362550Y	
RDX External USB 3.0 Dock with 1TB Cartridge	36251TY	
External SAS tape backup drives		
IBM TS2250 Tape Drive Model H5S	6160S5E	
IBM TS2260 Tape Drive Model H6S	6160S6E	
IBM TS2270 Tape Drive Model H7S	6160S7E	
External SAS tape backup autoloaders		
IBM TS2900 Tape Autoloader w/LTO5 HH SAS	6171S5R	
IBM TS2900 Tape Autoloader w/LTO6 HH SAS	6171S6R	
IBM TS2900 Tape Autoloader w/LTO7 HH SAS	6171S7R	
External tape backup libraries		
IBM TS3100 Tape Library Model L2U	61732UL	
IBM TS3200 Tape Library Model L4U	61734UL	
Fibre Channel backup drives for TS3100 and TS3200 Tape Libraries		
6173 LTO Ultrium 5 Fibre Channel Drive	00NA107	
6173 LTO Ultrium 5 Half High Fibre Drive Sled	00NA113	
6173 LTO Ultrium 6 Fibre Channel Drive	00NA115	
6173 LTO Ultrium 6 Half High Fibre Drive Sled	00NA119	
6173 LTO Ultrium 7 Fibre Channel Drive	00WF765	
6173 LTO Ultrium 7 Half High Fibre Drive Sled	00WF769	
SAS backup drives for TS3100 and TS3200 Tape Libraries		
6173 LTO Ultrium 5 SAS Drive Sled	00NA109	
6173 LTO Ultrium 5 Half High SAS Drive Sled	00NA111	
6173 LTO Ultrium 6 Half High SAS Drive Sled	00NA117	
6173 LTO Ultrium 7 Half High SAS Drive Sled	00WF767	

For more information, see the list of Product Guides in the Backup units category: https://lenovopress.com/servers/options/backup

Top-of-rack Ethernet switches

The following table lists the top-of-rack Ethernet switches that are offered by Lenovo that can be used with the System x3550 M5 in network connectivity solutions.

Table 38. Top-of-rack switches

Description	Part number	
1 Gb Ethernet top-of-rack switches		
Lenovo RackSwitch G7028 (Rear to Front)	7159BAX	
Lenovo RackSwitch G7052 (Rear to Front)	7159CAX	
Lenovo RackSwitch G8052 (Rear to Front)	7159G52	
10 Gb Ethernet top-of-rack switches		
Lenovo RackSwitch G8124E (Rear to Front)	7159BR6	
Lenovo RackSwitch G8264 (Rear to Front)	7159G64	
Lenovo RackSwitch G8264CS (Rear to Front)	7159DRX	
Lenovo RackSwitch G8272 (Rear to Front)	7159CRW	
Lenovo RackSwitch G8296 (Rear to Front)	7159GR6	
40 Gb Ethernet top-of-rack switches		
Lenovo RackSwitch G8332 (Rear to Front)	7159BRX	

For more information, see the list of Product Guides in the Top-of-rack switches category: http://lenovopress.com/servers/options/switches

Fibre Channel SAN switches

The following table lists the Fibre Channel SAN switches that are offered by Lenovo that can be used with the System x3550 M5 in FC SAN storage connectivity solutions.

Table 39. Fibre Channel SAN switches

Description	Part number	
8 Gb Fibre Channel		
Brocade 300 FC SAN Switch	3873AR1	
Lenovo B300, 8 ports activated w/ 8Gb SWL SFPs, 1 PS, Rail Kit	3873AR3	
Lenovo B6505, 12 ports activated w/ 8Gb SWL SFPs, 1 PS, Rail Kit	3873AR4	
Lenovo B6510, 24 ports activated w/ 8Gb SWL SFPs, 2 PS, Rail Kit	3873BR2	
16 Gb Fibre Channel		
Brocade 6505 FC SAN Switch	3873AR2	
Brocade 6510 FC SAN Switch	3873BR1	
Lenovo B6505, 12 ports activated w/ 16Gb SWL SFPs, 1 PS, Rail Kit	3873AR5	
Lenovo B6510, 24 ports activated w/ 16Gb SWL SFPs, 2 PS, Rail Kit	3873BR3	

For more information, see the list of Product Guides in the Rack SAN Switches category: http://lenovopress.com/storage/switches/rack

Rack cabinets

The following table lists the rack cabinets that are offered by Lenovo that can be used in System x3550 M5 solutions.

Table 40. Rack cabinets

Description	Part number
11U Rack Office Enablement Kit	201886X
25U S2 Standard Rack	93072RX
25U Static S2 Standard Rack	93072PX
42U S2 Standard Rack	93074RX
42U 1100mm Enterprise V2 Dynamic Rack	93634PX
42U 1100mm Enterprise V2 Dynamic Expansion Rack	93634EX
42U 1200mm Deep Dynamic Rack	93604PX
42U 1200mm Deep Static Rack	93614PX
42U Enterprise Rack	93084PX
42U Enterprise Expansion Rack	93084EX

For more information, see the list of Product Guides in the Rack cabinets category: https://lenovopress.com/servers/options/racks

KVM switches and consoles

The following table lists the KVM switches and consoles that are offered by Lenovo that can be used in System x3550 M5 solutions.

Table 41. KVM switch and console options

Description	Part number
Consoles	
1U 18.5" Standard Console (without keyboard)	17238BX
Console keyboards	
Keyboard w/ Int. Pointing Device USB - US Eng 103P RoHS v2	46W6712
Keyboard w/ Int. Pointing Device USB - Arabic 253 RoHS v2	46W6713
Keyboard w/ Int. Pointing Device USB - Belg/UK 120 RoHS v2	46W6714
Keyboard w/ Int. Pointing Device USB - Chinese/US 467 RoHS v2	46W6715
Keyboard w/ Int. Pointing Device USB - Czech 489 RoHS v2	46W6716
Keyboard w/ Int. Pointing Device USB - Danish 159 RoHS v2	46W6717
Keyboard w/ Int. Pointing Device USB - Dutch 143 RoHS v2	46W6718
Keyboard w/ Int. Pointing Device USB - French 189 RoHS v2	46W6719
Keyboard w/ Int. Pointing Device USB - Fr/Canada 445 RoHS v2	46W6720
Keyboard w/ Int. Pointing Device USB - German 129 RoHS v2	46W6721
Keyboard w/ Int. Pointing Device USB - Greek 219 RoHS v2	46W6722
Keyboard w/ Int. Pointing Device USB - Hebrew 212 RoHS v2	46W6723
Keyboard w/ Int. Pointing Device USB - Hungarian 208 RoHS v2	46W6724
Keyboard w/ Int. Pointing Device USB - Italian 141 RoHS v2	46W6725
Keyboard w/ Int. Pointing Device USB - Japanese 194 RoHS v2	46W6726
Keyboard w/ Int. Pointing Device USB - Korean 413 RoHS v2	46W6727
Keyboard w/ Int. Pointing Device USB - LA Span 171 RoHS v2	46W6728

Description	Part number
Keyboard w/ Int. Pointing Device USB - Norwegian 155 RoHS v2	46W6729
Keyboard w/ Int. Pointing Device USB - Polish 214 RoHS v2	46W6730
Keyboard w/ Int. Pointing Device USB - Portugese 163 RoHS v2	46W6731
Keyboard w/ Int. Pointing Device USB - Russian 441 RoHS v2	46W6732
Keyboard w/ Int. Pointing Device USB - Slovak 245 RoHS v2	46W6733
Keyboard w/ Int. Pointing Device USB - Spanish 172 RoHS v2	46W6734
Keyboard w/ Int. Pointing Device USB - Swed/Finn 153 RoHS v2	46W6735
Keyboard w/ Int. Pointing Device USB - Swiss F/G 150 RoHS v2	46W6736
Keyboard w/ Int. Pointing Device USB - Thai 191 RoHS v2	46W6737
Keyboard w/ Int. Pointing Device USB - Turkish 179 RoHS v2	46W6738
Keyboard w/ Int. Pointing Device USB - UK Eng 166 RoHS v2	46W6739
Keyboard w/ Int. Pointing Device USB - US Euro 103P RoHS v2	46W6740
Keyboard w/ Int. Pointing Device USB - Slovenian 234 RoHS v2	46W6741
Console switches	·
Global 4x2x32 Console Manager (GCM32)	1754D2X
Global 2x2x16 Console Manager (GCM16)	1754D1X
Local 2x16 Console Manager (LCM16)	1754A2X
Local 1x8 Console Manager (LCM8)	1754A1X
Console cables	·
Single Cable USB Conversion Option (UCO)	43V6147
USB Conversion Option (4 Pack UCO)	39M2895
Virtual Media Conversion Option Gen2 (VCO2)	46M5383
Serial Conversion Option (SCO)	46M5382

For more information, see the list of Product Guides in the KVM Switches and Consoles category: http://lenovopress.com/servers/options/kvm

Uninterruptible power supply units

The following table lists the uninterruptible power supply (UPS) units that are offered by Lenovo that can be used in System x3550 M5 solutions.

Table 42. Uninterruptible power supply units

Description	Part number
RT1.5kVA 2U Rack or Tower UPS (100-125VAC)	55941AX
RT1.5kVA 2U Rack or Tower UPS (200-240VAC)	55941KX
RT2.2kVA 2U Rack or Tower UPS (100-125VAC)	55942AX
RT2.2kVA 2U Rack or Tower UPS (200-240VAC)	55942KX
RT3kVA 2U Rack or Tower UPS (100-125VAC)	55943AX
RT3kVA 2U Rack or Tower UPS (200-240VAC)	55943KX
RT5kVA 3U Rack or Tower UPS (200-240VAC)	55945KX
RT6kVA 3U Rack or Tower UPS (200-240VAC)	55946KX
RT8kVA 6U Rack or Tower UPS (200-240VAC)	55948KX
RT11kVA 6U Rack or Tower UPS (200-240VAC)	55949KX
RT8kVA 6U 3:1 Phase Rack or Tower UPS (380-415VAC)	55948PX
RT11kVA 6U 3:1 Phase Rack or Tower UPS (380-415VAC)	55949PX

For more information, see the list of Product Guides in the Power infrastructure category: https://lenovopress.com/servers/options/ups

Power distribution units

The following table lists the power distribution units (PDUs) that are offered by Lenovo that can be used in System x3550 M5 solutions.

Table 43. Power distribution units

Description	Part number
0U Basic PDUs	
0U 12 C19/12 C13 32A 3 Phase PDU with IEC 309 3P+N+Gnd line cord	46M4143
Switched and Monitored PDUs	
1U 9 C19/3 C13 Switched and Monitored DPI PDU (without line cord)	46M4002
1U 9 C19/3 C13 Switched and Monitored 60A 3 Phase PDU with IEC 309 3P+Gnd line cord	46M4003
1U 12 C13 Switched and Monitored DPI PDU (without line cord)	46M4004
1U 12 C13 Switched and Monitored 60A 3 Phase PDU with IEC 309 3P+Gnd line cord	46M4005
0U 24 C13 Switched and Monitored 30A PDU with NEMA L6-30P line cord	46M4116
0U 12 C19/12 C13 Switched and Monitored 32A 3 Phase PDU with IEC 309 3P+N+Gnd cord	46M4137
0U 12 C19/12 C13 Switched and Monitored 50A 3 Phase PDU with CS8365L 3P+Gnd cord	46M4134
Ultra Density Enterprise PDUs (9x IEC 320 C13 + 3x IEC 320 C19 outlets)	
Ultra Density Enterprise C19/C13 PDU Module (without line cord)	71762NX
Ultra Density Enterprise C19/C13 PDU 60A/208V/3ph with IEC 309 3P+Gnd line cord	71763NU
C13 Enterprise PDUs (12x IEC 320 C13 outlets)	
DPI C13 Enterprise PDU+ (without line cord)	39M2816
DPI Single Phase C13 Enterprise PDU (without line cord)	39Y8941
C19 Enterprise PDUs (6x IEC 320 C19 outlets)	
DPI Single Phase C19 Enterprise PDU (without line cord)	39Y8948

Pront-end PDUs (3x IEC 320 C19 outlets) PPI 30amp/125V Front-end PDU with NEMA L5-30P line cord 39Y8938 PPI 30amp/250V Front-end PDU with NEMA L6-30P line cord 39Y8939 PPI 32amp/250V Front-end PDU with IEC 309 2P+Gnd line cord 39Y8934 PPI 60amp/250V Front-end PDU with IEC 309 2P+Gnd line cord 39Y8940 PPI 60amp/250V Front-end PDU with IEC 309 2P+Gnd line cord 39Y8935 PPI 60amp/250V Front-end PDU with IEC 309 2P+Gnd line cord 39Y8935 PPI Universal PDUs (7x IEC 320 C13 outlets) PPI Universal PDUs (7x IEC 320 C13 outlets) PPI Universal Rack PDU with 2 m IEC 320-C19 to C20 rack power cord) 00YE443 PPI Universal Rack PDU with US LV and HV line cords 39Y8951 PPI Universal Rack PDU with US LV and HV line cord 39Y8952 PPI Universal Rack PDU with Denmark line cord 39Y8953 PPI Universal Rack PDU with Israel line cord 39Y8955 PPI Universal Rack PDU with Israel line cord 39Y8956 PPI Universal Rack PDU with South Africa line cord 39Y8957 PPI Universal Rack PDU with LK line cord 39Y8957 PPI Universal Rack PDU with AS/NZ line cord 39Y8958 PPI Universal Rack PDU with AS/NZ line cord 39Y8959 PPI Universal Rack PDU with China line cord 39Y8959 PPI Universal Rack PDU with China line cord 39Y8959 PPI Universal Rack PDU with China line cord 39Y8959 PPI Universal Rack PDU with China line cord 39Y8959 PPI Universal Rack PDU with Sylve line cord 39Y8959 PPI Universal Rack PDU with Sylve line cord 39Y8959 PPI Universal Rack PDU with Sylve line cord 39Y8959 PPI Universal Rack PDU with Sylve line cord 39Y8959 PPI Universal Rack PDU with Sylve line cord 39Y8959 PPI Universal Rack PDU with Sylve line cord 39Y8959 PPI Universal Rack PDU with Sylve line cord 39Y8959 PPI Universal Rack PDU with Sylve line cord 39Y8950 PPI Universal Rack PDU with Reverse line cord 39Y8950 PPI Universal Rack PDU with Reverse line cord 39Y8950 PPI Universal Rack PDU with Reverse line cord 39Y8950 PPI Universal Rack PDU with Reverse line cord 39Y8950 PPI Universal Rack PDU with Reverse line cord 3	Description	Part number
OPI 30amp/125V Front-end PDU with NEMA L5-30P line cord 39Y8938 39Y8939 39Y8935 39Y8931 39Y8931 39Y8931 39Y8931 39Y8931 39Y8931 39Y8932 39Y8932 39Y8932 39Y8932 39Y8932 39Y8932 39Y8932 39Y8933 39Y893	DPI 60A 3 Phase C19 Enterprise PDU with IEC 309 3P+G (208 V) fixed line cord	39Y8923
SPI 30amp/250V Front-end PDU with NEMA L6-30P line cord 39Y8939 SPI 32amp/250V Front-end PDU with IEC 309 2P+Gnd line cord 39Y8934 SPI 32amp/250V Front-end PDU with IEC 309 2P+Gnd line cord 39Y8940 SPI 60amp/250V Front-end PDU with IEC 309 2P+Gnd line cord 39Y8935 SPI 39Y8935 39Y8935 SPI 39Y8935 39Y8935 SPI 39Y8936 39Y8935 39Y8935 SPI 39Y8936 39Y8936 39Y8935 SPI 39Y8936 39Y8936 39Y8935 SPI 39Y8936 39Y8936 39Y8936 39Y8936 SPI 39Y8936 39Y8936 39Y8936 39Y8936 39Y8936 SPI 39Y8936 39Y89	Front-end PDUs (3x IEC 320 C19 outlets)	
2PI 32amp/250V Front-end PDU with IEC 309 2P+Gnd line cord	DPI 30amp/125V Front-end PDU with NEMA L5-30P line cord	39Y8938
SPI 60amp/250V Front-end PDU with IEC 309 2P+Gnd line cord 39Y8940 SPI 63amp/250V Front-end PDU with IEC 309 2P+Gnd line cord 39Y8935 SPI Universal PDUs (7x IEC 320 C13 outlets) SPI Universal 7 C13 PDU (with 2 m IEC 320-C19 to C20 rack power cord) 00YE443 SPI Universal Rack PDU with US LV and HV line cords 39Y8951 SPI Universal Rack PDU with US LV and HV line cord 39Y8952 SPI Universal Rack PDU with Denmark line cord 39Y8953 SPI Universal Rack PDU with Israel line cord 39Y8954 SPI Universal Rack PDU with Israel line cord 39Y8955 SPI Universal Rack PDU with South Africa line cord 39Y8956 SPI Universal Rack PDU with South Africa line cord 39Y8956 SPI Universal Rack PDU with UK line cord 39Y8956 SPI Universal Rack PDU with AS/NZ line cord 39Y8958 SPI Universal Rack PDU with China line cord 39Y8958 SPI Universal Rack PDU with China line cord 39Y8959 SPI Universal Rack PDU (Argentina) 39Y8962 SPI Universal Rack PDU (Brazil) 39Y8962 SPI Universal Rack PDU (India) 39Y8961 SEMA PDUs (6x NEMA 5-15R outlets) SPI 100-127V PDU with Fixed NEMA L5-15P line cord 39Y8905 SPI 100-127V PDU with Fixed NEMA L5-15P line cord 39Y8905 SPI 32a Line Cord (IEC 309 P+N+G) 40K9611 SPI 32a Line Cord (IEC 309 P+N+G) 40K9613 SPI 30a Line Cord (IEC 309 P+N+G) 40K9614 SPI 30a Line Cord (IEC 309 2P+G) 40K9615 SPI 30a Line Cord (IEC 309 2P+G) 40	DPI 30amp/250V Front-end PDU with NEMA L6-30P line cord	39Y8939
SPI 63amp/250V Front-end PDU with IEC 309 2P+Gnd line cord 39Y8935 SPI Universal PDUS (7x IEC 320 C13 outlets) 00YE443 SPI Universal 7 C13 PDU (with 2 m IEC 320-C19 to C20 rack power cord) 00YE443 SPI Universal Rack PDU with US LV and HV line cords 39Y8951 SPI Universal Rack PDU with CEE7-VII Europe line cord 39Y8952 SPI Universal Rack PDU with Denmark line cord 39Y8953 SPI Universal Rack PDU with Israel line cord 39Y8954 SPI Universal Rack PDU with Israel line cord 39Y8955 SPI Universal Rack PDU with South Africa line cord 39Y8956 SPI Universal Rack PDU with South Africa line cord 39Y8957 SPI Universal Rack PDU with AS/NZ line cord 39Y8958 SPI Universal Rack PDU with China line cord 39Y8958 SPI Universal Rack PDU with China line cord 39Y8959 SPI Universal Rack PDU (Argentina) 39Y8962 SPI Universal Rack PDU (Brazil) 39Y8960 SPI Universal Rack PDU (India) 39Y8961 SPI Universal Rack PDU (India) 39Y8961 SPI Universal Rack PDU with Fixed NEMA L5-15P line cord 39Y8905 SPI Universal Rack PDU with Fixed NEMA L5-15P line cord 39Y8905 SPI Universal Rack PDU strat ship without a line cord SPI 32a Line Cord (IEC 309 3P+N+G) 40K9611 SPI 32a Line Cord (IEC 309 P+N+G) 40K9613 SPI 30a Line Cord (NEMA L6-30P) 40K9614 SPI 30a Line Cord (NEMA L6-30P) 40K9615	DPI 32amp/250V Front-end PDU with IEC 309 2P+Gnd line cord	39Y8934
Iniversal PDUs (7x IEC 320 C13 outlets) Iniversal PDUs (7x IEC 320 C13 outlets) Iniversal PDUs (7x IEC 320 C13 outlets) Iniversal PDUs (7x IEC 320 C13 PDU (with 2 m IEC 320-C19 to C20 rack power cord) Iniversal PDUs (7x IEC 320 C13 PDU (with 2 m IEC 320-C19 to C20 rack power cord) Iniversal PDUs (7x IEC 320 PUS) Iniversal PDUs (7x	DPI 60amp/250V Front-end PDU with IEC 309 2P+Gnd line cord	39Y8940
OPI Universal Rack PDU with US LV and HV line cords 39Y8951	DPI 63amp/250V Front-end PDU with IEC 309 2P+Gnd line cord	39Y8935
SPI Universal Rack PDU with US LV and HV line cords 39Y8951 SPI Universal Rack PDU with CEE7-VII Europe line cord 39Y8952 SPI Universal Rack PDU with Denmark line cord 39Y8953 SPI Universal Rack PDU with Israel line cord 39Y8954 SPI Universal Rack PDU with Israel line cord 39Y8955 SPI Universal Rack PDU with South Africa line cord 39Y8956 SPI Universal Rack PDU with South Africa line cord 39Y8956 SPI Universal Rack PDU with UK line cord 39Y8957 SPI Universal Rack PDU with AS/NZ line cord 39Y8958 SPI Universal Rack PDU with China line cord 39Y8959 SPI Universal Rack PDU (Argentina) 39Y8962 SPI Universal Rack PDU (Brazil) 39Y8960 SPI Universal Rack PDU (India) 39Y8961 SEMA PDUS (6x NEMA 5-15R outlets) SPI 100-127V PDU with Fixed NEMA L5-15P line cord 39Y8905 SPI 100-127V PDU with Fixed NEMA L5-15P line cord 39Y8905 SPI 32a Line Cord (IEC 309 3P+N+G) 40K9611 SPI 32a Line Cord (IEC 309 P+N+G) 40K9613 SPI 30a Line Cord (NEMA L6-30P) 40K9615 SPI 30a Line Cord (NEMA L6-30P) 40K9615 SPI 30a Line Cord (NEMA L6-30P) 40K9615 SPI 40C CORD (SPI SON	Universal PDUs (7x IEC 320 C13 outlets)	
SPE Universal Rack PDU with CEE7-VII Europe line cord 39Y8952	DPI Universal 7 C13 PDU (with 2 m IEC 320-C19 to C20 rack power cord)	00YE443
39Y8953 39Y8953 39Y8954 39Y8954 39Y8954 39Y8955 39Y8956 39Y8956 39Y8957 39Y8957 39Y8957 39Y8957 39Y8958 39Y8958 39Y8958 39Y8958 39Y8958 39Y8959 39Y8959 39Y8959 39Y8959 39Y8959 39Y8959 39Y8959 39Y8962 39Y8962 39Y8962 39Y8960 39Y8960 39Y8960 39Y8960 39Y8961 39Y8961 39Y8961 39Y8961 39Y8961 39Y8961 39Y8965 39Y8	DPI Universal Rack PDU with US LV and HV line cords	39Y8951
39Y8954 39Y8955 39Y8955 39Y8955 39Y8955 39Y8955 39Y8956 39Y8956 39Y8956 39Y8956 39Y8956 39Y8956 39Y8956 39Y8957 39Y8957 39Y8957 39Y8958 39Y8958 39Y8958 39Y8958 39Y8958 39Y8959 39Y8960 39Y8960 39Y8960 39Y8960 39Y8960 39Y8961 39Y8960 39Y8961 39Y8961 39Y8961 39Y8961 39Y8961 39Y8962 39Y8961 39Y8	DPI Universal Rack PDU with CEE7-VII Europe line cord	39Y8952
SPE Universal Rack PDU with Italy line cord 39Y8955 SPE Universal Rack PDU with South Africa line cord 39Y8956 SPE Universal Rack PDU with South Africa line cord 39Y8957 SPE Universal Rack PDU with UK line cord 39Y8957 SPE Universal Rack PDU with AS/NZ line cord 39Y8958 SPE Universal Rack PDU with China line cord 39Y8959 SPE Universal Rack PDU (Argentina) 39Y8962 SPE Universal Rack PDU (Brazil) 39Y8960 SPE Universal Rack PDU (India) 39Y8961 SEMA PDUS (6x NEMA 5-15R outlets) 39Y8961 SPE 100-127V PDU with Fixed NEMA L5-15P line cord 39Y8905 SPE	DPI Universal Rack PDU with Denmark line cord	39Y8953
SPE Universal Rack PDU with South Africa line cord 39Y8956 OPI Universal Rack PDU with UK line cord 39Y8957 OPI Universal Rack PDU with AS/NZ line cord 39Y8958 OPI Universal Rack PDU with China line cord 39Y8959 OPI Universal Rack PDU (Argentina) 39Y8962 OPI Universal Rack PDU (Brazil) 39Y8960 OPI Universal Rack PDU (India) 39Y8961 OPI Universal Rack PDU (India) 39Y8961 OPI 100-127V PDU with Fixed NEMA L5-15P line cord 39Y8905 OPI 100-127V PDU with Fixed NEMA L5-15P line cord 39Y8905 OPI 32a Line Cord (IEC 309 3P+N+G) 40K9611 OPI 32a Line Cord (IEC 309 P+N+G) 40K9612 OPI 30a Line Cord (NEMA L6-30P) 40K9614 OPI 30a Line Cord (NEMA L6-30P) 40K9615 OPI 60a Cord (IEC 309 2P+G) 40K9615 OP	DPI Universal Rack PDU with Israel line cord	39Y8954
OPI Universal Rack PDU with UK line cord 39Y8957 OPI Universal Rack PDU with AS/NZ line cord 39Y8958 OPI Universal Rack PDU with China line cord 39Y8959 OPI Universal Rack PDU (Argentina) 39Y8962 OPI Universal Rack PDU (Brazil) 39Y8960 OPI Universal Rack PDU (India) 39Y8961 JEMA PDUs (6x NEMA 5-15R outlets) 39Y8905 OPI 100-127V PDU with Fixed NEMA L5-15P line cord 39Y8905 Line cords for PDUs that ship without a line cord 40K9611 OPI 32a Line Cord (IEC 309 P+N+G) 40K9612 OPI 63a Cord (IEC 309 P+N+G) 40K9613 OPI 30a Line Cord (NEMA L6-30P) 40K9614 OPI 60a Cord (IEC 309 2P+G) 40K9615	DPI Universal Rack PDU with Italy line cord	39Y8955
OPI Universal Rack PDU with AS/NZ line cord 39Y8958 OPI Universal Rack PDU with China line cord 39Y8959 OPI Universal Rack PDU (Argentina) 39Y8962 OPI Universal Rack PDU (Brazil) 39Y8960 OPI Universal Rack PDU (India) 39Y8961 MEMA PDUs (6x NEMA 5-15R outlets) 39Y8905 OPI 100-127V PDU with Fixed NEMA L5-15P line cord 39Y8905 Line cords for PDUs that ship without a line cord 40K9611 OPI 32a Line Cord (IEC 309 3P+N+G) 40K9612 OPI 63a Cord (IEC 309 P+N+G) 40K9613 OPI 30a Line Cord (NEMA L6-30P) 40K9614 OPI 60a Cord (IEC 309 2P+G) 40K9615	DPI Universal Rack PDU with South Africa line cord	39Y8956
OPI Universal Rack PDU with China line cord 39Y8959 OPI Universal Rack PDU (Argentina) 39Y8962 OPI Universal Rack PDU (Brazil) 39Y8960 OPI Universal Rack PDU (India) 39Y8961 NEMA PDUS (6x NEMA 5-15R outlets) 39Y8905 OPI 100-127V PDU with Fixed NEMA L5-15P line cord 39Y8905 OPI 32a Line Cord (IEC 309 3P+N+G) 40K9611 OPI 32a Line Cord (IEC 309 P+N+G) 40K9612 OPI 63a Cord (IEC 309 P+N+G) 40K9613 OPI 30a Line Cord (NEMA L6-30P) 40K9614 OPI 60a Cord (IEC 309 2P+G) 40K9615	DPI Universal Rack PDU with UK line cord	39Y8957
OPI Universal Rack PDU (Argentina) 39Y8962 OPI Universal Rack PDU (Brazil) 39Y8960 OPI Universal Rack PDU (India) 39Y8961 OPI Universal Rack PDU (India) 39Y8961 OPI 100-127V PDU with Fixed NEMA L5-15P line cord 39Y8905 Line cords for PDUs that ship without a line cord 40K9611 OPI 32a Line Cord (IEC 309 3P+N+G) 40K9612 OPI 63a Cord (IEC 309 P+N+G) 40K9613 OPI 30a Line Cord (NEMA L6-30P) 40K9614 OPI 60a Cord (IEC 309 2P+G) 40K9615	DPI Universal Rack PDU with AS/NZ line cord	39Y8958
OPI Universal Rack PDU (Brazil) 39Y8960 OPI Universal Rack PDU (India) 39Y8961 NEMA PDUs (6x NEMA 5-15R outlets) 39Y8905 OPI 100-127V PDU with Fixed NEMA L5-15P line cord 39Y8905 Line cords for PDUs that ship without a line cord 40K9611 OPI 32a Line Cord (IEC 309 3P+N+G) 40K9612 OPI 63a Cord (IEC 309 P+N+G) 40K9613 OPI 30a Line Cord (NEMA L6-30P) 40K9614 OPI 60a Cord (IEC 309 2P+G) 40K9615	DPI Universal Rack PDU with China line cord	39Y8959
OPI Universal Rack PDU (India) 39Y8961 NEMA PDUs (6x NEMA 5-15R outlets) 39Y8905 OPI 100-127V PDU with Fixed NEMA L5-15P line cord 39Y8905 Line cords for PDUs that ship without a line cord 40K9611 OPI 32a Line Cord (IEC 309 3P+N+G) 40K9612 OPI 63a Cord (IEC 309 P+N+G) 40K9613 OPI 30a Line Cord (NEMA L6-30P) 40K9614 OPI 60a Cord (IEC 309 2P+G) 40K9615	DPI Universal Rack PDU (Argentina)	39Y8962
NEMA PDUs (6x NEMA 5-15R outlets) OPI 100-127V PDU with Fixed NEMA L5-15P line cord 39Y8905 Inine cords for PDUs that ship without a line cord 40K9611 OPI 32a Line Cord (IEC 309 3P+N+G) 40K9612 OPI 63a Cord (IEC 309 P+N+G) 40K9613 OPI 63a Line Cord (NEMA L6-30P) 40K9614 OPI 60a Cord (IEC 309 2P+G) 40K9615 OPI 60a Cord (IEC 3	DPI Universal Rack PDU (Brazil)	39Y8960
OPI 100-127V PDU with Fixed NEMA L5-15P line cord 39Y8905 Line cords for PDUs that ship without a line cord 40K9611 OPI 32a Line Cord (IEC 309 3P+N+G) 40K9612 OPI 63a Cord (IEC 309 P+N+G) 40K9613 OPI 30a Line Cord (NEMA L6-30P) 40K9614 OPI 60a Cord (IEC 309 2P+G) 40K9615	DPI Universal Rack PDU (India)	39Y8961
ine cords for PDUs that ship without a line cord PI 32a Line Cord (IEC 309 3P+N+G) PI 32a Line Cord (IEC 309 P+N+G) 40K9611 40K9612 PI 63a Cord (IEC 309 P+N+G) 40K9613 PI 30a Line Cord (NEMA L6-30P) 40K9614 PPI 60a Cord (IEC 309 2P+G)	NEMA PDUs (6x NEMA 5-15R outlets)	
OPI 32a Line Cord (IEC 309 3P+N+G) 40K9611 OPI 32a Line Cord (IEC 309 P+N+G) 40K9612 OPI 63a Cord (IEC 309 P+N+G) 40K9613 OPI 30a Line Cord (NEMA L6-30P) 40K9614 OPI 60a Cord (IEC 309 2P+G) 40K9615	DPI 100-127V PDU with Fixed NEMA L5-15P line cord	39Y8905
OPI 32a Line Cord (IEC 309 P+N+G) 40K9612 OPI 63a Cord (IEC 309 P+N+G) 40K9613 OPI 30a Line Cord (NEMA L6-30P) 40K9614 OPI 60a Cord (IEC 309 2P+G) 40K9615	Line cords for PDUs that ship without a line cord	
OPI 63a Cord (IEC 309 P+N+G) 40K9613 OPI 30a Line Cord (NEMA L6-30P) 40K9614 OPI 60a Cord (IEC 309 2P+G) 40K9615	DPI 32a Line Cord (IEC 309 3P+N+G)	40K9611
OPI 30a Line Cord (NEMA L6-30P) 40K9614 OPI 60a Cord (IEC 309 2P+G) 40K9615	DPI 32a Line Cord (IEC 309 P+N+G)	40K9612
PPI 60a Cord (IEC 309 2P+G) 40K9615	DPI 63a Cord (IEC 309 P+N+G)	40K9613
	DPI 30a Line Cord (NEMA L6-30P)	40K9614
PPI Australian/NZ 3112 Line Cord 40K9617	DPI 60a Cord (IEC 309 2P+G)	40K9615
	DPI Australian/NZ 3112 Line Cord	40K9617

Lenovo Financial Services

Lenovo Financial Services reinforces Lenovo's commitment to deliver pioneering products and services that are recognized for their quality, excellence, and trustworthiness. Lenovo Financial Services offers financing solutions and services that complement your technology solution anywhere in the world.

We are dedicated to delivering a positive finance experience for customers like you who want to maximize your purchase power by obtaining the technology you need today, protect against technology obsolescence, and preserve your capital for other uses.

We work with businesses, non-profit organizations, governments and educational institutions to finance their entire technology solution. We focus on making it easy to do business with us. Our highly experienced team of finance professionals operates in a work culture that emphasizes the importance of providing outstanding customer service. Our systems, processes and flexible policies support our goal of providing customers with a positive experience.

We finance your entire solution. Unlike others, we allow you to bundle everything you need from hardware and software to service contracts, installation costs, training fees, and sales tax. If you decide weeks or months later to add to your solution, we can consolidate everything into a single invoice.

Our Premier Client services provide large accounts with special handling services to ensure these complex transactions are serviced properly. As a premier client, you have a dedicated finance specialist who manages your account through its life, from first invoice through asset return or purchase. This specialist develops an in-depth understanding of your invoice and payment requirements. For you, this dedication provides a high-quality, easy, and positive financing experience.

For your region specific offers please ask your Lenovo sales representative or your technology provider about the use of Lenovo Financial Services. For more information, see the following Lenovo website: http://www.lenovofs.com

Related publications and links

For more information, see these resources:

- Lenovo servers product page http://www.lenovo.com/systems/servers
- Lenovo Hardware Configurator: http://lesc.lenovo.com
- ServerProven hardware compatibility page for the System x3550 M5 http://www.lenovo.com/us/en/serverproven/xseries/8869.shtml
- xREF: System x Reference http://lenovopress.com/xref
- System x3550 M5 documentation http://support.lenovo.com/us/en/products/Servers/Lenovo-x86-servers/Lenovo-System-x3550-M5? tabName=Documentation
- Lenovo Support System x3550 M5 https://support.lenovo.com/products/Servers/Lenovo-x86-servers/Lenovo-System-x3550-M5

Related product families

Product families related to this document are the following:

2-Socket Rack Servers

Notices

Lenovo may not offer the products, services, or features discussed in this document in all countries. Consult your local Lenovo representative for information on the products and services currently available in your area. Any reference to a Lenovo product, program, or service is not intended to state or imply that only that Lenovo product, program, or service may be used. Any functionally equivalent product, program, or service that does not infringe any Lenovo intellectual property right may be used instead. However, it is the user's responsibility to evaluate and verify the operation of any other product, program, or service. Lenovo may have patents or pending patent applications covering subject matter described in this document. The furnishing of this document does not give you any license to these patents. You can send license inquiries, in writing, to:

Lenovo (United States), Inc. 1009 Think Place - Building One Morrisville, NC 27560 U.S.A.

Attention: Lenovo Director of Licensing

LENOVO PROVIDES THIS PUBLICATION "AS IS" WITHOUT WARRANTY OF ANY KIND, EITHER EXPRESS OR IMPLIED, INCLUDING, BUT NOT LIMITED TO, THE IMPLIED WARRANTIES OF NON-INFRINGEMENT, MERCHANTABILITY OR FITNESS FOR A PARTICULAR PURPOSE. Some jurisdictions do not allow disclaimer of express or implied warranties in certain transactions, therefore, this statement may not apply to you.

This information could include technical inaccuracies or typographical errors. Changes are periodically made to the information herein; these changes will be incorporated in new editions of the publication. Lenovo may make improvements and/or changes in the product(s) and/or the program(s) described in this publication at any time without notice.

The products described in this document are not intended for use in implantation or other life support applications where malfunction may result in injury or death to persons. The information contained in this document does not affect or change Lenovo product specifications or warranties. Nothing in this document shall operate as an express or implied license or indemnity under the intellectual property rights of Lenovo or third parties. All information contained in this document was obtained in specific environments and is presented as an illustration. The result obtained in other operating environments may vary. Lenovo may use or distribute any of the information you supply in any way it believes appropriate without incurring any obligation to you.

Any references in this publication to non-Lenovo Web sites are provided for convenience only and do not in any manner serve as an endorsement of those Web sites. The materials at those Web sites are not part of the materials for this Lenovo product, and use of those Web sites is at your own risk. Any performance data contained herein was determined in a controlled environment. Therefore, the result obtained in other operating environments may vary significantly. Some measurements may have been made on development-level systems and there is no guarantee that these measurements will be the same on generally available systems. Furthermore, some measurements may have been estimated through extrapolation. Actual results may vary. Users of this document should verify the applicable data for their specific environment.

© Copyright Lenovo 2016. All rights reserved.

This document, LP0067, was created or updated on May 10, 2016.

Send us your comments in one of the following ways:

- Use the online Contact us review form found at: http://lenovopress.com/LP0067
- Send your comments in an e-mail to: comments@lenovopress.com

This document is available online at http://lenovopress.com/LP0067.

Trademarks

Lenovo, the Lenovo logo, and For Those Who Do are trademarks or registered trademarks of Lenovo in the United States, other countries, or both. A current list of Lenovo trademarks is available on the Web at http://www.lenovo.com/legal/copytrade.html.

The following terms are trademarks of Lenovo in the United States, other countries, or both:

Lenovo®

Lenovo Services™

Lenovo XClarity™

ThinkServer®

TopSeller™

ServerProven®

System x®

Dynamic System Analysis™

Flex System™

RackŚwitch™

ServeRAID™

ServerGuide™

ToolsCenter™

TruDDR4™

UpdateXpress System Packs™

The following terms are trademarks of other companies:

Intel® and Intel Xeon® are trademarks or registered trademarks of Intel Corporation or its subsidiaries in the United States and other countries.

Linux® is a trademark of Linus Torvalds in the United States, other countries, or both.

Microsoft® and Windows® are trademarks of Microsoft Corporation in the United States, other countries, or both.

Other company, product, or service names may be trademarks or service marks of others.