



# IBM System x3950 X6

# IBM Redbooks Product Guide

The IBM® System x3950 X6 server is an eight-socket 8U rack-mounted server that represents the sixth generation of the IBM Enterprise X-Architecture®. It delivers fast application performance, is based on an agile system design, and is a resilient platform that is needed for mission-critical databases, enterprise applications, and virtualized environments.

The x3950 X6 packs numerous fault-tolerant and high-availability features into a high-density, 8U rack-optimized lid-less package that helps reduce the space that is needed to support massive network computing operations and simplify servicing. The x3950 X6 supports up to eight Intel Xeon E7-8800 v2 high-performance processors and up to 12 TB of memory.

*Suggested use*: mission-critical scalable databases, business analytics, virtualization, enterprise applications, and cloud applications.



Figure 1. The IBM System x3950 X6

# Did you know?

The x3950 X6 server employs a lid-less design where all serviceable components are front- and rear-accessible. In addition, each major subsystem is implemented as modular "book" design, such as the Compute Books and I/O Books. This configuration means that components are easy to upgrade and service, which translates to greater uptime of applications to your users. The x3950 X6 offers enterprise scalability and advanced RAS features to support the most demanding mission-critical applications that require 24x7 operations.

# **Key features**

The increasing demand for cloud-computing and analytics workloads by enterprises to meet social, mobile, and Big Data requirements drives innovation to find new ways to build informational systems. Clients are looking for cost-optimized fit-for-purpose IT solutions that manage large amounts of data, easily scale performance, and provide enterprise class reliability.

Built on decades of innovation, IBM introduces its sixth generation of Enterprise X-Architecture technology, IBM X6 servers. IBM X6 servers are fast, agile, and resilient:

- Fast application performance means immediate access to actionable information.
- Agile system design helps to reduce acquisition costs and provide the ability to upgrade processor and memory technology at each refresh within the same chassis.
- Resilient platforms maximize application uptime and promote easy integration in virtual environments.

IBM X6 servers continue to lead the way as the shift toward mission-critical scalable databases, business analytics, virtualization, enterprise applications, and cloud-computing applications accelerates.

#### Fast application performance

The server offer numerous features to boost performance:

- With eXFlash memory-channel storage, the server delivers up to 12.8 TB of ultra-low latency flash memory by using IBM WriteNow technology, which is ideal for high-performance applications.
- Supports four, six, or eight E7-8800 v2 processors with 120 cores and 240 threads to maximize the concurrent running of multi-threaded applications.
- Supports memory speeds up to 1600 MHz.
- Supports up to 12 TB of memory in 192 DIMM sockets, with 24 DIMMs per processor.
- Supports IBM memory-channel storage and IBM eXFlash DIMMs, where solid-state storage devices are installed in memory DIMM sockets. These devices are directly connected to the processors and provide the lowest latency values in the industry.
- Intelligent and adaptive system performance with Intel Turbo Boost Technology 2.0 allows processor cores to run at maximum speeds during peak workloads by temporarily going beyond processor thermal design power (TDP).
- Intel Hyper-Threading Technology boosts performance for multi-threaded applications by enabling simultaneous multi-threading within each processor core, up to two threads per core.
- Intel Virtualization Technology integrates hardware-level virtualization hooks that allow operating system vendors to better use the hardware for virtualization workloads.
- Intel Advanced Vector Extensions (AVT) improve floating-point performance for compute-intensive technical and scientific applications.
- Supports a 12 Gbps SAS RAID portfolio.
- The usage of solid-state drives (SSDs) instead of, or along with, traditional spinning drives (HDDs) can improve I/O performance. An SSD can support up to 100 times more I/O operations per second (IOPS) than a typical HDD.
- PCI Express 3.0 I/O adapter slots that improve the theoretical maximum bandwidth by almost 100% (8 GTps per link using 128b/130b encoding) compared to the previous generation of PCI Express 2.0 (5 GTps per link using 8b/10b encoding).

- With Intel Integrated I/O Technology, the PCI Express 3.0 controller is integrated into the Intel Xeon processor E7-4800/8800 v2 product families. This integration helps reduce I/O latency and increase overall system performance.
- Support for up to four graphics processing units (GPUs) and co-processors to maximize computing power.
- Energy-efficient electronic components help lower operational costs, including highly efficient 900 W AC and 1400 W AC power supplies with 80 PLUS Platinum certification.

#### Agile system design

The server provides many scalability and flexibility features:

- Innovative module "book" design for each of the three subsystems: Compute Books, Storage Book, and I/O Books. Front and rear access means that you can easily scale the system by adding components without removing the entire server from the rack.
- The modular book design also allows clients to create the configuration that fits their application and environment needs, which reduces acquisition costs while giving them the flexibility to grow and modify their configuration later.
- The book design also means that subsystem upgrades are simpler, quicker to perform, and have a lower impact on the rest of the server.
- Using 64 GB LRDIMMs, the server supports up to 12 TB of memory.
- Up to 32 eXFlash DIMMs are supported for a total of 12.8 TB of low-latency and high-performance storage.
- Up to 32x 1.8-inch eXFlash SSD bays, or up to 16x 2.5-inch bays, provide a flexible and scalable all-in-one platform to meet your increasing demands.
- Offers up to 22 PCIe slots plus two dedicated Mezzanine LOM (ML2) adapter slots. Most slots are PCIe 3.0 to maximize I/O scalability.
- PCIe slots are implemented in I/O Books to maximize modularity. Choose from Half-length I/O Books or Full-length I/O Books, depending on the adapters that you need to deploy.
- Most components are common between the four-socket x3850 X6 and eight-socket x3950 X6, making for a simple upgrade path with minimal parts on the floor.

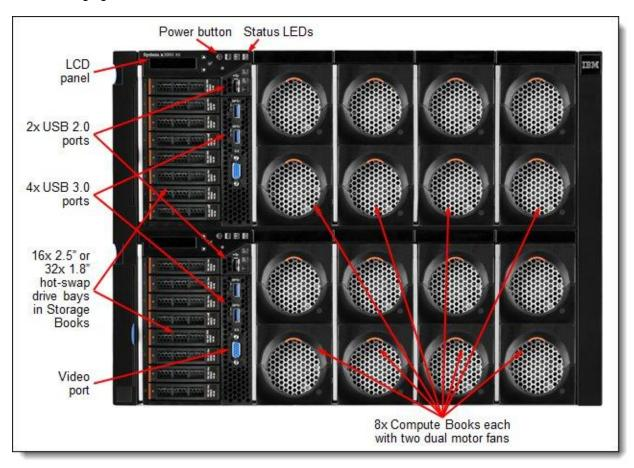
#### **Resilient platform**

The server provides many features to simplify serviceability and increase system uptime:

- Upward Integration Modules for standard hypervisors enable the creation and management of
  policies to maintain high availability of virtual machines and concurrent updating of the system
  firmware, with no impact on application performance or availability.
- Advanced Processor Recovery allows the system to automatically switch access and control of networking, management, and storage in the event of a processor 1 failure, providing higher availability and productivity.
- Advanced Page Retire proactively protects applications from corrupted pages in memory, which is crucial for scaling memory to terabytes.
- Redundant bit steering, memory mirroring, and memory rank sparing for redundancy in the event of a non-correctable memory failure.
- Intel Execute Disable Bit functionality can help prevent certain classes of malicious buffer overflow attacks when combined with a supported operating system.

- Intel Trusted Execution Technology provides enhanced security through hardware-based resistance to malicious software attacks, allowing an application to run in its own isolated space, which is protected from all other software running on a system.
- Redundant Intel Platform Controller Hub (PCH) connections to the processors allow the platform to maintain access to networking, storage, and server management during a processor failure.
- IBM eXFlash DIMMs support RAID 1 mirroring for data protection.
- Hot-swap drives support RAID redundancy for data protection and greater system uptime.
- Hot-swap I/O Books enabling you to install or replace adapters while the server is still running.
- Tool-less lid-less design provides front and rear access for easy upgrades and serviceability. There is no need to pull the server out of the rack to access internal components.
- Hot-swap power supplies and hot-swap dual-motor redundant fans provide availability for mission-critical applications.
- A new LCD diagnostics panel that is combined with individual light path diagnostic LEDs quickly lead the technician to failed (or failing) components, which simplifies servicing, speeds up problem resolution, and helps improve system availability.
- Predictive Failure Analysis (PFA) detects when system components (processors, VRMs, memory, HDDs, fans, and power supplies) operate outside of standard thresholds and generates proactive alerts in advance of a possible failure, therefore increasing uptime.
- Built-in Integrated Management Module Version II (IMM2) continuously monitors system parameters, triggers alerts, and performs recovering actions in case of failures to minimize downtime.
- Includes two special Mezzanine LOM (ML2) adapter slots with support for adapters with either two 10 Gb ports or 4 Gb ports. Supports direct connectivity to the IMM2 service processor for out-of-band systems management.
- Integrated industry-standard Unified Extensible Firmware Interface (UEFI) enables improved setup, configuration, and updates, and simplifies error handling.
- Two integrated Trusted Platform Modules (TPMs) 1.2 support enables advanced cryptographic functionality, such as digital signatures and remote attestation.
- Industry-standard Advanced Encryption Standard (AES) NI support for faster and stronger encryption.
- IBM Systems Director® provides proactive systems management. It offers comprehensive systems
  management tools that help increase uptime, reduce costs, and improve productivity through
  advanced server management capabilities.
- Solid-state drives (SSDs) offer better reliability than traditional mechanical HDDs for greater uptime.
- Built-in diagnostic tests, using Dynamic Systems Analysis (DSA) Preboot, speed up troubleshooting tasks to reduce service time.
- Three-year customer-replaceable unit and onsite limited warranty, 9x5 next business day. Optional service upgrades are available.

# Locations of key components and connectors



The following figure shows the front of the x3950 X6 server.

Figure 2. Front view of the IBM System x3950 X6

The following figure shows the rear of the x3950 X6 server.

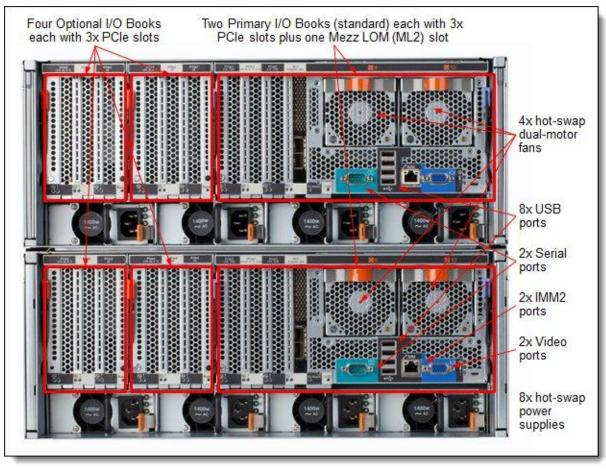


Figure 3. Rear view of the IBM System x3950 X6

# Standard specifications

The following table lists the standard specifications.

Components	Specification				
Form factor	8U rack				
Processor	Up to eight Intel Xeon E7-8800 v2 processors, each in a Compute Book. Each processor has either 15 cores (up to 2.8 GHz), 12 cores (up to 2.6 GHz), 10 cores (up to 2.2 GHz), eight cores (up to 2.0 GHz), or six cores (up to 3.4 GHz). There are three QPI links up to 8.0 GTps each. Up to 1600 MHz memory speed. Up to 37.5 MB L3 cache. Intel C602J chipset.				
Memory	Up to 192 DIMM sockets (24 DIMMs per processor, installed in the Compute Book). RDIMMs and LRDIMMs (Load Reduced DIMMs) are supported, but memory types cannot be intermixed. Memory speed up to 1600 MHz.				
Memory maximums	With RDIMMs: Up to 3 TB with 192x 16 GB RDIMMs and eight processors. With LRDIMMs: Up to 12 TB with 192x 64 GB LRDIMMs and eight processors.				
Memory protection	ECC, Chipkill, RBS, memory mirroring, and memory rank sparing.				
Memory-channe I storage	Optional on all models. eXFlash DIMMs are installed in memory DIMM slots, but are seen by the OS as storage devices. Memory channels with eXFlash DIMMs must also have at least one RDIMM. Cannot be mixed with LRDIMMs. A maximum of 32 eXFlash DIMMs can be installed. Maximum 12.8 TB with 32x 400GB eXFlash DIMMs.				
Disk drive bays	Up to thirty-two 1.8-inch eXFlash SSD bays, or up to 16x eight 2.5-inch hot-swap SAS/SATA bays.				
Maximum internal storage	Up to 25.6 TB with 1.6 TB 2.5-inch SAS SSDs, or up to 19.2 TB with 1.2 TB 2.5-inch SAS HDDs, up to 16 TB with 1 TB 2.5-inch NL SAS/SATA HDDs, up to 12.8 TB with 400 GB 1.8-inc SATA SSDs.				
RAID support	12 Gb SAS/SATA RAID 0, 1, or 10 with ServeRAID M5210; optional upgrades to RAID 5 or 50 are available (zero-cache; 1 GB non-backed cache; 1 GB or 2 GB flash-backed cache). Upgrades to RAID 6 or 60 available for M5210 with 1 GB or 2 GB upgrades.				
Optical and tape bays	None.				
Network interfaces	Mezzanine LOM (ML2) slot for dual-port 10 GbE cards with SFP+ or RJ-45 connectors or quad-port GbE cards with RJ-45 connectors. See Table 2. Dedicated 1 GbE port for systems management.				
PCI Expansion slots	<ul> <li>Up to 22 PCIe slots plus two dedicated Mezzanine LOM slots. The slots are as follows:</li> <li>Four PCIe 3.0 x8 slots for internal RAID controllers (in two Storage Books)</li> <li>Four PCIe 3.0 x16 slots (x16-wired), half length, full height (in two Primary I/O Books)</li> <li>Two PCIe 3.0 x16 (x8-wired), half length, full height (in two Primary I/O Books)</li> <li>Two ML2 slots for network adapter (PCIe 3.0 x8) (in two Primary I/O Books)</li> <li>Four optional I/O Books, each with three slots, all full height (using two requires 6 processors; using all four requires 8 processors). Optional books are hot-swap capable.</li> <li>Optional I/O Books: Two PCIe 3.0 x8 slots, one PCIe 3.0 x16 slot.</li> <li>Full-length I/O Book: Two PCIe 3.0 x16, one PCIe 2.0 x4 slot; two aux power connectors: 150 W and 75 W. Supports one double-wide GPU up to 300 W.</li> </ul>				
Ports	Front: Four USB 3.0, two USB 2.0, and one DB-15 video ports. Rear: Eight USB 2.0, one DB-15 video, one DB-9 serial, and one 1 GbE RJ-45 IMM2 systems management. Internal: two USB 2.0 port for embedded hypervisor. The second video IMM2 and internal USB hypervisor ports are used only when the server is partitioned into two four-socket servers.				

 Table 1. Standard specifications (Part 1)
 1

Components	Specification			
Cooling	IBM Calibrated Vectored Cooling™. Up to 20 redundant hot-swap fan packs and 10 fan zones with N+1 fan redundancy. Each fan pack includes two counter-rotated dual-motor fans.			
Power supply	Up to eight redundant hot-swap 900 W AC or 1400 W AC power supplies (all 80 PLUS Platinum certified)48 V 750 W DC power supplies are available through CTO.			
Hot-swap parts	Drives, power supplies, fans, and optional I/O Books.			
Video	Matrox G200eR2 with 16 MB memory that is integrated into the IMM2. Maximum resolution is 1600 x 1200 at 75 Hz with 16 M colors.			
Security features	Power-on password, admin password, and four Trusted Platform Modules (TPMs).			
Systems management	UEFI, IBM Integrated Management Module II (IMM2) with remote presence feature, Predictive Failure Analysis, Light Path Diagnostics, Automatic Server Restart, IBM Systems Director and Active Energy Manager™, and IBM ServerGuide.			
Operating systems supported	Microsoft Windows Server 2012 R2, 2012, and 2008 R2, Red Hat Enterprise Linux 6, SUSE Linux Enterprise Server 11, and VMware vSphere ESXi 5.1 and 5.5.			
Limited warranty	Three-year customer-replaceable unit (CRU) and onsite limited warranty with 9x5 next business day (NBD).			
Service and support	Optional service upgrades are available through IBM ServicePac® offerings: 4-hour or 2-hour response time, 8-hour fix time, 1-year or 2-year warranty extension, and remote technical support for IBM hardware and some IBM / OEM applications.			
Dimensions	Height: 351 mm (13.7 in.), width: 482 mm (19.0 in.), depth: 804 mm (31.6 in.), depth with Full-length I/O Book installed: 903 mm (35.5 in.).			
Weight	Minimum configuration: 84.5 kg (186.3 lb), typical: 88.2 kg (194.5 lb), maximum: 110.0 kg (242.6 lb)			

The server is shipped with the following items:

- Statement of Limited Warranty •
- Important Notices •
- Rack Installation Instructions •
- Documentation CD that contains the Installation and Service Guide •
- IBM Systems Director Flyer •
- •
- IBM System x® Rail Kit 2.8 m (9.18 ft) C13-C14 power cord (one for each power supply) •

# Standard models

The following table lists the standard models.

Table 2	Standard	models
---------	----------	--------

Model†	Intel Xeon Processor** (in a Compute Book)	Memory (1600 MHz)	eXFlash DIMMs	RAID	Drive bays	Drives	Ethernet‡ (ML2 slot)	I/O slots§	Power supplies
3837-BAx	4x Xeon E7-8850 v2 12C 2.3GHz 24MB 105W	8x 8GB	Optional	1x M5210	4x 2.5" HS / 16	Open	4x 1 GbE	12 / 24	4x 900W HS / 8
3837-CAx	4x Xeon E7-8870 v2 15C 2.3GHz 30MB 130W	8x 8GB	Optional	1x M5210	4x 2.5" HS / 16	Open	4x 1 GbE	12 / 24	4x 900W HS / 8
3837-CCx	4x Xeon E7-8890 v2 15C 2.8GHz 37.5MB 155W	8x 8GB	Optional	1x M5210	4x 2.5" HS / 16	Open	4x 1 GbE	12 / 24	4x 900W HS / 8

† x in the Machine Type Model (MTM) represents a country-specific letter (for example, the EMEA MTM is 3837-BAG, and the US MTM is 3837-BAU). Ask an IBM representative for specifics.

\*\* Processor detail: Processor quantity and model, cores, core speed, L3 cache, and TDP.

‡ All models include one Intel I350-T4 ML2 Quad Port GbE Adapter adapter (I350-AM4 based).

§ Models with 12 slots have two Primary I/O Books (each with four slots) and two Storage Books (each with two slots) standard.

For more information about the standard features of the server, see the "Specifications" section.

# **Processor options**

The x3950 X6 supports up to eight Intel Xeon E7-8800 v2 processors. Processors are installed in Compute Books, one processor in each Compute Book. The following figure shows the components of the Compute Book:

- One processor
- A total of 24 DIMM slots, 12 on each side of the book
- Two hot-swap dual-motor fans that are mounted on the front of the book

The x3950 X6 supports four, six, or eight Compute Books. Other combinations are not supported.

Each Compute Book is installed in the front of the server, as shown in the following figure.

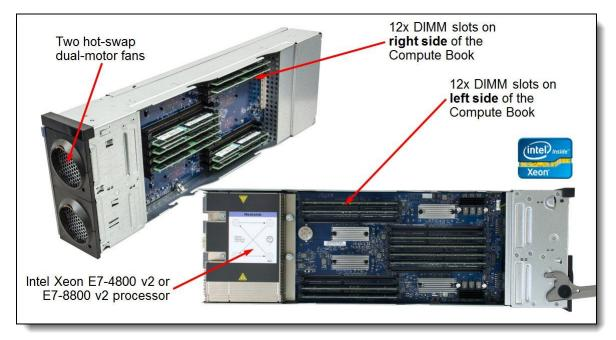


Figure 4. Compute Book

The following table shows the processor options. Each option includes the processor installed in a Compute Book.

**Note**: Compute Books with E7-4800 v2 processors are supported only in a four-socket x3850 X6 server and cannot be used in an x3950 X6 server.

The table also shows which server models have each processor standard. If there is no corresponding *where-used* model for a particular processor, this processor is only available through CTO.

Part number	Feature code	Description (processor installed in a Compute Book)	Supported quantities x3950 X6	x3950 X6 models where used				
Intel Xeon E7-8	Intel Xeon E7-8800 v2 processor family (also supported in x3850 X6)							
44X4001	A4BB	Intel Xeon E7-8850 v2 12C 2.3GHz 24MB 105W	4, 6, 8	BAx				
44X4031	A4BH	Intel Xeon E7-8857 v2 12C 3.0GHz 30MB 130W	4, 6, 8	-				
44X4011	A4BD	Intel Xeon E7-8870 v2 15C 2.3GHz 30MB 130W	4, 6, 8	CAx				
44X4016	A4BE	Intel Xeon E7-8880 v2 15C 2.5GHz 37.5MB 130W	4, 6, 8	-				
44X4036	A4BJ	Intel Xeon E7-8880L v2 15C 2.2GHz 37.5MB 105W	4, 6, 8	-				
44X4021	A4BF	Intel Xeon E7-8890 v2 15C 2.8GHz 37.5MB 155W	4, 6, 8	CCx				
44X4026	A4BG	Intel Xeon E7-8891 v2 10C 3.2GHz 37.5MB 155W	4, 6, 8	-				
44X4006	A4BC	Intel Xeon E7-8893 v2 6C 3.4GHz 37.5MB 155W	4, 6, 8	-				

Table 3. Processor options

# **Memory options**

IBM DDR3 memory is compatibility tested and tuned for optimal IBM System x® performance and throughput. IBM memory specifications are integrated into the light path diagnostics for immediate system performance feedback and optimum system uptime. From a service and support standpoint, IBM memory automatically assumes the IBM system warranty, and IBM provides service and support worldwide.

The x3950 X6 supports DDR3 memory operating at speeds up to 1600 MHz. The server supports up to 192 DIMMs when all eight processors are installed, 24 DIMMs per processor. Each processor has four memory channels that are implemented using Scalable Memory Interface generation 2 (SMI2) chips, and the server implements three DIMMs per channel. The processor and the corresponding memory DIMM slots are on the Compute Book.

The following table lists the memory options that are available for x3950 X6.

Part number	Feature code	Description	Maximum supported x3950 X6	Standard models where used
RDIMMs				
00D5024	A3QE	4GB (1x4GB, 1Rx4, 1.35V) PC3L-12800 CL11 ECC DDR3 1600MHz LP RDIMM	192 (24 per CPU)	-
00D5036	A3QH	8GB (1x8GB, 1Rx4, 1.35V) PC3L-12800 CL11 ECC DDR3 1600MHz LP RDIMM	192 (24 per CPU)	BAx, CAx, CCx
46W0672	A3QM	16GB (1x16GB, 2Rx4, 1.35V) PC3L-12800 CL11 ECC DDR3 1600MHz LP RDIMM	192 (24 per CPU)	-
LRDIMMs				
46W0676	A3SR	32GB (1x32GB, 4Rx4, 1.35V) PC3L-12800 CL11 ECC DDR3 1600MHz LP LRDIMM	192 (24 per CPU)	-
46W0741	A451	64GB (1x64GB, 8Rx4, 1.35V) PC3-10600 DDR3 1333MHz LP LRDIMM	192 (24 per CPU)	-

Table 4. Memory options

The following rules apply when selecting the memory configuration:

- The server supports RDIMMs and LRDIMMs.
- Mixing different types of memory (RDIMMs and LRDIMMs) is not supported.
- The maximum number of ranks per one DDR3 channel is six with RDIMMs or 24 with LRDIMMs.
- In RAS (lockstep) mode, DIMMs must be installed in a pair.
- The maximum quantity of DIMMs that can be installed in the server depends on the number of
  processors, DIMM type, rank, and operating voltage, as shown in the "Max. qty supported" row in the
  following table.
- All DIMMs in the server operate at the same speed, which is determined as the lowest value of one of the following options:
  - o Memory speed that is supported by the specific processor.
  - Lowest of maximum operating speeds for selected memory configuration that depends on rated speed, operating voltage, and quantity of DIMMs per channel, as shown under "Maximum operating speed" section in the following table.

The server also supports IBM eXFlash DIMMs, which are also installed in the DIMM slots. The "IBM eXFlash memory-channel storage" section describes these eXFlash DIMMs and the configuration rules.

The following table shows the characteristics of the supported DIMMs. Tables cells that are highlighted with a gray background indicate that the server supports higher memory frequencies or larger memory capacity (or both) than the Intel processor specification defines.

**Memory speed**: In performance mode, memory channels operate independently, and the SMI2 link operates at twice the DDR3 speed. In RAS mode, two channels operate synchronously, and the SMI2 link operates at the DDR3 speed.

DIMM specification		RDI	ММ		LR		DIMM		
Rank	Single	Single rank		Dual rank		Quad rank		8-rank	
Part numbers		00D5024 (4GB) 00D5036 (8GB)		46W0672 (16GB)		46W0676 (32GB)		46W0741 (64GB)	
Rated speed	1600	1600 MHz		MHz	1600 MHz		1333 MHz		
Rated voltage	1.3	5 V	1.3	5 V	1.3	5 V	1.3	5 V	
Operating voltage	1.35 V	1.5 V	1.35 V	1.5 V	1.35 V	1.5 V	1.35 V	1.5 V	
Max qty supported*	192	192	192	192	192	192	192	192	
Max DIMM capacity	8 GB	8 GB	16 GB	16 GB	32 GB	32 GB	64 GB	64 GB	
Max memory capacity	1.5 TB	1.5 TB	3.0 TB	3.0 TB	6 TB	6 TB	12 TB	12 TB	
Maximum operating spee shown)	ed - Perform	ance mod	e (2:1 mod	e - SMI2 li	nk operate	es at twice	the DDR3	speed	
1 DIMM per channel	1333 MHz	1333 MHz	1333 MHz	1333 MHz	1333 MHz	1333 MHz	1333 MHz	1333 MHz	
2 DIMMs per channel	1333 MHz	1333 MHz	1333 MHz	1333 MHz	1333 MHz	1333 MHz	1333 MHz	1333 MHz	
3 DIMMs per channel	1066 MHz	1333 MHz	1066 MHz	1333 MHz	1333 MHz	1333 MHz	1333 MHz	1333 MHz	
Maximum operating speed - RAS mode (1:1 mode - SMI2 link operates at the DDR3 speed shown)									
1 DIMM per channel	1333 MHz	1600 MHz	1333 MHz	1600 MHz	1333 MHz	1600 MHz	1333 MHz	1333 MHz	
2 DIMMs per channel	1333 MHz	1600 MHz	1333 MHz	1600 MHz	1333 MHz	1600 MHz	1333 MHz	1333 MHz	
3 DIMMs per channel	1066 MHz	1333 MHz	1066 MHz	1333 MHz	1333 MHz	1333 MHz	1333 MHz	1333 MHz	

Table 5. Maximum memory speeds

\* Maximum quantity supported is shown for all processors installed.

The following memory protection technologies are supported:

- ECC
- Chipkill (for x4-based memory DIMMs)
- Redundant bit steering (Double Device Data Correction)
- Memory mirroring
- Memory rank sparing

Chipkill and Redundant Bit Steering are supported in RAS mode. Chipkill is supported in Performance mode.

If memory mirroring is used, DIMMs must be installed in pairs for Performance mode (minimum of one pair per each processor) and quads for RAS mode. DIMMs in the pair/quad must be identical in type and size.

If memory rank sparing is used, then a minimum of two single-rank or dual-rank DIMMs must be installed per populated channel (the DIMMs do not need being identical). In rank sparing mode, one rank of a DIMM in each populated channel is reserved as spare memory. The size of a rank varies depending on the DIMMs that are installed.

# IBM eXFlash memory-channel storage

IBM eXFlash memory-channel storage are storage offerings in the physical form of memory DIMMs. These IBM eXFlash DIMMs are installed in memory DIMM sockets but appear to the operating system and applications as block storage devices. This new and innovative technology brings storage electrically closer to the processor subsystem, therefore improving performance considerably.

Note: Both the x3850 X6 and the x3950 X6 support at most 32 eXFlash DIMMs.

The following table shows the supported eXFlash DIMMs.

Table 6. Internal storage expansion options	
---	--

Part number	Feature code		Maximum supported x3950 X6
00FE000	A4GX	IBM eXFlash 200GB DDR3 Storage DIMM	32
00FE005	A4GY	IBM eXFlash 400GB DDR3 Storage DIMM	32

The following figure shows one eXFlash DIMM installed with RDIMMs in the Compute Book.



Figure 5. IBM eXFlash DIMM installed in the Compute Book

The following rules apply when building a server configuration with eXFlash DIMMs:

- The 200 GB and 400 GB eXFlash DIMMs cannot be mixed.
- RAID 1 mirroring is provided by the eXFlash DIMM device driver.
- Performance memory mode must be selected. RAS (lockstep) memory mode is not supported.
- Only RDIMMs are supported by eXFlash DIMMs; LRDIMMs are not supported
- eXFlash DIMMs can only installed on the Compute Books in the lower half of the server (processors 1-4)
- The maximum quantities of eXFlash DIMMs are as follows:
  - o Four processors: 16 eXFlash DIMMs
  - o Six processors: 24 eXFlash DIMMs
  - o Eight processors: 32 eXFlash DIMMs

### Internal storage

The server supports 1.8-inch solid-state drives in the IBM eXFlash SSD units and 2.5-inch SSDs and HDDs. Drives are installed in the Storage Book. The x3950 X6 has two Storage Books. The Storage Book supports the following configurations:

- 4x 2.5-inch hot-swap drive bays
- 8x 2.5-inch hot-swap drive bays
- 4x 2.5-inch hot-swap drive bays + 8x 1.8-inch hot-swap SSD bays
- 8x 1.8-inch hot-swap SSD bays
- 16x 1.8-inch hot-swap SSD bays

The following figure shows these configurations.

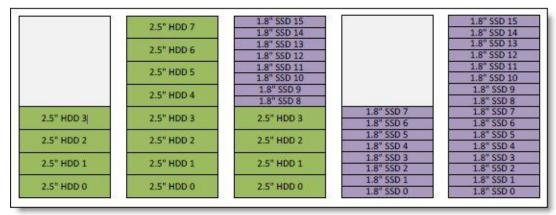


Figure 6. Internal drive configurations

#### Backplanes

All standard models ship with four 2.5-inch SAS/SATA hot-swap hard disk drive bays. The following table shows the internal storage expansion options that are available.

Part number	Feature code	Description	Maximum supported x3950 X6
44X4104	A4A6	IBM 4x 2.5" HS 12Gb SAS HDD Backplane	4
44X4106	A4A7	IBM 8x 1.8" HS 12Gb SAS HDD Backplane	4

Table 7. Inter	nal storage ex	pansion options
----------------	----------------	-----------------

The backplanes are connected to one or two RAID controllers or HBAs depending on the number and type of backplane that is installed. The adapters are installed in PCIe slots in the Storage Book, as shown in the following figure.




Figure 7. Storage Book

The following table shows the backplanes that are required per Storage Book and the number of adapters that are required.

Drive combination	Backplanes required	Controllers needed
4x 2.5-inch hot-swap drive bays	1x IBM 4x 2.5" HS 12Gb SAS HDD Backplane, 44X4104	1
8x 2.5-inch hot-swap drive bays	2x IBM 4x 2.5" HS 12Gb SAS HDD Backplane, 44X4104	1 or 2
4x 2.5-inch hot-swap drive bays + 8x 1.8-inch hot-swap SSD bays	1x IBM 4x 2.5" HS 12Gb SAS HDD Backplane, 44X4104 1x IBM 8x 1.8" HS 12Gb SAS HDD Backplane, 44X4106	2
8x 1.8-inch hot-swap SSD bays	1x IBM 8x 1.8" HS 12Gb SAS HDD Backplane, 44X4106	1
16x 1.8-inch hot-swap SSD bays	2x IBM 8x 1.8" HS 12Gb SAS HDD Backplane, 44X4106	2

Table 8. Drive combinations per Storage Book

# Controllers for internal storage

The following table lists the RAID controllers, HBAs, and additional hardware and feature upgrades that are used for internal disk storage. The adapters are installed in slots in the Storage Book.

Part number	Feature code	Description	Maximum supported x3950 X6	Where used
46C9110	A3YZ	ServeRAID M5210 SAS/SATA Controller	4	All models
47C8675	A3YY	N2215 SAS/SATA HBA for IBM System x	4	-
Hardware upg	ades for the Serv	eRAID M5210		
47C8656	A3Z0	ServeRAID M5200 Series 1GB Cache/RAID 5 Upgrade	4	-
47C8660	A3Z1	ServeRAID M5200 Series 1GB Flash/RAID 5 Upgrade	4	-
47C8664	A3Z2	ServeRAID M5200 Series 2GB Flash/RAID 5 Upgrade	4	-
Features on D	emand upgrades	for the ServeRAID M5210		
47C8708	A3Z6	ServeRAID M5200 Series Zero Cache/RAID 5 Upgrade	2	-
47C8706	A3Z5	ServeRAID M5200 Series RAID 6 Upgrade	2*	-
47C8710	A3Z7	ServeRAID M5200 Series Performance Accelerator	2*	-
47C8712	A3Z8	ServeRAID M5200 Series SSD Caching Enabler	2*	-

Table 9. RAID controllers and HBAs for internal storage

\* These M5210 features upgrades require a cache memory upgrade (47C8656, 47C8660, or 47C8664).

The ServeRAID M5210 SAS/SATA Controller has the following specifications:

- Eight internal 12 Gbps SAS/SATA ports
- Two x4 HD mini-SAS internal connectors (SFF-8643)
- Supports connections to SAS/SATA drives and SAS Expanders
- Supports RAID 0, 1, and 10
- Supports RAID 5 and 50 with optional M5200 Series RAID 5 upgrades
- Supports RAID 6 and 60 with the optional M5200 Series RAID 6 Upgrade
- Supports 1 GB non-backed cache or 1 GB or 2 GB flash-backed cache
- Up to 12 Gbps throughput per port
- PCIe 3.0 x8 host interface
- Based on the LSI SAS3108 12 Gbps ROC controller

The IBM N2215 SAS/SATA HBA has the following specifications:

- Eight internal 12 Gbps SAS/SATA ports
- Two x4 HD mini-SAS internal connectors (SFF-8643)
- Supports connections to SAS/SATA HDDs and SATA SSDs
- Optimized for SSD performance
- No RAID support
- Up to 12 Gbps throughput per port
- PCIe 3.0 x8 host interface
- Based on the LSI SAS3008 12 Gbps controller

For more information, see the list of IBM Redbooks® Product Guides in the RAID adapters category at the following address:

http://www.redbooks.ibm.com/portals/systemx?Open&page=pg&cat=raid

# Internal drive options

The following table lists hard disk drive options for internal storage.

Part number	Feature code	Description	Maximum supported x3950 X6
1.8" SATA	HS SSDs		
41Y8366	A4FS	S3700 200GB SATA 1.8" MLC Enterprise SSD	32
41Y8371	A4FT	S3700 400GB SATA 1.8" MLC Enterprise SSD	32
2.5" SAS H	S SSDs		
00AJ207	A4UA	IBM 200GB SAS 2.5" MLC G3HS Enterprise SSD	16
00AJ212	A4UB	IBM 400GB SAS 2.5" MLC G3HS Enterprise SSD	16
00AJ217	A4UC	IBM 800GB SAS 2.5" MLC G3HS Enterprise SSD	16
00AJ222	A4UD	IBM 1.6TB SAS 2.5" MLC G3HS Enterprise SSD	16
2.5" SATA	HS SSDs		
00AJ156	A4U3	S3700 200GB SATA 2.5" MLC G3HS Enterprise SSD	16
00AJ161	A4U4	S3700 400GB SATA 2.5" MLC G3HS Enterprise SSD	16
00AJ166	A4U5	S3700 800GB SATA 2.5" MLC G3HS Enterprise SSD	16
2.5" NL SA			
00AJ121	A4TT	IBM 500GB 7.2K 6Gbps NL SAS 2.5" G3HS HDD	16
00AJ086	A4TU	IBM 1TB 7.2K 6Gbps NL SAS 2.5" G3HS HDD	16
2.5" NL SA	TA HS HDDs		
00AJ131	A4TV	IBM 250GB 7.2K 6Gbps NL SATA 2.5" G3HS HDD	16
00AJ136	A4TW	IBM 500GB 7.2K 6Gbps NL SATA 2.5" G3HS HDD	16
00AJ141	A4TX	IBM 1TB 7.2K 6Gbps NL SATA 2.5" G3HS HDD	16
2.5" 15K S/	AS HS HDDs		
00AJ081	A4TR	IBM 300GB 15K 6Gbps SAS 2.5" G3HS HDD	16
00AJ111	A4TQ	IBM 146GB 15K 6Gbps SAS 2.5" G3HS HDD	16
2.5" 10K S/	AS HS HDDs		
00AJ146	A4TP	IBM 1.2TB 10K 6Gbps SAS 2.5" G3HS HDD	16
00AJ071	A4TN	IBM 900GB 10K 6Gbps SAS 2.5" G3HS HDD	16
00AJ091	A4TM	IBM 600GB 10K 6Gbps SAS 2.5" G3HS HDD	16
00AJ096	A4TL	IBM 300GB 10K 6Gbps SAS 2.5" G3HS HDD	16

Table 10. Disk drive options for internal disk storage (Part 1)

Part number	Feature code	Description	Maximum supported x3950 X6
2.5" SAS HS	SEDs		
00AJ116	A4U2	IBM 146GB 15K 6Gbps SAS 2.5" G3HS SED	16
00AJ106	A4TY	IBM 300GB 10K 6Gbps SAS 2.5" G3HS SED	16
00AJ101	A4TZ	IBM 600GB 10K 6Gbps SAS 2.5" G3HS SED	16
00AJ076	A4U0	IBM 900GB 10K 6Gbps SAS 2.5" G3HS SED	16
00AJ151	A4U1	IBM 1.2TB 10K 6Gbps SAS 2.5" G3HS SED	16

Table 10. Disk drive options for internal disk storage (Part 2)

# Internal backup units

The server does not support internal tape drive options.

# **Optical drives**

The server does not support internal optical drives.

# I/O expansion options

The server supports up to 22 PCIe slots plus two dedicated Mezzanine LOM slots (24 total) as follows:

- In each of the two Storage Books (standard in all models): Two PCIe 3.0 x8 slots for supported internal RAID controllers and SAS HBAs
- In each of the two Primary I/O Books (standard in all models):
  - o Two PCIe 3.0 x16 slots (x16-wired), half length, full height, up to 75 W of power
  - o One PCIe 3.0 x16 (x8-wired), half length, full height, up to 75 W of power
  - One mezzanine LOM 2 (ML2) slot for network adapters with the new ML2 form factor (PCIe 3.0 x8)
- Four optional I/O Books, each with three slots, all full height. Optional I/O Books are hot-swap capable.

The following figure shows the Primary I/O Book with the air baffle raised to show the internals.




Figure 8. Primary I/O Book

Optional I/O Books can be either of:

- Half-length I/O Book:
  - o Two PCIe 3.0 x8 slots (x8 wired)
  - o One PCIe 3.0 x16 slot (x16 wired)
- Full-length I/O Book:
  - o Two PCIe 3.0 x16 (x16 wired)
  - o One PCIe 2.0 x8 slot (x4 wired)

In order for an I/O Book to be hot-swappable, all adapters that are installed in the book must support hot-swap and the operating system must also support hot-swap. These operating systems support hot-swap:

- Windows Server 2008 R2
- Windows Server 2012
- Windows Server 2012 R2

The adapters listed in the following table support hot-swap.

Part number	Feature code	Description
00D8540	A4XH	Emulex Dual Port 10GbE SFP+ VFA IIIr for IBM System x
49Y7960	A2EC	Intel X520 Dual Port 10GbE SFP+ Adapter for IBM System x
49Y7970	A2ED	Intel X540-T2 Dual Port 10GBaseT Adapter for IBM System x
49Y4230	5767	Intel Ethernet Dual Port Server Adapter I340-T2 for IBM System x
49Y4240	5768	Intel Ethernet Quad Port Server Adapter I340-T4 for IBM System x

Table 11. Adapters that support hot swap

The use of two Optional I/O Books requires six processors to be installed. The usage of all four Optional I/O Books requires all eight processors to be installed.

The following table shows the ordering information for the optional I/O Books.

Table 12. I/O	Book	options
---------------	------	---------

Part number	Feature code	Description	Maximum supported x3950 X6
44X4049	A4A2	X6 Half-Length I/O Book	4
44X4051	A4A3*	X6 Full-Length I/O Book	4

\* The Full-length I/O Book can be ordered only as an option. It is not available through CTO because the Full-length I/O Book cannot be shipped installed in the server

The following figure shows the two optional I/O Books: the Half-length I/O Book and the Full-length I/O Book.




Figure 9. Half-length I/O Book and the Full-length I/O Book

The following figure shows the Half-length I/O Book.




Figure 10. Half-length I/O Book

Each slot in the Half-length I/O Book and the Full-length I/O Book supplies up to 75 W of power.

The Full-length I/O Book also includes two auxiliary power connectors. With the usage of these connectors and the supplied power cords, the I/O book supports one double-wide adapter up to 300 W. The auxiliary power connectors are as follows:

- One 2x4 power connector, which supplies up to 150 W of additional power to the adapter
- One 2x3 power connector, which supplies up to 75 W of additional power to the adapter

The combined power consumption of all the adapters that are installed in the Full-length I/O Book cannot exceed 300 W.

**Note**: The 2x3 connector is intended to be used only when one adapter is installed in the first x16 slot (the up-most slot in the following figure), either requiring 225 W or 300 W of power. The location of the 2x3 connector prevents an adapter from being installed in the other x16 slot.




Figure 11. Full-length I/O Book

The Half-length I/O Book installs flush with the Primary I/O Book at the rear of the server. The Full-length I/O Book, when installed, adds a 76 mm (3 in.) mechanical extension to the base length dimension of the chassis.

The following figure shows a Full-length I/O Book and a Half-length I/O Book that are installed in the server.




Figure 12. Optional I/O Books that are installed (x3850 X6 shown)

### **Network adapters**

The server supports ML2 adapters that are installed in the two ML2 slots, one in each Primary I/O Book. These ML2 slots support adapters with either two 10 Gb ports or four Gigabit ports and supports direct connectivity to the IMM2 service processor for out-of-band systems management.

As listed in Table 2, all standard models of the x3950 X6 include an Intel I350-T4 ML2 Quad Port GbE Adapter (I350-AM4 based).

The Intel I350-T4 ML2 Quad Port GbE Adapter has the following specifications:

- Quad-port 1 Gb Ethernet connectivity
- Intel I350-AM4 ASIC
- Four RJ45 ports for copper cables

For more information about this adapter, see the IBM Redbooks Product Guide found at the following address:

http://www.redbooks.ibm.com/abstracts/tips1155.html?Open

The following table lists the supported ML2 adapters.

Part number	Feature code	Description	Maximum supported x3950 X6
00D2026	A40S	Broadcom NetXtreme II ML2 Dual Port 10GbaseT for IBM System x	2
00D2028	A40T	Broadcom NetXtreme II ML2 Dual Port 10GbE SFP+ for IBM System x	2
00D1996	A40Q	Emulex VFA5 ML2 Dual Port 10GbE SFP+ Adapter for IBM System x	2
00D8544	A4NZ	Emulex VFA5 ML2 FCoE/iSCSI License for IBM System x (FoD) (Features on Demand upgrade for 00D1996 - one for each adapter)	2
00D1994	A40P	Intel X540 ML2 Dual Port 10GbaseT Adapter for IBM System x	2
00D1998	A40R	Intel I350-T4 ML2 Quad Port GbE Adapter for IBM System x	2

Table 13. ML2 adapters

The server also supports various other Ethernet and InfiniBand network adapters, as listed in the following table. The maximum quantity listed is for configurations with all processors and I/O books installed.

Part number	Feature code	Description	Maximum supported x3950 X6	
40 Gb Etherne	t			
00D9550	A3PN	Mellanox ConnectX-3 40GbE / FDR IB VPI Adapter for IBM System x	18	
10 Gb Ethernet				
49Y7910	A18Y	Broadcom NetXtreme II Dual Port 10GBaseT Adapter for IBM System x	18	
00D8540	A4M9	Emulex Dual Port 10GbE SFP+ VFA III-R for IBM System x	18	
49Y7960	A2EC	Intel X520 Dual Port 10GbE SFP+ Adapter for IBM System x	18	
49Y7970	A2ED	Intel X540-T2 Dual Port 10GBaseT Adapter for IBM System x	18	
00D9690	A3PM	Mellanox ConnectX-3 10 GbE Adapter for IBM System x	18	
42C1800	5751	QLogic 10Gb CNA for IBM System x	18	
90Y4600	A3MR	QLogic 8200 Dual Port 10GbE SFP+ VFA for IBM System x	18	
47C9952 A47H Solarflare SFN5162F 2x10GbE SFP+ Performant Adapter for IBM System x		18		
47C9960	A47J	Solarflare SFN6122F 2x10GbE SFP+ Onload Adapter for IBM System x	18	
Gigabit Ethern	et			
90Y9370	A2V4	Broadcom NetXtreme I Dual Port GbE Adapter for IBM System x	18	
90Y9352	A2V3	Broadcom NetXtreme I Quad Port GbE Adapter for IBM System x	18	
49Y4230	5767	Intel Ethernet Dual Port Server Adapter I340-T2 for IBM System x	18	
49Y4240	5768	Intel Ethernet Quad Port Server Adapter I340-T4 for IBM System x	18	
InfiniBand				
00D9550	A3PN	Mellanox ConnectX-3 40GbE / FDR IB VPI Adapter for IBM System x	18	

Table 14. Network adapters

For more information, see the list of IBM Redbooks Product Guides in the Networking adapters category found at the following address:

http://www.redbooks.ibm.com/portals/systemx?Open&page=pg&cat=networkadapters

# Storage host bus adapters

The following table lists storage HBAs supported by the server. The maximum quantity listed is for configurations with all processors and I/O books installed. The maximum quantity listed is for configurations with all processors and I/O books installed.

Part number	Feature code	Description	Maximum supported x3950 X6	
Fibre Channel - 16 Gb				
81Y1655	A2W5	Emulex 16Gb FC Single-port HBA for IBM System x	18	
81Y1662	A2W6	Emulex 16Gb FC Dual-port HBA for IBM System x	18	
81Y1668	A2XU	Brocade 16Gb FC Single-port HBA for IBM System x	18	
81Y1675	A2XV	Brocade 16Gb FC Dual-port HBA for IBM System x	18	
00Y3337	A3KW	QLogic 16Gb FC Single-port HBA for IBM System x	18	
00Y3341	АЗКХ	QLogic 16Gb FC Dual-port HBA for IBM System x	18	
Fibre Channel - 8 Gb				
42D0485	3580	Emulex 8 Gb FC Single-port HBA for IBM System x	18	
42D0494	3581	Emulex 8 Gb FC Dual-port HBA for IBM System x	18	
42D0501	3578	QLogic 8 Gb FC Single-port HBA for IBM System x	18	
42D0510	3579	QLogic 8 Gb FC Dual-port HBA for IBM System x	18	
46M6049	3589	Brocade 8 Gb FC Single-port HBA for IBM System x	18	
46M6050	3591	Brocade 8 Gb FC Dual-port HBA for IBM System x	18	
SAS				
46C9010	A3MV	N2125 SAS/SATA HBA for IBM System x	18	

Table 15. Storage adapters

For more information, see the list of IBM Redbooks Product Guides in the Host bus adapters category found at the following address:

http://www.redbooks.ibm.com/portals/systemx?Open&page=pg&cat=hba

# PCIe SSD adapters

The server supports the High IOPS SSD adapters that are listed in the following table. The maximum quantity listed is for configurations with all processors and I/O books installed.

Table	16.	SSD	adapters
-------	-----	-----	----------

Part number	Feature code	Description	Maximum supported x3950 X6
46C9078	A3J3	IBM 365GB High IOPS MLC Mono Adapter	18
46C9081	A3J4	IBM 785GB High IOPS MLC Mono Adapter	18
90Y4377	A3DY	IBM 1.2TB High IOPS MLC Mono Adapter	18
90Y4397	A3DZ	IBM 2.4TB High IOPS MLC Duo Adapter	18

For more information, about these adapters, see the IBM Redbooks Product Guide IBM High IOPS MLC Adapters, TIPS0907, found at the following address: http://www.redbooks.ibm.com/abstracts/tips0907.html?Open

## **GPU** adapters

The server supports the co-processors and graphics processing units (GPUs) that are listed in the following table. Each is installed in a Full-length I/O Book. No other adapter can be installed in the Full-length I/O Book. The Full-length I/O Book includes the necessary auxiliary power cables.

Note: These adapters are not available through CTO and cannot be shipped installed in the server because they are installed in the Full-length I/O Book, which extends beyond the rear of the chassis (see Figure 11). These adapters must be shipped separately from the server.

Part number	Feature code	Description	Maximum supported x3950 X6
90Y2404#	None*	Intel Xeon Phi 3120A	4
90Y2356#	None*	NVIDIA Grid K1	4
90Y2372#	None*	NVIDIA Quadro K6000	4
90Y2392#	None*	NVIDIA Tesla K20c	4
90Y2396#	None*	NVIDIA Grid K2 Actively Cooled	4

Table 17. GPU adapters

# System building block (SBB) part number. Not available as an option part number.

\* Not available through CTO.

# **Power supplies**

The x3950 X6 supports up to eight redundant power supplies. Standard models come with four power supplies (model dependent). The following table lists the power supplies.

Part number	Feature code	Description	Maximum supported x3950 X6	Standard models where used
44X4150	A54D	IBM 1400W HE Redundant Power Supply for altitudes >5000 meters	8	-
44X4152	A54E	IBM 1400W HE Redundant Power Supply	8	-
44X4132	A4R0	IBM 900W Power Supply	8	BAx, CAx, CCx
88Y7433	A2EA	IBM 750W High Efficiency -48 V DC Power Supply	8	-

Table 18. Power supplies

An AC power supply ships standard with one 2.8 m C13 - C14 power cord.

## Integrated virtualization

The server supports VMware ESXi that is installed on a USB memory key. The key is installed in a USB socket that is on the primary I/O book inside the server. The following table lists the virtualization options.

Table 19. Virtualization options

Part number	Feature code	Description	Maximum supported*
41Y8298	A2G0	IBM Blank USB Memory Key for VMware ESXi Downloads	1/2
41Y8382	A4WZ	IBM USB Memory Key for VMware ESXi 5.1 U1	1/2

\* 2 hypervisor keys are supported only if the x3950 X6 is configured to be partitioned, where the two halves of the server operate as two independent four-socket servers. However, CTO orders can include only one hypervisor key.

# Systems management

The server contains IBM Integrated Management Module II (IMM2), which provides advanced service-processor control, monitoring, and an alerting function. If an environmental condition exceeds a threshold or if a system component fails, the IMM2 lights LEDs to help you diagnose the problem, records the error in the event log, and alerts you to the problem. The IMM2 also provides a virtual presence capability for remote server management capabilities.

The IMM2 provides remote server management through industry-standard interfaces:

- Intelligent Platform Management Interface (IPMI) Version 2.0
- Simple Network Management Protocol (SNMP) Version 3
- Common Information Model (CIM)
- Web browser

The remote presence provides the following functions:

- Remotely viewing video with graphics resolutions up to 1600 x 1200 at 75 Hz with up to 23 bits per pixel colors, regardless of the system state
- Remotely accessing the server by using the keyboard and mouse from a remote client
- Mapping the CD or DVD drive, diskette drive, and USB flash drive on a remote client, and mapping ISO and diskette image files as virtual drives that are available for use by the server
- Uploading a diskette image to the IMM memory and mapping it to the server as a virtual drive

The blue-screen capture feature captures the video display contents before the IMM restarts the server when the IMM detects an operating-system hang condition. A system administrator can use the blue-screen capture feature to assist in determining the cause of the hang condition.

### Supported operating systems

The server supports the following operating systems:

- Microsoft Windows Server 2012 R2
- Microsoft Windows Server 2012
- Microsoft Windows Server 2008 R2
- Red Hat Enterprise Linux 6 Server x64 Edition
- SUSE Linux Enterprise Server 11 with Xen for AMD64/EM64T
- SUSE Linux Enterprise Server 11 for AMD64/EM64T
- VMware vSphere 5.5 (ESXi)
- VMware vSphere 5.1 (ESXi)

For the latest information about the specific versions and service levels that are supported and any other prerequisites, see the IBM ServerProven® website at the following address: http://www.ibm.com/systems/info/x86servers/serverproven/compat/us/nos/matrix.shtml

# Physical and electrical specifications

Dimensions and weight:

- Height: 351 mm (13.7 in.)
- Width: 482 mm (19.0 in.)
- Depth: 804 mm (31.6 in.); 903 mm (35.5 in.) with Full-length I/O Book installed
- Weight:
  - o Minimum configuration: 84.5 kg (186.3 lb)
  - o Typical configuration: 88.2 kg (194.5 lb)
  - o Maximum configuration: 110.0 kg (242.6 lb)

Supported environment:

- Air temperature:
  - o Server on: 5 °C to 40 °C (41 °F to 104 °F); altitude: 0 3,050 m (10,000 ft).
  - o Server off: 5 °C to 45 °C (41 °F to 113 °F); altitude: 0 3,050 m (10,000 ft).
  - o Shipment: -40 °C to 60 °C (-40 °F to 140 °F)
- Humidity:
  - o Server on: 8% 85%, maximum dew point 24 °C
  - Server off: 8% 85%, maximum dew point 27 °C
- Electrical:
  - o Models with 1400 W AC power supplies:
    - 100 127 (nominal) V AC; 50 Hz or 60 Hz; 10 A (900 W DC output)
    - 200 240 (nominal) V AC; 50 Hz or 60 Hz; 8 A (1400 W DC output)
    - Input kilovolt-amperes (kVA) (approximately):
      - o Minimum configuration: 0.16 kVA
      - o Maximum configuration: 3.2 kVA
  - o Models with 900 W AC power supplies:
    - 100 127 (nominal) V ac; 50 Hz or 60 Hz; 10.7 A
    - 200 240 (nominal) V ac; 50 Hz or 60 Hz; 5.3 A
    - Input kilovolt-amperes (kVA) (approximately):
      - o Minimum configuration: 0.16 kVA
      - o Maximum configuration: 2.0 kVA
  - o Models with 750 W DC power supplies:
    - -40 to -75 (nominal) V DC
    - Input kilovolt-amperes (kVA) (approximately):
      - o Minimum configuration: 0.16 kVA
      - o Maximum configuration: 1.7 kVA
- BTU output:
  - o Minimum configuration: 546 Btu/hr (160 watts)
  - o Maximum configuration: 10,912 Btu/hr (3,200 watts)
- Noise level:
  - o 6.6 bels (operating)
  - o 6.4 bels (idle)

# Warranty options

The IBM System x3950 X6 has a three-year onsite warranty with 9x5/next business day terms. IBM offers the warranty service upgrades through IBM ServicePac offerings. IBM ServicePac is a series of prepackaged warranty maintenance upgrades and post-warranty maintenance agreements with a well-defined scope of services, including service hours, response time, term of service, and service agreement terms and conditions.

IBM ServicePac offerings are country-specific, that is, each country might have its own service types, service levels, response times, and terms and conditions. Not all covered types of ServicePac offerings might be available in a particular country. For more information about the IBM ServicePac offerings that are available in your country, visit the IBM ServicePac Product Selector at the following address:

https://www-304.ibm.com/sales/gss/download/spst/servicepac

The following table explains the warranty service definitions in more detail.

Term	Description
IBM onsite repair (IOR)	A service technician comes to the server's location for equipment repair.
24x7x2 hour	A service technician is scheduled to arrive at your customer's location within two hours after remote problem determination is complete. We provide service around the clock, every day, including IBM holidays.
24x7x4 hour	A service technician is scheduled to arrive at your customer's location within four hours after remote problem determination is complete. We provide service around the clock, every day, including IBM holidays.
9x5x4 hour	A service technician is scheduled to arrive at your customer's location within four business hours after remote problem determination is completed. We provide service from 8:00 a.m. to 5:00 p.m. in the customer's local time zone, Monday through Friday, excluding IBM holidays. If after 1:00 p.m. it is determined that onsite service is required, the customer can expect the service technician to arrive the morning of the following business day. For noncritical service requests, a service technician arrives by the end of the following business day.
9x5 next business day	A service technician is scheduled to arrive at your customer's location on the business day after we receive your call, following remote problem determination. We provide service from 8:00 a.m. to 5:00 p.m. in the customer's local time zone, Monday through Friday, excluding IBM holidays.

Table 20. Warranty service definitions

In general, the types of IBM ServicePacs are as follows:

- Warranty and maintenance service upgrades:
  - One, 2, 3, 4, or 5 years of 9x5 or 24x7 service coverage
  - Onsite repair from next business day to 4 or 2 hours
  - One or two years of warranty extension
- Remote technical support services:
  - o One or three years with 24x7 coverage (severity 1) or 9x5/next business day for all severities
  - o Installation and start-up support for System x servers
  - o Remote technical support for System x servers
  - o Software support Support Line:
    - Microsoft or Linux software
    - VMware
    - IBM Systems Director

# **Regulatory compliance**

The server conforms to the following regulations:

- FCC Verified to comply with Part 15 of the FCC Rules, Class A
- Canada ICES-003, issue 4, Class A
- UL/IEC 60950-1
- CSA C22.2 No. 60950-1
- NOM-019
- Argentina IEC60950-1
- Japan VCCI, Class A
- Australia/New Zealand AS/NZS CISPR 22, Class A
- IEC 60950-1(CB Certificate and CB Test Report)
- China CCC (GB4943), GB9254 Class A, GB17625.1
- Taiwan BSMI CNS13438, Class A; CNS14336-1
- Korea KN22, Class A; KN24
- Russia/GOST ME01, IEC-60950-1, GOST R 51318.22, GOST R 51318.24, GOST R 51317.3.2, and GOST R 51317.3.3
- IEC 60950-1 (CB Certificate and CB Test Report)
- CE Mark (EN55022 Class A, EN60950-1, EN55024, EN61000-3-2, and EN61000-3-3)
- CISPR 22, Class A
- TUV-GS (EN60950-1 /IEC60950-1, EK1-ITB2000)

# External disk storage expansion

The server supports attachment to external storage expansion enclosures, such as the EXP2500 series, by using the ServeRAID M5120 SAS/SATA Controller. The server can also be attached to supported external storage systems, such as the IBM System Storage® DS3500 series, by using a supported HBA (see the earlier "Storage HBA" section). The following table shows the RAID controllers and options for external disk storage expansion.

Feature code	Description	Maximum supported x3950 X6	Standard models where used
A1WX	ServeRAID M5120 SAS/SATA Controller	5	-
rades for t	he M5120		
A1J4	ServeRAID M5100 Series 512MB Flash/RAID 5 Upgrade	1	-
A1WY	ServeRAID M5100 Series 1GB Flash/RAID 5 Upgrade	1	-
emand upg	rades for the M5120		•
A2MD	ServeRAID M5100 Series SSD Caching Enabler	1*	-
A2MC	ServeRAID M5100 Series SSD Performance Key	1*	-
A1X3	ServeRAID M5100 Series RAID 6 Upgrade	1*	-
	code       A1WX       grades for th       A1J4       A1WY       emand upg       A2MD       A2MC	code       ServeRAID M5120 SAS/SATA Controller         A1WX       ServeRAID M5120 SAS/SATA Controller         prades for the M5120       A1J4         A1J4       ServeRAID M5100 Series 512MB Flash/RAID 5         Upgrade       Upgrade         A1WY       ServeRAID M5100 Series 1GB Flash/RAID 5 Upgrade         emand upgrades for the M5120       A2MD         A2MD       ServeRAID M5100 Series SSD Caching Enabler         A2MC       ServeRAID M5100 Series SSD Performance Key	codesupported x3950 X6A1WXServeRAID M5120 SAS/SATA Controller5prades for the M51205A1J4ServeRAID M5100 Series 512MB Flash/RAID 5 Upgrade1A1WYServeRAID M5100 Series 1GB Flash/RAID 5 Upgrade1A1WYServeRAID M5100 Series 1GB Flash/RAID 5 Upgrade1A1WYServeRAID M5100 Series SSD Caching Enabler1*A2MDServeRAID M5100 Series SSD Performance Key1*

\* These M5120 features upgrades require a cache memory upgrade (81Y4487 or 81Y4559).

The ServeRAID M5120 SAS/SATA Controller has the following specifications:

- Eight external 6 Gbps SAS/SATA ports
- Up to 6 Gbps throughput per port
- Two external x4 mini-SAS connectors (SFF-8088)
- Supports RAID 0, 1, and 10
- Supports RAID 5 and 50 with optional M5100 Series RAID 5 upgrades
- Supports RAID 6 and 60 with the optional M5100 Series RAID 6 upgrade
- Supports 512 MB or 1 GB flash-backed cache
- PCIe 3.0 x8 host interface
- Based on the LSI SAS2208 6 Gbps ROC controller
- Supports connectivity to the EXP2512 and EXP2524 storage expansion enclosures

For more information, see the IBM Redbooks Product Guide *ServeRAID M5120 SAS/SATA Controller for IBM System x*, TIPS0858, found at the following website: http://www.redbooks.ibm.com/abstracts/tips0858.html?Open The ServeRAID M5120 SAS/SATA Controller supports connectivity to the IBM System Storage external expansion enclosures that are listed in the following table. Up to nine expansion enclosures can be daisy-chained per one M5120 external port. For better performance, distribute expansion enclosures evenly across both M5120 ports.

Table 22. IBM S	ystem Storage external	expansion enclosures

Part number	Description	Maximum quantity supported per one M5120
174712X	IBM System Storage EXP2512 Express	18
174724X	IBM System Storage EXP2524 Express	9

The external SAS cables that are listed in the following table support connectivity between external expansion enclosures and the ServeRAID M5120 SAS/SATA Controller.

Table 23. External SAS cables for external storage expansion enclosures

Part number	Description	Maximum quantity supported per one enclosure
39R6531	IBM 3 m SAS Cable	1
39R6529	IBM 1 m SAS Cable	1

The following table lists the drives that are supported by EXP2512 external expansion enclosures.

Part number	Description	Maximum quantity supported per one enclosure			
3.5" NL SAS HS I	3.5" NL SAS HS HDDs				
49Y1903	1TB 7,200 rpm 6Gb SAS NL 3.5" HDD	12			
49Y1902	2TB 7,200 rpm 6Gb SAS NL 3.5" HDD	12			
90Y8720	3TB 7,200 rpm 6Gb SAS NL 3.5" HDD	12			
46W0975	4TB 7,200 rpm 6Gb SAS NL 3.5" HDD	12			
3.5" SAS HS HDI	3.5" SAS HS HDDs				
49Y1899	300GB 15,000 rpm 6Gb SAS 3.5" HDD	12			
49Y1900	450GB 15,000 rpm 6Gb SAS 3.5" HDD	12			
49Y1901	600GB 15,000 rpm 6Gb SAS 3.5" HDD	12			

Table 24. Drive options for EXP2512 external expansion enclosures

The following table lists the hard disk drives that are supported by EXP2524 external expansion enclosures.

Part number	Description	Maximum quantity supported per one enclosure		
2.5" NL SAS HS	2.5" NL SAS HS HDDs			
49Y1898	500GB 7,200 rpm 6Gb SAS NL 2.5" HDD	24		
81Y9952	1TB 7,200 rpm 6Gb SAS NL 2.5" HDD	24		
2.5" SAS HS HDI	Ds			
49Y1896	146GB 15,000 rpm 6Gb SAS 2.5" HDD	24		
81Y9944	300GB 15,000 rpm 6Gb SAS 2.5" HDD	24		
00W1595	600GB 10,000 rpm 6Gb SAS 2.5" HDD	24		
46W0970	900GB 10,000 rpm 6Gb SAS 2.5" HDD	24		
46W0980	1.2TB 10,000 rpm 6Gb SAS 2.5" HDD	24		
2.5" SAS HS SSDs				
49Y6072	200GB 6Gb SAS 2.5" SSD	24		
49Y6077	400GB 6Gb SAS 2.5" SSD	24		

Table 25. Drive options for EXP2524 external expansion enclosures

# External disk storage systems

The following table lists the external storage systems that are supported by the server and can be ordered through the System x sales channel. The server might support other IBM disk systems that are not listed in this table. For more information, see the IBM System Storage Interoperation Center found at <a href="http://www.ibm.com/systems/support/storage/ssic">http://www.ibm.com/systems/support/storage/ssic</a>.

Part number	Description
1746A2D	IBM System Storage DS3512 Express Dual Controller Storage System
1746A2S	IBM System Storage DS3512 Express Single Controller Storage System
1746A4D	IBM System Storage DS3524 Express Dual Controller Storage System
1746A4S	IBM System Storage DS3524 Express Single Controller Storage System
181494H	IBM System Storage DS3950 Model 94
181498H	IBM System Storage DS3950 Model 98
181492H	IBM System Storage EXP395 Expansion Unit
1746A2E	IBM System Storage EXP3512 Express Storage™ Expansion Unit
1746A4E	IBM System Storage EXP3524 Express Storage Expansion Unit

Table 26. External disk storage systems

For more information, see the list of IBM Redbooks Product Guides in the System Storage category found at http://www.redbooks.ibm.com/portals/systemx?Open&page=pg&cat=externalstorage.

## External backup units

The server supports the external backup attachment options that are listed in the following table.

Part number	Description		
External tape expa	nsion enclosures for internal tape drives		
87651UX	1U Tape Drive Enclosure		
8767HHX	Half High Tape Drive Enclosure		
87651NX	1U Tape Drive Enclosure (with Nema 5-15P LineCord)		
8767HNX	Half High Tape Drive Enclosure (with Nema 5-15P LineCord)		
Tape enclosure ad	Tape enclosure adapters (with cables)		
40K2599	SAS Enclosure Adapter Kit		
Internal backup driv	ves supported by external tape enclosures		
43W8478	IBM Half High LTO Gen 3 SAS Tape Drive		
44E8895	IBM Half High LTO Gen 4 SAS Tape Drive		
49Y9898	IBM Half High LTO Gen 5 Internal SAS Tape Drive		
00D8924	IBM Half High LTO Ultrium Gen 6 Internal SAS Tape Drive		

Table 27. External backup options (Part 1)

Part number	Description
External backup ur	nits*
36251TY	IBM RDX External USB 3.0 Dock with 1TB Cartridge
362532Y	IBM RDX External USB 3.0 Dock with 320GB Cartridge
362550Y	IBM RDX External USB 3.0 Dock with 500GB Cartridge
3628L3X	IBM Half High LTO Gen 3 External SAS Tape Drive (with US power cord)
3628L4X	IBM Half High LTO Gen 4 External SAS Tape Drive (with US power cord)
3628L5X	IBM Half High LTO Gen 5 External SAS Tape Drive (with US power cord)
3628N3X	IBM Half High LTO Gen 3 External SAS Tape Drive (without power cord)
3628N4X	IBM Half High LTO Gen 4 External SAS Tape Drive (without power cord)
3628N5X	IBM Half High LTO Gen 5 External SAS Tape Drive (without power cord)
3580S3V	System Storage TS2230 Tape Drive Express Model H3V
3580S4V	System Storage TS2240 Tape Drive Express Model H4V
3580S5E	System Storage TS2250 Tape Drive Express Model H5S
3580S5X	System Storage TS2350 Tape Drive Express Model S53
3572S4R	TS2900 Tape Library with LTO4 HH SAS drive & rack mount kit
3572S5R	TS2900 Tape Library with LTO5 HH SAS drive & rack mount kit
35732UL	TS3100 Tape Library Model L2U Driveless
35734UL	TS3200 Tape Library Model L4U Driveless
46X2682†	LTO Ultrium 5 Fibre Channel Drive
46X2683†	LTO Ultrium 5 SAS Drive Sled
46X2684†	LTO Ultrium 5 Half High Fibre Drive Sled
46X2685†	LTO Ultrium 5 Half High SAS Drive Sled
46X6912†	LTO Ultrium 4 Half High Fibre Channel Drive Sled
46X7117†	LTO Ultrium 4 Half High SAS DriveV2 Sled
46X7122†	LTO Ultrium 3 Half High SAS DriveV2 Sled

Table 27.	External	backup	options	(Part 2)
-----------	----------	--------	---------	----------

\* Note: The external tape drives that are listed can be ordered through the System x sales channel. The server might support other IBM tape drives that are not listed in this table. For more information, see the IBM System Storage Interoperability Center.

† Note: These part numbers are the tape drives options for 35732UL and 35734UL.

For more information, see the list of IBM Redbooks Product Guides in the Backup units category found at the following address:

http://www.redbooks.ibm.com/portals/systemx?Open&page=pg&cat=tape

### **Top-of-rack Ethernet switches**

The server supports the top-of-rack Ethernet switches from IBM System Networking that are listed in the following table.

Part number	Description	
IBM System Netwo	rking - 1 Gb top-of-rack switches	
0446013	IBM System Networking RackSwitch™ G8000R	
7309CFC	IBM System Networking RackSwitch G8000F	
7309CD8	IBM System Networking RackSwitch G8000DC	
7309G52	IBM System Networking RackSwitch G8052R	
730952F	IBM System Networking RackSwitch G8052F	
427348E	IBM Ethernet Switch J48E	
6630010	Juniper Networks EX2200 24 Port	
6630011	Juniper Networks EX2200 24 Port with PoE	
6630012	Juniper Networks EX2200 48 Port	
6630013	Juniper Networks EX2200 48 Port with PoE	
IBM System Netwo	rking - 10 Gb top-of-rack switches	
7309DRX	IBM System Networking RackSwitch G8264CS (Rear to Front)	
7309DFX	IBM System Networking RackSwitch G8264CS (Front to Rear)	
7309BD5	IBM System Networking RackSwitch G8124DC	
7309BR6	IBM System Networking RackSwitch G8124ER	
7309BF7	IBM System Networking RackSwitch G8124EF	
7309G64	IBM System Networking RackSwitch G8264R	
730964F	IBM System Networking RackSwitch G8264F	
7309CR9	IBM System Networking RackSwitch G8264TR	
7309CF9	IBM System Networking RackSwitch G8264TF	
0719410	Juniper Networks EX4500 - Front to Back Airflow	
0719420	Juniper Networks EX4500 - Back to Front Airflow	
IBM System Netwo	rking - 40 Gb top-of-rack switches	
8036BRX	IBM System Networking RackSwitch G8332 (Rear to Front)	
8036BFX	IBM System Networking RackSwitch G8332 (Front to Rear)	
8036ARX	IBM System Networking RackSwitch G8316R	
8036AFX	IBM System Networking RackSwitch G8316F	

Table 28. IBM System Networking - Top-of-rack switches

For more information, see the list of IBM Redbooks Product Guides in the Top-of-rack switches category: http://www.redbooks.ibm.com/portals/systemx?Open&page=pg&cat=tor

#### Uninterruptible power supply units

The server supports attachments to the uninterruptible power supply (UPS) units that are listed in the following table.

Part number	Description	
Rack-mounted UPS		
24195KX	IBM UPS5000	
21303RX	IBM UPS 7500XHV	
21304RX	IBM UPS 10000XHV	
53952AX	IBM 2200VA LCD 2U Rack UPS (100V/120V)	
53952KX	IBM 2200VA LCD 2U Rack UPS (230V)	
53953AX	IBM 3000VA LCD 3U Rack UPS (100 V/120 V)	
53953JX	IBM 3000VA LCD 3U Rack UPS (200 V/208 V)	
53956AX	IBM 6000VA LCD 4U Rack UPS (200 V/208 V)	
53956KX	IBM 6000VA LCD 4U Rack UPS (230 V)	
53959KX	IBM 11000VA LCD 5U Rack UPS (200V/208V/230V)	

Table 29. Uninterruptible power supply units

For more information, see the list of IBM Redbooks Product Guides in the Power infrastructure category found at the following address:

http://www.redbooks.ibm.com/portals/systemx?Open&page=pg&cat=power

## Power distribution units

The server supports attachments to the power distribution units (PDUs) that are listed in the following table.

Table 30	. Power	distribution	units	(part 1)	)
----------	---------	--------------	-------	----------	---

Part number	Description	
Switched and Monitored PDUs		
46M4002	IBM 1U 9 C19/3 C13 Active Energy Manager DPI PDU	
46M4003	IBM 1U 9 C19/3 C13 Active Energy Manager 60A 3 Phase PDU	
46M4004	IBM 1U 12 C13 Active Energy Manager DPI PDU	
46M4005	IBM 1U 12 C13 Active Energy Manager 60A 3 Phase PDU	
46M4167	IBM 1U 9 C19/3 C13 Switched and Monitored 30A 3 Phase PDU	
46M4116	IBM 0U 24 C13 Switched and Monitored 30A PDU	
46M4119	IBM 0U 24 C13 Switched and Monitored 32A PDU	
46M4134	IBM 0U 12 C19/12 C13 Switched and Monitored 50A 3 Phase PDU	
46M4137	IBM 0U 12 C19/12 C13 Switched and Monitored 32A 3 Phase PDU	
Enterprise PDUs		
71762MX	IBM Ultra Density Enterprise PDU C19 PDU+ (WW)	
71762NX	IBM Ultra Density Enterprise PDU C19 PDU (WW)	
71763MU	IBM Ultra Density Enterprise PDU C19 3 Phase 60A PDU+ (NA)	
71763NU	IBM Ultra Density Enterprise PDU C19 3 Phase 60A PDU (NA)	
39M2816	IBM DPI C13 Enterprise PDU without power cord	
39Y8923	DPI 60A Three Phase C19 Enterprise PDU with IEC309 3P+G (208 V) fixed power cord	
39Y8941	DPI Single Phase C13 Enterprise PDU without power cord	
39Y8948	DPI Single Phase C19 Enterprise PDU without power cord	
Front-end PDUs		
39Y8934	DPI 32 amp/250 V Front-end PDU with IEC 309 2P+Gnd connector	
39Y8935	DPI 63 amp/250 V Front-end PDU with IEC 309 2P+Gnd connector	
39Y8938	30 amp/125 V Front-end PDU with NEMA L5-30P connector	
39Y8939	30 amp/250 V Front-end PDU with NEMA L6-30P connector	
39Y8940	60 amp/250 V Front-end PDU with IEC 309 60A 2P+N+Gnd connector	

Part number	Description
Universal PDUs	
39Y8951	DPI Universal Rack PDU with US LV and HV power cords
39Y8952	DPI Universal Rack PDU with CEE7-VII Europe LC
39Y8953	DPI Universal Rack PDU with Denmark LC
39Y8954	DPI Universal Rack PDU with Israel LC
39Y8955	DPI Universal Rack PDU with Italy LC
39Y8956	DPI Universal Rack PDU with South Africa LC
39Y8957	DPI Universal Rack PDU with UK LC
39Y8958	DPI Universal Rack PDU with AS/NZ LC
39Y8959	DPI Universal Rack PDU with China LC
39Y8962	DPI Universal Rack PDU (Argentina)
39Y8960	DPI Universal Rack PDU (Brazil)
39Y8961	DPI Universal Rack PDU (India)
0U Basic PDUs	
46M4122	IBM 0U 24 C13 16A 3 Phase PDU
46M4125	IBM 0U 24 C13 30A 3 Phase PDU
46M4128	IBM 0U 24 C13 30A PDU
46M4131	IBM 0U 24 C13 32A PDU
46M4140	IBM 0U 12 C19/12 C13 60A 3 Phase PDU
46M4143	IBM 0U 12 C19/12 C13 32A 3 Phase PDU

Table 30. Power distribution units (part 2)

For more information, see the list of IBM Redbooks Product Guides in the Power infrastructure category found at the following address:

http://www.redbooks.ibm.com/portals/systemx?Open&page=pg&cat=power

#### **Rack cabinets**

The server supports the rack cabinets that are listed in the following table.

Part number	Description	Supported by x3950 X6	Maximum supported x3950 X6
2018-86X	IBM 11U Office Enablement Kit	No	Not applicable
9307-2PX	IBM 25U Static S2 Standard Rack	No	Not applicable
9307-2RX	IBM 25U Standard Rack	No	Not applicable
9307-4RX	IBM 42U Standard Rack	No	Not applicable
9307-4XX	IBM 42U Standard Rack Extension	No	Not applicable
9308-4EX	IBM 42U Enterprise Expansion Rack	Yes*	5
9308-4PX	IBM 42U Enterprise Rack	Yes*	5
9360-4PX	IBM 42U 1200mm Deep Dynamic Rack	Yes	5
9360-4EX	IBM 42U 1200mm Deep Dynamic Expansion Rack	Yes	5
9361-4PX	IBM 42U 1200mm Deep Static Rack	Yes	5
9361-4EX	IBM 42U 1200mm Deep Static Expansion Rack	Yes	5
9362-4PX	IBM 47U 1200mm Deep Static Rack	Yes	5
9362-4EX	IBM 47U 1200mm Deep Static Expansion Rack	Yes	5
9363-4CX	IBM PureFlex System 42U Rack	Yes	5
9363-4DX	IBM PureFlex System 42U Expansion Rack	Yes	5
9363-4PX	IBM 42U 1100mm Dynamic Rack	Yes	5
9363-4EX	IBM 42U 1100mm Dynamic Expansion Rack	Yes	5
1410-2RX	Intelligent Cluster 25U Rack Family	No	Not applicable
1410-4RX	Intelligent Cluster 42U Rack Family	Yes*	5
1410-PRA	Intelligent Cluster 42U 1200mm Deep Rack Family	Yes	5
1410-PRB	Intelligent Cluster 42U 1100mm Enterprise V2 Rack Family	Yes	5
7200-4PX	Smart Analytics 42U Rack Family	Yes	5

\* No support for Full-length I/O Books

For more information, see the list of IBM Redbooks Product Guides in the Rack cabinets and options category found at the following address:

http://www.redbooks.ibm.com/portals/systemx?Open&page=pg&cat=rack

#### **Rack options**

The server supports the rack console switches and monitor kits that are listed in the following table.

Part number	Feature code	Description		
Monitor kits and keyboard trays				
17238BX	АЗЕК	IBM 1U 18.5" Standard Console		
17238EX	A3EL	IBM 1U 18.5" Enhanced Media Console		
172317X	0051	1U 17in Flat Panel Console Kit		
172319X	0052	1U 19in Flat Panel Console Kit		
Console switches	•			
3858D3X	3858HC1 fc A4X1	Avocent Universal Management Gateway 6000 for IBM		
1754D2X	6695	IBM Global 4x2x32 Console Manager (GCM32)		
1754D1X	6694	IBM Global 2x2x16 Console Manager (GCM16)		
1754A2X	0726	IBM Local 2x16 Console Manager (LCM16)		
1754A1X	0725	IBM Local 1x8 Console Manager (LCM8)		
Console cables				
43V6147	3757	IBM Single Cable USB Conversion Option (UCO)		
39M2895	3756	IBM USB Conversion Option (4 Pack UCO)		
46M5383	5341	IBM Virtual Media Conversion Option Gen2 (VCO2)		
46M5382	5340	IBM Serial Conversion Option (SCO)		

Table 32. Rack options

For more information, see the list of IBM Redbooks Product Guides in the Rack cabinets and options category: http://www.redbooks.ibm.com/portals/systemx?Open&page=pg&cat=rack

#### **IBM Global Financing**

IBM Global Financing can help you obtain the IT solution that you need while preserving funding for other strategic investments and optimizing cash flow. Our Fair Market Value (FMV) lease helps ensure that you have the latest IBM technology and with our mid-lease upgrade capability, you can increase the capacity of the system with little to no change in monthly payments. At the end of the lease, take advantage of our flexible end-of-lease options to fit your changing business needs. IBM Global Financing has the breadth and depth of offerings, longevity, proven success, and global reach to help you develop a robust financing and asset management strategy that provides you the opportunity to leverage new technologies and turn your ambitious vision into a tangible solution.

Here are some other reasons why working with us makes solid financial sense:

- Expand your purchasing power: Affordable monthly payments allow you to change the technology acquisition discussion from "what can I afford right now" to "what solution is really right for my business." IBM Global Financing allows you to expand your purchase power to get you the right solution.
- Accelerate your project's cash flow break-even point: Acquire your IBM technology today and begin to
  realize its benefits now. An FMV lease can help you get the solution that you need now, with low
  monthly payments that better align upfront costs with the anticipated return on investment from the
  technology.
- Easy to acquire with affordable rates: We offer one-stop shopping for a total IT solution, so you can acquire IBM hardware, software, services, and the financing you need from one IT provider.

Plus, we provide simple, easy-to-understand contracts and quick approvals. As the world's largest IT financing provider, with an asset base of US\$35.8 billion and over 125,000 customers, IBM Global Financing offers highly competitive rates that promote low total cost of ownership and low monthly payments.

IBM Global Financing operates in more than 50 countries. Go to http://ibm.com/financing for financing options in your country and to contact a local financing specialist.

IBM Global Financing offerings are provided through IBM Credit LLC in the United States and other IBM subsidiaries and divisions worldwide to qualified commercial and government clients. Rates and availability subject to client's credit rating, financing terms, offering type, equipment, and product type and options, and may vary by country. Non-hardware items must be one-time, non-recurring charges and are financed by means of loans. Other restrictions may apply. Rates and offerings are subject to change, extension or withdrawal without notice and may not be available in all countries. Contact your local IBM Global Financing representative for additional detail.

#### Related publications and links

For more information, see these resources:

- IBM System x3850 X6 and x3950 X6 product page http://www.ibm.com/systems/x/hardware/rack/x3850X6/index.html
- ServerProven hardware compatibility page for the x3850 X6 and x3950 X6 http://www.ibm.com/systems/info/x86servers/serverproven/compat/us/xseries/3837.html
- IBM Redbooks Product Guides for IBM System x servers and options http://www.redbooks.ibm.com/portals/systemx?Open&page=pgbycat
- Configuration and Option Guide http://www.ibm.com/systems/xbc/cog/
- xREF IBM System x Reference Sheets http://www.redbooks.ibm.com/xref
- IBM System x Support Portal http://ibm.com/support/entry/portal/ http://ibm.com/support/entry/portal/overview/hardware/systems/system\_x/system\_x3850\_X6 http://ibm.com/support/entry/portal/overview/hardware/systems/system\_x/system\_x3950\_X6
- IBM System Storage Interoperation Center
   http://www.ibm.com/systems/support/storage/ssic

# Notices

This information was developed for products and services offered in the U.S.A.

IBM may not offer the products, services, or features discussed in this document in other countries. Consult your local IBM representative for information on the products and services currently available in your area. Any reference to an IBM product, program, or service is not intended to state or imply that only that IBM product, program, or service may be used. Any functionally equivalent product, program, or service that does not infringe any IBM intellectual property right may be used instead. However, it is the user's responsibility to evaluate and verify the operation of any non-IBM product, program, or service. IBM may have patents or pending patent applications covering subject matter described in this document. The furnishing of this document does not give you any license to these patents. You can send license inquiries, in writing, to:

#### IBM Director of Licensing, IBM Corporation, North Castle Drive, Armonk, NY 10504-1785 U.S.A.

The following paragraph does not apply to the United Kingdom or any other country where such provisions are inconsistent with local law: INTERNATIONAL BUSINESS MACHINES CORPORATION PROVIDES THIS PUBLICATION "AS IS" WITHOUT WARRANTY OF ANY KIND, EITHER EXPRESS OR IMPLIED, INCLUDING, BUT NOT LIMITED TO, THE IMPLIED WARRANTIES OF NON-INFRINGEMENT, MERCHANTABILITY OR FITNESS FOR A PARTICULAR PURPOSE. Some states do not allow disclaimer of express or implied warranties in certain transactions, therefore, this statement may not apply to you. This information could include technical inaccuracies or typographical errors. Changes are periodically made to the information herein; these changes will be incorporated in new editions of the publication. IBM may make improvements and/or changes in the product(s) and/or the program(s) described in this publication at any time without notice.

Any references in this information to non-IBM Web sites are provided for convenience only and do not in any manner serve as an endorsement of those Web sites. The materials at those Web sites are not part of the materials for this IBM product and use of those Web sites is at your own risk.IBM may use or distribute any of the information you supply in any way it believes appropriate without incurring any obligation to you. Information concerning non-IBM products was obtained from the suppliers of those products, their published announcements or other publicly available sources. IBM has not tested those products. Questions on the capabilities of non-IBM products should be addressed to the suppliers of those products. This information contains examples of data and reports used in daily business operations. To illustrate them as completely as possible, the examples include the names of individuals, companies, brands, and products. All of these names are fictitious and any similarity to the names and addresses used by an actual business enterprise is entirely coincidental.

Any performance data contained herein was determined in a controlled environment. Therefore, the results obtained in other operating environments may vary significantly. Some measurements may have been made on development-level systems and there is no guarantee that these measurements will be the same on generally available systems. Furthermore, some measurement may have been estimated through extrapolation. Actual results may vary. Users of this document should verify the applicable data for their specific environment.

#### COPYRIGHT LICENSE:

This information contains sample application programs in source language, which illustrate programming techniques on various operating platforms. You may copy, modify, and distribute these sample programs in any form without payment to IBM, for the purposes of developing, using, marketing or distributing application programs conforming to the application programming interface for the operating platform for which the sample programs are written. These examples have not been thoroughly tested under all conditions. IBM, therefore, cannot guarantee or imply reliability, serviceability, or function of these programs.

#### © Copyright International Business Machines Corporation 2014. All rights reserved.

Note to U.S. Government Users Restricted Rights -- Use, duplication or disclosure restricted by GSA ADP Schedule Contract with IBM Corp.

This document was created or updated on February 28, 2014.

Send us your comments in one of the following ways:

- Use the online Contact us review form found at: ibm.com/redbooks
- Send your comments in an e-mail to: redbook@us.ibm.com
- Mail your comments to: IBM Corporation, International Technical Support Organization Dept. HYTD Mail Station P099 2455 South Road Poughkeepsie, NY 12601-5400 U.S.A.

This document is available online at http://www.ibm.com/redbooks/abstracts/tips1132.html .

## Trademarks

IBM, the IBM logo, and ibm.com are trademarks or registered trademarks of International Business Machines Corporation in the United States, other countries, or both. These and other IBM trademarked terms are marked on their first occurrence in this information with the appropriate symbol (® or ™), indicating US registered or common law trademarks owned by IBM at the time this information was published. Such trademarks may also be registered or common law trademarks in other countries. A current list of IBM trademarks is available on the Web at http://www.ibm.com/legal/copytrade.shtml

The following terms are trademarks of the International Business Machines Corporation in the United States, other countries, or both:

Active Energy Manager™	PureFlex™
Calibrated Vectored Cooling™	RackSwitch™
Express Storage™	Redbooks®
IBM®	Redbooks (logo)®
IBM Systems Director®	ServerProven®

ServicePac® System Storage® System x® X-Architecture®

The following terms are trademarks of other companies:

Intel, Intel Xeon, Intel Iogo, Intel Inside Iogo, and Intel Centrino Iogo are trademarks or registered trademarks of Intel Corporation or its subsidiaries in the United States and other countries.

Linux is a trademark of Linus Torvalds in the United States, other countries, or both.

LTO, Ultrium, the LTO Logo and the Ultrium logo are trademarks of HP, IBM Corp. and Quantum in the U.S. and other countries.

Microsoft, Windows, and the Windows logo are trademarks of Microsoft Corporation in the United States, other countries, or both.

Other company, product, or service names may be trademarks or service marks of others.