

# ANNUAL REPORT 2019-20

THE ADOR GROUP













## **OUR BRAND PARTNERS**



An online curation of the cleanest and safest beauty brands from across the world



A happy range of cleansers and lotions, hand-crafted for children aged 4 and up



An international manufacturer of funky, cruelty-free toiletries

## **BOOTH & BERKELEY**

An experiential head-to-toe range of men's grooming essentials



A line of hygienic personal care products that keep the everyday woman safe



A WHO guidelines complaint range of sanitation products

# **BOARD MEMBERS**

Tanya Advani

*Gaurav Lalwani* 

Sandeep Ahuja

INDEPENDENT DIRECTOR

Navroze Marshall

Deep Lalvani CHAIRMAN

# MANAGEMENT TEAM

CK Venugopal

Mahesh

ACCOUNTS MANAGER

G. Murugan

GENERAL MANAGER, PRODUCTION

### Pinki Sharma

COMPANY SECRETARY & COMPLIANCE OFFICER

# OVERVIEW

Ador Multiproducts Ltd., an Ador Group Company is a leading manufacturer of personal care and skincare products. As a preferred third party manufacturer to leading domestic and International brands, the company provides end-to-end solutions from product conceptualization to development to manufacturing to supply chain support.

Ador Group has nurtured and grown businesses for over 112 years now and Ador Multiproducts forms an integrated part in the Group's diversified portfolio, addressing the FMCG industry.

## MISSION

To supply best in class products and services to all our customers, with the highest level of ethics and efficiency

## VISION

To be India's largest and most preferred manufacturer of hand sanitisers and personal care products, providing complete end-to-end solutions for all brand partners.

# **OUR ECOSYSTEM**

A complete solution provider


Building India's personal care ecosystem





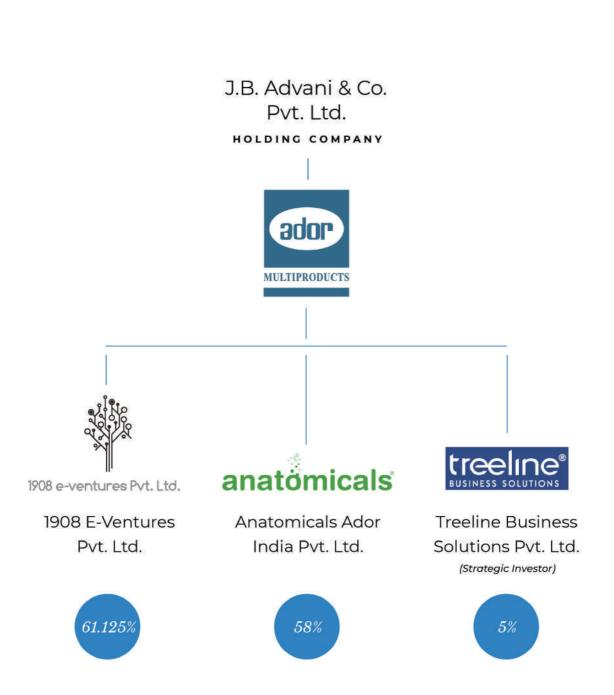
Supply Chain Management

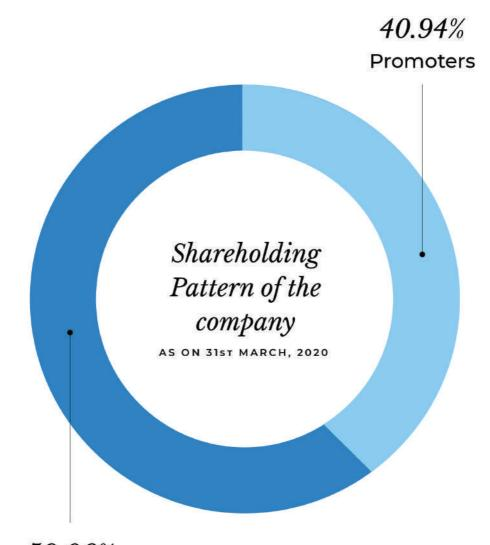












59.06% Public Shareholding

#### CONTENTS

#### PAGE NO.

Corporate Information	02
Notice to the members	03
Instructions for Remote E-Voting	06
Board's Report	14
Management Discussion & Analysis	21
Form AOC-1	23
Extract of Annual Return in form MGT-9	24
Secretarial Audit Report	32
Particulars of Employees and Related Disclosures	33
Declaration Regarding Compliance of Company's Code of Conduct	38
Standalone Financial Statements	
Independent Auditors' Report	39
Balance Sheet	49
Statement of Profit and Loss	50
Cash Flow Statement	51
Notes	55
Consolidated Financial Statements	
Independent Auditors' Report	79
Balance Sheet	86
Statement of Profit and Loss	87
Cash Flow Statement	89
Notes	91

### ADOR MULTI PRODUCTS LIMITED

#### **CORPORATE INFORMATION**

BOARD OF DIRECTORS

MR. DEEP A.LALVANI Chairman

MS. TANYA HALINA ADVANI Non-Executive Director (Appointed w.e.f. 12<sup>th</sup> November, 2019)

**MR. NAVROZE S. MARSHALL** Independent Director

MR. GAURAV LALWANI Independent Director

MR. SANDEEP AHUJA Independent Director (Appointed w.e.f. 14<sup>th</sup> February, 2020)

MS. TINA RATAN Whole Time Director& Chief Financial Officer (Appointed w.e.f 12<sup>th</sup> November, 2019)

CHIEF FINANCIAL OFFICER

DEEP A. LALVANI (till 12th Nov. 2019)

COMPANY SECRETARY & COMPLIANCE OFFICER

**REGISTERED OFFICE** 

#### PINKI SHARMA

#### ADOR MULTI PRODUCTS LIMITED

Ador House, 5th Floor, 6 K DubashMarg, Fort, Mumbai – 400 001 (MH) Email: cs.adormultiproducts@gmail.com Web site: <u>www.adormultiproducts.com</u> CIN: L85110MH1948PLC310253

#### **PRODUCTION FACILITIES**

#### STATUTORY AUDITORS

REGISTRAR AND SHARE TRANSFER AGENT

#### PONDICHERRY

PRAVEEN & MADAN (Formerly known as Srinivas And Subbalakshmi) Firm Reg.No. 011350S Chartered Accountants, Bangalore.

#### CANBANK COMPUTER SERVICES LIMITED

CIN: U85110KA1994PLC016174 J. P. Royale, Ist Floor, 218, 2nd Main, Sampige Road, Near 14th Cross, Malleswaram, Bengaluru – 560 003. Telephone Nos: 080 – 23469661 / 62/64/65 Fax No.: 080 – 23469667 Email id: canbankrta@ccsl.co.in

BANKER

#### CANARA BANK HDFC BANK

#### NOTICE

NOTICE is hereby given that the 72nd Annual General Meeting of the Members of the Company will be held on Monday, 28th September, 2020 at 11:00 AM through Video Conferencing ('VC')/Other Audio Visual Means ('OAVM') facility to transact the following business: ORDINARY BUSINESS:

#### 1. Adoption of the Annual Financial Statements and reports thereon for the year ended on 31st March, 2020.

To receive, consider and adopt the Audited Financial Statements (Standalone and Consolidated) for the year ended 31st March, 2020 consisting of Audited Balance Sheet as at 31st March 2020 and the Statement of Profit and Loss for the year ended on that date together with the Report of Board of Directors and Auditors thereon.

## 2. To re-appoint Mr.Deep Lalvani, Director who retires by rotation.

To appoint a director in place of Mr. Deep Lalvani (DIN: 01771000) who retires by rotation and, being eligible, offers himself for re-appointment.

#### SPECIAL BUSINESS:

3. To consider appointment of Mr. Sandeep Ahuja (DIN: 00043118) as an Independent Director of the Company and if thought fit, to pass, the following resolution as an **Ordinary Resolution:** 

"RESOLVED THAT pursuant to the provisions of Section 149, 150, 152 read with Schedule IV and other applicable provisions of the Companies Act. 2013 (the Act) and the Companies (Appointment and Qualifications of Directors) Rules, 2014, (including any statutory modification(s) or re-enactment(s) thereof for the time being in force) and Securities and Exchange Board of India (Listing Obligations and Disclosure Requirements) Regulations, 2015 ('Listing Regulations'), on the recommendation of the Nomination & Remuneration Committee and approval of the Board of Directors for appointment of Mr. SandeepAhuja (DIN: 00043118) as an Additional Director in the capacity of an Independent Director of the Company w.e.f. February 14, 2020, who has submitted a declaration that he meets the criteria for independence as provided under Section 149(6) of the Act and Regulation 16(1) (b) of the Listing Regulations and is eligible for appointment, and in respect of whom the Company has received a notice in writing in terms of Section 160(1) of the Act and who holds office as such up to the date of ensuing Annual General Meeting, be and is hereby, appointed as a Non-Executive Independent Director of the Company not liable to retire by rotation, to hold office for a period of 5 (Five) years consecutive years effective from February 14, 2020."

4. To consider and approve cancellation of 1,89,045 Unsubscribed Equity Share Capital of the Company and, if thought fit, to pass, the following Resolution as a Ordinary Resolution:

"RESOLVED THAT in accordance with the provisions of Section 61 and other applicable provisions, if any, of the Companies Act, 2013 (including any statutory modification or re-enactment thereof for the time being in force) and rules framed thereunder, enabling provisions of the Articles of Association of the company and subject to all other necessary approvals, permissions, consents, sanctions, if required, of concerned statutory authority and subject to such conditions and modifications as may be prescribed by any of them while granting such approvals. permissions, consent of the shareholders be and is hereby accorded to cancel the 1,89,045 (One Lakh Eighty Nine Thousand and Forty Five) Equity Shares of Rs. 10/- (Ten) each which have not been taken/subscribed by person to whom so offered from Issued Equity Share Capital of the Company.

**RESOLVED FURTHER THAT** Board of Directors of the Company be and is hereby authorized to do all such acts, deeds and things as in its absolute discretion they may think necessary, expedient or desirable including of filing forms with the Registrar of Companies or any other regulatory authority to settle any question or doubt that may arise in relation thereto in order to give effect to the foregoing resolution andto seek such approval/ consent from the government departments as may be required in this regard.

**RESOLVED FURTHER THAT** Mr. Deep Ashda Lalvani, Director and Ms. Pinki Sharma, Company Secretary of the Company be and is here by authorized to take requisite actions including carrying out Corporate Action in this regard."

5. To consider and approve the increase in limits under Section 186 of the Companies Act, 2013 and, if thought fit, to pass, the following Resolution as a **Special Resolution**:

**"RESOLVED THAT** pursuant to Section 186 of the Companies Act, 2013 read with the Companies (Meetings of Board and its Powers) Rules, 2014 (including any statutory modifications or reenactment thereof for the time being in force) and subject to such approvals, consents, sanctions and permissions as may be necessary, the consent of the members of the Company be and is hereby accorded to the Board of Directors (herein after referred to as 'Board', which term shall be deemed to include any committee there of) to give any loan to any person or any other body corporate; give any guarantee or provide any security in connection with a loan to any other body corporate or person and acquire by way of subscription, purchase or otherwise, the securities of any other body corporate, as they may in their absolute discretion deem beneficial and in the interest of the Company, subject however that the aggregate of the loans and investments so far made in and the amount for which guarantees or securities have so far been provided to all persons or bodies corporate along with the additional investments, loans, guarantees or securities proposed to bemade or given or provided by the Company, from time to time, in future, shall not exceed a sum of Rs. 15 Crores (Rupees Fifteen Crores only) over and above the limit of 60% of thepaid-up share capital, free reserves and securities premium account of the Company or 100% of free reserves and securities premium account of the Company, whichever is more, as prescribed under Section 186 of the Companies Act, 2013.

**RESOLVED FURTHER THAT** the Board of Directors (or a Committee thereof constituted for this purpose) be and ishereby authorized to take all such steps as may be necessary, proper and expedient to give effect to this Resolution."

6. To consider and approve limit of Loans, Investments, Guarantee or Security under Section 185 of the Companies Act, 2013 and, if thought fit, to pass, the following Resolution as a Special Resolution:

"RESOLVED THAT pursuant to the provisions of Section 185 of the Companies Act, 2013 as amended by the Companies (Amendment) Act. 2017, the consent of the members be and is hereby accorded for making of loans including loan represented by Book Debt, and / or giving of guarantee(s), and / or providing of security(ies) in connection with any loan taken / to be taken by 1908 E-Ventures Private Limited, Associate Company and being an entity covered under the category of 'a person in whom any of the Director of the Company is interested' as specified in the explanation to sub-section 2 of Section 185 of the Companies Act, 2013, of an aggregate outstanding amount not exceeding Rs. 10 Crores (Rupees Ten Crores Only).

**RESOLVED FURTHER THAT** for the purpose of giving effect to this resolution, the Board of Directors (hereinafter referred to as 'Board', which term shall be deemed to include any committee thereof) be and is hereby authorised to negotiate, finalise and agree to the terms and conditions of the aforesaid loan / guarantee/ security, and to take all necessary acts, deeds and things in order to comply with all the legal and procedural formalities and to do all such acts, deeds, things incidental or expedient thereto and as the Board may think fit and suitable."

7. To consider and approve Related Party Transaction under Section 188 of the Companies Act, 2013 and, if thought fit, to pass, the following Resolution as a Special Resolution:

**"RESOLVED THAT** pursuant to Section 188 and other applicable provisions if any, of the Companies Act, 2013, interms of the Rule 15 of the Companies (Meetings of Board and its Powers) Rule 2014 and subject to such other Regulations, Guidelines and Laws (including any statutory modifications or reenactment thereof for the time being in force), the consent of the members of the Company be and is herebyaccorded to the Board for ratification of transactions and for entering into any contracts and / or arrangements for a period of 3 years from 1st April, 2019 to 31st March, 2022 as per the details given below:

Sr.	Name of	Nature of	Transaction
No.	Related Party	Transaction	Amount (in Rs.)
1.	1908 E-Ventures	Sale of	5 Crores
	Private Limited	goods	per annum
2.	1908 E-Ventures	Purchase o	f 5 Crores
	Private Limited	Goods	per annum

**RESOLVED FURTHER THAT**for the purpose of giving effect to this resolution, the Board of Directors (hereinafter referred to as 'Board', which term shall be deemed to include any committee thereof) be and ishereby authorized to agree, make, accept and finalize all such terms, condition(s), modification(s) andalteration(s) as it may deem fit within the aforesaid limits and and to do all such acts, deeds, things incidental or expedient thereto and as the Board may think fit and suitable."

By order of the Board For Ador Multi Products Ltd. Sd/-Deep A Lalvani Director DIN: 01771000 Mumbai 13th Aug, 2020

#### Registered Office:

CIN: L85110MH1948PLC310253 Ador House, 5th Floor, 6 K Dubash Marg, Fort, Mumbai – 400 001 email: cs.adormultiproducts@gmail.com

#### NOTES:

- In view of the continuing COVID-19 pandemic, the Ministry of Corporate Affairs ('MCA') has vide its circular dated 5<sup>th</sup> May, 2020 read with circular dated 08<sup>th</sup> April, 2020 and 13<sup>th</sup> April, 2020 (collectively referred to as 'MCA Circulars') and SEBI Circular dated 12 May 2020 permitted holding of Annual General Meeting through VC / OAVM facility, without the physical presence of the members at a common venue. In compliance with the provisions of the Companies Act, 2013, SEBI (Listing Obligations and Disclosure Requirements) Regulations, 2015 and MCA Circulars, the AGM of the company is being conducted through VC / OAVM herein after called as E-AGM.
- The meeting shall be deemed to be conducted at the Registered Office of the company at Ador House, 5<sup>th</sup> Floor, 6 K DubashMarg,Fort, Mumbai – 400 001 (MH)
- 3. Pursuant to provisions of the Act, a member entitled to attend and vote at the meeting is entitled to appoint a proxy to attend and vote instead of himself/ herself and such proxy need not be a member of the company. Since the AGM is being held pursuant to the MCA Circulars through VC / OAVM facility, physical attendance of the members has been dispensed with. Accordingly, the facility for appointment of proxies by the members will not be available for the AGM and hence the proxy form and attendance slip are not annexed to this Notice. However, the Body Corporates are entitled toappoint authorised representatives to attend the EGM/AGM through VC/OAVM andparticipate thereat and cast their votes through e-voting.
- The attendance of the Members attending the AGM through VC / OAVM will be counted for the purpose of ascertaining the quorum under Section 103 of the Companies Act, 2013.
- 5. The facility for joining the E-AGM through VC / OAVM will be opened 15 minutes before and will be open upto 15 minutes after the scheduled start time of the e-AGM i.e. from 10:45am to 11:15 am and will be available for on a first come first served basis. This rule would however not apply to participation of shareholders holding 2% or more shareholding, promoters, promoter group, institutional investor, directors, senior managerial personnel, auditors, etc.
- 6. In line with the Ministry of Corporate Affairs (MCA) Circular No. 17/2020 dated April 13, 2020, the Notice calling the AGM / EGM has been uploaded on the website of the company i.e. <u>www.adormultiproducts.com</u>. The Notice can be accessed from the website of Bombay Stock Exchange i.e. <u>www.bseindia.com</u>. The AGM Notice is also disseminated on the website of NSDL (the agency for providing the Remote e-voting facility and

e-voting system during the AGM i.e. www.evoting.nsdl.com

- 7. The Company is pleased to provide e-Voting facility to its Members to enable them to cast their votes electronically on the items mentioned in the notice. A separate communication for e-voting is being sent along with Annual Report to the Members to enable them to cast their votes through e-Voting. We encourage your participation and expect your support in this green initiative. To receive communications from the company in electronic form please register your e-mail address with DP/ RTA.
- TheExplanatory Statement pursuant to Section102 of the Companies Act, 2013 in respect of the special business to be transacted at the AGM is annexed hereto.
- Members are requested to intimate any changes, if any, in their Registered Addresses and advise to inform/ register their email IDs to the Share Transfer Agents of the Company at the following Address:

Canbank Computer Services Limited J.P.Royale, 1<sup>st</sup> Floor, 218, 2<sup>nd</sup> Main, Sampige Road, (Near14<sup>th</sup>Cross), Malleswaram, Bengalur -560003.

Telephone Nos: 080 - 23469661 / 62/64/65 Fax No.: 080 - 23469667

#### Email id: canbankrta@ccsl.co.in

- 10. The Register of Members and Share Transfer Books of the Company will remain closed from Monday, 21<sup>st</sup>September, 2020 to Saturday, 27<sup>th</sup> September,2020 [both days inclusive].
- 11. Members holding shares in dematerialized form are requested to intimate all changes pertaining to their bank details such as bank account number, name of the bank and branch details, MICR code and IFSC code, mandates, nominations, power of attorney, change of address, change of name, e-mail address, contact numbers, etc., to their depository participant (DP). Changes intimated to the DP will then be automatically reflected in the Company's records which will help the Company and the Company's Registrars and Transfer Agents, Canbank Computer Services Ltd. to provide efficient and better services. Members holding shares in physical form are requested to intimate such changes to Canbank Computer Services Ltd.

The Securities and Exchange Board of India ("SEBI") has mandated the submission of Permanent Account Number (PAN) by every participant in securities market. Members holding shares in electronic form are, therefore, requested to submit the PAN to their depository participants with whom they are maintaining their demat accounts. Members holding shares in physical form can submit

## their PAN details to Canbank Computer Services Ltd.

12. Pursuant to the provisions of the Companies Act, 2013, the amount of dividend remaining unpaid or unclaimed for a period of seven years from the date of declaration is required to be transferred to the 'Investor Education and Protection Fund' (IEPF). As such, shareholders who have not encashedtheir dividend warrants are requested to write to the Company for claiming outstanding dividends, if any, inrespect of the previous years.

As on 31<sup>st</sup> March, 2020 there is no unclaimed dividend amount to be transferred into Investor Education and Protection Fund' (IEPF).

13. Pursuantto Section 124(6) and rules made there under of the Companies Act,2013 requires that all shares in respect of which dividend has not been paid or claimed for the Seven consecutive years or more shall be transferred to Investor Education and Protection Fund (IEPF).

# As on 31<sup>st</sup> March, 2020 there is no unclaimed dividend amount and shares to be transferred into Investor Education and Protection Fund' (IEPF).

- 14. In terms of Section 101 and 136 of the Act, read with the rules made thereunder, the listed companies may send the notice of AGM and the Annual Report, including Financial Statements, Board's Report etc by electronic mode. Pursuant to the said provisions of the Act read with MCA Circulars, SEBI Circular dated 12 May, 2020, Notice of the Seventy Second (72<sup>nd</sup>) AGM along with Annual Report for the FY 2019-20 is being sent only through electronic mode to those members whose email addresses are registered with the Company / Depositories. Members may note that the Notice and Annual Report for FY 2019-20 will also be available on the Company's website and the website of the Stock Exchange i.e. BSE Limited at www.bseindia.com
- 15. Members who have questions or seeking clarifications on the Annual Report or on the proposals as contained in this Notice are requested to send email the to company on cs.adormultiproducts@gmail.com on or before 5.00 pm on Friday, 25th September, 2020. This will enable the company to compile the information and provide the replies at the meeting. The company will be able to answer only those questions at the meeting which are received in advance as per the above process. The company will allot time for members to express their views or give comments during the meeting. The members who wish to speak at the meeting need to register themselves as a speaker by sending an e-mail from their registered email id mentioning their name, DP ID and Client ID / Folio Number and

mobile number, on email Id, <u>cs.adormultiproducts@gmail.com</u> on or before 5.00 pm on Friday, 25<sup>th</sup> September, 2020. Depending on the availability of time, the company reserves the right to restrict the number of speakers at the meeting.

- To support "Green Initiative", members who have not registered their e-mail addresses are requested to register the same with DPs/Canbank Computer ServicesLimited.
- 17. Brief resume and other particulars, as required under SEBI (Listing Obligations and Disclosure Requirements) Regulations,2015 of the directors seeking re-appointment are enclosed herewith.

#### VOTING THROUGH ELECTRONIC MEANS:

- 1. In compliance with provisions of Section 108 of the Companies Act. 2013. Rule 20 of the Companies (Management and Administration) Rules, 2014, substituted by Companies (Management and Administration) Amendment Rules, 2015 and Regulation 44 of the SEBI (Listing Obligations and Disclosure Requirements) Regulations, 2015, the Company is pleased to provide its members, the facility to exercise their right to vote electronically (on resolutions proposed to be considered at the 72nd AGM to be held on Monday, 28thSeptember, 2020. The business may be transacted through evoting services. The Company has engaged the services of the National Securities Depository Limited (NSDL) to provide the e-voting facility. The Notice is displayed on the Company's website viz., http:// www.adormultiproducts.com/ and on the website of NSDL viz.,www.nsdl.co.in.
- 2. Please read the below mentioned instructions before casting your vote: These details and instructions form an integral part of the Notice for 72nd Annual General Meeting of the Company to be held on Monday, 28th September, 2020.
- 3. The process and manner for remote e-voting are asunder:

The way to vote electronically on NSDL e-Voting system consists of "Two Steps" which are mentioned below:

Step 1 : Log-in to NSDL e-Voting system at <a href="https://www.evoting.nsdl.com/">https://www.evoting.nsdl.com/</a>

Step 2 : Cast your vote electronically on NSDL e-Voting system.

Details on Step 1 is mentioned below:

#### How to Log-in to NSDL e-Voting website?

 Visit the e-Voting website of NSDL. Open web browser by typing the following URL: <u>https://</u> <u>www.evoting.nsdl.com/</u> either on a Personal Computer or on a mobile.

- 2. Once the home page of e-Voting system is launched, click on the icon "Login" which is available under 'Shareholders' section.
- 3. A new screen will open. You will have to enter your User ID, your Password and a Verification Code as shown on the screen.

Alternatively, if you are registered for NSDL eservices i.e. IDEAS, you can log-in at <u>https://</u> <u>eservices.nsdl.com/</u> with your existing IDEAS login. Once you log-in to NSDL eservices after using your log-in credentials, click on e-Voting and you can proceed to Step 2 i.e. Cast your vote electronically.

4. Your User ID details are given below :

Manner of holding shares i.e. Demat (NSDL or CDSL) or Physical	Your User ID is:
a) For Members who hold shares in demat account with NSDL.	8 Character DP ID followed by 8 Digit Client ID For example if your DP ID is IN300*** and Client ID is 12****** then your user ID is IN300***12******.
<ul> <li>b) For Members who hold shares in demat account with CDSL.</li> </ul>	16 Digit Beneficiary ID For example if your
	Beneficiary ID is 12************* then your user ID is 12******
c) For Members holding shares in Physical Form.	EVEN Number followed by Folio Number registered with the company For example if folio number is 001*** and EVEN is 101456 then user ID is 101456001***

- 5. Your password details are given below:
- a) If you are already registered for e-Voting, then you can user your existing password to login and cast your vote.
- b) If you are using NSDL e-Voting system for the first time, you will need to retrieve the 'initial password' which was communicated to you. Once you retrieve your 'initial password', you need to enter the 'initial password' and the system will force you to change your password.
- c) How to retrieve your 'initial password'?
- (i) If your email ID is registered in your demat account or with the company, your 'initial password' is communicated to you on your email ID. Trace the email sent to you from NSDL from your mailbox. Open the email and open the attachment i.e. a .pdf file. Open the .pdf file. The password to open the .pdf file is your 8 digit client ID for NSDL account, last 8 digits of client ID for CDSL account or folio number for shares held in physical form. The .pdf file contains your 'User ID' and your 'initial password'.
- (ii) If your email ID is not registered, your please follow steps mentioned below in process for those shareholders whose email ids are not registered.
- If you are unable to retrieve or have not received the "Initial password" or have forgotten your password:
- Click on "Forgot User Details/Password?" (If you are holding shares in your demat account with NSDL or CDSL) option available on www.evoting.nsdl.com.
- b) <u>Physical User Reset Password?</u>" (If you are holding shares in physical mode) option available on <u>www.evoting.nsdl.com</u>.

- c) If you are still unable to get the password by aforesaid two options, you can send a request at <u>evoting@nsdl.co.in</u> mentioning your demat account number/folio number, your PAN,your name and your registered address.
- Members can also use the OTP (One Time Password) based login for casting the votes on the e-Voting system of NSDL.
- After entering your password, tick on Agree to "Terms and Conditions" by selecting on the check box.
- 8. Now, you will have to click on "Login" button.
- 9. After you click on the "Login" button, Home page of e-Voting will open.

#### Details on Step 2 is given below:

#### How to cast your vote electronically on NSDL e-Voting system?

- After successful login at Step 1, you will be able to see the Home page of e-Voting. Click on e-Voting. Then, click on Active Voting Cycles.
- After click on Active Voting Cycles, you will be able to see all the companies "EVEN" in which you are holding shares and whose voting cycle is in active status.
- 3. Select "EVEN" of Ador Multi Products Limited for which you wish to cast your vote.
- Now you are ready for e-Voting as the Voting page opens.
- Cast your vote by selecting appropriate options i.e. assent or dissent, verify/modify the number of shares for which you wish to cast your vote and click on "Submit" and also "Confirm" when prompted.
- Upon confirmation, the message "Vote cast successfully" will be displayed.
- You can also take the printout of the votes cast by you by clicking on the print option on the confirmation page.
- 8. Once you confirm your vote on the resolution, you will not be allowed to modify your vote.

#### General Guidelines

- Institutional Members (i.e.other than individuals,HUF, NRI etc.) are required to send scanned copy (PDF/ JPG Format) of the relevant Board Resolution/ Authority letter etc. together with attested specimen signature of the duly authorized signatory(ies) who are authorized to vote, to the Scrutinizer through email to csdineshbirla@gmail.com with a copy marked to evoting@nsdl.co.in.
- 2. The remote e-voting facility will be available during the following voting period:

Commencement of e-voting 25th September, 2020at 9:00 A.M.

End of e-voting 27thSeptember, 2020at 5.00 P.M.

During this period members of the Company holding shares either in physical form or in dematerialized form as on the cut-off date i.e. Monday, 21<sup>st</sup>September, 2020, may cast their vote by remote e-voting. The remote e- voting module shall be disabled by NSDL for voting after 5.00p.m.on27<sup>th</sup>September, 2020. Once the vote on a resolution is cast by the member, the member shall not be allowed to change it subsequently.

- In case of any queries, you may refer the Frequently Asked Questions(FAQs)and remotee-voting user manual for Members available at the 'Downloads' section of www.evoting.nsdl.comor call on toll freeno.:1800-222-990.
- You can also update your mobile number and e-mail ID in the user profile details of the folio, which may be used for sending future communication(s).
- The voting rights of members shall be in proportion to their shares of the paid up equity share capital of the Company as on the cut-off date i.e., Monday, 21<sup>st</sup>September, 2020.
- 6. Any person, who acquires shares of the Company and becomes member of the Company after dispatch of the notice and holding shares as of the cut-off date i.e. 21<sup>st</sup>September, 2020 may obtain the login ID and password by sending a request at evoting@nsdl.co. in or ravi@ccsl.co.in.
- A member may participate in the AGM even after exercising his right to vote through remote e-voting, but shall not be allowed to vote again at the AGM.
- A person, whose name is recorded in the register of members or in the register of beneficial owners maintained by the depositories as on the cut-off date only shall be entitled to avail the facility of remote evoting as well as voting at the AGM through ballot (poll)paper.
- Mr. Dinesh Shivnarayan Birla, Practicing Company Secretary (Membership No. F 7658, C.P.No.13029) of M/s. Dinesh Birla & Associates, Pune–411 033, has been appointed as the Scrutinizer for providing facility to the members of the Company, to scrutinize the voting and remote e-voting process in a fair and transparent manner.
- 10. The Scrutinizer shall, after the conclusion of voting at the AGM,will first count the votes cast at the meeting and there after unblock the votes cast through remote e-voting in the presence of at least

two witnesses, not in the employment of the Company and shall submit, not later than 48 hours of the conclusion of the AGM, a consolidated scrutinizer's report of the total votes cast in favouror against, if any, to the Chairman or a person authorized by him in writing, who shall counter sign the same and declare the result of the voting forthwith.

11.The Results declared along with the report of the Scrutinizer shall be placed on the website of the Company http://www.adormultiproducts.com/by 30<sup>th</sup>September, 2020 and on the website of NSDL immediately after the declaration of result by the Chairman or a person authorized by him in writing. The results shall also be immediately forwarded to the BSE Limited,Mumbai.

Process for those shareholders whose email ids are not registered with the depositories for procuring user id and password and registration of e mail ids for e-voting for the resolutions set out in this notice:

- In case shares are held in physical mode please provide Folio No., Name of shareholder, scanned copy of the share certificate (front and back), PAN (self attested scanned copy of PAN card), AADHAR (self attested scanned copy of Aadhar Card) by email to cs.adormultiproducts@gmail.com
- In case shares are held in demat mode, please provide DPID-CLID (16 digit DPID + CLID or 16 digit beneficiary ID), Name, client master or copy of Consolidated Account statement, PAN (self attested scanned copy of PAN card), AADHAR (self attested scanned copy of Aadhar Card) to cs.adormultiproducts@gmail.com.

## THE INSTRUCTIONS FOR MEMBERS FOR e-VOTING ON THE DAY OF THE

#### EGM/AGM ARE AS UNDER:-

The procedure for e-Voting on the day of the EGM/ AGM is same as the instructions mentioned above forremote e-voting.

Only those Members/ shareholders, who will be present in the EGM/AGM throughVC/OAVM facility and have not casted their vote on the Resolutions through remote e-Voting and are otherwise not barred from doing so, shall be eligible to vote through e-Voting system in the EGM/AGM.

## INSTRUCTIONS FOR MEMBERS FOR ATTENDING THE EGM/AGM THROUGH

#### VC/OAVM ARE AS UNDER:

Member will be provided with a facility to attend the EGM/AGM through VC/OAVM through the NSDL e-Voting system. Members may access the same at https://www.evoting.nsdl.com under shareholders/ members login by using the remote e-voting credentials. The link for VC/OAVM will be available in shareholder/members login where the EVEN of Company will be displayed. Please note that the members who do not have the User ID and Password for e-Voting or have forgotten the User ID and Password may retrieve the same by following the remote e-Voting instructions mentioned in the notice to avoid last minute rush. Further members can also use the OTP based login for logging into the e-Voting system of NSDL.

- 2. Members are encouraged to join the Meeting through Laptops for better experience.
- 3. Further Members will be required to allow Camera and use Internet with a good speed to avoid any disturbance during the meeting.
- 4. Please note that Participants Connecting from Mobile Devices or Tablets or through Laptop connecting via Mobile Hotspot may experience Audio/Video loss due to Fluctuation in their respective network. It is therefore recommended to use Stable Wi-Fi or LAN Connection to mitigate any kind of aforesaid glitches.
- 5. Shareholders who would like to express their views/ have questions may send their questions in advance mentioning their name demat account number/folio number, email id, mobile number at cs.adormultiproducts@gmail.com. The same will be replied by the company suitably.

#### EXPLANATORY STATEMENTS AS REQUIRED BY SECTION 102 OF THE COMPANIES ACT, 2013

As required by Section 102 of the Companies Act, 2013, (hereinafter referred to as "the Act") the following Explanatory Statements set out all material facts relating tothebusinessmentionedunderItemNos.3, 4, 5,6,7 and 8 of the accompanyingNotice.

#### Item No. 3:

Mr. Sandeep Ahuja(DIN: 00043118) was appointed as Additional Independent Director with effect from 14<sup>th</sup> February, 2020 and holds office as such upto this Annual General Meeting.

The Company has received intimation in Form DIR-8 from Mr. Sandeep Ahuja that, he is not disqualified from being appointed as an Independent Director in terms of Section 164 of the Act, declaration that he meets with the criteria of independence as prescribed under Section 149(6) of the Act & Regulation 16(1)(b) of SEBI (Listing Obligations and Disclosure Requirements) Regulations, 2015 and hisconsent to be appointed as an Independent Director of the Company.

The resolution seeks the approval of members for the appointment of Mr. Sandeep Ahuja as an Independent Director of the Company to hold office for a consecutive term of 5 (five) years commencing from 14<sup>th</sup> February, 2020in terms of Section 149 and other applicable provisions of the Act and Rules made there under. He is not liable to retire by rotation.

Mr. Sandeep Ahujais a B.A. (Hons.) Economics from Delhi University. He has also completed his Post Graduate Diplomate in Advertising & Marketing by qualification from Rajendra Prasad Institute of Communication & Management, Mumbai. Prior to joining Ador Multi Products Limited, Mr. Sandeep Ahuja has been handling top management positions with over 32+ years of experience. He has worked with some of the leading companies like VLCC Personal Care Limited, VLCC Health Care Limited, Montari Industries Limited, Escorts Limited, Interads Advertising Private Limitedand Lexicon Public Relations & Corporate Consultants Limited.

The Board recommends the resolutions as set out in the notice at Item No.3 for approval of the members as Ordinary Resolution.

Save and except Mr. Sandeep Ahuja and his relatives, to the extent of their shareholding interest, if any, in the Company, none of the Directors/ Key Managerial Personnel and their relatives are in any way, interested or concerned, financially or otherwise in the Resolution set out at Item No.3.

#### Item No. 4:

Pursuant to the approval accorded by the members of the companyin last 5 years, the company had undertaken preferential offer of issue of Equity Shares whereby among others to sought to allot Equity Shares to the existing shareholders and selected investorson preferential basis. However, all the shares offered to the shareholders were not fully subscribed, thereby creating "Issued but Unsubscribed Share Capital" of the company.

Company seeks approval from its shareholders pursuant to the applicable provisions of the Companies Act, 2013 and the existing Articles of Association of the company, to cancel such unsubscribed part of the capital that is reflected in the issued capital of the company.

None of the Directors or Key Managerial Personnel of the Company and / or their relatives are concerned or interested, financially or otherwise, in the resolution.

The Board recommends the resolutions as set out in the notice at Item No.4 for approval of the members as Ordinary Resolution.

#### Item No. 5:

The Company is required to make investments in, giving loans and guarantees to and providing securities in connection with loans to various persons and bodies corporate including its subsidiary / associate companies fromtime to time, in compliance with the applicable provisions of the Act.

The provisions of Section 186 of the Act read with the Companies(Meetings of Board and its Powers) Rules, 2014, as amended to date,provides that no company is permitted to, directly or indirectly, (a)give any loan to any person or other body corporate; (b) give any

guarantee or provide security in connection with a loan to any otherbody corporate or person; and (c) acquire by way of subscription,purchase or otherwise, the securities of any other body corporate,exceeding sixty percent of its paid-up share capital, free reserves and securities premium account or one hundred per cent of itsfree reserves and securities premium account, whichever is more.

Further, the said Section provides that where the giving of any loanor guarantee or providing any security or the acquisition as providedunder Section 186(2) of the Act, exceeds the limits specified therein,prior approval of Members by means of a Special Resolution isrequired to be passed at a general meeting.

In view of the above and considering the long term business plans of the Company, prior approval of the Members is being sought for enhancing the said limits. The Board recommends the resolution as set out in the notice at Item No.5 for approval of the members as Special Resolution.

None of the Directors or Key Managerial Personnel of the Company and / or their relatives except Mr. Deep Lalvani and Tanya Advani areconcerned or interested, financially or otherwise, in the resolution.

#### Item No. 6:

1908 E-Ventures Private Limited is an Associate Company of the Company wherein the Company holds 61.22 % of share capital.

1908 E-Ventures Private Limited principal business activities *interalia* consists oftrading of goods in e-commerce websites.

The Company may be required to make loan(s) including loanrepresented by way of Book Debt (the "loan") to, and/or giveguarantee(s) and/or provide security(ies) in connection withany loan, including loan represented by way of Book debt, if any(the "Loan") taken/ to be taken by 1908 E-Ventures Private Limited. The saidLoan(s)/ guarantee(s)/security(ies) shall be utilitsed by 1908 E-Ventures Private Limited for its principal business activities and the mattersconnected and incidental thereto (the "Principal BusinessActivities").

1908 E-Ventures Private Limited is an entity covered under the category of 'aperson in whom any of the director of the company is interested'as specified in the explanation to Sub-section 2 of the Section185 of Companies Act, 2013 and hence consent of the membersis being sought by way of a special resolution pursuant toSection 185 of the Companies Act, 2013 (as amended by theCompanies (Amendment) Act, 2017) for making of Loan(s) to,and/or giving of guarantee(s), and/or providing of security(ies)in connection with any Loan taken/ to be taken by 1908 E-Ventures Private Limited of an aggregate outstanding amount not exceeding Rs. 10Crores (Rupees Ten Crores only) per annum on the terms mentioned in the resolution set out atitem no. 6and necessary delegation of authority to the Boardfor this purpose.

The Board recommends the resolution as set out in the notice at Item No.6 for approval of the members as Special Resolution.

None of the Directors or Key Managerial Personnel of the Company and / or their relatives except Mr. Deep Lalvani and Tanya Advani areconcerned or interested, financially or otherwise, in the resolution.

#### Item No. 7:

1908 E-Ventures Private Limited is an Associate Company of the Company wherein the Company holds 61.22 % of share capital.

The Company enters into various transactions for purchase and sale of goods with M/s. 1908 E- Ventures Private Limited

As per the provisions of Section 188 of the Companies act, 2013 read with Companies (Meeting of Board and its Powers) Rules, 2014, approval of members by way of special resolution is required for all material related party transactions.

The details regarding proposed transaction with the said party, as per the provisions of Rule 15 of Companies (Meeting of Board and its Powers) Rules, 2014 are as follows:

Name of Related Party	1908 E-Ventures Private Limited (1908)	
Name of Director or KMP who is related	Mr. Deep Lalvani and Tanya Advani	
Nature of Relationship	Above directors are common directors in both the companies	
Nature of Contract	Purchase and sale of Goods	
Terms of Contract	1st April, 2020 to 31st march, 2023	
Monetary Value	Purchase Rs. 5 Crores per annum Purchase Sale Rs. 5 Crores per annum	

The Board recommends the resolution as set out in the notice at Item No.7 for approval of the members as Special Resolution.

None of the Directors or Key Managerial Personnel of the Company and / or their relatives except Mr. Deep Lalvani and Tanya Advani areconcerned or interested, financially or otherwise, in the resolution.

> By order of the Board For Ador Multi Products Ltd. Sd/-Deep A Lalvani Director DIN: 01771000

> > Mumbai 13<sup>th</sup> August, 2020

#### Registered Office:

CIN: L85110MH1948PLC310253 Ador House, 5th Floor, 6 K Dubash Marg, Fort, Mumbai – 400 001 email: cs.adormultiproducts@gmail.com

#### 72nd Annual Report 2020

Details of director retiring by rotation and seeking Re-appointment at the 72nd Annual General meeting pursuant to SEBI (Listing Obligation and Disclosure Requirements) Regulation, 2015 and Secretarial Standard 2 issued by Institute of Company Secretaries of India.

Name of the Director	Mr. Deep Lalvani	Mr. Sandeep Ahuja
Father's Name	Mr. AshdaLalvani	Late Mr. Ramesh Chandra Ahuja
Date of Birth	14th February, 1981	30thOctober, 1961
Date of Appointment	1st August, 2007	14th February, 2020
Brief Resume of the Directors including qualification	A Commerce Graduate with distinction in Marketing & Advertising and masters in commerce with specialization in Accounting, MBA from Manchester Business School, UK and did courses at London School of Economics, UK	Post Graduate Diploma in Advertising & Marketing
Directorships held in other public Companies	1.Ador Welding Limited 2.Ador Powertron Limited	VLCC Personal Care Limited
Membership and Chairmanship of committees of other public companies. (Committee includes: Audit Committee, CSR Committee, Stakeholder Relationship Committee And Nomination and Remuneration Committee.)	Ador Powertron Limited Member of Audit Committee, Stakeholder Relationship Committee and CSR Committee Ador Welding Limited Member of Audit Committee, Stakeholder Relationship Committee and CSR Committee	Nil
Specific Functional Area	Involved across various functions within Ador Group including strategizing at Ador Welding Academy, new business ideas and e-commerce initiatives at the group	He has worked with some of the leading companies like VLCC Personal Care Limited,VLCC Health Care Limited, Montari Industries Limited, Escorts Limited, Interads Advertising Private Limited and Lexicon Public Relations & Corporate Consultants Limited.

Details of director retiring by rotation and seeking Re-appointment at the 72nd Annual General meeting pursuant to SEBI (Listing Obligation and Disclosure Requirements) Regulation, 2015 and Secretarial Standard 2 issued by Institute of Company Secretaries of India. (Contd)

Experience	12 years hands on experience across reputed National and International firms	32+ years of Experience across reputed National and International companies Leadership.
Number of meeting of Board of director attended during the year	Six	One
Nature of Relationship interse	He is not related to any of the other Directors.	He is not related to any of the other Directors.
Shareholding as on 13.08.2020	4,73,060 equity shares	45,000 Equity shares

Note: For other details such as remuneration drawn and relationship with other directors and Key managerial personnel in respect of the above directors please refer to the Board's report

#### **BOARD'S REPORT**

To,

The Members,

Your Directors hereby present the Company's 72nd Annual Report on the business and operation of the Company together with the Audited Statements of Accounts of the Company for the year ended on 31st March, 2020.

#### 1. FINANCIAL SUMMARY OR HIGHLIGHTS/ PERFORMANCE OF THE COMPANY

During the year under review, financial performance of your company was as under:

Rs. in lacs

Particulars	Standalone		Consol	idated
	2019-20	2018-19	2019-20	2018-19
Revenue from operation	825.56	727.86	987.11	727.85
Other Income	31.49	18.18	54.15	18.18
EBITDA	(10.62)	(110.15)	(256.64)	(110.15)
Finance Cost /Interest	11.99	6.84	36.85	6.84
Depreciation	20.09	20.25	25.95	20.25
Profit before Tax	(42.70)	(137.24)	(319.44)	(137.24)

#### 2. DIVIDEND:

In view of the losses incurred, your Directors do not recommend dividend for the year under review.

#### 3. REVIEW OF BUSINESS OPERATIONS AND FUTURE PROSPECTS:

During the period under review, the revenue from the operations of the company has increased to Rs. 825 Lakhs as compared to previous year's Revenue of Rs. 727.86 Lakhs. Your company has recorded significant increase of 13.34% in the revenue from operation during the current financial year as compared to the corresponding financial year due to discontinue of trading business.

Your Company has transitioned to focus from a legacy business to focus on contract manufacturing andpioneering skincare in India, especially in the cleanbeauty space.

Over the last twenty four months, the company has made considerable investments and re-aligned to focus on:

1.Contract Manufacturing (with partnerships in product development and testing). Upgraded its factoryat Puducherry to include a clean room facility and enhance capacities for sanitizers.

- 2. Brand partnerships
- 3. Brand investments
- 4. Own brand development
- 5. Ecommerce Distribution
- 6. Joint Venture Collaborations for Brand building

Going forward, the Company will continue to review and reinforce its strategies and action plans to rapidly scale up its global foot print. It has built contracts with international clients and that should bear fruit in the coming year.

Shifting consumer preference towards convenient hygiene products is expected to drive the market. In addition, the recent COVID-19 pandemic at the beginning of 2020 has spurred the market for hand sanitizer and hand wash. Your company is expecting that these products will boost the revenue growth of the company atleast three times in the Current Financial Year as compared to the previous financial year.

## 4. MATERIAL CHANGES AND COMMITMENT IF ANY AFFECTING THE FINANCIAL POSITION OF THE COMPANY OCCURRED BETWEEN THE END OF THE FINANCIAL YEAR TO WHICH THIS FINANCIAL STATEMENTS RELATE AND THE DATE OF THE REPORT:

No material changes and commitments affecting the financial position of the Company occurred between the end of the financial year to which this financial statements relate on the date of this report.

#### 5. CHANGE IN NATURE OF BUSINESS:

There is no change in the nature of Business of the Company.

#### 6. TRANSFER OF UNCLAIMED DIVIDEND TO INVESTOR EDUCTION AND PROTECTION FUND:

During the year under review, there was no amount due to be transferred to the Investor Education and Protection Fund.

#### 7. PARTICULARS REGARDING CONSERVATION OF ENERGY, TECHNOLOGY ABOSORPTION:

The Company has not carried any activities relating to the conservation of energy. The Company has not acquired any technologies during the year under review.

#### 8. FOREIGN EXCHANGE EARNINGS / OUTGO: -

Your Company has not carried out any activities relating to the export and import during the financial year.

#### 9. REPORT ON CORPORATE GOVERNANCE:

Your company is under exemption of compliance of Regulation 17, 17A, 18, 19, 20, 21,22, 23, 24, 25, 26, 27and clauses (b) to (i) of sub-regulation (2) of regulation 46 and para C, D and E of Schedule V of the SEBI (Listing Obligations and Disclosure Requirements) Regulations, 2015 and hence Report on Corporate Governance and Auditor's Certificate on Corporate Governance is not applicable to the Company.

#### CEO and CFO certification:

As required by regulation 17(8) SEBI (Listing Obligations and Disclosure Requirements) Regulations 2015, the CEO and CFO certification as specified in Part B of Schedule II is not applicable.

#### 10. REPORT ON MANAGEMENT DISCUSSION & ANALYSIS:

A detailed Management Discussion and Analysis as required under regulation 34(3) read with Schedule V(B) of the SEBI (Listing Obligations and Disclosure Requirements) Regulations, 2015 is given in Annexure A, which forms part of this Board's Report.

#### 11. SUBSIDIARIES, JOINT VENTURES AND ASSOCIATECOMPANIES:

Pursuant to the provisions of Section 129(3) of the Act, a statement containing salient features of the financial statements of the Company's subsidiaries/ associate company/joint venture in Form AOC-1 is attached with this Report. The Company has two subsidiary companies.e. 1908 E-Ventures Private Limited and Anatomicals Ador India Private Limited within the meaning of the Companies Act, 2013 ("Act").Form AOC – 1, is appended as Annexure- B to the Board's Report.

#### Your company has entered into a Joint Venture

#### 12. PUBLIC DEPOSITS:

The Company has not accepted any deposits from the public and accordingly no amount was outstanding as on the date of the Balance Sheet.

#### 13. EXTRACT OF THE ANNUAL RETURN:

As required under Section 92(3) read with Section 134(3)(a) of the Companies Act, 2013, an extract of the Annual Return in Form No. MGT 9, as at the financial year ended 31stMarch, 2020, is given in Annexure C, which forms part of this Board's Report.

#### 14. NUMBER OF MEETINGS OF THE BOARD:

The Board of Directors met six times during the financial year 2019-2020 in compliance with the provisions of the Companies Act, 2013. The intervening gap between any two meetings was within the period of 120 days as prescribed by the Companies Act, 2013.

## 15. PARTICULARS OF LOANS, GUARANTEES OR INVESTMENTS MADE UNDER SECTION 186 OFTHE COMPANIES ACT, 2013:

Your Company had given an Inter corporate deposit (ICD) of Rs. 1,00,00,000 (Rs. One Crore only) to M/s. 1908 E-Ventures Pvt. Ltd. out of which ICD of Rs. 99,99,990 has been converted into 3,84,615 Equity Shares of Rs. 10 each at an issue price of Rs. 26 per shares on 20th March, 2020. Your Company had also invested in Compulsory convertible Debentures (CCDs) of Rs. 2,40,00,000 in earlier years but out of which CCDs of Rs. 80,00,000 (Eighty Laks only) has been converted into 3,20,000 Equity Shares of Rs. 10/- each at a conversion price of Rs. 25/- each. Consequently the Shareholding of your Company in 1908 E-Ventures Pvt. Ltd. has increased from 38% to 61.23%, hence it has become subsidiary company of your company during the period under review.

Your company has also started a Joint Venture company with a UK based company to manufacture and sell in India under the name "Anatomicals Ador India Private Limited" with an initial investment of Rs. 17,40,000/-.

Except above, there were no loans, guarantees or investments made by the Company under Section 186 of the Companies Act, 2013 during the year under review.

#### 16. PARTICULARS OF CONTRACTS OR ARRANGEMENTS MADE WITH RELATED PARTIES:

All transactions with Related Parties that were entered into during the financial year were on Arm's length basis and were in the Ordinary Course of business. There are no materially significant transactions with related parties made by the Company with the promoters, Directors, key managerial Personnel which may have potential conflict with the interest of the Company at large. Accordingly the Particulars of contracts or arrangements with related parties parties referred to Section 188 of the Companies Act, 2013 in the prescribed form AOC–2, is not applicable.

### 17. COMPANY'S POLICY RELATING TO DIRECTORS APPOINTMENT, PAYMENT OF REMUNERATION AND DISCHARGE OF THEIR DUTIES:

The policy of the Company on Directors' Appointment and Remuneration, including criteria for determining qualifications, positive attributes, independence of a Director and other matters provided in Section 178(3) of the Companies Act, 2013, adopted by the Board has been posted on its website.

#### 18. DIRECTORS RESPONSIBILITY STATEMENT:

In accordance with the provisions of Section 134(5) of the Companies Act, 2013 the Board hereby submits its responsibility Statement:

- (a) In the preparation of the annual accounts, the applicable accounting standards had been followed along with proper explanation relating to material departures;
- (b) the directors had selected such accounting policies and applied them consistently and made judgments and estimates that are reasonable and prudent so as to give a true and fair view of the state of affairs of the company at the end of the financial year and of the profit and loss of the company for that period;
- (c) the directors had taken proper and sufficient care for the maintenance of adequate accounting records in accordance with the provisions of this Act for safeguarding the assets of the company and for preventing and detecting fraud and other irregularities;
- (d) the directors had prepared the annual accounts on a going concernbasis;
- (e) the directors had laid down internal financial controls to be followed by the company and that such internal financial controls are adequate and were operating effectively;and
- (f) the directors had devised proper systems to ensure compliance with the provisions of all applicable laws and that such systems were adequate and operatingeffectively.

#### 19. DIRECTORS AND KEY MANAGERIAL PERSONNEL:

During the period under review the Board of Directors of your Company was duly constituted with 1 Executive Director, 1 Non – Executive(Woman) Director and 3Independent Directors.

In accordance with the provisions of Section 152 of the Companies Act, 2013 read with Companies (Management and Administration)Rules, 2014 and in accordance with Article 49 of the Articles of Association of the Company, Mr. Deep Lalvani,Director(DIN: 01771000) of the Company,retires by rotation at the ensuing Annual General Meeting and being eligible seeks re-appointment.

As stipulated under Regulation 36(3) of SEBI (Listing Obligations and Disclosure Requirements) Regulations, 2015 ("Listing Regulations") and Secretarial Standards on General Meetings (SS-2) issued by the Institute of Company

Secretaries of India (ICSI), brief resume of theDirectors proposed to be appointed re-appointed, is annexed to the Notice convening 72nd Annual General Meeting (AGM).

## The detail ofKey Managerial Personnel and changes made in KMPs during the financial year 2019-20 are as under:

- 1. Resignation of Ms. RasikaMandhekar, Company Secretary and Compliance Officer w.e.f. 26thNovember, 2019.
- 2. Appointment of Ms. Pinki Sharma as Company Secretary and Compliance Officer w.e.f. 10thFebruary, 2020.
- 3. Resignation of Ms. Ninotchka Malkani Nagpal, Director w.e.f. 12thNovember, 2019.
- 4. Appointment of Ms. Tina Ratan as Chief Financial Officer w.e.f. 12thNovember, 2019.
- 5. Appointment of Ms. Tina Ratan as Whole Time Director w.e.f. 12th November, 2019.
- 6. Re-designation of Mr. Deep Lalvani as Non-Executive Director of the company.
- 7. Resignation of Mr. Deep Lalvani as Chief Financial Officer w.e.f. 12th November, 2019.
- 8. Appointment of Ms. Tanya Advani as Director w.e.f. 12th November, 2019
- 9. Appointment of Mr. SandeepAhuja as Independent Director w.e.f. 14th February, 2020.

#### 20. DECLARATION OF INDEPENDENT DIRECTORS:

The Company has received declarations from all the Independent Directors of the Company confirming that they meet the criteria of independence as prescribed both under the Companies Act, 2013 and Regulation 25 of SEBI (LODR) Regulation, 2015.

#### 21. DISCLOSURE OF COMPOSITION OF AUDIT COMMITTEE:

The Composition of Audit Committee is as below:

Name of Director	Category	Chairman / Member
Mr. GauravLalwani	Independent Director	Chairman
Mr. Navroze Marshall	Independent Director	Member
Mr. Deep Lalvani	Executive Director	Member

#### 22. DISCLOSURE OF COMPOSITION OF STAKE HOLDER RELATIONSHIP COMMITTEE:

#### The Composition of Stakeholder Relationship Committee is as below:

Name of Director	Category	Chairman / Member
Ms Tanya Advani	Non Executive Director	Chairman
Mr. Deep Lalvani	Executive Director	Member

#### 23. DISCLOSURE OF COMPOSITION OF NOMINATION AND REMUNARATION COMMITTEE:

The Composition of Nomination & Remuneration Committee is as below:

Name of Director	Category	Chairman / Member
Mr. GauravLalwani	Independent Director	Chairman
Mr. Navroze Marshall	Independent Director	Member
Ms. Tanya Advani	Non Executive Director	Member

#### 24. VIGIL MECHANISM / WHISTLE BLOWER POLICY:

The Company has established a vigil mechanism (which incorporates a whistle blower policy in terms of listing agreement) for directors and employees to report their genuine concerns. The Policy is also available on the Company'swebsite.

#### 25. POLICIES OF THE COMPANY

#### Your Company has posted the following documents on itswebsite

- 1. Materiality of event & information
- 2. Preservation of documents
- 3. Whistle Blower cum Vigil Mechanism.
- 4. Prevention of Sexual Harassment
- 5. Remuneration Committee
- 6. Nomination & Remuneration Policy
- 7. Archive Management Policy
- 8. Independent Director Appointment-T&C
- 9. Audit Committee Charter
- 10. Code of Conduct for Prevention of Insider Trading
- 11. Code of Practices and Procedures for fair disclosure
- 12. Stakeholders' Relationship Committee

#### 26. AUDITORS AND AUDITORS' REPORT:

#### STATUTORY AUDITORS:

Pursuant to the provisions of Section 139 of the Companies Act, 2013, M/s.Praveen and Madan (Formerly known as Srinivas and Subbalakshmi), Chartered Accountants, Bangalore [Firm registration No.011350S], are appointed as the Statutory Auditors of the Company at the Annual General Meeting held on 10th August, 2018 for a period of five consecutive years from the conclusion of the 70th Annual General Meeting of the Company till the conclusion of the 75th Annual General Meeting to be held in year 2023.

#### Report on Frauds, if any:

During the year under review, no incidence of any fraud has occurred in the Company. Neither the Audit Committee of the Board, nor the Board of the Company had received any report involving any fraud, from the Statutory Auditors of the Company. As such, there is nothing to report by the Board, as required under Section 134 (3) (ca) of the Companies Act, 2013.

#### INTERNAL AUDITORS:

The Company has appointed M/s. Balakrishna& Co., Chartered Accountants, as its Internal Auditor. The Internal Auditors monitor and evaluate the efficacy and adequacy of internal control system in the Company, its compliances with operating systems, accounting procedures and policies and report the same to the Audit Committee on quarterly basis. Based on the report of internal audit, management undertakes corrective action in their respective areas and thereby strengthens the controls.

#### SECRETARIAL AUDITORS:

Pursuant to the provisions of Section 204 of the CompaniesAct,2013 and the Rules made there under, Ms. Snehal Amol Phirange, Practicing Company Secretary (FCS 8103; C P No. 8064), Pune, was appointed to conduct a secretarial audit of the Company's Secretarial and related records for the financial year ended 31 March, 2020. The Practicing Company Secretary has submitted her Report on the secretarial audit conducted by her which is given in Annexure D and forms part of this Board's Report.

## EXPLANATION OR COMMENTS ON QUALIFICATIONS, RESERVATIONS OR ADVERSE REMARKS OR DISCLAIMERS MADE BY THE AUDITORS AND THE PRACTICING COMPANY SECRETARY IN THEIR REPORTS:

There are no qualifications, reservations or adverse remarks made by the Auditors in their report.

#### 27. ADEQUACY OF INTERNAL FINANCIAL CONTROLS WITH REFERENCE TO FINANCIAL STATEMENTS:

The Company has an Internal Control System, commensurate with size, scale and complexity of its operations. The internal financial controls are adequate and are operating effectively so as to ensure orderly and efficient conduct of business operations.

During the year under review, such controls were tested and no reportable material weakness in the design or operation was observed.

#### 28. RISK MANAGEMENTPOLICY:

The Board regularly reviews the risk management strategy of the Company to ensure the effectiveness of implementation of the risk management policies and procedures. Your Directors do not foresee any elements of risk, which in its opinion, may threaten the existence of the Company.

### 29. DETAILS OF POLICY DEVELOPED AND IMPLEMENTED BY THE COMPANY ON ITS CORPORATE SOCIAL RESPONSIBILITY INITIATIVES:

The Company has not developed and implemented any Corporate Social Responsibility initiatives as the said provisions are not applicable to the Company.

### 30. DISCLOSURE UNDER THE SEXUAL HARASSMENT OF WOMEN ATWORKPLACE (PREVENTION, PROHIBITION AND REDRESSAL) ACT,2013:

Your Company has in place an Anti-Sexual Harassment Policy in line with the requirements of The Sexual Harassment of Women at the Workplace (Prevention, Prohibition & Redressal) Act, 2013. An Internal Complaints Committee (ICC) has been setup to redress complaints received regarding sexual harassment. All employees (permanent, contractual, temporary, trainees) are covered under this policy. During the year under review, neither any complaints of sexual harassment were received by ICC, nor were there any complaints relating thereto which required any disposal thereof.

#### 31. CHANGES IN SHARECAPITAL:

During the year under review, the paid up share capital has increased from Rs. 3,75,81,780to Rs. 3,96,36,330 in the following manner:

Date of Allotment	No. of shares allotted	Mode Ci	umulative Paid Up share capital (In Rs.)
10th February, 2020	2,05,455	Preferential issue	3,96,36,330

#### 32. PERFORMANCE EVALUATION OF THE DIRECTORS ETC:

The Nomination and Remuneration Committee has laid down the criteria for performance evaluation by the Board of its own performance and that of the various Committees of the Board and the individual Directors. The framework of performance evaluation of the Directors captures the followingpoints:

Key attributes of the Independent Directors that justify his / her extension / continuation on the Board of the Company;

Participation of the Directors in the Board proceedings and his/her effectiveness;

The evaluation was carried out by means of the replies given / observations made by all the Directors on the set of questions developed by them which brought out the key attributes of the Directors, quality of interactions among them, adequacy and effectiveness of the various Committees of the Board and the performance of the Board.33. INFORMATIONFORMINGPARTOFTHEDIRECTOR'S REPORTPURSUANTTORULES OFTHECOMPANIES (APPOINTMENT AND REMUNERATION OF MANAGERIAL PERSONNEL)RULES,2014:

Disclosure pertaining to remuneration and other details as required under Section 197(12) of the Companies Act, 2013 read with Rule 5(1) of the Companies (Appointment and Remuneration of Managerial Personnel) Rules, 2014 and also the Statement containing particulars of employees as required under Rules 5(2) and 5(3) of the Companies (Appointment and Remuneration of Managerial Personnel) Rule, 2014 is provided in Annexure E forming part of this Report.

#### 34. EMPLOYEE RELATIONS:

Employee relations throughout the Company were harmonious. The Board wishes to place on record its sincere appreciation of the devoted efforts of all employees in advancing the Company's vision and strategy to deliver good performance.

#### 35. DETAILS OF SIGNIFICANT AND MATERIAL ORDERS PASSED BY THE REGULATORS, COURTS AND TRIBUNALS:

No significant and material order has been passed by the regulators, courts, tribunals impacting the going concern status and Company's operations infuture.

#### 36. ACKNOWLEDGEMENTS:

Your Directors place on record their sincere thanks to bankers, business associates, consultants, and various Government Authorities for their continued support extended to your Companies activities during the year under review. Your Directors also acknowledges gratefully the shareholders for their support and confidence reposed on your Company.

For and behalf of the Board of Directors of Ador Multi Products Limited

Sd/-

Sd/-

Deep A Lalvani Director DIN: 01771000 Tanya Halina Advani Director DIN: 08586636

Place: Mumbai Date: 13<sup>th</sup> August, 2020

#### ANNEXURE TO DIRECTOR'S REPORT ANNEXURE A

#### MANAGEMENT DISCUSSION & ANALYSIS

#### FORWARD LOOKING STATEMENTS

This report contains forward-looking statements based on certain assumptions and expectations of future events. The Company, therefore, cannot guarantee that these assumptions and expectations are accurate or will be realized. The Company's actual results, performance or achievements can thus differ materially from those projected in any such forward-looking statements. The Company assumes no responsibility to publicly amend, modify or revise any forward lookingstatements, on the basis of any subsequent developments, information or events.

#### INDUSTRY STRUCTURE AND DEVELOPMENTS

The company manufactures and distributes cosmetic and personal care products (including hand sanitizer and hand wash) in the world with an innovative suite of technologies designed to improve the effectiveness of raw material, formulation, safety and quality control testing. The developments within the industry in India and globally is more towards safer ingredients, enhanced certifications and state of the art innovation for skincare. The industry is also going through a surge with new entrants into the market and a heavier focus on D2C and digital platforms for distribution.

The global hand sanitizer market size valued at USD 2.7 billion in 2019 and is expected to grow at a compound annual growth rate (CAGR) of 22.6% from 2020 to 2027. Shifting consumer preference towards convenient hygiene products is expected to drive the market. In addition, the recent COVID-19 pandemic at the beginning of 2020 has spurred the market for hand sanitizer. The demand for hand hygiene products has been exceeding the supply in both online as well as brick and mortar sale channels worldwide owing to the global outbreak of the virus in a short time span. The outbreak has reinforced the significance of regular hand sanitizing and cleaning practices among consumers and is among the prominent factor driving the market.

Increasing awareness towards hand hygiene is gaining prominence on account of being an important measure to restrict the occurrence of nosocomial infections. Therefore, hand hygiene forms the most important element of personal care, thereby driving the popularity of hand sanitizers. In addition, government further promotes the usage of hand care products in order to increase awareness as well as avoid health issues among consumers. For instance, the WHO and FDA have taken initiatives in order to make people aware of hand hygiene and the risks associated with not maintaining the hygiene.

Moreover, the rising influence of social media and online advertisements has exposed people to the recent trends of personal care and hygiene which is also accelerating the usage of hand sanitizers among consumers. These advertisements also allow people to get exposed to information regarding cleansers and healthy lifestyles.

#### **BUSINESS OVERVIEW**

Ador Multi Products Limited is an India-based contract manufacturer in the personal care industry. The company has facilities in Pondicherry. The factory is well equipped with a variety of machines and facilities to cater to the needs of the personal care industry. The company also has all the required certifications and capacities to grow exponentially.

Over the past Twenty Four months, the company has invested heavily to transition the company to the next stage of growth. The company over the FY 19-20 invested in setting up a clean room, state of the art facility in Pondicherry and is now well equipped to cater to all kinds of high end products.

The Company offers a range of personal care products, including hand sanitizers, hand wash, skin care products and face wash. The Company offers personal care products to various brands, such as Himalaya Drug Company, Bdel, Apollo Pharmacy Company, Aditya Birla Group and Future Group. With an enhanced alcohol capacity your company is a leader in the hand sanitizer segment.

The company is also investing heavily into own brands for further wealth creation. The company is an investor in 1908 e-ventures Pvt. Ltd. and is confident of the growth of the brand partnerships and distribution partnerships of that company through its clean beauty platform, www.sublimelife.in. The company also has partnerships with Anatomicals, UK and Cocomo, India and is working closely with Amazon India for further brand partnerships / ownerships. These partnerships and investments, integrated with manufacturing capabilities enables the company's strategy to grow exponentially with healthier margins and stronger value creation in the coming years.

Shifting consumer preference towards convenient hygiene products and the recent COVID-19 pandemic at the beginning of 2020 has spurred the market for hand sanitizer and hand wash. These products will also boost the growth of the company.

#### MARKETING

The Company has already set up a good marketing team and we focus on b2b marketing for our facilities. More recently the company is also regularly selling its own products through institutional sales and online.

#### **OPPORTUNITIES AND THREATS**

Our strength is our determination, weakness is the low equity base, opportunities are multiples and threats are practically none.

#### INTERNAL CONTROL SYSTEMS AND THEIRADEQUACY

The Company has an internal control system, commensurate with the size of its operations. Adequate records and documents were maintained as required by laws. The Company's audit Committee reviewed the internal control system. All efforts are being made to make the internal control systems moreeffective.

#### SEGMENT-WISE OR PRODUCT-WISE PERFORMANCE

#### PERSONAL CARE PRODUCTS DIVISION

Your Company's continues to grow its Personal Care Products business. During the financial year your company set up the clean room facility, increased capacities and exponentially scaled up and kept up with consumer demand. Your company continues to be a preferred supplier to leading brands like Himalaya, Wipro, TTK, Apollo pharmacies and more. With the ambition to be a complete solution provider, your company also supports and manufactures for startup brands like Cocomo, Bdel, etc.

Your company has also built its own portfolio of brands from 'Influence' to 'Be the solution' to 'Booth & berkeley' and has investments in companies that run leading brands like 'Sublime Life and 'Anatomicals'.

All these initiatives are for building for a long term and sustainable future for the company, the results of which you will see in the coming years.

Going forward, the Company will continue to review and reinforce its strategies and action plans to rapidly scale up its global foot print. It has built contracts with international clients and that should bear fruit in the coming year.

#### RISKS AND CONCERNS

In any business, risks and prospects are inseparable. As a responsible management, the Company's principal endeavor is to maximize returns. The Company continues to take all steps necessary to minimize losses through detailed studies and interaction with experts.

#### FINANCIAL PERFORMANCE OF COMPANY

During the period under review the revenue from the operations of the company has increased Rs. 825Lakhs as compared to previous year's Revenue of Rs. 727 Lakhs. Your company has recorded significant increaseof 13.34% in the revenue from operation during the current financial year as compared to the corresponding financial year due to discontinue of trading business.

#### HUMAN RESOURCES

The Company believes in the adage "If you want to build your business, build the people first." Ador understands that the employees are the greatest strength and a foundation for long-term success. The Company has strongly embedded core values and all employees are encouraged to use these values as the basis upon which decisions are made and policies and practices defined, The Company has always laid focus on employee engagement and employee development. Company has very cordial relations with its employees.

#### CAUTIONARY STATEMENT

Statement in this Management's Discussion and Analysis detailing the Company's objectives, projections, estimates, expectations or predictions are "forward- looking statements" within the meaning of applicable securities laws and regulations. Actual results could differ materially from those expressed or implied. Important factors that could make a difference to the Company's operations include global and Indian demand-supply conditions, finished goods prices, feedstock availability and prices, cyclical demand and pricing in the Company's principal markets, changes in Government regulations, tax regimes, economic developments within India and the countries within which the Company conducts business and other factors such as litigation and labour negotiations.

#### Annexure B

#### AOC-1 Part "B": Associates and Joint Ventures Statement pursuant to Section 129 (3) of the Companies Act, 2013 related to Associate Companies and Joint Ventures

	Name of associates/Joint Ventures	1908 E-ventures Private Limited	Anatomicals Ador India Private Limited
1.	Latest audited Balance Sheet Date	31.03.2020	31.03.2020
2.	Shares of Associate/Joint Ventures held by the company on the year end No.	11,04,615 Equity Shares of Rs.10 each	1,74,000 Equity Shares of Rs. 10 each
	Amount of Investment in Associates/Joint Venture	Rs. 1,10,46,150	Rs. 17,40,000
	Extend of Holding %	61.23%	58%
	<ol> <li>Description of how there is significant influence</li> </ol>	Company directly holds more than 20 % of the voting power in the investee Company.	Company directly holds more than 20 % of the voting power in the investee Company.
4.	Reason why the associate/joint venture is not consolidated	Not Applicable	Not Applicable
5.	Net worth attributable to shareholding as per latest audited Balance Sheet	(Rs. 3,91,10,873)	Rs. 27,45,345
6.	Profit/(Loss) for the year	(Rs. 2,74,88,456)	(Rs. 2,54,655)
i.	Considered in Consolidation	(Rs. 1,68,31,182)	(Rs. 1,47,700)
ii.	Not Considered in Consolidation	(Rs. 1,06,57,274)	(Rs. 1,06,955)

#### As per our report of even date

#### FOR PRAVEEN & MADAN

Chartered Accountants Firm Reg.No. 011350S

#### PRAVEEN KUMAR NAGRAJAN

Partner [Membership No.225884] Mumbai : 13<sup>th</sup> August, 2020 For and on behalf of the Board of Directors

DEEP A.	LALVANI
Director	
DIN No.01	1771000

TANYA ADVANI Director DIN: 08586636

#### **PINKI SHARMA**

Company Secretary [Membership No. 45279]

Mumbai : 13thAugust, 2020

#### Annexure C

#### FORM NO. MGT 9 EXTRACT OF ANNUAL RETURN

#### As on financial year ended on 31.03.2020

## Pursuant to Section 92 (3) of the Companies Act, 2013 and rule 12(1) of the Company (Management & Administration) Rules, 2014.

#### I. REGISTRATION & OTHER DETAILS:

1.	CIN	L85110MH1948PLC310253
2.	Registration Date	23.07.1948
3.	Name of the Company	ADOR MULTI PRODUCTS LIMITED
4.	Category/Sub-category of the Company	Company Limited by Shares/ Non Govt Company
5.	Address of the Registered office & contact details	Ador House, 5 <sup>th</sup> Floor, 6 K Dubash Marg, Fort, Mumbai – 400 001, email:cs.adormultiproducts@gmail.com
6.	Whether listed company	Yes, On Bse Limited
7.	Name, Address & contact details of the Registrar & Transfer Agent, if any.	CANBANK COMPUTERS SERVICES LIMITED J.P. Royale, 1st floor, 218, 2nd Main, Sampige Road, (Near 14th Cross) Malleswaram, Bengaluru - 560003 Telephone Nos: 080 – 23469661 / 62/64/65 Fax No.: 080 – 23469667, Email id: canbankrta@ccsl.co.in

#### I. PRINCIPAL BUSINESS ACTIVITIES OF THE COMPANY

(All the business activities contributing 10 % or more of the total turnover of the company shall be stated)

SI. No.	Name and Description of main products / services	NIC Code of the Product/service	% to total turnover of the company
1	Personal Care Products	20237, 20233, 20236, 20239	100%

#### III. PARTICULARS OF HOLDING, SUBSIDIARY AND ASSOCIATE COMPANIES -

SI No	Name & Address of the Company	CIN/GLN	Holding/Subsidiary /Associate/ Joint Venture	% OF Shares Held	Applicable Sectio
1	1908 E-Ventures Private Limited	U52602MH2015PTC267517	Subsidiary Company	61.22	2(87)
2	Anatomicals Ador India Private Limited	U24299MH2019PTC331491	Subsidiary Company	58	2(87)

#### VI. SHARE HOLDING PATTERN (Equity Share Capital Breakup as percentage of Total Equity) Category-wise Share Holding

Category of Share- holders	No. of Shares held at the beginning of the year [As on 31-March-2019] No. of Shares held at the end of the year [As on 31-March-2020]					% Change			
	Demat	Physical	Total	% of Total Shares	Demat	Physical	Total	% of Total Shares	duringt the year
A. Promoters									
(1) Indian									
a) Individual/ HUF	335039	-	335039	8.91	488078	0	488078	12.31	3.40
b) Central Govt	_	_	-	-	-	-	-	_	
c) State Govt(s)	-	-	-	-	-	-	-	-	
d) Bodies Corp.	1134544	_	1134544	30.19	1134544	_	1134544	28.62	-1.57
e) Banks / Fl	_	_	_	_		_	_	_	
f) Any other	_	_	_	_		_	_	_	
Subtotal (A 1)	1469583	-	1469583	39.10	1622622	-	1622622	40.94	1.84
<ul><li>(2) Foreign</li><li>(a) NRIs Individuals</li><li>(b) Others</li></ul>	-		_	_	_	_	_	_	_
Individuals	-	-	-	-	-	-	-	-	-
(c) Bodies Corp.	-	-	-	-	-	-	-	-	-
(d) Banks / FI	-	-	-	-	-	-	-	-	-
(e) Any other	-	-	-	-	-	-	-	-	-
Subtotal (A 2) Total Shareholding	-	-		-	-	-	-	-	-
of Promoter A= (A1+A2)	1469583	_	1469583	39.10	1622622	0	1622622	40.94	1.84
B. Public Shareholding 1. Institutions									
a) Mutual Funds	_	500	500	0.02	_	500	500	0.01	-0.01
b) Banks / FI	_	400	400	0.01	-	400	400	0.01	0.00
c) Central Govt	-	_	-	-	-	-	-	_	
d) State Govt(s)	-	_	-	-	-	-		-	
e) Venture Capital Funds	_	_	_	_	_	_	_	_	
f) Insurance Companies	_	_	_	_	_	_	-	_	
g) FIIs	-	_	-	-	-	-		-	
h) Foreign Venture Capital Funds									

Category of Share- holders				at the begin 31-March-20	-			eld at the e 31-March		% Change
		Demat	Physical	Total	% of Total Shares	Demat	Physical	Total	% of Total Shares	duringt the year
i) (	Others (specify)	-	-	-	-	-	-	-	-	
Su	b-total (B)(1)	_	900	900	0.03	-	900	900	0.02	-0.01
2.	Non-Institutions									
a)	Bodies Corp.									
i)	Indian	255055	10069	265124	7.05	330783	10119	340902	8.60	1.55
ii)	Overseas	-	-	-	-	-	-	-	-	
b)	Individuals									
i)	Individual shareholders holding nominal share capital									
ii)	upto Rs. 2 lakh Individual shareholders holding nominal share capital in excess of	566839	402027	968866	25.78	637816	396318	1034134	26.09	0.31
	Rs 2 lakh	562959	26800	589759	15.69	548169	26800	574969	14.51	-1.18
c)	Others (specify)	-	-	-	-	-	-	-	-	
	Non Resident									
	Indians	173310	-	173310	4.61	173419	-	173419	4.38	-0.23
	Overseas Corporate Bodies Foreign Nationals	-	-	-			-			
	<b>Clearing Members</b>	300	-	300	0.01	1098	-	1098	0.03	0.02
	Trusts Foreign Bodies-DR Hindu Undivided	-	-	-		-	-	-		
	families IEPF	9474 279862	-	9474 279862	0.25 7.45	8672 205917	-	8672 205917	0.22 5.20	-0.03 -2.25
	Directors	1000	-	1000	0.03	1000	-	1000	0.03	0.00
	Sub-total (B)(2)	1848799	438896	2287695	60.87	1906874	433237	2340111	59.06	-1.81
	Total Public Shareholding									
	(B)=(B)(1)+ (B)(2)	1848799	439796	2288595	60.90	1906874	434137	2341011	59.04	-0.68
C.	Shares held by Custodian for GDRs & ADRs	_	_	_	_	_	_	_	_	
	Grand Total (A+B+C)	3318382	439796	3758178	100.00	3529496	434137	3963633	100.00	0.00

#### B) Shareholding of Promoter-

SI. No.	Shareholder's Name	Shareholding at the beginning of the year			Shareholding at the end of the year		
		No. of Shares	% of total Shares of the company	%of Shares Pledged / encumbered to total shares	No. of Shares	% of total Shares of the company	
1	Vimla Ashda Lalvani	81928	2.18	Nil	121928	3.07	Nil
2	Deep AshdaLalvani	200021	5.32	Nil	298060	7.52	Nil
3	Reshma Ashda Lalvani	30150	0.80	Nil	45150	1.14	Nil
4	Ajit T Mirchandani	1940	0.05	Nil	1940	0.04	Nil
5	J B Advani and Company						
	Pvt Limited	1134544	30.19	Nil	1134544	28.62	Nil
6	Aditya Tarachand Malkani	500	0.01	Nil	500	0.01	Nil
7	Ninotchka Malkani Nagpal	500	0.01	Nil	500	0.01	Nil
8	Shirin Aditya Malkani jointly with						
	Aditya Malkani	20000	0.53	Nil	20000	0.50	Nil
	Total	1469583	39.10	Nil	1622622	40.94	Nil

#### C) Change in Promoters' Shareholding (please specify, if there is no change)

0			g at the beginning the year	Cumulative Shareholding during the year		
SI. No.	Particulars	No. of shares	% of total shares of the company	No. of shares	% of total shares of the company	
	At the beginning of the year Date wise Increase / Decrease in PromotersShareholding during the year specifying the reasons for increase /decrease	1469583	39.10	-	-	
	Preferential allotment	153039	3.86	1622622	40.94	
	At the end of the year	1622622	40.94	1622622	40.94	

# D) Shareholding Pattern of top ten Shareholders: (Other than Directors, Promoters and Holders of GDRs and ADRs):

			g at the beginning the year		ve Shareholding Ig the year
SI. No.	For Each of the Top 10 Shareholders	No. of shares	% of total shares of the company	No. of shares	% of total shares of the company
1.	Priya A Venkataraman				
	At the beginning of the year Net Increase/Decrease in Shareholding during the year	106000 0	2.67 0.00	106000 0	2.67 0.00
	At the end of the year	106000	2.67	106000	2.67
2.	Fourth Axis Advisors LLP				
	At the beginning of the year Net Increase/Decrease in Shareholding	88984	2.24	88984	2.24
	during the year	2895	0.07 2.32	91879	2.32
	At the end of the year	91879	2.32	91879	2.32
3.	Homi Farrok Kaka				
	At the beginning of the year	87889	2.22	87889	2.22
	Net Increase/Decrease in Shareholding during the year	-	-		
	At the end of the year	87889	2.22	87889	2.22
4.	Luckygirl Fashion Private Limited	0	0.00	0	0.00
	At the beginning of the year Net Increase /Decrease in Shareholding during the year	73945	1.87	73945	1.87
	At the end of the year	73945	1.87	73945	1.87
5.	Japan Vyas				
0.	At the beginning of the year Net Increase /Decrease in Shareholding	700000	1.77	700000	1.77
	during the year	0	0.00	0	0.00
	At the end of the year	700000	1.77	700000	1.77
6.	Yuti KunalJ haveri	66000	1.67	66000	1.67
	At the beginning of the year				
	Net Increase/Decrease in Shareholding during the year	0	0.00	0	0.00
	At the end of the year	66000	1.67	66000	1.67

# D) Shareholding Pattern of top ten Shareholders: (Other than Directors, Promoters and Holders of GDRs and ADRs):

			g at the beginning the year		ve Shareholding Ig the year
SI. No.	For Each of the Top 10 Shareholders	No. of shares	% of total shares of the company	No. of shares	% of total shares of the company
7.	Ramakant and Company Private Limited At the beginning of the year	63613	1.60	63613	1.60
	Net Increase/Decrease in Shareholding during the year	0	0.00	0	0.00
	At the end of the year	63613	1.60	63613	1.60
8.	Jay JanakJesrani				
	At the beginning of the year	50512	1.27	50512	1.27
	Net Increase/Decrease in Shareholding during the year	0	0.00	0	0.00
	At the end of the year	50512	1.27	50512	1.27
9	Lincoln P Coelho				
	At the beginning of the year	50000	1.26	50000	1.26
	Net Increase/Decrease inShareholding during the year	0	0.00	0	0.00
	At the end of the year	50000	1.26	50000	1.26
10.	SmitaImpex LLP	45000	1.13	45000	1.13
	At the beginning of the year Net increase/Decrease in Shareholding	84	0.01	45084	1.14
	during the year				
	At the end of the year	45084	1.14	44508	1.14
11.	ChinglepatKothadaramVenugopal At the beginning of the year	11400	0.30	11400	0.30
	Net increase/Decrease in Shareholding		0.70		1.04
	during the year	30000	0.76	41400	1.04
	At the end of the year	41400	1.04	41400	1.04
12.	Sandesh Prabhakar Shetty				
	At the beginning of the year Net increase/Decrease in Shareholding	40000	1.01	40000	1.01
	during the year	0	0.00	0	0.00
	At the end of the year	40000	1.01	40000	1.01

# E) Shareholding of Directors and Key Managerial Personnel:

	Shareholding of each Directors and each Key Managerial Personnel		ng at the beginning the year		ve Shareholding ng the year
SI. No.		No. of shares	% of total shares of the company	No. of shares	% of total shares of the company
	At the beginning of the year Date wise Increase / Decrease in Shareholding during the year	201521	5.36	201521	5.36
	preferential allotment	93000	2.35	294521	7.43
	At the end of the year	294521	7.43	294521	7.43

# V) INDEBTEDNESS -Indebtedness of the Company including interest outstanding/accrued but not due for payment.

	Secured Loans excluding deposits	Unsecured Loans	Deposits	Total Indebtedness
<ul> <li>i) Principal Amount</li> <li>ii) Interest due but not paid</li> <li>iii) Interest accrued but not due</li> </ul>	_	_	_	-
Total (i+ii+iii)	58,74,232	-	-	58,74,232
Change in Indebtedness during the financial year				
* Addition	9092612	-	_	9092612
* Reduction	-	-	—	
Net Change Indebtedness at the end of the financial year	_	_	_	_
i) Principal Amount	-	-	_	-
ii) Interest due but not paid		-	-	-
iii) Interest accrued but not due		-	-	-
Total (i+ii+iii)	1,49,66,844	-	-	1,49,66,844

# VI. REMUNERATION OF DIRECTORS AND KEY MANAGERIAL PERSONNEL-

A. Remuneration to Managing Director, Whole time director and/or Manager:

SN.	Particulars of Remuneration	Name of MD/WTD/ Manager	Total
		Ms. Tina Ratan, Whole Time Director	Amount
1	Gross salary	1713800	1713800
(a)	Salary as per provisions contained in section 17(1) of the Income-tax		
	Act, 1961	1713800	1713800
(b) (c)	Value of perquisites u/s 17(2) Income-tax Act, 1961 Profits in lieu of salary under	1000000	1000000
(0)	section 17(3) Income- tax Act, 1961	_	_
2	Stock Option	_	_
3	Sweat Equity	_	_
4	Commission- as % of profit- others, specify	_	-
5	Others, please specify	-	-
	Total (A)		
	Ceiling as per the Act	1713800	1713800

# B. Remuneration to other directors

SN.	Particulars of Remuneration	Name of Directors	Total Amount
2	Independent Directors a) Fee for attending board committee meetings b) Commission c) Others, please specify Total (1) Other Non-Executive Directors a) Fee for attending board committee meetings b) Commission c) Others, please specify Total (2) Total (B)=(1+2) Total ManagerialRemuneration Overall Ceiling as per the Act		Amount

# C. REMUNERATION TO KEY MANAGERIAL PERSONNEL OTHER THAN MD/MANAGER/WTD

SN.	Particulars of Remuneration	ŀ	Key Managerial Pers	onne (Rs. in Lakh	s)	
0		CEO	Company Secretary	Company Secretary	CFO	Total
			Rasika Mandhekar (appointed w.e.f. 06th February, 2019 and resigned w.e.f 26thNovember, 2019	Pinki Sharma (appointed w.e.f 10 <sup>th</sup> February, 2020)		
1	Gross salary (a) Salary as per provisions contained in section 17(1) of the					
	Income-tax Act,1961 (b) Value of perquisites u/s 17(2)	-	2.42	0.91	_	3.33
	of the Income-tax Act, 1961 (c) Profits in lieu of salary under	-	_	-	-	
	section 17(3)of the Income-tax Act, 1961	-	-	_	-	
2	Stock Option	-	-	-	-	
3	Sweat Equity	-	-	-	-	
4	Commission - as % of profit others, specify	-	_	_	_	
5	Others, please specify	-	-	_	-	
	Total	-	2.42	0.91	_	3.33

# VII. PENALTIES / PUNISHMENT/ COMPOUNDING OF OFFENCES:

	Section of the Companies Act	Brief Description	Details of Penalty / Punishment/ Compounding fees imposed	Authority [RD / NCLT/ COURT]	Appeal made, if any (give Details)
A. COMPANY					
Penalty					
Punishment					
Compounding					
B. DIRECTORS					
Penalty				/	
Punishment			NI	~	
Compounding			~P.		
C. OTHER OFFICERS IN					
DEFAULT					
Penalty					
Punishment					
Compounding					

# Annexure D

FORM NO. MR-3

# SECRETARIAL AUDIT REPORT FOR THE FINANCIAL YEAR ENDED 31ST MARCH, 2020

# [Pursuant to Section 204(1) of the Companies Act, 2013 and Rule No.9 of the Companies (Appointment and Remuneration of Managerial Personnel) Rules, 2014]

To,

The Members, Ador Multi Products Limited Ador House, 5th Floor, 6 K DubashMarg, Fort Mumbai MumbaiCity400001 India

I have conducted the Secretarial Audit of the compliance of applicable statutory provisions and the adherence to good corporate practices by **Ador Multi Products Limited** (hereinafter called the "Company"). Secretarial Audit was conducted in a manner that provided me a reasonable basis for evaluating the corporate conducts/statutory compliances and expressing my opinion thereon.

Based on my verification of the Company's books, papers, minute books, forms and returns filed and other records maintained by the Company and also based on the information provided by the Company, its officers, agents and authorized representatives during the conduct of secretarial audit, I hereby report that in my opinion, the Company has, during the audit period covering the financial year ended **31st March 2020** complied with the statutory provisions listed hereunder and also that the Company has proper Board-processes and compliance-mechanism in place to the extent, in the manner and subject to the reporting made hereinafter:

I have examined the books, papers, minute books, forms and returns filed and other records maintained by "Ador Multi Products Limited" ("the Company") for the financial year ended on **31st March 2020**, according to the provisions of:

- i. The Companies Act, 2013 (the Act) and the rules made thereunder and the applicable provisions of the Companies Act 1956;
- ii. The Securities Contracts (Regulation) Act, 1956 ('SCRA') and the rules made thereunder;
- iii. The Depositories Act, 1996 and the Regulations and Byelaws framed thereunder;
- iv. Foreign Exchange Management Act, 1999 and the rules and regulations made thereunder to the extent of Foreign Direct Investment, Overseas Direct Investment and External Commercial Borrowings;
- v. The following Regulations and Guidelines prescribed under the Securities and Exchange Board of India Act, 1992 ('SEBIAct'):-
- a. The Securities and Exchange Board of India (Substantial Acquisition of Shares and Takeovers) Regulations, 2011;
- b. The Securities and Exchange Board of India (Prohibition of Insider Trading) Regulations, 2015
- c. The Securities and Exchange Board of India (Issue of Capital and Disclosure Requirements) Regulations, 2009
- d. The Securities and Exchange Board of India (Share Based Employee Benefits) Regulations, 2014.

[Not Applicable as the Company has not issued and listed any such securities during the financial year under review];

e. The Securities and Exchange Board of India (Issue and Listing of Debt Securities) Regulations, 2008 [Not Applicable as the Company has not issued and listed any debt securities during the financial

year under review];
f. The Securities and Exchange Board of India (Registrars to an Issue and Share Transfer Agents) Regulations, 1993 regarding the Companies Act and dealing with client

[Not Applicable as the Company is not registered as Registrar to Issue and Share Transfer Agent during the financial year under review];

g. The Securities and Exchange Board of India (Delisting of Equity Shares) Regulations, 2009

[Not applicable as the Company has not delisted/propose to delist its equity shares from any Stock Exchange during the financial year under review];

h. The Securities and Exchange Board of India (Buyback of Securities) Regulations, 1998

[Not applicable as the Company has not bought back/propose to buyback any of its securities during the financial year under review].

- vi. The management has identified and confirmed the following laws as specifically applicable to the Company:
- i. The Drugs and Cosmetics Act, 1940;
- ii. The Factories Act, 1948
- iii. Water (Prevention and Control of Pollution) Act, 1974

iv. Air (Prevention and Control of Pollution) Act, 1981

I have also examined compliance with the applicable clauses of the following:

- Secretarial Standards with regard to Meeting of Board of Directors (SS-1) and General Meetings (SS-2) issued by The Institute of Company Secretaries of India;
- (ii) The Listing Agreements entered into by the Company with BSE Limited and SEBI (Listing Obligations and Disclosure Requirements) Regulations, 2015.

During the period under review the Company has complied with the provisions of the Act, Rules, Regulations, Guidelines, Standards, etc. mentioned above.

# I further report that: -

- The Board of Directors of the Company is duly constituted with proper balance of Executive Directors, Non-Executive Directors, Independent Directors and Woman Director. The changes in the composition of the Key Managerial Person (KMP) that took place during the period under review were carried out in compliance with the provisions of the Act.
- Adequate notice is given to all Directors to schedule the Board Meetings, agenda and detailed notes on agenda
  were sent generally in advance, and a system exists for seeking and obtaining further information and clarifications
  on the agenda items before the meeting and for meaningful participation at the meeting.
- Majority decision is carried through while the dissenting members' views, if any, are captured and recorded as part of the minutes.

I further report that there are adequate systems and processes in place in the Company which is commensurate with the size and operations of the Company to monitor and ensure compliance with applicable laws, rules, regulations and guidelines.

• As informed, the Company has responded appropriately to notices received from various statutory/regulatory authorities including initiating actions for corrective measures, wherever found necessary.

Sd/-SnehalAmolPhirange Company Secretary C.P. No.:8064

# Place: Pune Date: 12thAugust, 2020

My report of even date is to be read together with the letter.

- 1. Maintenance of secretarial records is the responsibility of the Management of the Company. My responsibility is to express an opinion on these secretarial records, based on my audit.
- 2. I have followed the audit practices and processes, as were appropriate to obtain reasonable assurance about the correctness of the contents of the secretarial records. The verification was done on test basis to ensure that correct facts are reflected in secretarial records. I believe that the processes and practices, I followed, provide a reasonable basis for my opinion.
- 3. Wherever required, I have obtained Management representation(s) about the compliance of Laws, Rules, regulations and happening of events etc.
- 4. The compliance of the provisions of corporate and other applicable Laws, Rules, Regulations, and Standards is the responsibility of the Management. My examination was limited to the verification of procedures on test basis.
- 5. The Secretarial Audit report is neither an assurance as to the future viability of the Company nor the efficacy or effectiveness with which the Management has conducted the affairs of the Company.

# Annexure E

# Particulars of Employees and Related Disclosures

# Information pursuant to Section 197(12) of Companies Act, 2013 read with Rule 5 of The Companies (Appointment and Remuneration of Managerial Personnel) Rules, 2014

a) The ratio of the remuneration of each Director and Key Managerial Personnel (KMP) to the median remuneration of the employees of the Company for the financial year ended 31<sup>st</sup> March, 2020:

Name	Designation	Ratio of the remuneration to the median remuneration	% increase in remuneration in the financial year
Mr. Deep A Lalvani	Director	Nil	Nil
Ms. Tanya Halina Advani	Non-Executive Director	Nil	Nil
Mr. Navroze S. Marshall	Non-Executive		
	Independent Director	Nil	Nil
Mr. GauravLalwani	Non-Executive		
	Independent Director	Nil	Nil
Mr. SandeepAhuja	Non-Executive		
	Independent Director	Nil	Nil
Ms. Pinki Sharma			
(Appointed w.e.f.			
10th February, 2020)	Company Secretary	0.68	NA

a) The median remuneration of the employees of the Company during the financial year ended 31 March, 2020 was Rs. 1.42 Lakh.

b) Thepercentageincrease in the medianremunerationofemployeesinthefinancialyearwas-2.19%.

- c) ThenumberofpermanentemployeesontherollsoftheCompany:18 ason31stMarch,2020.
- d) Average percentile increase already made in the salaries of the employees other than the managerial personnel in the last financial year and its comparison with the percentile increase in the managerial remuneration and justification thereof and point out if there are any exceptional circumstances for increase in the managerial remuneration: NA

We confirm that the remuneration is as per the remuneration policy recommended by the Nomination and Remuneration Committee of the Company and adopted by the Company.

# For and behalf of the Board of Directors of Ador Multi Products Limited

Sd/-	Sd/-
Deep ALalvani	Tanya Halina Advani
Director	Director
DIN: 01771000	DIN: 08586636
Place: Mumbai	
Date: 13th August, 2020	

Information as required under Rule 5(2) of the Companies (Appointment and Remuneration of Managerial Personnel) Rules, 2014

	Daeianation	Remuneration	Natura of		Data of	000	tot	e 4+	whather any
1	uesignation of employee	Hemuneration received (In Rs.)	Nature or employment whether contractual or otherwise	and experience of the employee	Date of of employment of equity	e DD	e moto e moto held before joining the Company	the when the when the starts held such employee shares held any director employee in the or manager or manager the meantime of and if so, name clause (iii) of of such sub rule 2 of director or Rule 5 manager:	wnetner any such employee is a relative of any director or manager of the company and if so, name of such director or manager:
	C.O.O	1148400	Permananent	Diploma in Technology and 20 years of experience	01-04-2012	64 years Maini Abra: Priva Limiti	Maini Abrasivos Private Limited	0.76	Not related
	Manager – Pondicherry	817596	BSc and Permananent 10 years of experience	BSc and 10 years of experience	20-06-2008	51yeasr	Cavincarekara limited	Nil	Not Related
Mr. Mahesh B. Maliwad	Manager Accounts	471084	Permannent	B Com and 5 years of experience	01-10-2008	37 years None	None	Negligible	Not Related
Mr. N. Jaganathan	QA/QC	298272	Permanent	Diploma in Mechnical and 4 years of experience	18-10-2012	33 years None	None	None	Not Related
	Maintenance	261288	Permanent	ITI and 7 years 02-04-2008 of experience	02-04-2008	52 years	None	None	Not Related
ал	Mr. V. Ranjan Accounts	199560	Permanent	B.Com and 5 years of experience	03-09-2012	30 years None	None	None	Not Related

Information as required under Rule 5(2) of the Companies (Appointment and Remuneration of Managerial Personnel) Rules, 2014 1. Names of the Top 10 Employees of the Company in terms of remuneration drawn Г

	ه ک <sup>ر</sup> ه					
	whether any such employee is a relative of any director or manager of the company of the company of such director or manager:	Not Related	Not Related	Not Related	Not Related	1 Rs. 1
	the whether any percentage such employee shares held is a relative of by the any director employee in the or manager company within of the company the meantime of and if so, name clause (iii) of of such sub rule 2 of director or Rule 5 manager:	None	None	None	None	not less than
	Last employment held before joining the Company	None	None	None	None	emuneration
	Age	32 years	29 years None	28 years None	28 years None	e paid r
	Date of Commencement of employment of equity	15-04-2011	01-02-2016	01-11-2018	01-04-2019	who were employed throughout the FY 2019-20 and were paid remuneration not less than Rs. : Nil
וועוופומווטוו עומ	cations ance /ee	Diploma	B.Com	Diploma	M.Sc Chemistry 01-04-2019	it the FY 201
רפט ט נוופ כטווףמווץ ווו נפוווט טו זפוווטוופומנוטו טומאוו י	Nature of Qualifi, employment and whether experie contractual or of the otherwise employ	Permanent	Permanent	Permanent	Permanent	ed throughou
ure company	Remuneration received (In Rs.)	171744	142920	129192	108000	ere employe
	Designation of employee	Production cum Maintenance	Jr. Officer Accounts Store	Production cum Maintenance	Manufacturing Chemist	
	Name of Employee	Mr. S Balamurugan	Ms. Indumathi N Jr. Officer Accounts	Mr. K Manika- ndan	Ms. G. Kayalvizhi	Names of the Employees Crore 2 Lakhs per annum
1. Names of the 10p 10 Employ	SR. No.	7	ω	σ	10.	2. Names of Crore 2 L
-						

# Ador Multiproducts Limited

Names of Employees who were employed in part during FY 2019-20 and were paid remuneration not less than Rs. 8 lakhs 50

thousand per month:Nil

ю<sup>.</sup>

4.

Names of the Employees employed throughout the FY 2019-20 or part thereof, and were paid remuneration in excess of managing director or whole-time director or manager and holds by himself or along with his spouse and dependent

children, not less than two percent of the equity shares of the company : Nil

# DECLARATION REGARDING COMPLIANCE BY BOARD MEMBERS AND SENIOR MANAGEMENT PERSONNEL WITH THE COMPANY'S CODE OF CONDUCT

As required by Regulation 34(3) read with Para D of Schedule V to the SEBI (Listing Obligations And Disclosure Requirements) Regulations, 2015, I hereby declare that the Company has adopted a Code of Conduct and Ethics for all Board Members and Senior Management of the Company. The Code is available on the Company's website.

I further declare that the Company has in respect of the financial year ended 31 March, 2020, received from all the Board Members and Senior Management Personnel of the Company, an affirmation of compliance with the Code, as applicable to them.

# For Ador Multi Products Limited

Place: Mumbai Date: 13<sup>th</sup>August,2020 Sd/-Deep A Lalvani Director

# INDEPENDENT AUDITOR'S REPORT

# To the Members of Ador Multi products Limited

# Report on the Audit of the Standalone Ind AS Financial statements

# Opinion

We have audited the accompanying standalone financial statements of AdorMultiproductsLimited ("the Company"), which comprise the Balance Sheet as at March 31, 2020, the Statement of Profit and Loss (including Other Comprehensive Income), the Statement of Changes in Equity and the Statement of Cash Flows for the year ended on that date, and a summary of the significant accounting policies and other explanatory information (hereinafter referred to as "the standalone financial statements").

In our opinion and to the best of our information and according to the explanations given to us, the aforesaid standalone financial statements give the information required by the **Companies Act, 2013** ("the Act") in the manner so required and give a true and fair view in conformity with the Indian Accounting Standards prescribed under section 133 of the Act read with the **Companies (Indian Accounting Standards) Rules, 2015**, as amended, ("Ind AS") and other accounting principles generally accepted in India, of the state of affairs of the Company as at March 31, 2020, the profit and total comprehensive income, changes in equity and its cash flows for the year ended on that date.

# **Basis for opinion**

We conducted our audit of the standalone financial statements in accordance with the Standards on Auditing specified under section 143(10) of the Act (SAs). Our responsibilities under those Standards are further described in the Auditor's Responsibilities for the Audit of the Standalone Financial Statements section of our report. We are independent of the Company in accordance with the Code of Ethics issued by the Institute of Chartered Accountants of India (ICAI) together with the independence requirements that are relevant to our audit of the standalone financial statements under the provisions of the Act and the Rules made there under, and we have fulfilled our other ethical responsibilities in accordance with these requirements and the ICAI's Code of Ethics. We believe that the audit evidence we have obtained is sufficient and appropriate to provide a basis for our audit opinion on the standalone financial statements.

# Key audit matters

Key audit matters are those matters that, in our professional judgment, were of most significance in our audit of the standalone financial statements of the current period. These matters were addressed in the context of our audit of the standalone financial statements as a whole, and in forming our opinion thereon, and we do not provide a separate opinion on these matters. We have determined the matters described below to be the key audit matters to be communicated in our report.

Key Audit Matters	Auditor's Response
Accuracy of recognition, measure- ment, presentation and disclosures of revenues and other related bal- ances in view of adoption of Ind-AS 115 'Revenue from Contracts with Customers' (new revenue account- ing standard)	<ul> <li>Principal Audit Procedures</li> <li>We assessed the Company's process to identify the impact of adoption of the new revenue accounting standard.</li> <li>Our audit approach consisted testing of the design and operating effectiveness of the internal controls and substantive testing as follows:</li> <li>Evaluated the design of internal controls relating to implementation of the new revenue accounting standard.</li> <li>Selected a sample of continuing and new contracts, and tested the operating effectiveness of the internal control,</li> </ul>

Key Audit Matters	Auditor's Response
	<ul> <li>relating to identification of the distinct performance obligations and determination of transaction price. We carried out a combination of procedures involving enquiry and observation, re-performance and inspection of evidence in respect of operation of these controls.</li> <li>Tested the relevant information technology systems' access and change management controls relating to contracts and related information used in recording and disclosing revenue in accordance with the new revenue accounting standard.</li> <li>Selected a sample of continuing as well as new contracts and performed the following procedures:</li> <li>Read, analysed and identified the distinct performance obligations in these contracts.</li> <li>Compared these performance obligations with that identified and recorded by the Company.</li> <li>Considered the terms of the contracts to determine the transaction price including any variable consideration to verify the transaction price used to compute revenue and to test the basis of estimation of the variable consideration.</li> <li>Samples in respect of revenue recorded for time and material contracts were tested using a combination of approved time sheets including customer acceptances, subsequent invoicing and historical trend of collections and disputes.</li> <li>In respect of samples relating to fixed price contracts, progress towards satisfaction of performance obligation used to compute recorded revenue was verified with actual and estimated efforts from the time recording and budgeting systems. We also tested the access and change management controls relating to these systems.</li> <li>Performed analytical procedures for reasonableness of revenues disclosed by type and service offerings.</li> <li>We reviewed the collation of information and the logic of report generated from the budgeting system used to prepare the disclosure relating to the periods over which the remaining performance obligations will be satisfied subsequent to the Balance Sheet date.</li> </ul>

Key Audit Matters	Auditor's Response
Non Current Investment Impairment of Non-Current Investment in subsidiary	<b>Principal Audit Procedures</b> The company has made equity and debt investment in a company named "1908 E- Ventures Pvt Ltd" (herein after referred to as Subsidiary Company). The Associate Company has been incurring losses since inception and has incurred losses during the current financial year. However, the impairment in the value of the investment has not been determined and given effect to in the Standalone Financial Statements. Refer Note 2.2 to the Standalone Financial Statements.Our audit approach included review of audited financial statements of "1908 E- Ventures Pvt Ltd"

# Information Other than the Standalone Financial Statements and Auditor's Report Thereon

The Company's Board of Directors is responsible for the preparation of the other information. The other information comprises the information included in the Management Discussion and Analysis, Board's Report including Annexures to Board's Report, Business Responsibility Report, Corporate Governance and Shareholder's Information, but does not include the standalone financial statements and our auditor's report thereon.

Our opinion on the standalone financial statements does not cover the other information and we do not express any form of assurance conclusion thereon.

In connection with our audit of the standalone financial statements, our responsibility is to read the other information and, in doing so, consider whether the other information is materially inconsistent with the standalone financial statements or our knowledge obtained during the course of our audit or otherwise appears to be materially misstated.

If, based on the work we have performed, we conclude that there is a material misstatement of this other information, we are required to report that fact. We have nothing to report in this regard.

# Management's Responsibility for the Standalone Financial Statements

The Company's Board of Directors is responsible for the matters stated in section 134(5) of the Act with respect to the preparation of these standalone financial statements that give a true and fair view of the financial position, financial performance, total comprehensive income, changes in equity and cash flows of the Company in accordance with the Ind AS and other accounting principles generally accepted in India. This responsibility also includes maintenance of adequate accounting records in accordance with the provisions of the Act for safeguarding the assets of the Company and for preventing and detecting frauds and other irregularities; selection and application of appropriate accounting policies; making judgments and estimates that are reasonable and prudent; and design, implementation and maintenance of adequate internal financial controls, that were operating effectively for ensuring the accuracy and completeness of the accounting records, relevant to the preparation and presentation of the standalone financial statements that give a true and fair view and are free from material misstatement, whether due to fraud or error.

In preparing the standalone financial statements, management is responsible for assessing the Company's ability to continue as a going concern, disclosing, as applicable, matters related to going

concern and using the going concern basis of accounting unless management either intends to liquidate the Company or to cease operations, or has no realistic alternative but to do so.

The Board of Directors are responsible for overseeing the Company's financial reporting process.

# Auditor's Responsibilities for the Audit of the Standalone Financial Statements

Our objectives are to obtain reasonable assurance about whether the standalone financial statements as a whole are free from material misstatement, whether due to fraud or error, and to issue an auditor's report that includes our opinion. Reasonable assurance is a high level of assurance, but is not a guarantee that an audit conducted in accordance with SAs will always detect a material misstatement when it exists. Misstatements can arise from fraud or error and are considered material if, individually or in the aggregate, they could reasonably be expected to influence the economic decisions of users taken on the basis of these standalone financial statements.

As part of an audit in accordance with SAs, we exercise professional judgment and maintain professional skepticism throughout the audit. We also:

- Identify and assess the risks of material misstatement of the standalone financial statements, whether due to fraud or error, design and perform audit procedures responsive to those risks, and obtain audit evidence that is sufficient and appropriate to provide a basis for our opinion. The risk of not detecting a material misstatement resulting from fraud is higher than for one resulting from error, as fraud may involve collusion, forgery, intentional omissions, misrepresentations, or the override of internal controls.
- Obtain an understanding of internal financial controls relevant to the audit in order to design audit procedures that are appropriate in the circumstances. Under section 143(3)(i) of the Act, we are also responsible for expressing our opinion on whether the Company has adequate internal financial controls system in place and the operating effectiveness of such controls.
- Evaluate the appropriateness of accounting policies used and the reasonableness of accounting estimates and related disclosures made by management.
- Conclude on the appropriateness of management's use of the going concern basis of accounting and, based on the audit evidence obtained, whether a material uncertainty exists related to events or conditions that may cast significant doubt on the Company's ability to continue as a going concern. If we conclude that a material uncertainty exists, we are required to draw attention in our auditor's report to the related disclosures in the standalone financial statements or, if such disclosures are inadequate, to modify our opinion. Our conclusions are based on the audit evidence obtained up to the date of our auditor's However, future events or conditions may cause the Company to cease to continue as a going concern.
- Evaluate the overall presentation, structure and content of the standalone financial statements, including the disclosures, and whether the standalone financial statements represent the underlying transactions and events in a manner that achieves fair presentation.
- Materiality is the magnitude of misstatements in the standalone financial statements that, individually or in aggregate, makes it probable that the economic decisions of a reasonably knowledgeable user of the financial statements may be influenced. We consider quantitative materiality and qualitative factors in (i) planning the scope of our audit work and in evaluating the results of our work; and (ii) to evaluate the effect of any identified misstatements in the financial statements.

We communicate with those charged with governance regarding, among other matters, the planned scope and timing of the audit and significant audit findings, including any significant deficiencies in internal control that we identify during our audit.

We also provide those charged with governance with a statement that we have complied with relevant ethical requirements regarding independence, and to communicate with them all relationships and other matters that may reasonably be thought to bear on our independence, and where applicable, related safeguards.

From the matters communicated with those charged with governance, we determine those matters that were of most significance in the audit of the standalone financial statements of the current period and are therefore the key audit matters. We describe these matters in our auditor's report unless law or regulation precludes public disclosure about the matter or when, in extremely rare circumstances, we determine that a matter should not be communicated in our report because the adverse consequences of doing so would reasonably be expected to outweigh the public interest benefits of such communication.

# Other Matter

# Provision for Gratuity

As per the provisions of Payment of Gratuity Act,1972, every employer liable for payment of gratuity, should get his liability covered by an insurance. Otherwise, the employer can maintain an approved fund (herein referred as "Plan Asset") for the purpose of payment of gratuity. However it is observed that, the company has made provisions in the financial statement for payment of gratuity, based on actuarial valuation report, but has not got it covered by an insurance or has maintained an approved fund

# **Report on Other Legal and Regulatory Requirements**

- 1. As required by Section 143(3) of the Act, based on our audit we report that:
- a) We have sought and obtained all the information and explanations which to the best of our knowledge and belief were necessary for the purposes of our audit.
- b) In our opinion, proper books of account as required by law have been kept by the Company so far as it appears from our examination of those books.
- c) The Balance Sheet, the Statement of Profit and Loss including Other Comprehensive Income, Statement of Changes in Equity and the Statement of Cash Flow dealt with by this Report are in agreement with the relevant books of account.
- d) In our opinion, the aforesaid standalone financial statements comply with the Ind AS specified under Section 133 of the Act, read with Rule 7 of the Companies (Accounts) Rules, 2014.
- e) On the basis of the written representations received from the directors as on March 31, 2020 taken on record by the Board of Directors, none of the directors is disqualified as on March 31, 2020 from being appointed as a director in terms of Section 164 (2) of the Act.
- f) With respect to the adequacy of the internal financial controls over financial reporting of the Company and the operating effectiveness of such controls, refer to our separate Report in "Annexure A". Our report expresses an unmodified opinion on the adequacy and operating effectiveness of the Company's internal financial controls over financials.
- g) With respect to the other matters to be included in the Auditor's Report in accordance with the requirements of section 197(16) of the Act, as amended:
- In our opinion and to the best of our information and according to the explanations given to us, the remuneration paid by the Company to its directors during the year is in accordance with the provisions of section 197 of the Act.

# 72nd Annual Report 2020

- h) With respect to the other matters to be included in the Auditor's Report in accordance with Rule 11 of the Companies (Audit and Auditors) Rules, 2014, as amended in our opinion and to the best of our information and according to the explanations given to us.
- i. The Company has disclosed the impact of pending litigations on its financial position in its standalone financial statements.
- ii. The Company has made provision, as required under the applicable law or accounting standards, for material foreseeable losses, if any, on long-term contracts including derivative contracts.
- iii. There has been no delay in transferring amounts, required to be transferred, to the Investor Education and Protection Fund by the company.
- 2. As required by the Companies (Auditor's Report) Order, 2016 ("the Order") issued by the Central Government in terms of Section 143(11) of the Act, we give in "Annexure B" a statement on the matters specified in paragraphs 3 and 4 of the order.

For Praveen & Madan Chartered Accountants (Formerly, Srinivas & Subbalakshmi)

Bengaluru June 29, 2020 Praveen Kumar Nagarajan Partner (Membership No: 225884) Firm Registration no.:011350S UDIN: 20225884AAAACI8410

# "<u>ANNEXURE A"</u> TO INDEPENDENT AUDITOR'S REPORT

(Referred to in paragraph 1(f) under 'Report on Other Legal and Regulatory Requirements' section of our report to the Members of AdorMultiproducts Limited of even date)

Report on the Internal Financial Controls Over Financial Reporting under Clause (i) of Sub-section 3 of Section 143 of the Companies Act, 2013 ("the Act")

We have audited the internal financial controls over financial reporting of ADOR MULTIPRODUCTS LIMITED ("the Company") as of March 31, 2020 in conjunction with our audit of the standalone financial statements of the Company for the year ended on that date.

# Management's Responsibility for Internal Financial Controls

The Board of Directors of the Company is responsible for establishing and maintaining internal financial controls based on the internal control over financial reporting criteria established by the Company considering the essential components of internal control stated in the Guidance Note on Audit of Internal Financial Controls Over Financial Reporting issued by the Institute of Chartered Accountants of India. These responsibilities include the design, implementation and maintenance of adequate internal financial controls that were operating effectively for ensuring the orderly and efficient conduct of its business, including adherence to respective company's policies, the safeguarding of its assets, the prevention and detection of frauds and errors, the accuracy and completeness of the accounting records, and the timely preparation of reliable financial information, as required under the Companies Act, 2013.

# Auditor's Responsibility

Our responsibility is to express an opinion on the internal financial controls over financial reporting of the Company based on our audit. We conducted our audit in accordance with the Guidance Note on Audit of Internal Financial Controls Over Financial Reporting (the "Guidance Note") issued by the Institute of Chartered Accountants of India and the Standards on Auditing prescribed under Section 143(10) of the Companies Act, 2013, to the extent applicable to an audit of internal financial controls. Those Standards and the Guidance Note require that we comply with ethical requirements and plan and perform the audit to obtain reasonable assurance about whether adequate internal financial controls over financial reporting was established and maintained and if such controls operated effectively in all material respects.

Our audit involves performing procedures to obtain audit evidence about the adequacy of the internal financial controls system over financial reporting and their operating effectiveness. Our audit of internal financial controls over financial reporting included obtaining an understanding of internal financial controls over financial reporting, assessing the risk that a material weakness exists, and testing and evaluating the design and operating effectiveness of internal control based on the assessed risk. The procedures selected depend on the auditor's judgement, including the assessment of the risks of material misstatement of the financial statements, whether due to fraud or error.

We believe that the audit evidence we have obtained, is sufficient and appropriate to provide a basis for our audit opinion on the internal financial controls system over financial reporting of the Company.

# Meaning of Internal Financial Controls Over Financial Reporting

A company's internal financial control over financial reporting is a process designed to provide reasonable assurance regarding the reliability of financial reporting and the preparation of financial statements for external purposes in accordance with generally accepted accounting principles. A company's internal financial control over financial reporting includes those policies and procedures that (1) pertain to the maintenance of records that, in reasonable detail, accurately and fairly reflect the transactions and dispositions of the assets of the company; (2) provide reasonable assurance that transactions are recorded as necessary to permit preparation of financial statements in accordance with generally accepted accounting principles, and that receipts and expenditures of the company are being made only in accordance with authorisations of management and directors of the company; and (3) provide reasonable assurance regarding prevention or timely detection of unauthorised acquisition, use, or disposition of the company's assets that could have a material effect on the financial statements.

# Limitations of Internal Financial Controls over Financial Reporting

Because of the inherent limitations of internal financial controls over financial reporting, including the possibility of collusion or improper management override of controls, material misstatements due to error or fraud may occur and not be detected. Also, projections of any evaluation of the internal financial controls over financial reporting to future periods are subject to the risk that the internal financial control over financial reporting may become inadequate because of changes in conditions, or that the degree of compliance with policies or procedures may deteriorate.

# Opinion

# 72nd Annual Report 2020

In our opinion, to the best of our information and according to the explanations given to us, the Company has, in all material respects, an adequate internal financial controls system over financial reporting and such internal financial controls over financial reporting effectively as at March 31, 2020, based on the internal control over financial reporting criteria established by the Company considering the essential components of internal control stated in the Guidance Note on Audit of Internal Financial Controls Over Financial Reporting issued by the Institute of Chartered Accountants of India.

# For Praveen & Madan

Chartered Accountants (Formerly, Srinivas & Subbalakshmi)

Bengaluru June 29, 2020 Praveen Kumar Nagarajan

Partner (Membership No: 225884) Firm Registration no.:011350S UDIN: 20225884AAAACI8410

# <u>"ANNEXURE B"</u> TO THE INDEPENDENT AUDITOR'S REPORT

Report on the Internal Financial Controls under Clause (i) of Sub-section 3 of Section 143 of the Companies Act, 2013

- i. In respect of the Company's fixed assets:
- a. The Company has maintained proper records showing full particulars, including quantitative details and situation of fixed assets.
- b. The Company has a program of verification to cover all the items of fixed assets in a phased manner which, in our opinion, is reasonable having regard to the size of the Company and the nature of its assets. Pursuant to the program, certain fixed assets were physically verified by the management during the year. According to the information and explanations given to us, no material discrepancies were noticed on such verification.
- c. According to the information and explanations given to us, the records examined by us and based on the examination of the conveyance deeds / registered sale deed provided to us, we report that, the title deeds, comprising all the immovable properties of land and buildings which are freehold, are held in the name of the Company as at the balance sheet date. In respect of immovable properties of land and building that have been taken on lease and disclosed as fixed assets in the standalone financial statements, the lease agreements are in the name of the Company.
- ii. As explained to us, the stocks of inventory have been physically verified by the management at regular intervals during the year. In our opinion, the frequency of such verification is reasonable having regard to the size of the Company and the nature of its business.

The Company is maintaining proper records of inventory, as explained to us, there were no materials discrepancies noticed on physical verification of the inventory having regard to the size of the operations of the Company.

- iii. The Company is in the business of providing software services and does not have any physical inventories. Accordingly, reporting under clause 3 (ii) of the Order is not applicable to the Company.
- iv. According the information and explanations given to us, the Company has granted unsecured loans to two bodies corporate, covered in the register maintained under section 189 of the Companies Act, 2013, in respect of which:
- a. The terms and conditions of the grant of such loans are, in our opinion, prima facie, not prejudicial to the Company's interest.
- b. The schedule of repayment of principal and payment of interest has been stipulated and repayments or receipts of principal amounts and interest have been regular as per stipulations.
- c. There is no overdue amount remaining outstanding as at the year-end.
- v. In our opinion and according to the information and explanations given to us, the Company has complied with the provisions of Sections 185 and 186 of the Act in respect of grant of loans, making investments and providing guarantees and securities, as applicable.
- vi. The Company has not accepted deposits during the year and does not have any unclaimed deposits as at March 31, 2020 and therefore, the provisions of the clause 3 (v) of the Order are not applicable to the Company.
- vii. The maintenance of cost records has not been specified by the Central Government under section 148(1) of the Companies Act, 2013 for the business activities carried out by the Thus reporting under clause 3(vi) of the order is not applicable to the Company.
- viii. According to the information and explanations given to us, in respect of statutory dues:
- a. The Company has generally been regular in depositing undisputed statutory dues, including Provident Fund, Employees' State Insurance, Income Tax, Goods and Service Tax, Customs Duty, Cess and other material statutory dues applicable to it with the appropriate authorities.
- b. There were no undisputed amounts payable in respect of Provident Fund, Employees' State Insurance, Income Tax, Goods and Service Tax, Customs Duty, Cess and other material statutory dues in arrears as at March 31, 2020 fora period of more than six months from the date they became payable. However sales tax and interest, amounting to Rs.22,93,335/- is required to be paid, in the event of C forms not being collected from the customers and submitted to the appropriate authority. The provision for the above has been made in the standalone financial statement in the year 2018-19.

- ix. The Company has taken working capital loan from banks. The Company has not defaulted in the repayment of working capital facility from banks. The company has not taken any other loans or borrowings from financial institutions, government or has not issued debentures.
- x. The Company has not raised moneys by way of initial public offer or further public offer (including debt instruments) or term loans and hence reporting under clause 3 (ix) of the Order is not applicable to the Company.
- xi. To the best of our knowledge and according to the information and explanations given to us, no fraud by the Company or no material fraud on the Company by its officers or employees has been noticed or reported during the year.
- xii. In our opinion and according to the information and explanations given to us, the Company has paid / provided managerial remuneration in accordance with the requisite approvals mandated by the provisions of section 197 read with Schedule V to the Act.
- xiii. The Company is not a Nidhi Company and hence reporting under clause 3 (xii) of the Order is not applicable to the Company.
- xiv. In our opinion and according to the information and explanations given to us, the Company is in compliance with Section 177 and 188 of the Companies Act, 2013 where applicable, for all transactions with the related parties and the details of related party transactions have been disclosed in the standalone financial statements as required by the applicable accounting standards.
- xv. During the year, the Company has made preferential allotment / private placement of equity and preference share. In our opinion, the Company has complied with the requirement of Section 42 of the Act and the Rules framed thereunder. Further, in our opinion, the amounts so raised have been used for the purposes for which the funds were raised. During the year, the Company did not make preferential allotment/ private placement of fully/ partly convertible debentures.
- xvi. In our opinion and according to the information and explanations given to us, during the year the Company has not entered into any non-cash transactions with its Directors or persons connected to its directors and hence provisions of section 192 of the Companies Act, 2013 are not applicable to the Company.
- xvii. The Company is not required to be registered under section 45-IA of the Reserve Bank of India Act, 1934.

For Praveen & Madan Chartered Accountants (Formerly, Srinivas & Subbalakshmi)

Bengaluru June 29, 2020 Praveen Kumar Nagarajan Partner (Membership No: 225884)

Firm Registration no.:011350S UDIN: 20225884AAAACI8410

STANDALONE BALANCE SHEET AS A	AT WARCH 31, 2020		(in Indian Rs.)
Particulars	2019-20 Total	2018-19 Total	
ASSETS			
Non-current assets			
(a) Property, Plant and Equipment	2.1	2,48,28,056	2,19,63,226
(b) Capital work-in-progress	2.1	2,40,20,000	2,10,00,220
(c) Other Intangible assets			
(d) Financial Assets			
(i) Investments	2.2	4,10,53,497	4,43,96,450
(ii) Bank Deposits	2.2	4,10,55,457	4,40,90,400
(e) Other non-current assets			
Current assets			
(a) Inventories	2.3	3,20,22,585	1,19,56,870
	2.5	3,20,22,303	1,19,50,670
(b) Financial Assets			
(i) short term Investments	0.4	0 70 00 000	1 00 00 115
(ii) Trade receivables	2.4	2,73,33,033	1,30,86,445
(iii) Cash and cash equivalents	2.5	69,77,475	30,67,769
(iv) Bank balances other than (iii) above	2.6	17,20,954	30,07,254
(v) Loans & Advances	2.7	33,93,198	6,17,658
(c) Other current assets	2.8	60,46,011	19,33,640
(d) Current Tax Assets (Net)	2.9	21,16,125	17,51,853
Total Assets		14,54,90,934	10,17,81,165
EQUITY AND LIABILITIES			
Equity			
(a) Equity Share capital	2.11	3,96,36,330	3,75,81,780
(b) Other Equity	2.12	3,78,93,150	3,17,49,072
	2.12	5,70,35,150	5,17,45,072
IABILITIES			
Non-current liabilities			
(a) Financial Liabilities			
(i) Borrowings			
(b) Long Term Provisions	2.13	19,23,984	21,04,881
(c) Deferred tax liabilities (Net)	2.14	10,03,607	44,57,666
(d) Other non-current liabilities		- , ,	,- ,
Current liabilities			
(a) Financial Liabilities			
(i) Borrowings			
(ii) Trade payables	2.15	2,60,36,842	1,38,36,758
(iii) Bank OD	2.16	1,49,66,844	58,74,232
(iii) Others	2.10	1,43,00,044	50,74,202
(b) Provisions 2.17		26,56,426	30,05,082
(c) Other Current Liabilities	2.18		
	2.10	2,13,73,751	31,71,694
Branch Accounts (L)		14,54,90,934	10 17 91 165
Total Equity and Liabilities see accompanying notes to the financial	statomonts	14,54,90,954	10,17,81,165
Significant accounting policies	1		
lotes on financial statements	2&3		
s per our report of even date		alf of the Board of Di	irectors
RAVEEN & MADAN	DEEP A. LALVANI		ANYA H ADVAN
Chartered Accountants	Chairman		irector
formerly SRINIVAS & SUBBALAKSHMI)	DIN No.0177100		IN: 08586636
irm Reg.No. 011350S		D	
RAVEEN KUMAR NAGARAJAN			
Partner	PINKI SHARMA		
Membership No.225884]	Company Secretary		
VIETUDELSUID INO. 7736641	[Membership No. 45279]		: 29th June, 202

# STATEMENT OF PROFIT AND LOSS FOR THE YEAR ENDED MARCH 31, 2020

20 (in )	Indian	Rs.)
-------------	--------	------

31.03.2020         31           1         Income         3.1         8,25,56,192         7,27           I.         Other Income         3.2         31,48,890         18           III.         Total Income (I + II)         8,57,05,082         7,46           2         Expenses:         -         -         -           a         Cost of materials consumed         3.12         5,87,90,748         5,25           b         Purchase of Stock in trade         -         -         -         -           c         Changes in inventories of finished goods,         5,87,90,748         5,25         -<	ululi 110.)
I.Revenue From Operations3.18,25,56,1927,27II.Other Income3.231,48,89018III.Total Income (I + II)8,57,05,0827,462Expenses:aCost of materials consumed3.125,87,90,7485,25bPurchase of Stock in tradecChanges in inventories of finished goods, Stock-in-Trade and work-in-progress3.13(16,29,384)-dExcise Duty included in Sales aboveeEmployee benefits expense3.141,08,27,8301,04gContract Manpower Cost3.1548,63,87376hFinance cost3.1611,99,133CiDepreciation and amortization expense2.1020,08,80722jOther expenses3.171,39,13,4071,44VVolareting Profit(1,37,7)(1,47,7)VITax Expense:(i) Current Tax(ii) Deferred Tax2.1434,86,663(1,36,7)VII Net Profit After Tax (V-VI)(7,82,669)(1,36,7)VIII Other Comprehensive Income3.181,25,4002I tems that will be reclassified to profit or loss in subsequent periods Actuarial Gains/Losses) on Retirement Benefits Less: Income tax effect on above (DTL)(32,604)((J. Profit/ (Loss) of Associate for the period (VII-VIII)(Comprising Profit (Loss) and Other Comprehensive Income for the period (VII-V	r ended .03.2019
II. Other Income       3.2       31,48,690       16         III. Total Income (I + II)       8,57,05,082       7,46         2 Expenses:       -       -         a Cost of materials consumed       3.12       5,87,90,748       5,252         b Purchase of Stock in trade       -       -       -         c Changes in inventories of finished goods,       -       -       -         c Stock-in-Trade and work-in-progress       3.13       (16,29,384)       -       -         e Employee benefits expense       3.14       1,08,27,830       1,04         g Contract Manpower Cost       3.15       48,63,873       75         h Finance cost       3.16       11,99,133       -         i Depreciation and amortization expense       3.17       1,39,13,407       1,44         IV Total Expenses       3.17       1,39,13,407       1,44         IV Total Expenses:       -       -       -         (i) Deterred Tax       2.14       34,86,663       (1,17)         VI Tax Expense:       -       -       -       -         (ii) Deterred Tax       2.14       34,86,663       (1,13,7)         VII Tax Expense:       -       -       -       -	
III. Total Income (I + II)       8,57,05,082       7,46         2       Expenses:       -       -         a       Cost of materials consumed       3.12       5,87,90,748       5,25         b       Purchase of Stock in trade       -       -       -         c       Changes in inventories of finished goods, Stock-in-Trade and work-in-progress       3.13       (16,29,384)       -         d       Excise Duty included in Sales above       -       -       -       -         e       Employee benefits expense       3.14       1,08,27,830       1,04         g       Contract Manpower Cost       3.16       11,99,133       -         i       Depreciation and amortization expense       2.10       20,08,807       20         j       Other expenses       3.17       1,39,13,407       1,44         IV       Total Expenses:       (42,69,332)       (1,37,7)         (i) Deferred Tax       2.14       34,86,663       (1,         VII Net Profit After Tax (V-VI)       (7,82,669)       (1,36,         VII Net Profit After Tax (V-VI)       (7,82,669)       (1,36,         VIII Other comprehensive Income       3.18       1,25,400       2         Actuarial Gains/Losses) on Retimemen	,85,812
2       Expenses:       a       Cost of materials consumed       3.12       5,87,90,748       5,25         b       Purchase of Stock in trade       -       -       -       -         c       Changes in inventories of finished goods, Stock-in-Trade and work-in-progress       3.13       (16,29,384)       -         c       Employee benefits expense       3.14       1,08,27,830       1,04         g       Contract Manpower Cost       3.15       48,63,873       75         h       Finance cost       3.16       11,99,133       6         i       Depreciation and amortization expense       3.17       1,39,13,407       1,45         IV       Total Expenses       3.17       1,39,13,407       1,45         IV       Total Expenses       8,99,74,414       8,83         V       Operating Profit       (42,69,332)       (1,37,7)         VI       Tax Expense:       (1)       (7,82,669)       (1,36,663         (ii) Deferred Tax       2.14       34,86,663       (1,         VII Net Profit After Tax (V-VI)       (7,82,669)       (1,36,         VIII Other Comprehensive Income       3.18       1,25,400       2         Actuarial Gains/(Lossese) on Retirement Benefits       - </td <td>,18,026</td>	,18,026
a       Cost of materials consumed       3.12       5,87,90,748       5,25         b       Purchase of Stock in trade       -       -         c       Changes in inventories of finished goods, Stock-in-Trade and work-in-progress       3.13       (16,29,384)       -         c       Excise Duty included in Sales above       -       -       -         e       Employee benefits expense       3.14       1,08,27,830       1,04         g       Contract Manpower Cost       3.15       48,63,873       77         h       Finance cost       3.16       11,99,133       C         i       Depreciation and amortization expense       2.10       20,08,807       220         j       Other expenses       3.17       1,39,13,407       1,44         IV       Total Expenses       8,99,74,414       8,863         V       Operating Profit       (42,69,332)       (1,37,         VI       Tax Expense:       -       -       -         (ii) Deferred Tax       2.14       34,86,663       (1,         VII Net Profit After Tax (V-VI)       (7,82,669)       (1,36,         VIII Other Comprehensive Income       3.18       1,25,400       2         Actuarial Gains/(Loss) os in	,03,838
a       Cost of materials consumed       3.12       5,87,90,748       5,25         b       Purchase of Stock in trade       -       -         c       Changes in inventories of finished goods, Stock-in-Trade and work-in-progress       3.13       (16,29,384)       -         c       Excise Duty included in Sales above       -       -       -         e       Employee benefits expense       3.14       1,08,27,830       1,04         g       Contract Manpower Cost       3.15       48,63,873       77         h       Finance cost       3.16       11,99,133       6         i       Depreciation and amortization expense       2.10       20,08,807       220         j       Other expenses       3.17       1,39,13,407       1,44         IV       Total Expenses       8,99,74,414       8,86         V       Operating Profit       (42,69,332)       (1,37,         VI       Tax Expense:       -       -       -         (ii) Deferred Tax       2.14       34,86,663       (1,         VII Net Profit After Tax (V-VI)       (7,82,669)       (1,36,         VIII Other Comprehensive Income       3.18       1,25,400       2         Actuarial Gains/(Loss) on Beti	
b Purchase of Stock in trade c Changes in inventories of finished goods, Stock-in-Trade and work-in-progress 3.13 (16,29,384) d Excise Duty included in Sales above - e Employee benefits expense 3.14 1,08,27,830 1,04 g Contract Manpower Cost 3.15 48,63,873 72 h Finance cost 3.16 11,99,133 C j Other expenses 3.17 1,39,13,407 1,45 V Total Expenses 8.17 1,39,13,407 1,45 V Operating Profit (42,69,322) (1,37, VI Tax Expense: (i) Current Tax - (ii) Deferred Tax 2.14 34,86,663 (1, 34,86,663 (1, VII Net Profit After Tax (V-VI) (7,82,669) (1,36, VIII Other Comprehensive Income A. Items that will be reclassified to profit or loss in subsequent periods Net (loss)/gain on Fair Market Valuation of Financial Assets 3.18 1,25,400 2 Items that will not be reclassified to profit or loss in subsequent periods Actuarial Gains/(Losse) on Retirement Benefits - Less: Income tax effect on above ( DTL ) B. Profit/ (Loss) of Associate for the year to the extent of the entity share in holding IX Total Comprehensive Income for the period (VII+VIII)(Comprising Profit (Loss)) and Other Comprehensive Income for the period) X Earnings per equity share: Weighted Average no. of outstanding shares during the year 37,87,930 32	,23,512
Stock-in-Trade and work-in-progress3.13(16,29,384)4dExcise Duty included in Sales above-eEmployee benefits expense3.141,08,27,8301,04gContract Manpower Cost3.1548,63,87375hFinance cost3.1611,99,1336iDepreciation and amortization expense2.1020,08,80720jOther expenses3.171,39,13,4071.44IVTotal Expenses8,99,74,4148,83VOperating Profit(42,69,332)(1.37,74)VITax Expense:(1)(42,69,332)(1.37,74)(ii) Deferred Tax2.1434,86,663(1,34,86,663(1,34,86,663VIII Net Profit After Tax (V-VI)(7,82,669)(1.36,136,136,136,136,136,136,136,136,136,1	-
dExcise Duty included in Sales above-eEmployee benefits expense3.141,08,27,8301,04gContract Manpower Cost3.1548,63,87375hFinance cost3.1611,99,1336iDepreciation and amortization expense2.1020,08,80722jOther expenses3.171,39,13,4071,45IVTotal Expenses3.171,39,13,4071,45IVTotal Expenses3.171,39,13,4071,45VOperating Profit8,99,74,4148,83VOperating Profit(42,69,332)(1,37,7)VITax Expense:(i) Deferred Tax2.1434,86,663(1,34,86,663VII Net Profit After Tax (V-VI)(7,82,669)(1,36,13,669)VIII Other Comprehensive Income3.181,25,4002A. Items that will be reclassified to profit or10,05 in subsequent periods-Net (loss)/gain on Fair Market Valuation of Financial Assets3.181,25,4002Items that will not be reclassified to profit or loss in subsequent periods-(32,604)(Less: Income tax effect on above (DTL)(32,604)(-Less: Income tax effect on above (DTL)(32,604)(K Total Comprehensive Income for the period (VII+VIII)(Comprising Profit (Loss) and Other Comprehensive Income for the period)(6,89,873)(13,4X Earnings per equity share: Weighted Average no. of outstanding shares during the year	
eEmployee benefits expense3.141,08,27,8301,04gContract Manpower Cost3.1548,63,87377hFinance cost3.1611,99,13366iDepreciation and amortization expense2.1020,08,80722jOther expenses3.171,39,13,4071.45IVTotal Expenses8,99,74,4148,83VOperating Profit(42,69,332)(1.37,VITax Expense:(ii) Deferred Tax2.1434,86,663(1,VII Net Profit After Tax (V-VI)(7,82,669)(1.36,VIII Other Comprehensive Income3.181,25,4002A. Items that will be reclassified to profit or loss in subsequent periods3.181,25,4002Net (loss)/gain on Fair Market Valuation of Financial Assets3.181,25,4002Items that will not be reclassified to profit or loss in subsequent periodsActuarial Gains/(Losses) on Retirement BenefitsLess: Income tax effect on above (DTL)(32,604)(-B. Profit/ (Loss) of Associate for the year to the extent of the entity share in holdingIX Total Comprehensive Income for the period)(6,89,873)(13,4-Meighted Average no. of outstanding shares during the year37,87,93032Basic & Diluted (in Rs.)0.18	,99,658
gContract Manpower Cost3.1549,63,87375hFinance cost3.1611,99,1336iDepreciation and amortization expense2.1020,08,80720jOther expenses3.171,39,13,4071,44IVTotal Expenses8,99,74,4148,83VOperating Profit(42,69,332)(1,37,7)VITax Expense:(1)(42,69,332)(1,37,7)(i) Deferred Tax2.1434,86,663(1,1)(ii) Deferred Tax2.1434,86,663(1,1)VII Net Profit After Tax (V-VI)(7,82,669)(1,36,7)VIII Other Comprehensive Income(1,36,7)(7,82,669)(1,36,7)A. Items that will be reclassified to profit or loss in subsequent periods3.181,25,4002Net (loss)/gain on Fair Market Valuation of Financial Assets3.181,25,4002Items that will not be reclassified to profit or loss in subsequent periods-(32,604)(1,36,73)Actuarial Gains/(Losse) on Retirement Benefits Less: Income tax effect on above (DTL)(32,604)(1,36,73)IX Total Comprehensive Income for the period (VII+VIII)(Comprising Profit (Loss) and Other Comprehensive Income for the period)(6,89,873)(13,4X Earnings per equity share: Weighted Average no. of outstanding shares during the year37,87,93032Basic & Diluted (in Rs.)0.180.1832	-
hFinance cost3.1611,99,13366iDepreciation and amortization expense2.1020,08,80720jOther expenses3.171,39,13,4071,45IVTotal Expenses8,99,74,4148,83VOperating Profit(42,69,332)(1,37,VITax Expense:(1)(42,69,332)(1,37,(i)Deferred Tax2.1434,86,663(1,34,86,663)(ii)Deferred Tax2.1434,86,663(1,34,86,663)VII Net Profit After Tax (V-VI)(7,82,669)(1,36,603)(1,36,603)VIII Other Comprehensive IncomeA. Items that will be reclassified to profit or loss in subsequent periods(7,82,669)(1,36,603)Net (loss)/gain on Fair Market Valuation of Financial Assets3.181,25,4002Items that will not be reclassified to profit or loss in subsequent periods Actuarial Gains/(Losses) on Retirement Benefits Less: Income tax effect on above (DTL)(32,604)(13,4IkTotal Comprehensive Income for the period (VII+VIII)(Comprising Profit (Loss) and Other Comprehensive Income for the period)(6,89,873)(13,4XEarnings per equity share: Weighted Average no. of outstanding shares during the year37,87,93032Basic & Diluted (in Rs.)0.180.1832	,56,256
i Depreciation and amortization expense 2.10 20,08,807 20 j Other expenses 3.17 1,39,13,407 1,45 IV Total Expenses 8,99,74,414 8,83 V Operating Profit (42,69,332) (1,37, VI Tax Expense: (i) Current Tax	,45,584 ,84,149
jOther expenses3.171,39,13,4071,45IVTotal Expenses8,99,74,4148,83VOperating Profit(42,69,332)(1,37,7)VITax Expense: (i) Current Tax(ii) Deferred Tax2.1434,86,663(1,37,7)VII Net Profit After Tax (V-VI)(7,82,669)(1,36,7)VIII Other Comprehensive IncomeA.(7,82,669)(1,36,7)A.Items that will be reclassified to profit or loss in subsequent periods Net (loss)/gain on Fair Market Valuation of Financial Assets3.181,25,400Items that will not be reclassified to profit or loss in subsequent periods Actuarial Gains/(Losses) on Retirement Benefits Less: Income tax effect on above (DTL)(32,604)(1B. Profit/ (Loss) of Associate for the year to the extent of the entity share in holding IX Total Comprehensive Income for the period (VII+VIII)(Comprising Profit (Loss) and Other Comprehensive Income for the period) X Earnings per equity share: Weighted Average no. of outstanding shares during the year37,87,93032Basic & Diluted (in Rs.)0.180.180.180.18	,25,121
IV Total Expenses8,99,74,4148,83V Operating Profit(42,69,332)(1,37,4)VI Tax Expense: (i) Current Tax (ii) Deferred Tax2.1434,86,663(1,37,4)(iii) Deferred Tax2.1434,86,663(1,34,86,663)(1,34,86,663)VII Net Profit After Tax (V-VI)(7,82,669)(1,36,4)VIII Other Comprehensive Income(7,82,669)(1,36,4)A. Items that will be reclassified to profit or loss in subsequent periods Net (loss)/gain on Fair Market Valuation of Financial Assets3.181,25,400Items that will not be reclassified to profit or loss in subsequent periods Actuarial Gains/(Losses) on Retirement Benefits Less: Income tax effect on above (DTL)(32,604)(1B. Profit/ (Loss) of Associate for the year to the extent of the entity share in holding and Other Comprehensive Income for the period (VII+VIII)(Comprising Profit (Loss) and Other Comprehensive Income for the period)(6,89,873)(13,4)X Earnings per equity share: Weighted Average no. of outstanding shares during the year37,87,93032Basic & Diluted (in Rs.)0.180.180.18	,93,455
V       Operating Profit       (42,69,332)       (1,37,4)         VI       Tax Expense:       -       -         (i) Current Tax       -       -       -         (ii) Deferred Tax       2.14       34,86,663       (1,37,4)         VII Net Profit After Tax (V-VI)       (7,82,669)       (1,36,4)         VIII Other Comprehensive Income       -       -         A. Items that will be reclassified to profit or loss in subsequent periods       -       -         Net (loss)/gain on Fair Market Valuation of Financial Assets       3.18       1,25,400       -         Items that will not be reclassified to profit or loss in subsequent periods       -       -       -         Actuarial Gains/(Losses) on Retirement Benefits       -       -       -         Less: Income tax effect on above (DTL)       (32,604)       (0         B. Profit/ (Loss) of Associate for the year to the extent of the entity share in holding       -       -         IX Total Comprehensive Income for the period)       (6,89,873)       (13,4)         X Earnings per equity share:       Weighted Average no. of outstanding shares during the year       37,87,930       32         Basic & Diluted (in Rs.)       0.18       0.18       -	
VI Tax Expense:	,27,735
(i) Current Tax-(ii) Deferred Tax2.1434,86,663(1,(iii) Deferred Tax2.1434,86,663(1,VII Net Profit After Tax (V-VI)(7,82,669)(1,36,VIII Other Comprehensive Income(7,82,669)(1,36,A. Items that will be reclassified to profit or loss in subsequent periods Net (loss)/gain on Fair Market Valuation of Financial Assets3.181,25,400Items that will not be reclassified to profit or loss in subsequent periods Actuarial Gains/(Losses) on Retirement Benefits Less: Income tax effect on above (DTL)(32,604)(0B. Profit/ (Loss) of Associate for the year to the extent of the entity share in holding(6,89,873)(13,4)IX Total Comprehensive Income for the period (VII+VIII)(Comprising Profit (Loss) and Other Comprehensive Income for the period)(6,89,873)(13,4)X Earnings per equity share: Weighted Average no. of outstanding shares during the year37,87,93032Basic & Diluted (in Rs.)0.180.180.18	23,897)
(i) Current Tax-(ii) Deferred Tax2.1434,86,663(1,(iii) Deferred Tax2.1434,86,663(1,(iii) Deferred Tax2.1434,86,663(1,VII Net Profit After Tax (V-VI)(7,82,669)(1,36,VIII Other Comprehensive Income(7,82,669)(1,36,A. Items that will be reclassified to profit or loss in subsequent periods Net (loss)/gain on Fair Market Valuation of Financial Assets3.181,25,400Items that will not be reclassified to profit or loss in subsequent periods Actuarial Gains/(Losses) on Retirement Benefits Less: Income tax effect on above (DTL)(32,604)(0B. Profit/ (Loss) of Associate for the year to the extent of the entity share in holding(6,89,873)(13,4)IX Total Comprehensive Income for the period (VII+VIII)(Comprising Profit (Loss) and Other Comprehensive Income for the period)(6,89,873)(13,4)X Earnings per equity share: Weighted Average no. of outstanding shares during the year37,87,93032Basic & Diluted (in Rs.)0.180.180.18	
34,86,663(1,VII Net Profit After Tax (V-VI)(7,82,669)VIII Other Comprehensive Income(1,36,A. Items that will be reclassified to profit or loss in subsequent periods Net (loss)/gain on Fair Market Valuation of Financial Assets1,25,400Items that will not be reclassified to profit or loss in subsequent periods Actuarial Gains/(Losses) on Retirement Benefits Less: Income tax effect on above (DTL)-B. Profit/ (Loss) of Associate for the year to the extent of the entity share in holding-IX Total Comprehensive Income for the period (VII+VIII)(Comprising Profit (Loss) and Other Comprehensive Income for the period)(6,89,873)X Earnings per equity share: Weighted Average no. of outstanding shares during the year37,87,930Basic & Diluted (in Rs.)0.18	_
VII Net Profit After Tax (V-VI)(7,82,669)(1,36,VIII Other Comprehensive Income(1,36,A. Items that will be reclassified to profit or loss in subsequent periods(1,36,Net (loss)/gain on Fair Market Valuation of Financial Assets3.181,25,400Items that will not be reclassified to profit or loss in subsequent periods Actuarial Gains/(Losses) on Retirement Benefits-Less: Income tax effect on above (DTL)(32,604)(1B. Profit/ (Loss) of Associate for the year to the extent of the entity share in holding(6,89,873)(13,4IX Total Comprehensive Income for the period (VII+VIII)(Comprising Profit (Loss) and Other Comprehensive Income for the period)37,87,93032Basic & Diluted (in Rs.)0.180.1832	01,269 <b>)</b>
VIII Other Comprehensive Income         A. Items that will be reclassified to profit or         loss in subsequent periods         Net (loss)/gain on Fair Market Valuation of         Financial Assets       3.18         Items that will not be reclassified to         profit or loss in subsequent periods         Actuarial Gains/(Losses) on Retirement Benefits         Less: Income tax effect on above (DTL)         B. Profit/ (Loss) of Associate for the year to         the extent of the entity share in holding         IX Total Comprehensive Income for the         period (VII+VIII)(Comprising Profit (Loss)         and Other Comprehensive Income for the period)         X Earnings per equity share:         Weighted Average no. of outstanding shares during the year         37,87,930       32         Basic & Diluted (in Rs.)	01,269 <b>)</b>
<ul> <li>A. Items that will be reclassified to profit or loss in subsequent periods <ul> <li>Net (loss)/gain on Fair Market Valuation of</li> <li>Financial Assets</li> <li>S.18</li> </ul> </li> <li>1,25,400</li> <li>1,25,400</li> <li>1,25,400</li> <li>1,25,400</li> <li>1,25,400</li> <li>1,25,400</li> <li>1,25,400</li> <li>1,25,400</li> <li>2</li> <li>2</li> <li>2</li> <li>3</li> <li>2</li> <li>3</li> <li>4</li> <li>4<td>22,628<b>)</b></td></li></ul>	22,628 <b>)</b>
Actuarial Gains/(Losses) on Retirement Benefits       –         Less: Income tax effect on above ( DTL )       (32,604)         B. Profit/ (Loss) of Associate for the year to the extent of the entity share in holding       (32,604)         IX Total Comprehensive Income for the period (VII+VIII)(Comprising Profit (Loss) and Other Comprehensive Income for the period)       (6,89,873)       (13,4)         X Earnings per equity share:       Weighted Average no. of outstanding shares during the year       37,87,930       32         Basic & Diluted (in Rs.)       0.18       0.18       0.18	,51,184
IX Total Comprehensive Income for the period (VII+VIII)(Comprising Profit (Loss) and Other Comprehensive Income for the period)       (6,89,873)       (13,4)         X Earnings per equity share: Weighted Average no. of outstanding shares during the year Basic & Diluted (in Rs.)       37,87,930       32	– 65,308)
and Other Comprehensive Income for the period)XEarnings per equity share: Weighted Average no. of outstanding shares during the year37,87,93032Basic & Diluted (in Rs.)0.18	36,752)
Face Value per Share (in Rs.) 010	,13,482
	(4.18) 010
Significant accounting policies 1	010
Notes on financial statements 2&3	
As per our report of even date For and on behalf of the Board of Directors	
PRAVEEN & MADAN DEEP A. LALVANI TANYA H	ADVANI
Chartered AccountantsChairmanDirector(formerly SRINIVAS & SUBBALAKSHMI)DIN No.0177100DIN: 0858	6636
Firm Reg.No. 011350S PRAVEEN KUMAR NAGARAJAN DINKI SHARMA	
PINNI STARMA	
[Membership No 225884]	
[Membership No. 225884] [Membership No. 45279] Mumbai : 29th J	une, 2020

# Standalone Cash Flow Statement for the year ended 31st March, 2020

		(in Indian
Particulars Fo	or the Year Ended 31-03-2020	For the Year Ended 31-03-2019
A. Cash Flow From Operating Activities		
Net Profit before tax as per Statement of Profit and Lo Add/(Less):	ss (41,43,932)	(1,34,72,713)
Depreciation, amortisation and impairment	20,08,807	20,25,121
Taxes paid		
Non Operating Income including Interest Income	(19,49,757)	(11,33,877)
Revaluation of non Current Financial assets at fair value	(1,25,400)	(2,51,184)
Other Non Cash Items		
Operating profit before working capital changes & Before Taxes	(40.10.000)	(1.00.00.000)
Adjustment for movements in:	(42,10,282)	(1,28,32,653)
Trade receivables	(1,42,46,588)	26.38.408
Inventories	(2,00,65,715)	(30,91,627)
Current Investments	-	
Loans Given	(27,75,540)	77,280
Other Current Assets	(41,12,371	3,44,121
Current Tax Assets	(3,64,272)	19,438
Trade payables	1,22,00,084	51,52,805
Other Financial Liabilities	90,92,612	8,76,350
Other Current Liabilities	1,82,02,057	(13,13,286)
Current Provisions	(3,48,656)	24,78,359
Operating profit after working capital changes	(66,28,671)	(56,50,805)
Direct taxes	(35,19,267)	35,961
Net Cash From Operating Activities	(10,147,938	(56,14,844)
Cash Flow From Investing Activities Purchase of property, plant and equipment	(1,11,12,743)	(1,11,12,743)
Purchase and sale of investments (net)	34,68,353	(1,96,00,000)
Interest and dividend income & Other Non Operating Income	31,48,890	18,18,026
Net Cash From Investing Activities	(44,95,500)	(2,88,94,717)
Cash Flow From Financing Activities		
Share Capital Received Along with Premium	20,54,550	3,42,02,000
Increase/(decrease) in long term liabilities	(36,34,956)	9,37,299
Finance Cost	(11,99,133)	(6,84,149)
Dividend paid including tax		
Net Cash from Financing Activities	(27,79,539)	3,44,55,150
Net (Decrease) in Cash and Cash Equivalents (A+B+C)	(1,74,22,977)	<b>(</b> 54,411)
Opening Balance of Cash and Cash Equivalents	60,75,023	61,29,433

# Standalone Cash Flow Statement for the year ended 31st March, 2020 (Cont.)

Particulars	For the Year Ended 31-03-2020	For the Year Endeo 31-03-2019
Closing balance of Cash and Cash Equivalents		
(Refer note no. 10) Components of Cash and Cash Equivalents: Balances with banks in Current accounts	69,31,650	29,95,800
Unclaimed Dividend Account		
Margin monies with Bank for Guarantees issued Fixed deposits with banks	17,20,954	30,07,254
Cash on hand	45,825	71,969
	86,98,429	60,75,023

# Notes:

(i) Figures in brackets represent cash outflow.

(ii) The above Standalone Cash Flow Statement has been prepared under indirect method as set out in Ind AS-7-Cash Flow Statement notified under the Section 133 of the Companies Act, 2013.

As per our report of even date	For and on behalf of the Board of Directors		
PRAVEEN & MADAN	DEEP A. LALVANI	TANYA H ADVANI	
Chartered Accountants	Chairman	Director	
(formerly SRINIVAS & SUBBALAKSHMI)	DIN No.0177100	DIN: 08586636	
Firm Reg.No. 011350S			
PRAVEÉN KUMAR NAGARAJAN	PINKI SHARMA		
Partner	Company Secretary		
[Membership No.225884] Mumbai : 29th June, 2020	[Membership No. 45279]	Mumbai : 29th June, 2020	

# Standalone Statement of Changes in Equity for the year ended 31 March 2020

C C			(in Indian Rs.)
Equity share capital	Note	Number of shares	Amount
As at 01 April 2019	2.11	37,58,178	3,75,81,780
Changes during the year		2,05,455	20,54,550
As at 31 March 2020		39,63,633	3,96,36,330

# Other equity

Particulars	Reserves and surplus				Total	
	Securities premium	Capital Reserve	General reserve	OCI	Retained earnings	
Opening balance as at 01 April 2019	4,02,22,662	81,750	21,48,849	1,85,876	(1,08,90,065)	3,17,49,072
Transactions during the year						
Net profit / (loss) for the year	-		-		(7,82,669)	(7,82,669)
Security Premium received on shares issue	67,80,015					67,80,015
Other comprehensive income for the year	-		_	92,796	-	92,796
Proposed dividend and related tax	-			-	-	-
Transfer to General reserve	-		53,936		-	53,936
Closing balance as at 31 March 2020	4,70,02,677	81,750	22,02,785	2,78,672	(1,16,72,734)	3,78,93,150

# Statement of Changes in Equity for the year ended 31 March 2019

Equity share capital	Note	Number of shares	Amount
As at 01 April 2018	2.11	28,64,178	2,86,41,780
Changes during the year		8,94,000	89,40,000
As at 31 March 2019		37,58,178	3,75,81,780

# Standalone Statement of Changes in Equity for the year ended 31 March 2020

# Other equity

Particulars		Re	serves and	surplus		Total
	Securities premium	Capital Reserve	General reserve	OCI	Retained earnings	
Opening balance as at 01 April 2018	1,49,60,662	81,750	21,48,849	-	27,32,562	1,99,23,823
Transactions during the year Net profit / (loss)	-	-	-	-	(1,36,22,627)	(1,36,22,6270)
for the year	-		-			
Security Premium received on shares issue	2,52,62,000	-	-	-	-	2,52,62,000
Other comprehensive income for the year	-	-	-	1,85,876	-	1,85,876
Proposed dividend and related tax	-			-	-	-
Transfer to General reserve	-			-	-	-
Closing balance as at 31 March 2019	4,02,22,662	81,750	21,48,849	1,85,876	(1,08,90,065)	3,17,49,072

# Note 1

# Significant accounting policies and other explanatory information for the year ended March 31, 2020 Company information

Ador Multi Products Limited ('the Company') was incorporated in India on July 23, 1948 under the provisions of the Companies Act applicable in India and is a Toiletries preparation & Cosmetics organisation that operates on the Manufacturing of cosmetics with its clients in recommending. The Company is dedicated to the supply of products, services of Lotions, Hand sanitizers, shampoo needs of its end-users under the broad of 'Life enhancement. The Company is a public limited company [CIN: L85110MH1948PLC310253] domiciled in India and is listed on the Bombay Stock Exchange (BSE). The registered at Ador House, 5th Floor, 6 K Dubash Marg, Fort, Mumbai, Mumbai City, Maharashtra, India, 400001.The separate financial statements were authorised for issue in accordance with the resolution of the directors on 01/04/2019.

# **Basis of Preparation**

The financial statements of the Company have been prepared in accordance with Indian Accounting Standards (Ind AS) notified under Section 133 of the Companies Act, 2013 ('The Act'") read with Rule 3 of the Companies (Indian Accounting Standards) Rules, 2015 and Companies (Indian Accounting Standards) Amendment Rules, 2016.The financial statements up to and for the year ended March 31, 2020 were prepared in accordance with accounting standards notified under Companies (Accounting Standards) Rules, 2006, as amended and the relevant provisions of the Act (Indian GAAP/Previous GAAP). These are the first Ind AS financial statements of the Company prepared in accordance with Ind AS. Ind AS 101, First-time Adoption of Indian Accounting Standards has been applied. Refer note 39 for an explanation of how the transition from Indian GAAP to Ind AS has effected the Company's financial position, financial performance and cash flows.These financial statements have been prepared on a historical cost and accrual basis, except for the following :

- a) certain financial assets and liabilities and defined benefit plan assets and liabilities, that are measured at fair value.
- b) Employee defined benefit plans, recognized at the net total of the fair value of plan asset in the present value of the defined benefit obligation. Financial Statements are presented in Rs. which is the functional currency of the company and all values are rounded to the nearest lakhs except when otherwise indicated.

# 1. Significant accounting policies

# a. Investment in subsidiaries and joint ventures

Subsidiaries are entities that are controlled by the Company. The Company controls an entity when the Company is exposed, or has rights to variable returns from its involvement with the entity and has the ability to affect those returns through its power over the investee. Investments in subsidiaries are accounted at cost less impairment, if any.

A Joint venture is a joint arrangement whereby the parties that have joint control of the arrangement have rights to the net assets of the joint arrangement. Investments in joint ventures are accounted at cost less impairment, if any.

Investments in subsidiary and joint venture are accounted at cost less impairment ,if any, in accordance with Ind AS 27 - Separate financial statements.Refer to note 2.2 for the list of investments.

# b. Property plant and equipment

Freehold Land is carried at historical cost. All other items of property, plant and equipment are states at historical cost less depreciation. Historical cost are stated at cost of acquisition inclusive of all attributable cost of bringing the assets to their working condition, accumulated depreciation and accumulated impairment losses, if any. Subsequent expenditure related to an item of tangible asset are added to its book value only if they increase the future benefits from the existing asset beyond its previously assessed standard of performance. Items of property, plant and equipment that have been retired from active use and are held for disposal are stated at the lower of their net book value and net realisable value and are shown separately in the financial statements. Any expected loss is recognised immediately in the Statement of Profit and Loss. Losses arising from the retirement of, and gains or losses arising from disposal of tangible assets which are carried at cost are recognised in the Statement of Profit and Loss. Schedule II to the Companies Act, 2013 prescribes useful lives for property, plant and equipments and allows Companies to use higher/lower useful lives and residual values if such useful lives and residual values can be technically supported and justification for difference is disclosed in the financial statements. Considering the applicability of Schedule II, the management has re-estimated useful life and residual values of all its fixed assets. The management believes that the depreciation rates currently used fairly reflect its estimate of the useful lives and residual values of property, plant and equipment. The Company provides depreciation on all assets (except leasehold land) on straight line basis and the Leasehold land is being amortised on straight line basis over the period of lease. Assets not yet ready for use are recognised as capital work in progress. On

transition to Ind AS, the company has elected to continue with the carrying value of all of its property, plant and equipment recognised as at 1 April 2016 measured as per the previous GAAP and use that carrying value as the deemed cost of the property, plant and equipment.

# c. Intangible Assets(Including Capital Work in Progress)

Intangible assets relating to product development are recorded at actual cost incurred on the development of products and are capitalised once the products receive approval from relevant authorities and the same are carried at cost less accumulated amortisation. Intangible assets are amortised on a straight line basis over their estimated useful life of approximately four years, so as to effectively depreciate the assets over the specified useful life. Intangible assets are derecognised on disposal or when no future economic benefits are expected from its use or disposal Gains or losses arising from the retirement or disposal of an intangible asset are determined as the difference between the net disposal proceeds and the carrying amount of the asset and recognised as income or expense in the Statement of Profit and Loss. On transition to Ind AS, the company has elected to derecognise the carrying value of all of its existing intangible assets as at 1st April 2019 measured as per the previous GAAP.

# d. Derecognition of Intangible assets

A summary of derecognised Company's Intangible assets is as follows :

-	Rs. 7,73,229
-	Rs.65,737
-	Rs.29,075
-	Rs.24,00,088
	-

# e. Impairment of non-financial assets

The carrying amount of the non-financial assets are reviewed at each Balance Sheet date if there is any indication of impairment based on internal /external factors. An impairment loss, if any, is recognised in the statement of profit and loss whenever the carrying amount of an asset or a cash generating unit exceeds its recoverable amount. The recoverable amount of the assets (or where applicable, that of the cash generating unit to which the asset belongs) is estimated as the higher of its net selling price and its value in use. After impairment, depreciation / amortisation is provided on the revised carrying amount of the asset over its remaining useful life. A previously recognised impairment loss, if any, is increased or reversed depending on changes in circumstances. However, the carrying value after reversal ,if any, is not increased beyond the carrying value that would have prevailed by charging usual depreciation / amortisation if there were no impairment.

### f. Investments and financial assets

**Classification**The company classifies its financial assets in the following measurement categories:• those to be measured subsequently at fair value (either through other comprehensive income, or through profit or loss), and • those measured at amortised cost.The classification depends on the entity's business model for managing the financial assets and the contractual terms of the cash flows.For assets measured at fair value, gains and losses will either be recorded in profit or loss or other comprehensive income. For investments in debt instruments, this will depend on the business model in which the investment is held. For investments in equity instruments, this will depend on whether the company has made an irrevocable election at the time of initial recognition to account for the equity investment at fair value through other comprehensive income.The company reclassifies debt investments when and only when its business model for managing those assets changes.

**Measurement**At initial recognition, the company measures a financial asset at its fair value plus, in the case of a financial asset not at fair value through profit or loss, transaction costs that are directly attributable to the acquisition of the financial asset. Transaction costs of financial assets carried at fair value through profit or loss are expensed in profit or loss. Financial assets with embedded derivatives are considered in their entirety when determining whether their cash flows are solely payment of principal and interest.

**Measurement of debt instruments**Subsequent measurement of debt instruments depends on the company's business model for managing the asset and the cash flow characteristics of the asset. There are three measurement categories into which the company classifies its debt instruments: **Amortised cost:** Assets that are held for collection of contractual cash flows where those cash flows represent solely payments of principal and interest are measured at amortised cost. A gain or loss on a debt investment that is subsequently measured at amortised cost and is not part of a hedging relationship is recognised in profit or loss when the asset is derecognised or impaired. Interest income from these financial assets is included in finance income using the effective interest rate method. **Fair value through other comprehensive income (FVOCI):** Assets that are held for collection of contractual cash flows and for selling the financial assets, where the assets' cash flows represent solely payments of principal and interest, are measured at fair value through other comprehensive income (FVOCI).

Movements in the carrying amount are taken through OCI, except for the recognition of impairment gains or losses, interest revenue and foreign exchange gains and losses which are recognised in profit and loss. When the financial asset is derecognised, the cumulative gain or loss previously recognised in OCI is reclassified from equity to profit or loss and recognised in other gains/ (losses). Interest income from these financial assets is included in other income using the effective interest rate method.• Fair value through profit or loss. A gain or loss on a debt investment that is subsequently measured at fair value through profit or loss and is not part of a hedging relationship is recognised in profit or loss and presented net in the statement of profit and loss within other gains/ (losses) in the period in which it arises. Interest income from these financial assets is included in other income.

**Impairment of financial assets** The company assesses on a forward looking basis the expected credit losses associated with its assets carried at amortised cost and FVOCI debt instruments. The impairment methodology applied depends on whether there has been a significant increase in credit risk. For trade receivables only, the company applies the simplified approach permitted by Ind AS 109 Financial Instruments, which requires expected lifetime losses to be recognised from initial recognition of the receivables.

**De-recognition of financial assets**A financial asset is derecognised only when• The company has transferred the rights to receive cash flows from the financial asset or• retains the contractual rights to receive the cash flows of the financial asset, but assumes a contractual obligation to pay the cash flows to one or more recipients.

### g. Borrowings and other financial liabilities

Borrowings and other financial liabilities if any are initially recognised at fair value (net of transaction costs incurred). Difference between the fair value and the transaction proceeds on initial stage, if any, is recognised as an asset / liability based on the underlying reason for the difference. All financial liabilities , if any, are measured at amortised cost using the effective interest rate method

### h. Inventories

(a) Traded goods, raw materials and packing materials: At cost or net realisable value, whichever is lower.(b)Process stock: At cost or estimated realisable value, whichever is lower.(c) Finished goods: At cost or net realisable value, whichever is lower and are inclusive of cenvat thereon.

### i. Revenue Recognition

Revenue from sale of goods is recognised on transfer of all significant risks and rewards of ownership to the buyer. The amounts recognised as sale is exclusive of goods and service tax. Income from conversion job is recognised on its completion and on its acceptance by the customers.

### j. Other Income

Interest income for all debt instruments , is recognised using the effective interest rate method. The effective interest rate is the rate that exactly discounts estimated future cash receipts through the expected life of the financial asset to the gross carrying amount of a financial asset. When calculating the effective interest rate, the company estimates the expected cash flows by considering all the contractual terms of the financial instrument (for example, prepayment, extension, call and similar options) but does not consider the expected credit losses.Dividend are recognised in profit or loss only when the right to receive payment is established, it is probable that the economic benefits associated with the dividend will flow to the company, and the amount of the dividend can be measured reliably.Management and marketing fees are recognised as and when the services are rendered.

# k. Retirement and Other Employee Benefits

**Gratuity**: The Company has computed its liability towards future payments of gratuity to employees, on actuarial valuation basis which is determined based on project unit credit method and the charge for current year is debited to the Statement of Profit and Loss. Actuarial gains and losses, if any, arising on the measurement of defined benefit obligation is charged/ credited to other comprehensive income. Leave encashment: Liabilities are determined at the end of the year as per the management estimates and policy framed by the company and the charge for the current year is debited to the Statement of Profit and LossPresentation and disclosure : For the purpose of presentation, the allocation between the short term and the long term provisions has been made as determined by a actuary.Superannuation: The Company contributes towards superannuation fund, for future payment of Profit and Loss.Provident fund: Employer's contribution to provident fund is charged to the Statement of Profit and Loss.

# I. Segment Reporting

Operating segments, if any, are reported in a manner consistent with the internal reporting provided to the chief operating decision maker. The Board of directors has been identified as being the chief operating decision maker. The board of directors of Ador Multi Products Limited assesses the financial performance and position of the group,

and makes strategic decisions Refer note 3.33 for narrative on applicability of segment reporting.

# m. Taxation

Current tax: The income tax expense or credit for the period is the tax payable on the current period's taxable income based on the applicable income tax rate adjusted by changes in deferred tax assets and liabilities attributable to temporary differences and to unused tax losses. The current income tax charge is calculated on the basis of the tax laws enacted or substantively enacted at the end of the reporting period. Deferred Tax : Deferred income tax is provided in full, using the balance sheet approach, on temporary differences arising between the tax bases of assets and liabilities and their carrying amounts in the financial statements. However, deferred tax liabilities are not recognised if they arise from the initial recognition of goodwill. Deferred income tax is also not accounted for if it arises from initial recognition of an asset or liability in a transaction other than a business combination that at the time of the transaction affects neither accounting profit nor taxable profit (tax loss). Deferred income tax is determined using tax rates (and laws) that have been enacted or substantially enacted by the end of the reporting period and are expected to apply when the related deferred income tax asset is realised or the deferred income tax liability is settled. Deferred tax assets are recognised for all deductible temporary differences and unused tax losses only if it is probable that future taxable amounts will be available to utilise those temporary differences and losses. Deferred tax assets and liabilities are offset when there is a legally enforceable right to offset current tax assets and liabilities and when the deferred tax balances relate to the same taxation authority. Current tax assets and tax liabilities are offset where the entity has a legally enforceable right to offset and intends either to settle on a net basis, or to realise the asset and settle the liability simultaneously. Current and deferred tax is recognised in profit or loss, except to the extent that it relates to items recognised in other comprehensive income or directly in equity. In this case, the tax is also recognised in other comprehensive income or directly in equity, respectively.

# n. Leases

The determination of whether an arrangement is a lease is based on the substance of the arrangement at the inception of the lease. The arrangement is a lease if fulfilment of the arrangement is dependent on the use of a specific asset or assets and the arrangement conveys a right to use the asset or assets, even if that right is not explicitly specified in an arrangement.

### Company as a lessee

Lease in which a significant portion of the risks and rewards of ownership of an asset are classified as operating leases. Lease Payments is recognised in the statement of profit and loss on a straight - line basis over the lease term.

### Company as a lessor

Lease in which the Company does not transfer substantially all the risks and rewards of ownership of an asset are classified as operating leases. Assets subject to operating leases are included in fixed assets. Lease Income is recognised in the statement of profit and loss on a straight - line basis over the lease term. Costs, including depreciation, are recognised as an expense in the statement of profit and loss.

# o. Foreign Currency Transactions

Foreign currency transactions are recorded at the exchange rates prevailing on the date of such transactions. Monetary assets and liabilities as at the Balance Sheet date are translated at the rates of exchange prevailing at the date of the Balance Sheet. Gains and losses arising on account of differences in foreign exchange rates on settlement/ translation of monetary assets and liabilities are recognised in the Statement of Profit and Loss. Non-monetary foreign currency items are carried at cost.

# p. Provisions and Contingent Liabilities

Provisions are recognised when the company has a present legal or constructive obligation as a result of past events, it is probable that an outflow of resources will be required to settle the obligation and the amount can be reliably estimated. Provisions are not recognised for future operating losses.Provisions are measured at the present value of management's best estimate of the expenditure required to settle the present obligation at the end of the reporting period. The discount rate used to determine the present value is a pre-tax rate that reflects current market assessments of the time value of money and the risks specific to the liability. The increase in the provision due to the passage of time is recognised as interest expense.

Contingent liabilities are disclosed when there is a possible obligation arising from past events, the existence of which will be confirmed only by the occurrence or non occurrence of one or more uncertain future events not wholly within the control of the Company or a present obligation that arises from past events where it is either not probable that an outflow of resources will be required to settle or a reliable estimate of the amount cannot be made.

# q. Earnings per share

Basic earnings per share are calculated by dividing the net profit or loss (excluding other comprehensive income)

for the year attributable to equity shareholders by the weighted average number of equity shares outstanding during the year. The weighted average number of equity shares outstanding during the year is adjusted for events such as bonus issue, bonus element in a right issue, shares split and reserve share splits (consolidation of shares) that have changed the number of equity shares outstanding, without a corresponding change in resources. For the purpose of calculating diluted earnings per share, the net profit or loss (excluding other comprehensive income) for the year attributable to equity share holders and the weighted average number of shares outstanding during the year are adjusted for the effects of all dilutive potential equity shares.

# r. Post-sale-client support and warranties

The Company provides its clients with a fixed-period warranty for corrections of errors and support on all its fixed-price, fixed-time frame contracts. Costs associated with such support services are accrued at the time when related revenues are recorded and included in the Statement of Profit and Loss.

# s. Cash flow statement

For the purpose of presentation in the statement of cash flows, cash and cash equivalents includes cash on hand, deposits held at call with financial institutions, other short-term, highly liquid investments with original maturities of three months or less that are readily convertible to known amounts of cash and which are subject to an insignificant risk of changes in value, and bank overdrafts. Bank overdrafts are shown within borrowings in current liabilities in the balance sheet.Cash flows are reported using indirect method, whereby profit before tax is adjusted for the effects of transactions of non-cash nature, any deferrals or accruals of past or future operating cash receipts or payments and item of income or expenses associated with investing or financing cash flows. Cash flows are reported using indirect method, whereby profit before tax is adjusted for the effects of transactions of non-cash nature, any deferrals or accruals of past or future operating cash flows are reported using indirect method, whereby profit before tax is adjusted for the effects of transactions of non-cash nature, any deferrals or accruals of past or future operating cash flows. Cash flows are reported using indirect method, whereby profit before tax is adjusted for the effects of transactions of non-cash nature, any deferrals or accruals of past or future operating cash receipts or payments and item of income or expenses associated with investing cash receipts or payments and item of income or expenses associated with investing or financing cash flows.

# t. Critical estimates and judgements

The preparation of Financial Statements in conformity with Ind AS which requires management to make estimates, assumptions and exercise judgement in applying the accounting policies that affect the reported amount of assets, liabilities and disclosure of contingent liabilities at the date of financial statements and the reported amounts of income and expenses during the year. The Management believes that these estimates are prudent and reasonable and are based upon the Management's best knowledge of current events and actions. Actual results could differ from these estimates and differences between actual results and estimates are recognised in the periods in which the results are known or materialised. This note provides an overview of the areas that involved a higher degree of judgement or complexity, and of items which are more likely to be materially adjusted due to estimates and assumptions turning out to be different than those originally assessed.

# Defined benefit obligation

The cost of post-employment benefits is determined using actuarial valuations. The actuarial valuation involves making assumptions about discount rates, expected rate of return on assets, future salary increases and mortality rates. Due to the long term nature of these plans such estimates are subject to significant uncertainty.

2.1 Property, Plant and Equipment	iquipment								(in Indian Rs.)
Description		Gros	Gross Block			Depre	Depreciation		Net Block
	As at 01 April 2019	Addit- ions	Deduc- tions	As at 31 March 2020	As at 01 April 2019	For the year	Deduc- tions	As at 31 March 2020	as at 31 March 2020
Freehold land	14,935	1		14,935	1	1		ı	14,935
Factory building	17,3,26,142	15,32,677	ı	1,88,58,819	47,87,752	5,49,756	ı	53,37,508	1,35,21,311
Bore Well	2,81,650	'		2,81,650	90,872	36,142	ı	1,27,014	1,54,636
Lab Equipment	6,33,344	44,100		6,77,444	5,92,651	8,682	·	6,01,333	76,111
Plant & Machinery	2,12,21,577	44,16,546	41,09,898	2,15,28,225	1,65,15,075	8,61,064	24,67,399	1,49,08,740	66,19,485
Electrical Installations	25,98,761	78,100		26,76,861	9,72,691	1,66,076	·	11,38,767	15,38,094
Electrical Equipments	4,91,175	I		4,91,175	4,63,703	6,340		4,70,043	21,132
Air Conditioner	10,81,013	ı	ı	10,81,013	1,03,278	92,892		1,96,170	8,84,843
Computers	9,61,475	ı		9,61,475	8,63,246	31,818		8,95,064	66,411
Office equipments	8,45,386	I		8,45,386	8,39,842	ı		8,39,842	5,544
Furniture & Fixtures	38,20,042	4,44,323	2,00,400	40,63,965	21,46,201	2,43,626	93,434	22,96,393	17,67,572
Vehicles	3,78,093	1	3,00,523	77,570	3,15,055	12,411	2,99,541	27,925	49,645
Factory building WIP	ı	1,08,337	ı	1,08,337	ı	I		ı	1,08,337
Total	4,96,53,593	66,24,083	46,10,821	5,16,66,855	2,76,90,366	20,08,807	28,60,374	2,68,38,799	2,48,28,056
Intangible assets									
	ľ	.							
Description	5	Gross Block				Amori	Amortisation		Net Block
	As at 01 April	Addit- ions	Deduc- tions	As at 31 March	As at 01 April	For the year	Deduc- tions	As at 31 March	as at 31 March
	2019			2020	2019			2020	2020
Software & Logo	8,68,041			8,68,041	8,68,041			8,68,041	
Product development	24,00,088			24,00,088	24,00,088			24,00,088	I
Total	32,68,129	•		32,68,129	32,68,129		•	32,68,129	

# 72nd Annual Report 2020

2.1 Property, Plant and Equipment

uipment
Бq
and
Plant
Property,

Description	6	Gross Block				Depreciation			Net Blocka
	As at 01 April 2018	Addit- ions	Deduc- tions	As at 31 March 2019	As at 01 April 2019	For the year	Deduc- tions	As at 31 March 2019	asat 31 March 2019
Freehold land	14,935	1	.	14,935	1		•	000	14,935
Factory building	1,08,18,612	65,07,529	ı	1,73,26,141	40,81,602	7,06,150	ı	47,87,752	1,25,38,389
Bore Well	2,81,650	ı	'	2,81,650	45,436	45,436	ı	90,872	1,90,778
Lab Equipment	6,12,095	21,249	'	6,33,344	5,84,370	8,281	ı	5,92,651	40,693
Plant & Machinery	1,98,29,760	15,14,367	1,22,550	2,12,21,577	1,59,89,490	5,25,585	ı	1,65,15,075	47,06,502
Electrical Installations	10,89,615	15,09,146	'	25,98,761	7,81,274	1,91,417	ı	9,72,691	16,26,070
Electrical Equipments	4,91,175		'	4,91,175	4,62,840	863	ı	4,63,703	27,472
Air Conditioner	•	10,81,013	'	10,81,013	'	1,03,278	ı	1,03,278	9,77,735
Computers	8,46,671	1,14,804	'	9,61,475	8,40,847	22,399	ı	8,63,246	98,229
Office equipments	8,45,386		'	8,45,386	8,30,484	9,358	ı	8,39,842	5,544
Furniture & Fixtures	34,10,427	4,09,615	'	38,20,042	17,63,717	3,82,484	·	21,46,201	16,73,841
Vehicles	3,00,523	77,570		3,78,093	2,99,541	15,514	'	3,15,055	63,038
Total	3,85,40,849	1,12,35,293	1,22,550	4,96,53,592	2,56,79,601	20,10,765	000	2,76,90,366	2,19,63,226

# Intangible assets

								Ĩ	
Description	Gro	Gross Block			A	Amortisation			Net Block
	As at 01 April	Addit- ions	Deduc- tions	As at 31 March	As at 01 April	For the Deduc- year tions	Deduc- tions	As at 31 March	as at 31 March
	2018			2019	2019			2019	2019
Software & Logo	868,041	ı		868,041	853,685	14,356		868,041	I
Product development	2,400,088			2,400,088	2,400,088	ı	ı	2,400,088	ı
Total	3,268,129	•	•	3,268,129		14,356	•	3,268,129	•

# 2.2 Investments

Particulars	31-	Mar-20	3.	1-Mar-19
	Quantity (Nos.)	Amount (in Indian Rs.)	Quantity (Nos.)	Amount (in Indian Rs.)
Investment in Unquoted Shares & Bonds				
1. In a Joint venture Company				
a) 1908 E Ventures Pvt Ltd				
<ul><li>i) Equity shares of Rs 10, each</li><li>ii) Equity shares premium</li></ul>	1,104,615	11,046,150 10,953,840	400,000	4,000,000
ii) 9.5% Unsecured Fully Convertible	1,600,000	16,000,000	2,400,000	24,000,000
Less: Impairment of Investments in 1908				
E ventures Pvt Ltd.,		-		-
Sub Total		37,999,990		28,000,000
b) Anatomicals Ador India Pvt Ltd				
i) Equity shares of Rs 10, each	174,000	1,740,000	-	-
Less: Impairment of Investments in Anatomicals				
ador India pvt Itd		-		
Sub Total		1,740,000		-
2. In Others				
i) National Highways Authority of India		-		5,000,000
Total Unquoted Investments		39,739,990		33,000,000
Investment in Quoted Securities				
i. HDFC Mutual Funds	-	-	468	1,712,354
ii. ICICI Prudential Mutual Funds	6,483	109,623	6,483	148,648
iii. Nippon India Liquid Growth	34	165,494	6,076	156,632
iv) Canara Equity Shares	330	29,782	330	96,343
v) Canara Robeco Mutual funds	-	-	149,985	1,855,989
vi) Nippon e Credit Risk	6,076	138,972	1,126	5,112,921
vii) SBI Liquid Funds	281	869,636	793	2,313,563
Total Quoted Investments		1,313,507		11,396,450
Total non-current investments		41,053,497		44,396,450
Aggregate amount of quoted investments				
and market value thereof		1,313,507		11,396,450
Aggregate amount of unquoted investments		39,739,990		33,000,000

# Notes:

All mutual fund investments are in growth funds.

# 2.3 Inventories

Particulars	As at 31 March 2020	As at 31 March 2019
Raw materials	30,243,768	5,693,106
Traded goods	-	-
Work-in-progress	-	6,114,331
Finished goods	1,778,817	149,433
Total	32,022,585	11,956,870

# 2.4 Trade receivables

Particulars	As at 31 March 2020	As at 31 March 2019
Secured, considered good		
Unsecured, considered good Unsecured, considered doubtful Less : Bad Debts Written Off	27,333,033 - -	13,086,445 - -
Total	27,333,033	13,086,445

### 2.5 Cash and bank balances

Particulars	As at 31 March 2020	As at 31 March 2019
Balances with Banks in Current Accounts	6,931,650	2,995,800
Cheques on Hand	-	-
Cash on Hand	45,825	71,969
Total	6,977,475	3,067,769

### 2.6 Other Bank Balances

Particulars	As at 31 March 2020	As at 31 March 2019
Fixed deposit with banks Balance with banks in unclaimed dividend accounts	17,20,954	30,07,254
Total	17,20,954	30,07,254
Notes:		

# (a) The deposit maintained by the Company with banks comprise time deposit.

### 2.7 Loans & Advances

	1	1
Particulars	As at 31 March 2020	As at 31 March 2019
Unsecured, considered good		
(a) Security deposits		
Deposits with Govt Authorities and Govt Departments	4,48,308	5,17,658
Rent Deposits	86,000	-
Security Deposits to Dealers	-	-
Deposits - EMD	100,000	100,000
GST Excess Credit	18,31,890	
(b) Other advances		
Loans and advances to employees and others	9,27,000	-
Total	33,93,198	6,17,658
	1	1

### 2.8 Other current assets

Particulars	As at 31 March 2020	As at 31 March 2019
Advances other than capital advances		
Advance to suppliers	54,58,580	8,91,600
Prepaid expenses	71,967	3,22,290
Accrued Interest	5,15,464	7,19,750
Total	60,46,011	19,33,640

### 2.9 Current tax assets

Particulars	As at 31 March 2020	As at 31 March 2019
Advance income tax (net of provision for tax)	21,16,125	17,51,853
Total	21,16,125	17,51,853

# 2.11 Equity share capital

(in Indian Rs.)

Particulars	As at 31 March 2020	As at 31 March 2019
Authorised:		
5,000,000 Equity Shares of Rs. 10 each	500,00,000	500,00,000
Total	500,00,000	500,00,000
Issued Capital		
41,56,617 (Previous Year 39,21,117) Equity Shares of Rs. 10 each	4,15,66,170	3,92,11,170
Subscribed and Paid Up:		
39,63,633 (Previous Year 37,58,178) Equity shares		
of Rs. 10 each (Refer Note No. 1)	3,96,36,330	3,75,81,780
Total	3,96,36,330	3,75,81,780

# Note No. 1:

(a)During the year, the Company allotted 1,48,000 equity shares of Rs.10 each at an issue price of Rs.43 per share includingpremium of Rs.33 per share on preferential basis to promoters of the Company

(b)During the year, the Company allotted 57,455 equity shares of Rs.10 each at an issue price of Rs.43 per share includingpremium of Rs.33 per share on preferential basis to non-promoters of the Company

# (i) Reconciliation of number of Equity Shares outstanding at the beginning and at the end of the year:

Particulars	2019-20		20	18-19
	(In Nos.)	(in Indian Rs.)	(In Nos.)	(in Indian Rs.)
Shares outstanding at the beginning of the year	37,58,178	3,75,81,780	28,64,178	2,86,41,780
Shares outstanding at the end of the year	39,63,633	3,96,36,330	37,58,178	3,75,81,780

# (ii) Rights, preferences and restrictions

The Company has only one class of shares, referred to as equity shares having a par value of Rs.10/- per share. Each holder of equity share is entitled to one vote per share and dividend as may be declared at the Annual General Meeting.

#### (iii) Details of shares in the Company held by each shareholder holding more than 5% shares:

Name of Shareholder	As at 31 March 2020		As at 31 Ma	arch 2019
	Number of Shares held	%of Holding	Number of Shares held	%of Holding
Equity Shares:				
JB Advani & Co Private Limited	11,34,544	28.62%	11,34,544	30.19%
DEEP ASHDA LALVANI	2,98,060	7.52%	2,00,021	5.32%

# (iv) As on the date of the Balance Sheet:

(a) The Company has not issued any equity share as fully paid pursuant to contracts without payment being received in cash.

(b) The Company has not issued any fully paid bonus share.

(c) The Company also did not buy back any equity share.

(v) Issue/conversion of equity shares: As on the date of the Balance Sheet, the Company has not issued securities like convertible preference shares, convertible debentures etc., which are convertible in to equity/ preference shares.

# 2.12 Other equity

Reserves and surplus	As at 31 March 2020	As at 31 March 2019
Securities premium General reserve	4,70,02,677 22,02,785	4,02,22,662 21,48,849
Capital Reserve	81,750	81,750
OCI Retained earnings	2,78,672 (11,672,734)	1,85,876 (10,890,065)
Total	3,78,93,150	3,17,49,072

#### Securities premium account

Particulars	As at 31 March 2020	As at 31 March 2019
Opening balance	4,02,22,662	1,49,60,662
Transaction during the year	67,80,015	2,52,62,000
Closing balance	4,70,02,677	4,02,22,662

Nature and Purpose - Securities premium is used to record the premium on issue of shares. Thereserve is utilised in accordance with the provisions of the Companies Act, 2013.

#### General Reserve

Particulars	As at 31 March 2020	As at 31 March 2019
<b>Opening Balance</b> Transferred from surplus in Statement of Profit and Loss	21,48,849 53,936	21,48,849 000
Closing balance	22,02,785	21,48,849

Nature and Purpose - The reserve is a distributable reserve maintained by the company

#### **Capital Reserve**

Particulars	As at 31 March 2020	As at 31 March 2019
<b>Opening Balance</b> Transferred from surplus in Statement of Profit and Loss	81,750 -	81,750 -
Closing balance	81,750	81,750

Nature and Purpose - Capital Reserve is being used as per the provisions of the Companies Act, 2013.

#### **OCI Reserve**

Particulars	As at 31 March 2020	As at 31 March 2019
<b>Opening balance</b> Transaction during the year	1,85,876 92,796	000 1,85,876
Closing balance	2,78,672	1,85,876

#### **Retained earnings**

Particulars	As at 31 March 2020	As at 31 March 2019
Opening Balance	(1,08,90,065)	27,32,562
Transaction during the year - Net profit / loss for the year Other comprehensive income for the year	(7,82,669)	(1,36,22,627)
Closing balance	(1,16,72,734)	(1,08,90,065)

Nature and Purpose - Retained earnings pertain to the accumulated earnings / losses made by the company over the years.

# 72nd Annual Report 2020

# 2.13 Provisions

Particulars	As at 31 March 2020	As at 31 March 2019
Provision for employee benefits Provision for Gratuity	19,23,984	21,04,881
<b>Others</b> Warranties	-	-
Total	19,23,984	21,04,881

# 2.14 Deferred tax Liabilities (net)

Particulars	As at 31 March 2020	As at 31 March 2019
Deferred tax liability on account of :		
Opening Balance	44,57,666	44,93,627
Fair Valuation Impact & Others	32,604	65,308
	44,90,270	45,58,935
Deferred tax assets on account of :		
Net Deferred Tax Liability for the year	(34,86,663)	(1,01,269)
(Includes reversal of old Deferred Tax Liability)		
	(34,86,663)	(1,01,269)
Total	10,03,607	44,57,666

#### 2.15 Trade payables

Particulars	As at 31 March 2020	As at 31 March 2019
Micro, Small and Medium Enterprises Other thanm Micro, Small and Medium Enterprises	- 2,60,36,842	۔ 1,38,36,758
Total	2,60,36,842	1,38,36,758

The Trade Payables includes Creditors for Capital Goods, Raw Materials, Consumables, Traded Goods and Other Materials as well as Expenses whether Capital or Revenue in Nature. The Company has not received any information from its vendors regarding their status under Micro, Small and Medium Enterprises Development Act, 2006. Nonetheless, there are no amounts outstanding in respect of such entities categorised under 'MSME' in the books of account.

# 2.16 Bank OD

Particulars	As at 31 March 2020	As at 31 March 2019
Secured-Working Capital Loan from a bank	1,49,66,844	58,74,232
Total	1,49,66,844	58,74,232

# 2.17 Provisions

Particulars	As at 31 March 2020	As at 31 March 2019
<b>Provision for employee benefits</b> Provision for Compensated Absences Provision for Sales Tax Demand Order	3,63,091 22,93,335	7,11,747 <b>22,93,335</b>
Others Warranties	-	-
Total	26,56,426	30,05,082

# 2.18 Other current liabilities

Particulars	As at 31 March 2020	As at 31 March 2019
Advance from customers Other current liabilities	2,00,41,326 13,32,425	21,70,419 10,01,275
Total	2,13,73,751	31,71,694

# 3.1 Revenue from operations

Particulars	For the year ended 31 March 2020	For the year ended 31 March 2019
Sale of Products (Net of Returns)		
Manufactured goods	7,87,12,688	6,06,07,090
Scrap sales	1,84,179	2,00,047
Traded goods		2,269
Sale of services		
Job work income	36,59,325	1,19,76,406
Other Service Income	_	-
Total	8,25,56,192	7,27,85,812

# 3.2 Other income

Particulars	For the year ended 31 March 2020	For the year ended 31 March 2019
Interest Income	8,48,370	4,26,462
9.5% Debenture Income	22,63,388	12,68,055
Dividend income	21,164	1,23,509
Other non-operating-income		
Profit on sale of assets	15,968	-
Profit on sale of investments		-
Total	31,48,890	18,18,026

# 3.12 Cost of materials consumed

Particulars	For the year ended 31 March 2020	For the year ended 31 March 2019
Raw material consumed		
Opening stock	1,18,07,437	82,16,152
Add: Purchases	7,72,27,079	5.61,14,797
Less: Closing stock	3,02,43,768	1,18,07,437
Total	5,87,90,748	5,25,23,512

# 3.13Changes in inventories of finished goods, Stock-in-Trade and work-in-progress

Particulars	For the year ended	For the year ended
	31 March 2020	31 March 2019
At the beginning of the Year		
Work-in-progress	-	4,390
Finished goods	1,49,433	6,44,701
Stock-in-trade (Adjusted for FMTPL Changes)		_
Sub Total	1,49,433	6,49,091
At the end of the Year		
Work-in-progress	_	
Finished goods	17,78,817	1,49,433
Stock-in-trade	-	-
Sub Total	17,78,817	1,49,433
Total	(16,29,384)	4,99,658

# 3.14 Employee benefits expense

Particulars	For the year ended 31 March 2020	For the year ended 31 March 2019
Salaries, allowances and other benefits Contribution to Various Funds Staff welfare	96,05,401 4,48,860 7,73,569	77,81,578 17,53,915 9,20,763
Total	1,08,27,830	1,04,56,256

# 3.15Contract Manpower Cost

Particulars	For the year ended 31 March 2020	For the year ended 31 March 2019
Contract Manpower Cost	48,63,873	75,45,584

# 3.16Finance cost

Particulars	For the year ended 31 March 2020	For the year ended 31 March 2019
Interest Costs on Working Capital Loan	11,99,133	6,84,149
Total	11,99,133	6,84,149

# 3.17Other expenses

Particulars	For the year ended 31 March 2020	For the year ended 31 March 2019
Rent, rates, insurance and taxes	12,75,620	10,77,141
Consumables and stores	8,70,646	10,64,129
Power, fuel and utilities	11,29,401	8,84,717
Packing & Forwarding & Postage	1,21,483	6,29,634
Stationery, printing and communication	5,01,371	3,63,649
Repairs to building	000	2,86,560
Repairs to machinery	13,34,280	7,89,035
Security Charges	8,09,300	9,25,201
Labour Charges, Office Maintenance and Others	6,33,552	15,33,004
Professional fees	26,81,445	21,42,668
AGM Expenses & Corporation Listing fee	8,95,533	9,22,160
Travelling and conveyance	20,99,874	10,27,814
Freight and forwarding	3,44,440	60,765
Sales commission and promotional expenses	1,42,340	1,03,190
Payment to auditors	2,15,000	4,10,000
Bank and other charges	78,002	55,975
General expenses	7,81,120	24,478
Bad Debts Written Off	-	-
Provision for Sales Tax Demand	-	22,93,335
Total	1,39,13,407	1,45,93,455

# Auditors' remuneration (excluding taxes)

Particulars	For the year ended 31 March 2020	For the year ended 31 March 2019
Statutory audit Taxation Other services	2,15,000	2,15,000
Total	2,15,000	2,15,000

# 3.18Other comprehensive income

Particulars	For the year ended 31 March 2020	For the year ended 31 March 2019
Items that will not be reclassified to profit or loss Increase in Value of Investments Actuarial gains / (losses) on defined benefit obligations	1,25,400	2,51,184
Tax Impact on the same	(32,604)	(65,308)
Total	92,796	1,85,876

#### 3.21Fair value measurements

# Financial instruments by category:

Particulars		31-Mar-20 31-Mar-19		31-Mar-19		
	FVTPL	Amortised	FVOCI	FVTPL	Amortised	
		cost			cost	FVOCI
Financial Assets - Non-current						
Non-current Investments*	25,053,497	16,000,000		15,396,450	29,000,000	
Loans	-	-		-	-	
Financial Assets - Current						
Investments	-				-	
Trade receivables		27,333,033			13,086,445	
Cash and cash equivalents		45,825		-	71,969	
Bank balances other than cash						
and cash equivalents		1,720,954			3,007,254	
Loans		3,393,198		-	617,658	
Financial Liabilities - Current						
Trade payables		26,036,842		-	13,836,758	
Other financial liabilities		14,966,844		-	5,874,232	

# I. Fair value hierarchy

The fair values of the financial assets and liabilities are included at the amount that would be received to sell an asset or paid to transfer a liability in an orderly transaction between market participants at the measurement date. This section explains the judgements and estimates made in determining the fair values of the financial instruments that are (a) recognised and measured at fair value and (b) measured at amortised cost and for which fair values are disclosed in the financial statements. To provide an indication about the reliability of the inputs used in determining fair value, the group has classified its financial instruments into the three levels prescribed under the accounting standard. An explanation of each level follows underneath the table.

**Level 1:** Level 1 hierarchy includes financial instruments measured using quoted prices. For example, listed equity instruments that have quoted market price.

Level 2: The fair value of financial instruments that are not traded in an active market (for example, traded bonds, over-the- counter derivatives) is determined using valuation techniques which maximise the use of observable market data and rely as little as possible on entity-specific estimates. If all significant inputs required to fair value an instrument are observable, the instrument is included in level 2.

**Level 3:** If one or more of the significant inputs is not based on observable market data, the instrument is included in level 3. This is the case for unlisted equity securities, contingent consideration and indemnification asset included in level 3.

II. Financial assets and liabilities measured at fair value Fair value hierarchy - recurring fair value measurement:

Particulars	31-M	ar-20	31-Mar-19		
	Level 1 Level 2		Level 1	Level 2	
Financial Assets - Non-current Investments	1,313,507	23,739,990	11,396,450	4,000,000	
Financial Assets - Current Investments	-	-	-	-	

# Note:

During the periods mentioned above, there have been no transfers amongst the levels of hierarchy.

The carrying amounts of trade receivables, cash and bank balances, other bank balances, non-current loans, current loans, trade payables and other current financial liabilities are considered to be approximately equal to the fair value.

# 3.22 Financial risk management

The Company's principal financial liabilities comprise deposits, trade and other payables. The main purpose of these financial liabilities is to finance the Company's operations. The Company's principal financial assets include current loans, trade and other receivables, and cash and cash equivalents that derive directly from its operations. The Company also holds FVTPL investments in mutual funds. The Company is exposed to credit risk, market risk and liquidity risk. The Company's senior management oversees the management of these risks.

# A Credit risk

The company is exposed to credit risk from its operating activities (primarily for trade receivables) and from its financing activities (deposits with banks and other financial instruments).

# Credit risk management

To manage credit risk, the Company follows a policy of providing 30-180 days credit to the domestic customers basis the nature of customers. The credit limit policy is established considering the current economic trends of the industry in which the company is operating. However, the trade receivables are monitored on a periodic basis for assessing any significant risk of non-recoverability of dues and provision is created accordingly

Bank balances are held with only high rated banks and majority of other security deposits are placed majorly with government agencies/public sector undertakings.

# Age of receivables that are past due:

Particulars	As at31 March 2020	As at31 March 2019
Upto 30 days	2,01,30,446	1,12,53,980
30-60 days	37,33,846	8,11,068
60-90 days	3,83,901	5,20,586
More than 90 days	30,84,840	5,00,811
Total	2,73,33,033	1,30,86,445

Expected credit loss

# **B** Liquidity risk

Liquidity risk is defined as the risk that the Company will not be able to settle or meet its obligations on timeor at a reasonable price. For the Company, liquidity risk arises from obligations on account of financial liabilities – trade payables and other financial liabilities.

#### Liquidity risk management

The Company's management is responsible for liquidity and funding as well as settlement management. In addition, processes and policies related to such risks are overseen by senior management. Management monitors the Company's net liquidity position through rolling forecasts on the basis of expected cash flows.

#### Maturities of non - derivative financial liabilities

Particulars	Within 6 months	thin 6 months 6 months to 1 year	
Financial Liabilities - Current			
Trade payables	12,483,197	1,353,561	13,836,758
Other financial liabilities	2,378,771	792,924	3,171,695
Total	14,861,968	2,146,485	17,008,453

#### C Market risk

#### (i) Foreign currency risk

The Company is exposed to foreign exchange risk on their receivables, payables which are held in USD, GBP and AU\$ The fluctuation in the exchange rate of INR relative to USD, GBP and AU\$ may have a material impact on the company's assets and liabilities.

#### Foreign currency risk management

In respect of the foreign currency transactions, the company does not hedge the exposures since the management believes that the same is insignificant in nature and also it will be offset to some extent by the corresponding receivables and payables.

The company's exposure to foreign currency risk at the end of reporting period are as under:

(in Indian Rs.)

Particulars		31-Mar-20 31-Mar-19		31-Mar-19		
	USD	GBP	AU\$	USD	GBP	AU\$
Financial liabilities Trade payables in Rs	-	57,904	-	-	57,904	-
Net exposure to foreign currency risk (liabilities) in Rs.	-	57,904	-	-	57,904	-

# Sensitivity to foreign currency risk

The following table demonstrates the sensitivity in USD, EUR and SEK with all other variables held constant. The below impact on the Company's profit before tax is based on changes in the fair value of unhedged foreign currency monetary assets and liabilities at balance sheet date:

In Indian Rupees

Currencies	31-Mar-20 31-Mar-19			ar-19
	Increase by 5%	Decrease by 5%	Increase by 5%	Decrease by 5%
USD GBP AU\$	- (2,895.20) -	- 2,895.20 -	- (2,895.20) -	- 2,895.20 -

# (ii) Price Risk

The company is exposed to price risk from its investment in mutual fund classified in the balance sheet at fair value through profit and loss.

# 72nd Annual Report 2020

To manage its price risk arising from the investment, the Company has invested in the mutual fund after considering the risk and return profile of the mutual funds i.e. the debt profile of the mutual fund indicates that the debt has been given to creditworthy banks and other institutional parties and equity investment is made after considering the performance of the stock. However, the entity being risk averse has opted to invest its substantial funds in debt oriented mutual funds.

Sensitivity	31-Mar-20	31-Mar-19
Impact on profit after tax for 5% increase in NAV Impact on profit after tax for 5% decrease in NAV	-	-

# 3.23 Capital Management

# **Risk management**

The company's objectives when managing capital are to• safeguard their ability to continue as a going concern, so that they can continue to provide returns for shareholders and benefits for other stakeholders, and• maintain an optimal capital structure to reduce the cost of capital.Apart from trade payables and other current liabilities, there is no debt on the company. Therefore, the company manages its capital and return to shareholders by adequately investing in mutual funds and adjusting the amount of dividend paid to the shareholders.

Dividends		(in Indian Da)
	31 March 2020	(in Indian Rs.) <b>31 March 2019</b>
<ul> <li>a. Equity dividend</li> <li>Final dividend for the year ended</li> <li>31 March 2020 per fully paid share</li> </ul>	-	-

# 3.24 Investments in subsidiaries, associates and joint ventures:

Sr. No	Subsidiary / associate / joint venture	Name of the Subsidiary / associate / joint venture	Principal place of business and country of incorporation	Proportion of ownership interest 31 March 2020	Proportion of ownership interest 31 March 2019	Method of accounting
1	Joint Venture	1908 E Ventures Private Limited	India	61%	38%	Fair Value
2	Joint Venture	Anatomicals Ador India Pvt Ltd	India	58%	-	Fair Value

#As on the date of transition the company has measured the investments at deemed cost i.e. previous GAAP carrying amounts
(i) As per audited statement made available to the Company, details of financials of 1908 E Ventures Private Limited. are as under:

Particulars	As a	As at 31.03.2020		1.03.2019
	Total	61% Share	Total	38% Share
Assets	2,57,33,283	1,57,55,853	3,07,93,672	1,17,03,058
External liabilities*	2,34,20,702	1,43,39,917	5,81,12,038	2,20,85,335
Net assets	23,12,581	14,15,936	(2,73,18,366)	(1,03,82,277)
Share capital	18,0,41,150	1,10,46,150	10,5,25,000	40,00,000
Accumulated losses	(5,71,52,023)	(3,49,92,770)	(3,78,43,366)	(1,43,82,277)
Conversion rate	-	-		

# Ador Multiproducts Limited

(in Indian Rs.)

Particulars	ticulars For the Year Ended 31.03.2020		_	the Year Ended .03.2019
	Total	61% Share	Total	38% Share
Revenue	2,25,71,617	1,38,20,043	1,35,99,047	51,68,284
Expenses	4,99,91,378	3,06,08,484	3,18,03,135	1,20,86,702
Losses	(2,74,19,761)	(1,67,88,442)	(1,82,04,088)	(69,18,418)
Average exchange rate	-			-

#### (ii) As per audited statement made available to the Company, details of financials of Anatomicals Ador India Pvt Ltd. are as under:

Particulars	For the Year Ended 31.03.2020		-	the Year Ended
	Total	58% Share	Total	100% Share
Assets	-	-	-	-
External liabilities* Net assets	-	-	-	-
Share capital	30,00,000	17,40,000	-	-
Accumulated losses Conversion rate	-	-	-	-

Particulars		For the Year Ended 31.03.2020		the Year Ended
	Total	100% Share	Total	100% Share
Revenue	-	-	-	-
Expenses	2,54,655	1,47,700	-	-
Losses	(2,54,655)	(1,47,700)	-	-
Average exchange rate			-	-

Notes: (a) \*External liabilities are liabilities payable to other than the venture companies. (b) MYR-Malaysian Ringgits

# (ii) Summary of Assets, Liabilities, Income and Expenditure of the wholly owned subsidiary are given below:

Not Applicable

# 3.25 Contingent liabilities, Capital and other commitments

Particulars	31 March 2020	31 March 2019
Guarantees (Bank and Corporate) Disputed excise duty demand under appeal	:	-
Disputed service tax demands under appeal Disputed income tax demands under appeal	-	-

#### 3.26 Employee benefits

As per Indian Accounting Standard-19 'Employee Benefits', the disclosure of Employee benefits as defined in the Standard are given below:

#### Brief description of the plans:

The Company has various schemes for employee benefits such as provident fund, gratuity and superannuation. In case of funded schemes, the funds are administered through trustees/ appropriate authorities. The Company's defined contribution plans are superannuation and provident fund as the Company has no further obligation beyond making the contributions. The Company's defined benefit plans consists of gratuity. The employees of the Company are entitled to compensated absences as per the Company's policy.

#### Defined Contribution Plan:

- (i) Superannuation fund
- (ii) Provident fund

During the year, the company has recognised the following amounts in the Statement of profit and loss\*:

#### Contribution to Defined Contribution Plan, recognized as expense for the year are as under:

		(in Indian Rs.)
Particulars	31 March 2020	31 March 2019
Employer's Contribution to Superannuation	1,94,293	2,13,911
Employer's contribution to provident fund	3,87,490	3,87,362
Total	5,81,783	6,01,273
* included in Note 28- 'Employee benefits expense'		
(b) Defined Benefit Plan :		
(1) Contribution to Gratuity fund (funded scheme)		
In accordance with Indian Accounting Standard 19, actuarial valuation was done in respect of the aforesaid defined benefit plan of gratuity based on the following assumptions:-		
Particulars	31 March 2020	31 March 2019
(i) Actuarial assumptions Discount rate (per annum)	6.20%	7.55%
Salary escalation rate	20.00%	20.00%
Mortality rate (% of IALM 2012-14)	100%	100%
Attrition rate		
21 years to 44 years	14.00%	14.00%
45-59 years	14.00%	14.00%
Retirement age	60 years	60 years
(ii) <u>Assets information</u> :		
Government of India securities	0.00%	0.00%
State Government securities	0.00%	0.00%
High quality corporate bonds	0.00%	0.00%
Equity shares of listed companies	0.00%	0.00%
Special Deposit Scheme	0.00%	0.00%
Bank balance	0.00%	0.00%
Other Investments	0.00%	0.00%
Total Investments	0.00%	0.00%

# Ador Multiproducts Limited

# (iii)Changes in the present value of defined benefit obligation

Present value of obligation at the beginning of the year	21,04,881	11,31,621
Interest cost	1,31,691	72,762
Service cost	2,25,234	3,28,031
Actuarial (gain) /loss	(1,46,982)	6,41,698
Benefits paid	(3,90,840)	(69,231)
Present Value of obligation at the end of the year	19,23,984	21,04,881

# (iv)Changes in the Fair value of Plan Assets

Fair Value of Plan Assets at the end of the year	(3,90,840)	(69,231)
Benefits paid	(3,90,840)	(69,231)
Actuarial (gain) /loss	-	-
Expected return on plan assets	-	-
Fair value of plan assets at beginning of the year	-	-

# (v) Assets and liabilities recognised in the balance sheet

Present value of the defined benefit obligation at the end of the year	19,23,984	21,04,881
Less: Fair value of plan assets at the end of the year	-	-
Net liability recognised	19,23,984	21,04,881

# (vi)Expenses recognised in the Statement of Profit and Loss

Particulars	31 March 2020	31 March 2019
Current Service Cost	2,25,234	2,09,598
Past Service Cost	-	1,18,433
Interest cost	1,31,691	72,762
Net gratuity cost recognised in the current year	3,56,925	4,00,793

Included in note 28 'Employee benefits expense'

# (vi)Expenses recognised in the Statement of other comprehensive income

Particulars	31 March 2020	31 March 2019
Actuarial (gain)/loss recognised in the current year	(1,46,982)	6,41,698
Net gratuity cost recognised in the current year Included in note 28 'Employee benefits expense' - Contribution to Funds	(1,46,982)	6,41,698

# (vii) Senstivity Analysis:

Significant actuarial assumptions for the determination of the defined benefit obligation are discount rate, expected salary increase, attrition rate and mortality. The sensitivity analysis below have been determined based on reasonably possible changes of the assumptions occuring at the end of the reporting period, while holding all other assumptions constant. The results of the sensitivity analysis is given below:

Particulars	31 March 2020	31 March 2019
Defined Benefit Obligation (Base)	19,23,984	21,04,881

Particulars	31 Mar	31 March 2020		31 March 2019	
	Decrease	Increase	Decrease	Increase	
Discount Rate (- / + 1%)	1,864,670	1,979,946	2,237,299	1,989,015	
(% change compared to base due to sensitivity)	-3.78%	3.56%	6.29%	-5.50%	
Salary Growth Rate (- / + 1%)	1,987,762	1,871,064	2,013,047	2,202,136	
(% change compared to base due to sensitivity)	4.06%	-3.37%	-4.36%	4.62%	
Attrition Rate (- / + 50%)	-	-	-	-	
(% change compared to base due to sensitivity)	0.0%	0.0%	0.0%	0.0%	
Mortality Rate (- / + 10%)	-	-	-	-	
(% change compared to base due to sensitivity)	0.0%	0.0%	0.0%	0.0%	

Please note that the senstivity analysis presented above may not be representative of the actual change in the defined benefit obligation as it is unlikely that the change in assumptions would occur in isolation of one another as some of the assumptions may be correlated.

There is no change in the method of valuation for the prior period.

# 3.27 Related Party Disclosure:

As per Ind AS 24 "Related party Disclosures", disclosure of transactions with the related parties as defined in the Accounting Standard are given below:

# (I) Names of related parties and description of relationship with the Company

(i) Associate companies:	J B Advani and Company Private Limited Ador Welding Limited Ador Welding Academy Private Limited Ador Powertron Limited Ador Fontech Limited Ador Green Energy Private Limited 1908 E ventures Pvt Ltd Anatomicals Ador India Pvt Ltd
<ul> <li>(ii) Related personnel:</li> <li>(by virtue of shareholding in associate companies)</li> </ul>	
(iii) Joint venture:	1908 E ventures Pvt Ltd & Anatomicals Ador India Pvt Ltd
(iv) Wholly owned subsidiary:	-
(v) Key management personnel:	Mr. Deep A Lalvani - Chairman Mr. N S Marshall - Independent director Mr. Gaurav Lalwani - Independent director Mr. Sandeep Ahuja - Independent director Ms. Tanya Halina Advani - Director Ms. Pinki Sharma - Company secretary Ms.Tina Ratan- Director
(vi) Relatives of key management personnel:	-

# (II) Transactions with related parties during the year:

(in Indian Rs.)

Relationship / name of the related party	Description of the nature of transactions		Value of the transactions
		31-Mar-20	31-Mar-19
(a) Associate companies			
J B Advani & Co. Private Limited	Re-imbusment of Expenses Sales of traded goods	959	38,478
Ador Welding Limited	Purchase of traded goods Re-imbusment of Expenses	-	
Ador Fontech Limited 1908 E Ventures Pyt Itd	Re-imbusment of Expenses Sale of manufacturing and	-	
	traded goods= Freight Charges	18,06,819 22,162	12,19,142
	Re-imbusment of Expenses Advance paid for Purchases	39,460 1,97,00,000	
	Share Capital - Investement Share Premium -	70,46,150 1,09,53,840	
	Interest Income Debentures Intrest 9.5%	3,91,232 27,20,638	12,68,055
3D Future Technologies Pvt. Ltd.	Sale of Manufacturing products Reimbuse of Exps	1,05,262	2,37,79
Anatomicals Ador India Pvt Ltd	Investement Advance Received Advance Pd	17,40,000 3,02,788 50,000	
(b) Related personnel			
(c) Relatives of key management personnel			

# (III) Balances of related parties

(in Indian Rs.)

Particulars	31-Mar-20	31-Mar-19
J B Advani & Co. Private Limited	-	-
Ador Welding Limited - Creditors	32,976	32,976
1908 E-Ventures Pvt Itd - Advance	60,00,010	-
1908 E-Ventures Pvt Itd	394,715	735,988
1908 E-Ventures Pvt Itd	352,109	
Anatonicals Ador India Pvt Itd	252,788	
3D Future Technologies Pvt. Ltd.	51,984	104,430

(IV)Maximum balance during the year (reckoned as at end of each month)

Particulars	31-Ma	31-Mar-20		ar-19
	Dr.	Cr.	Dr.	Cr.
Ador Welding Limited	-	32,976	-	32,976
1908 E Ventures Pvt Itd - Advance	-	60,00,010	-	-
1908 E Ventures Pvt Itd		2677	-	-
1908 E Ventures Pvt Itd	3,97,392	-	7,35,988	-
1908 E Ventures Pvt Itd -Interest	-	3,52,109	-	-
Anatonicals Ador India Pvt Itd	-	50,000	-	-
3D Future Technologies Pvt. Ltd.	-	51,984	1,04,430	-

# (V) Key Management Personnel (KMP) compensation:

Particulars31 March 202031-Mar-19Short term employee benefits<br/>Remuneration to Director<br/>Remuneration to Company secretary<br/>Old Company Secretary Left Service17,13,800<br/>1,00,945<br/>2,88,2672,63,750

Note: Since the provision for gratuity and leave absences are determined for the company as a whole, it is not possible to identify the amount for KMPs separately.

# 3.28Earnings per share

Particulars	For the year ended 31 March 2020	For the year ended 31 March 2019
Net Profit / (loss) after tax for the year (in Rs.) <b>Profit / loss attributable to equity share holders (in Rs.)</b> Weighted Average Number of equity shares outstanding	(6,89,873) <b>(6,89,873)</b>	(1,34,36,753) <b>(1,34,36,753)</b>
during the year Basic and Diluted Earnings Per Share (Rs.) Face Value per Share (Rs.)	37,87,930 (0.18) 10.00	32,13,482 (4.18) 10.00

<u>Note</u>:The Company does not have any outstanding dilutive potential equity shares as at March 31, 2020. Consequently, basic and diluted earnings per share of the Company remain the same.

# 3.29 Contractual liabilities

All contractual liabilities connected with business operations of the Company have been appropriately provided for.

# 3.31 Realisations

In the opinion of the Board and to the best of its knowledge and belief, the value on realisation of current assets, loans and advances, will in the ordinary course of business be not less than the amounts at which they are stated in the Balance Sheet.

# 3.32 Transfer pricing

The Management is of the opinion that its transactions are at arm's length so that the aforesaid legislation will not have any impact on the financial statements, particularly on the amount of tax expense and that of provision for tax.

# 3.33 Segment Reporting

As per para 12 of Ind AS 108,two or more operating segments may be aggregated into a single operating system if aggregation is consistent with the core principle of this Ind AS, the segments have similar economic characteristics, and the segments are similar in each of the following respects:a)the nature of the products and servicesb)the nature of the production processc)the type or class of customersfor their products and servicesd)the methods used to distribute their products or provide their servicese)if applicable,the nature of their regulatory environmentFurther, the Company views the business in toto and not as segments and hence Segment reporting is not applicable.

**3.34** Amounts in the financial statements are rounded off to the nearest lakh and have been re-grouped whenever necessary.

# INDEPENDENT AUDITOR'S REPORT

# To the Members of Ador Multi products Limited

# Report on the Audit of the Consolidated Ind AS Financial statements

# Opinion

We have audited the accompanying consolidated annual financial results of Ador Multi Products Limited (hereinafter referred to as the 'Holding Company") and its subsidiaries (Holding Company and its subsidiaries together referred to as "the Group"), its associates and jointly controlled entities for the year ended March 31, 2020, attached herewith, being submitted by the Holding Company pursuant to the requirement of Regulation 33 of the SEBI (Listing Obligations and Disclosure Requirements) Regulations, 2015, as amended ('Listing Regulations').

In our opinion and to the best of our information and according to the explanations given to us and based on the consideration of reports of other auditors on separate audited financial statements /financial results/ financial information of the subsidiaries, associates and jointly controlled entities, the aforesaid consolidated financial results:

- i. include the annual financial results of the following entities:
- Ador Multi Products Limited
- 1908 E-Ventures Private Limited
- AnatomicalsAdor India Private Limited
- ii. are presented in accordance with the requirements of Regulation 33 of the Listing Regulations in this regard; and
- iii. Give a true and fair view in conformity with the applicable accounting standards, and other accounting principles generally accepted in India, of net profit/loss and other comprehensive income and other financial information of the Group for the year ended March 31, 2020.

# **Basis for Opinion**

We conducted our audit of the Consolidated Financial Statements in accordance with the Standards on Auditing (SAs) specified under Section 143(10) of the Act (SAs). Our responsibilities under those Standards are further described in the Auditor's Responsibilities for the Audit of the Consolidated Financial Statementssection of our report. We areindependent of the Group in accordance with the Code of Ethics issued by the Institute of Chartered Accountants of India (ICAI) together with the independence requirements that are relevant to our audit of the Consolidated Financial Statements under the provisions of the Act and the Rules made thereunder and we have fulfilled our other ethical responsibilities in accordance with these requirements and the ICAI's Code of Ethics. We believe that the audit evidence we have obtained is sufficient and appropriate to provide a basis for our audit opinion on the Consolidated Financial Statements.

# Key Audit Matters

Key audit matters are those matters that, in our professional judgement, were of most significance in our audit of the Consolidated Financial Statements of the current period. These matters were addressed in the context of our audit of the Consolidated Financial Statements as a whole and in forming our opinion thereon and we do not provide a separate opinion on these matters. We have determined the matters described below to be the key audit matters to be communicated in our report.

Key Audit Matters	Auditor's Response	
Accuracy of recognition, measurement,	Principal Audit Procedures	
presentation and disclosures of revenues and other related balances in	We assessed the Company's process to identify the impact o adoption of the new revenue accounting standard.	
view of adoption of Ind-AS 115 'Revenue from Contracts with Customers' (new revenue accounting standard).	Our audit approach consisted testing of the design and operating effectiveness of the internal controls and substantive testing as follows:	
	<ul> <li>Evaluated the design of internal controls relating to implementation of the new revenue accounting standard.</li> </ul>	
	<ul> <li>Selected a sample of continuing and new contracts, and tester the operating effectiveness of the internal control, relating to identification of the distinct performance obligations and determination of transaction price. We carried out a combination of procedures involving enquiry and observation, re performance and inspection of evidence in respect of operation of these controls.</li> </ul>	
	<ul> <li>Tested the relevant information technology systems' acces and change management controls relating to contracts and related information used in recording and disclosing revenue in accordance with the new revenue accounting standard.</li> </ul>	
	Selected a sample of continuing as well as new contracts and	
	performed the following procedures:	
	<ul> <li>Read, analysed and identified the distinct performance obligation in these contracts.</li> </ul>	
	<ul> <li>Compared these performance obligations with that identified an recorded by the Company.</li> </ul>	
	<ul> <li>Considered the terms of the contracts to determine the transactio price including any variable consideration to verify the transactio price used to compute revenue and to test the basis of estimatio of the variable consideration.</li> </ul>	
	<ul> <li>Samples in respect of revenue recorded for time and material contracts were tested using a combination of approved time sheets including customer acceptances, subsequent invoicine and historical trend of collections and disputes.</li> </ul>	
	<ul> <li>In respect of samples relating to fixed price contracts, progres towards satisfaction of performance obligation used to comput recorded revenue was verified with actual and estimated effort from the time recording and budgeting systems. We also teste the access and change management controls relating to thes systems.</li> </ul>	
	<ul> <li>Performed analytical procedures for reasonableness or revenues disclosed by type and service offerings.</li> </ul>	
	We reviewed the collation of information and the logic of repo generated from the budgeting system used to prepare th disclosure relating to the periods over which the remainin performance obligations will be satisfied subsequent to th Balance Sheet date.	

# Information Other than the Consolidated Financial Statements and Auditors' Report Thereon

The Company's Board of Directors is responsible for the preparation of the other information. The other information comprises the information included in the Management Discussion and Analysis, Board's Report including Annexures to the Board's Report, Corporate Governance and Shareholder's Information, but does not include the Consolidated Financial Statements and our Auditor's report thereon.

Our opinion on the Consolidated Financial Statements does not cover the other information and we do not express any form of assurance conclusion thereon.

In connection with our audit of the Consolidated Financial Statements, our responsibility is to read the other information and in doing so, consider whether the other information is materially inconsistent with the Consolidated Financial Statements or our knowledge obtained during the course of our audit or otherwise appears to be materially misstated. If, based on the work we have performed, we conclude that there is a material misstatement of this other information; we are required to report that fact. We have nothing to report in this regard.

# Management's Responsibility for the Consolidated Financial Statements

The Company's Board of Directors is responsible for the matters stated in Section 134(5) of the Act with respect to preparation of these Consolidated Financial Statements that give a true and fair view of the consolidated financial position, consolidated financial performance, consolidated total comprehensive income, consolidated changes in equity and consolidated cash flows of the Group in accordance with the Ind-AS and other accounting principles generally accepted in India. The respective Board of Directors of the companies included in the Group are responsible for (a) Maintenance of adequate accounting records in accordance with the provisions of the Act for safeguarding the assets of the Group and for preventing/detecting frauds and other irregularities. (b) Selection and application of appropriate accounting policies. (c) Making judgements and estimates that are reasonable and prudent and (d) Design, implementation and maintenance of adequate internal financial controls, that were operating effectively for ensuring the accuracy and completeness of the accounting records, relevant to the preparation and presentation of the Consolidated Financial Statements that give a true and fair view and are free from material misstatement, whether due to fraud or error.

In preparing the Consolidated Financial Statements, the respective Board of Directors of the companies included in the Group are responsible for assessing the Group's ability to continue as a going concern, disclosing, as applicable, matters related to going concern and using the going concern basis of accounting unless the Management either intends to liquidate the Group or to cease operations or has no realistic alternative but to do so.

The respective Board of Directors of the companies included in the Group are also responsible for overseeing the financial reporting process of the Group.

# Auditor's Responsibilities for the Audit of the Consolidated Financial Statements

Our objectives are to obtain reasonable assurance about whether the Consolidated Financial Statements as a whole are free from material misstatement, whether due to fraud or error and to issue an Auditor's report that includes our opinion. Reasonable assurance is a high level of assurance, but is not a guarantee that an audit conducted in accordance with SAs will always detect a material misstatement when it exists. Misstatements can arise from fraud or error and are considered material if, individually or in the aggregate, they could reasonably be expected to influence the economic decisions of users taken on the basis of these Consolidated Financial Statements.

As part of an audit in accordance with SAs, we exercise professional judgement and maintain professional skepticism throughout the audit. We also:

- Identify and assess the risks of material misstatement of the Consolidated Financial Statements, whether due to
  fraud or error, design and perform audit procedures responsive to those risks, and obtain audit evidence that is
  sufficient and appropriate to provide a basis for our opinion. The risk of not detecting a material misstatement
  resulting from fraud is higher than for one resulting from error, as fraud may involve collusion, forgery, intentional
  omissions, misrepresentations, or the override of the internal control.
- Obtain an understanding of internal financial controls relevant to the audit in order to design audit procedures that
  are appropriate in the circumstances. Under Section 143(3)(i) of the Act, we are also responsible for expressing
  our opinion on whether the Company and its subsidiary company which are companies incorporated in India, has
  adequate internal financial controls system in place and the operating effectiveness of such controls.
- Evaluate the appropriateness of accounting policies used and the reasonableness of accounting estimates and related disclosures made by the Management.

- Conclude on the appropriateness of the Management's use of the going concern basis of accounting and, based on the audit evidence obtained, whether a material uncertainty exists related to events or conditions that may cast significant doubt on the ability of the Group to continue as a going concern. If we conclude that a material uncertainty exists, we are required to draw attention in our Auditor's report to the related disclosures in the Consolidated Financial Statements or if such disclosures are inadequate, to modify our opinion. Our conclusions are based on the audit evidence obtained up to the date of our Auditor's report. However, future events or conditions may cause the Group to cease to continue as a going concern.
- Evaluate the overall presentation, structure and content of the Consolidated Financial Statements, including the disclosures and whether the Consolidated Financial Statements represent the underlying transactions and events in a manner that achieves fair presentation.
- Obtain sufficient appropriate audit evidence regarding the financial information of the entities or business activities within the Group to express an opinion on the Consolidated Financial Statements. We are responsible for the direction, supervision and performance of the audit of the financial statements of such entities included in the Consolidated Financial Statements.

Materiality is the magnitude of misstatements in the Consolidated Financial Statements that, individually or in aggregate, makes it probable that the economic decisions of a reasonably knowledgeable user of the financial statements may be influenced. We consider quantitative materiality and qualitative factors in (i) planning the scope of our audit work and in evaluating the results of our work; and (ii) to evaluate the effect of any identified misstatements in the financial statements.

We communicate with those charged with governance regarding, among other matters, the planned scope and timing of the audit and significant audit findings, including any significant deficiencies in internal control that we identify during our audit.

We also provide those charged with governance with a statement that we have complied with relevant ethical requirements regarding independence and to communicate with them all relationships and other matters that may reasonably be thought to bear on our independence and where applicable, related safeguards.

From the matters communicated with those charged with governance, we determine those matters that were of most significance in the audit of the Consolidated Financial Statements of the current period and are therefore the key audit matters. We describe these matters in our Auditor's report unless law or regulation precludes public disclosure about the matter or when, in extremely rare circumstances, we determine that a matter should not be communicated in our report because the adverse consequences of doing so would reasonably be expected to outweigh the public interest benefits of such communication.

# Other matters

Subsidiary Company:

We did not audit the financial statements of the subsidiary company and wholly owned subsidiary, whose financial statements reflect net worth, revenue and profit/(loss) after tax as below:

Particulars 1908 E-Ventures Pri		ed
	2019-20	2018-19
Net worth	(39122)	(31564)
Revenue	22571	13599
Profit/(loss) after tax	(27489)	(22424)
	AnatomicalsAdor India Private	Limited
Wholly owned subsidiary:		
Particulars	2019-20	2018-19
Net worth	2745	N/A
Revenue	NIL	N/A
Profit/(loss) after tax	255	N/A

Further, the financial statements of the subsidiary company and wholly owned subsidiary company have been audited by other Auditors' whose reports have been furnished to us by the Management and our opinion on the consolidated financial statements, in so far, as it relates to the amounts and disclosures included in respect of the subsidiary is based solely on the reports of the other Auditors.

Our opinion on the consolidated financial statements and our report on other legal and regulatory requirements below, are not modified in respect of our reliance on the work done by and the reports of the other Auditors.

# Report on Other Legal and Regulatory Requirements

- 1. As required by Section 143(3) of the Act, based on our audit we report that:
  - (i) We have sought and obtained all the information and explanations which to the best ofour knowledge and belief were necessary for the purposes of our audit of the aforesaid Consolidated Financial Statements.
  - (ii) In our opinion, proper books of account as required by law relating to preparation of the aforesaid Consolidated Financial Statements have been kept so far as it appears from our examination of those books.
  - (iii) The reports on the accounts of the Subsidiary and the Branch office of the Holding Company audited under Section 143(8) of the Companies Act by Other Auditors have been sent to us and have been properly dealt with by us in preparing this report.
  - (iv) The Consolidated Balance Sheet, the Consolidated Statement of Profit and Loss (including Other Comprehensive Income), Consolidated Statement of Changes in Equity and the Consolidated Statement of Cash Flows dealt with by this Report are in agreement with the relevant books of account maintained for the purpose of preparation of the Consolidated Financial Statements.
  - (v) In our opinion, the aforesaid Consolidated Financial Statements comply with the Ind-AS specified under Section 133 of the Act, read with Rule 7 of the Companies (Accounts) Rules, 2014.
  - (vi) On the basis of the written representations received from the Directors of the Company as on March 31, 2020 taken on record by the Board of Directors of the Company and the subsidiary incorporated in India and the reports of the Statutory Auditors of the subsidiary company incorporated in India, none of the Directors of the Group companies incorporated in India is disqualified as on March 31, 2020 from being appointed as a Director in terms of Section 164 (2) of the Act.
  - (vii) With respect to the adequacy of the internal financial controls over financial reporting and the operating effectiveness of such controls, refer to our separate Report in 'Annexure A' which is based on the Auditor's reports of the Company and its subsidiary company incorporated in India. Our report expresses an unmodified opinion on the adequacy and operating effectiveness of the internal financial control over financial reporting of that company, for reasons stated therein.
  - (viii) With respect to the other matters to be included in the Auditor's Report in accordance with Rule 11 of the Companies (Audit and Auditors) Rules, 2014, as amended in our opinion and to the best of our information and according to the explanations given to us:
  - a. The Consolidated Financial Statements disclose impact of pending litigations on the consolidated financial position of the Group.
  - b. Provision has been made in the Consolidated Financial Statements, as required under the applicable law or accounting standards, for material foreseeable losses, if any, on long term contracts including derivative contracts.
  - c. There has been no delay in transferring amounts, required to be transferred, to the Investor Education and Protection Fund by the Company and its subsidiary company incorporated in India.
- 2. With respect to the other matters to be included in the Auditor's Report in accordance with the requirements of Section 197(16) of the Act, as amended:

In our opinion and to the best of our information and according to the explanations given to us, the remuneration paid by the Group to its Directors during the year is in accordance with the provisions of Section 197 of the Companies Act, 2013.

# For Praveen & Madan

Chartered Accountants (Formerly, Srinivas & Subbalakshmi)

# Praveen Kumar Nagarajan Partner (Membership No: 225884) Firm Registration no.:011350S UDIN: 20225884AAAACI8410

Bengaluru June 29, 2020

# <u>"ANNEXURE A"</u> TO THE INDEPENDENT AUDITOR'S REPORT

# Report on the Internal Financial Controls under Clause (I) of Sub-section 3 of Section 143 of the Companies Act, 2013

In conjunction with our audit of the Consolidated Financial Statements of the Company as of and for the year ended March 31, 2020, we have audited the internal financial controls over financial reporting of **Ador Multi Products Limited** (hereinafter referred to as 'Company') and its subsidiary company, which is a company incorporated in India, as of that date.

# Management's Responsibility for Internal Financial Controls

The Board of Directors of the Company and its subsidiary company, which are companies incorporated in India, are responsible for establishing and maintaining internal financial controls based on the internal control over financial reporting criteria established by the respective Companies considering the essential components of internal control stated in the Guidance Note on Audit of Internal Financial Controls Over Financial Reporting issued by the Institute of Chartered Accountants of India ('the ICAI'). These responsibilities include the design, implementation and maintenance of adequate internal financial controls that were operating effectively for ensuring the orderly and efficient conduct of its business, including adherence to the respective company's policies, safeguarding of its assets, prevention/detection of frauds and errors, accuracy and completeness of the accounting records and the timely preparation of reliable financial information, as required under the Act.

# Auditor's Responsibility

Our responsibility is to express an opinion on the internal financial controls over financial reporting of the Company and its subsidiary company, which are companies incorporated in India, based on our audit. We conducted our audit in accordance with the Guidance Note on Audit of Internal Financial Controls Over Financial Reporting (the 'Guidance Note') issued by the Institute of Chartered Accountants of India and the Standards on Auditing, prescribed under Section 143(10) of the Companies Act, 2013, to the extent applicable to an audit of internal financial controls. Those Standards and the Guidance Note require that we comply with ethical requirements, plan and perform the audit to obtain reasonable assurance about whether adequate internal financial controls over financial reporting was established & maintained and if such controls operated effectively in all material respects.

Our audit involves performing procedures to obtain audit evidence about the adequacy of the internal financial controls system over financial reporting and their operating effectiveness. Our audit of internal financial controls over financial reporting an understanding of internal financial controls over financial reporting, assessing the risk that a material weakness exists, testing and evaluating the design and operating effectiveness of internal control based on the assessed risk. The procedures selected depend on the Auditor's judgement, including the assessment of risks of material misstatement of the financial statements, whether due to fraud or error.

We believe that the audit evidence we have obtained is sufficient and appropriate to provide a basis for our audit opinion on the internal financial controls system over financial reporting of the Company and its subsidiary company, which are companies incorporated in India.

# Meaning of Internal Financial Controls over Financial Reporting

A company's internal financial control over financial reporting is a process designed to provide reasonable assurance regarding the reliability of financial reporting and the preparation of financial statements for external purposes in accordance with generally accepted accounting principles. A company's internal financial control over financial reporting includes those policies and procedures which (1) pertain to the maintenance of records that, in reasonable detail, accurately and fairly reflect the transactions and dispositions of the assets of the company; (2) provide reasonable assurance that transactions are recorded as necessary to permit preparation of the financial statements in accordance with generally accepted accounting principles and that receipts and expenditures of the company are being made only

in accordance with authorisations of the Management and Directors of the company and (3) provide reasonable assurance regarding prevention or timely detection of unauthorised acquisition, use, or disposition of the company's assets that could have a material effect on the financial statements.

# Inherent Limitations of Internal Financial Controls Over Financial Reporting

Because of the inherent limitations of internal financial controls over financial reporting, including the possibility of collusion or improper management override of controls, material misstatements due to error or fraud may occur and not be detected. Also, projections of any evaluation of the internal financial controls over financial reporting to future periods are subject to the risk that the internal financial control over financial reporting may become inadequate because of changes in conditions or that the degree of compliance with the policies or procedures may deteriorate.

# Opinion

In our opinion and to the best of our information and according to the explanations given to us, the Company and its subsidiary company, which are companies incorporated in India, have, in all material respects, an adequate internal financial controls system over financial reporting and such internal financial controls over financial reporting were operating effectively as at March 31, 2020, based on the internal control over financial reporting criteria established by the respective companies considering the essential components of internal control stated in the Guidance Note on Audit of Internal Financial Controls Over Financial Reporting issued by the Institute of Chartered Accountants of India.

For Praveen & Madan Chartered Accountants (Formerly, Srinivas & Subbalakshmi)

Bengaluru June 29, 2020 Praveen Kumar Nagarajan Partner (Membership No: 225884) Firm Registration no.:011350S UDIN: 20225884AAAACI8410

# Consolidated Balance Sheet as at 31-03-2020

Particulars	Note No.	2019-20 Total	2018-19 Total
ASSETS			
Non-current assets			
(a) Property, Plant and Equipment	2.1	2,55,22,521	2,19,63,226
(b) Capital work-in-progress		-	
(c) Other Intangible assets		1,04,763	_
(d) Financial Assets		-	-
(i) Investments	2.2	13,13,507	3,00,14,175
(ii) Bank Deposits		-	
(e) Goodwill on Consolidation		4,20,80,517	-
(f) Deferred tax	2.14	81,65,446	-
(g) Other non-current assets		9,51,374	-
Current assets			
(a) Inventories	2.3	3,94,34,736	1,19,56,870
(b) Financial Assets		-	-
(i) short term Investments		-	-
(ii) Trade receivables	2.4	2,47,98,221	1,30,86,445
(iii) Cash and cash equivalents	2.5	1,02,74,780	30,67,769
(iv) Bank balances other than (iii) above	2.6	17,20,954	30,07,254
(v) Loans & Advances	2.7	35,75,049	6,17,658
(c) Other current assets	2.8	99,63,804	19,33,640
(d) Current Tax Assets (Net)	2.9	21,16,125	17,51,853
Total Assets		17,00,21,797	8,73,98,890
EQUITY AND LIABILITIES			-,,
Equity			
(a) Equity Share capital	2.11	3,96,36,330	3,75,81,780
(b) Other Equity	2.12	3,86,86,820	1,73,66,797
(C) Non Controlling Interest		(18,818,671)	-
LIABILITIES			
Non-current liabilities			
(a) Financial Liabilities			
(i) Borrowings		-	-
(b) Long Term Provisions	2.13	29,47,444	21,04,881
(c) Deferred tax liabilities (Net)	2.14	10,03,607	44,57,666
(d) Other non-current liabilities		-	
Current liabilities			
(a) Financial Liabilities			
(i) Trade payables	2.15	3,67,69,864	1,38,36,758
(ii) Bank OD	2.16	3,74,47,160	58,74,232
(iii) Others		49,00,000	-
(b) Provisions	2.17	29,18,303	30,05,082
(c) Other Current Liabilities	2.18	2,45,30,940	31,71,694
Total Equity and Liabilities	-	17,00,21,797	8,73,98,890
See accompanying notes to the financia	statements -		
Significant accounting policies	1		
Notes on financial statements	2&3		
As per our report of even date	For and on behalf	of the Board o	f Directors
PRAVEEN & MADAN	DEEP A. LALVANI		TANYA H ADVAN
Chartered Accountants	Chairman		Director
(formerly SRINIVAS & SUBBALAKSHMI)	DIN No.0177100		DIN: 08586636
Firm Reg.No. 011350S			
PRAVEÉN KUMAR NAGARAJAN	PINKI SHARMA		
Partner	Company Secretary		
[Membership No.225884]	[Membership No. 45279]	Mum	bai : 29th June, 2020
Mumbai : 29th June, 2020		wulli	. 2011 Julie, 2020

# Consolidated Statement of Profit and Loss for the year ended 31 March 2020

No.	Particulars	Note	For the year ended 31 March 2020	For the year ended 31 March 2019
1	Income			
I.	Revenue From Operations	3.1	9,87,11,702	7,27,85,812
II.	Other Income	3.2	54,14,695	18,18,026
III.	Total Income (I + II)		10,41,26,397	7,46,03,838
2	Expenses:			
а	Cost of materials consumed	3.12	5,87,90,748	5,25,23,512
b	Purchase of Stock in trade		1,34,86,490	-
С	Changes in inventories of finished goods, Stock-in-Trade and work-in-progress	3.13	4,86,388	4,99,658
d	Excise Duty included in Sales above		-	-
е	Employee benefits expense	3.14	2,13,24,803	1,04,56,256
g	Contract Manpower Cost	3.15	48,63,873	75,45,584
h	Finance cost	3.16	36,84,823	6,84,149
i	Depreciation and amortization expense	2.10	25,95,094	20,25,121
j	Other expenses	3.17	3,08,37,926	1,45,93,454
IV	Total Expenses		13,60,70,145	8,83,27,734
v	Operating Profit		(3,19,43,748)	(1,37,23,896)
VI	Tax Expense:			
	(i) Current Tax			
	(ii) Deferred Tax	2.14	34,17,968	(1,01,269)
			34,17,968	(1,01,269)
VII	Net Profit After Tax (V-VI)		(2,85,25,780)	(1,36,22,627)
VII	Other Comprehensive Income			
Α.	Items that will be reclassified to profit or loss in subsequent periods			
	Net (loss)/gain on Fair Market Valuation of Financial Assets	3.18	(41,586)	2,51,184
	Items that will not be reclassified to profit or loss in subsequent periods	<i>c</i> .		
	Actuarial Gains/(Losses) on Retirement Ben Less: Income tax effect on above (DTL)	ents	(32,604)	(65,308)
В.	Profit/ (Loss) of Associate for the year to the extent of the entity share in hold	ling		(38,34,746)
IX	Total Comprehensive Income for the p	-		,
	(VII+VIII)(Comprising Profit (Loss) and			
	Comprehensive Income for the period)		(2,85,99,970)	(1,72,71,497)

# 72nd Annual Report 2020

# Consolidated Statement of Profit and Loss for the year ended 31 March 2020

S No	Particulars	Note	For the year anded	Ear the year and a
5. NO.	Particulars	Note	For the year ended 31 March 2020	For the year ended 31 March 2019
х	Earnings per equity share:			
	Weighted Average no. of outstanding	shares during the year	ar <b>37,87,930</b>	32,13,482
	Basic & Diluted (in Rs.)		(7.55)	(5.37)
	Face Value per Share (in Rs.)		010	010
	Significant accounting policies Notes on financial statements	1 2&3		
	our report of even date		and on behalf of the Bo	
	EEN & MADAN red Accountants	DEEP A. LALVAN Chairman	NI	<b>TANYA H ADVAN</b> Director
(former	r/y SRINIVAS & SUBBALAKSHMI) eg.No. 011350S	DIN No.0177100		DIN: 08586636
PRAVE	EN KUMAR NAGARAJAN	PINKI SHARMA		
Partnei [Memb	r ership No.225884]	Company Secreta [Membership No. 4		
Mumba	ai : 29th June. 2020			Mumbai : 29th June, 2020

Par	ticulars	For the Year Ended	For the Year Ende
		31-03-2020	31-03-2019
	Cash Flow From Operating Activities		
	Net Profit before tax as per Statement of Profit and Loss	(3,19,85,334)	(1,34,72,712
	Add/(Less):		
	Depreciation, amortisation and impairment	25,95,094	20,25,12
	Taxes paid		
	Non Operating Income including Interest Income	(17,29,872)	(11,33,877
	Revaluation of non Current Financial assets at fair value	e 41,586	(2,51,184
	Other Non Cash Items		
	Operating profit before working capital		
	changes & Before Taxes	(3,10,78,526)	(1,28,32,652
	Adjustment for movements in:		
	Trade receivables	(1,17,11,776)	26,38,40
	Inventories	(2,74,77,866)	(30,91,627
	Current Investments	-	
	Loans Given	(29,57,391)	77,28
	Other Current Assets	(80,30,164)	3,44,12
	Current Tax Assets	(3,64,272)	19,43
	Trade payables	2,29,33,106	51,52,80
	Other Financial Liabilities	3,15,72,928	8,76,35
	Other Current Liabilities	21,3,59,246	(13,13,286
	Current Provisions	(86,779)	24,78,35
	Operating profit after working capital changes	(58,41,494)	(56,50,805
	Direct taxes	(34,50,572)	35,96
	Net Cash From Operating Activities	(92,92,066)	(56,14,844
	Cash Flow From Investing Activities		
	Purchase of property, plant and equipment	2,76,90,366	(1,11,12,743
	Purchase and sale of investments (net)	2,86,59,082	(1,96,00,000
	Interest and dividend income & Other Non Operating Inco		18,18,02
	Net Cash From Investing Activities	6,17,64,143	(2,88,94,717
	Cash Flow From Financing Activities		
	Share Capital Received Along with Premium	20,54,550	3,42,02,00
	Increase/(decrease) in long term liabilities	(26,11,496)	9,37,29
	Finance Cost	(36,84,823)	(6,84,149
	Dividend paid including tax		
	Net Cash from Financing Activities	(42,41,769)	3,44,55,15

# Consolidated Cash Flow Statement for the year ended 31st March, 2020

# Consolidated Cash Flow Statement for the year ended 31st March, 2020 (Contd)

		(in Indian Rs
Particulars	For the Year Ended 31-03-2020	For the Year Endeo 31-03-2019
Opening Balance of Cash and Cash Equivalents	60,75,023	61,29,433
Closing balance of Cash and Cash Equivalents (Refer note no. 10)		
Components of Cash and Cash Equivalents:		
Balances with banks in Current accounts	1,01,00,809	29,95,800
Unclaimed Dividend Account		
Margin monies with Bank for Guarantees issued		
Fixed deposits with banks	17,20,954	30,07,254
Cash on hand	1,73,971	71,969
	1,19,95,734	60,75,023

# Notes:

(i) Figures in brackets represent cash outflow.

(ii) The above Standalone Cash Flow Statement has been prepared under indirect method as set out in Ind AS-7-Cash Flow Statement notified under the Section 133 of the Companies Act, 2013.

As per our report of even date	For and on behalf of the Board of Directors	
PRAVEEN & MADAN	DEEP A. LALVANI	TANYA H ADVANI
Chartered Accountants	Chairman	Director
(formerly SRINIVAS & SUBBALAKSHMI)	DIN No.0177100	DIN: 08586636
Firm Reg.No. 011350S		
	PINKI SHARMA	

# PRAVEEN KUMAR NAGARAJAN

Partner [Membership No.225884]

Mumbai : 29th June, 2020

# PINKI SHARMA

Company Secretary [Membership No. 45279]

Mumbai : 29th June, 2020

# Note 1

# Significant accounting policies and other explanatory information for the year ended March 31, 2020 Company information

# Company information

Ador Multi Products Limited ('the Company') was incorporated in India on July 23, 1948 under the provisions of the Companies Act applicable in India and is a Toiletries preparation & Cosmetics organisation that operates on the Manufacturing of cosmetics with its clients in recommending. The Company is dedicated to the supply of products, services of Lotions, Hand sanitizers, shampoo needs of its end-users under the broad of 'Life enhancement. The Company is a public limited company [CIN: L85110MH1948PLC310253] domiciled in India and is listed on the Bombay Stock Exchange (BSE). The registered at Ador House, 5th Floor, 6 K Dubash Marg, Fort, Mumbai, Mumbai City, Maharashtra, India, 400001.The separate financial statements were authorised for issue in accordance with the resolution of the directors on 01/04/2019.

# **Basis of Preparation**

The financial statements of the Company have been prepared in accordance with Indian Accounting Standards (Ind AS) notified under Section 133 of the Companies Act, 2013 ('The Act''') read with Rule 3 of the Companies (Indian Accounting Standards) Rules, 2015 and Companies (Indian Accounting Standards) Amendment Rules, 2016.The financial statements up to and for the year ended March 31, 2020 were prepared in accordance with accounting standards notified under Companies (Accounting Standards) Rules, 2006, as amended and the relevant provisions of the Act (Indian GAAP/Previous GAAP). These are the first Ind AS financial statements of the Company prepared in accordance with Ind AS. Ind AS 101, First-time Adoption of Indian Accounting Standards has been applied.These financial statements have been prepared on a historical cost and accrual basis, except for the following : a)certain financial assets and liabilities and defined benefit plan assets and liabilities, that are measured at fair value.b)Employee defined benefit plans , recognized at the net total of the fair value of plan asset in the present value of the defined benefit obligation.Financial Statements are presented in Rs.which is the functional currency of the company and all values are rounded to the nearest lakhs except when otherwise indicated.

#### 1.Significant accounting policies

# a. Investment in subsidiaries and joint ventures

Subsidiaries are entities that are controlled by the Company. The Company controls an entity when the Company is exposed, or has rights to variable returns from its involvement with the entity and has the ability to affect those returns through its power over the investee. Investments in subsidiaries are accounted at cost less impairment, if any.

A Joint venture is a joint arrangement whereby the parties that have joint control of the arrangement have rights to the net assets of the joint arrangement. Investments in joint ventures are accounted at cost less impairment, if any.

Investments in subsidiary and joint venture are accounted at cost less impairment ,if any, in accordance with Ind AS 27 - Separate financial statements. Refer to note 2.2 for the list of investments.

# b. Property plant and equipment

Freehold Land is carried at historical cost. All other items of property, plant and equipment are states at historical cost less depreciation. Historical cost are stated at cost of acquisition inclusive of all attributable cost of bringing the assets to their working condition, accumulated depreciation and accumulated impairment losses, if any.Subsequent expenditure related to an item of tangible asset are added to its book value only if they increase the future benefits from the existing asset beyond its previously assessed standard of performance. Items of property, plant and equipment that have been retired from active use and are held for disposal are stated at the lower of their net book value and net realisable value and are shown separately in the financial statements. Any expected loss is recognised immediately in the Statement of Profit and Loss. Losses arising from the retirement of, and gains or losses arising from disposal of tangible assets which are carried at cost are recognised in the Statement of Profit and Loss Schedule II to the Companies Act, 2013 prescribes useful lives for property, plant and equipments and allows Companies to use higher/lower useful lives and residual values if such useful lives and residual values can be technically supported and justification for difference is disclosed in the financial statements. Considering the applicability of Schedule II, the management has re-estimated useful life and residual values of all its fixed assets. The management believes that the depreciation rates currently used fairly reflect its estimate of the useful lives and residual values of property, plant and equipment. The Company provides depreciation on all assets (except leasehold land) on straight line basis and the Leasehold land is being amortised on straight line basis over the period of lease. Assets not yet ready for use are recognised as capital work in progress. On transition to Ind AS, the company has elected to continue with the carrying value of all of its property, plant and equipment recognised as at 1 April 2016 measured as per the previous GAAP and use that carrying value as the deemed cost of the property, plant and equipment.

# c. Intangible Assets(Including Capital Work in Progress)

Intangible assets relating to product development are recorded at actual cost incurred on the development of products and are capitalised once the products receive approval from relevant authorities and the same are carried at cost less accumulated amortisation. Intangible assets are amortised on a straight line basis over their estimated useful life of approximately four years, so as to effectively depreciate the assets over the specified useful life. Intangible assets are derecognised on disposal or when no future economic benefits are expected from its use or disposal Gains or losses arising from the retirement or disposal of an intangible asset are determined as the difference between the net disposal proceeds and the carrying amount of the asset and recognised as income or expense in the Statement of Profit and Loss. On transition to Ind AS, the company has elected to derecognise the carrying value of all of its existing intangible assets as at 1st April 2019 measured as per the previous GAAP

# d. Derecognition of Intangible assets

A summary of derecognised Company's Intangible assets is as follows :

Software Website	-	Rs. 7,73,229
Tally Software and Billing Software	-	Rs.65,737
Trade mark and logo	-	Rs.29,075
Product Development	-	Rs.24,00,088

# e. Impairment of non-financial assets

The carrying amount of the non-financial assets are reviewed at each Balance Sheet date if there is any indication of impairment based on internal /external factors. An impairment loss, if any, is recognised in the statement of profit and loss whenever the carrying amount of an asset or a cash generating unit exceeds its recoverable amount. The recoverable amount of the assets (or where applicable, that of the cash generating unit to which the asset belongs) is estimated as the higher of its net selling price and its value in use. After impairment, depreciation / amortisation is provided on the revised carrying amount of the asset over its remaining useful life.A previously recognised impairment loss, if any, is increased or reversed depending on changes in circumstances. However, the carrying value after reversal ,if any, is not increased beyond the carrying value that would have prevailed by charging usual depreciation / amortisation if there were no impairment.

# f. Investments and financial assets

Classification: The company classifies its financial assets in the following measurement categories:

- those to be measured subsequently at fair value (either through other comprehensive income, or through profit or loss), and
- those measured at amortised cost. The classification depends on the entity's business model for managing the
  financial assets and the contractual terms of the cash flows. For assets measured at fair value, gains and losses
  will either be recorded in profit or loss or other comprehensive income. For investments in debt instruments, this
  will depend on the business model in which the investment is held. For investments in equity instruments, this will
  depend on whether the company has made an irrevocable election at the time of initial recognition to account for
  the equity investment at fair value through other comprehensive income. The company reclassifies debt investments
  when and only when its business model for managing those assets changes.

**Measurement**At initial recognition, the company measures a financial asset at its fair value plus, in the case of a financial asset not at fair value through profit or loss, transaction costs that are directly attributable to the acquisition of the financial asset. Transaction costs of financial assets carried at fair value through profit or loss are expensed in profit or loss. Financial assets with embedded derivatives are considered in their entirety when determining whether their cash flows are solely payment of principal and interest.

**Measurement of debt instruments**Subsequent measurement of debt instruments depends on the company's business model for managing the asset and the cash flow characteristics of the asset. There are three measurement categories into which the company classifies its debt instruments: **Amortised cost:** Assets that are held for collection of contractual cash flows where those cash flows represent solely payments of principal and interest are measured at amortised cost. A gain or loss on a debt investment that is subsequently measured at amortised cost and is not part of a hedging relationship is recognised in profit or loss when the asset is derecognised or impaired. Interest income from these financial assets is included in finance income using the effective interest rate method.

• Fair value through other comprehensive income (FVOCI): Assets that are held for collection of contractual cash flows and for selling the financial assets, where the assets' cash flows represent solely payments of

principal and interest, are measured at fair value through other comprehensive income (FVOCI). Movements in the carrying amount are taken through OCI, except for the recognition of impairment gains or losses, interest revenue and foreign exchange gains and losses which are recognised in profit and loss. When the financial asset is derecognised, the cumulative gain or loss previously recognised in OCI is reclassified from equity to profit or loss and recognised in other gains/ (losses). Interest income from these financial assets is included in other income using the effective interest rate method.

**Fair value through profit or loss:** Assets that do not meet the criteria for amortised cost or FVOCI are measured at fair value through profit or loss. A gain or loss on a debt investment that is subsequently measured at fair value through profit or loss and is not part of a hedging relationship is recognised in profit or loss and presented net in the statement of profit and loss within other gains/(losses) in the period in which it arises. Interest income from these financial assets is included in other income.

**Impairment of financial assets** The company assesses on a forward looking basis the expected credit losses associated with its assets carried at amortised cost and FVOCI debt instruments. The impairment methodology applied depends on whether there has been a significant increase in credit risk. For trade receivables only, the company applies the simplified approach permitted by Ind AS 109 Financial Instruments, which requires expected lifetime losses to be recognised from initial recognition of the receivables.

**De-recognition of financial assets**A financial asset is derecognised only when• The company has transferred the rights to receive cash flows from the financial asset or• retains the contractual rights to receive the cash flows of the financial asset, but assumes a contractual obligation to pay the cash flows to one or more recipients.

#### g. Borrowings and other financial liabilities

Borrowings and other financial liabilities if any are initially recognised at fair value (net of transaction costs incurred). Difference between the fair value and the transaction proceeds on initial stage, if any, is recognised as an asset / liability based on the underlying reason for the difference. All financial liabilities , if any, are measured at amortised cost using the effective interest rate method

#### h. Inventories

(a) Traded goods, raw materials and packing materials: At cost or net realisable value, whichever is lower.(b)Process stock: At cost or estimated realisable value, whichever is lower.(c) Finished goods: At cost or net realisable value, whichever is lower and are inclusive of cenvat thereon.

#### i. Revenue Recognition

Revenue from sale of goods is recognised on transfer of all significant risks and rewards of ownership to the buyer. The amounts recognised as sale is exclusive of goods and service tax. Income from conversion job is recognised on its completion and on its acceptance by the customers.

#### j. Other Income

Interest income for all debt instruments , is recognised using the effective interest rate method. The effective interest rate is the rate that exactly discounts estimated future cash receipts through the expected life of the financial asset to the gross carrying amount of a financial asset. When calculating the effective interest rate, the company estimates the expected cash flows by considering all the contractual terms of the financial instrument (for example, prepayment, extension, call and similar options) but does not consider the expected credit losses.Dividend are recognised in profit or loss only when the right to receive payment is established, it is probable that the economic benefits associated with the dividend will flow to the company, and the amount of the dividend can be measured reliably.Management and marketing fees are recognised as and when the services are rendered.

# k. Retirement and Other Employee Benefits

**Gratuity**: The Company has computed its liability towards future payments of gratuity to employees, on actuarial valuation basis which is determined based on project unit credit method and the charge for current year is debited to the Statement of Profit and Loss. Actuarial gains and losses, if any, arising on the measurement of defined benefit obligation is charged/ credited to other comprehensive income. Leave encashment: Liabilities are determined at the end of the year as per the management estimates and policy framed by the company and the charge for the current year is debited to the Statement of Profit and Loss**Presentation and disclosure**: For the purpose of presentation, the allocation between the short term and the long term provisions has been made as determined by a actuary.**Superannuation:** The Company contributes towards superannuation fund, for future payment of retirement benefits to employees. Thecontributions accruing during each year are charged to the Statement of Profit and Loss.**Provident fund:** Employer's contribution to provident fund is charged to the Statement of Profit and Loss.

#### I. Segment Reporting

Operating segments , if any, are reported in a manner consistent with the internal reporting provided to the chief

operating decision maker. The Board of directors has been identified as being the chief operating decision maker. The board of directors of Ador Multi Products Limited assesses the financial performance and position of the group, and makes strategic decisions Refer note 3.33 for narrative on applicability of segment reporting.

#### m. Taxation

Current tax: The income tax expense or credit for the period is the tax payable on the current period's taxable income based on the applicable income tax rate adjusted by changes in deferred tax assets and liabilities attributable to temporary differences and to unused tax losses. The current income tax charge is calculated on the basis of the tax laws enacted or substantively enacted at the end of the reporting period. Deferred Tax : Deferred income tax is provided in full, using the balance sheet approach, on temporary differences arising between the tax bases of assets and liabilities and their carrying amounts in the financial statements. However, deferred tax liabilities are not recognised if they arise from the initial recognition of goodwill. Deferred income tax is also not accounted for if it arises from initial recognition of an asset or liability in a transaction other than a business combination that at the time of the transaction affects neither accounting profit nor taxable profit (tax loss). Deferred income tax is determined using tax rates (and laws) that have been enacted or substantially enacted by the end of the reporting period and are expected to apply when the related deferred income tax asset is realised or the deferred income tax liability is settled. Deferred tax assets are recognised for all deductible temporary differences and unused tax losses only if it is probable that future taxable amounts will be available to utilise those temporary differences and losses. Deferred tax assets and liabilities are offset when there is a legally enforceable right to offset current tax assets and liabilities and when the deferred tax balances relate to the same taxation authority. Current tax assets and tax liabilities are offset where the entity has a legally enforceable right to offset and intends either to settle on a net basis, or to realise the asset and settle the liability simultaneously. Current and deferred tax is recognised in profit or loss, except to the extent that it relates to items recognised in other comprehensive income or directly in equity. In this case, the tax is also recognised in other comprehensive income or directly in equity, respectively.

#### n. Leases

The determination of whether an arrangement is a lease is based on the substance of the arrangement at the inception of the lease. The arrangement is a lease if fulfilment of the arrangement is dependent on the use of a specific asset or assets and the arrangement conveys a right to use the asset or assets, even if that right is not explicitly specified in an arrangement.

#### Company as a lessee

Lease in which a significant portion of the risks and rewards of ownership of an asset are classified as operating leases. Lease Payments is recognised in the statement of profit and loss on a straight - line basis over the lease term.

#### Company as a lessor

Lease in which the Company does not transfer substantially all the risks and rewards of ownership of an asset are classified as operating leases. Assets subject to operating leases are included in fixed assets. Lease Income is recognised in the statement of profit and loss on a straight - line basis over the lease term. Costs, including depreciation, are recognised as an expense in the statement of profit and loss.

#### o. Foreign Currency Transactions

Foreign currency transactions are recorded at the exchange rates prevailing on the date of such transactions. Monetary assets and liabilities as at the Balance Sheet date are translated at the rates of exchange prevailing at the date of the Balance Sheet. Gains and losses arising on account of differences in foreign exchange rates on settlement/ translation of monetary assets and liabilities are recognised in the Statement of Profit and Loss. Nonmonetary foreign currency items are carried at cost.

# p. Provisions and Contingent Liabilities

Provisions are recognised when the company has a present legal or constructive obligation as a result of past events, it is probable that an outflow of resources will be required to settle the obligation and the amount can be reliably estimated. Provisions are not recognised for future operating losses. Provisions are measured at the present value of management's best estimate of the expenditure required to settle the present obligation at the end of the reporting period. The discount rate used to determine the present value is a pre-tax rate that reflects current market assessments of the time value of money and the risks specific to the liability. The increase in the provision due to the passage of time is recognised as interest expense.

Contingent liabilities are disclosed when there is a possible obligation arising from past events, the existence of which will be confirmed only by the occurrence or non occurrence of one or more uncertain future events not wholly within the control of the Company or a present obligation that arises from past events where it is either not probable that an outflow of resources will be required to settle or a reliable estimate of the amount cannot be made.

# q. Earnings per share

Basic earnings per share are calculated by dividing the net profit or loss (excluding other comprehensive income) for the year attributable to equity shareholders by the weighted average number of equity shares outstanding during the year. The weighted average number of equity shares outstanding during the year is adjusted for events such as bonus issue, bonus element in a right issue, shares split and reserve share splits (consolidation of shares) that have changed the number of equity shares outstanding, without a corresponding change in resources. For the purpose of calculating diluted earnings per share, the net profit or loss (excluding other comprehensive income) for the year attributable to equity share holders and the weighted average number of shares outstanding during the year are adjusted for the effects of all dilutive potential equity shares.

# r. Post-sale-client support and warranties

The Company provides its clients with a fixed-period warranty for corrections of errors and support on all its fixedprice, fixed-time frame contracts. Costs associated with such support services are accrued at the time when related revenues are recorded and included in the Statement of Profit and Loss.

# s. Cash flow statement

For the purpose of presentation in the statement of cash flows, cash and cash equivalents includes cash on hand, deposits held at call with financial institutions, other short-term, highly liquid investments with original maturities of three months or less that are readily convertible to known amounts of cash and which are subject to an insignificant risk of changes in value, and bank overdrafts. Bank overdrafts are shown within borrowings in current liabilities in the balance sheet.Cash flows are reported using indirect method, whereby profit before tax is adjusted for the effects of transactions of non-cash nature, any deferrals or accruals of past or future operating cash receipts or payments and item of income or expenses associated with investing or financing cash flows. Cash flows are reported using indirect method, whereby profit before tax is adjusted for the effects of transactions of non-cash nature, any deferrals or accruals of past or future operating cash flows are reported using indirect method, whereby profit before tax is adjusted for the effects of transactions of non-cash nature, any deferrals or accruals of past or future operating cash flows. Cash flows are reported using indirect method, whereby profit before tax is adjusted for the effects of transactions of non-cash nature, any deferrals or accruals of past or future operating cash receipts or payments and item of income or expenses associated with investing cash receipts or payments and item of income or expenses associated with investing cash receipts or payments and item of income or expenses associated with investing cash receipts or payments and item of income or expenses associated with investing cash receipts or payments and item of income or expenses associated with investing or financing cash flows.

#### t. Critical estimates and judgements

The preparation of Financial Statements in conformity with Ind AS which requires management to make estimates, assumptions and exercise judgement in applying the accounting policies that affect the reported amount of assets, liabilities and disclosure of contingent liabilities at the date of financial statements and the reported amounts of income and expenses during the year. The Management believes that these estimates are prudent and reasonable and are based upon the Management's best knowledge of current events and actions. Actual results could differ from these estimates and differences between actual results and estimates are recognised in the periods in which the results are known or materialised. This note provides an overview of the areas that involved a higher degree of judgement or complexity, and of items which are more likely to be materially adjusted due to estimates and assumptions turning out to be different than those originally assessed.

**Defined benefit obligation**The cost of post-employment benefits is determined using actuarial valuations. The actuarial valuation involves making assumptions about discount rates, expected rate of return on assets, future salary increases and mortality rates. Due to the long term nature of these plans such estimates are subject to significant uncertainty.

DescriptionAs at As atDescriptionAs at 01 April 2019Freehold land14,935Factory building1,73,26,142Bore Well2,81,650Lab Equipment6,33,344Plant & Machinery2,12,21,577Electrical Installations2,12,21,577Electrical Installations2,12,21,577Aric Conditioner9,61,475Office equipments8,45,386Furniture & Fixtures38,20,042		Gross Block						
ons 25,92 9,6,33 2,12,32 2,12,32 2,12,32 10,8 4,9 9,6 8,44 38,21 38,21 38,21 5,32 10,8 10,1 10,8 10,1 1					Depreciation	tion		Net Block
2173 216 212 212 212 212 212 212 212 212 318 318 318 318 318 318 318 318 318 318	As at Addit- April ions 2019	Deduc- tions	As at 31 March 2020	As at 01 April 2019	For the D year	Deduc- tions	As at 31 March 2020	as at 31 March 2020
st 2,12 0 0 1 2,12 0 0 0 0 0 0 0 0 0 0 0 0 0 0 0 0 0 0 0			14,935					14,935
str st 2,2,2,2,2,2,2,2,2,2,2,2,2,2,2,2,2,2,2,	142 15,32,677	ı	1,88,58,819	47,87,752	5,49,756	·	53,37,508	1,35,21,311
s tr 2,12 2,12 2,12 2,12 2,12 2,12 2,12 2,1	- 950	ı	2,81,650	90,872	36,142	'	1,27,014	1,54,636
2712 272 272 272 272 272 272 272 272 272	344 44,100	I	6,77,444	5,92,651	8,682	'	6,01,333	76,111
s arts site site site site site site site si	577 44,16,546	41,09,898	2,15,28,225	1,65,15,075	8,61,064 24,67,399	67,399	1,49,08,740	66,19,485
s 10 4 38 8 9 38 8	761 78,100	ı	26,76,861	9,72,691	1,66,076	'	11,38,767	15,38,094
ي م	175 -	'	4,91,175	4,63,703	6,340	•	4,70,043	21,132
ە ە		ı	10,81,013	1,03,278	92,892	,	1,96,170	8,84,843
<u>s</u>	475 -	ı	9,61,475	8,63,246	31,818	'	8,95,064	66,411
	- 386	ı	8,45,386	8,39,842		'	8,39,842	5,544
	042 4,44,323	2,00,400	40,63,965	21,46,201	2,43,626	93,434	22,96,393	17,67,572
Vehicles 3,78,093	- 293	3,00,523	77,570	3,15,055	12,411 2,	2,99,541	27,925	49,645
Factory building WIP	- 1,08,337	·	1,08,337		ı	'		1,08,337
Total 4,96,53,593	593 66,24,083	46,10,821	5,16,66,855	2,76,90,366	20,08,807 28,60,374	60,374	2,68,38,799	2,48,28,056
Intangible assets								
Description	Gross Block				Amortisation	ution		Net Block
01 Ap	As at Addit- April ions 2019	Deduc- tions	As at 31 March 2020	As at 01 April 2019	For the D year	Deduc- tions	As at 31 March 2020	as at 31 March 2020
Software & Logo 8,68,041	041 -	.	8,68,041	8,68,041	1		8,68,041	1
Product development 24,00,088			24,00,088	24,00,088	I	1	24,00,088	I
Total 32,68,129	- 129		32,68,129	32,68,129	I	,	32,68,129	ı

# 72nd Annual Report 2020

Equipment	
and	
Plant	
Property,	
2.1	

1908
assets
Tangible

Description	ษ	Gross Block				Depreciation			Net Blocka
	As at 01 April 2019	Addit- ions	Deduc- tions	As at 31 March 2020	As at 01 April 2019	For the year	Deduc- tions	As at 31 March 2020	as at 31 March 2020
Electrical Installations	1,68,499	.		1,68,499	93,982	19,293	.	1,13,275	55,224
Computers	3,98,846	1,13,978		5,12,824	3,58,061	78,345		4,36,406	76,418
Office equipments	4,87,260	1,25,353		6,12,613	3,04,754	1,29,711		4,34,465	1,78,148
Furniture & Fixtures	9,93,947	·		9,93,947	4,74,898	1,34,374		6,09,272	3,84,675
Total	20,48,552	2,39,331		22,87,883	12,31,695	3,61,723	ŗ	15,93,418	6,94,465
Intangible assets - 1908									

Description	Gre	Gross Block			A	Amortisation			Net Block
	As at	Addit-	Deduc-	As at 31 March	As at	For the Deduc-	Deduc-	As at 31 March	
	2019	8101		2020	2019 2019	ycar	611011	2020	2020
Computer Software	2,59,438	25,000		2,84,438	1,36,790	42,885		1,79,675	1,04,763
Website development	9,27,056			9,27,056	7,45,377	1,81,679		9,27,056	I
Total	11,86,494	25,000		12,11,494	8,82,167	2,24,564	•	11,06,731	1,04,763

# Ador Multiproducts Limited

Т

Т

Т

# 2.2 Investments

Particulars	31-	Mar-20	3-	1-Mar-19
	Quantity (Nos.)	Amount (in Indian Rs.)	Quantity (Nos.)	Amount (in Indian Rs.)
Investment in Unquoted Shares & Bonds				
1. In a Joint venture Company				
a) 1908 E Ventures Pvt Ltd				
i) Equity shares of Rs 10, each	11,04,615	1,10,46,150	4,00,000	40,00,000
ii) Equity shares premium		1,09,53,840		-
ii) 9.5% Unsecured Fully Convertible	16,00,000	1,60,00,000	24,00,000	2,40,00,000
Less: Impairment of Investments in				
1908 E ventures Pvt Ltd.,		10,27,020		(10,547,530)
				(3,834,746)
Sub Total		3,90,27,010		1,36,17,724
b) Anatomicals Ador India Pvt Ltd				
i) Equity shares of Rs 10, each	1,74,000	17,40,000	-	-
Less:Impairment of Investments in				
Anatomicals ador India pvt Itd		-		-
Sub Total		17,40,000		-
2. In Others				
i) National Highways Authority of India				50,00,000
Total Unquoted Investments		4,07,67,010		1,86,17,724
Investment in Quoted Securities				
i. HDFC Mutual Funds	-	-	468	17,12,354
ii. ICICI Prudential Mutual Funds	6,483	1,09,623	6,483	1,48,648
iii. Nippon India Liquid Growth	034	1,65,494	6,076	1,56,632
iv) Canara Equity Shares	330	29,782	330	96,343
v) Canara Robeco Mutual funds	000	-	1,49,985	18,55,989
vi) Nippon e Credit Risk	6,076	1,38,972	1,126	51,12,921
vii) SBI Liquid Funds	281	8,69,636	793	23,13,563
Total Quoted Investments		13,13,507		1,13,96,450
Total non-current investments		4,20,80,517		3,00,14,174
Aggregate amount of quoted investments				
and market value thereof		13,13,507		1,13,96,450
Aggregate amount of unquoted investments		4,07,67,010		3,30,00,000

# Notes:

i) All mutual fund investments are in growth funds.

# 2.3 Inventories

Particulars	As at 31 March 2020	As at 31 March 2019
Raw materials	3,02,43,768	56,93,106
Traded goods	-	-
Work-in-progress	-	61,14,331
Finished goods	91,90,968	1,49,433
Total	3,94,34,736	1,19,56,870

# 2.4 Trade receivables

Particulars	As at 31 March 2020	As at 31 March 2019
Secured, considered good Unsecured, considered good Unsecured, considered doubtful Less : Bad Debts Written Off	2,47,98,221 - -	1,30,86,445 - -
Total	2,47,98,221	1,30,86,445

#### 2.5 Cash and bank balances

Particulars	As at 31 March 2020	As at 31 March 2019
Balances with Banks in Current Accounts Cheques on Hand	1,00,84,415	29,95,800
Cash on Hand	1,90,365	71,969
Total	1,02,74,780	30,67,769

# 2.6 Other Bank Balances

Particulars	As at 31 March 2020	As at 31 March 2019
Fixed deposit with banks	17,20,954	30,07,254
Margin Monies	-	-
Balance with banks in unclaimed dividend accounts	-	-
Total	17,20,954	30,07,254

# Notes:

(a) The deposit maintained by the Company with banks comprise time deposit.

# 2.7 Loans & Deposits

Particulars	As at 31 March 2020	As at 31 March 2019
Unsecured, considered good		
(a) Security deposits		
Deposits with Govt Authorities and Govt Departments	4,48,308	5,17,658
Rent Deposits	86,000	-
Interest Accrued	6,851	-
Deposits -EMD	100,000	100,000
GST Excess Credit	18,31,890	
(b) Other advances		
Loans and advances to employees and others	11,02,000	-
Total	35,75,049	6,17,658

# 2.8 Other current assets

Particulars	As at 31 March 2020	As at 31 March 2019
Advances other than capital advances		
Advance to suppliers	91,35,062	8,91,600
Prepaid expenses	6,63,204	3,22,290
Current portion of deferred notional rent expense	32,456	
Accrued Interest	1,18,232	7,19,750
Balances with statutory/government authorities	14,850	
Total	99,63,804	19,33,640

# 2.9 Current tax assets

Particulars	As at 31 March 2020	As at 31 March 2019
Advance income tax (net of provision for tax)	21,16,125	17,51,853
Total	21,16,125	17,51,853

#### 2.11Equity share capital

(in Indian Rs.)

Particulars	As at 31 March 2020	As at 31 March 2019
Authorised:		
50,00,000 (Previous Year 50,00,000) Equity Shares of Rs. 10 each	5,00,00,000	5,00,00,000
Total Issued Capital 41,56,617 (Previous Year 39,21,117)	5,00,00,000	5,00,00,000
Equity Shares of Rs. 10 each Subscribed and Paid Up: 39,63,633 (Previous Year 37,58,178)	41,566,170	39,211,170
Equity shares of Rs. 10 each (Refer Note No. 1)	39,636,330	37,581,780
Total	39,636,330	37,581,780

#### (i) Reconciliation of number of Equity Shares outstanding at the beginning and at the end of the year:

Particulars	ticulars 2019-20 2018-19		018-19	
	(In Nos.)	(in Indian Rs.)	(In Nos.)	(in Indian Rs.)
Shares outstanding at the beginning of the year	3,758,178	37,581,780	2,864,178	28,641,780
Shares outstanding at the end of the year	3,963,633	39,636,330	3,758,178	37,581,780

#### (ii) Rights, preferences and restrictions

The Company has only one class of shares, referred to as equity shares having a par value of Rs.10/- per share. Each holder of equity share is entitled to one vote per share and dividend as may be declared at the Annual General Meeting.

#### (iii) Details of shares in the Company held by each shareholder holding more than 5% shares:

Name of Shareholder	As at 31 March 2020		As at 31 Mar	ch 2019
Funite Obana	Number of Shares held	%of Holding	Number of Shares held	%of Holding
Equity Shares: JB Advani & Co Private Limited	1,134,544	28.62%	1,134,544	30.19%
DEEP ASHDA LALVANI	298,060	7.52%	200,021	5.32%

 (iv) As on the date of the Balance Sheet:(a) The Company has not issued any equity share as fully paid pursuant to contracts without payment being received in cash.(b) The Company has not issued any fully paid bonus share. (c) The Company also did not buy back any equity share.

 (v) Issue/conversion of equity shares: As on the date of the Balance Sheet, the Company has not issued securities like convertible preference shares, convertible debentures etc., which are convertible in to equity/preference shares.

#### 2.12Other equity

Reserves and surplus	As at31 March 2020	As at31 March 2019
Securities premium	4,70,02,677	4,02,22,662
General reserve	22,02,785	21,48,849
Capital Reserve	81,750	81,750
OCI	89,018	1,85,876
Employee share options (net)	16,38,265	-
Retained earnings	(11,672,734)	(25,272,340)
Share of Profit - Subsidiary	(654,941)	
Total	3,86,86,820	1,73,66,797

#### 2.13Provisions

Particulars	As at 31 March 2020	As at 31 March 2019
<b>Provision for employee benefits</b> Provision for Gratuity Leave Entitlement	22,20,561 7,26,883	21,04,881
Others Warranties		
Total	29,47,444	21,04,881

#### 2.14Deferred tax asset / Liabilities (net)

Particulars	As at 31 March 2020	As at 31 March 2019
Deferred tax Asset		
Deferred tax asset arising on account of (A)		
Opening DTA	82,34,141	-
Timing difference between book depreciation and		
depreciation as per Income Tax Act ,1961	_	-
Preliminary expenses	(68,695)	-
	81,65,446	-
Deferred tax liability arising on account of (B)		
Others	_	
Total	81,65,446	-
Particulars	As at 31 March 2020	As at 31 March 2019
Deferred tax liability		

Deferred tax liability		
Deferred tax asset arising on account of (A)		
Deferred tax liability on account of :		
Opening Balance	44,57,666	44,93,627
Fair Valuation Impact & Others	32,604	65,308
	44,90,270	45,58,935
Deferred tax assets on account of :		
Net Deferred Tax Liability for the year	(3,486,663)	(101,269)
(Includes reversal of old Deferred Tax Liability)	(3,486,663)	(101,269)
Total	10,03,607	44,57,666

#### 2.15Trade payables

Particulars	As at 31 March 2020	As at 31 March 2019
Micro, Small and Medium Enterprises	1,29,952	_
Other than Micro, Small and Medium Enterprises	3,66,39,912	1,38,36,758
Total	3,67,69,864	1,38,36,758

The Trade Payables includes Creditors for Capital Goods, Raw Materials, Consumables, Traded Goods and Other Materials as well as Expenses whether Capital or Revenue in Nature. The Company has not received any information from its vendors regarding their status under Micro, Small and Medium Enterprises Development Act, 2006. Nonetheless, there are no amounts outstanding in respect of such entities categorised under 'MSME' in the books of account.

#### 2.16Bank OD

Particulars	As at 31 March 2020	As at 31 March 2019
Secured-Working Capital Loan from a bank	3,74,47,160	58,74,232
Total	3,74,47,160	58,74,232

### 2.17Provisions

As at 31 March 2019	As at 31 March 2018
4,28,409	7,11,747
22,93,335	22,93,335
1,89,824	_
6,735	-
29,18,303	30,05,082
	4,28,409 22,93,335 1,89,824 6,735

#### 2.180ther current liabilities

As at 31 March 2019	As at 31 March 2018
2,16,92,991	21,70,419
28,37,949	10,01,275
2,45,30,940	31,71,694
	2,16,92,991 28,37,949

#### 3.1 Revenue from operations

Particulars	For the year ended	For the year ended
	31 March 2020	31 March 2021
Sale of Products (Net of Returns)		
Manufactured goods	9,48,68,198	6,06,07,090
Scrap sales	1,84,179	2,00,047
Traded goods	_	2,269
Sale of services		
Job work income	36,59,325	1,19,76,406
Other Service Income	_	_
Total	9,87,11,702	7,27,85,812

#### 3.2 Other income

Particulars	For the year ended 31 March 2020	For the year ended 31 March 2021
Interest Income	4,19,828	4,26,462
9.5% Debenture Income	-	12,68,055
Dividend income	21,164	1,23,509
Sundry Credit Balances Written Back	3,68,172	-
Sundry Receipts	90,701	-
Profit on sale of assets	15,968	_
Finance income on interest free security deposits	29,640	-
Business Support Services	44,69,222	-
Total	54,14,695	18,18,026

#### 3.12Cost of materials consumed

Particulars	For the year ended	For the year ended
	31 March 2020	31 March 2021
Raw material consumed		
Opening stock	1,18,07,437	82,16,152
Add: Purchases	7,72,27,079	5,61,14,797
Less: Closing stock	3,02,43,768	1,18,07,437
Total	5,87,90,748	5,25,23,512

## 3.13Changes in inventories of finished goods, Stock-in-Trade and work-in-progress

Particulars	For the year ended 31 March 2020	For the year endec 31 March 2021
At the beginning of the Year		
Work-in-progress	_	4,390
Finished goods	96,77,356	6,44,701
Stock-in-trade (Adjusted for FMTPL Changes)		-
Sub Total	96,77,356	6,49,091
At the end of the Year		
Work-in-progress		
Finished goods	91,90,968	1,49,433
Stock-in-trade	_	-
Sub Total	91,90,968	1,49,433
Total	4,86,388	4,99,658

#### 3.14Employee benefits expense

Particulars	For the year ended 31 March 2020	For the year ended 31 March 2021
Salaries, allowances and other benefits	1,73,55,786	77,81,578
Contribution to Various Funds	8,29,307	17,53,915
Leave Encashment	3,92,905	-
Expenses on Employee Stock Option	16,38,265	_
Staff welfare	11,08,540	9,20,763
Total	2,13,24,803	1,04,56,256

#### 3.15Contract Manpower Cost

Particulars	For the year ended	For the year ended
	31 March 2020	31 March 2021
Contract Manpower Cost	48,63,873	75,45,584

#### 3.16 Finance cost

Particulars	For the year ended	For the year ended
	31 March 2020	31 March 2021
Interest Costs on Working Capital Loan	36,37,302	6,84,149
Other finance costs	47,521	-
Total	36,84,823	6,84,149

### 3.17 Other expenses

Particulars	For the year ended 31 March 2020	For the year ended 31 March 2019
Rent, rates, insurance and taxes	12,92,703	10,77,141
Administrative Expenses	5,25,481	_
Brand Registration	1,09,108	_
Consumables and stores	8,70,646	10,64,129
Advertisement Expenses	29,94,236	_
Exchange Loss	87,459	_
Power, fuel and utilities	12,12,257	8,84,717
Packing & Forwarding & Postage	6,14,744	6,29,634
Stationery, printing and communication	12,76,482	3,63,649
Repairs to building	-	2,86,560
Repairs to machinery	19,85,172	7,89,035
Security Charges	8,09,300	9,25,201
Leave & licence Fees	14,77,921	_
Labour Charges, Office Maintenance and Others	6,33,552	15,33,004
Professional fees	51,91,894	21,42,668
Amortisation of prepaid rent	31,754	000
AGM Expenses & Corporation Listing fee	8,95,533	9,22,160
Travelling and conveyance	23,37,141	10,27,814
Freight and forwarding	3,44,440	60,765
Sales commission and promotional expenses	35,59,484	1,03,190
Registration fees	1,33,570	000
Payment to auditors	4,02,075	4,10,000
Bank and other charges	78,002	55,975
Website Expenses	2,82,764	-
Testing Charges	1,32,336	-
General expenses	30,61,350	24,478
Bad Debts Written Off	4,98,522	-
Provision for Sales Tax Demand		22,93,335
Total	3,08,37,926	1,45,93,455

#### Auditors' remuneration (excluding taxes)

Particulars	For the year ended 31 March 2020	For the year ended 31 March 2019
Statutory audit	4,02,075	2,15,000
Taxation	-	-
Other services	_	-
Total	4,02,075	2,15,000

#### 3.18 Other comprehensive income

Particulars	For the year ended 31 March 2020	For the year ended 31 March 2019
Items that will not be reclassified to profit or loss Increase in Value of Investments	(41,586)	2,51,184
Actuarial gains / (losses) on defined benefit obligations	-	_
Tax Impact on the same	(32,604)	(65,308)
Total	(74,190)	1,85,876

#### 3.21Fair value measurements Financial instruments by category:

Particulars		31-Mar-20			31-Mar-19	
	FVTPL	Amortised	FVOCI	FVTPL	Amortised	
		cost			cost	FVOCI
Financial Assets -						
Non-current						
Non-current Investments*	2,34,53,503	1,60,00,000		1,53,96,450	2,90,00,000	
Loans	-	-		-	-	
Financial Assets - Current						
Investments	-	-				
Trade receivables		2,47,98,221			1,30,86,445	
Cash and cash equivalents		1,90,365		-	71,969	
Bank balances other than cash						
and cash equivalents		17,20,954			30,07,254	
Loans		35,75,049		-	6,17,658	
Financial Liabilities - Current					-	
Trade payables		3,67,69,864			1,38,36,758	
Other financial liabilities		3,74,47,160		-	58,74,232	

#### I. Fair value hierarchy

The fair values of the financial assets and liabilities are included at the amount that would be received to sell an asset or paid to transfer a liability in an orderly transaction between market participants at the measurement date. This section explains the judgements and estimates made in determining the fair values of the financial instruments that are (a) recognised and measured at fair value and (b) measured at amortised cost and for which fair values are disclosed in the financial statements. To provide an indication about the reliability of the inputs used in determining fair value, the group has classified its financial instruments into the three levels prescribed under the accounting standard. An explanation of each level follows underneath the table.

Level 1: Level 1 hierarchy includes financial instruments measured using quoted prices. For example, listed equity instruments that have quoted market price.

**Level 2**: The fair value of financial instruments that are not traded in an active market (for example, traded bonds, over-the- counter derivatives) is determined using valuation techniques which maximise the use of observable market data and rely as little as possible on entity-specific estimates. If all significant inputs required to fair value an instrument are observable, the instrument is included in level 2.

**Level 3:** If one or more of the significant inputs is not based on observable market data, the instrument is included in level 3. This is the case for unlisted equity securities, contingent consideration and indemnification asset included in level 3.

# II. Financial assets and liabilities measured at fair value Fair value hirarchy - recurring fair value measurement:

Particulars	31	-Mar-20	31-Mar-19		
	Level 1	Level 2	Level 1	Level 2	
Financial Assets - Non-current Investments	1,313,507	23,739,990	11,396,450	4,000,000	
Financial Assets - Current Investments	-	-	-	-	

#### Note:

During the periods mentioned above, there have been no transfers amongst the levels of hierarchy.

The carrying amounts of trade receivables, cash and bank balances, other bank balances, non-current loans, current loans, trade payables and other current financial liabilities are considered to be approximately equal to the fair value.

#### 3.22 Financial risk management

The Company's principal financial liabilities comprise deposits, trade and other payables. The main purpose of these financial liabilities is to finance the Company's operations. The Company's principal financial assets include current loans, trade and other receivables, and cash and cash equivalents that derive directly from its operations. The Company also holds FVTPL investments in mutual funds. The Company is exposed to credit risk, market risk and liquidity risk. The Company's senior management oversees the management of these risks.

#### A Credit risk

The company is exposed to credit risk from its operating activities (primarily for trade receivables) and from its financing activities (deposits with banks and other financial instruments).

#### Credit risk management

To manage credit risk, the Company follows a policy of providing 30-180 days credit to the domestic customers basis the nature of customers. The credit limit policy is established considering the current economic trends of the industry in which the company is operating. However, the trade receivables are monitored on a periodic basis for assessing any significant risk of non-recoverability of dues and provision is created accordingly.

Bank balances are held with only high rated banks and majority of other security deposits are placed majorly with government agencies/public sector undertakings.

#### Age of receivables that are past due:

Particulars	As at31 March 2020	As at 31 March 2019
Upto 30 days	1,75,95,634	1,12,53,980
30-60 days 60-90 days More than 90 days	37,33,846 3,83,901 30,84,840	8,11,068 5,20,586 5,00,811
Total	2,47,98,221	1,30,86,445
Expected credit loss	-	-

#### B Liquidity risk

Liquidity risk is defined as the risk that the Company will not be able to settle or meet its obligations on time or at a reasonable price. For the Company, liquidity risk arises from obligations on account of financial liabilities – trade payables and other financial liabilities.

#### Liquidity risk management

The Company's management is responsible for liquidity and funding as well as settlement management. In addition, processes and policies related to such risks are overseen by senior management. Management monitors the Company's net liquidity position through rolling forecasts on the basis of expected cash flows.

#### Maturities of non - derivative financial liabilities

As at 31 March 2020			
Particulars	Within 6 months	6 months to 1 year	Tota
Financial Liabilities - Current			
Trade payables Other financial liabilities	3,50,19,302 1,35,30,337	17,50,562 1,10,00,603	3.67,69,864 2,45.30,940
Total	4,85,49,639	1,27,51,165	6,13,00,804
As at 31 March 2019 Particulars Financial Liabilities - Current	Within 6 months	6 months to 1 year	Tota
Trade payables	1,24,83,197	13,53,561	1,38,36,758
	23,78,771	7,92,924	31,71,695
Other financial liabilities	20,70,771	,,,,,,,,,,,,,,,,,,,,,,,,,,,,,,,,,,,,,,,	

#### C Market risk

#### (i) Foreign currency risk

The Company is exposed to foreign exchange risk on their receivables, payables which are held in USD, GBP and AU\$ The fluctuation in the exchange rate of INR relative to USD, GBP and AU\$ may have a material impact on the company's assets and liabilities.

#### Foreign currency risk management

In respect of the foreign currency transactions, the company does not hedge the exposures since the management believes that the same is insignificant in nature and also it will be offset to some extent by the corresponding receivables and payables.

The company's exposure to foreign currency risk at the end of reporting period are as under:

		_
(in	Indian	Re)

In Indian Rupees

Particulars	3	1-Mar-20		31	I-Mar-19	
	USD	GBP	AU\$	USD	GBP	AU\$
Financial liabilities Trade payables in Rs.	_	57.904	_	-	57,904	-
Net exposure to foreign currency		07,004			07,004	
risk (liabilities) in Rs.	-	57,904	-	-	57,904	

#### Sensitivity to foreign currency risk

The following table demonstrates the sensitivity in USD, EUR and SEK with all other variables held constant. The below impact on the Company's profit before tax is based on changes in the fair value of unhedged foreign currency monetary assets and liabilities at balance sheet date:

				naian napees
Currencies	31-	31-Mar-20		Mar-19
	Increase. by 5%	Decrease by 5%	Increase by 5%	Decrease by 5%
USD	-	-	-	-
GBP	(2,895.20)	2,895.20	(2,895.20)	2,895.20
AU\$	-	-	-`	-

#### (ii) Price Risk

The company is exposed to price risk from its investment in mutual fund classified in the balance sheet at fair value through profit and loss.

To manage its price risk arising from the investment, the Company has invested in the mutual fund after considering the risk and return profile of the mutual funds i.e. the debt profile of the mutual fund indicates that the debt has been given to creditworthy banks and other institutional parties and equity investment is made after considering the performance of the stock.. However, the entity being risk averse has opted to invest its substantial funds in debt oriented mutual funds.

31-Mar-20	31-Mar-19
-	-
	31-Mar-20 - -

#### 3.23 Capital Management

#### **Risk management**

The company's objectives when managing capital are to

Safeguard their ability to continue as a going concern, so that they can continue to provide returns for shareholders and benefits for other stakeholders, and

Maintain an optimal capital structure to reduce the cost of capital.

Apart from trade payables and other current liabilities, there is no debt on the company. Therefore, the company manages its capital and return to shareholders by adequately investing in mutual funds and adjusting the amount of dividend paid to the shareholders.

#### Dividends

(in Indian Rs.)

	31 March 2020	31 March 2019
a. Equity dividend		
Final dividend for the year ended 31 March 2020 per fully paid share	-	-

#### 3.24 Investments in subsidiaries, associates and joint ventures:

Sr. No	Subsidiary / associate / joint venture	Name of the Subsidiary /associate / joint venture	Principal place of business and country of in corporation	Proportion of ownership interest 31 March 2020	Proportion of ownership interest 31 March 2019	Method of accounting
1	Joint Venture	1908 E Ventures Private Limited	India	61%	38%	Fair Value
2	Joint Venture	Anatomicals Ador India Pvt Ltd	India	58%	-	Fair Value

# As on the date of transition the company has measured the investments at deemed cost i.e. previous GAAP carrying amounts

(i) As per audited statement made available to the Company, details of financials of 1908 E Ventures Private Limited. are as under:

Particulars	As at	As at 31.03.2020		31.03.2019
	Total	61% Share	Total	38% Share
Assets	25,733,283	1,57,55,853	3,07,93,672	1,17,03,058
External liabilities*	23,420,702	1,43,39,917	5,81,12,038	2,20,85,335
Net assets	2,312,581	14,15,936	(2,73,18,366)	(1,03,82,277)
Share capital	18,041,150	1,10,46,150	1,05,25,000	40,00,000
Accumulated losses Conversion rate	(57,152,023)	(3,49,92,770)	(3,78,43,366)	(1,43,82,277)

Particulars		ear Ended 8.2020		Year Ended .03.2019
	Total	61% Share	Total	38% Share
Revenue	2,25,71,617	1,38,20,043	1,35,99,047	51,68,284
Expenses	4,99,91,378	3,06,08,484	3,18,03,135	1,20,86,702
Losses	(2,74,19,761)	(1,67,88,442)	(1,82,04,088)	(69,18,418)
Average exchange rate			-	-

(ii) As per audited statement made available to the Company, details of financials of Anatomicals Ador India Pvt Ltd. are as under:

Particulars	As at 31.03.2020		As at 31	.03.2019
	Total	58% Share	Total	100% Share
Assets	-	-	-	-
External liabilities*	-	-	-	-
Net assets	-	-		
Share capital	3,000,000	1,740,000	-	-
Accumulated losses	-	-	-	-
Conversion rate	-	-		

Particulars		ear Ended .2020		Year Ended
	Total	100% Share	Total	100% Share
Revenue	-	-	-	-
Expenses	2,54,655	1,47,700	-	-
Losses Average exchange rate	(2,54,655)	(1,47,700)	-	-

Notes: (a) \*External liabilities are liabilities payable to other than the venture companies. (b) MYR-Malaysian Ringgits

#### 3.25 Contingent liabilities, Capital and other commitments

(in Indian Rs.)

Particulars	31 March 2020	31 March 2019
Guarantees (Bank and Corporate)	-	-
Disputed excise duty demand under appeal	-	-
Disputed service tax demands under appeal	-	-
Disputed income tax demands under appea	-	-

#### 3.26 Employee benefits

As per Indian Accounting Standard-19 'Employee Benefits', the disclosure of Employee benefits as defined in the Standard are given below:

#### Brief description of the plans:

The Company has various schemes for employee benefits such as provident fund, gratuity and superannuation. In case of funded schemes, the funds are administered through trustees/ appropriate authorities. The Company's defined contribution plans are superannuation and provident fund as the Company has no further obligation beyond making the contributions. The Company's defined benefit plans consists of gratuity. The employees of the Company are entitled to compensated absences as per the Company's policy.

#### (a) Defined Contribution Plan:

- (i) Superannuation fund
- (ii) Provident fund

During the year, the company has recognised the following amounts in the Statement of profit and loss\*: Contribution to Defined Contribution Plan, recognized as expense for the year are as under:

Indian	Rs.)
	Indian

Particulars	31 March 2020	31 March 2019
Employer's Contribution to Superannuation	1,94,293	2,13,911
Employer's contribution to provident fund	3,87,490	3,87,362
Total	5,81,783	6,01,273

\* included in Note 28- 'Employee benefits expense'

#### (b) Defined Benefit Plan :

#### (1) Contribution to Gratuity fund (funded scheme)

In accordance with Indian Accounting Standard 19, actuarial valuation was done in respect of the aforesaid defined benefit plan of gratuity based on the following assumptions:-

	Particulars	31 March 2020	31 March 2019
(i)	Actuarial assumptions		
	Discount rate (per annum)	6.20%	7.55%
	Salary escalation rate	20.00%	20.00%
	Mortality rate (% of IALM 2012-14)	100%	100%
	Attrition rate		
	21 years to 44 years	14.00%	14.00%
	45-59 years	14.00%	14.00%
	Retirement age		
		60 years	60 years
(ii)	Assets information:		
	Government of India securities	0.00%	0.00%
	State Government securities	0.00%	0.00%
	High quality corporate bonds	0.00%	0.00%
	Equity shares of listed companies	0.00%	0.00%
	Special Deposit Scheme	0.00%	0.00%
	Bank balance	0.00%	0.00%
	Other Investments	0.00%	0.00%
	Total Investments	0.00%	0.00%
(iii	Changes in the present value of defined benefit obligation		
	Present value of obligation at the beginning of the year	21 04 991	11 21 621
	Interest cost	21,04,881	11,31,621 72,762
	Service cost	1,31,691 2,25,234	3,28,031
	Actuarial (gain) /loss	(1,46,982)	6,41,698
	Benefits paid	(3,90,840)	(69,231)
	Present Value of obligation at the end of the year	19,23,984	21,04,881
	Present value of obligation at the end of the year	19,23,904	21,04,001
(iv	Changes in the Fair value of Plan Assets		
	Fair value of plan assets at beginning of the year	-	-
	Expected return on plan assets	-	-
	Actuarial (gain) /loss	-	-
	Benefits paid	(3,90,840)	(69,231)
	Fair Value of Plan Assets at the end of the year	(3,90,840)	(69,231)

(v) Assets and liabilities recognised in the balance sheet Present value of the defined benefit obligation at the end of the year	19,23,984	21,04,881
Less: Fair value of plan assets at the end of the year Net liability recognised	19,23,984	21,04,881

# Expenses recognised in the Statement of Profit and Loss

(vi) Particulars	31 March 2020	31 March 2019
Current Service Cost	2,25,234	2,09,598
Past Service Cost Interest cost	- 1,31,691	1,18,433 72,762
Net gratuity cost recognised in the current year Included in note 28 'Employee benefits expense' Expenses recognised in the Statement of other comprehensive income	3,56,925	4,00,793
(vi)Particulars	31 March 2020	31 March 2019
Actuarial (gain)/loss recognised in the current year	(1,46,982)	6,41,698
Net gratuity cost recognised in the current year Included in note 28 'Employee benefits expense'	(1,46,982)	6,41,698
- Contribution to Funds		

#### (vii)Senstivity Analysis:

Significant actuarial assumptions for the determination of the defined benefit obligation are discount rate, expected salary increase, attrition rate and mortality. The senstivity analysis below have been determined based on reasonably possible changes of the assumptions occuring at the end of the reporting period, while holding all other assumptions constant. The results of the senstivity analysis is given below:

Particulars	31 March 2020	31 March 2019
Defined Benefit Obligation (Base)	19,23,984	21,04,881

Particulars	31 March 2020		31 March 2019	
	Decrease	Increase	Decrease	Increase
Discount Rate (- / + 1%)	1,864,670	1,979,946	2,237,299	1,989,015
(% change compared to base due to sensitivity)	-3.78%	3.56%	6.29%	-5.50%
Salary Growth Rate (- / + 1%)	1,987,762	1,871,064	2,013,047	2,202,136
(% change compared to base due to sensitivity)	4.06%	-3.37%	-4.36%	4.62%
Attrition Rate (- / + 50%)	-	-	-	-
(% change compared to base due to sensitivity)	0.0%	0.0%	0.0%	0.0%
Mortality Rate (- / + 10%)	-	-	-	-
(% change compared to base due to sensitivity)	0.0%	0.0%	0.0%	0.0%

Please note that the sensitivity analysis presented above may not be representative of the actual change in the defined benefit obligation as it is unlikely that the change in assumptions would occur in isolation of one another as

some of the assumptions may be correlated. There is no change in the method of valuation for the prior period.

#### 3.27 Related Party Disclosure:

As per Ind AS 24 "Related party Disclosures", disclosure of transactions with the related parties as defined in the Accounting Standard are given below:

#### (I) Names of related parties and description of relationship with the Company

	(i) Associate companies:	J B Advani and Company Private Limited Ador Welding Limited Ador Welding Academy Private Limited Ador Powertron Limited Ador Fontech Limited Ador Green Energy Private Limited 1908 E ventures Pvt Ltd Anatomicals Ador India Pvt Ltd
(ii)	<b>Related personnel:</b> (by virtue of shareholding in associate companies)	-
	(iii) Joint venture: (iv) Wholly owned subsidiary: (v) Key management personnel:	1908 E ventures Pvt Ltd & Anatomicals Ador India Pvt Ltd - Mr. Deep A Lalvani - Chairman Mr. N S Marshall - Independent director Mr. Gaurav Lalwani - Independent director Mr. Sandeep Ahuja - Independent director Ms. Tanya Halina Advani - Director Ms. Tina Ratan - Director Ms. Pinki Sharma - Company secretary

(vi) Relatives of key management personnel:

#### (II) Transactions with related parties during the year:

Relationship / Description of the nature Value of the name of the related party of transactions transactions 31-Mar-20 31-Mar-19 (a) Associate companies J B Advani & Co. Private Limited Re-imbusment of Expenses 959 38.478 Sales of traded goods -Ador Welding Limited Purchase of traded goods Re-imbusment of Expenses Ador Fontech Limited Re-imbusment of Expenses 1908 E Ventures Pvt ltd Sale of manufacturing and traded goods 18.06.819 12.19.142 Freight Charges 22,162 Re-imbusment of Expenses 39,460 Advance paid for Purchases 1.97.00.000 Share Capital - Investement 70,46,150 Share Premium -10,9,53,840 Interest Income 3,91,232 Debentures Intrest 9.5% 27,20,638 12,68,055 3D Future Technologies Pvt. Ltd. Sale of Manufacturing products 1,05,262 2,37,797 Reimbuse of Exps Anatomicals Ador India Pvt Ltd Investement 17,40,000 Advance Received 3,02,788 Advance Pd 50,000 (b) Related personnel (c) Relatives of key management personnel

(in Indian Rs.)

#### III) Balances of related parties

Particulars	31-Mar-20	31-Mar-19
J B Advani & Co. Private Limited	-	-
Ador Welding Limited - Creditors	32,976	32,976
1908 E-Ventures Pvt ltd - Advance	60,00,010	-
1908 E-Ventures Pvt Itd	3,94,715	7,35,988
1908 E-Ventures Pvt Itd	3,52,109	
Anatonicals Ador India Pvt Itd	2,52,788	
3D Future Technologies Pvt. Ltd.	51,984	1,04,430
-		

(IV)Maximum balance during the year (reckoned as at end of each month)

Particulars	31-	31-Mar-20		lar-19
	Dr.	Cr.	Dr.	Cr.
Ador Welding Limited	-	32,976	-	32,976
1908 E Ventures Pvt Itd - Advance	-	6,0,00,010	-	-
1908 E Ventures Pvt Itd	-	2,677	-	-
1908 E Ventures Pvt Itd	3,97,392	-	7,35,988	-
1908 E Ventures Pvt Itd -Interest		3,52,109	-	-
Anatonicals Ador India Pvt Itd		50,000	-	-
3D Future Technologies Pvt. Ltd.	-	51,984	1,04,430	-

#### (V) Key Management Personnel (KMP) compensation:

	(	in inulan hs.)
Particulars	31 March 2020	31-Mar-19
Remuneration to Director Remuneration to Company secretary Old Company Secretary Left Service	17,13,800 1,00,945 2,88,267	2,63,750

Note: Since the provision for gratuity and leave absences are determined for the company as a whole, it is not possible to identify the amount for KMPs separately.

#### 3.28Earnings per share

Particulars	For the year ended 31 March 2020	For the year ended 31 March 2019
Net Profit / (loss) after tax for the year (in Rs.)	(2,85,99,970)	(1,34,36,753)
Profit / loss attributable to equity		
share holders (in Rs.)	(2,85,99,970)	(1,34,36,753)
Weighted Average Number of equity shares outstanding		
during the year	37,87,930	32,13,482
Basic and Diluted Earnings Per Share (Rs.)	(7.55)	(4.18)
Face Value per Share (Rs.)	10.00	10.00

**Note**: The Company does not have any outstanding dilutive potential equity shares as at March 31, 2020. Consequently, basic and diluted earnings per share of the Company remain the same.

(in Indian Rs.)

(in Indian Rs.)

#### 3.29 Contractual liabilities

All contractual liabilities connected with business operations of the Company have been appropriately provided for.

#### 3.31 **Realisations**

In the opinion of the Board and to the best of its knowledge and belief, the value on realisation of current assets, loans and advances, will in the ordinary course of business be not less than the amounts at which they are stated in the Balance Sheet.

#### 3.32 Transfer pricing

The Management is of the opinion that its transactions are at arm's length so that the aforesaid legislation will not have any impact on the financial statements, particularly on the amount of tax expense and that of provision for tax.

3.33 Segment Reporting As per para 12 of Ind AS 108 two or more operating segments may be aggregated into a single operating system if aggregation is consistent with the core principle of this Ind AS, the segments have similar economic characteristics, and the segments are similar in each of the following respects:a)the nature of the products and servicesb) the nature of the production processc) the type or class of customers for their products and servicesd)the methods used to distribute their products or provide their servicese)if applicable, the nature of their regulatory environmentFurther, the Company views the business in toto and not as segments and hence Segment reporting is not applicable.

As per our report of even date PRAVEEN & MADAN Chartered Accountants (formerly SRINIVAS & SUBBALAKSHMI) Firm Reg.No. 011350S

PRAVEEN KUMAR NAGARAJAN Partner [Membership No.225884]

Mumbai : 29th June. 2020

For and on behalf of the Board of Directors DEEP A. LALVANI Chairman DIN No.0177100

TANYA H ADVANI Director DIN: 08586636

**PINKI SHARMA** Company Secretary [Membership No. 45279]

Mumbai: 29th June, 2020

# 'Green Initiative' – A Corporate Governance Measure Service of Documents through e-mode

## Dear Shareholder(s)

The Ministry of Corporate Affairs (MCA) has taken up "Green Initiative Measure" as part of Corporate Governance by allowing paperless compliance by Companies vide Circular No. 17/2011 dated 21/4/2011 stating that the Company would have complied with Section 20 of the Companies Act, 2013, if service of documents are made through electronic mode. In such case, the Company is required to obtain e-mail addresses of its Member(s) for sending Notices/Documents/Financial Reports through e-mail by giving an advance opportunity to every Shareholder to register his/her e-mail address and changes thereon, if any, from time to time.

To take part in the same, we propose to send documents like Notice convening the General Meetings, Financial Statements, Annual Reports etc. in electronic form to the e-mail address of the Members available/registered with the Company.

As you are one of the Shareholder(s), you are requested to participate in this 'Green Initiative', by providing your e-mail address and other details mentioned herein below:

Name of the Company	Ador Multiproducts Limited
Name of the Shareholder(s)	
Folio ( If shares are held in physical form)	
E-mail address to which Documents/Notices can be served electronically(Only for shareholders holding shares in physical form).	
PAN Card (Copy/scanned document to be attached)	

## Signature of the Shareholder(s)

The above information duly filled to be sent to:

Canbank Computer Services Limited

J.P. Royale, 1st Floor, 218, 2nd Main, Sampige Road (Near 14th Cross), Malleswaram **Bangalore 560 003.** Tel Nos. (080) 23469661 - 665 Fax No. (080) 23469667

or e-mail to the following Id's:

a. Registrar and Transfer Agent: canbankrta@ccsl.co.in ; naidu@ccsl.co.in ; b. Company: amplblr@yahoo.co.in

The Shareholder(s) holding shares in electronic form are requested to update their e-mail id's with the Depository Participant, where de-mat accounts are held.