
OCTOBER 1977 / \$1.00

AM RADIO ON S













Amateur Radio **VHF/FM**

Citizens Band
CLASS D

Proposed bands for tomorrow?

13950-14400 kHz

160-190 kHz

20700-21200 kHz



Drake FS-4 Solid State Synthesizer shown with Drake R-4C, MS-4 and T-4XC







Drake is ready for 1979 TODAY!

- NEW and EXPANDED amateur bands will be proposed at the 1979 World Administrative Radio Conference!
- If you have the Drake 4-Line, you are ready NOW for any of these hf frequencies by using either the Drake FS-4 solid state general coverage synthesizer or Drake selectable range crystals.
- Drake 4-Line equipment is designed for you to use — without fear of obsolescence — year after year after year.

Drake 4-Line gear is already designed to give you coverage of any of the proposed new amateur band expansions in the hf range.

You can have them all, and everything in between, with the Drake FS-4 solid state synthesizer. It's ready to go with the R-4 series/T-4X series without modification. You can transceive as is or run split frequency with the Drake 1524 adapter.

You can adapt the Drake SPR-4 solid state receiver to use with the FS-4 by ordering interface kit 1523. The SPR-4 receiver will even cover the proposed new 1600 meter band at 160 kHz. If you do not wish to use the FS-4, you may select any of the specific new ranges with front panel selectable range crystals. There are 15 extra ranges on the R-4C, and four on the T-4XC.

Also consider the Drake L-4B linear amplifier — full power 2 kW PEP, ssb and 1000 W-dc cw, full rated for RTTY, offering full operator convenience with front panel by-pass switch and built-in precision high power wattmeter.

R. L. DRAKE COMPANY



Will your gear still score in 1979?

540 Richard Street, Miamisburg, Ohio 45342 • Phone (513) 866-2421 • Telex 288-017

*YAESU, DRAKE, ICOM, CDE, HYGAIN, CUSHCRAFT, NPC, TPL, TRISTAO, NEWTRONICS, DENTRON, REGENCY, ROHN, WILSON, TEN-TEC, MCM & MFJ





KENWOOD TS-520S SSB transceiver

NEW TS-520S features: • 160 thru 10 meter coverage • Optional DG-5 digital frequency display (on top of unit) • New speech processor with audio compression amplifier • Built-in AC power supply (DC-DC converter, optional) • RF attenuator, front panel activated . Provision for separate receive antenna . Provision on back for phone-patch.

649.00 list price. Call for quote.

KENWOOD TR-7500 2m FM transceiver

The NEW TR-7500 has the features you need! Check these: • PLL synthesized • 100 channels (88 pre-programmed, 12 extra diode programmable) • Single knob channel selection • 2-DIGIT LED frequency display • Powered tone pad connection • Helical resonators • 10 watts HI output, 1 watt LOW output. Available very soon! Call us for quote.

Price to be announced...



KENWOOD TS-600 6m transceiver

Full 4 MHz coverage • Modes: SSB, FM, CW, AM • Repeater activation • 11 fixed channels (crystals optional) • Built-in AC/DC operation • Noise blanker • Amplified-type AGC circuit • Fully equipped RF w/dual-gate MOS FET.

649.00 list price. Call for quote.



KENWOOD TS-820S transceiver

Features: • Factory installed digital readout • 160 thru 10 meters • 200 watts PEP • Integral IF shift • Noise blanker • VOX PLL • DRS dial • IF out, RTTY, XVTR capabilities • RF speech processor

1048.00 list price. Call for quote.



Features: • Solid-state construction • 2 watts HI, 0.4 watts LOW output • 12 fixed channels (6 supplied) • ¼ wave telescoping antenna • Rechargeable Ni batteries • Lighted channel indicators • Hand-held microphone.

229.95 list price. Call for quote.


Remember, you can call TOLL-FREE: 1-800-633-3410 in U.S.A. or call 1-800-292-8668 in Alabama for our low price quote, Hours: 9:00 AM til 5:30 PM, Monday thru Friday.





MAIL ORDERS; P.O. BOX 11347 BIRMINGHAM, AL 35202 • STREET ADDRESS: 3521 10TH AVENUE NORTH BIRMINGHAM. ALABAMA 35234

THIS MONTHS



HORIZONS

Amateur FM — CB Class-D

The Amateur Radio Service and the Citizens Radio Service were formed for two distinct and different purposes, yet they can complement each other — perhaps because of that difference in purpose. Active Amateur and CBer Sundstrom takes a binocular view of the two, and tells it as he sees it. Learn why you should choose both, not one or the other.

The Vox Box

Many older transmitters and transceivers have push-to-talk circuits, but no built-in voice-operated transmit/receive circuits. For less than five dollars you can build this vox circuit and add it to either a transmitter or transceiver, bringing your station up to date and making two-way operation as easy and natural as talking.

CQ Hospital

You've probably worked amateurs who operate from a hospital bed. In the past, such operation meant using a rather large equipment setup. Hospital personnel sometimes objected

to the clutter, but operation was permitted anyway. Things have changed today. Recently some amateur and CB operators have found increasing resistance to radio operation from hospitals — and for very good reasons, as this article points out. In fact, many hospitals ban radio operations outright.

How To Be DX

Like to experience the thrill of having a pileup on frequency calling you? How about a low-budget DXpedition — without even leaving your living room? It's easy, and W4NXD tells you how it happened to him. Problem is, it's usually a one-shot deal.

Improving Audio

Older fm transceivers may suffer from weak and distorted receiver audio output. Ian MacFarlane shows how the versatile LM380N integrated circuit can be used to cure the problem and provide lots of pleasant audio for even noisy environments.

Advice From Me To You

The first solo performance in any field of endeavor is always nerve-racking. The fear of making mistakes makes you so nervous that you make mistakes; WB9OJA knows because she has been there. As an old-timer of two and one half years on the air, she is qualified to offer advice and reassurance about your first trip through the ham bands. Get a firm grip on your resolve, tighten up your courage, and go.

They Always Came Back

The station you called always answered, the transmitter always worked, the antenna was just the right length, and the static was never too bad. What we would give today for a dream station like that. W7ZC tells about a lad who had it all. It makes you wonder if, in this modern world, we haven't lost some irretrievable thing.

Questions And Answers

This second part of the licensestudy series covers such subjects as the term of your license, what the limitations of your antenna might be, and who is responsible for what. W1SL also shows what the activity of the sun has to do with propagation and working DX.

Dummy Loads

It isn't necessary to put a signal on the air to tune up your transmitter. Use a dummy load as a substitute for your antenna, keeping your rig — and the FCC — happy. If you can't afford a commercial dummy load, try building one with a paint can, a handful of resistors, and some old-fashioned ingenuity.

HAM RADIO HORIZONS October 1977, Volume 1, No. 8. Published monthly by Communications Technology, Inc., Greenville, New Hampshire 03048. One-year subscription rate, \$10.00; three-year subscription rate, \$24.00. Second-class postage paid at Greenville, New Hampshire 03048 and additional offices.

This NEW MFJ Super Antenna Tuner . . .

matches everything from 160 thru 10 Meters: dipoles, inverted vees, random wires, verticals, mobile whips, beams, balance lines, coax lines. Up to 200 watts RF <u>OUTPUT</u>. Built-in balun, too!



With the NEW MFJ Super Antenna Tuner you can run your full transceiver power output - up to 200 watts RF power output - and match your transmitter to any feedline from 160 thru 10 Meters whether you have coax cable, balance line, or random wire

You can tune out the SWR on your dipole, inverted vee, random wire, vertical, mobile whip, beam, quad, or whatever you have.

You can even operate all bands with just one existing antenna. No need to put up separate antennas for each band.

Increase the usable bandwidth of your mobile whip by tuning out the SWR from inside your car. Works great with all solid state rigs (like the Atlas) and with all tube type rigs.

It travels well, too. Its ultra compact size 5x2x6 inches fits easily in a small corner of your suitcase.

The secret of this tiny, powerful tuner is a wide range 12 position variable inductor made from two stacked toroid cores and high quality capacitors manufactured especially for MFJ. For balanced lines a 1:4 (unbalanced to balanced) balun is built-in. Made in U.S.A. by MFJ Enterprises.

This beautiful little tuner is housed in a deluxe eggshell white Ten-Tec enclosure with walnut grain sides.

S0-239 coax connectors are provided for transmitter input and coax fed antennas. Quality five way binding posts are used for the balance line inputs (2), random wire input (1), and ground (1).

Try it - no obligation. If not delighted, return

it within 30 days for a refund (less shipping). This tuner is unconditionally guaranteed for one year.

To order, simply call us toll-free 800-647-8660 and charge it on your BankAmericard or Master Charge or mail us an order with a check or money order for \$69.95 plus \$2.00 shipping/handling for the MFJ-16010ST Super Antenna Tuner.

Don't wait any longer to tune out that SWR and enjoy solid QSO's. Order today.



This NEW MFJ Deluxe Keyer at \$69.95

gives you more features per dollar than any other keyer available.





Based on the Curtis 8043 IC keyer-on-a-chip, the new MFJ Deluxe Keyer gives you more features per dollar than any other keyer available.

Sends iambic, automatic, semi-automatic, manual. Use squeeze, single lever or straight key.

lambic squeeze key operation with dot and dash insertion lets you form characters with minimal wrist movement for comfortable, fatique free sending.

Semi-automatic "bug" operation provides automatic dots and manual dashes. Use a manual straight key to safely key your transmitter or to improve your fist.

Dot memory, self-completing dots and dashes, jam-proof spacing and instant start for accurate and precise CW.

Totally RF proof. No problems, whatever.

Ultra-reliable solid-state keying. Keys virtually any transmitter: grid block, -300V max., 10 ma, max.; cathode and solid state transmitters + 300V max., 200 ma, max.

All controls are on the front panel: speed, weight, tone, volume, function switch. Smooth linear speed control. 8 to 50 WPM.

Weight control lets you adjust dot dash space ratio; makes your signal distinctive to penetrate thru heavy QRM for solid DX contacts.

Tone control. Room filling volume. Built-in speaker. Ideal for classroom teaching.

Function switch selects off, on, semi-automatic/ manual, tune. Tune keys xmtr for tuning.

Completely portable. Take it anywhere. Operates up to a year on 4 C-cells. Miniature phone jack for external power (3 to 15 VDC).

Beautiful Ten Tec enclosure. Eggshell white, walnut sides. Compact 6x6x2 inches.

Three conductor quarter-inch phone jack for key, phono jacks for keying outputs.

Optional squeeze key. Dot and dash paddles have fully adjustable tension and spacing for the exact "feel" you like. Heavy base with non-slip rubber feet eliminates "walking". \$29.95 plus \$2.00 for shipping and handling.

Try it-no obligation. If not delighted, return it within 30 days for a refund (less shipping). This keyer is unconditionally guaranteed for one year.

To order, simply call us toll-free 800-647-8660 and charge it on your BankAmericard or Master Charge or mail us an order with a check or money order for \$69.95 plus \$2.00 shipping/handling for the MFJ-8043 keyer and/or \$29.95 plus \$2.00 ship-

ping/handling for the squeeze key.

Don't wait any longer to enjoy the pleasures of the new MFJ Deluxe Keyer. Order today.

MFJ ENTERPRISES

P. O. BOX 494 H

MISSISSIPPI STATE, MS. 39762 CALL TOLL FREE . . 800-647-8660

BAND ANTENNA

THE COMPLETE



IN STOCK WITH YOUR LOCAL DEALER

IN CANADA:

SCOTCOMM RADIO LTD. - 4643 Levesque Blvd. - Chomedey, Laval, Quebec

WORLDWIDE

MAGNUS - 3715 North Lincoln Ave. - Chicago, III., U. S. A. 60659

CORPORATION

P. O. BOX 4680, MANCHESTER, N. H. 03108

LIAM RADIO ORIZONS

October, 1977 Volume 1, Number 8

> T.H. Tenney, Jr., W1NLB Publisher James R. Fisk, W1HR Editor-in-Chief

Editorial Staff

Thomas F. McMullen, Jr., W1SL Managing Editor Patricia A. Hawes, WA1WPM

> Charles J. Carroll, K1XX James H. Gray, W2EUQ **Assistant Editors**

Publishing Staff

Executive Editor

Fred D. Moller, Jr., WA1USO Advertising Manager Cynthia M. Schlosser Assistant Advertising Manager

Therese R. Bourgault Circulation Manager

Ham Radio Horizons is published monthly by Communications Technology, Inc. Greenville, New Hampshire 03048 Telephone 603-878-1441

> Subscription rates are \$10.00 per year, worldwide

Copyright 1977 by Communications Technology, Inc. Title registered at U.S. Patent Office

Microfilm copies are available from University Microfilms, International Ann Arbor, Michigan 48103

The Cover

CB and Ham Radio are both for personal communications. The small sample on our cover includes Cobra and Standard CB units. Drake and Heath ham radio equipment. Find out what your dune buggy or van or base station should be equipped with, starting on page 12.

CONTENTS

Ham Radio and Citizen's Band as Communication Services 12

Thomas R. Sundstrom, WB2AYA

A Voice-Controlled Relay 26 Evert Fruitman, W7RXV

Ham Radio and Hospitals 30 Joseph J. Carr, K4IPV

Become A Rare Station — At Home 36 J. Michael Blasi, W4NXD

38 An Inexpensive Audio Amplifier Ian MacFarlane, WA1SNG


Some Advice for Beginners 42 Janice Shillington, WB90JA

They Always Came Back 47 A. David Middelton, W7ZC

Questions? And Answers! Part 2 52 Thomas McMullen, W1SL

Dummy Loads You Can Build 60 Bill Wildenhein, W8YFB

Activities Calendar 76 Newsline 11 Ad Check 78 **Product Showcase** Ad Scan 73 Propagation Chart 75 Advertiser's Index 78 The View from Here 6 This Month's Horizons 2 74 **DX Forecaster** Focus and Comment 8



There are so many nooks and crannies to the hobby of amateur radio that it's difficult to say which one is the most popular. There's certainly tremendous fm activity on two meters, and there are a host of operators up on the six-meter band, trying to add another state to their Worked All States list. Down on 75 meters there are nets of rag chewers who gather on the same frequency, night after night. Then there is RTTY, slowscan television, traffic handlers, brass pounders, county hunters, and vhf nuts. The list goes on and on . .

However, from listening on the air, I'd have to say that one amateur radio activity which is near the top of the list is certificate chasing and DXing. Actually the two go together — what serious DXer do you know who doesn't have DXCC (as well as WAZ, WPX, and at least a few others)?

With all the interest in certificates and awards, everybody and his brother is busy churning out another new one (with seals), for working continents, countries, counties. town and club sites, all one mode and band seals, 25 cents extra. If you're looking for wallpaper, some of the certificates are worth applying for, but all too often they are poorly printed on a lousy grade of paper and don't even warrant space in your round file.

It's been my experience, as a one-time certificate chaser, that operating awards offered by national amateur radio societies (ARRL, RSGB, and NZART, for example) are well done; awards offered by national magazines are usually worthwhile as are the beautiful awards sponsored by the YL International SSBers. But, for every nice certificate available, there are a dozen others that would make passable toiletries.

You can usually predict the type of certificate you're going to get by return mail by considering the sponsor, the difficulty of the award, and the cost. If the award is for working three members of the Podunk Amateur Radio Club while on safari to Omallabug county, and they want 50 cents to cover postage and handling, don't expect too much! On the other hand, when the Organization of American States Association offers an award for working all member nations (Worked All Alliance Nations) at no cost, you can look forward to a handsome certificate.

It is unfortunate that the biggest bulk of junk certificates seems to originate in the United States. The certificates from overseas are almost always very tastefully done and are a welcome addition to the hamshack wall. I think it's high time we brought some of our homegrown awards up to snuff.

If your club offers a certificate of any kind, get it out and take a good, close unbiased look at it. Is it printed on a good grade of paper? (It doesn't have to be on parchment. but the paper shouldn't look like it escaped from a newsprint factory, either.) How about the printing? Are the letters clear and sharp? Are there ink smudges and dirty fingerprints, deposited by a careless printer? Finally, was your name and callsign scribbed on the certificate by some refugee from the third grade, or is it carefully lettered or typewritten?

If your club award passes these three simple tests, congratulations! Put it back in its frame and hang it on the wall. If it doesn't pass, resolve to take it up with your fellow club members at the next meeting. Let's relegate all those junk certificates to the trash can.

> Jim Fisk, W1HR editor-in-chief

ICOM wants you to

n with the Best

As you develop your skills, increase your participation in Ham Radio activities, and add hardware for ever-increasing flexibility of operations, you'll come to know ICOM. Just ask any old Ham. ICOM is the quality name in VHF/UHF Amateur Radio equipment because it is simply the best. ICOM is the line you'll want to move up to for unequaled quality and features.

But you needn't wait until you can trade in a truck load of equipment to reach up to ICOM. You can begin building your Amateur Radio operations with reasonably priced ICOM units that have flexible add-on features when you purchase your very first voice transceiver. And when you are installing ICOM's top-of-the-line fixed station unit, the ICOM equipment you began with will probably still be an important integral part of your active hardware.

Don't delay in moving up to ICOM; begin with the best.



Clockwise from lower left: IC-211 4MHz, 2 meter, All Mode Transceiver; IC-245 Mobile 2 meter Transceiver; IC-225 Mobile VHF FM Transceiver; IC-502 Portable 50 MHz SSB Transceiver; IC-215 Portable 2 meter FM Transceiver; IC-30A Mobile UHF FM Transceiver.

Ask your dealer for ICOM's complete product line catalog, or mail your request to an address below.

Distributed by:



ICOM

ICOM WEST, INC. Suite 3 13256 Northrup Way Bellevue, Wash. 98005 (206) 747-9020

ICOM EAST, INC. Suite 307 3331 Towerwood Drive Dallas, Texas 75234 (214) 620-2780

ICOM CANADA 7087 Victoria Drive Vancouver B.C. V5P 3Y9 Canada (604) 321-1833



The feature article in this month's *Horizons* is one that is designed to help both the amateur and the CBer to get acquainted with each other's personal radio service. It is by no means the complete story, but it should serve to enlighten many people who had incomplete or incorrect information about either CB or Amateur Radio. The article is bound to raise some voices of protest, as has some of our previous material that suggested that amateurs should try to help Citizens Band people advance to this more varied and interesting part of communications.

There is not much that can be done about attitudes like that, but then our purpose is to provide help to the newcomer, no matter where he comes from; we want to help people become amateurs, and to help amateurs become better amateurs.

There is another group of people in the electronics world who should not be amateurs — in fact they should be encouraged to be non-amateurs (professionals). I am talking about the people who manufacture and market equipment for the amateur world. They should borrow some of the professionalism that has been applied to the CB-equipment field.

Admittedly, there is not a lot of design freedom with a mobile unit when you consider the environment it will be in, and the use it will get. But, even so, most mobile CB units are somewhat dressy, have a variety of styles, manage to work well, and present an attractive appearance at the same time. Some amateur fm rigs are not far behind in this respect.

It is when you get to CB base stations (home stations to amateurs) that you can see the unamateur approach. A great many of the units are almost decorative. They still do the job for which they were designed, still meet the specifications set down for them, and you can use one to talk to someone without owning an engineering degree.

True, the average amateur set had a reason for being what it is. (Note that I said had). Starting from the time when a majority of amateurs built their own, most equipment was functional in appearance because of the need to repair it yourself, or because you had to use parts that were sold for the purpose, or because "it's always been done that way." Only recently have a very few rigs been offered that are getting away from the "square black box full of knobs and dials and switches" image. Show an interior decorator a ham rig to be worked into the decor, and she'll run for the tranquilizers (or hide the rigs in the attic, closet, or basement, where they have been for too long).

No where is the difference in approach more apparent than when you start looking for artwork to support an article such as our feature in this issue. It was downright difficult to find photographs of amateur equipment that presented the amateur station and service in a favorable light. By contrast, many of the CB photographs and advertisements had what can only be called "class;" professionalism in design and marketing was very evident.

Of course, some stations and fields of interest will always require more than the simple, one-box, uncluttered approach, and I wouldn't want that to change. Experimentation, competition, versatility, should be retained and encouraged; this, too, is a vital part of Amateur Radio.

But for the great numbers of people who just want to talk to each other, to enjoy the hobby of being friendly, a unit that doesn't look like a leftover from a battleship or from the space effort would do the job just fine.

CB manufacturers are not alone in fitting their rigs and methods to the market — the personal computer people are aware that a sleek, TV-set-like, modern terminal with a quiet keyboard is much more acceptable in the home than is a mechanical printer or *Teletype* unit.

What does all this have to do with amateurs? Just this: manufacturers are going through some design changes to see that amateur equipment meets the new FCC specifications on spurious output — maybe now is the time to say, "Think a bit harder, and give us a rig that looks good, too." And when they offer you one for trial, don't drag out that old myth that "anything that pretty can't work." They might surprise you.

Thomas McMullen, W1SL Managing Editor

SERVING HAMS BETTER

NORTH, SOUTH . . . EAST, WEST.

ALL LEADING BRANDS ... IN-DEPTH STOCKS ... NEW/USED EQUIPMENT

 VHF

in stock at Ham Radio Outlet

MULTI-MODE 2 METER TRANSCEIVERS


* MICROPHONE **SPECIALS**

SHURE

526T

35.95

Any of the microphones shown shipped prepaid anywhere in the U.S.A.



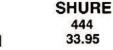
KLM 2700 SSB/FM/CW/AM



KENWOOD TS-700A SSB/FM/CW/AM



ICOM IC-211 SSB/FM/CW





YD-844 26.95

ASTATIC

D-104G

36.95



YAESU 221R SSB/FM/CW/AM



Model 43 THRULINE WATTMETER

> 0. 1-10,000 watts. 0.45 - 2300 MHz.



TRI-EX SM-40 TELES-COPING CRANK-UP MAST

> 37ft max. 21 ft min.

CUSHCRAFT **ATB-34 COMPLETE 3-BAND BEAM**

Three active elements each band. Covers 14-14.35, 21-21.45 and 28-29 MHz. Excellent gain and pattern characteristics. Uses new High Q coaxial traps for lower losses. Rated at 2 KW p.e.p. Direct 52 ohm feed through 1:1 balun (supplied). Ruggedly constructed but lightweight; weighs only 42 pounds. Easily assembled and installed.

Max. el. length: 32.8'. Turning radius: 18.9'. Boom length: 18'. Wind surface area: 5.4 sq. ft. Shipping weight: 49 pounds.

★OUR ANTENNA/ROTOR/TOWER "PACKAGE" DEALS CAN'T BE BEAT! Inquire.

★ Every-day special CDE HAM II rotator 12995

OVER THE COUNTER (Mon. thru Sat. 10AM to 5:30PM). PHONE, WRITE, SAME DAY SHIPMENT MOST ITEMS.

M KADIO (JUTLET

SOUTH

Anaheim, Calif. 92801 2620 W. La Palma, (714) 761-3033 NORTH (Main Office)

Burlingame, Calif. 94010 999 Howard Ave., (415) 342-5757 5 miles south on 101 from S.F. Airport.

Van Nuys, Calif. 91401 13754 Victory Blvd., (213) 988-2212



Bob Ferrero. K6AHV/W6RJ. Jim Rafferty, WA9UCE/K6AAR, other well known hams, give you courteous, personalized service.





 ATLAS • BIRD • CDE • COLLINS • CUSHCRAFT • CURTIS • DENTRON • DRAKE • EIMAC • HUSTLER HY-GAIN • ICOM • KENWOOD • KLM • MOSLEY • SWAN • TEMPO • TENTEC • TRI-EX • YAESU • more.



DRAKE

TR-4CW

There are TWO IMPORTANT FACTORS in any purchase of ham radio gear — the PRODUCT and the DEALER — or, in otherwords, WHAT you buy and WHERE or from whom you buy it. Hence, at BURGHARDT AMATEUR CENTER, we stock & sell AND Guarantee & S-E-R-V-I-C-E only TOP-QUALITY/BRAND-NAME merchandise plus we

carry a COMPLETE LINE of operating aids & accessories to fill virtually every ham need. BUT, it's not so much WHAT we sell, rather HOW we sell it that's worth your consideration.

When it comes to FAST DELIVERY, HONEST DEALING and COURTEOUS/ DEPENDABLE S-E-R-V-I-C-E, we don't just advertise it — WE GIVE IT!! Ham radio is our ONLY business, and as such, we don't pretend to be "Big

Operators" or "Wheeler-Dealers" but choose instead to offer FRIEND-SHIP and PERSONAL S-E-R-V-I-C-E plus RE-LIABILITY to those

who realize there is MORE to a "GOOD DEAL" than just the "lowest price" available. In the final analysis, the "REPUTATION" of the DEALER standing behind your purchase is worth as much or MORE than the quality of the product

In short, we S-E-R-V-I-C-E WHAT WE SELL as well as those we sell to, and we firmly believe that there is NO SUBSTITUTE for the kind of "GOOD" S-E-R-V-I-C-E that we are READY, WILLING and ABLE to provide you with. Sure, it may cost you a little more "NOW" - but, when you deal with us, it will SAVE YOU a lot of time, a lot of trouble and a lot of hassles in the long run. WE'RE FOR REAL — THERE'S NO DOUBT ABOUT IT!

MAIL & TELEPHONE ORDERS . . . "WELCOMED" - They're our business!!

SERVICE?? NO PROBLEM! It's OUR Policy.

acura a

AMATEUR CENTER

TEMPO 2020

73's STAN BURGHARDT WOIT BILL BURGHARDT WBØNBO

JIM SMITH WBØMJY

ERV HEIMBUCK KØOTZ

STORE HOURS:

TUESDAY thru SATURDAY 9:00 A.M. to 5:00 P.M. **Closed Sunday & Monday**

124 First Avenue Northwest P.O. Box 73 Watertown, South Dakota 57201 Phone 605-886-7314

"America's Most Reliable Amateur Radio Dealer"

Write today for our latest Bulletin/Used Equipment list.

Your Full-Line Ham Dealer Where S-E-R-V-I-C-E is our most important product.

NEWSLINE

IMMINENT COMMUNICATOR LICENSE action is being rumored by several industry sources. Departing Chairman Dick Wiley's support of the Communicator concept and his reported desire to see it realized before he steps down is one very strong argument; it's probable impact on the Personal Radio Division's budget, which will be reviewed shortly

along with next year's proposed budget, is another.

It Appears Very Likely that the Communicator license will see some sort of official review soon; what will come out of that review is another question.

EXISTING AMATEUR TRANSMITTERS WERE "GRANDFATHERED" June 2nd by an FCC modification to the first Report and Order on Docket 20777 that had become effective April 15. to the first Report and Order on Docket 20777 that had become effective April 15. Under the modification all Amateur transmitters and transceivers (but not amplifiers) manufactured before April 15 are permanently exempted from the Report and Order's harmonic and spurious specifications. All Amateur equipment made after April 15 must meet the new specs, of course, but existing new equipment made before that date can be marketed until January 1, 1978. Individual Amateurs, however, are still responsible for meeting the 40-dB harmonic and spurious specifications of the FCC's first Report and Order on Docket 20777 in the operation of their own stations, even though the equipment itself has been grandfathered. The FCC's June 2nd relaxation applied only to the sale of non-complying equipment, and users are still expected to use it in such a way (with appropriate filters or an antenna tuner) that their stations meet the tighter requirement. Officially, the relaxation became effective July 18th. requirement. Officially, the relaxation became effective July 18th.

A SIGNIFICANT POLICY DECISION by ARMA (Amateur Radio Manufacturer's Association) supporting the widely-held position that point-of-sale is the place to limit Amateur transmitter purchases by non-Amateurs, has been announced. The policy statement strongly urges the distributors of ARMA member's products to make every effort to see that transmitting equipment goes only to licensed Amateurs.

UNRETURNED NOVICE EXAMS are still a big problem with the FCC in Gettysburg despite the dropping of multiple-exam mailings. Volunteer examiners have a major responsibility to see that a Novice exam, whether or not the applicant actually takes it, is returned to Gettysburg on time. Failure to do so can jeopardize the volunteer examiner's own license, and continuation of the present "unacceptable" number of unreturned exams could trigger drastic changes in Novice licensing!

FCC-HOSTED "MEDIA WORKSHOP" in Washington July 13th provided an FCC-Amateur rap session that was rated "simply outstanding" by the 50 or so who attended. As an open, public meeting the limits placed on Amateur-FCC dialogue by the Home Box Office rule did not apply (July Newsline). Personal Radio Division Chief John Johnston chaired the session smoothly but flexibly, with give-and-take rather than formal type presentations

Key Representatives Of All major Amateur publications attended, along with representatives of various manufacturers, repeater groups, clubs, and other publications. The FCC in turn brought in key people from all parts of the FCC pertaining to Amateur

"GUILTY ON TWO COUNTS" was the verdict the jury handed down June 6th in the trial of FCC Special Licensing Chief Richard Ziegler (August Newsline). One of the original four counts of bribery for the issuance of special Amateur callsigns was dropped and the jury failed to reach a decision on the second during the two-day trial.

A NEWLY-UPDATED EDITION of the FCC's Amateur Radio Rules, including all Part 97 changes through March 7, is now available from the Superintendent of Documents, U.S. Government Printing Office, Washington, D.C. 20402. It's stock number 004-000-00338-1 and postpaid price is \$1.30.

CY AND CK PREFIXES have been authorized for VE and VO use respectively for the remainder of Queen Elizabeth's Silver Jubilee year, in response to a CARF request to the Canadian Department of Communications.

ARRL'S 1977-78 REPEATER DIRECTORY is now available - send a large SASE with 46c postage to the League to receive a copy.



You miss half the picture if you close one eye

BY THOMAS R. SUNDSTROM, WB2AYA

Citizens' Band or Amateur Radio? At one time that question, if asked, on the frequencies occupied by either service, would have raised a discussion - or a heated debate - that might have lasted for hours. But, times are changing, and both radio services are solving their problems; each is taking a new. and careful, look at the other. CBers who enjoy tinkering with

equipment and like to take part in round table conversations have found that they are missing a lot of fun by not venturing into Amateur radio. Amateurs who have overlooked some of CB's assets are now beginning to discover that they have denied themselves a useful service.

The purpose of this article is to take a closer look at both services and to explore some

of the pros and cons of each. Vhf and uhf Amateur-band allocations are rapidly filling with former CBers who now hold Technician class Amateur tickets. Vhf-fm rigs have swept the market, and two meters (144-148 MHz) has turned into the number-one mobile operating band.

Although vhf/uhf fm, and two meters in particular, bears the brunt of this inspection, let me

point out that this is by no means the largest and most enthusiastic section of Amateur radio activity. Twometer fm probably comes to the attention of more nonamateurs than does the lower frequencies, because, for one reason, there are numerous scanners available that can listen to these repeater bands.

Also, some of the tunable vhf-monitor types of receivers start their frequency coverage at the middle of the Amateur two-meter band. So, the intention is to offer an explanation of something that many non-hams have heard about, rather than to ignore the many attractions of the highfrequency bands, which are a world unto themselves.

Let's look at this recent phenomenon, and see how CB and vhf fm radio can peacefully co-exist.

Authorizations

The Citizens' Radio Service is described by FCC Rules and



Amateurs who have been at the hobby for any length of time tend to accumulate a lot of equipment. This station includes gear for all the amateur high-frequency bands, as well as for vhf, uhf, and repeater operation. Some of the equipment is new, some is war surplus, and some is adapted from the commercial two-way radio services.

Regulations as " . . . a radiocommunications service of fixed, land, and mobile stations intended for short distance

A piece of new CB equipment on the scene is this transceiver by Texas Instruments, Inc. All control and operating functions can be selected from the buttons on the combination microphone and control head; there are no knobs on the main chassis. A readout panel on the microphone indicates channel number, mode (upper sideband, lower sideband, or a-m), and signal strength. It can also indicate power and standing-



personal or business radio communications . . . "1 which includes Class D stations "licensed to be operated for radio telephony, only."2 Class-D authorization is a station, not an operator, license; so more than one person in a household or business can legally operate a unit3 with only a few common-sense restrictions on the types of communication allowed.

These restrictions include. among others, prohibition of the " . . . advertising or soliciting the sale of goods," and on transmitting music, or "... program material for retransmission . . . on a broadcast facility."4

The Amateur radio service is limited to " . . . non-commercial radio communication by or among Amateur radio stations solely with a personal aim and without pecuniary or business interest."5 A licensed Amateur radio station must be controlled by a licensed operator.6

You'll see from these quotations that Class-D Citizens' Band and Amateur radio are markedly different in purpose, in what you are

Table 1 — Frequencies available for Class-D use.

Channel number	MHz	Channel number	MHz
1	26.965	21	27.215
1 2	26.975	22	27.225
3	26.985	24	27.235
4	27.005	25	27.245
5	27.015	23	27.255
6	27.025	26	27.265
7	27.035	27	27.275
8	27.055	28	27.285
9*	27.065	29	27.295
10	27.075	30	27.305
11	27.085	31	27.315
12	27.105	32	27.325
13	27.115	33	27.335
14	27.125	34	27.345
15	27.135	35	27.355
16	27.155	36	27.365
17	27.165	37	27.375
18	27.175	38	27.385
19	27.185	39	27.395
20	27.205	40	27.405

^{*}restricted to emergency traffic only (Part 95.41 (3)).

allowed to do, and how you are allowed to use your radio. A business, seeking a low-cost two-way radio system must use Class-D or move to an expensive and sophisticated business-radio system. A housewife who does not have an Amateur radio license, but needs two-way radio communication - either at home or when driving in her car has no alternative but to apply for a Class-D CB license. Note again that Class-D licenses the station, whereas the Amateur Radio Service licenses both the operator and the station.

Frequencies

The 11-meter Class-D Citizens' Band Radio Service was created in 1957. Twentythree frequencies (channels) were allocated in the thenexisting 11-meter band, which the Amateurs shared with the Industrial, Scientific, and Medical (ISM) services. The band was then withdrawn from the Amateur Service allocations. On January 1, 1977, an additional 17 channels were allocated by the FCC to alleviate severe overcrowding

of the band. Expansion of the Class-D spectrum was limited to 440-kHz between the highest and lowest frequencies to eliminate potential mixing products.7 Because 455 kHz is a popular intermediate frequency, commonly used in a-m receivers; and because there would very likely be two Class-D signals on the air at the same time and from the same area, the use of band limits spaced apart by 455 or 460 kHz would create interference with every clock radio in the neighborhood.

The 27-MHz Class-D frequencies (Table 1) are located in the radio spectrum near the boundary between high-frequency and vhf portions of the radio frequency spectrum. Normal propagation modes on the Citizens' Band are groundwave and skywave. Whereas FCC rules permit contacts at distances of up to 150 miles (240km),8 with the intent that transmissions be limited to groundwave only, the daily and seasonal cycles of the maximum usable frequency often result in skywave reflections of signals from an ionospheric layer (the E-layer) about 60 miles (95km) up. These "bounces" cause tremendous interference to groundwave signals, and at times makes CB almost useless.

On the other hand, groundwave propagation, only, is normal and expected on vhf and uhf Amateur bands. Other kinds of propagation are relatively rare, but can and do occur under certain conditions of weather or solar activity.

The Amateur services are

Table 2 - Vhf and uhf Amateur bands above 50 MHz.

MHz	Band
50-54	6 meters
144-148	2 meters
220-225	11/4 meters
420-450	3/4 meters
1,215-1,300	23 cm
2,300-2,450	13 cm
3,300-3,500	9 cm

Table 3 — Two-meter repeater and simplex frequencies.

Repeat	er Pairs
146. MHz	147. MHz
In Out	In Out
146.0161	147.6000
.0464	.6303
.0767	.6606
.1070	.6909
.1373	.7212
.1676	.7515
.1979	.7818
.2282	.8121
.2585	.8424
.2888	.8727
.3191	.9030
.3494	.9333
.3797	.9636
146.40 - 147.00	147.9939
Simplex C	hannels
.43	.42
.46	.45
.49	.48
.52	.51
.55	.54
	.57

Note: In some crowded metropolitan areas, repeaters using a 1-MHz split may be using 15- or 30-kHz spacings with outputs between 146.415 and 146.49. Inputs are in the 147-MHz range.

allocated a total of seven vhf and uhf bands above 50 MHz,9 (Table 2) but only four have any significant usage: 50, 144, 220, and 420 MHz. Special attention to equipment, antennas, and engineering design precludes many Amateurs from operating and experimenting on Amateur bands above 450 MHz.

Transmission modes

CB uses a rather inefficient amplitude modulation (a-m) system. Half of the transmitted power is used for the carrier which contains no intelligence, while the remaining half is used for two, symmetrical, sidebands of information. Utilizing the principles discussed by Horizons Managing Editor Thomas McMullen, W1SL, in "Taking the Mystery Out of SSB,"10 single sideband is a very efficient mode of communications for the crowded CB channels and ssb is allowed on all Class-D frequencies.11

The advantage of ssb over a-m is that the maximum bandwidth allowed for ssb (4 kHz) is only one-half of the maximum bandwidth allowed for a-m (8 kHz). 12 Elimination of the carrier gets away from the hetrodyning noise of multiple signals on one channel. Talking range increases, as does intelligibility.

Modes allowed on two meters are a-m, CW, fm, ssb, and RTTY (radio teletype). The band is divided into two sections: 144 to 146 and 146 to 148 MHz. CW is permitted from 144 to 148 MHz, while a-m and ssb are conventionally found between 144.1 and 146 MHz. Fm and some RTTY are usually above 146 MHz. 13

By specific action, the FCC has also allocated certain frequency bands "for repeater stations, including both input (receiving) and output (transmitting)," which includes the 146- to 148-MHz segment of two meters.14

Repeaters are the lifeblood of portable and mobile Amateur stations on vhf and uhf bands. but repeaters are not authorized in the Class-D CB service.

Repeaters

The most obvious difference between CB and vhf fm is the advent of repeaters for radio Amateurs. Fm repeaters are not new; records reveal 5-meter repeater stations in use as long ago as 1932.15 The mushrooming growth of narrow-band fm equipment and repeaters really took off in the 1970's, and is still gathering momentum.

A repeater extends the range of base and mobile units, to distances of 100 miles (160km) or more, but on these high frequencies, antenna height is all important.

An approximate rule-ofthumb for calculating

transmission (or reception) range, subject to a variety of factors, is that vhf and uhf signals propagate a distance of 4/3 H, where H = distance to the horizon, 16

The distance to the horizon can be calculated by

$$D = 2Rh + h^2$$

where

- D = line-of-sight distance fromthe observing point to the horizon.
- R = radius of the earth to theaverage terrain surrounding the observing point.
- h = height of the observingpoint above the average terrain.17*

Fm repeater frequencies are "channelized," and each repeater has at least one input and one output frequency. When W1AAA transmits on the repeater input frequency, the repeater essentially amplifies the incoming signal and retransmits it on the repeater output frequency where W1ZZZ is listening. The process reverses when W1ZZZ answers W1AAA. The construction of the repeater permits simultaneous reception and transmission of the signals

by spacing the input and output frequencies 600 kHz, or in some cases 1 MHz, apart. See Fig. 1.

Fm repeater frequencies

The fm repeater portion of two meters is channelized into repeater and simplex frequencies on 30 kHz spacings (Table 3).

Simplex operation does not involve the use of a repeater. but alternating communications on a common, single, frequency just as CBers communicate on a particular channel. Common practice is to use 146.52 or 146.94 MHz as a simplex frequency, except in areas where a repeater might use the latter as an output frequency. Although I've not seen any studies on what would be the most popular simplex frequencies, personal observations would rank 146.52, 146.58, and 146.55 MHz, in that order, as most popular.

Simplex frequencies (Table 3) are spaced in between repeater input and output frequencies. Repeater frequencies are set by voluntary Amateur cooperation. There is nothing in the FCC Rules and Regulations limiting

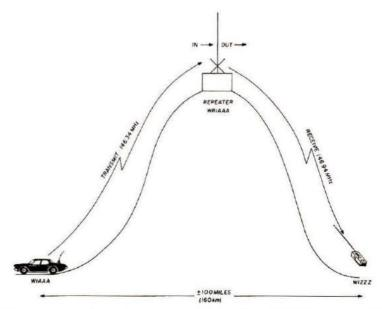


Fig. 1. The principle of repeater operation. A signal from W1AAA is received by the repeater on its input frequency, amplified, and retransmitted by the repeater on its output frequency where it is received by W1ZZZ. Since the input and output frequencies are different, no interference is caused at the repeater, and simultaneous reception and transmission can take place; since the mobile and hand-held are transmitting and receiving on different frequencies, they do not interfere with each other.

^{*}You may use any units of measure you like, provided that the same units are used consistently throughout the equation. The answer will be in the same unit.

An idea of the coverage of amateur repeaters across the country is given by this map. The shaded areas are based on an estimated 35-mile (56km) radius coverage area centered on the repeater location. Some repeaters will exceed this figure, and some will have coverage patterns shaped to include a specific area to the exclusion of others. Information based on the 1976/77 AARL Repeater Directory listing. MINNESOTA NEBRASKA COLORADO GRAND MONTANA

the choice of repeater frequencies within those band segments allotted for repeaters. Amateurs in the various sections of the country act as "area frequency coordinators" to suggest repeater assignments and minimize interference on the same or adjacent channels. A current list of frequency coordinators is available from the American Radio Relay League, Newington, Connecticut 06111.

The two-meter band plan¹⁸ is firmly entrenched now, and area frequency coordinators have things under reasonably good control by advising on choice of band, frequency, and location. As with troublemakers anywhere, there are a few Amateurs or Amateur groups who install repeaters without consulting the coordinator, but peer-group pressure will usually encourage behavior modification. Eventually, the repeater is moved to a "coordinated" status, following appropriate changes.

In the crowded metropolitan areas, there are 1-MHz "splits" having inputs between 147- and 148-MHz, and outputs between 146- and 148-MHz; arranged high-to-low (input/output) so that simplex operation does not activate the repeaters. In many areas of the country, 15-kHz "split-frequency" assignments have been made between the 30-kHz assignments. Except in California, the 15-kHz splits frequencies ending in the digit 5 — run in the same direction as the 30-kHz assignments. In California, the splits are inverted with respect to the 30kHz allocations.

What are the most popular repeater frequencies? Mathematical studies indicate that with four pairs of crystals you can operate almost half of the available two-meter repeaters in existence. 19,20 See Table 4.

Cooperation on CB

Class-D operators don't have repeaters, and with the crowded frequencies, there are many arguments and fights yes, even shootings - over who has the "right to the channel." One such murder

An increasing number of police departments are taking advantage of CBs ability to reach the average motorist for reasons of safety and emergency messages. This Missouri State Highway patrolman monitors channel 9, and uses the call KMO-0911. The 911 number is a reminder that in many areas you can reach help quickly by dailing those digits (photo courtesy Missouri State Highway Patrol).




Table 4. The popular repeater frequencies are listed in ranking order below. Note the practice of dropping the leading prefix "146" or "147" and the decimal point, and referring only to the suffix. If two frequencies are given, the repeater input frequency is given first, followed by the output frequency. If one frequency is given, it is the output frequency with the 600-kHz spacing understood. For example, 34/94 or 94 refers to 146.34 in -146.94 out; 96/36 or 36 refers to 147.96 in — 147.36 out.

In order of popularity			
34/94	19/79	01/61	
16/76	25/85	04/64	
22/82	07/67	10/70	

37/97

28/88

was within two miles (3km) of my home, and that channel was rather quiet for a while thereafter.

13/73

Fortunately, common sense prevails with the majority of users. A local CB club in Willingboro, New Jersey, for example, has discouraged the constant banter on one frequency by the simple action of not acknowledging the continuous requests for a 10-36 (time check) or a "radio check." The frequency is now relatively clear for base-to-mobile communications within the township.

'Col. Klink," otherwise known as Sgt. Paul Solow of the Willingboro Police Department, has taken up residence on channel 19 to perform three functions: 1) to warn motorists of traffic hazards; 2) to reduce vehicle speeds; and 3) to educate the public to road safety habits.21 "Klink" is just one example of the growth of the use of CB by police departments at the local, county, and state levels.

Recently the Federal government has made grants available to law enforcement agencies to install CBmonitoring equipment at various base station installations, and some additional funds are being set aside for educational and training programs for the CB motorist. By early 1977, the

Table 5 — Preferred CB channels.

The state of the s	Acceptable Services	
Channel	8	Agricultural
		operations
Channel	9	Emergencies
		only (FCC-
		designated
		channel)
Channel	13	Maritime
Channel	15	Motorcyclists
Channel	16	Ssb operations
		only
Channel	18	Ssb operations
		only
Channel	19	Motorists/
		truckers in
		transit
Channel	36-40	Ssb operations
Ontamior	00 40	only

New Jersey State Police will have 21 posts capable of monitoring emergency channel 9, and all three dispatching points (Newark, New Brunswick, and Moorestown) for the New Jersey Turnpike will be covered.22

This kind of activity has already taken place in a couple of states, with Ohio and Missouri being prime examples of what can be done. Other groups have identified themselves with certain channels,23 detailed in Table 5, but there is nothing in the FCC Rules and Regulations to dictate such use. The one exception is channel 9, the FCC-designated emergency channel, which has had a rocky but basically successful history.24

Even with the expanded 40channel band, frequencies are still crowded. Limiting conversations to those that are necessary and purposeful, and keeping transmissions as short as possible, are keys to giving all a chance to use the channel. Courtesy and patience are virtues that are too often ingored.

Cooperation on two-meter fm


Hams have the ability to do a variety of things not available to Class-D CB operators, but they, too, have problems.

In years past, there have been repeater "wars," particularly in the large metropolitan areas, between coordinated and uncoordinated repeaters. With the growth in occupancy of the two-meter band, and increasing pressure, problems have increased.

There have been some unfortunate arguments on repeaters about how to locate stolen sets. From time to time (unfortunately, the problem seems to be increasing) 2-meter sets are being stolen from automobiles and sold as CB sets to unknowing individuals. Out of frustration, and sometimes deliberately, these unlicensed individuals "iam" a repeater. When this happens, many of the repeater users face a period of frustration until the situation is resolved. Fortunately, many clubs have members with enough technical savvy to work out a methodical approach to apprehending the individual who is causing the disruption. Although the FCC rules prohibit an amateur from talking with an unlicensed station,25 there has been relatively little enforcement of this where the purpose has been to recover stolen gear or to apprehend a jammer.

In defiance of the spirit of cooperation, some Amateur groups "close" their repeater. Devices known as tone-burst generators producing audible frequencies around 2-kHz or systems producing subaudible

Many amateurs convert equipment that was once used in commercial service so they can be used through vhf repeaters or remote base stations. A control head, like this Motorola unit, and a tonegenerating control panel (for control purposes) are often seen in mobile installations (photo courtesy W6JYP).





Even when he is walking, an amateur can extend the range of a 2- to 5-watt portable transceiver by taking advantage of a repeater a few miles away. This feature not only adds to the pleasure of casual hamming, but also helps in emergency situations where it is impossible to reach the scene except on foot (photo courtesy R. L. Drake Co.).

tones prevent just anyone from accessing a particular repeater. Unfortunately, some "closed" repeaters occupy the more commonly-used repeater frequencies (Table 4). To activate a "closed" repeater, a 2-meter transceiver must contain an appropriate device to trigger that particular repeater.

Fortunately, such situations are minimal. I can sympathize with repeater owners and operators who put up time and money to construct a properly operating machine, and then object to local freeloaders who tie it up. But, a few proper comments can go a long way toward building friendships and reducing conflicts.

There are other reasons for using a tone-access repeater. particularly in the large metropolitan areas where there are simply not enough repeater frequencies to go around. This leads to repeaters being located close to the coverage area of each other, with the result that some mobile stations will unavoidably open more than one repeater when they transmit. In a note-worthy effort to maintain local control but still maintain emergency

communication capability. some area clubs use individual tones for their particular repeater, and also have a common "all-call" tone to permit a motorist in trouble to summon help, even if he is out of range of the repeater he normally uses.

Although I disagree with the concept of closed repeaters, one solution that closes a repeater to "locals" but makes it available to travelling hams. is exemplified by WR2ADJ. 146.16/76, in Sayreville, New Jersey, near New Brunswick, The repeater has a second, carrier-accessible, input receiver located near the New Jersey Turnpike. The input receiver activates the repeater three consecutive times before shutting down for a short time; a member, with PL (Private Line), can talk with that transient Amateur - PL to non-PL — to render assistance.

Autopatch

Personal-use telephone capability is available to hams through repeaters. The twotone frequencies generated by Touch-Tone* pads can control

repeater functions, including connection to, and release from, telephone lines. assuming the necessary circuitry is installed on the repeater.

Most autopatch systems are limited to member use even though the repeater itself may be open. Most repeater groups whose repeaters are autopatch equipped will activate the telephone lines for nonmembers with emergency traffic. There are a few repeaters with autopatch facilities that are open for any ham, having a Touch-Tone pad, to dial 911 (where that emergency-service number exists) should the need arise. Again, this kind of publicservice spirit can only survive with cooperation.

Autopatch capabilities are expensive, and telephone charges consume a large chunk of any sponsor's budget. Accordingly, an autopatch should be used only for nonbusiness personal messages of

*Touch-Tone is a registered trademark of the American Telephone and Telegraph Company.

importance, and not just idle chit-chat. If you have any questions on the functioning of the autopatch on a particular repeater, a control operator monitoring the repeater will answer any questions about the system.


Operating


Operating procedures are markedly different between CB and the two-meter Amateur fm band.


The method of striking up a conversation on CB is usually to say "Break, Channel 19" (or whatever channel is being used), "This is KOG-2427". although there is nothing in the FCC rules to state that you must ask for use of the frequency. Usually someone will respond "C'mon Breaker" and the conversation is started.

Recent changes in the FCC rules state that the operator need only identify his own station with the assigned call, a "handle" may be added to the identification, at the "beginning and the end of each transmission or series of transmissions, but at least at intervals not to exceed

The CB 2-element quad, right, is large and bulky requiring a heavy duty rotor and multiple guy lines, whereas the 2-meter 22-element beam, below, is somewhat smaller, lighter, and easier to install. The 22-element beam performs well for both simplex and repeater frequencies.







W2ZQ's (Delaware Valley Radio Association's) location is outside Trenton, New Jersey on high ground, housing the WR2ADE repeater and other hf and vhf equipment for club members. The repeater tower is the tallest one in the middle of the photograph.

ten (10) minutes."26

On the lower Amateur bands (10-160 meters) it is common practice to call CQ as a means of announcing an intent to begin a contact with another station. This is not so on repeaters, where acceptable practice is to say, if the repeater is not in use, "WB2AYA Listening" or "This is WB2AYA Listening on 94" (the frequency given is the output of the repeater or the simplex frequency, dropping the 146- or 147-MHz prefix).

To join an already-in-progress conversation on CB, common practice is to say break and then wait to be acknowledged by one of the stations.

On many repeaters, the term break should not be used except in emergencies. The proper way, if you must join the conversation in a nonemergency situation, is just to insert your call once in the

momentary silence between one station turning over the conversation to another, and wait to be acknowledged.

It is a good idea, when using a repeater, to delay - for two or three seconds - between transmissions to permit someone else to access the repeater, either to join the conversation or to get help in an emergency situation.


Some repeater groups firmly and politely insist upon this rule - and it's a good one.

Just as some CB channels have taken on certain characteristics (Table 5), some fm repeaters have developed reputations for a particular type of activity.

Repeaters can be local or regional in coverage, and some have special interests. For example, WR2AHM, 146.265/865, in Pine Hill, New Jersey, is dedicated to autopatch use by members in the Camden County area. On this repeater autopatch carries top priority, excepting emergencies, over all other contacts in progress, which must cease while the member makes his non-business telephone call.

Another kind of service — a wide-area regional coverage is provided by WR3AHZ, 146.385/985, in Parkesburg, Pennsylvania, placed at one of the higher spots between Valley Forge and Lancaster. Until the high-power WR3AHZ came on, there was difficulty in obtaining adequate repeater coverage in parts of Chester and Lancaster counties, Pennsylvania and in Cecil and Hartford counties, Maryland.

Repeaters develop "personalities" too. Some tend to be rather quiet with two or more stations participating in longer-than-normal conversations, whereas others are limited to short, in-and-out, contacts. WR2AHU, 147.96/36, New York City, is an extremely busy machine with stations jumping on and off the frequency all day long; but, by 10 PM each night, a couple of Amateurs establish a semiformal roundtable which



An omnidirectional antenna can be installed atop a beam, if roof space is limited, when operating two-meters. The antenna on the lower right is for the VHF (152-174 MHz) Public Service Band.

somewhat stabilizes the utilization pattern.

When operating a repeater for the first time, the new user should determine if there are any special operating rules such as a 3-second pause, or autopatch priority - and the length of its timer.

A timer is a device to prevent the transmitter in the repeater from coming on and staying on the air, either by accident or on purpose (yes, it happens). A timing circuit disengages the repeater transmitter after a preset period of time. Repeater timers can reset on the input or the output frequency, depending upon the circuitry used.

The first-time listener to a repeater will notice a burst of noise from the repeater receiver following the end of a transmission, but before the repeater transmitter shuts down. That burst, known as a squelch tail, can be varied in length by settings on the transmitter.

If the repeater timer resets on the input, the squelch tail will be longer and the replying station can pick up the conversation without letting the repeater transmitter drop off the air. If the repeater resets on the output, the replying station must wait for the second squelch indicating the repeater transmitter had also stopped transmitting. Failure to wait for the second squelch will result in timing out the repeater. when the whole system shuts down and goes through a recycling process.

Many heavily-used repeaters, such as WR2ADT, 146.34/94, Greenbrook, New Jersey, have timers that time-out the repeater in less than one minute, but the norm is a 3minute timer. A rule-of-thumb is to keep transmissions short and to the point, one topic at a time, especially during commuter-travel periods in the morning and evening. Mobiles and portables should have priority over high-powered base stations in use of repeaters during such periods.

It's not a bad idea, when possible, to use simplex in lieu of a repeater, and leave the repeater free for those who need it.27 It's rather silly for base stations within a couple of miles (3km) of each other to tie up an area repeater in a

lengthy conversation. Keep the repeater open for the lowpowered mobile and hand-held units that can use the extra help afforded by a repeater.

Emergencies

In the establishment of the Citizens Radio Service for personal and business use, the FCC recognized its potential for providing communications during times of emergencies.28 FCC Rules and Regulations for the Amateur Service also include, as part of the definitions of the service, a statement on public service in times of emergencies . . . in fact, that is the first definition given.29

Activities along the New Jersey shore during Hurricane Belle's visit of August 8-9, 1976, were representative of the kind of assistance CBers and hams can render in times of disaster. What took place in New Jersey has been repeated over and over again elsewhere . . . the tornados in Ohio, and the hurricanes making landfall along the Gulf Coast.

Quite frankly, the clutter of hetrodynes caused by a large number of operators attempting TURN ON RED

Channel 9 is the generally recognized nationwide emergency calling frequency on CB. Volunteers often monitor this channel around the clock, and in some areas the police use this channel for fast response to trouble calls from motorists. Much good publicity for CB is generated by signs like this one posted near the city or town limits (photo courtesy CB Life Magazine).

to use a single CB channel limits communications to relatively short distances, but that doesn't stop CBers from giving a hand. During Hurricane Belle, CB communications coordinated the movements of Red Cross vehicles on Long Beach Island, and provided communications between the vehicles and headquarters at the Long Beach Island municipal building. From that control point, 2-meter fm stations relayed messages 20 miles (32km) north to Ocean County Civil Defense headquarters in Toms River, New Jersey.

Depending upon the nature of the request and its destination, some messages were relayed across the state on two-meters and others were put into the NTS (National Traffic System) via the New Jersey Phone Net on the 75-meter Amateur band.

At the same time in the Philadelphia area, a flood watch was set up on most of the suburban creeks known to have a history of overflowing their banks in low lying areas.

Although a major use of CB in the car was to give out "Smokey" reports, police were quick to recognize it as a way of getting in direct contact with the motoring public. Many travelers are glad to be advised of hazardous conditions or traffic problems ahead, allowing them to seek a different route. An E. F. Johnson CB unit takes its place under the dash for this officer in the Sheriff's Department in Northern California's Sumter County (photo courtesy CB Life Magazine).



CB mobile units were stationed along the various streams, and local communications, at each stream site, was coordinated by someone with both CB and 2-meter equipment. Information, via fm, was passed on to county disaster-control agencies.

Public-service work is not limited to emergencies. Newspaper, radio, and TV stories recount, daily, the incidents of hams and CBers locating lost children, helping the handicapped, and coordinating bike-a-thons and walk-a-thons for charity. Hams and CBers, together and separately, have assisted in these exercises. The media doesn't always assign credit to the proper group, but the end result of a job well done is the same.

Travelling

If there is any one single justification for having a CB set, it is putting it in the car when driving the open road!

There are now approximately 9-million station licenses issued in the Citizens Radio Service30 - which means any family member or employee of the business can pick

up a microphone.

Contrast this with less than 300,000 licensed Amateur radio operators eligible to operate on two-meters,31 and with only a small percentage of those amateurs actually operating on the band, and the point becomes clear.

The odds of finding a local mobile station, or a base station near your location, is much higher on CB than on 2meter fm. In a situation where emergency help or specific directions are needed, you are more likely to find immediate and local response on CB.

CB's drawback is its short effective transmitting range. On channel 19, or channel 10, in some areas of the country, the range can be less than a mile (1.6km) because of interference from local and skip stations.

In the Northeast Corridor. where Amateurs have continuous coverage of the terrain by repeaters, the probability is still high that the replying station may be located many miles away and relatively unable to render immediate assistance - even if required.

The situation is worse elsewhere. The Amateur travelling through North

No apparent degradation of antenna performance on either CB or two meters is noticed, despite the close proximity of mobile antennas.

Dakota, for example, can travel for 200 or 300 miles (300-650km) between areas of repeater coverage, and seldom can anyone be found on the national simplex calling frequencies of 146.52 or 146.94 MHz. High-frequency band (80through 10-meters) equipment is the order of the day for Amateur mobiles in the wideopen spaces.

A Technician Class licensee (but not a General or higher class, licensee) has an additional problem when travelling in Canada. Whereas CB licensees may operate under Tourist Radio Service rules, a Technician cannot operate under reciprocal Amateur licensing agreements because Canada has no license comparable to the Technician ticket.

At the time this is being written, however, the Canadian Department of Communications (DOC) is considering an Experimental Amateur Radio Operator's

In addition to repeaters, amateurs in many areas use remote base stations. These stations make use of a good location and antenna to relay signals from amateurs in poor locations, and often do so on an amateur band that is different from that used by the amateur in his home or mobile station. The use of remote base stations is not necessarily restricted to vhf, and control and access can be by either wire (telephone lines) or radio signals (photo courtesy W6JYP).





Brackets to hang the CB set above the police radio and other equipment put all radios in easy reach. In Willingboro, New Jersey, officers (such as Lt. Cieske here) use their own equipment in township patrol cars.

Certificate32 that, upon final adoption may be comparable to the Technician license. The Technician licensee should check with the ARRL. Newington, Connecticut 06111. or directly with one of the DOC regional offices. The Toronto office has been quite responsive to requests for reciprocal CB and ham licenses. The address is: Regional Superintendent. Telecommunications Regulation, Department of Communication, 55 St. Clair Avenue, East, Toronto, Ontario M4T 1M2, CANADA.

So where does all of this leave us? Two-meter fm is great for covering long distances through repeaters. and for holding conversations of any duration, but CB - and especially channel 19 - keeps the motorist up to date on road conditions, weather, accidents, and ves, even speed traps. In checking channel 19 around the New York City and Philadelphia areas, there seems to be a decrease of emphasis on spotting "Smokey the Bear" with the "picture taker." In some states, such as Maryland, where there is a reputation for tight law enforcement, I'm sure things haven't changed.

Some states have directed troopers not to talk on their CB radios, but the patrolling officers often listen and learn of potential problems - such as an erratic driver, hijackers trailing tractor trailers, or accidents - before their

dispatcher knows of them.

Is there a place for both types of radios in your car? You bet! With the small physical size of radios, antennas, and the small current demand of sets today, there is no problem installing two radios in most cars.

There have been numerous articles written about how to install equipment in a car, so I won't attempt to discuss the procedure in detail, but one little trick is worth mentioning: Use male and female connectors in the power supply line, and wire all cars and home-station power supplies in the same way. Put the female connectors on the power and the automobile fuse block, and put the male connectors on the radios. In this way, all radios will interchange with all power


sources, making installation and removal of the radios from the car - to prevent theft quick and easy. This system is cheaper than slide mounts, is just as quick, and affords a sure connection to the power source.

Conclusion

CB radio should not be overlooked by the radio Amateur as a useful tool to supplement communications on 2-meter fm and other ham

One idea not discussed before is the use of CB handheld units which are a lot less expensive than the vhf fm equivalent. Installing and adjusting a complicated antenna array, with one ham in the shack and another on the roof or tower, is a lot easier

You've seen CB rigs on bicycles and motorcycles and snowmobiles, but how about this? An RCA CB Copilot installed in this one-horsepower vehicle allows the driver to keep in touch with family or friends.



when radio communication is substituted for "lung power." Clubs providing communications for a public service-activity in a restricted area can easily come up with inexpensive CB hand-held units, whereas few club members have, or can afford, the relatively expensive hand-held Amateur radios being marketed for 144, 220, and 450 MHz.

Sure, CB has its problems with crowded frequencies, unthinking and uncaring people doing their level best to make a nuisance of themselves, but ham radio has those same problems — to a lesser degree only perhaps because of the fewer Amateur stations on the air. Amateurs police themselves, for the most part, and the FCC needs to do relatively little enforcing. except in the most serious cases where Amateurs cannot agree to settle things between themselves. Enforcement of the CB frequencies is another matter, and sheer numbers of CB operators prevent the undermanned FCC field offices from doing anything but a cursory job.

Despite the problems on 27 MHz, there is a need for low-cost personal communications, and the radio Amateur should not overlook its potential. On the other hand, CBers frustrated with noise and interference and limitation of communication distance should consider becoming radio Amateurs. Recent procedural changes have simplified getting an Amateur

*The Novice study aids available include ARRL publications such as Tune In the World With Ham Radio, The Radio Amateur's License Manual, and the Ham Radio Operating Guide; Ameco study guides and cassette tapes; MFJ code-practice oscillator and key. For these and other packaged study material at special prices, write to ham radio's Communications Bookstore, Greenville, New Hampshire

license, although Morse Code is still a requirement.

Five words per minute in code isn't as fast as you may think, and the written test (actually multiple-choice questions, 20 for the Novice and 50 for the Technician/General test) is straightforward. There are numerous aids available from ham radio's Communications Bookstore,* and code and theory classes are offered by Amateur radio clubs and many adult evening schools. Check around, through a local ham, CB or electronics store, or through a county CD radio officer; or put an ad in the local paper. There is always a ham nearby to help those interested in getting their Amateur licenses.

CB and Amateur radio can co-exist, and both serve useful — if different — purposes. Don't sell either one short. Common sense and courtesy is the name of the game.

References

- 1. Part 95.3 (a), FCC Rules and Regulations.
- 2. Part 95.3 (b), Ibid.
- 3. Part 95.87, Ibid.
- 4. Part 95.83, Ibid.
- 5. Part 97.3, Ibid.
- 6. Part 97.79, Ibid.
- 7. Federal Register, Vol. 41, No. 151, August 4, 1976, "Revision of Operating Rules for Class-D Stations in the Citizens Radio Services," page 32678.
- 8. Part 95.83 (b), FCC Rules and Regulations.
- 9. Part 97.61 (a), Ibid.
- 10. T. McMullen, W1SL, "Taking the Mystery Out of Single Sideband," *Ham Radio Horizons*, March, 1977, page 54.
- 11. Part 95.47 (d), FCC Rules and Regulations.
- 12. Part 95.49 (c), Ibid.
- 13. Part 97.61 (a), Ibid.
- 14. Part 97.61 (c), Ibid.
- 15. T. McMullen, W1SL, Editor, FM and Repeaters for the Radio

- Amateur, ARRL, Newington, Connecticut, 1972, page 10.
- 16. E. Tilton, W1HDQ, The Radio Amateurs' VHF Manual, ARRL, Newington, Connecticut, 1972, page 24.
- 17. W. Johnston, WB5CBC, "Calculating Line of Sight Distance to the Horizon," ham radio, November, 1976, page 56.
- 18. T. McMullen, W1SL, Editor, FM and Repeaters for the Radio Amateur, ARRL, Newington, Connecticut, 1972, page 222.
- 19. A. Burr, W5QNQ, "Two Meter Repeater Growth; 1972-1975," CQ, January, 1976, page 35.
- 20. E. White, W1YL, Editor, Ham Radio Operating Guide, ARRL, Newington, Connecticut, 1976, page 69.
- 21. B. DeVries, "Slow Down Good Buddy," *Burlington County Times Accent!* magazine, August 15, 1976, page 2.
- 22. Public Relations Unit, New Jersey State Police, West Trenton,

- New Jersey, per telephone conversation, December 15, 1976.
- 23. "CB Usage Tips," S9, January, 1977, page 84.
- 24. T. Kneitel, WB2All/KEZ5173, "Should we Dump Channel 9?" S9, November, 1976, page 18.
- 25. Part 97.89, FCC Rules and Regulations.
- 26. Part 95.95 (c), Ibid.
- 27. E. White, W1YL, Editor, "Repeater Tips," Ham Radio Operating Guide, ARRL, Newington, Connecticut, 1976, page 73.
- 28. Part 95.121, FCC Rules and Regulations.
- 29. Part 97.1 (a), Ibid.
- 30. FCC District Office, Philadelphia, Pennsylvania, per telephone conversation, December 15, 1976.
- 31. "Census of Amateur Radio Licenses in the USA," *Callbook*, Lake Bluff, Illinois, 1976, page 25.
- 32. "Happenings," QST, December 1976, page 63. HRH

TECHNICALLY SPEAKING, HEATH HAS THE BEST 2-METER AROUND.



Take our HW-2036 Frequency-Synthesized 2-Meter Transceiver for example

Our circuit designs prove it


The HW-2036 offers true digital frequency synthesis for real operating versatility. No extra crystals are needed and there are no channel limitations. Advanced digital circuitry uses a voltage-controlled oscillator (VCO) that is phaselocked to a highly stable 10 MHz crystal-controlled reference. Double-tuned stages following the VCO in the receiver and transmitter provide clean injection signals. The result is a signal that has spurious output more than 70 dB below the carrier (see spectrum analyzer photos below). Additionally, the "add 5 kHz" function is accomplished digitally in the HW-2036 so that no frequency error is introduced.

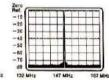
True FM

Careful attention to the transmitter audio circuitry and the use of true FM gives exceptional audio quality. A Schmitt-trigger squelch circuit with a threshold 0.3 µV or less provides positive, clearly-defined squelch action. Other design advantages include diode-protected dual-gate MOS FET's in the front end. IC IF and dual-conversion receiver.

Outstanding Specifications

The HW-2036 puts out a minimum 10 watts and operates into an infinite VSWR without failure. Receiver sensitivity is an excellent 0.5 µV for 12 dB Sinad making the HW-2036 ideal for use in crowded signal areas. We think you'd be hardpressed to find a comparably-priced 2-meter transceiver that gives you the features and performance of the HW-2036.





There's more for the Ham at Heath

Read about other fine Ham equipment and our wide variety of outstanding electronic kits - everything from lamp dimmers to color television is in our big FREE catalog.

Send for yours today!


Heath Company, Dept. 348-340, Benton Harbor, Michigan 49022

HEATH	Heath Company, Dept. 348-34	
Schlumberger	Heath Company, Dept. 348-34 Benton Harbor, MI 49022	

Please send me my FREE Heathkit Catalog. I am not on your mailing list.

Address

City AM-343



In its early days, Amateur radio voice operation sounded much like broadcasting. You tuned in a station, listened awhile perhaps ten minutes or longer - and, when it was your turn to transmit, you turned off (muted) your receiver, turned on your transmitter, and began a monologue of your own. Each time, you manually operated separate switches, one for each piece of equipment that had to be turned off or on. Under these primitive conditions, break-in voice operation was virtually unknown, and those

who tried it looked something like octopuses with hands, arms — even feet — flying.

But the trend of Amateur radio has always been from the complicated to the simple; towards easier, faster, and more efficient operation. Sooner or later, stilted, longwinded monologues (lectures) had to give way to a more natural, relaxed dialogue between hams; something like a two-way telephone conversation. The change did not take place overnight, nor did it arrive without much

experimentation and trial and error.

Push-to-talk


Amateurs and other voice operators who needed to speed up their two-way conversations found that multiple switches could be replaced by a single switch that operated a relay having multiple contacts: A pair to take care of transmitter switching, a pair to handle receiver switching, and others to perform numerous other switching functions. It was just a simple step to mount that

single switch on the station microphone — and push-to-talk (PTT) was born! Now, by simply pushing one switch, an entire sequence of relay-controlled functions could be initiated. PTT is still in use everywhere, and particularly in mobile radio service.

VOX is born

Still . . . there had to be an even better way to turn the equipment on and off quickly; a "no hands" approach that would relieve the operator of the necessity to even throw one switch. Inventors and experimenters asked themselves: "Wouldn't it be great if the human voice could be used to do the switching?" Following this idea, ingenious circuit designers developed the VOX (Voice Operated Transmit) circuit, but they had some clues to help them along the way.

One good clue was the use of sound-activated circuits by photographers who wanted to make stop-action photographs of a bursting balloon, or a bullet in flight. The sound of the explosion, fed through a microphone placed near the action, triggered a circuit that tripped the shutter and electronic flash at exactly the right time. Of course, it was necessary to time the device properly so that the sound caused the tripping action neither too soon nor too late. but this was simple, and workable devices soon became commonplace.



The relative size of the assembled circuit can be seen by comparison with the fountain pen. Input to the board is to the right. The small square component near the first transistor is the trimmer potentiometer to adjust sensitivity. Perforated board makes the assembly easy, and small bolts and nuts serve as connecting terminals.

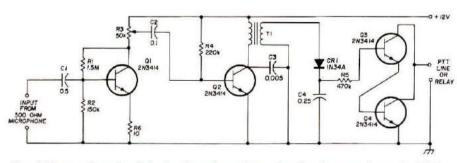
Single-sideband techniques really gave vox operation the boost it needed; or, perhaps, it was the other way around, but regardless of whether the chicken or the egg came first, ssb and vox have been working hand-in-hand ever since. Virtually all of the newer singlesideband transmitters and transceivers incorporate vox circuits. There are, however, some older transmitters - and even transceivers — that do not have vox, perhaps because of their age, or because they were built as inexpensively as possible. If your rig doesn't have a vox circuit, you've undoubtedly wished you had one. Well, you needn't wish any longer, because this

article is intended just for you.

Construction

The voice activated relay vox circuit shown in Fig. 1, is simple and inexpensive. If all of the parts are purchased new at your nearby electronic marketplace, they shouldn't cost much more than about \$4.00. The unit may be built into its own enclosure and plugged into an existing rig that is not to be modified, or it may be built into a transmitter or receiver that you don't mind modifying.

The transformer sells for about \$1.00, and the transistors cost only 15 to 35 cents each. Since you'll need four of them, that's half of the budget. Sockets are not essential, but are useful for testing questionable transistors fresh from the scrap box, and also make it easy to mount them in the finished circuit. The four capacitors should cost about one more dollar, and the potentiometer should sell for about half that amount. Some 2-56 (M2) nuts and screws make convenient and inexpensive IN/OUT terminals. Add to these items a small piece of



Flg. 1. The vox-box circuit is simple and requires only a few inexpensive parts. Wiring is non-critical. T1 is a small transistor interstage transformer, 1000-ohm primary, with a secondary of either 1000 or 2000 ohms, center tapped.

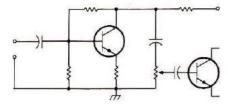


Fig. 2. An audio volume control may be connected as shown here, but requires two more components than the arrangement shown in Fig. 1.

perforated board, and the parts list is about complete.

Capacitor C1 couples the audio from the microphone into the base of transistor Q1. The Q1 emitter resistor adds some stability and helps raise the transistor input impedence. which is desirable to prevent loading the microphone.

Base bias for the transistor is provided by resistors R1, R2, and R3. R2 is connected between the collector and base, which supplies some negative feedback and, therefore, a small amount of additional stability. R3 is the collector load and, since its value is large, Q1 has rather high gain. The whole system has been designed for maximum gain rather than high fidelity, and is satisfactory because it is intended to drive a relay and not a loudspeaker.

To keep size and cost down, an uncommon sensitivity control method is used. If control R4 is moved while the power is applied, there will be a shift in the voltage level developed across capacitor C2. which will appear as a signal at the base of Q2 and will be passed on to the rest of the amplifier. This "noise" could not be tolerated in normal audio circuits, but in this setand-forget system, it is an effective method for adjusting the gain. Fig. 2 shows the more conventional way of connecting a volume control between two stages, but note that it requires two more parts.

Resistor R4 supplies base bias for transistor Q2, while capacitor C3 is a highfrequency bypass capacitor which tends to cut down response to stray rf. The transformer, connected to give a voltage step-up, couples the signal to the diode.

When audio is applied to the input, capacitor C4 rapidly charges to approximately 10 volts, and it slowly discharges through R5. As soon as C4 reaches about 1.5 volts, transistor Q3 drives transistor Q4 into saturation, completing the push-to-talk circuit and turning on the transmitter. A couple of hundred milliseconds after the audio stops, the voltage across C4 falls below 1.5 volts and the PTT circuit opens, putting the rig back in the receive mode.

With the time constants used, the circuit will pick up quickly enough so that the first voice syllable is not missed. and it will not drop out between syllables. The sensitivity control is adjusted so that extraneous noise doesn't trigger the transmitter.

Although some of the commercially built rigs use solid-state switching to go from receive to transmit, many of them use a relay. They probably have a diode across the relay coil to limit the "back" voltage (voltage surge) that appears when the current to the coil is suddenly cut off.

Transistors Q3 and Q4 are still in good condition after extensive tests without a diode across the T-R (transmit/receive) relay. Since the voltage across the coil decays rather slowly, in about 200 milliseconds or so, the surge voltage is quite small, and has caused no trouble. If it is possible to get into your rig and install a diode across the coil, so much the better. If not, its absence isn't likely to cause trouble.

Normally, vox systems have some form of anti-vox (anti-trip circuit) to prevent false triggering caused by received audio getting back into the

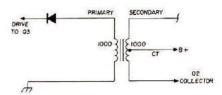


Fig. 3. Audio interstage transformer, T1, is connected as shown here. The primary winding is connected between diode CR1 and ground, and half of the secondary winding is connected between B+ and the collector of transistor Q2. The other half of the secondary winding is not used. Connecting the transformer as shown provides a voltage step-up.

microphone from the loudspeaker. The system presented here was designed for use in a transceiver that has a telephone-type handset. which prevents received audio from getting in where it doesn't belong. In a mobile installation where a close talking microphone is used, the same should hold true.

Normally, the push-to-talk switch in a transceiver grounds a circuit. The unit described here should be able to handle the current and voltage encountered in the average push-to-talk circuit.

As noted earlier, 2N3414 transistors which sell for about 15 cents or so have worked very well. For a little extra safety margin, use a 2N3053 or 2N2102 transistor for Q4. If you would like to provide a longer drop-out time, i.e. the time required to go from transmit to receive, increase the value of capacitor C4. For faster dropout time, decrease the value of resistor R5.

Although there is a fair amount of gain in the system, the layout is not really critical. Follow normal precautions, such as keeping the input circuit away from the output.

When a headset, consisting of earphones and microphone (either commercially built or custom engineered at home), is used in conjunction with the Vox-Box, it makes for a handsfree operation and real operating convenience. HRH

henry radio, a name that says

For over 40 years...dedicated to amateur radio...to offering the finest products...to dependable service.



Still the "hottest little rig on the air," but with a digital readout capability built in. Simply plug in the DG-5 option and you know exactly where you are... transmit or receive. The TS-520S provides full coverage on all amateur bands from 1.8 to 29.7 MHz, 160 meter capability, plus new speech processor, vernier tuning on plate control, superb noise blanker, provision for receive only antenna, RF attenuator, phone patch jacks... plus all the time proven features and reliability of the original TS-520.

The TS-520S \$649.00 DG-5 \$179.00

YAESU

FT-101E



More radio from the radio company! Includes a potent R.F. speech processor, a refined clarifier control for pushbutton, independent clarifier operation. 160 meter crystal included. And all the other features that have made the FT-101 series of transceivers among the world's most popular are still here: 260 watts SSB PEP and globe circling power on CW and AM. 160 to 10 meters range.

The FT-101E FT-101EE...\$649.00 FT-101EX...\$589.00

We stock the Bird Model 43 Wattmeter and accessories.

Prices subject to change without notice.

TEMPO 2020

A unique SSB transceiver providing an unusual combination of advanced engineering



operating features. Operates USB, LSB, CW and AM with 80 through 10 meter coverage. Some of its many features include: phase lock loop (PLL) oscillator circuit, hybrid digital frequency presentation, advanced solid-state design (only 3 tubes), built-in AC and 12 VDC power supplies, CW filter (standard), cooling fan (standard), built-in VOX and semi-break in CW keving, crystal calibrator, and semi-break in CW keying, crystal calibrator and WWV receiving capability, dual RIT control, plus many many more. Tempo 2020...\$759.00 Tempo 8120 external speaker

...\$29.95 Tempo 8010 remote VFO...\$139.00

Henry Radio's

TEMPO "ONE"



. . . a proven name, a proven value. Look at the specifications, look at the price tag, ask any of the thousands of Tempo ONE owners about its reliability . . . and the reason for its unparalleled popularity will be obvious.

Frequency range: All amateur bands 80 through 10 meters • Operates SSB upper and lower sideband, CW and AM

The Tempo "ONE" \$399.00 AC/one, 110-220 volt 50/60 cycle power supply \$99.00 DC/1A, 12 volt DC power supply \$120.00

Now. meet Henry $Radio \dots$





Ted Henry W6UOU LOS ANGELES

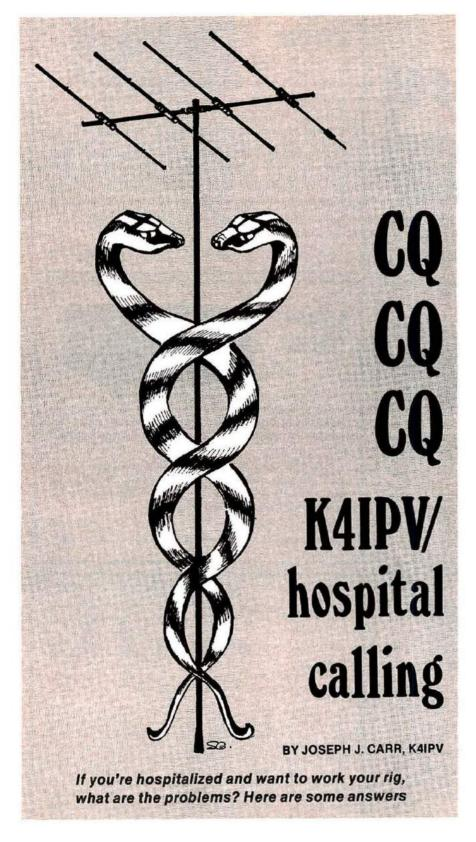


Bob Henry WØARA

Plus a large staff of highly qualified sales and service personnel pledged to serve you. Henry Radio carries large stocks of all major brands. We take trade-ins, sell used equipment and offer better terms because we carry our own financing. Our reconditioned equipment carries a 15 day trial, 90 day warranty and may be traded back within 90 days for full credit toward the purchase of new equipment. Export inquiries solicited. Also, military, commercial, industrial, and scientific users...please write for information on our custom line of high power linear amplifiers and RF power generators.

11240 W. Olympic Blvd., Los Angeles, Calif. 90064 931 N. Euclid, Anaheim, Calif. 92801 Butler, Missouri 64730

714/772-9200 816/679-3127



Professionally I'm part of a medical electronics department in a large University hospital. We recently had to deal with exactly this type problem. A local amateur was hospitalized and wanted to operate his twometer station. In our city we can hit numerous repeaters, so operation would have been very enjoyable for him. At first the patient wanted to bring in a 10watt synthesized mobile rig that was attached to a dc

power supply and later a Drake TR-22. Unfortunately, we couldn't officially sanction any rig, despite the fact that members of our organization are also amateurs. In this article I'd like to present some reasons why sometimes we have to be hardnosed something normally uncharacteristic of amateur radio operators.

Two problems are associated with amateur or CB rigs in the hospital environment. One is interference; the other is electrical safety. The second problem is probably the least known outside the medical electronics field.

Electrical safety

Electrical appliances (including electronic equipment) that are not designed for hospital use can present a significant danger in the hospital environment even though they are normally quite safe to use. Fig. 1 is a simplified drawing of power wiring in most electronic equipment. There's always a capacitance between metal cabinets and the power wiring. and this capacitance can reach surprisingly high values. A 60-Hz leakage current is coupled through these capacitances to the cabinet. In an applicance that has a twowire power cord, you can connect a micro-ammeter between earth ground and the cabinet and read up to several dozen microamperes. Modern equipment, and that includes all equipment used in the hospital, must have three-wire

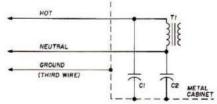


Fig. 1. Simplified drawing of power wiring in most electronic equipment. Capacitance between the power wiring and chassis couples a tiny leakage current onto the cabinet. Normally harmless, this current becomes dangerous if allowed to exceed 10 microamperes not passing down the ground wire.

power cords, in which the third wire is connected to the chassis or cabinet. The third wire is also connected to the ground (not the neutral) of the ac wall outlet. The purpose of this wire is to carry the leakage current to ground, rendering it harmless.

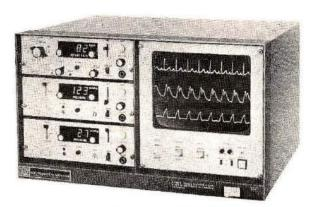
Even if the current were not carried to ground, the current would be of little or no danger under normal circumstances, because it has a relatively low value; and your skin, even when moderately wet, has a relatively high electrical resistance. Some published danger levels put the "threshold of perception" at 5 milliamperes and the "mortal danger region" somewhat above 100 milliamperes. In the hospital environment, however, the

situation is not normal, and we set the danger level at 10 microamperes. Many instances occur in a hospital where the patient's skin is not intact, so electrical current may find a direct pathway to the heart. Such instances include an intravenous injection into the arm, an indwelling catheter of one type or another, or an electrical pacemaker wire. Under these circumstances. electrical requirements fall into a whole new ballpark.

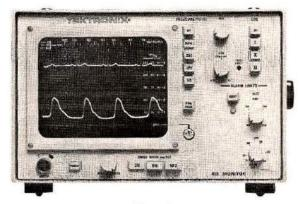
Why do we consider 10 microamperes to be dangerous? It seems to be a ridiculously small amount of current. The 10-microampere number seems to have come from a series of experiments on dogs. In these tests, a 60-Hz ac current of 20 microamperes

caused a fatal cardiac arrhythmia, called ventricular fibrillation, in which the lower chambers of the heart quiver rather than beat normally. The number for humans was taken as one-half this amount, or 10 microamperes.

The maximum amount of electrical leakage current allowed to reach a patient from surrounding equipment, then, is 10 microamperes. Nobody really knows for certain just how much current is actually dangerous to humans when introduced directly into the body. It's always difficult to extrapolate data from animals to humans, but existing data is the best obtainable. (To date, no one has volunteered to undergo electrocution so that good data on humans



Electronics for Medicine




Tektronix



Hewlett-Packard

Fig. 2. Typical medical monitoring equipment (photos courtesy Electronics for Medicine, Tektronix, Hewlett-Packard and American Optical).



American Optical

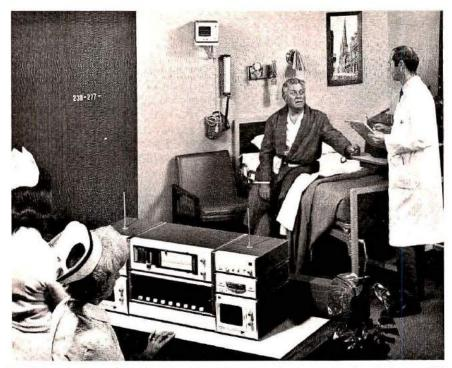


Fig. 3. A radio telemetry unit allows the patient to walk around a designated area while nurses monitor his ECG waveform on a receiver at the central nurses' station (photo courtesy Hewlett-Packard).

can be obtained!)

Although many knowledgeable people feel that the 10-microamperes limit is too conservative, it's one of the published standards accepted by hospitals, clinical engineers, and insurance carriers. Considering the malpractice problem, hospitals tend to observe the most conservative standard.

Most amateur equipment is not built to the exacting standards imposed on manufacturers of medical electronic and other hospital equipment. For example, it's guite common to see two-wire power cords on amateur equipment. Considering the potential for disaster, it's little wonder that such cords are banned. Similarly, most amateur equipment that does have a three-wire power cord uses the inexpensive moldedtype plug, which can lead to a false sense of security. In such plugs the ground wire is often strained to the breaking point, because the ground pin on the plug is off center. If the ground wire breaks, and it often does, the device becomes essentially

a two-wire appliance and is thus dangerous. The only equipment we allow in our hospital is battery operated, which is completely isolated from the ac power mains. So why do we ban battery-powered amateur and CB sets? Here's why . . .

Interference

Fig. 2 shows some of the complex monitoring equipment used to keep tabs on the patient's physiological signals in operating rooms, the emergency department, the intensive care unit, or the coronary care unit. Although medical equipment is built to tighter specs than all consumer equipment and most amateurradio equipment, there is a potential for interference because such equipment is also very sensitive. The electrocardiograph (ECG or EKG) amplifier, for example, must handle a 1-millivolt signal differentially from a source that has anything but good common-mode properties. The electroencephalograph (EEG), which is used to monitor brain waves, is even more sensitive

because it handles signals below 100 microvolts. To make matters even worse, the inputs to medical equipment are connected to the patient through wires up to several feet long. Although these wires are usually shielded, they still act as an antenna, as does the patient's body.

This interference will sometimes show up on the oscilloscope or strip-chart recorder, but in these cases the interference is merely annoying and not of great concern. Doctors and nurses using the equipment will recognize the interference as an artifact, so it will be ignored unless it does not go away. More invidious, however, is the type of problem that could result if the interference altered a value or reading taken from an electronic instrument. In that case there might not be an easily recognized artifact to tip off the medical people.

A second type of interference is overload. intermodulation distortion, or harmonics getting into our own in-house radio systems. There may be several systems in operation, so interference potential from an outside system brought into the hospital might be a little difficult to predict. Typically found in most hospitals are a vhf/uhf page system, a vhf/uhf two-way system for security, a metro-wide radio system to other hospitals and to emergency vehicles (as in the TV show Emergency), and a cardiac ECG telemetry system.

Many, perhaps most, modern hospitals use radio telemetry units to allow certain heart patients to be ambulatory while recovering. These systems (Fig. 3) will radio the patient's ECG waveform picked up by electrodes on the chest to the receiver located at the nurses' station or at a central monitoring console. The patient is allowed to walk around a limited and clearly defined area to get some exercise. The medical staff can

keep tabs on the patient's heart waveform on an oscilloscope connected to the receiver outputs.

A typical ECG telemetry unit consists of several radio channels (8 seems to be a popular number) and appropriate oscilloscopes, heart-rate meters, strip-chart recorders, and alarms. Each patient wears a cigarette-packsize vhf or uhf radio transmitter. The wires that connect the skin electrodes on the patient's chest to the transmitter are also used as the antenna. Fig. 4 is a block diagram of a popular vhf model using direct fm. Amplifier A1 is an instrumentation amplifier consisting of three micropower operational amplifiers in a single package. This stage will have a relatively high centerband gain, but the passband is limited to 0.5 to 40 Hz. Amplifier A1 output is applied to a combination crystal oscillator/fm modulator operating in the 10 to 15 MHz range. Modulation is by a varactor connected in series with the crystal. The A1 signal is applied across this varactor to create a deviation that, when multiplied by the following stages, results in a ± 200-kHz output deviation (same as in fm broadcast transmitters). The carrier is 16 times the crystal frequency.

By amateur and even CB standards, the range of these transmitters is terrible. But then again, they must work only over a short distance. Between the low-power levels (as little as 1 and 4 milliwatts in some models) and the inherent

antenna mismatch, there's a lot

To further complicate matters, the frequencies assigned to these transmitters is often in the guard bands of TV broadcast signals. Although the manufacturer has about 70 to 80 vhf frequencies from which to select, the frequencies in the hospital where I work are:

Channel	Carrier (MHz)
1	174.108
2	180.040
3	186.040
4	194.748
5	198.048
6	204.048
7	210.048
8	215.988

Proper coverage of even a moderate area requires the use of an amplified antenna system, such as shown in Fig. 5. Since the telemetry channels in a vhf system fall in the TV spectrum, it has become standard practice to use TV master antenna-system hardware to acquire these signals. Amplifiers A1-A4 are wideband vhf TV master antenna preamplifiers with a gain of 30 dB. These amplifiers are exactly like those used in apartment building systems. except that the type-F antenna connector has been replaced with a chassis-mount BNC connector. The actual antennas are 17-inch (43cm) whips fitted with a BNC connector so they'll mount directly to the preamplifier input.

Because of the low power levels, it's usually necessary to

use one or more preamplifiers in each corridor where patients are allowed to wander. In our case, two amplifiers are required spaced 30 to 50 feet (9-15m) apart in each of the two corridors that form a right angle with its apex at the nurses' station. The amplifiers outputs and the signals from the two trunk lines are mixed in several two-set combiners. These combiners are merely ordinary TV-type two-set couplers operated backwards. Such devices are passive transformer/resistor/capacitor networks. In our case, though, the two outputs that were to connect to two different TV receivers become the inputs, while the output is taken from the port originally intended to be the input from a TV antenna system. A pair of four-set couplers or a single eight-set coupler is used to divide the signals into eight separate paths for the receivers.

The receivers are singlechannel wideband types with output circuitry designed to accommodate ECG, rather than audio, signals. Most are also equipped with a signal-loss alarm light. If an alarm on the heart rate meter sounds, and the nurse looks up to see a flat baseline on the oscilloscope, she may assume that the patient is in trouble. But this could also be caused by loss of the rf carrier and have nothing at all to do with the patient's condition. An electrode may have come loose or the battery may be dead, which is shown by the signal-loss lamp. Such a problem would be taken care of immediately, but not with the headlong dispatch that medical people put into resuscitation which might be required if the flat baseline had represented a mortal danger.

Amateur operations

You might not see the problems immediately because the amateur vhf/uhf bands fall outside of the ECG telemetry frequency range, and hf bands are below these frequencies. Keep in mind that the telemetry

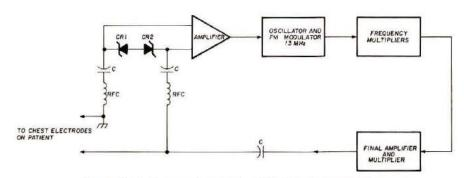


Fig. 4. Block diagram of a popular vhf telemetry transmitter.

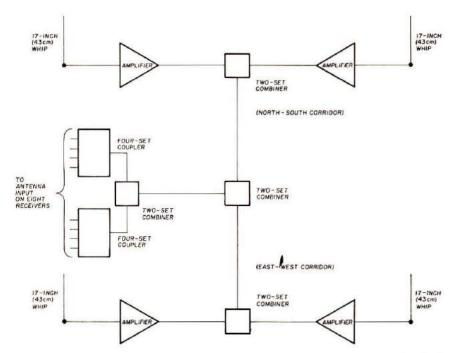


Fig. 5. Master TV antenna system components including wideband 30-dB vhf preamplifiers are used in the antenna system.

channels are close to TV channels, and we do occasionally have TVI problems so interference with medical radio systems is not too unlikely. In the case of ECG systems, we also have the added problem of overload in the 30-dB preamplifiers. When this occurs (and remember your transmitter can present a strong rf field when close to the amplifiers), the amplifier may become nonlinear and generate harmonics and intermodulation products. Also, some early two-meter synthesized or crystal-plexed amateur rigs are known to be full of spurs that could cause problems.

Let's examine a few products that could be generated, and also let's keep in mind that the 200-kHz bandwidth, poor frontend selectivity, and other factors will conspire to create problems — even though the product may be a couple of megahertz from the assigned carrier frequency.

Vhf bands

The 6-meter amateur band occupies 50 to 54 MHz. Its second and third harmonics cause little trouble directly. But look what could happen to that third harmonic in a nonlinear element: The third harmonic of 54 MHz is 162 MHz. This frequency, added to the 10.7 MHz i-f normally used in these receivers, produces 172.7 MHz. This frequency is close enough to our channel 1 to cause potential problems. The fourth harmonic can create direct problems. The fourth harmonic of 50 MHz is 200 MHz, while that of 54 MHz is 216 MHz.

The fourth harmonics from certain six-meter transmitters could knock out our channels 6 through 8! The exact frequencies of concern are 51.012, 52.512, and 53.997 (all ± 200 kHz/4, or 50 kHz). Of course, a fourth harmonic may be hard to generate in the radio, but in an overloaded preamplifier it might just be too easy to generate!

The two-meter amateur band can also cause trouble. Consider the well-known intermod case where the sums and/or differences of two frequencies conspire in a nonlinear circuit to produce a third frequency, (i.e., $2F_1 - F_2 = F_3$). In our area a repeater is on almost every commonly used frequency on

two-meters plus a few frequencies on the higher vhf bands. Many frequencies used for local repeaters will mix to become intermodulation products in the medical telemetry receiver.

High-frequency bands

High-frequency bands are not without problems. We're pretty familiar with the mechanisms of TVI, and they are just as critical on medical telemetry equipment. If you take a sum or difference frequency between certain amateur and CB highfrequency signals, and some that might be in the vhf land mobile or marine bands, you'll find interference. Again, the problem is the nonlinearity of the overloaded preamplifier. A 14-MHz signal mixed with a 160-MHz signal will interfere with our channel 1. In a similar manner, other high-frequency bands mixing with other vhf signals can create problems.

A CB set, even though low powered and on a frequency low compared with the ECG telemetry signals, can create an interference situation. The 8th harmonic of 27 MHz falls almost exactly on our channel 8.

Summary

It takes little imagination, given the facts, to see why hospital electronics personnel are a little skeptical when asked whether an amateur radio operator or CBer should be allowed to bring a rig into the hospital. The in-house people might be sympathetic, and in fact they might be hams themselves; but their responsibility is to the hospital most probably they would require that the rig be taken home. To be sure, we could possibly run interference tests and a safety inspection, but the waters would still be murky with respect to our obligations. Besides, it's normal in hospitals to be understaffed, so such tests would prove a nuisance at least and a burden at worst. Leave your rigs at HRH home — okay?

34

ME-3 microminiature tone encoder

Compatible with all sub-audible tone systems such as: Private Line, Channel Guard, Quiet Channel, etc.

- · Powered by 6-16vdc, unregulated
- Microminiature in size to fit inside all mobile units and most portable units
- Field replaceable, plug-in, frequency determining elements
- Excellent frequency accuracy and temperature stability
- · Output level adjustment potentiometer
- Low distortion sinewave output
- Available in all EIA tone frequencies, 67.0 Hz-203.5 Hz
- Complete immunity to RF
- Reverse polarity protection built-in

\$29.95 each


Wired and tested, complete with K-1 element

communications specialists

P. O. BOX 153 BREA, CALIFORNIA 92621 (714) 998-3021



K-1 FIELD REPLACEABLE, PLUG-IN, FREQUENCY DETERMINING ELEMENTS \$3.00 each



Several weeks ago I decided to see if my transceiver still worked on ssb since I'm usually on CW. I cranked her up on the high end of 20 meters, made sure the final tubes weren't turning pink and gave a listen.

The high end of 20 meters, in the phone band, is a bit different from the lower portion. The stations are only two deep and every 2 kHz there's a net that always tells me they are running emergency traffic from a boy scout on the Island of Gamua to his 112-year old grandmother who thinks he went to the store for bread. This may be a bit exaggerated. but I think you get the idea of the usual conditions. Generally speaking, however, I feel these people do a lot of good.

I found 14.336 MHz clear, so I asked if the frequency was being used. It was. A tremendous signal came on, identified, and told me that he was net control for the Independent County Hunters net - did I want to check in?

Since I'm a cautious person by nature, I inquired what might be the purpose of this organization. I was told they tried to get rare counties on the air so those hams looking for awards could work them. This seemed reasonable to me. and I didn't think I'd get too much traffic for grandmothers. I gave my call, said that I was in Hall County, Georgia, and sat back to drink a cup of coffee while listened. This was not to be - about twenty stations wanted to know who

was in Hall County.

This really threw me; I didn't know I was in a rare county. but since most of the local hams operate two-meter fm, I guess I am probably the only one who operates on 20 meters. The net control asked me to QRZ the frequency to see who needed Hall County, I did. This result was unbelievable; everybody was calling "W4NXD." Compared to this, the DXpedition to the sheikdom of Pistachio seemed to be as popular as a W8 calling CQ DX on 20 CW.

Using my lightning reflexes and years of hot-shot operating, I panicked. There must have been fifty stations on the frequency calling me; well, at least 30; would you believe 10? Seriously, it made Field Day


seem like ten meters.

As I said before, my years of operating came through as I pushed the sweaty mike button and said, "QRZ W1 only!" There, right in my ears, were about a dozen W1s calling me. I sifted them out, wrote the info in my log like a jack rabbit and called QRZ for W2s only.

My only trouble came when I got to W9s (they always do it). There were so many I actually had to say, "QRZ W9s in Wisconsin only." In about 40 minutes I worked close to one hundred stations. Yes, little me in Hall County had been a rare one. I say had, because as of now, Hall County is no longer rare. I took care of that. All total. I worked many more stations over the next few days, but nothing like the first time I checked into that net.

So, if you'd like a quick dance in the spotlight, just check in and see if you're a rare one. Enjoy it while they need you, because nothing is sadder than a once rare county.

HRH



A properly designed filter can tame the beast...

Whatever you call it, the common denominator is "I" for Interference.

The study of interference to consumer products such as TV sets, hi-fis, and the like from radio transmitters is a complex subject. For a primer, see p. 11, "QST Magazine" for March, 1976. We do know that radiation interference can be greatly reduced and perhaps eliminated by the use of a well-engineered, quality-built TVI filter. The low-pass type for the transmitter is at times not enough...a high-pass type for the TV set may also be required. But, here's the rub! If a filter is not properly designed and engineered, it may not work like a filter at all. At the R. L. Drake Company, we've been designing and building filters for over 30 years...since before the days of "Uncle Miltie." And, these are real filters...not toys.

For your TVI answer, choose one or more of the following:

High Pass Filters for TV Sets...

provide more than 40 dB attenuation at 52 MHz and lower. Protect the TV set from amateur transmitters 6-160 meters.




TV-300-HP

For 300 ohm twin lead



TV-75-HP

For 75 ohm TV coaxial cable; TV type connectors installed



DRAKE

Low Pass Filters for Transmitters

have four pi sections for sharp cut off below channel 2, and to attenuate transmitter harmonics falling in any TV channel and FM band. 52 ohm. SO-239 connectors built in.



TV-3300-LP

1000 watts max. below 30 MHz. Attenuation better than 80 dB above 41 MHz. Helps TV i-f interference, as well as TV front-end problems.



TV-5200-LP

200 watts to 52 MHz. Ideal for six meters. For operation below six meters, use TV-3300-LP or TV-42-LP.



is a four section filter designed with 43.2 MHz cut-off and extremely high attenuation in all TV channels for transmitters operating at 30 MHz and lower. Rated 100 watts input.


To receive a FREE Drake Full Line Catalog, please send name and date of this publication to:

R. L. DRAKE COMPANY



540 Richard St., Miamisburg, Ohio 45342 Phone: (513) 866-2421 • Telex: 288-017

Western Sales and Service Center, 2020 Western Street, Las Vegas, Nevada 89102 • 702/382-9470



Improving Receiver Audio Quality

A versatile and inexpensive IC does your ears a big favor

BY IAN MacFARLANE, WA1SNG

Poor audio quality from the receiver is one characteristic of some early transistorized twometer fm equipment. Most of this problem can be traced to a high distortion level, and the rest to insufficient audio power (volume) to fill a noisy location. Most of the old rigs used a pair of transistors in a class-B audio output stage, and could provide no more than about 250 to 500 milliwatts of audio at about 10 per cent total harmonic distortion. If you have ever operated for a long period of time when the atmospheric noise level (static) was high, then you know how tiring noise can be. Distortion acts the same way, as far as your ears

are concerned, and produces the same tiring effect. The problem is compounded by not being able to turn the audio loud enough to help. particularly when you are mobile.

These problems should have gradually disappeared with the introduction, a few years ago. of integrated-circuit audio power amplifiers, but not all manufacturers were quick to incorporate these chips into the audio sections of their products. This has left many of us with unsatisfactory equipment, but there is a solution.

If your fm transceiver has room enough in its cabinet for a two-by-three-inch (51x76mm) printed circuit board, then you are well on your way to a satisfactory audio system.

In the early 1970's, National Semiconductor introduced the LM380N, a two-watt IC audio amplifier, intended for use with a ceramic cartridge in monophonic record players. The LM380 has a voltage gain of 50, but requires only ± 0.5 volt rms drive into its 150kilohm input impedance. The maximum output is 14 volts, peak-to-peak, into an 8-ohm load, eliminating the need for an output transformer. As an additional benefit, the chip has a battery-saving idling current of only 7 milliamperes, and can

38

be powered from a single source that provides between 8 and 22 volts dc.

About the distortion level I mentioned a few paragraphs back: The LM380 has a distortion level of only 0.2 per cent over a 65-kHz bandwidth. and also features a thermaloverload protected, and shortcircuit current-limited, output. The short-circuit current can rise to nearly 1.3 amperes without damage, making it very difficult to blow out this integrated circuit.

Building the amplifier

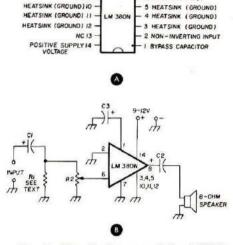
One word of caution. however: The LM380 IC amplifier has only slight tolerance for large power supply transients, and I have a small pile of dead ICs to prove it! Fortunately, this problem occurs only if you run the chip near its maximum rated supply voltage limit, and rapidly connect and disconnect the power supply - as in breadboarding, for example. Avoid these pitfalls, and you'll have no problem. After all components have been wired and soldered in place.

everything is just fine.

Circuit details are given in Fig. 1. Although either the inverting or the non-inverting input may be driven. I discovered that the chip generated a lot of hiss when I first hooked it up. I corrected the problem by driving the inverting input and grounding the unused non-inverting input. This is the method shown on the printed-circuit board layout of Fig. 2.

Capacitors C3 reduces power supply ripple to an inaudiable level, but is optional and may be omitted. For communications-quality audio, capacitor C2 may have a value as small as 250 microfarads; but larger values improve the audio bandpass characteristics and vield more naturalsounding audio.

Unlike many other transistorized audio amplifiers. the LM380 does not have large heatsink fins. Instead, pins 3, 4, 5, 7, 10, 11, and 12 are connected to at least six square inches (39 square cm) of copper foil, which serves double duty as both ground and heatsink. The board pattern



7 POWER SUPPLY GROUND

6 INVERTING INDUST

OUTPUT B

NC 9

Fig. 1. Circuit diagram of the LM380 audio amplifier, showing the top view pin-out diagram of the LM380 at A, and the simple, straight forward hookup with few components at B. All capacitors are 25-volt electrolytic types with axial leads. The value of C1 may be between 1 and 10 μ F, C2 between 250 and 1000 μ F, and C3 between 5 and 10 µF. R2 is the original volume control which may require an extra resistor in parallel as explained in the text.

in Fig. 2 has proven effective even though the heatsink area is minimal. There should be no problems because the amplifier isn't driven continuously during the average QSO, while the two-watt rating is for continuous operation.

To continue to use the original volume control, it may be necessary to add R1. This may be a potentiometer, or a fixed resistor, whose value is chosen to allow the existing volume control to operate over it's original range. The printedcircuit board should be simple enough to be duplicated using an etch resist pen. To provide good heat conduction, the LM380 should be soldered directly to the board, instead of using a socket. Shielded cable is suggested for the input part of the circuit.

This amplifier has given excellent trouble-free performance for nearly a year, but if you ever become dissatisfied with the way it works in your rig, you can use it as a fantastic headphone amplifier in your stereo system.

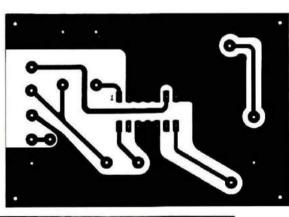
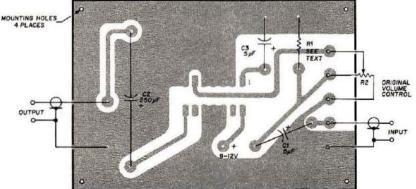


Fig. 2. Full-size printed circuit board layout pattern for the audio amplifier. A foilside view of the board is depicted above. An X-ray view from the component side is shown below.



HRH



One of the greatest pleasures ham radio brings is contact with distant lands. What other organization can boast of daily communication among its members throughout the world?

It's a great hobby and we want to make it more fun for you!

DenTron antenna tuners do just that. Our Super Tuners are the only tuners on the market capable of matching everything between 160 and 10 meters, plus handling 1-3 KW PEP.




- A. The Original Super Tuner 1KW PEP \$129.50.
 If you're new at ham radio you'll find it's invaluable.
- B. Super Super Tuner 3KW \$229.50. If you've added more power to your station it's a must. Both the Super Tuner and the Super Super Tuner match balanced feed, coax, random or long wire. Both transfer maximum power from the transmitter to the antenna.
- C. NEW! The MT-3000A \$349.50. The MT-3000A was designed for the serious ham interested in professionalizing his station. It is a rugged antenna tuner that easily handles 3KW PEP. It has built-in dual watt meters, and a built-in dummy load. The antenna selector switch: (a) enables you to by-pass the tuner direct; (b) select the dummy load or 5 other antenna systems.
- D. 80-10 Wire Tuner \$59.50. Our random wire tuner handles 500 watts and is ideal for the ham on the move.
- E. W-2 Watt meter \$99.50. DenTron's dual in-line Wattmeter allows you to read forward and reflected watts simultaneously.

- F. SuperAmp \$574.50. The SuperAmp is one of the best amplifier values currently on the market. It covers 160-10 meters, and features four 572B triodes in grounded grid. With it add 2000 watts PEP SSB and 1KW CW power. No other amplifier delivers so much at such a reasonable price.
- G. NEW! MLA-2500 \$799.50. The MLA-2500 is one of the world's finest high performance military amateur amplifiers. It was designed for the discriminating buyer who knows and appreciates precision plus power. Coast along with a full 2000 watts PEP input on SSB, 1000 watts DC input on CW, RTTY, or SSTV. The heart of the MLA-2500 is a heavy duty, self contained power supply, and it features 2 Eimac 8875's.
- H. NEW! MLA-1200 \$399.50, external AC supply, \$159.50, DC supply \$199.50. The MLA-1200 shares many fine features with its famous big brother, the MLA-2500, but also has a few distinctive features of its own. It employs a single Eimac 8875, running 1200 watts PEP or 1KW DC. It incorporates the same built-in ALC as the 2500. The MLA-1200 is the smallest 1200 watt linear amplifier on the market, great for your mobile home, boat or car!



First contactitis is only a temporary affliction for the beginner. The symptoms disappear rapidly and recovery is complete. Heed some advice, and reassurance that you'll survive, by someone who made it.

> BY JANICE SHILLINGTON, **WB90JA**





Dear Novice: I have some advice for you. Yes, you have had plenty of advice, and maybe you are having trouble sorting it out right now, so let's think of it as reassurance, instead. The anxieties and fears of passing the Novice exam and making those first few contacts is still fresh in my mind, so I can tell you it does get easier. As an experienced ham of 21/2 years, I know you'll live through it, and love it!

After waiting anxiously for my Novice exam to arrive, I was very relieved to have taken the test for better or worse; at least it was no longer an unknown quantity. It seemed like 10 years before my license came, but it finally did. I had Novice privileges - vippee! Now my hand would touch the key and my signal would be going over the air for the

whole world to hear!

Naturally, as soon as the transmitter was turned on every Morse Code letter completely left my mind. It was a good thing that I had notes. Boy, did I have notes! I even had notes on how to spell my name!

You'll have nerves galore . . . but do it anyway. Dive right in and swim. You have already passed your swimming test. Go ahead, you have earned the right to use the airwaves, the same as your fellow Novices.

Now, looking back, it is easy for me to reassure you. Mistakes don't matter, really. Just be sure to give the calls correctly, even if you must start over 10 times, and identify every 10 minutes, you will make it.

Of course your rig must be in good working order, but you can see to that before you

Two-meterfm provides a chance for many chats through the local repeater or on simplex. The handheld unit is great for one of my favorite pastimes - fox hunts. The voice privileges needed to operate on the two-meter band come as a welcome reward for the experience you gain on the lower bands, and for the study you devote to the license manual





Antenna work is part of the fun of amateur radio too. The Hy-Gain 14AVQ vertical antenna serves well for the Novice bands and for frequencies used by the General Class licensee too.

actually take the plunge and go on the air. Practice with a dummy load connected instead of an antenna. Get familiar with the equipment so you can concentrate on the operating.

This is what the Novice bands and programs are for to get experience. The only way to get the experience is to get on and operate. Even after 21/2 years I will send a word and make a mistake, and sometimes I keep making the same error, but that doesn't stop me. I just xxx out with di di di di di di dit (the error signal), and start over eventually it comes out okay. I really like CW, and I use it whenever I get a chance. No one is laughing at you; we all had to go through it. Many hams really enjoy helping out newcomers to repay the kindness which they received when they started out themselves.

To me amateur radio is not so much resistors and transistors, but it is people. I like to talk to people — they are all interesting. Through amateur radio I can reach out to the whole world from my ranch home in a small suburb. Imagine that! You can do it, too.

"What will I say?" Don't worry about it; there's plenty to talk about. In the first place,

you all have a common bond in your struggle to master the Morse Code, and in hitting the books for the theory. Then you all had to get your station set up to operate. Perhaps you are interested in the other fellow's antenna because you might want to build one like it. You can ask about his experiences with the antenna (or his rig, or key, or any piece of equipment). You might be interested in how and when and where he got his ticket, or what he does for a living. If you talk to someone who lives near Niagara Falls, you can ask what they are like. I talked to one fellow who lives near Yellowstone Park. He has a fascinating sideline; he picks up moose antlers after they have been shed, and then

carves them into things to sell. Then there is always the weather. You can make some interesting comparisons, like, here we are in cold and snow in Illinois, talking to a ham in Germany who is watching the raindrops. Or, here I am enjoying some nice fall weather and talking to a man up in Canada, sitting by a window and watching people ice fishing on a lake.

The time will go fast - you'll both give signal (RST) reports, location (QTH), names, and QSL information — but by then the signals may start to fade, or one of you has to leave to do something else. Has half an hour gone by already?

Incredible!

Are you going for the next higher grade of license? Just

The fox went that way . . . A hidden transmitter is called the fox, and we have great fun trying to outwit him. My two girls enjoy the sport almost as much as I. The Wheaton Community Radio Amateurs Club sponsors many foxhunts — and I have just been elected treasurer.





Six-year old Patti and eight-year old Karen join Tom and I in the radio shack. The equipment is out of sight behind us, but it covers the amateur h-f bands and two-meter fm. We have a cozy corner from which we can talk to friends all over the world.

take it one step at a time. I remember studying for the Novice license, and looking at the General and Extra study material and thinking, "I will never, never, get all that." But you can - one step at a time. There are many books and classes, and willing hams, to help you study for the tests. I have always found that the FCC tests were a challenge. If it was too easy, you would not have the thrill of accomplishment that comes when you finally do pass.

I found that the tests were fair. Studying various books, especially the ARRL License Manual, helped me to feel ready for whatever the tests could throw at me. I always went to take the exams with the attitude that I would give it my best shot and if I flunked, so what? The earth would not

tremble nor the oceans run dry I would simply come back next month. After taking an exam I would look back in the books to see if I had answered correctly. Sometimes I did, sometimes I didn't, but the answers were there. Maybe the question was upside-down or backwards, but it was there.

So dive in and have fun. Enjoy amateur radio and explore the different avenues of interest. I have never worked OSCAR, but it was a thrill to listen to a satellite. You can meet a lot of local hams and make a few friends on two meters. Radio clubs have a lot

The ARRL License Manual and other study guides are available from ham radio's Communications Bookstore, Greenville, New Hampshire 03048.

to offer and there's plenty to do in them. There is public service work in the Emergency Corps, and you can handle messages on nets that meet every night on the air. Contests can be a great experience; I've only operated in one but it was a ball. You certainly have a wide choice of activities to enter.

My husband, WB9OKL, and I have just started fox hunting. That is where one ham (the fox) hides and transmits. All the others (the hounds) try to locate him by listening to his signal with directional devices. We fox hunt as a family - my two little girls love it, and are always asking if we have found the fox yet. Knowledge of the area and roads is helpful.

I like to relive the hunt afterward: "If I had just gone one more block and turned here" or, "If I had just gone down the hill and across the lake (it was frozen) I would have nabbed the fox." The friendly competition is a lot of fun.

So, smile, jump in, and enjoy ham radio. When your hands tremble and your palms get sticky, remember that it has happened to all of us. It will soon get easier, honest.



"Ever since somebody ripped off Judge Parker's unit this town has been bad news for radio thieves.'



COMM CENTER 40 PAGE HAM-LINE CATALOG **AVAILABLE FOR \$1.00** (REFUNDABLE WITH FIRST PURCHASE)

> TOM W3ZSX JIM WA3HQR LOUIE WASYMH STAN WB3CJI DOUG WB3ECZ

9624 FT. MEADE RD. LAUREL, MD. 20810

AREA CODE 301 - WASHINGTON 953-9535 - BALTIMORE 792-0600

AMERICAN MADE STATE-OF-THE-ART



77/78 AMATEUR RADIO EQUIPMENT DIRECTORY





Here's everything you want to know about Amateur Radio Equipment. Featuring descriptions, specification, prices and pictures. A one stop buying and reference guide to all your amateur needs. The new 77/78 supplement (32 pages) updates the 1977 Edition plement (32 pages) updates the 197/ Edition and brings the total number of pages to 168 (2 volumes). Almost 100 manufacturers/distributors are included. Only \$3.50 (plus postage and handling) for both volumes! Send for your directory today! (The 77/78 supplement is available for \$1.00 postpaid if you have already purchased the 1977 Edition.)

KENGORE CORPORATION, Dept. A 9 James Avenue Kendail Park, N. J. 08824

Please send the 1977/78 AMATEUR RADIO EQUIP-MENT DIRECTORY (2 volumes). I'm enclosing \$3.75 (\$3.50 plus 25¢ postage and handling —U.S. only.) Canadian orders \$4.00, Foreign orders \$5.00 (air).

Name/Call Address

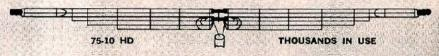
City

State

Zip

HALF-SIZE FULL PERFORMANCE Multi-Band HF Communications Antennas

ESPECIALLY SUITABLE FOR THE NEW AMATEUR



MOR-GAIN H	D DIPOLE SPECIFIC	CATIONS	
MODEL	BANDS	LENGTH	PRICE
	(Meters)	(feet)	
40-20 HD	40/20	36	\$49.50
40-10 HD	40/20/15/10	36	59.50
80-40 HD	80/40 + 15	69	57.50
75-40 HD	75/40	66	55.00
75-40 HD (SP)	75/40	66	57.50
75-20 HD	75/40/20	66	66.50
75-20 HD (SP)	75/40/20	66	66.50
75-10 HD	75/40/20/15/10	66	74.50
75-10 HD (SP)	75/40/20/15/10	66	74.50
80-10 HD	80/40/20/15/10	69	76.50
NOTE: 75 met	er models are factory	tuned to	resonate at

3950 KHz. (SP) models are factory tuned to resonate at 3800 KHz. 80 meter models are factory tuned to resonate at 3800 KHz. 80 meter models are factory tuned to resonate at 3650 KHz.

WHY MOR-GAIN?

NOVICE LICENSE OPERATION. The MOR-GAIN HD Dipole is the ideal antenna for the new or Novice operator. As the Novice progresses to higher license classes, he can easily re-tune the HD Dipole to the new frequencies of his higher license frequency privileges. The HD Dipole is thus a one-time investment. HD Dipoles are available for all Novice frequencies.

LEAST COST. Dollar for dollar, the HD dipoles are the highest performance least cost multi-band antennas on the market today. For Example: the 5-band 75-10 HD dipole costs less than \$15.00 per band - an unbeatable low cost.

LIMITED REAL ESTATE. Where real estate for antenna installation is limited, the HD dipole is the ideal solution. Operation on 80/75/40 meters is now possible since the HD dipole is only half the length of a conventional half-wave dipole. For all-around operation, the HD dipole will outperform any trap loaded horizontal or vertical dipole. Contact your favorite dealer or order direct from MOR-GAIN today. Write for fully descriptive

Lowest

Op.

Manufactured & Guaranteed by

MOR-GAIN HD Dipoles . .

One half the length of conventional half-wave dipoles. Multi-band, Multi-frequency.

Maximum efficiency - no traps, loading coils, or stubs.
 Fully assembled and pre-tuned - no measuring, no cutting.

Proven performance - more than 10,000 have been delivered.

Permit use of the full capabilities of today's 5-band xcvrs.

One feedline for operation on all bands.

Lowest cost/highest performance antenna on the market today.

Highest performance for the No-vice as well as the Extra-Class

Guaranteed ONE YEAR.



MOR-GAIN 2200N South 4th Street Leavenworth, Kansas 660 (913) 682-3142



the famous HAM·KE


The keys that are easy to put your fingers on!

JUST DIAL



Model HK-1

- Dual-lever squeeze paddle
- Use with HK-5 or any electronic keyer
- Heavy base with non-slip rubber feet
- Paddles reversible for wideor close-995 finger spacing



Model HK-2


Same as HK-1, less base for incorporation in own keyer

Model HK-3

- Deluxe straight key
- Heavy base no need to attach to desk
- Velvet smooth action

Model HK-3A

 Same as above less base \$9.95



Navy type knob. only \$2.75

Model HK-4

Base only

. Combination of HK-1 and HK-3 on same base

with rubber feet \$12.00

Terminals, red or black, \$ 75 each



Model HK-5 Electronic Keyer

lambic Circuit for squeeze

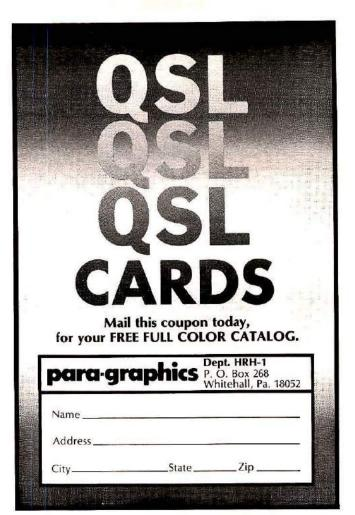
- keying
- Self-completing dots and dashes
- Dat memory
- Battery operated with provision for external power
- · Built-in side-tone monitor
- · Speed, volume, tone and weight controls
- · Grid block or direct keying
- For use with external paddle, such as HK-1

Same day shipment . . . PREPAID

We welcome the use of your







MORSE CODE COURSES



Specially Designed for Beginners

OUR 2 NOVICE COURSES TAKE YOU FROM DAY I (NO KNOWLEDGE OF ANY CODE) THRU 6 OR 8 WORDS PER MINUTE.

NO CLASSES-LEARN AT HO

OUR NEW METHOD SUCCESSFULLY USED BY PEOPLE FROM 10 THRU 65 YEARS OLD. PLENTY OF PRACTICE MATERIAL.OUR 6 & 7 CASSETTE METHODS SUCCEED WHERE I & 2 FAIL

INCLUDES EXCLUSIVE NOVICE TRAINING SCHEDULE ALL REFERENCE MATERIALS, CHECKING SHEETS TO VERIFY ACCURACY, INFO ON OTHER HAM LICENSE REQUIREMENTS.


STANDARD 2 TRACK NOMAURAL CASSETTES PROVIDE 60 MINUTES EACH OF SCIENTIFICALLY PREPARED CODE PRACTICE (LETTERS, NUMBERS, PUNC-TUATION CODE GROUPS, WORDS) CASSETTES ARE DESIGNED TO MINIMIZE

	LEA	mu iu p	LLAIC	AUS, CHEF	MAILE HER MAICHIAL			
SET	1	0 - 6	WPM	(Novice	License)	6	CASSETTES	\$15.9
SET	2	0 - 8	WPM	(Novice	License)	7	CASSETTES	17.9
SET	3	7-14	WPN	(General	Class License)	3	CASSETTES	8.9
Firs	t clo	as post	age an	d handling	required per CASSETTE			0.4

SPECIALISTS -- OUR ONLY PRODUCTS ARE TAPE COURSES THE HERRMAN CO.

DEPT J, BOX 1101, LARGO, FLA. 33540

CLUBS-GROUPS CLUBS-GROUPS ANY 10 OR MORE SETS 5% OFF + 25 C PER CASSETTE 151 CLASS SHIPPING



Always Came Back

A perfect station and a skillful operator

BY A. DAVID MIDDELTON, W7ZC

It's a mid-summer day, just prior to World War One, in a small town in the West Virginia hills. We are standing outside a neat wooden shack in the back yard of an ordinary home. In one wall of the shack is a round hole covered with glass. A ship's porthole?

Take a peek in through this porthole. There is a small boy intense, concentrating sitting in front of a

complicated-looking set of electrical equipment.

His nimble fingers move dexterously over the array of switches and knobs. He adjusts the receiving set. You recognize, now, that this is a wireless outfit, circa 1917.

The boy leans back, a smile of victory on his keen young face. His eyes roam over the map-filled walls. Now he leans forward, slams shut a switch

on the desk, and his fingers beat out a steady tattoo on the lever key on the desk. He sends a streak of code, then shuts off the sending set. He smiles contentedly as he makes an entry in his log book. He is oblivious to us. Do not worry, we are not disturbing him.

As we watch, the lad calls up station after station scattered over the entire United States. He appears to be exchanging message and signal reports with them. There is seemingly no limit to the range of this station, and to the skill of the operator.

We are impressed. This wireless station looks to be equipped with the very latest apparatus, according to all contemporary magazine layouts

we have seen.

Overhead we can look up and see long, gleaming strands of copper wire hung between wide spreaders on huge poles. A fanleadin comes down and connects to the wall insulator in a professional fashion.

Although our young operator has to wait his turn, he never fails to raise any station he calls. For — at this station they always came back!

The quiet of the mid-summer day is punctuated only by the sound of switches being thrown in the wireless shack, by the exclamations of the young lad at the controls, by the rising whine of the rotarygap wheel, followed by the flashing spark of the transmitter. Our noses tingle as a fleeting scent of ozone filters out to us.

Truly, this is an unusually



successful wireless station to be able to reach out and to raise and talk to those distant stations.

To what can the success of this station be attributed? The excellence of the elaborately constructed equipment? The location of the station? Could it be just good propagation characteristics? Or, maybe it could be entirely due to the operating and engineering skills of the station builder and operator.

Who is this lad, anyway? As station owner and operator, his certificate of station license and call assignment are right there on the wall. Let's look.


But, please, don't look too closely at that certification. You would be surprised to learn they are only painstakingly well-done facsimiles of the real thing. even though they look legal enough!

Move up closer, old friend, and let's take an understanding look at the entire layout. No. do not disturb the boy. He is lost in his work and is roaming the wide world — in his fashion. He will not know we are watching. He is lost in his

imagination!

Above us rise the poles, but on second look they are not as tall as they appeared. Just trimmed saplings and not very high at that! Back-guys hold up the crooked poles against the strain of the big antenna. The wide spreaders are sticks carefully patched and spliced. The shining glass insulators? Why, they are necks from medicine bottles, carefully cut off (the old burning-string technique), and smoothed down. Those long spans of copper wire? Old friend, there are scores of Western Union splices in those spans. How else could one get those long lengths except by splices, when the only source of wire was odd lengths of discarded house wire? How come the copper shines so brightly? Did you ever hear of stripping the insulation off wire by pulling it through a hole in a board, and

then by cleaning off the tar residue with lots of elbow grease and wet sand? The fan leadin connects to a bolt running through the glass insulator. Yes, the glass is cracked. In spite of lots of care and plenty of time in rotating



the broken-off-file bit the glass finally cracked; it usually did. Glass baking dishes were hard to come by

On the wall, inside the shack, see that porcelain-based antenna change over switch and the power-on switch? Take another look. That porcelain base is merely an excellently painted board - done with white enamel! Do the fittings on the switch look familiar? Yes, they should, for they are strips, brackets, and fittings from an old Meccano construction set. The switch handle? Oh, that is a pot holder.

On the operating desk sits a beautifully constructed receiver in the 1917 style. A loose coupler, a crystal-detector stand with swivel arm, and a condenser block to which is connected the leads to the earphone. Those leads? Just plain old carpenter's twine, but they do look like wire and they are flexible. However, the 1917 earphone was only a single unit, and it looks strangely like a watch case (which is what they called earphones in those days). It should, for that is exactly what it is: an old watch case carefully fastened to a head strap that could be made of only one thing - a corset stay, skillfully bent!

The loose coupler! Say, that is not wire around the forms, it is more string! The forms? Why, they are metal cans. But does not there appear to be a bright copper sheen to the open-surfaced strip on the wire for the contact to run upon? Just a strip of golden radiator paint, old friend.

The rotary gap machine. Is that, too, a model? Yes, that unit is cleverly done, with great pride. There is a wooden rotor wheel and cut-off bolts in the right places for studs. Note that it does not turn very fast with that over-worked motor. Take another look at that motor. Sure, it's the one available to a kid from an Erector set! Now, that did take some skillful horse-trading to get that motor away from its previous owner. The spark-coil looks strangely like a battered Ford coil (which it is) but to the lad, it is a Thordarson 1/4 kW transformer.

The transmitter coils are just more patched shiny copper wire but the dowel pins and end pieces are properly made and assembled. The unit looks

About this story

"They Always Came Back" has been in print before, for a limited segment of amateur radio.

It was published by the Antique Wireless Association as Monograph number 3. Members of that association received it well, and thanks are due to the AWA and to Bruce Kelley, W2ICE, for permission to present it here for the readers of Horizons, where we hope it will please both the newcomer and the old-timer.


The drawings for "They Always Came Back" are by Jim Triggs, son of W2YBK. Jim has done many fine illustrations for Gun Digest, True, and other publications. This was Jim's first crack at antique wireless gear; there may be an inadvertent short circuit here and there.

But the single finger on the key is a deliberate rebuke to Jim's OM (W2YBK) who learned to send Morse Code with his hand bandaged up, only one finger outside, due to poison ivy!

just like the pictures in the W. B. Duck Co. catalog.

The condenser blocking unit at the earphone leads? Another simulation; this time a block of wood painted black. All other parts of the entire stations are mockups - just make-believe units that resemble the real thing.

Sure, it's a laugh! But, old friend, please do not mention it out loud. What does it matter? To us, it is a make-believe wireless station. To the boy it's as real as life. He can roam the ether, talk to ships at sea, and to land stations all over the map. He can perhaps, in his imagination, talk directly to the operator aboard one of the new dirigibles he has read about. To top it off, NAA will probably reply to his calls! Youth, plus imagination, knows no barriers!



Be careful not to disturb him. Let him tinker with the cat's whisker and his piece of coal (well, it does look like galena!). Let him operate switches, pound his hand-made key and start and stop his rotary in the approved fashion.

Do not laugh, old friend. Some day you might envy this lad. He might turn out to be one of the really greats in amateur radio, for he has already discovered its deepest secrets, and understands its capabilities and techniques!

Come with me, let us steal silently away and let the boy operate. For now, and probably for the only time in his life they'll always come back to his HRH calls!

AMATEUR PRODUCTS GALORE!

Forget crystals forever with the exciting new IC-22S, 146-148 MHz, 10 watt mobile transceiver. Includes 22 channels programmed by you to any 15 kHz channel between 146 and 148 MHz. Optimized mobile versatility at a hard-to-beat price. Call us today!

YAESU



FT-101E TRANSCEIVER

Popular? I guess! Over 200,000 units of this FT-101 series are in service around the world. 10 thru 160M, SSB, CW, AM, built-in WWV reception, solid state, RF speech processor, VOX, AC or DC operation are some of the many reasons for this rig's popularity. We'll be happy to discuss the many fine features of the FT-101E with you today,

KENWOOD



TS-520S
160-10M TRANSCEIVER

Ask around about Kenwood's TS-520, It's in constant use around the globe and has a record of reliability that is universally admired. USB, LSB, CW, operates AC or DC (with optional DS-1A converter), WWV receiver, RIT, VOX and noise blanker are some features that make the TS-520 a very welcome companion in your shack. very welcome companion in your shack.

Also, come in and ask about the **NEW** Kenwood TS-820 that has all of the great features found in the TS-520 plus so many truly unique operating advantages that it is the Pacesetter of the industry.

Multi 2700 all-mode transceiver has too many well thought out features to list here. FM, SSB, AM, CW, 2 way OSCAR (2m xmit, 10m rcv), 143-149 MHz coverage, 12 VDC/115VAC. Built in VFO, 10 watts out. Come in today for complete details.

Call or visit with us today for assistance in selecting the Amateur product that is the most likely to meet your operating requirements.

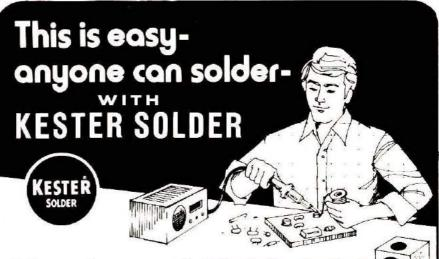




RSE HAM SHACK

1207 W. 14 MILE, CLAWSON, MICHIGAN 48017 313-435-5660





Handymen! Hobbyists! DO-IT-YOURSELF

Let Kester Solder aid you in your home repairs or hobbies. For that household item that needs repairing — a radio, TV, model train, jewelry, appliances, minor electrical repairs, plumbing, etc. — Save money — repair it yourself. Soldering with Kester is a simple, inexpensive way to permanently join two metals.

When you Solder go "First Class" - use Kester Solder.

For valuable soldering information send self-addressed stamped envelope to Kester for a FREE Copy of "Soldering Simplified".



KESTER SOLDER

Litton 4201 WRIGHTWOOD AVENUE/CHICAGO, ILLINOIS 60639



NEW SIGMA XR-3000D LINEAR AMPLIFIER

INTRODUCTORY \$789



2 DAY AIR SHIPMENT ANYWHERE IN U.S. \$35. ALASKA AND HAWAII SLIGHTLY HIGHER.

- FULL BAND COVERAGE 160-10 METERS INCLUDING MARS.
- 2000 WATTS P.E.P. SSB INPUT. 1000 WATTS INPUT CONTINUOUS DUTY, CW. RTTY & SSTV
- TWO EIMAC 3-500Z CONSERVATIVELY RATED FINALS
- ALL MAJOR HV AND OTHER CIRCUIT COMPONENTS MOUNTED ON SINGLE G-10 GLASS PLUG IN BOARD. HAVE A SERVICE PROBLEM? (VERY UNLIKELY) JUST UNPLUG BOARD AND SEND TO US.
- HEAVY DUTY COMMERCIAL GRADE QUALITY AND CONSTRUCTION SECOND TO NO OTHER UNIT AT ANY PRICE!
- WEIGHT: 90 lbs. SIZE: 9½" (h) x 16" (w) x 15¾" (d).

\$40

\$10

\$6

\$30

CUSTOM COMPUTER GRADE COMMERCIAL COMPONENTS, CAPACITORS, AND TUBE SOCKETS MANUFACTURED ESPECIALLY FOR HIGH POWER USE-HEAVY DUTY 10KW SILVER PLATED CERAMIC BAND SWITCHES . SILVER PLATED COPPER TUBING TANK COIL . HUGH 4" EASY TO READ METERS-MEASURE PLATE CURRENT, HIGH VOLTAGE, GRID CURRENT, AND RELATIVE RF OUTPUT • CONTINUOUS DUTY POWER SUPPLY BUILT IN • STATE OF THE ART ZENER DIODE STANDBY AND OPERATING BIAS PROVIDES REDUCED IDLING CURRENT AND GREATER OUTPUT EFFICIENCY • BUILT IN HUM FREE DC HEAVY DUTY ANTENNA CHANGE-OVER RELAYS AC INPUT 110V OR 220V AC, 50-60Hz
 TUNED INPUT CIRCUITS
 ALC-REAR PANEL CONNECTIONS FOR ALC OUTPUT TO EXCITER AND FOR RELAY CONTROL . DOUBLE INTERNAL SHIELDING OF ALL RF ENCLOSURES . HEAVY DUTY CHASSIS AND CABINET CONSTRUCTION AND MUCH, MUCH MORE.



SIGMA RF-2000 SWR & POWER METER Introductory Price \$29 Cal PWR Scales 200W-2000W Freq Range 3.5 - 150 MHz Please do not confuse the RF2000 with similar appearing lower priced units -RF2000 is an individually calibrated professional quality instrument - Unequaled at many times the Size 7" (w) x 2%" (h) x 2 1/3" (d).





NEW AM/FM ANALYZER SIGMA AF-250L

INTRODUCTORY PRICE \$199

Deviation/Modulation Meter - FM: 0-20 KHz. AM: 0-100%. Size: 5½ (h) x 10¼" (w) x 7¼" (d) Weight 7 lbs. Frequency: 1.8MHz-520MHz



ALSO MODEL AF-2511 W WITH BUILT IN 125 WATT CALIBRATED WATT METER & DUMMY LOAD. PRICE \$289. PLEASE WRITE FOR COMPLETE INFORMATION

NEW-CDR HAM ROTATORS-Reg. \$159.95 \$125.

STANDARD **NEW 2 METER** FM TRANSCEIVERS Model SRC 146A SPECIAL SALE

SRC 146A 4 Xtals 34/94 and 94/94 USA 2 Deluxe Base Charger PT3644 Leather Case 19 Rubber Ant and Whip NI-Cads Reg

Our Price \$279 NEW!!! Touch Tone pad completely wired and ready to plug in-\$69.00



NEW! FMSC-2 **SCANNER** FOR KDK FM-144

14 CHANNEL PROGRAMMABLE INTRODUCTORY PRICE \$109



NEW! 7400 SCANNER

FOR KENWOOD TR-7400A 14 CHANNEL PROGRAMMABLE INTRODUCTORY PRICE \$109

NEW -

TEMPO

2020



FMSC-1 - \$169



7400 Scanner II-\$189

TWO NEW SCANNERS!

FMSC-1 Scanner for KDK FM 144 and 7400 Scanner II for Trio-Kenwood TR-7400A. • Full scan 146 and 147 MHz consecutively or 1 MHz, or any MHz range • Scan rate: 1 MHz/2 seconds adjusta-ble) • Controls: Scan/Hold, Latch/Delay, 600 KHz offset (off, up. down), program 1 MHz . Simple installation.



ACCESSORIES FOR KDK FM 144

FMPS 4R	Regulated AC/PS	349
FMTP 1	Touch Tone Pad	559
FMTP 2	Touch Tone Pad with 10 Number	
	Programable Memory	399
FMMC-1	Microphone with Built in	
	fouch Tone Pad	\$59
FMTO 1	Private Call Becoder for use with and	
	Programed by Any Touch Tone Pad	\$129
SC-12A	Audible Tone Encoder Decoder	\$119
FMSC 1	Scanner - Random, Any Range	\$169
FMSC 2	Scanner - Programable, 14 Channels	\$109
MARS CAP	Option Kit - Any Frequency	
	Any Split	\$12
FMOF-1	Offset Option Kit - 2	NAV-RED
	Extra Positions, Crystals Required	519
FMDF 2	±1 MHz Offset Option Kill	
	(No Crystals To Buy)	\$19
FMTEL	Sub Audible Tone (100 Hz -	
THE P.	Adjustable 67 203 Hz1	\$29
FMAI 1	* Wave Portable Antenna for Hotel.	223
1 0000	Motel or Apartment	\$7.95
Estra DC Co		\$3 50
	5 Pin Din Plug	\$1.50
	ual (Extra)	\$5 00
Service Man		\$2.00
	racket (Extra)	
Mercan park pa	SENCE (CTIM)	\$6.00



A brilliant new SSB providing advanced transceiver engineering and unique operating







Sunthesized VHF. FM Transceiver 25 watts output. 600 kHz and 1 MHz offsets built in. Please write

for complete information and SPECIAL INTRODUCTORY PACKAGE PRICE.

ATLAS 210X-215X and 350-XL Please write for special bonus and package offers.







ATLAS, COLLINS, DEN TRON, CUSHCRAFT, BIRD, STANDARD, KLM, HYGAIN, KENWOOD, TEMPO, MINI-PRO-DUCTS, MIDLAND, VHF MARINE, EIMAC, ICOM, AMCOMM, etc. Plasse AMCOMM.

8817 S.W. 129th Terrace, Miami, Florida 33176

Please Note: We will be closed for annual vacation. August 12-21. Prices subject to change without notice

COURTEOUS PERSONAL SERVICE—SAME DAY SHIPMENT . TELEPHONE: (305) 233-3631 • TELEX 51-5628 • STORE HOURS: 10-5 MON.- FRI.

OUR CREW: S.I. GREGORY WA4KGU Owner/Gen. Mer.

J.R. MAGGIO Mgr. W8CXL

S.E. GLICKMAN WB4HF1



NOTICE: 73 MAGAZINE printed an untrue report in the June, 1977, issue regarding the KDK FM144. They are now printing a retraction regarding this untrue report. The FM144 does not need tuning to cover the full 5 MHz range

NEW! FM144-10SXRII

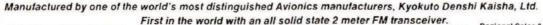
All Solid State-PLL digital synthesized — No Crystals to buy! 5KHz steps — 144-149 MHz-LED digital readout PLUS MARS-CAP.*

- 5MHz Band Coverage 1000 Channels (instead of the usual 2MHz to 4MHz -400 to 800 Channels) ● Priority Channel ● Audio Output 4 Watts ● 15 Watts Output Unequaled Receiver Sensitivity and Selectivity — 15 POLE FILTER, MONOLITHIC CRYSTAL FILTER AND AUTOMATIC TUNED RECEIVER FRONT END — COMPARE!!
- Superb Engineering and Superior Commercial Avionics Grade Quality and Construction Second to None at ANY PRICE.
 - · FREQUENCY RANGE: Receive: 144.00 to 148.995 MHz, 5 KHz steps (1000 channels). Transmit 144.00 to 148.995 MHz, 5 KHz steps (1000 channels) + MARSCAP.*
 - FULL DIGITAL READOUT: Six easy to read LED digits provide direct frequency readout assuring accurate and simple selection of operating frequency
 - AIRCRAFT TYPE FREQUENCY SELECTOR: Large and small coaxially mounted knobs select 100KHz and 10KHz steps respectively. Switches click-stopped with a home position facilitate frequency changing without need to view LED'S while driving and provides the sightless amateur with full Braille dial as standard equipment.
 - · FULL AUTOMATIC TUNING OF RECEIVER FRONT END: DC output of PLL fed to varactor diodes in all front end R-F tuned circuits provides full sensitivity and optimum intermodulation rejection over the entire band. No other amateur unit at any price has this feature which is found in only the most sophisticated and expensive aircraft and commercial transceivers.
 - TRUE FM: Not phase modulation for superb emphasized hi-fi audio quality second to none.
 • FULLY REGULATED INTEGRAL POWER
 - SUPPLIES: Operating volgate for all circuits, i.e., 12v, 9v and 5v have independently regulated supplies. 12v regulator effective in keeping engine alternator noises out and protects final transistor from overload

- · MONITOR LAMPS: 2 LED'S on front panel indicate (1) incoming signal-channel busy, and (2) un-lock condition of phase locked loop.
- DUPLEX FREQUENCY OFFSET: 600KHz plus or minus, 5KHz steps. Plus simplex, any frequency.
- MODULAR COMMERCIAL GRADE CONSTRUC-TION: 6 unitized modules eliminate stray coupling and facilitate ease of maintenance.
- · ACCESSORY SOCKET: Fully wired for touch-tone, phone patch, and other accessories.
- · RECEIVE: .25 uv sensitivity. 15 pole filter as well as monolithic crystal filter and automatic tuned LC circuits provide superior skirt selectivity.
- · AUDIO OUTPUT: 4 WATTS. Built in speaker.
- HIGH/LOW POWER OUTPUT: 15 watts and 1 watt, switch selected. Low power may be adjusted anywhere between 1 watt and 15 watts, fully protected-short or open SWR.
- · PRIORITY CHANNEL: Instant selection by front panel switch. Diode matrix may be owner reprogrammed to any frequency (146.52 provided)
- · DUAL METER: Provides "S" reading on receive and power out on transmit.
- · OTHER FEATURES:

Dynamic microphone, mobile mount, external speaker jack, and much, much more. Size: 21/8 x 61/2 x 71/2. All cords, plugs, fuses, mobile mount, microphone hanger, etc., included. Weight 5 lbs.







8817 S.W. 129th Terrace, Miami, Florida 33176 Telephone (305) 233-3631 • Telex: 51-5628 U.S. DISTRIBUTOR

PLEASE ORDER FROM YOUR LOCAL DEALER OR DIRECT IF UNAVAILABLE. Regional Sales & Service Centers Northeast: Buzzards Bay Electronics Buzzards Bay, Mass. East: Sanford Communications, Inc. Colonia, N.J. West: Consumer Communications, Inc. Seattle, Wash.









QUESTIONS & ANSWERS

License terms, limitations, and ionized layers

BY THOMAS McMULLEN, W1SL

In the previous part of this series of questions that you might find on your license examination, and some answers to them, I looked into Basis and Purpose, Definitions, and Novice Class operator Privileges as outlined in the

FCC study quide.

Now, let's look at the next subject, Limitations. Of course there are limitations to what you can do as an amateur. You didn't expect complete freedom, did you? Well, don't let it bother you - other services have even greater restrictions. For instance, the operator of a commercial shortwave station, handling messages or news text, can only move to a specific frequency in another part of the spectrum. He cannot use a variable-frequency oscillator (vfo) to slide around the band like you can. If there is interference on his frequency. he has to just tough it out. If the propagation changes, he can go to another precise, prearranged, frequency but nowhere else. Not only that, if he happens to hear someone on a nearby frequency, and wants to chat with him, nothing doing! He has to stick to business. So, it is worth putting up with a few commonsense restrictions in order to have the degree of freedom

that no other service has.

There are two subjects under the Limitations heading: license term and antenna structures. The license term is described in this paragraph of the FCC Regulations:

97.59 License term.

- (a) Amateur operator licenses are normally valid for a period of 5 years from the date of issuance of a new or renewed license, except the Novice Class which is normally valid for a period of 2 years from the date of issuance.
- (b) The license for an amateur station is normally valid for a period of 5 years from the date of issuance of a new or renewed license, except that an amateur station license issued to the holder of a Novice Class amateur operator license is normally valid for a period of 2 years from the date of issuance. All amateur station licenses, regardless of when issued, will expire on the same date as the licensee's amateur operator license.
- (c) A duplicate license or a modified license which is not being renewed shall bear the same expiration date as the license for which it is a modification or duplicate.

There is not really much to remember in that section, is there? Two years for the Novice license, and five for everyone else. And the station license (or any other amateur license you have) goes right along with the operator's license. At one time the Novice license was not renewable but recent changes

have made it possible to take the exam again and receive a new ticket. Other classes of license can be renewed upon application.

The antenna structures part will most likely apply to only a small percentage of the amateur population, but you must be aware of the possibility of restrictions:

97.45 Limitations on antenna structures.

- (a) Except a provided in paragraph (b) of this section, an antenna for a station in the Amateur Radio Service which exceeds the following height limitations may not be erected or used unless notice has been filed with both the FAA on FAA Form 7460-1 and with the Commission on Form 714 or on the license application form, and prior approval by the Commission has been obtained for:
- (1) Any construction or alteration of more than 200 feet in height above ground level at its site (17.7 (a) of this chapter).
- (2) Any construction or alteration of greater height than an imaginary surface extending outward and upward at one of the following slopes (17.7 (a) of this chapter).
- (3) Any construction or alteration on an airport listed in the Airport Directory of the Airman's Information Manual. (17.7 (c) of this chapter).
- (b) A notification to the Federal Aviation Administration is not required for any of the following construction or alteration:
- (i) 100 to 1 for a horizontal distance of 20,000 feet from the nearest point of the nearest runway of each airport with at least one runway more than 3.200 feet in length. excluding heliports and seaplane bases without specified boundaries, if that airport is either listed in the Airport Directory of the current Airman's Information Manual or is operated by a Federal military agency.
- (ii) 50 to 1 for a horizontal distance of 10,000 feet from the nearest point of the nearest runway of each airport with its longest runway no more than 3,200 feet in length, excluding heliports and seaplane bases without specified boundaries, if that airport is either listed in the Airport Directory or is operated by a Federal military agency.
- (iii) 25 to 1 for a horizontal distance of 5,000 feet from the nearest point of the nearest landing and take off area of each heliport listed in the Airport Directory or operated by a Federal military agency.

- (1) Any object that would be shielded by existing structures of a permanent and substantial character or by natural terrain or topographic features of equal or greater height, and would be located in the congested area of a city, town, or settlement where it is evident beyond all reasonable doubt that the structure so shielded will not adversely affect safety in air navigation. Applicants claiming such exemption shall submit a statement with their application to the Commission explaining the basis in detail for their finding. (17.14 (a) of this chapter).
- (2) Any antenna structure of 20 feet or less in height except one that would increase the height of another antenna structure. (17.14 (b) of this chapter).
- (c) Further details as to whether an aeronautical study and/or obstruction marking and lighting may be required, and specifications for obstruction marking and lighting when required, may be obtained from Part 17 of this chapter, "Construction, Marking, and Lighting of Antenna Structures." Information regarding the inspection and maintenance of antenna structures requiring obstruction marking and lighting is also contained in Part 17 of this chapter.

Don't let the legal-sounding language scare you - what it all boils down to is that if you are going to put up a tower or antenna that will be high enough to be a hazard to aircraft, they want to know about it. This is not at all an unreasonable request, and if you were a pilot, I'm sure you would agree.

Incidently, the Part 17 referred to in this section is the Federal Register designation for the FCC Rules that apply to other radio services.

It is not likely that many amateurs will put up a tower that is more than 200 feet, (60 meters) high, or that they will be so close to a runway at an airport that they will need to file the information with the FAA as required. However, it pays to check your surroundings before you put up any large tower. If the question about antenna structures does not appear on your examination, you will still have to face it on the Form 610 (application for license) when you fill it out. If you do not answer that part. the application will bounce back to you for completion.

Note that this restriction has nothing to do with local laws or building codes, or with environmentalist groups. You'll have to find out what the problems are in your own town or area. These restrictions (if any) are entirely outside the jurisdiction of the FCC, and therefore not covered in the license-study material. So, before you put up any attention-getting structure, check into building codes, permits, limitations, and the like: many towns have the legal power to make you take down a tower that you put up without obtaining the proper paperwork beforehand.

Responsibilities

Let's look at one more category under the Rules and Regulations section, then we can go on to a more interesting subject to close this portion of the Questions and Answer series. Your responsibilities in operating an amateur radio station are:

97.77 Practice to be observed by all licensees.

In all respects not specifically covered by these regulations each amateur station shall be operated in accordance with good engineering and good amateur practice.

97.79 Control operator requirements.

- (a) The licensee of an amateur station shall be responsible for its proper operation.
- (b) Every amateur radio station. when in operation, shall have a control point. The control operator shall be on duty, except where the station is operated under automatic control. The control operator may be the station licensee, if a licensed amateur radio operator, or may be another amateur radio operator with the required class of license and designated by the station licensee. The control operator shall also be responsible, together with the station licensee, for the proper operation of the station.
- (c) An amateur station may only be operated in the manner and to the extent permitted by the operator privileges authorized for the class of license held by the control operator, but may exceed those of the station

licensee provided proper station identification procedures are performed.

(d) The licensee of an amateur radio station may permit any third party to participate in amateur radio communication from his station. provided that a control operator is present and continuously monitors and supervises the radio communication to insure compliance with the rules.

That first part, 97.77, is what is known as a catch-all. !t saves the FCC from having to spell out a lot of small details about an amateur station (and you know they have enough paperwork as it is). For instance, they don't have to

write down a rule that says that you must not operate your equipment with high voltage exposed, creating a hazard to you or anyone in the shack. This comes under the heading of good amateur and engineering practice, and you could be cited for violation of that section if you had such an unsafe condition in your ham shack.

The section about control operator and licensee is there to pin down the person responsible for proper operation of the station. It keeps the FCC from being caught in the middle of a squabble between you and another amateur over something that one or the other of you did at your station. I touched on this same subject in the first of these articles. The licensee is responsible for the proper operation of his station, and so is any control operator whom you might designate; if something goes wrong and the FCC sends you a notice, you both have to answer for it. No pointing fingers and saying "he did it!"

Paragraph (c) is very interesting, and can sometimes lead to a lot of "what if . . . " types of question. What it really says is that how a station is operated is determined by the privileges of the licensee of that station. If I came over to your Novice station and you invited me to operate it, I would use your call and operate in the portion of the band alloted to Novices. However, if I heard an old buddy of mine down in the other part of the band, and wanted to chat with him, I could do so (with your permission). I would still have to use your call (because it is the station licensed at that location), but would have to follow it with my own, thus, WB1XXX/W1SL. Anyone listening would then know that I was operating at a Novice station but that I, as a guest operator, had met the requirements permitting me to operate in other portions of the band.

Third-party operation, as mentioned in (d), allows you to let an unlicensed friend or relative operate your station provided that you are in complete control while they do so. This is fine for chats within this country, and a few others, but you have to watch it with any country that does not allow third-party traffic. Remember, any person other than the licensee, and the other station he is in contact with, is a third party. I'll get into the third-party business again when that section of the Rules comes along.

Radio phenomena

Now we can get back to the more interesting part like I promised. I gave you the list of different topics covered in this section last month. If you think about them for a moment. you'll see that they all have to do with the propagation of radio signals. While there is (as yet) no way that the FCC can regulate propagation, they still want you to know what is going on there so you will be aware of the possibilities of communication on the amateur radio frequencies. Additionally, it is one of the greatest guessing games in the world trying to figure out what band will be best for DX at any particular time. You'll enjoy your hobby a lot more if you can visualize how signals get from one place to another.

I told you about wavelength,

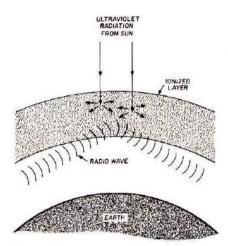


Fig. 1. Ultraviolet radiation from the sun is absorbed by the upper atmosphere, where the energy is used to ionize the thin gases there. These gases tend to form layers or bands about the earth, and are called the ionosphere. Some radio waves are bent or reflected when they reach the layer, returning to earth at a distant point. Generally speaking, the longer wavelengths tend to be absorbed by the layers, and the very short wavelengths pass through into space. Those in between are partially or completely reflected, giving amateurs the chance to communicate over long distances when the waves return to

and said that it had a lot to do with propagation. Well, it does. It may take a bit of imagination on your part, and mine, to explain it, but let's try.

You've heard of the so-called one-way mirror. One side reflects light, so that you can see your image in it. The other side lets light through, and you can see a person on the other side of it. This is because it is partly reflective - the reflective coating is not as dense as a normal mirror coating would be. The more dense the coating, the more light it reflects from one side, and the less it passes from the other. It is sort of a filter.

Well, the atmosphere is somewhat the same way. It is indeed a filter, a selective one, filtering out the ultraviolet rays that reach us from the sun. If it did not do so, earth and the life on it would not be as they are today. Now, you cannot just stop those rays in the middle of nowhere; the energy has to be accounted for, and it is. The

ultraviolet energy is absorbed by exciting the very thin atmosphere at a great height. (150-200 miles or 240-320km). It becomes ionized, which means that some atoms become electrically charged and form a partially conducting layer. The more energy that is used in ionizing the upper atmosphere, the more dense the layer will be, and thus the more reflective, to put it in the simplest of terms.


However, it never becomes completely reflective, because we know that some frequencies vhf for instance — are not reflected and keep on going out into space. Other frequencies are reflected only part of the time.

It all depends upon just how dense the ionized layers are. The more ionization there is. the higher the frequency that will be reflected, and this is called the "Maximum Usable Frequency," or MUF. This doesn't mean that frequencies above the MUF are useless; it is just that they will not get to the distant point that you want them to.

This reflection does not take place from a hard surface or a solid point in the atmosphere, but rather skims through the bottom of the layer. It actually penetrates a bit into the ionized gasses, and is bent as it does so, see Fig. 1. Now here is where the wavelength becomes important. Some wavelengths will be bent just a little bit at a time, others more sharply, and some very abruptly. The degree of bending is determined by the interaction between the radio waves and the ionized gases. If the ionosphere is very dense, it will interact with wavelengths that are short, and the MUF will be high (short wavelengths = higher frequencies). But there is a catch to this: if the ionization is too great, the layer becomes too thick, and the radio energy is absorbed in trying to get through, never to be heard again! That is why bursts of high solar activity can

The Lightweight Champ.

The **Kantronics 8040-A** receiver offers a great new way to monitor 80 and 40 meters at a very modest price! The 8040-A runs on two 9 volt batteries and brings in armchair copy from a "long wire" antenna. Coverage runs from 3.650 to 3.750 MHz on 80 meters and 7.050 to 7.150 MHz on 40 meters. Write us for more information!



\$59.00

KKANTRONICS

The Lightweight Champs.

1202 East 23rd Street

Lawrence, Kansas 66044

YOUR BEST BUY IN 2 METER GEAR



Your Price? Too Low To Publish! But.... You Must Act Now!

AMCOMM'S S 2 25 is a 2 meter, synthesized, VHF-FM transceiver with variable output power (1-25 watts), 800 frequencies in 5 kHz steps, 4 selectable splits, panel mounted signal/power meter and digital readout (6 digits), CALL US TODAY! You probably won't believe this SPECIAL INTRODUCTORY OFFER!

psssst \$399.00

TODAY call or write for your very best deal on: Drake, Ten-Tec, Regency, Mosley, Hy-Gain, Telex, Wilson, Antenna Specialists, Rohn and Astatic.

"HAM" BUERGER, INC.

ELECTRONIC EQUIPMENT DISTRIBUTOR

WA3ZID **68 North York Rd.**WB3GXP **Willow Grove, Pa. 19090**WB3H0F **215-659-5900**



ALPHA POWER YOUR KEY TO A BIG SIGNAL

ALPHA 76 is a real rock crusher . . . the 2 KW PEP powerhouse that ran key-down at 1000 Watts DC input for 26.000 minutes to illustrate the ALPHA tinuous" duty. And



for 26,000 minutes to illustrate the ALPHA definition of "continuous" duty. And it's priced like an ordinary linear.



ALPHA 374 requires NO TUNE UP from 10 thru 80 meters, making it the most convenient of all maximum-legal-

power amplifiers. You spend your time operating, not fiddling. Like all ALPHA linears, it carries ETO's exclusive 18 month warranty.

ALPHA/VOMAX can boost your "talk power" up to ten times or more. This new split band speech processor is the only system as effective as the best of



effective as the best rf clippers yet lower in distortion ... and easy to use with any rig. [\$179.50; AC supply \$15]

Write or phone ETO for detailed literature on all ALPHA products.

EHRHORN TECHNOLOGICAL OPERATIONS, INC. P. O. BOX 708 CANON CITY, CO 81212 (303) 275-1613

AT LAST! AN AFFORDABLE FIVE BANDER.

THE HF5V TRAP VERTICAL ANTENNA

COVERS 80 THROUGH 10 METERS WITH AUTOMATIC BANDSWITCHING and features:

- · EASY, FAST ASSEMBLY
- STURDY ALUMINUM ALLOY CONSTRUCTION
- · HIGH Q TRAPS
- · FIBERGLASS MOUNTING POST
- · RADIAL WIRE
- · 27 FT. HEIGHT

DX PROVEN!

ONLY \$6450*
plus \$300 shipping cont. U.S.
\$1400 Alaska & Hawaii



BUTTERNUT ELECTRONICS— COMPANY

ROUTE ONE LAKE CRYSTAL, MN. 56055

phone 507-947-3126
S.A.S.E. for information on this and

other models.
*MN. residents add 4%



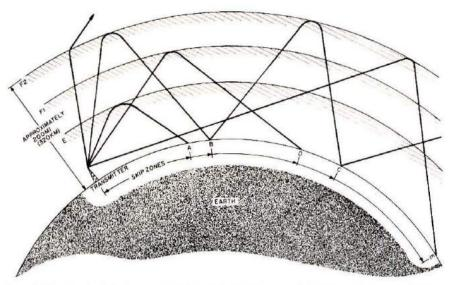


Fig. 2. Three principle layers that determine the type and distance of propagation are shown here, with the E layer nearest to earth and the F2 layer highest. There is a D layer, but it has mostly to do with absorbing lower-frequency signals during the daytime. Some high-angle radiation penetrates the layers, and continues into space. Some frequencies are reflected by the E layer for short skip distances, as at A. Other waves can skip to fill in the distances between those of the E or F2 layers. Amateurs try to obtain the lowest angle of radiation from their antennas because it increases the skip distance to a maximum, shown at E. Multiple low-angle skips can reach the other side of the world.

cause radio blackouts.

Because the layer (actually there are several) is curved around the earth, the signals get bounced back down to earth at some distant point (Fig. 2). The most useful layers are termed F1 and F2, and are at different heights above the earth.

Other modes of propagation help your signal to get around, but the explanation of all of them is far too much to go into here. I recommend that you study the propagation chapter of The Radio Amateur's Handbook, published by the ARRL, and read some of the excellent articles that have appeared in Ham Radio Horizons - specifically "The Strange World of Sunspots," by W6SAI, in the July, 1977, issue.

Oh, yes . . . what makes the signals propagate when the sun is not shining? Well, it's like this. There is such a vast amount of energy reaching the atmosphere all day that it agitates some parts of it very highly. It takes the ionized layer a long time to settle down after the sun sets - long enough that, most of the time, it will still reflect the longer

wavelengths all night. That is why you can hear stations on the lower bands coming through at night, while the higher ones go dead. Remember how you could hear the a-m broadcast stations from the other end of the country late at night? The ionosphere had not "calmed down" yet, and could reflect the longer wavelengths.

Band characteristics

A thumb-nail sketch of what bands will be most useful for DX during the various times of day would look something like this:

160 meters: greatest distance at night. Its longer wavelength is absorbed during the daytime ionization. Behavior is similar to the a-m broadcast band nearby.

80 meters: very much like 160 meters, perhaps just a bit more range during the daytime. Very good signals at nighttime. Its wavelength is partially absorbed by the daylight ionosphere.

40 meters: fair during the day, and often very active at night.

Very reliable for long distance work at night. At sunrise (or just before), it is often possible to work the other side of the world.

20 meters: the mainstay of daytime DX work. Wavelength is generally reflected from the ionosphere, and the distance worked depends mainly upon how high the ionized layer is. Signals during the day can be very strong. Band usually starts to die out after sunset as the ionosphere calms down. High solar activity can, however, cause the ionosphere to remain partly active all night, thus permitting the band to be good later than usual.

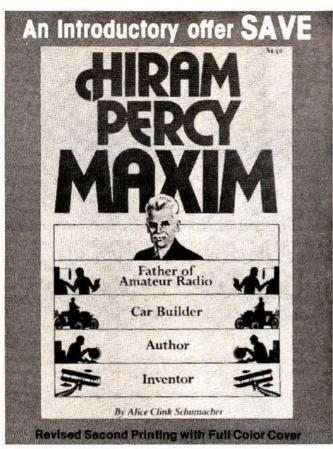
15 meters: an intermittent daytime DX band. Opens later than 20, and closes down earlier. When open, signal strengths can be very good, and low power rigs will do well. Seldom open late at night.

10 meters: similar to 15 meters. but usually opens later than 15. Because the wavelength is almost totally reflected, signals are very strong when the band is open. This is a good place for local rag-chews during the evening because there are no DX signals to cause interference.

Of course, this is just a general description of what to expect. Any variation in the solar activity will cause the bands to do strange things. The activity of the ionosphere also changes with the seasons; when the sun is more nearly overhead in the northern hemisphere (in the summer) it has more time to ionize the upper layers, which stretches the time that the daytime DX bands are open. During our winter, the sun is working on the southern hemisphere, and we get shorter openings.

Next month I'll try to finish up the Rules and Regulations section, tell you more about propagation, and perhaps pick another subject from the FCC study guide, space permitting.

HRH





FATHER OF AMATEUR RADIO

Organized, guided, promoted and 3 times saved Amateur Radio from being legislated out of existence.



PIONEER IN THE AUTO INDUSTRY

49 patents many of which are features in today's cars. Drove the first car in Connecticut.



AUTHOR

Three books, movie script and syndicated newpaper column.

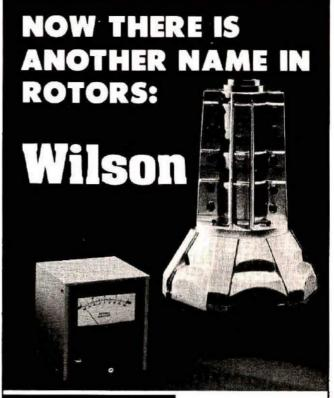



INVENTOR

Known to the world as the inventor of the Maxim Silencer and pioneer in gilders, home movies, air conditioning and space research.

It all adds up to reading excitement - a great book about a great man and a must for every Radio Amateur bookshelf. Order HR-HPM · SAVE 55¢ — Regularly \$4.50 — NOW JUST \$3.95


am	Gre	eenville, NH 03048
adio's Communic	ations	☐ Enclosed is check order for
ookstore	Please send	copies @\$3.95
Name		
Address _		
City	State	Zip





Designed to handle the largest arrays, the WR1000 is the Rotor everyone has been waiting for. Superior to prop pitch rotors, you'll never have to worry about turning your antenna in the wind or having the brake strip out.

The 30" stainless steel spur-ring gear is the heart of the WR1000. illustrated at the right next to CDE's Ham II, demonstrates the massive size . . . 116 steel ball bearings capable of withstanding loads of over one ton of balanced weight.



COMPARE THESE SPECIFICATIONS

	Ball Bearings	Motor Stall Torque	Windload Antenna	Brake Torque	Weight
Wilson's WR1000	116	4000" Lbs.	40 Sq. Ft.	12,000" Lbs. 65	65 Lbs.
CDE's Ham II*	98	1000" Lbs.	7.5 Sq. Ft.	3,500" Lbs.	29 Lbs.

Specifications taken from CDE's Catalog 5/77-5M

Additional Specs.: Weatherproof plug-in cable receptacle (no terminal strips to contend with), attractive control box, will accept 2" - 3" masts, size 11" dia. 19" high.


Want more information? See this equipment at your authorized Wilson Dealer, or write for further specifications, to:



lilson Electronics Corp.

4288 So. Polaris • P. O. Box 19000 • Las Vegas, Nevada 89119 Phone (702) 739-1931 • Telex 684-522

ASK FOR WILSON: ANTENNAS • TOWERS • ROTORS • AMATEUR RADIOS



INCLUDING SAROC'S THIRD HAWAIIAN CONVENTION November 4 to 11, 1977

SPEND 8 FABULOUS DAYS IN EXCITING HAWAII ON SAROC'S HAWAII WEEK

- Attendance at SAROC Hawaiian Convention, Saturday and Sunday, November 5 and 6.
- Seven nights at the fabulous HYATT KUILIMA RESORT HOTEL and COUNTRY CLUB on Oahu's North Shore.
- Roundtrip air transportation, double occupancy in hotel room and SAROC Advance Registration just \$350 per person. Limit 2 pieces of luggage per person. Tax and gratuity included.
- Departs Los Angeles, November 4, 1977 Returns November 11, 1977. (Note: These dates have been revised.) (OTC Flight)
- \$100 deposit immediately, full payment by September 15, 1977.
- SAROC Advance Registration \$3.00, with Saturday Banquet \$11 per person.

Write for further details SAROC BOX 945, BOULDER CITY, NEVADA 89005



Factory Authorized

- DRAKE TEN-TEC ICOM
- KLM CUSHCRAFT HYGAIN
- SWAN MFJ DENTRON
- NYE VIKING MIDLAND CDE

CUSHCRAFT ATB-34

\$199.95

WE DEAL . WE TRADE WE DISCOUNT . WE SHIP **CALL OR WRITE**

LEE WA2ACF ham-bone radio

ART WB2YPP

- Div. of Stereo Repair Shop

3206 ERIE BLVD. EAST **SYRACUSE, N. Y. 13214** 315-446-2266

MAXI TUNER

SOLVES ANTENNA PROBLEMS!



THE FINEST ANTENNA TUNER AVAILABLE

- Presents 50-75 Ohm Resistive Load to Your Transmitter Using Virtually Any Antenna
- Improved Ultimate Transmatch Circuit Matches Coax, Random Wire and Balanced Antennas
- Continuous 1.7-30 MHz Coverage
- 229-203 Rotary Inductor (28 µH)
- Rugged Cast Aluminum Turns Counter
- Handles 3 KW PEP
- Monimatch SWR Circuit
- Heavy Duty Balun
- Velvet-Smooth 6 to 1 Vernier Tuning
- 0-100 Logging Scale on Capacitors
- Available in Kit Form or Assembled
- One Year Factory Warranty
- Available without SWR for use with your present SWR meter or wattmeter.
- Custom Vacuum Capacitor Designs and Individual Components Available

Call or Write for Pricing, Spec Sheet, and FREE Amateur Market Antenna Tuner Comparison Chart That Tells It Like It Is!

POWER

P. O. Box 11 RF COMPONENTS (715) 532-3971 Ladysmith, WI 54848

Here is an interesting general electronics hobby magazine. It's loaded with lots of interesting simple circuits and ideas, not only about radio, but in all phases of electronics including test gear, audio, remote control and security electronics.

We are sure that you will find a number of worthwhile projects in this British magazine.

1 Year (12 issues) \$11.00

Radio & Electronics Constructor Greenville, NH 03048

ANTENNAS

QUADS VERTICALS **YAGIS**

VERTICALS FREIGHT FREE!

With loading coil

To the lower 48

FOR 80-40-20-15-10-6 METERS ALL ON THE SAME ANTENNA!!! COMPLETE PACKAGE! Ideal for low space requirements. Ominidirectional "Rag-Chew" ability

SPECIFY Model Number TTV-80 - \$35.00

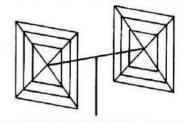
QUADS—QUADS—QUADS

PREFERRED BY THOSE WITH "DX" IN MIND

STEEL REINFORCED STRESS POINTS KEEP YOUR QUAD DURABLE Tri-bander 20-15-10 meters COMPLETE AND READY TO ASSEMBLE SHIPPED cheapest way.

Freight charge C.O.D.

SPECIFY Model TTQ-3 - \$68.75



YAGI BEAMS

	3 ELEMENTS	4 ELEMENTS
10 METERS	TT103-42.00	TT104-46.00
15 METERS	TT153-49.00	TT154-55.00
20 METERS	TT203-55.00	TT204-65.00

Send check or money order to: (TEXAS ADD 5% SALES TAX.)

TEXTEC SYSTEMS

6003 Maple Ave. Dept. 101-J Dallas, Texas 75235

PROVEN PERFORMERS MONOBANDERS FOR BEST RESULTS shipped cheapest way. Freight charge C.O.D.



Radio Amateurs Reference Library of Maps and Atlas

WORLD PREFIX MAP - Full color, 40" x 28", shows prefixes on each country. . DX zones, time zones, cities, cross referenced tables

\$1.25

RADIO AMATEURS GREAT CIRCLE CHART OF THE WORLD — from the center of the United States! Full color, 30" x 25", listing Great Circle bearings in degrees for six major U.S. clities; Boston, Washington, D.C., Miami, Seattle, San Francisco & Los Angeles, \$1.25

RADIO AMATEURS MAP OF NORTH AMERICA! Full color, 30" x 25" — includes Central America and the Caribbean to the equator, showing call areas, zone boundaries, prefixes and time zones, FCC frequency chart, plus useful information on each of the 50 United States and other

WORLD ATLAS - Only atlas compiled for radio amateurs. Packed with world-wide information
— includes 11 maps, in 4 colors with zone boundaries and country prefixes on each map. Also includes a polar projection map of the world plus a map of the Antarctica a complete set of maps of the world. 20 pages \$2.50

Complete reference library of maps - set as listed above

See your favorite dealer or order direct. Mail orders please include \$1.25 per order for shipping and handling.







DUMMY

BY BILL WILDENHEIN, W8YFB

Build a can-type Dummy Load for just a few dollars

and an evening's effort



Have you ever had a pleasant contact ruined by a powerful carrier parked on your frequency for minutes at a time? This all-too-common experience could have been the result of a well-meaning, but uninformed, Amateur tuning his transmitter on the air, perhaps even at low power, thinking that his signal wouldn't bother anybody. Don't believe it! Under certain conditions, even a low-power rig attached to a mediocre antenna can put a surprisingly powerful signal into a particular area. I used to work a young fellow in Kansas on 40 meters every morning. His signals were always solid, even though he ran only onewatt input to a single 1S4 tube, and used a plain dipole antenna. Moral: You can't tune up a rig - even a low-power rig on the air, without disturbing someone else's QSO!

What is the answer, then? A dummy load: A nominal 50- or 75-ohm resistance at all frequencies you're likely to transmit, and one that can dissipate the full power of your transmitter without putting a signal on the air.* The dummy load "looks" like an antenna to your transmitter, but doesn't radiate a signal into space. Commercial or laboratory loads achieve this ideal, but are expensive. The Heathkit Cantenna is relatively inexpensive, and does an excellent job, but you may want something that costs even less. Can you afford up to three or four dollars? If so, read on.

*Most modern transmitters are designed to operate into 50- or 75-ohm loads. This value of load resistance conveniently matches the feedpoint impedance of a dipole antenna and the characteristic impedance of coaxial cable. For more information about coaxial cable see Reference 1.

The dummy load described in this article, if properly constructed, will remain accurate for many years and will also serve as a useful piece of test equipment. For example, connected in series with an rf ammeter as shown in Fig. 1, the dummy load will allow you to measure your transmitter's rf output in watts. Notice that the interconnecting leads are made from coaxial cable, and that the meter is enclosed in a metal box, preventing stray rf energy from putting a signal on the air. Your power output, in watts, is equal to the rf current, in amperes, squared and multiplied by the load resistance.

$$W = I^2 \times R$$

where

W = power in wattsI = rf current in amperesR = load resistance in ohms

Let's say that, when connected to your transmitter, the rf ammeter reads 2 amperes. Two amperes squared equals four which, when multiplied by 50 ohms, the resistance of your dummy load, gives 200 watts your power output. If your dummy load is 75 ohms, the rf ammeter would read 1.63 amperes. Using the formula, 1.63 amperes squared, multiplied by 75 ohms, gives 200 watts - your power output.

The rf ammeter is a true rms device that reads average power, not peak power. Therefore your dummy load/wattmeter will yield accurate results, even if your transmitter's output waveform has some distortion, and is not a true sine wave. A vacuumtube voltmeter (vtvm) with an rf probe could also be used for power measurement, but will not be quite as accurate

because the vtvm is a peakreading device, and any distortion of the waveform will cause the voltage reading to be higher. The reading you get under these conditions will make you think that your transmitter has a higher output than it actually produces.

When using a vtvm, the power reading is calculated according to the following simple formula:

$$W = \frac{E^2}{R}$$

where

W = power in wattsE =voltmeter reading in volts R = load resistance in ohms

Let's say that you obtain a reading of 100 volts:

$$W = \frac{100^2}{50} = \frac{10000}{50} = 200 \text{ watts}$$

This is your transmitter's output.

If your load resistance is 75 ohms, the vtvm would read 122.5 volts.

$$W = \frac{(122.5)^2}{7} = \frac{15000}{75} = 200 \text{ watts}$$

Measuring antenna current

Up until now, we've talked about measuring your transmitter's power output into a dummy load by using an rf ammeter or a vtvm. Be careful when selecting the range (fullscale reading) of the rf ammeter you use, and take care when using it, because it will not take much abuse. If

you have a choice between an rf ammeter that has a full-scale reading of 1 ampere, and one that has a full-scale reading of 3 amperes, it might be better to select the one having the higher full-scale reading. Then you will be less likely to damage the meter.

Now, suppose you want to make some antenna measurements using the rf ammeter, but replacing the dummy load with your antenna. If the rf ammeter reading is different from what it was when using the dummy load, it means that the antenna is not matched. Don't worry about it if the difference is a small one, unless you are running an input power near the 250-watt Novice limit.

Coaxial cable can be used as a power attenuator; that is, it will permit you to use a 50-watt dummy load with a transmitter having a 100-watt output, simply by connecting a long piece of coaxial cable between the transmitter output and the dummy load. For example, 125 feet (38m) of RG-58/U or RG-59/U cable will provide a 3-dB (half power) loss at 28 MHz.1 Other lengths would be required for different bands. Half of the power output is dissipated in the cable and the remaining half, 50 watts, reaches the dummy load.

Resistive dummy load

Carbon composition resistors

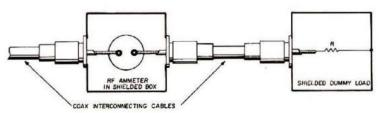


Fig. 1. A simple, neat hookup for measuring the output power of your transmitter using the dummy load described in this article. An rf ammeter is connected by coaxial cable between the antenna output terminal of your transmitter and the input terminal of the dummy load. The text describes some do's and don'ts for power measurement.



The completed resistor stack is shown attached to the connector and lid of the paint can, before it is inserted into the can and final soldering completed.

make very good dummy loads, provided that you don't add a lot of stray inductance when wiring them into a usable package. Wattage ratings can be doubled if you immerse them in oil, because the oil acts as a heatsink, preventing the resistors from overheating as quickly while dissipating your transmitter's output power.

A good rule-of-thumb practice is to load at twice the normal rated wattage for 5minutes, and then allow a 10minute cooling-off period. If you run at triple the wattage rating, apply power for only one minute, and then allow a 10minute cooling-off period. This practice will assure you a reasonable lifespan for your dummy load. A dummy load I built over ten years ago, and have since used regularly in experimental work, is still completely reliable.

Carbon composition resistors

A little warning is in order about carbon composition resistors: Some resistors that appear to be carbon composition resistors are not; they are, in fact, wirewound resistors and are inductive at radio frequencies! An example of this type of resistor is found in World War II surplus stocks.

There are three general types of carbon composition resistors. You will probably not

be able to find the type shown in the assembly photograph of my dummy load because they are old and scarce. They are pre-war resistors that sometimes show up on the surplus market. A number of years ago I saw an advertisement for "100 assorted 2-watt resistors for a dollar," so I bought them. Surprise! They all turned out to be one value: 150 ohms. Most hams would have an apoplexy when they opened the box of "assorted" resistors, but I knew from experience that they would work well in rf service. These resistors are identified by the following characteristics: A 2-watt type is about 2-inches (51mm) long and about 1/2-inch (13mm) in diameter. Generally, they have a hexagonal cross-section and are color-coded with the color dots applied to one end of the resistor body.

The next series appeared in the 1940s; resistors of this type are about 1-11/16 inches (43mm) long and about 5/16 inch (8mm) in diameter. They are conventionally color-coded with three color bands located at one end of the resistor body, but beware of this type!

Although the outward

appearance is that of a carbon composition resistor, it may be wirewound and therefore useless for dummy load purposes because of its inductance at radio frequencies. Nevertheless, these resistors are fine for power supply and other circuit uses. Modern versions of this wirewound resistor type have identifying color bands in which one band is much wider than the others. Earlier versions, however, did not all have the wide-band identification.

The latest series of carbon composition resistors includes resistors about 3/4-inch (19mm) long and 5/16-inch (8mm) in diameter, having the one wider band of identifying color if they are wirewound. If not, the three-color bands are all the same width, indicating their suitability for dummy load use.

Another type of resistor that might fool you is the type marked "non-inductive wire-wound." Although resistors of this type are better for rf use than conventional wirewound types, they are not good enough for use in a dummy load.

All resistors have a tolerance rating, meaning that their

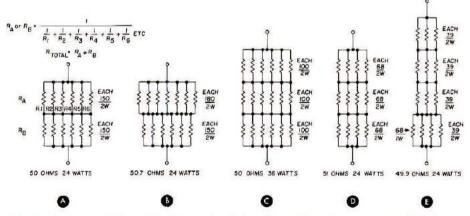


Fig. 2. Series-parallel combinations of resistors that will produce a nominal 50-ohm resistance for your dummy load. At **A**, twelve 2-watt, 150-ohm resistors are connected to produce a 50-ohm, 48-watt load. The wattage rating of the resistors *alone* is 24; immersing them in oil increases the rating to the 48-watt value given here and in the text. At **B**, seven 180-ohm resistors are combined with six 150-ohm resistors to provide a 50.7-ohm, 48-watt dummy load. At **C**, eighteen 100-ohm resistors are combined to produce a 50-ohm, 72-watt load, suitable for transmitters in the 100-watt input category. **D** illustrates the use of 68-ohm resistors, while **E** shows how 39-ohm resistors, plus a *correcting* resistor can provide a dummy load of 49.9 ohms. The text describes these combinations, and those for 75-ohm loads in greater detail.

actual resistance will fall within some percentage of the marked value. For example, a gold band indicates 5% tolerance; silver, 10% tolerance; and no band, 20% tolerance. For dummy load purposes, the 10% tolerance is satisfactory because when a number of them are wired together to build the dummy load, individual variations tend to cancel each other, and the final package will be well within 10% of the desired combined value.

Building the dummy load

The first requirement is to find a group of 12 resistors that can be connected in a seriesparallel arrangement to produce a total resistance of about 50 ohms and a powerhandling capability of at least 50 watts. All of the resistors you plan to combine should have the same resistance value (within 10% tolerance) so they can be combined properly. It is possible to use different values, but this is complicated and requires some fancy calculation to guarantee that individual resistors won't be overheated.

Fig. 2 shows several possible combinations. Combination A is the one I used for the dummy load shown in the photographs. Twelve 2-watt resistors are combined to produce a 24-watt power handling capability that can be increased to 48 watts if you immerse them in oil. Combination B illustrates the use of two different values of resistance. Although 13 resistors are shown, the power rating is not increased because the same number of 150-ohm resistors is used in combination A. Although the stack of 150-ohm resistors operates at a bit more than double its normal wattage rating, the 180-ohm stack operates at somewhat less than double its normal power rating, evening things up for the total package.

Combination C shows a

higher-powered dummy load. and E shows how you can adjust the value of a group of resistors that has a resistance that is slightly too high. Each parallel group of three 39-ohm resistors has a value of 39/3 = 13 ohms. Four of these 13ohm groups in series produces a resistance value of $13 \times 4 = 52$ ohms. By adding the 68-ohm, 1watt resistor in parallel with the lowest stack, that stack's resistance is reduced to 10.9 ohms. Now, by adding the compensated stack to the others, you will obtain a total resistance of 49.9 ohms close enough to the desired 50 ohms. I've given you several different combinations, including the one shown at D, so that you can begin scrounging resistors to make up your own dummy load.

Other resistance combinations

Although many Amateurs prefer to set up their dummy loads for the 50-ohm value, there are still a great many who prefer a 72- or 75-ohm value for several reasons. One, of

course, is the fact that 72 ohms represents the center impedance of a half-wave dipole at a height of one-half wavelength above ground. Another is that many hams have 75-ohm coaxial transmission line on hand, or readily available. As far as the transmitter is concerned, it will load equally well into resistive loads of either 50, 72, or 75 ohms. As a matter of fact, the transmitter will probably load into resistance between 35 and 100 ohms or so.

If you would prefer a 72-ohm dummy load, just use the configuration of Fig. 2A. Connect twelve 220-ohm, 2-watt resistors together in the arrangement shown. The resulting resistance is 73.3 ohms, close enough for most purposes, being about half way between 72 and 75 ohms.

If you would prefer a 75-ohm. 72-watt dummy load, use the configuration of Fig. 2C and replace the resistors shown with eighteen 150-ohm. two-watt resistors.

Other combinations will

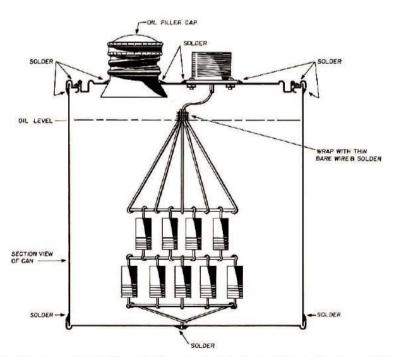


Fig. 3. Cross-sectional view of the completed dummy load showing details of assembly. Note the cone of wires used to connect the top of the upper resistor stack to the rf connector mounted in the lid of the can. This arrangement keeps inductance to a minimum. All seams must be soldered well, and a small air space left above the oil level permits expansion of the oil due to heating of the resistors.



A group of resistors are immersed in oil in a paint can to make a convenient rf load for transmitter tune up. A screw-top cap from a discarded can has been soldered to the lid to allow ease in filling the assembly with cooling oil, and to provide pressure relief.

occur to you after you have had some fun calculating various values just to become familiar with the method.

Incidentally, I ought to warn you that the deposited carbon or film-type resistors are unsatisfactory for rf purposes and should not be used. These resistors are trimmed to the desired value during manufacture by cutting a spiral of carbon away, like cutting a thread on an engine lathe. which creates an undesirable inductance! You may be able to reduce costs by searching for resistors of the type you need in scrapped TV sets, at surplus sales, at hamfests, and the like. In groups of ten or more, new 10% resistors cost about 20¢ each.

The next item you'll need is a quart paint can and a metal can with a screw top. Both should be clean and free from rust. The screw top makes it easy to fill the load with oil and provides a pressure relief in operation. Since oil expands with heat, you loosen the top to prevent a ruptured seam in the can that holds the oil.

Begin by thoroughly cleaning

the top and bottom seams of the can, and solder the seams. It will be helpful to use a sheetmetal soldering flux such as Tinner's Ruby Fluid, muriatic acid, or Nokorode soldering paste. Cut the screw top from the can and cut a hole in the paint can lid to fit this screw top, using a socket punch or scroll saw. Now, solder the screw cap into the paint-can lid, making sure that the surfaces being soldered are bright and shiny, and enough flux is used.

Mount the socket-type (SO239) connector in the lid of the paint can, but don't depend on the screws to make a good connection. Use a heavy-duty soldering iron and flow a nice bead of solder between the connector base and the lid. After soldering, wipe all surfaces clean and dry to remove all traces of the somewhat corrosive flux.

Next, make some heavy wire rings out of bus bar or solid, heavy copper wire. Make the ring diameter large enough so that when the resistors are soldered by their leads to the rings, there will be space between them on all sides to permit free oil flow for cooling. The cutaway view of Fig. 3 shows the assembly. Connect the resistors to the rings with short leads. Instead of running a single lead from the ring to the rf connector, make a cone of leads from left-over resistor wires, or other solid, tinned wire. Wrap the top end of the cone with fine copper wire to hold the bundle together while soldering it to the center pin of the connector. In this way you can minimize lead inductance.

The bottom lead that passes through a hole in the bottom of the can should be left long, so that it can be guided into position when fitting the lid (containing the resistor stack) on the can. After soldering the top cone wire to the connector. put the lid on the can and tamp it down securely all around the rim. Solder the lead to the

bottom of the can where it pokes through, and snip it off. Finally, seal the lid of the can with solder, making sure you get a tight, leak-proof joint.

Perhaps you've wondered why I didn't run a wire from the bottom of the resistor stack back up to the base of the connector. That would add a surprising amount of inductance, which is undesirable. Instead, by using the entire inside wall surface of the can as a return ground path, the inductance practically vanishes. This is one way of achieving pure resistance that I mentioned earlier. For the same reason, select a group of long resistors such as shown at E in Fig. 2, which makes the stack almost as tall as the can is deep, reducing the length of the wires from the top of the resistor stack to the center pin of the connector and minimizing stray inductance. If you choose a can with bright, tinned, inside surfaces, it will be a good conductor of rf energy, and the oil will prevent rusting.

Fill the can nearly full with mineral oil of the drugstore kind and congratulate yourself; you have just created a good dummy load!

What can you expect from your new dummy load in the way of performance? Well, I've made a number of them, ranging from little 10-watters to big 250-watters, and found that all of them tend to be slightly inductive; inductive enough that the load impedance rises slightly with frequency, which is why I try to achieve a resistance as close as possible to the desired 50 ohms. Because my coaxial cable has a nominal (characteristic) impedance of 53 ohms, and the dummy loads I build reach that value at about 21 MHz, things work out well for the entire range. The dummy load shown in the photographs was measured with a laboratorytype bridge, yielding the following impedance values:

frequency	impedance
2 MHz	50 ohms
7 MHz	50.94 ohms
22 MHz	53.70 ohms
29 MHz	54.70 ohms
55 MHz	54.90 ohms
100 MHz	56.50 ohms
150 MHz	58 40 ohms

All of the dummy loads I have built have performed well to at least 30 MHz, and have been useful to 150 MHz, in spite of impedance variations in the 50- to 150 MHz region.

Input and output power levels

Most transmitters are rated in terms of input power rather than output power. For example, if you have a multiband transmitter which uses a class-C final amplifier rated at 100 watts input power, the output power would be 70 watts or less because the efficiency of a class-C amplifier seldom exceeds 70 per cent.

A rig running 75-watts input will seldom exceed 52-watts output, and a 50-watter will generally put out approximately 35 watts. Therefore, the dummy loads I have described will handle the output power of most of the older Novice class rigs.

If you intend to use an rf ammeter to determine true output power, don't be surprised if some older rigs show only 40 per cent efficiency on 15 and 10 meters! This doesn't necessarily mean that your rig is in need of repair. All multiband rigs have compromises in the design, with the majority of the compromise falling at the upper end of their frequency range.

And my last strong suggestion: make every solder joint perfect. If a solder joint inside the can fails, you'll have a real mess on your hands!

References

1. J. R. Fisk, W1HR, "Transmission Lines . . . Your Pipeline to the Outside World," Ham Radio Horizons, May, 1977, page 32. HRH




502-886-4534



YAESU — TEN-TEC — TEMPO — DENTRON

- WE HAVE FULL SERVICE ON WARRANTY AND NON-WARRANTY RADIOS.
- ALL NEW DIGITAL MODELS ARE NOW IN STOCK.
- CALL US SOON FOR PERSONAL SERVICE.



TRENTON, KY. 42286 AMATEUR SUPPLY









STEP UP TO TELREX

TELREX "BALUN" FED-"INVERTED-VEE" KIT THE IDEAL HI-PERFORMANCE

INEXPENSIVE AND PRACTICAL TO INSTALL LOW-FREQUENCY MONO OR MULTIPLE BAND, 52 OHM ANTENNA SYSTEM



Telrex "Monarch" (Trapped) I.V. Kit Duo-Band / 4 KWP I.V. Kit \$63.50 Post Paid Continental U.S.

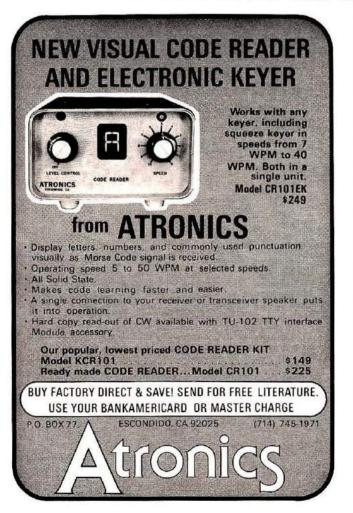
Optimum, full-size doublet performance, independent of ground conditions! "Balanced-Pattern", low radiation angle, high signal to noise, and signal to performance ratio! Minimal support costs, (existing tower, house, tree). A technician can resonate a Telrex "Inverted-Vee" to frequency within the hour! Minimal S/W/R is possible if installed and resonated to frequency as directed! Pattern primarily low-angle, Omnidirectional, approx. 6 DB null at ends! Costly, lossy, antenna tuners not required! Complete simplified installation and resonating to frequency instructions supplied with each kit.


For technical data and prices on complete Telrex line, write for Catalog PL 7 (HRH)






For tickets & info. write: Radio Expo, box 1014, Arlington Hts, IL 60006





TELL YOUR FRIENDS **ABOUT** MAH RADIO HORIZONS



OBJECTIVE: To design a no-compromise HF transceiver for the beginning Ham or Old Timer and at an economical, affordable price.

CRITERIA: Cw transmit, cw and ssb receive. Full break-in. 70 watts input. Full band coverage 80-15 meters, 1 MHz on 10. All solid state. Instant,


no-tune band change. Built-in regulated power supply. Overload protection. Linear crystal mixed VFO. Direct frequency readout. Offset receiver tuning, defeatable. Built-in speaker. Sensitive receiver section. High selectivity — three position. Sidetone with adjustable level. Full line of matching accessories.

THE RESULT ... TEN TEC Century/21

The Century/21 was designed and tooled from scratch for high performance cw. A unique Double Direct Conversion receiver performs as well as the conventional superhet. Broadband transmitter with instant break-in is a highly desired luxury. Accessory keyer and crystal calibrator available now, with additional accessories to follow. And . . .

THE AFFORDABLE PRICE:

	····
Century/21, Model 570\$	289.00
Century Keyer, Model 670	29.00
Century Calibrator, Model 276	29.00



For further information, write:

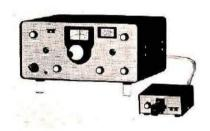
TEN-TEC, INC.

SEVIERVILLE, TENNESSEE 37862

EXPORT:5715 LINCOLN AVE., CHICAGO, ILL. 60646

PRODUCT SHOWCASE

Ten-Tec Century/21 **Transceiver**



Ten-Tec was among the first of the Amateur equipment manufacturers to anticipate the need and desire among hams for small, lightweight, broad-tuning, instant break-in, dc-powered transceivers of high quality and modest power that could go anywhere and do anything. Whether Ten-Tec created the desire or satisfied it, or both, is now moot; what is significant is that they may be about to do it again!

The Century/21 is a new, and nearly ideal, high-frequency transceiver for either the Novice or the experienced CW buff. It is priced to encourage a newcomer to enter amateur radio with only a modest initial investment, yet featuring so many state-of-theart advantages that it will attract the old timer as well.

This new solid-state transceiver includes all of the desirable operating features normally found only in transceivers priced three or four times as high: Instant band change, full break-in, built-in power supply, adjustable-level sidetone, builtin speaker, and excellent receiver performance.

The receiver section of the Century/21 is designed around a unique double-direct-conversion circuit that performs as well as the conventional superhet circuit, yet is broad-banded enough to permit changing from one end of the band to the other, or even changing bands, with only the need to dial the desired frequency and adjust the audio volume to a comfortable listening level. Cross-modulation characteristics are excellent and offset tuning allows reception of the incoming station on either side of zero beat - a feature that, in many cases, will eliminate interfering signals.

A front-panel control selects one of three available selectivity characteristics ranging from the normal 2.5kHz position for ssb reception, through the 1-kHz position for normal CW reception, to the 500-Hz position for elimination of adjacent frequency interference. Separate audio and rf gain controls, a headphone iack, and a built-in speaker are standard equipment.

The solid-state, 70-watt transmitting section features a pushpull final amplifier that operates in Class AB, minimizing the possibility of TVI. Individual lowpass filters are switched into the antenna line with the band switch to reduce further any unwanted and harmonic radiations. When changing frequencies or bands, no tune-up whatsoever is required, and the instant break-in system allows incoming signal to be heard between transmitted characters a luxury desired by all CW operators but enjoyed by only

The built-in power supply monitors the current being drawn by the transmitter and, if the drive control is advanced too far, or if there is an antenna mismatch that presents a demand for excessive current from the final amplifier transistors, the power supply automatically shuts down. A front-panel meter that indicates input watts to the final amplifier facilitates proper setting of the drive control to prevent premature shut-down but, if the band is changed without readjustment of drive, or if the wrong antenna is attached inadvertently, the automatic cutoff feature protects the transmitter from harm.

A common vfo controls both the transmitter and receiver sections. The oscillator is permeability tuned and presents a linear frequency-read-out scale. The basic vfo frequency range is between 5.0 and 5.5 MHz, and its output is mixed with various crystal-controlled oscillators to produce the desired output frequency. In this way, frequency stability and bandspread characteristics are the same for all ham bands. making operations on the tenmeter band as stable and easy as the eighty-meter band. Crystals are provided to cover the 80-, 20-, and 40-meter bands, and plug-in crystals for the 15-meter band and the 28.0- to 29.0-MHz portion of the 10-meter band are available as accessories.

The vfo, and consequently the transmitter, can be set to zerobeat an incoming signal by depressing the zero beat pushbutton switch on the front panel, which disengages the offset control. An incoming signal can then be received on either side of zero beat by use of the offset control without changing the transmitter's frequency setting.

A full line of matching accessories will be available for the Century/21 for those who want all the operating conveniences of a complete station. but - as received - it can be put into operation with only a key, or keyer, and an antenna.

A matching calibrator, featuring Ten-Tec's famous pulsed calibration signal that is so easy to detect among a host of other signals, can be plugged into a rear-panel socket and will provide marker signals every 25- or 100-kHz throughout the entire frequency range of the transceiver. Other accessories, including an antenna kit, an swr

meter, and an antenna tuner, are also available.

The Century/21 Model 570, is priced at \$289; Century keyer. Model 670, \$29; Century Calibrator, Model 276, \$29; Crystals: Model 271 (21.0-21.5 MHz) \$5: Model 272 (28.0-28.5 MHz) \$5; Model 273 (28.5-29.0 MHz) \$5.

For additional information about the Century/21, write to Ten-Tec. Inc., Sevierville, Tennessee 27862; or use ad check on page 78.

Magnetic Mobile Radio Mount

Hey, mobilers - do you want a simple, fool-proof, under-thedashboard mounting system for your two-way radio? How about instant connect/disconnect including antenna and power, too? Look no further, Cornell-Dubilier Electronics has introduced their new Easy Mount (trade mark by Cornell-Dubilier), the first mount expressly designed for two-way mobile communications equipment. Your transceiver is held in place magnetically, allowing instant attachment and easy removal of the radio to prevent theft.

Three powerful permanent magnets make positive contact. assuring maximum signal transfer and good vswr match. Installation is extremely simple and provides a neat, flush mount appearance. You have the choice of installing Easy Mount under the dash or on the transmission hump, and all necessary hardware and detailed instructions are included. That's not all, either additional top sections are available so that you can instantly transfer your radio between vehicles, or to a boat, trailer, office, or home.

Easy Mount specifications include: cadmium-plated contacts, molded filled ABS highimpact plastic frame, and Uchanneled permanent-ceramicmagnet retaining structure. Easy Mount weighs only 1.25 pounds (0.57kg), has a low 1-1/8-inch

(2.86cm) profile, occupies a mounting area only 4-3/8 inches (11.1cm) wide by 3-1/4 inches (8.26 cm) deep, and comes with a full one-year warranty.

For additional information, contact Mr. Gary Alspach, Cornell-Dubilier Electronics, 150 Avenue L, Newark, New Jersey 07101; telephone (201) 589-7500; or use ad check on page 78.

Janel Laboratories **Preamplifiers**

An outboard two-meter preamp. Janel Laboratories has just announced their new QSA 5 preamplifier for transceivers that improves the receiving sensitivity (noise figure = 2dB) without requiring any modification of the transceiver. The new QSA 5 can be used with all two-meter transceivers and all modes, including fm, ssb, a-m, or CW. Automatic bypass switching is provided by an internal relay whenever transmitter rf power is sensed, and an LED shows the status of the QSA 5 at a glance. If desired, a front-panel switch can be used to bypass the preamp (remove it from the circuit entirely) while receiving.


The QSA 5 is very compact, measuring only 1 x 4 x 3-3/4 inches (25x102x95mm), covers the entire two-meter band from 144 to 148 MHz, and provides a 15-dB receiving gain. It is useable with transceivers having 1 to 20 watts output power, and requires only 12 volts at 60 milliamperes for operation. In the transmit position (internal bypass) the vswr is only 1.2:1. meaning that there is negligible loss in straight-through operation. The preamplifier is priced at \$39.95.

Two-Meter receiver preamp module. Another new product from Janel Laboratories is their tiny new preamplifier module that is designed to be incorporated into new or existing two-meter equipment. The module, designated 144PM, is a complete, sealed, ready-toinstall package that has external solder pins for mounting to a printed-circuit board or for direct attachment to wire or coaxial cable. Low-noise Janel mosfet circuitry is used, and each module is fully tested for gain and noise figure before shipment.

The 144PM is really small, but boasts a gain of 16 dB, minimum, and a noise figure of 2 dB. maximum. Useable over the entire two-meter band from 144 to 148 MHz, the 144PM requires only about 5 milliamperes at between 9 and 15 volts dc, making it ideal for operation from a small battery source or from a receiver, or transceiver, power supply.


The 144PM is priced at only \$16.95, ready for installation. For ordering or more information, write to Janel Laboratories, 3312 S. E. Van Buren Boulevard, Corvallis, Oregon 97330, or use ad check on page 78.

Motorized Retractable Antenna



Radio Shack has just announced its new, motorized, retractable, Citizens Band antenna for mobile installations. This new antenna, marketed under the Archer brand name, can extend to its full 33-inch (84cm) length, or retract into the fender of your car, at the flip of a switch. It can be easily wired to turn the CB radio on automatically when it extends, or off, when it retracts.

R-X NOISE BRIDGE



Learn the truth about your antenna.

Find its resonant frequency.

Adjust it to your operating frequency quickly and easily.

If there is one place in your station where you cannot risk uncertain results it is in your antenna.

The Palomar Engineers R-X Noise Bridge tells you if your antenna is resonant or not and, if it is not. whether it is too long or too short. this in one measurement reading. And it works just as well with ham-band-only receivers as with general coverage equipment because it gives perfect null readings even when the antenna is not resonant. It gives resistance and reactance readings on dipoles, inverted Vees, quads, beams, multiband trap dipoles and verticals. No station is complete without this up-to-date instrument.

Why work in the dark? Your SWR meter or your resistance noise bridge tells only half the story. Get the instrument that really works, the Palomar Engineers R-X Noise Bridge. Use it to check your antennas from 1 to 100 MHz. And use it in your shack to adjust resonant frequencies of both series and parallel tuned circuits. Works better than a dip meter and costs a lot less. Send for our free brochure.

The price is \$49.95 and we deliver postpaid anywhere in U.S. and Canada. California residents add sales tax.

Italy write i2VTT, P.O. Box 37, 22063 Cantu. Elsewhere send \$52.00 (U.S.) for air parcel post delivery worldwide.

Fully guaranteed by the originator of the R-X Noise Bridge, ORDER YOURS NOW!

BOX 455, ESCONDIDO, CA 92025 Phone: (714) 747-3343

\$32.50 plus \$1.50 s/h



CMOS Electronic Keyer

Features:

- State-of-the-art CMOS circuitry
- Self completing dots and dashes
- Dot and dash memory
- lambic keying with any squeeze paddle
- 5-50 WPM
- Speed, volume, tone controls, side tone and speaker
- Low current drain CMOS-battery operation
- Deluxe quarter-inch jacks for keying and output
- Handsome eggshell white base - woodgrain top
- Compact and portable 1\%" x 41/4" x 61/4"
- Grid block keying
- Wired and tested fully guaranteed - less battery



Electronics, Inc. 1106 Rand Bldg. Buffalo NY 14203

YOUR KENWOOD HEADQUARTERS



TR-7500 FM, 10W, 100 Channels, Digital Readout New Low Price



TS-700A 2M TRANSCEIVER FM/AM/SSB/CW EDI Price \$599

ELECTRONIC DISTRIBUTORS, Inc.

Communication Specialists for over 38 years

1960 PECK ST., MUSKEGON, MICH. 49441 TEL. (616) 726-3196 TELEX 22-8411

Designed to deter thieves when not in use, the telescoping, stainless-steel antenna is powered by a rugged all-steel motor drive system. You won't need any special tools for installation; and the antenna comes complete with a toggle switch for dashboard mounting. an 18-foot (5.5m) coaxial cable, a wiring harness, and all mounting hardware.

The new Archer antenna sells for only \$59.95, and is available from Radio Shack stores and dealers, nationwide. For additional information, write to H.L. Siegel, 2617 West Seventh Street, Fort Worth, Texas 76107, see it at your local Radio Shack, or use ad check on page 78.

Weatheralert's **New Forecaster**



Weatheralert, a privatelyowned Chicago firm that was founded in 1974 to market a high-quality line of weather station receivers, has just announced its new Forecaster. The Forecaster provides three switch-selectable channels especially adapted to receive weather broadcasts from the National Weather Service stations being constructed all across the country.

The Forecaster is crystalcontrolled for stability, and has dual-conversion circuitry and a tuned rf stage for selectivity and sensitivity - all enclosed in a tough molded styrene case that measures only 6 x 4 x 1-3/4 inches (15x10x4.5cm) and also contains a 2-1/4 inch (5.7cm) fullfidelity speaker.

A 25-inch (10cm) telescoping antenna, an LED power indicator, a slide on-off switch,

and slide volume control are also part of this compact weather receiver that can be operated from a 9-volt battery (not included) and costs less than \$20.

The weather broadcast pickup range of the Forecaster is about 35-40 miles (55-65km) and it will soon be in radio and electronic supply stores around the country. For additional information, write to Keroff & Rosenberg Advertising, Inc., 230 North Michigan Avenue, Chicago, Illinois 60601, or use ad check on page 78.

equipment directory

Have you ever searched through a pile of magazines, a loose-leaf collection of product releases, or a collection of dogeared catalogs looking for a particular antenna, the specs on a new transceiver, or the nearest distributor-dealer for a certain brand of amateur equipment, only to give up in frustration?

Well, you don't have to repeat that futile exercise this year. The new 1977 Amateur Radio Equipment Directory, published by Kengore Corporation, got it all together just for you. Here is a comprehensive catalog of amateur equipment, complete with the names and addresses of manufacturers and distributors, together with product photographs, specifications, and prices, conveniently and attractively bound between soft covers for your reference library.

Not every last item made by every manufacturer is listed, nor do the prices reflect recent price increases, but the catalog lists telephone numbers where you can get the latest, correct information. In spite of these minor (and expected) shortcomings, you'll have to look a long time before finding anything nearly as useful or informative. For your copy, send \$2.95 to Kengore Corporation, 9 James Avenue, Kendall Park, New Jersey 08824 or use ad check on page 78.

SM-10 Remote S Meter available. (Illuminated.)

"It only takes a few seconds

setility - add our binations! Also useable w/ most other 2M rigs. · For the Ultimate in Ver Over 1800 channel com SC1800 PLL Synthesizer Available soon

 Super Hot/Super Sharp \$225.00

Receiver! 0.3 µV/20dB Made in USA — finest Ot. -90 dB @ ±30 kHz.

standing audio quality quality throughout. Ouron both xmit. & rcve. SEND FOR

Communicating via 2 Meter FM is an exciting part of Ham Radio. Spec

include \$3.75 for ship/handl. - PA residents add 6%tax

Grow into 2 Meters with the SPEC COMM System

lighter than most 1-2

SC 512A-12 Channels SC 560A. 6 Channels Comm offers this chance to enjoy it now at our new low factory direct prices! With Spec Comm, you can start off with the basic radio and

to Snap-on these Modules.

and later, expand your 2M capabilities by pur-

module at very low cost

and quality!

chasing the balance of this **Super-Versatile System** in easy stages — one module at a time! The resulting system will be incomparable for versatility

famous

world

SCR-1000 Repeater

Made is the USA by the makers of the

Shere says: "Write or call in your order today to start your

1055 W. GERMANTOWN PK. • NORRISTOWN, PA 19401 (215) 631-1710 SPECTRUM

Easy

IA-1 25 WT.

Small & Light enough to NICAD Battery with you to avoid the car It's a 25 Later, snap-off BA-1 and snap-on heft. (Only 3 lbs!)



'This SPEC COMM is fun. You can use it everywhere!"


 In the Fixed Station use the BA-1 Amp. w/the

> This is all the radio grows with you!

71

5 KW PEP INPUT

WITH THIS NEW BALUN



On all bands 160 to 10 meters.

Runs cool as a cucumber at its CCS rating of 2 KW (Continuous output power through the balun at matched load).

4" dia. Wt. 24 oz.

\$32.50 PPD.

AND FOR FULL LEGAL POWER

the time tested Model 1K balun is still available. Rated at 1 KW CCS (3 KW PEP input).

2¼" dia, Wt. 9 oz.

\$16.95 PPD

ONLY PALOMAR BALUNS HAVE ALL THESE FEATURES

- Toroidal core for highest efficiency.
- Teflon insulated wire to prevent arc-over. OK for tuned feeders.
- Stainless steel eyebolts take antenna tension. Won't rust, won't pull apart.
- Epoxy filled case. Absolutely waterproof.
- Lightning protection built-in.
- Wideband 1.7 to 30 MHz.
- Hang-up hook provided.
- Now available in either 1:1 or 4:1 ratio. 1:1 ratio matches 50 or 75 ohm coax to 50 or 75 ohm balanced load (dipoles and inverted Vees), 4:1 ratio matches 50 or 75 ohm coax to 200 to 300 ohm balanced load.

Free descriptive brochure on request. Order direct.

Model 2K \$32.50 Model 1K \$16.95 Center insulator without balun \$7.95 Postpaid U.S. & Canada, Specify ratio 1:1 or 4:1

California residents add 6% tax. Send check or money order to:

BOX 455, ESCONDIDO, CA 92025 Phone: (714) 747-3343

and HF too . . SATELLITE **HEADQUARTERS**

See Erickson for all of your Oscar communications

needs!

Call or Write for Erickson's Deal


- Ameco ASP Atlas
- Belden Bird CDE
- . CES. Collins . Cushcraft
- Dentron Drake HAL
- Hy-Gain Icom KLM
- Kenwood Larsen MFJ
- Midland Mosley NPC
- Newtronics Nye
- · Regency · Shure · Swan
- Standard TPL Tempo
- Ten-Tec Wilson Yaesu



Hours: 9:30-9 Mon. & Thurs, 9:30-5:30 Tues, Wed. & Fri. 9-3 Sat.



5935 N. Milwaukee Ave. Chicago, IL 60646 (312) 631-5181



There's nothing like it

callbook

Respected worldwide as the only complete authority for radio amateur QSL and QTH information.

The U. S. Callbook has nearly 300,000 W & K listings. It lists calls, license classes, names and addresses plus the many valuable back-up charts and references you come to expect from the Callbook.

Specialize in DX? Then you're looking for the Foreign Callbook with almost 235,000 calls, names and addresses of amateurs outside of the USA.

U.S. Callbook \$14.95

Foreign Callbook \$13.95

Order from your favorite electronics dealer or direct from the publisher. All direct orders add \$1.25 for shipping. Illinois residents add 5% Sales Tax.





RATES Regular classified is available at 50¢ per word. Display classified (1 inch deep x 21/4 inches wide) is \$50, or at the 12x rate is \$35. All Ad Scan payable in advance. No cash discounts or agency commissions allowed.

HAMFESTS Sponsored by non-profit organizations receive one free regular classified ad (subject to our editing). Repeat insertions of hamfest ads pay the standard rate.

COPY No special layout or arrangements available. Material should be typewritten or clearly printed (not all capitals) and must include full name and address. We reserve the right to reject unsuitable copy. Ham Radio cannot check each advertiser and thus cannot be held responsible for claims made. Liability for correctness of material limted to corrected ad in next available issue.

DEADLINE 15th of fourth preceding month.

SEND MATERIAL TO: Ad Scan, Ham Radio Horizons, Greenville, N. H. 03048.

FREE PASSES are available to HAM RADIO HORIZONS subscribers upon request, from Cal-Comm/Expo'77, the first total communications show anywhere! Seminars will be held at the new Los Angeles Bonaventure Hotel, and free shuttle service will be provided back & forth to the Convention Center. September 24 - 26, 1977. Interested individuals may obtain COMP tickets by writing: CAL-COMM/EXPO'77, 809 E. Victoria, Dominguez Hills, CA 90745. Phone 213/CAL-COMM.

JAMBOREE-ON-THE-AIR. Get together on the air in scouting and world friendship. Dates are Saturday and Sunday, October 15-16. K2BSA, the Boy Scout Headquarters/Boys' Life Radio Club station on-the-air the entire time. Both phone & CW.

TRIPOLE MULTI-BAND



AURORA, ILLINOIS August 21, 1977. The Fox River Radio League — W9CEQ Hamfest will be held August 21, 1977, at beautiful Phillips Park, East Edge of Aurora. U.S. HWY. #30 East. Talk-in on 146.94. All day family fun - picnic - zoo lake - flower gardens - Jr. OP Fishing? Same old price: \$1.00 advanced, send S.A.S.E. P.O. Box 443, Aurora, ILL. 60507.

AWARD CERTIFICATES

Award for Public Service or Emergency Communications Award. Send 2.00 each. event, name and address. FREE Information. 49'er RADIO CLUB. Box 1400-HH, Downey, Calif. 90240.

MOBILE IGNITION SHIELDING provides more range with no noise. Bonding strap sale less than 50¢ each. Literature. Estes Engineering, 930 Marine Drive, Port Angeles, Wash. 98362.

CLEVELAND, OHIO Hamfest Saturday, Sept. 10th, at the German Central Farms (Deutsche Centrale), 7863 York Road at Sprague. Mobile checkins and info on 146.52 from 0600 with W8-QV. Large Picnic area, Family and Y.L. Activities, large Flea Market, Indoor Commercial Displays. Eats for all. Grand Prize at 1530. Donations \$2.00 at Main Gate opening at 0700. Flea Market add'l \$1.00 per car space — Gold Rush at 0600. For info write: Cleveland Hamfest Association, Box 43413, Cleveland, Ohio 44143.

TOROIDS 88 or 44 mH. Same day shipment. 5 for \$3.50 postpaid. Gull Electronics, 12690 Rt. 30, N. Huntington, PA 15642.

FREE LICENSING CLASSES In Flushing, NY area. Send inquiries to FRATS (Flushing Radio Amateur Technical Society), 62026 Boelsen Crescent, Rego Park, NY 11374.

GEORGIA Lanierland A.R.C. Fourth Annual Hamnic will be held on September 18, 1977 at the Dogwood Pavillion of Lake Lanler Islands. Main prize ICOM 22-S. Talk-in on .07/.67. Please contact Terry Jones WB4FMJ for further information.

DEALERS. Stock HAM RADIO and HAM RADIO HORIZONS in your store. Call 800-258-5353 for complete details.

QSL's with class! Unbeatable quality reasonable price. Samples. QSL's Unlimited, Box 27553, Atlanta, GA 30327. HAMFEST Lima, Ohio October 9. The Northwest Ohio ARC 3rd annual hamfest at the Allen County Fairgrounds. Two large buildings. tables and table space available. Dealers welcome. For information and reservations write, N.O.A.R.C., P.O. Box 211, Lima, Ohio 45802 Phone 640-1433 or 991-2716.

DISCOVER RADIO ASTRONOMY, the newest branch of amateur radio! Learn how in The Radio Observer, the only magazine devoted entirely to the hobby. Sample copy \$1.00 from The Peterson Press, 657HR Circle Drive, Santa Barbara, CA 93108.

NEW YORK: Greater Syracuse (RAGS) Hamfest Saturday, October 8 from 9 A.M. to 6 P.M. at the Syracuse Auto Auction, 4 miles south of Syracuse, N.Y. on U.S. Route 11 between Nedrow and LaFayette. Flea market, cw and wiring contests, forums, panels and eyeball QSOs. Lunch counter, nearby campsite and Apple Festival for the family. Talk-in on 31/91. Tickets are \$1.50 before October 1 and \$2.00 at the gate. For further information, contact Roger Hamilton, WA2AEW, c/o RAGS, P.O. Box 88, Liverpool, New York 13088.

CODE PRACTICE OSCILLATORS, hand keys, electronics keyers, other products. Free catalog. Globalman Products, Box 246, El Toro, CA 92630. 714-533-4400.

STOP THIEVES! Protect your rig with guaranteed slide mount. \$7.95 ppd. Adams H-101, Box 408, Chadron, NE 69337.

ENGRAVED NAMETAGS:11/2 "x21/2"- \$3.00. QTH added-\$0.50. Black, blue, red, green, walnut. White letters. Beveled. Locking pin. Other colors available. Tag-it Co., Box 2062, Indianapolis, In. 46206.

VARIABLE AND TRIMMER CAPACITORS - RF chokes - Miniductors; stocked for immediate shipment. First class stamp for flyer. D & V Radio Parts, Rt#2, 12805 Sarle, Freeland, Michigan 48623.

FREE CATALOG. Solar Cells, Nicads, Kits, Calculators, Digital Watch Modules, Ultrasonics, Strobes, LEDS, Transistors, IC's, Unique Components. Chaney's, Box 27038, Denver, Colo. 80227.

CADILLAC" of QSL's! — New! Samples: \$1.00 (Refundable) - MAC'S SHACK, Box #1171-G, Garland, Texas 75040.

HAM CRYSTALS available, 2-meter and 220 MHz FM. Manufactured in USA. \$3.95 each crystal, non-oven. Free 2-meter catalog. Custom Crystals, Inc., 7616 Burlington, Omaha, NE. 68127. Bank cards welcome. Include your interbank number and expiration date on credit card orders. Allow for shipping charges.

SST T-1 RANDOM WIRE ANTENNA TUNER



All band operation (166-10 meters) with most any random length wire. 200 watt output power capability, Ideal for portable on home operation. Toroid inductor for small size 3 × 4-1/4 × 2-3/8, Built-in neon tine-up includers, 50-239 coax connector, each of the compact of the co

SST ELECTRONICS, P.O. BOX 1, LAWNDALE, CA. 90260

HAM RADIO'S COMMUNICATIONS BOOK-STORE . . . the largest and most complete selection of books, manuals and study aids available to the Radio Amateur and would-be hams. Great savings on Novice and General License Training Packages - all the material you need to get or upgrade your license. Books on Antennas, Digital Electronics, Microprocessors and Microcomputers, Solid State, Vintage Radio and general electronics. Send for your FREE 32-page catalog. HRCB, Greenville, NH 03048.

TOROID CORES



- All the popular sizes and mixes. Fast Service. Same day shipment via first class mail or air.
- √ No minimum order.

IRON POWDER TOROIDS:

CORE	MIX 2 .5:30 MHz u = 10	MIX 6 10-90 MH ₂ u=8.5	MIX 12 60-200 MHz u = 4	SIZE OD lin.)	PRICE USA \$
T-200	120			2,00	3.25
T-106	135			1.06	1.50
T-80	55	45		.80	.80
T-68	57	47	21	.68	.65
T-50	51	40	18	.50	,55
T-25	34	27	12	.25	.40

RF FERRITE TOROIDS:

CORE SIZE	MIX Q 1 u=125 .1-70 MHz	MIX 02 u = 40 10-150 MHz	SIZE OD lin.)	PRICE USA S
F 240	1300	400	2.40	6.00
F-125	900	300	1.25	3.00
F-87	600	190	.87	2.05
F-50	500	190	.50	1.25
F-37	400	140	.37	1.25
F-23	190	60	.23	1.10

Chart shows uH per 100 turns. **FERRITE BEADS:**





TO ORDER: Specify both core size and mix for toroids. Packing and shipping 50 cents per order USA and Canada. Californians add 6% sales

Fast service. Free brochure and winding chart on request.

BOX 455, ESCONDIDO, CA 92025 Phone: (714) 747-3343

DX forecaster October, 1977

Last-minute Special

Propagation conditions for October should be generally good on all bands, with rapidlyincreasing sunspot activity boosting the MUF to betterthan-ever levels. Watch those 18-minute after-the-hour WWV broadcasts for clues to sudden disturbances, particularly on the 4th, the 12th through 15th, and the 20th of the month. The CQ Worldwide DX Contest on the 29th and and 30th (phone weekend) may have some surprises - ionospherically speaking - and the normally good conditions on 40 and 80 meters could suffer, while DX on 10, 15, and 20 meters could be better than ever. On other days, the ionosphere is expected to be relatively stable.

October's contest calendar usually includes the VK/ZL Oceania contest (Phone on the first weekend. CW on the second); RSGB's 21/28-MHz Phone contest (second weekend); and RSGB's 7-MHz CW contest (third weekend). Although contesting may not be your cup of tea, it provides an ideal opportunity for you to experience worldwide propagation conditions over a variety of paths, and compare your findings with predictions.

Band outlook

20 meters will continue to be the top DX band, followed closely by 15 meters. Twenty should be good from morning until well after dark, while fifteen will open later and close earlier. Some excellent 10-meter openings, even to Europe, Africa, and the Pacific,

may take place on days when the Solar Flux Index is high, and the K index is low. Expect DX openings on 10 and 15 meters more than ten days of the month.

40 and 80 meters come into their own during the fall and winter months because static noise has just about disappeared for the season, and absorption levels are low. Look for excellent DX to Europe after dark on both bands, and even into the South Pacific and Asia between six and eight AM, local time.

160 meters also begins to perk up at this time of year, and you can expect the top band to be open mornings as well as late afternoon and evening hours. Look for DX around sunrise and sunset, plus or minus onehalf hour.

Sporadic-E Propagation is about nil, so skip distances tend to be medium-to-long on all bands, compared to summertime conditions.

6 and 2 meters will be active via both the ionosphere and troposphere during or following disturbances. Also look out for auroral propagation on the disturbed days, after about six PM. Tropo will bring some good catches on 220 and 432 MHz, as well.

Meteor scatter propagation for vhfers will take place on Friday and Saturday evenings, October 21 and 22, due to the annual Orionid shower. Have your rigs ready. HRH

-	2 /	1	0	0	0	1	_				0	*	*	×	0	0		1		ſ	-	0	10	10	2	
	N.	1	1 20	1 20	1 20	ı	l _S	1	1	ı	40	80*	¥08 I	* 80*	1 40	1 20	1	1	1	L	ŀ	1 20	15	15	1	NEW ZEALAND
-	≯) 20) 20	0 20	1	1	1	1	1	* 40	* 40	* 40	* 40*	* 20	0 20	1	1	1	1	ŀ	10	15	15	15	ALJARTZUA.W
EASTERN USA	S.W.	20	20	. 20	20	1	1	1	1	. 40	*08	80	*08	*08	40*	20	20	20		1	1	15	15	20	20	OCEANIA
S.	ω →	20	20	*08	*08	*08	*08	*08	*08	*08	*08	*08	1	I	15	15	15	15*	15*	15*	20*	20*	20	20	20	S. AMERICA
STE	R /	40	40	40	40	1	1	1	l	1	Ţ	1	1	1	1	10	15	15	15	15	15	20	20	20	1	S. AFRICA
EA	w †	1	40	40	40	40	40	40	40	1	I	1	1	ı	I	15	15	15	15	15	20	20	20	20	20	CENTRAL AFRICA
	Ä,	40	40	*08	*08	*08	*08	*08	*08	40		1	1	20	20	20*	20*	20*	20	20	20	1	1	1	40	ENBOPE
	z 🖛	20	20	20	1	1	1	1	1	1	1	1	1	1	20	20	20	1	1	1	i	1	I	1	1	TEAR EAST
	EDT	8:00	00:6	10:00	11:00	12:00	1.00	2.00	3.00	4-90	9:00	9 00	2.00	8:00	00.6	10.00	11.00	12:00	1:00	2:00	3:00	4:00	5:00	00:9	7:00	
_	1000	_		30.00			-												п		_					
0	CDT	7:00	9:00	9:00	10:00	11:00	12:00	1.00	5:00	3:00	4:00	5:00	9 00 9	7.00	8.00	00-6	10:00	11.00	12.00	1:00	2:00	3:00	4:00	2:00	9:00	
	ž/	1	20	20	20	1	Ĩ	l	I	1	40	40	40	80	40	40	20	20	20	1	1	1	1	1	ı	T2A3 RA1
	≥ ↓	20*	15	1	20	20	20	20	1	1	1	1	40	40	40	20	20	20	20	20	1	20	20*	20*	20*	ALLARTZUA
	NS.	15	15	15	1	1	1	1	1	40	*08	*08	*08	*08	*08	40*	20	20	20	20	20	15	15	15	15	NEW ZEALAND
JSA	σ →	1	1	1	20	20	20	20	1	1	40	40	40	40	1	1	1	1	1	1	1	1	1	1	1	ADITORATMA
MID USA	S /	20	20	20	20	40	40	40	*08	*08	*08	*08	*08	1	20	20	20	15	15	15*	15*	15*	15	20	20	S, AMERICA
2	ພ ↑	20	1	40	40	40	40	1	I i	1	1	1	1	ī	1	Ī	i	1	15	15	15	15	20	20	20	S. AFRICA
	M V	40	40	40	40	40	40	80	80	40	40	1	1	1	1	1	20	15	15	15	20	20	20	1	40	ENBOPE
	z 🖛	1	20	20	20	1	1	1	1	1	Ī	Ī	Ī	1	1	1	20	20	20	1	I	1	ī	1	1	CENTRAL ASIA
-	MDT	90:90	7:00	00:1	9:00	10:00	11:00	12:00	1.00	2:00	3.00	4 00	2.00	5:00	7.00	8.00	00.6	00 0	11:00	12.00	1:00	2:00	3:00	4:00	2:00	
_	2					7	-	φ.		i cu						8	C)	7		22						
	3/	20*	20	20	20	20	1]	1	40	*08	*08	*08	*08	*08	40	40	1	1	Ĵ	1	I	15	15	15	TZA3 RA7
	≥ ↓	15	15	20	20	20	20	1	İ	1	1	1	40	*08	*08	*08	40	20	20	20	20	15	15	15	15	W. AUSTRALIA OCEANIA
WESTERN USA	3	15*	1	20	20	20	20	40	40	40	40	1	1	1	1	1	ı	20	20	20	20	Ī	1	15*	15*	NEW ZEALAND
A N	ω 🛶	1	ı	1	20	20	20	20	1	1	1	40	40	40	1	ı	1	1	1	1	1	1	ı	1	1	ADITORATIVA
STE	w /	20*	20*	20	20	20	40	40	40	40	40	40	1	1	1	1	20	20	20	15	15*	15*	15*	15	15	S. AMERICA
ΝE	ພ ↑	20	ſ	1	40	40	40	1	1	1	ī	1	1	1	1	I	1	1	20	15	15	15	15	20	20	S. AFRICA
	M.	1	ı	1	1	40	40	40	40	ī	ı	1	1	1	1	ĵ	20	20	20	20	20	20	1	1	1	EUROPE
	z 🛶	1	20	20	20	ī	1	1	1	1	1	1	1	1	1	1	1	1	1	1	1	1	I	1	1	CENTRAL ASIA
_	PDT	9:00	00:9	7:00	8:00	00:6	10:00	11:00	12:00	00 1	2.00	3.00	9.4	5.00	00:9	2.00	9:00	00.6	10:00	11:00	12:00	1:00	5:00	3:00	4:00	ВЗВОТОО
_	GMT	0000	0100	0200	0300	0400	0050	0090	0700	0800	0060	1000	1100	1200	1300	1400	1500	1600	1700	1800	1900	2000	2100	2200	2300	

HAM CALENDAR

October 1977	SATURDAY	Mempins, ARRI-Sportpured Hamitesi — State Technical Institute — Interstate All at Matton Read — Mempins, TN — WASCE — 1-2 All Activities Hamiliana — Treadway Inn on Easten Road — William Grove PA — 1-2 Disch Asia Breaster Churcii Meeting — Delaware County Historical Sporety — Discharie GH "Igen" CD Party — CW — 1-2 WK/ZL/Goreana — Prigne — 1-2	AWSA* annual meening — Coddard Space Fight Center Employees Mechanicol Center — General Managers, MIT—For mod and hist of lakes sind \$5.55; to AMS41. 80x 27 washington. CD 20044. ARRIVING TO De Convenient—Austin, TX—6 9 Knight West, Give De Convenient—Austin, TX—6 9 Knight West, Give De Convenient—Austin, TX—6 9 Knight States VMF Du Auction/Fleamarket — St. Lissedt's Church — Fact Authorist of freatier Systems Hamfless — Systemse Auto Auction Reviewing Robert — Nedfow, MY WV21/Denance—CW—8-9	ARRI Pachr Die Convention — Sale Mario CA — 15-16 Mandoba 050 Party — 22002 10/15 - 02002 10/17* Upen CD Party — Phone — 12-16	CO-WE Danies (Western Electric., Bell Labs., AT&T, AT&T, Ling Lines & Chargo Lord Strangology, Engingle Reproduced, Bell Labs., AT&T, LOYZ, 1072 and Times are sections for phone. CW/RITY Bell Labs Murray Hill ARC, is lost for hils year's riveni, and depails can be had by sending SASE to WZEME.	CO WW DX Phone Contest — 29-30 International Pin-American Hain/Especienn Jamburee — Into Broward ANC. Capt S. F Red "Crose, WAAZRW, 3701 State Road 84, Fort Laudencier F1 5331? — 29-30	Jamboree operating frequencies are as follows: CW Phone 3500 3740 3740 3940 7740 7740 7740 7740 7740 7740 77114 28 99
Ŏ	FRIDAY	See Got 1-5: 8-18-75 Scoul Jamonico	ARRI, Midwest Dv. Camenton 87 re Wordin KS — 7-79 ARRI, SW Dv. Convention Sama Mara, CA — 7-9	4	2	28	Time, COST Cada or Phore 4 COR PM Slow code 7 00 PM Intercede 8 30 PM Phore 11 30 PM Slow code 11 30 PM Slow code 12 30 PM Slow code 13 30 PM Slow code 14 30 PM Slow code 15 30 PM Slow code 16 50 PM Slow code 16 50 PM Slow code 17 30 PM Slow code 18 30 Scott Slow code 18 30 Scott Slow code 18 30 Scott Slow Scott Scot
	THURSDAY	California Comesti Club — 16002 1 of must be classive operation of principles of the 1 of must be classive maybed on the formulaes. All animatics benefit may the do palonia and since on CW on W 1605, 3340, 2360, 2460 — 1 9 10 majests on the four and 15 9 10 majests on the four and 15 9 10 majests on the four and 15 1750 Ecclebration Cli Concord. (A 1750 Ecclebration Clinical	6	13	20	27	Time, COST Code or Phone 4.00 PM, Slow code 8.30 PM, Raticode 8.30 PM, Raticode 8.30 PM, Raticode 11.30 PM, Show code 11.30 PM, Show code 11.30 PM, Show code 12.30 PM, Show code 12.30 PM, Show code 13.30 PM, Show code 13.30 PM, Show code 13.30 PM, Show code 13.30 PM, Show Show Show Show Show Show Show Show
	WEDNESDAY	Calithma 0.S6 Party — By the Nomein Calitatina Comest Club — 18002 10.1 - 24002 to 10.2 of the Nurvi bour Feelor the navious destributed free scall and secret of hards Times to and off must be clearly marked in the pole Each time of 18 half high loss than 18 hands a Manieria brinks may be the users and statients may be worked once on phonor and times on CM on each hand Suppersted Indoormers — DM 1805, 3400, 2400, 4600 1 2060 28606 — SSB 1815, 3886, 7230, 14280, 2335, 3850, 4860 NOVICE 3755, 7725, 7125, 58165. Thy 10 meass so the four and 15 minstean on the lath from the Novice 1800 and 2020. A Learner must be served to the Novice 1800 and 2020. A Learner must be served to the Novice 1800 and 2020. A Learner must be served to the non-time and cold 31, 1937, A Lugge business are self-actives as standard engineer and cold 31, 1937. A Lugge business are self-actives as standard engineer and cold 31, 1937. A Lugge business are self-actives as standard engineer and cold 31, 1937.	West Coast Qualifying Run	12	<u>ත</u>	26	bores — By the World Scout Bureau in RABSA, three By Scout and a class of the By By Scout and a class of the By By By Scout and a class of the By
	TUESDAY	The 65th Annual World Denty Congress, under the auspress of the Federahun Dentaire International (FII) will lake blood offices by the Proceedings of the Congress of the Congr	AMSAT ESECORSE NEI 3850 N.P.2 PAR ESECORSE NEI 3850 N.P.2 AMSAT Mir-Combonent Nei 3850 N.P.3 PAS PAR POST 103002 Nei 1985 N.P. SECORSE NEI 3850 N.P. BEN POST 103002 Neinesday Morning)	ANSAT Estonas Net 1850 kH2 9NN EDST (01002 Madnesday Mormany ANSAT Michophant Net 3850 kH2 9NN CDST (02002 Nebrasday Morman) ANSAT Westonas Na 8550, VH2 8PN POST (03002 Wednesday Liborning)	ANSAT Eastooss Net 3950 v.H. 9w. EDST (01002 Wednesday, broring) ANSAT VIII Commont Net 3340 ANSAT VIII Commont Net 3840 ANSAT VIII COMMONT SPEC SPEC NET 9940 COST (02002 Wednesday Net 1860 (442 994 EST (03002 Wednesday)	AMSAI ESSIONS NEI 3850 KHZ 9N EDST (01002 Vedenssday Morining) NEI ST (02002 NEI ST (02002 NEI ST (02002 NEI ST (02002 Vedenssday Morining)	Boy Scouts of America On-The Air Jamborce — By the World Scout Bureau in Genera, Soutecher J. Codoler 154. RPSA, think Beb Scout Headling and South Souther will be son the air for the sairle thereof. Life Radio Club Solition will be on the air for the sairle the son the sairle the son the sairle the son the sairle the saint Bettype Smalley. TV, and some will bounce spains off an orbiting amajeur radio shalley. TV, and some will bounce spains off an orbiting amajeur radio messalette of stateors will be a message from the President of the United States. The greenings will be president by WIAW on regular builletin frequences, some of which follow
NDAR	MONDAY	The 66th Annual World Denial Crimins's Federalam Dehiate international (FID) 1977 in Founda at the Chandler Ration 1977 in Founda at the Chandler Ration 1977 in Founda at the Chandler Budding, Using the Call Vision States States on the Defeating and all be obtaining and all metrics, with primary operation on 2071 interests, with primary operation on 2071 interests, with Carbon Call States and Carbon Carbon 1978 (1981).	3	10	17	24	Kalloween 31
HAM CALENDAR	SUNDAY	All international events such as contexts are snown on the CMI days on which they lake glace even though they new actually begin on the evening of the proceding day on Notin America.	ARRI Cecar Vailey ARC Hamfest — Hawkeye Downs Exhibition Building — Ceulan Rapots IA	Namiest — Redmord Field, Cooke Avenue — Vonkers, NY — Info WAZAUJ, 411 Believue Avenue Yonkers, NY 10703	9	23	Marchall County, ARC Radio & Electronic Swap & Shop — Maleonal Guard Armery — 1220 W. Madison St. — Plymbuth, IN — WARSHMA





Call Us!

It's Toll Free...So Dial Away!

FORNEW OR USED AMATEUR RADIO

GEAR . . . we're specialists and carry in stock most of the famous-brand lines. Or, we will talk trade.

FOR FAST, DOOR-STEP DELIVERY

give us a call. You'll be amazed; for we guarantee we'll ship your equipment the same day. Plus, most shipments are PRE-PAID.

TO SAVE MONEY

... join thousands of our satisfied customers who buy from us as easily as from their local supplier. So, remember your call is Toll Free.

BANKAMERICARO



We welcome your Master Charge or Bank Americard

8340-42 Olive Blvd. P.O. Box 28271 St. Louis, MO 63132

CFP . . . FOR ALL YOUR AMATEUR NEEDS



TRITON IV DIGITAL ORDER TODAY! Write or Call WA2KTJ, WB2LVW

CUSHCRAFT CIR (Astro 200) DENTRON

DRAKE

ATLAS **TEMPO**

TEN TEC YAESU*

*Remember, we take care of your warranty repairs during warranty for Yaesu.

Transmitter sales to licensed amateurs only.

WANTED: Good clean trades!

Mail Orders accepted. N. Y. residents add sales tax. SASE will get our list of used Amateur Equipment.

C F P COMMUNICATIONS

211 NORTH MAIN STREET HORSEHEADS, N. Y. 14845 PHONE: 607-739-0187

STORE HOURS: Tues. to Fri. 10-6. Sat. 10-4 subject to Hamfests. Closed Sun. and Mon.



Now—with a little help from Heath, world leader in Amateur Radio Equipment—you can learn-at-home everything you need to know to get your Novice Ticket and get on the air! We're so confident that we make this **GUARANTEE:**

*If you fail to pass your FCC exam after successfully completing this course, we'll REFUND the full purchase price of the ER-3701 Course!

You'll learn everything you need to know easily and at your own pace, using a programmed text and two audio cassettes. You'll learn: rules & regulations...theory...circuitry

...antennas & transmission lines...code...
communications practices and more. And once
you've gotten your license, you'll continue to
use the course as a handy reference—there
are even two colorful and informative wall
charts for your Ham shack!

Save \$4.95: You'll need a good code oscillator to help you practice the Morse code taught in the course. The Heathkit HD-1416 Code Oscillator kit is an excellent choice. And when you buy it with the course, you'll save \$4.95 off the price if purchased separately. You also get a 10% (up to \$10) discount certificate on Heathkit Amateur gear.

ORDER TODAY! GET ON THE AIR FAST!

неатн	
Schlumberger HEATH COMPANY, Dept. : Benton Harbor, MI 49022	348-341
Please send me the items checked below. ERS-3701, ER-3701 Course PLUS HD-1416 Code Practice Oscillator Kit \$29.95 plus \$2.00 shipping & handling	■ ER-3701 Course Only (I already have a code oscillator) \$24.95 plus \$1.75 shipping & handling
l enclose ☐ check ☐ money order for \$ (Michigan residents add 4% sales tax) or	Signature
Charge to ☐ BankAmericard ☐ Master Charge	
Acct. No	CityState
Code No. (M.C. only)	ZipED-106

AD CHECK

. . . for literature, in a hurry — we'll rush your name to the companies whose names you check.

Place your check mark in the space between name and number. Example: HRH \(\square\) 150.

AGL___ 558

Am. Wholesale

Kantronics ____ 605

Kengore ____ 073

Elect 003	Kenwood *
Atlas 198	Kester *
Atronics 382	Long's 468
Burghardt 530	MFJ 082
Butternut 603	Madison *
CFP 022	Mor-Gain089
Cohoon 559	Palomar 093
Comm. Center 534	Para- Graphics 618
Comm. Spec 330	RF Power Comp 542
Cornell Dubiller 241	RSE Ham- shack 607
Cushcraft 035	Callbook 100
Dentron 259	Radio Constructor
Drake 039	586
E. T. O. *	Radio Expo *
Elect. Dist 044 Erickson 047	Radio Shack 165
Ham-Bone Radio 617	Spectrum Comm 336
"Ham"	SAROC *
Buerger 604	Teletron 188
Ham Center 491	Telrex 377
H. R. C. B 150	Ten-Tec *
Ham Outlet 595	Textec 619
Heath 060	Trac Elect 608
Henry 062	Weather-
Herrman 568	alert 620
lcom 065	Whitehouse 378
Janel 068	Wilson 123
*Please contact this ac	dvertiser directly.
Limit 15 inquiries per r	
	-4
OCTOBER, 1977	
Please use before Nov	ember 30, 1977
Tear off and mail to HAM RADIO HORIZ Greenville, N. H. 030	ONS — "Ad Check" 948
NAME	
CALL	
STREET	
CITY	
UITT	
	ZIP

CALL TOLL FREE 800-228-4097

for prices on Yaesu, Tempo, Swan, Ten-Tec, Icom, MFJ, Nye-Viking, Drake, Hy-Gain, and Dentron.

DRAKE

TR4-CW 80-10m hf trans. with CW filter reg. \$649.00 Now \$589.00 34PNB Noise blanker for TR-4C reg. \$100.00 Now \$90.00 RV-4C Remote VFO/speaker reg. \$150.00 Now \$134.95 AC-4 AC power supply for TR-4C & T-4XC reg. \$120.00 Now \$109.00 DC-4 DC power supply for TR-4C & T-4XC Now \$109.00 DC-4 DC power supply reg. \$135.00 Now \$124.00 L4B Linear amplifier reg. \$895.00 Now \$789.00 SSR-1 Gen. coverage revr. 5-30 MHz reg. \$599.95 Now \$279.00 R-4C 80-10m receiver reg. \$599.95 Now \$539.95 TV-3300LP Low pass filter reg. \$26.60 Now \$64.00 T-4XC 80-10m transmitter reg. \$26.60 Now \$64.00 MN-2000 Antenna Tuner reg. \$26.60 Now \$19.95 Now \$539.95 TV-3300LP Low pass filter reg. \$26.60 Now \$19.95 Now \$219.95 Now \$219.95 TR-33C, 2m Portable Xcr

HY-GAIN

HY-GAIN
TH6DXX 6 element super Thunderbird
reg. \$249.95 Now \$209.95
TH3-MK3 3 element tri-band
log. \$199.95 Now \$169.95
204BA 4 element 20m beam
reg. \$189.95 Now \$159.95
Hy-Quad, 2 el. Quad, 10-20 meters
reg. \$219.95
TH3JR 3 element tri-band
reg. \$144.50
TH2MK3, 2 element tri-band
reg. \$149.95
Now \$129.95
402BA 2 element, 40m
reg. \$199.95 Now \$169.95
203BA 3 element 20m
reg. \$199.95 Now \$169.95
153BA 3 element 20m
reg. \$79.95 Now \$109.95
103BA 3 element 15m
reg. \$79.95 Now \$69.95
103BA 3 element 10. 15m
reg. \$149.95 Now \$49.95
18HT Hy-Tower, reg. \$279.95
2BDQ Trap Doublet 40, 80m
reg. \$149.95
12AVQ 10-20m vertical
reg. \$79.95
12AVQ 10-20m vertical
reg. \$79.95
12AVQ 10-20m vertical
reg. \$79.95
12AVQ 10-20m vertical
reg. \$79.00
18AVT/WB 10-80m vertical
reg. \$14.95
Now \$33.95
14AVQ S10-80m vertical
reg. \$15.95
Now \$14.95
15.95
15.95
15.95
15.95
15.95

8N-86 Ferrite reg. \$15.95 No. \$12.95 203 3 el 2m beam \$16.95 208 8 el 2m beam \$26.95 214 14 el 2m beam \$26.95 273 4 el J-Pole \$49.95 3806 2m Handheld reg. \$189.00 Now \$169.00 3750 Transceiver reg. \$1895.00 Now \$1695.00

CALL FOR DAILY SPECIALS OPEN 7 DAYS A WEEK

Talk to Bob, WBORQZ, Joe, WAOWRI, Don, WBOYEZ, Roy, WBOWWA, or Bill WBOYHJ.
2% discount for certified check or money order.

800-228-4097

Nebr, residents call 402-466-3733 collect

Communications Center

2226 North 48th Street Lincoln, NE 68504

AD INDEX

AGL Electronics 79 Amateur Wholesale Electronics 50, 51 Atlas Radio Cov. IV Atronics 66
Burghardt Amateur Center 10 **Butternut Electronics CFP Communications** Cohoon Amateur Supply Communications Center 78 Communications Specialists Cushcraft 4 Dentron Radio Co. 40, 41 Drake Co., R. L. Cov. II, 37 Ehrhorn Technological Operations 55 Electronic Distributors 70 Erickson Communications Ham-Bone Radio 58
"Ham" Buerger 55
Ham Radio Center 46, 47 Ham Radios Communications Bookstore 57 Ham Radio Outlet 9 Heath Company 25, 77 Henry Radio Stores 29 The Herrman Company Icom 7 Kantronics 55 Kengore Corporation 45 Trio-Kenwood Communications, Inc. 80, Cov. III Kester Solder 49 Long's Electronics, Inc. MFJ Enterprises 3 Madison Electronics Supply 59 Mor-Gain 45 Palomar Engineers 70, 72, 74 Para-Graphics 46 RF Power Components RSE Hamshack 49 Radio Amateur Callbook 59, 72 Radio & Electronics Constructor 58 Radio Expo 66 SAROC 58 Spectrum Corp. 1 Spectrum Communications 71 Ten-Tec 45, 67 Textec Systems 70 Trac Electronics G. R. Whitehouse & Co. 59 Wilson Electronics

Foreign Subscription Agents for Ham Radio HORIZONS

Ham Radio Austria Karin Ueber Postfach 2454 D-7850 Loerrach West Germany

Ham Radio Belgium Stereonouse Brusselsesteenweg 416 8-9218 Gent Belgium

Ham Radio Canada Box 114, Goderich Ontario, Canada N7A 3Y5

Ham Radio Europe Box 444 S-194 04 Upplands Vasby Sweden

Ham Radio France Christiane Michel F-89117 Parly France

Ham Radio Germany Karin Ueber Postfach 2454 D-7850 Loerrach West Germany

Ham Radio Holland MRL Ectronics Postbus 88 NL-2204 Delft Holland

Ham Radio Italy STE, Via Maniago 15 I-201 34 Milano

Ham Radio Switzerland Karln Ueber Postfach 2454 D-7850 Loerrach West Germany

Ham Radio UK P.O. Box 63, Harrow Middlesex HA3 6HS, England

Holland Radio 143 Greenway Greenside, Johannesburg Republic of South Africa



A Message from Art ... About AGL







AGL Electronics

A.G.L. is a comparatively new company with an old fashioned philosophy about giving our customers the best service we can deliver at the most competitive price.

electronics backgound, and although A.C.L. is new, we've probably met and talked with most of you at hamfests for the past many

We think we have accumulated one of the most complete inventories of electronics in the southwest. We've combined that with hope you will like doing business with.

By the way, if you like to "horse trade" on equipment, you are more than welcome. In fact, we encourage it.

Stop in and see for yourself, you are going to like A.G.L.

Art Housholder, K9TRG

3068 Forett Lane Suite 309 . Dallas, Texas 75234 . 214/241-6414













CALL US TODAY TOLL FREE AT 1-800-527-7418

CALL 214-241-6414 (in Texas)

LARRY WA5WWH

GORDON N5AU

MIKE WASUOB

MIKE WB5ACM

TOM K5TM


BOB W5XC



AGL Electronics

3068 FOREST LANE, SUITE 309 • DALLAS, TEXAS 75234





WHO ELSE BUT KENWOOD CARES ENOUGH TO OFFER FINE AMATEUR RADIO GEAR IN ALL THREE SEGMENTS OF THE RF SPECTRUM. HF, VHF, AND NOW UHF. EQUIPMENT FOR THE NOVICE JUST COMING UP FROM CB TO THE EXTRA CLASS "OLD TIMER", PORTABLE, MOBILE OR BASE STATION, 2 METER OR 6 METER OR EVEN THE SPECIAL INTEREST OPERATOR WHO WANTS A "KENWOOD" QUALITY 450 MHz RIG LIKE THE TR-8300" A DEDICATION TO DESIGNING AND BUILDING THE VERY FINEST EQUIPMENT POSSIBLE... A DEDICATION TO INNOVATIVE

ENGINEERING BACKED BY A SOLID GIVING YOU MORE SATISFACTION FOR LESE BUT KENWOOD ******THE



SERVICE POLICY...A DEDICATION TO EVERY DOLLAR YOU SPEND...WHO PACESETTER IN AMATEUR RADIO.

*THE TR-8300 IS KENWOOD'S NEWEST OFFERING... A 450 MHz MOBILE/BASE STATION RUNNING 10 WATTS WITH 22 CHANNEL CAPABILITY.



ALTHOUGH EVERY KENWOOD PRODUCT LINE IS CAREFULLY MANUFACTURED, FACTORY TESTED AND TESTED AGAIN UPON ARRIVAL IN OUR CALIFORNIA FACILITY, A UNIT MAY NEED SERVICE AT SOME FUTURE DATE. IN ORDER TO GUARANTEE THE BEST LOCAL SERVICE NATIONWIDE, KENWOOD HAS CAREFULLY SCREENED AND CHOSEN A SELECT GROUP OF DEALERS WHOSE SALES AND SERVICE PERSONNEL ARE THOROUGHLY FAMILIAR WITH KEN-WOOD PRODUCTS, WHO STOCK THE CORRECT PARTS, WHO ARE KEPT UP TO DATE ON SERVICING TECHNIQUES AND WHO, OF COURSE, HAVE THE SOLID BACKING OF KENWOOD'S FACTORY TRAINED STAFF.

WHEN YOU BUY YOUR KENWOOD PRODUCT FROM AN AUTHORIZED KENWOOD DEALER YOU CAN BUY WITH CONFIDENCE

FOLLOWING IS A LIST OF AUTHORIZED DEALERS.

(As of May 31 1977)

ARIZONA

Power Communications' 6012 North 27th Ave. Phoenix, AZ 85017

ALABAMA

Long's Electronics 3521 10th Ave. North Birmingham, AL 35234

CALIFORNIA

Gary Radio 8199 Clairemont Mesa Blvd San Diego, CA 92112 Ham Radio Outlet 999 Howard Ave Burlingame, CA 94010 Ham Radio Outlet 13754 Victory Blvd Van Nuys, CA 91401 Henry Radio, Inc. 11240 West Olympic Blvd. Los Angeles, CA 90064 Henry Radio, Inc. 931 North Euclid Anaheim, CA 92801 Webster Radio 2602 East Ashlan

COLORADO **CW Electronics** 1401 Blake St Denver, CO 80202

Fresno, CA 93726

FLORIDA

Amateur Electronic Supply 621 Commonwealth Orlando, FL 32803 Amateur Radio Center 2805 N.E. Second Ave Miami, FL 33137

Grice Electronics 320 East Gregory St. Pensacola, FL 32501

HAWAII

Lafayette Radio Company 1111 Mc Cully St. Honolulu, HI 96814

ILLINOIS

Erickson Communications 5935 North Milwaukee Ave. Chicago, IL 60646 Klaus Radio, Inc. 8400 North Pioneer Parkway

Peoria, IL 61614

INDIANA

Graham Electronics 133 South Pennsylvania Indianapolis, IN 46240

Hoosier Electronics 43 B Meadows Shopping Center Terre Haute, IN 47802

IOWA

HI, Inc. 1601 Avenue "D" Council Bluffs, IA 51501

KANSAS Associated Radio Comm.

8012 Conser Overland Park, KS 66204

MAINE

Craig Radio Company Route 1 By-Pass South Kittery, ME 03904

MARYLAND

Electronic International Service 11305 Elkin St. Wheaton, MD 20902

Professional Electronics 1710 Joan St Baltimore, MD 21204

MICHIGAN

Electronic Distributors 1960 Peck St Muskegon, MI 49441

Radio Supply & Engineering 1207 W. 14 Mile Rd. Clawson, MI 48017

MINNESOTA

Electronic Center 127 Third Ave. North Minneapolis, MN 55401

MISSOURI

Ham Radio Center 8342 Olive Blvd

St. Louis, MS 63132 Henry Radio Company

211 North Main St Butler, MS 64730 Midcom Electronics, Inc. 2506 South Brentwood Blvd St. Louis, MS 63144

MONTANA

Conley Radio Supply 318 North 16th St Billings, MT 59101

NEW MEXICO

Electronic Module 601 North Turner Hobbs, NM 88240

NEW YORK

Adirondack Radio Supply 185 West Main St. Amsterdam, NY 12012

Harrison Radio Corporation 20 Smith St. Farmingdale, L.I., NY 11735

NORTH CAROLINA

Freck Radio Supply 252 Patton Ave. Asheville, NC 28801

Vickers Electronics 500 East Main St Durham, NC 27702

OHIO

Amateur Electronic Supply 17929 Euclid Ave Cleveland, OH 44112

Srepco Electronics 314 Leo St. Dayton, OH 45404

OKLAHOMA

Derrick Electronics 714 West Kenosha Broken Arrow, OK 74012

Radio Inc. 1000 South Main

Tulsa, OK 74119 OREGON

Portland Radio Supply 1234 S.W. Stark St. Portland, OR 97205

PENNSYLVANIA

Electronic Exchange 136 Main St Souderton, PA 18964 Hamtronics 4033 Brownsville Rd Trevose, PA 19047 **JRS Distributors** 646 West Market St.

York, PA 17404

SOUTH CAROLINA

Accutek, Inc. 420 Laurens Rd Greenville, SC 29607

SOUTH DAKOTA

Burghardt Amateur Center 124 First Ave. N.W Watertown, SD 57201

TENNESSEE Sere-Rose & Spencer Elec. 1465 Wells Station Rd. Memphis, TN 38108

TEXAS

AGL Electronics* 3068 Forest Lane Dallas, TX 75234 **Douglas Electronics**

1118 South Staples Corpus Christi, TX 78404 **Electronics Center**

2929 North Haskell Dallas, TX 75204 Madison Electronics 1508 McKinney Ave Houston, TX 77002

UTAH

Manwill Supply Company 2780 South Main St. Salt Lake City, UT 84115

WASHINGTON

ABC Communications 17541 15th Ave. N.E. Seattle, WA 98155

Amateur Radio Supply Company 6213 - 13th Ave. South Seattle, WA 98108


WISCONSIN

Amateur Electronic Supply 4828 West Fond Du Lac Ave Milwaukee, WI 53216

pacesetter in amateur radio

This is the ultimate in a ham radio station











ATHICAS 850 - 4 CE

ALL SOLID STATE SSB/CW TRANSCEIVER 350 WATTS • 10-160 METERS

The 350-XL was designed to fill all the operating requirements of the ham operator. Whether you operate fixed, portable, or mobile, SSB, CW, RTTY, or SSTV, the 350-XL can handle it.

1. ALL SOLID STATE CONSTRUCTION

Eight IC's, 44 transistors, and 49 diodes. Final transistors are fully protected against infinite SWR and thermal runaway.

2. AUXILIARY FREQUENCY RANGES

The 350-XL will operate on up to 10 additional 500 kHz segments of the spectrum between 2 and 23 MHz by insertion of optional crystals in the auxiliary range selector. This will provide for MARS operation, reception of WWV, and certain commercial or semi-military applications.

On band 6, the 350-XL will operate only from 28 to 30 MHz. It will not operate between 23 and 28 MHz.

3. DIGITAL READOUT

This accessory provides precise frequency readout to within 50 Hz. Dot Matrix L.E.D.'s with 6 digit display.

4. MATCHING AC SUPPLY

Provides 14 volts filtered and regulated DC for both low and high current circuits of the 350-XL. Has front facing speaker

and phone jack, and provision for installation of additional accessories soon to be announced. Operates on 100 to 130 and 200 to 260 volts AC, 50-60 Hertz.

5. AUXILIARY VFO

With the optional Model 305 Auxiliary VFO you have a second tuneable VFO for tuning to a separate transmit or receive frequency covering the same 500 kHz range as the primary VFO. Colored LED's indicate VFO being used.

Alternately the Model 311 crystal oscillator may be inserted to provide up to eleven crystal controlled channels.

Atlas 350-XL (less options)	\$895.
Model DD6-XL Digital Dial Readout	
Model 305 Plug-in Auxiliary VFO	\$155.
Model 311 Plug-in Auxiliary Crystal Oscillator	\$135.
Model 350-PS Matching AC Supply	\$195.
Plug-in Mobile Mounting Bracket	\$ 65

Other optional features to be announced.



417 Via Del Monte, Oceanside, Ca. 92054 Phone (714) 433-1983