



# CRG Cargo Control

Cargo Control 311-332
Chains
Chain Attachments 312-313
Binders
Hooks
Latch Kits 315-316
Interior
Beams 316-317
Load Bars
Tie Downs 319-321
Track321
Straps & Winches 322-331
Ratchet Straps 322-323
Series A / E Logistic Straps 323
Winch Straps 323-326
Accessories 326-327
Rubber Tarp Straps 328
Winches 329-331
Tank Parts



# Chains

Transport Cha	in

	Size	Length	Grade
CRG-TC382070	3/8 in.	20 ft.	70



**Binder Chain Assembly** 

	Size	Length	Grade	Load Limit	Additional	
CMK638294	3/8 in.	20 ft.	70	6,600 lbs.		
CMKS941150	1/2 in.	30 links	80	12,000 lbs.		
CMK607062	3/8 in.		80	18,100 lbs.	Chain Only	







(CMK638294)

(CMKS941150)

(CMK607062)

**Precut Chain with Grab Hooks** 

	Size	Lenght	Grade	Load Limit	
KIN10034-20BX	5/16 in.	20 ft.	70	4,700 lbs.	
KIN10034-25BX	5/16 in.	25 ft.	70	4,700 lbs.	
KIN10038-20BX	3/8 in.	20 ft.	70	6,600 lbs.	
KIN10038-25BX	3/8 in.	25 ft.	70	6.600 lbs.	









(KIN10034-20BX)

(KIN10034-25BX)

(KIN10038-20BX)

(KIN10038-25BX)

Replacement Pin

# **Chain Attachments**

# HammerLock Coupling Link

	Size	Grade	working Load
CMK664062-2	5/8 in.	80	18,100 lbs.
CMK664050-2	1/2 in.	80	12,000 lbs.



(CMK664062-2)



CMKR664062-2 CMKR664050-2








# **Chain Attachments**

# Shackle Anchor CMKM651AG



Twin Clevis Link WAB21700260



Chain Size: 1/2 in. Clevis: 5/8 in.

U Bolt WABFST00180

Inner Diameter: 2-1/2 in.

Size: 3/4 in. - 16 Length: 4 in.

### **More Information**

Typical Uses for Graded Chain

Grade 30: General-Purpose chain for industrial and agricultural applications including guard rails and load securement. This should not be used for overhead lifting.

Grade 43: Container securement and towing are typical uses for grade 43 chain. Do not use for overhead lifting.

Grade 70: Higher strength and heat treated, typically used in heavy duty trucking for load securement and towing.

Grade 80: The primary use is as a sling component for overhead lifting but can be used in rigging and tie-down applications.

Grade 100: 25% Stronger than grade 80, grade 100 is used as a sling component for overhead lifting. It can also be used for any application that a lower grade is used for.



SS SINCE OF THE STREET OF THE

# Ü

# Cargo Control

# AUTORA PARTS & SERVICE NETWORK

# **Binders**

# **Lever Load**

	Chain Size	Grade	
	5/16 in.	70	DIX48305
	3/8 in.	43	
	3/8 in.	30	
CMCO	<b>Co-o</b>	on of	
5	Load Limit:	5.400 lbs.	



# **Ratchet Load**



	Chain Size	Grade	
	5/16 in.	70	DIX48365
	3/8 in.	43	
	3/8 in.	30	
CMCO	ad Limit:	5,400 lbs.	-

	Chain Size	Grade	
	3/8 in.	70	DIX48366
	1/2 in.	43	
	1/2 in.	30	
СМСО	God		<b></b>
L	oad Limit:	9,200 lbs.	

	Chain Size	Load Limit
KIN10035	5/16 in 3/8 in.	5,400 lbs.
KIN10035HD	3/8 in 1/2 in.	9,200 lbs.
KIN10035MD	5/16 in 3/8 in.	6,600 lbs.



Kinedyne

Olva-1







# **Hooks**

**Sling Latch Hook** 









# **Latch Kits**











# **Latch Kits**












# **Beams**

# Series E or A Aluminum Beam Length 84-39/64 in to 95 in. 96-13/64 in. to 102-19/64 in. KINFE8066-3

Working Load: H-2200, V-2000 Standard Extruded Aluminum




316





# **Beams**





Material: Galvanized Steel

# **Beams Accessories**

### Standard Beam Socket KIN1845



For: 2x4 or 2x6 lumber

Attaching Pin KINFE7053-1

Attaches Beam Head to Beam

### Head Unit KIN80007



Replacement Head for 8000 & 8066 Beams Replaces#: FE7955-8

### Track Fitting Ring KINFE8264-1



Load Limit: 2,000 lbs. Size: 1 in.

### Series A or E Track Fitting KIN660001



Fitting: FE8306-1 Load Limit: 1,000 lbs. Size: 2 in. x 6 in.

Includes: O-Ring Material: Webbing

800.621.7949

Int. Cargo

317





# **Load Bars**

### Saf-T-Lok Bars

	Size	Material
KIN10085	90 in. to 105 in.	Steel
KIN10088	90 in. to 105 in.	Aluminum
KIN10085XL	97 in. to 113 in.	Steel



### Steel Saf-T-Lok Bar KIN10081



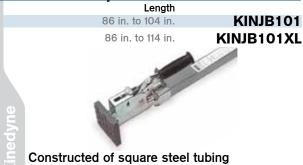
Constructed of heavy wall galvanized steel tubing for increased strength and durability. Ideal for shoring aplications that require a greater area of cargo constraint.

# Saf-T-Lok Bolt-On Foot



Molded pivoting rubber feet grip firmly to trailer walls, yet won't scuff & will remain pliable even at low temperatures

# Square One-Piece Jack Bars Length



Material: Galvanized Steel

### Cargo Bar Holder KIN10062



Designed to provide storage for various styles of load bars on the exterior of the cab. Black powder coated with a neoprene cushion to reduce vibration. Lockable, Capacity: 2



800.621.7949 www.AuroraParts.com = Key Items





# Tie Downs





**Chain Tie Down** Load Limit Chain Size Туре KIN10421 5,000 lbs. 3/8 in. Standard 6,000 lbs. 3/8 in. **Heavy Duty** KIN10423 Includes: 3 in. Bracket

Tie Down Chain Kit TSCPZE-098M



**Chain Tie Down** TSCPZE-387



**D-Ring Kit** 



4 Hole Mount

Type:

**D-Ring Clip** CAR36-402-2



For CAR36-402

### **D Ring With Clip** WABA1300003



**D-Ring Assembly** FLT982-00274



Weld On Type:

(982-00243 QTY 1. 982-00221 QTY 1)

www.AuroraParts.com = Key Items




# Tie Downs

# **D Ring Kit** FRUFCB8819-900 5 in. x 6 in. Size: Weld On Type:

















800.621.7949 www.AuroraParts.com = Key Items




# Tie Downs





Material: Aluminum Size: 3-1/2 in.

# **Outer Pan Cover** WABA1A00180



**Lashing Hook** FRUXCB9693-PK1







# **Track**

End Cap

800.621.7949

### **Logistic Track Logistic Track KIN2019**

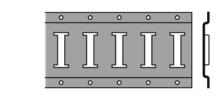
Material: 50,000 PSI Steel Length: 10 ft. x 3-15/32 in.

Color: Gray

Type: **E-Slot Vertical** 

**Logistic Track** 





Material: 12 Gauge 50,000 PSI Steel

Color: Galvanized 52 ft. x 5 in. Length: Type: **E-Slot Horizontal** 



10 ft. x 5 in. Length:

Type: **E-Slot Horizontal** 



Horizontal A or E Track Material: Plastic

Length: 47/64 in. x 5-11/64 in.

Straps & Winches

www.AuroraParts.com







# Straps

# **Ratchet**

	Туре	Length	Width	End	Color	Work Load Limit
ACR48672-14	Series E	16 ft.	2 in.	Series E/A	Gray	1,333 lbs.



Ancra

	Туре	Length	Width	End	Color	Work Load Limit
CRG-5030FH-Y		30 ft.	2 in.	Flat Hook	Yellow	





	Туре	Length	Width	End	Color	Work Load Limit
KIN512720	Wide Handle	27 ft.	2 in.	Flat Hook	Yellow	3,335 lbs.
KIN513020	Wide Handle	30 ft.	2 in.	Flat Hook	Yellow	3,335 lbs.
KIN512784	Wide Handle	27 ft.	2 in.	Wire Hook	Yellow	3,335 lbs.
KIN513084	Wide Handle	30 ft.	2 in.	Wire Hook	Yellow	3,335 lbs.
KIN573020	Large Wide Handle	30 ft.	2 in.	Flat Hook	Yellow	3,335 lbs.
KIN593021	Large Handle	30 ft.	4 in.	Flat Hook	Yellow	5,400 lbs.
KIN641201	Series E	12 ft.	2 in.	Series E/A	Gold	1,000 lbs.
KIN641601	Series E	16 ft.	2 in.	Series E/A	Gray	1,000 lbs.
KIN642001	Series E	20 ft.	2 in.	Series E/A	Blue	1,000 lbs.
KIN711587PK	Utility Strap	15 ft.	1 in.	Vinyl Coated S Hooks	Blue	400 lbs.
KIN711681-45PK	Utility Strap	16 ft.	1 in.	Wire Hook & D-Ring	Blue	835 lbs.



Cross-reference parts are listed for reference only. © 2018 Aurora Parts & Accessories, LLC., All Rights Reserved










# Straps

# Ratchet

	Туре	Length	Width	End	Color
PROCC-STRAP8	Wide Handle	30 ft.	2 in.	Flat Hook	Yellow
PROCC-STRAP9	Wide Handle	27 ft.	2 in.	Flat Hook	Yellow
PROCC-STRAP10	Wide Handle	27 ft.	2 in.	Wire Hook	Yellow
PROCC-STRAP4	Series E	12 ft.	2 in.	Series E/A	Yellow
PROCC-STRAP3	Series E	16 ft.	2 in.	Series E/A	Yellow



# **Series A or E Logistic**

	Туре	Length	Width	End	Color	Work Load Limit
KIN651201	Cam Buckle	12 ft.	2 in.	Series E/A	Gold	835 lbs.
KIN651601	Cam Buckle	16 ft.	2 in.	Series E/A	Black	835 lbs.
KIN652001	Cam Buckle	20 ft.	2 in.	Series E/A	Blue	835 lbs.



### Kinedyne

	Туре	Length	Width	End	Color
PROCC-STRAP6	Cam Buckle	16 ft.	2 in.	Series E/A	Yellow
PROCC-STRAP7	Cam Buckle	12 ft.	2 in.	Series E/A	Yellow
PROCC-STRAP12	Hook	16 ft.	2 in.		Yellow



# Winch

	Length	Width	End	Color	Work Load Limit
ACR43795-10-30	30 ft.	4 in.	Flat Hook	Yellow	5,400 lbs.
ACR43795-15-30	30 ft.	4 in.	Chain Anchor	Yellow	3,333 lbs.





Ancr

Ancra |

Straps

www.AuroraParts.com





# **Straps**

# Winch

	Length	Width	End	Color	Work Load Limit
KIN422721	27 ft.	4 in.	Flat Hook	Yellow	5,400 lbs.
KIN423021	30 ft.	4 in.	Flat Hook	Yellow	5,400 lbs.
KIN423021STENWUSA	30 ft.	4 in.	Flat Hook	Yellow	5,400 lbs.
KIN423521	35 ft.	4 in.	Flat Hook	Yellow	5,400 lbs.
KIN424021	40 ft.	4 in.	Flat Hook	Yellow	5,400 lbs.
KIN423010	30 ft.	4 in.	Delta Ring	Yellow	5,400 lbs.
KIN423021E	30 ft.	4 in.	Flat Hook	Blue	5,400 lbs.
KIN423030	30 ft.	4 in.	Sewn Loop	Yellow	5,000 lbs.
KIN423040	30 ft.	4 in.	Chain Anchor	Yellow	5,400 lbs.
KIN4630D3	30 ft.	4 in.	Flat Hook	Gray	5,400 lbs.



(KIN422721, KIN423021, KIN423521, KIN424021)



(KIN423021STENWUSA)











# **Application Chart** Tie-Down Calculation Chart

						Lo	ad				
Strap Size	Work Load Limit	.sdl 000,5	.sdl 000,01	.sdl 000,51	20,000 lbs.	.25,000 lbs.	.sdl 000,0s	.sdl 000,2£	40,000 lbs.	45,000 lbs.	.sal 000,03
2 in.	3,000 lbs.	1	2	3	4	5	5	6	7	8	9
2 m.	3,335 lbs.	1	2	3	3	4	5	6	6	7	8
2:-	4,000 lbs.	1	2	2	3	4	4	5	5	6	7
3 in.	5,000 lbs.	1	2	2	2	3	3	4	4	5	5
4 in.	5,000 lbs.	1	2	2	2	3	3	4	4	5	5
3 in. or 4 in.	5,400 lbs.	1	1	2	2	3	3	4	4	5	5

Additional tie-down assemblies may be required to meet other industry, local, state and federal regulations. Warning: Do not exceed Working Load Limits.

(Load ÷ 2)

**Working Load Limit** 

Number of Straps

Whole Numbers)

### Working Load Limit:

Tie downs used to secure an article against movement in any direction, must be at least 1/2 the weight of the article in working load limit.

800.621.7949 www.AuroraParts.com = Key Items







# Good, Better, Best, Superior to the Rest

Now you have Three Levels of Strength and Durability to Choose From!









The Kinedyne Gold Standard







The Improved RHINO MAX™

Engineered by Kinedyne	*	*	*
Built by Kinedyne	*	*	*
Marked and Rated in accordance to North American Regulations	*	*	*
Engineered Sew Pattern	*	*	*
Working Load Limit Stenciled on the strap	*	*	*
Tyvek Working Load Limit Tag	*	*	*
WSTDA Webbing Capacity Indicator	*	*	*
6670 Lbs. Working Load Limit - 4" Winch Straps		*	*
4000 Lbs. Working Load Limit - 2" Ratchet Straps		*	*
1500 Lbs. Working Load Limit - Logistic Straps		*	
Manufactured using Heavy Duty Fittings		*	*
Manufactured using Heavy Duty Webbing		*	*
Manufactured Using anti-abrasion Rhino-skin coating			*







# **Straps**

# Winch

	Length	Width	End	Color	Work Load Limit
PROCC-STRAP1	30 ft.	4 in.	Flat Hook	Yellow	

**PROCC-STRAP2** 27 ft. 4 in. Flat Hook Yellow





# Strap Accessories

### **Corner Protector KIN1863**



Material: Steel

For Use With: 1-3/4 in. - 2 in. Web Cable or Chain

**Corner Protector** 



Material: Plastic

For Use With: 2 in. - 4 in. Web

### **Corner Protector CRG-SCP**



Material: Steel

### **Corner Protector CRG-CPP24BLUE**



Material: Plastic Color: Blue

# **Corner Protector**



Material: Plastic, 12 in.

For Use With: 2 in. - 4 in. Web / Chain



Slots: (2) 4-1/2 in.

800.621.7949 www.AuroraParts.com = Key Items



# **Strap Accessories**

### Web Protector KIN37024



4 in. Size: Material: Rubber

### **Web Protector** CRG-RCP4



Color: **Black** Material: Rubber

### Standard Handle Ratchet **KIN802**



Work Load Limit: 3,670 lbs. 2 in. Handle

### Wide Handle Ratchet Buckles **KIN804**



Work Load Limit: 2 in. Wide Handle 3,670 lbs.

### Standard Strap Winder KIN10094



All steel construction with zinc plating. Easily clamp to trailer side rail.

Compatible with 2 in. - 4 in. Straps

### Premium Strap Winder KIN10091



All steel construction with zinc plating. Easily fitted to trailer side rail and can be wound in either direction.

Compatible with 2 in. - 4 in. Straps

### **Kwik Winder** KIN10092



Allows drivers to wind straps onto the mandrel of the winch in a fraction of the time it takes to do it by hand.

### **StrapPak** KIN15602



Compatible with 2 in. ratchet strap

www.AuroraParts.com 800.621.7949 = Key Items



# **Rubber Tarp Straps**

	Description	Material	Туре	Length
RUB80154	Economy	EPDM	Silver Line	15 in.
RUB80214	Economy	EPDM	Silver Line	21 in.
RUB80314	Economy	EPDM	Silver Line	31 in.
RUB197940	Heavy Duty	EPDM	Gold Line	10 in.
RUB197840	Heavy Duty	EPDM	Gold Line	15 in.
RUB196940	Heavy Duty	EPDM	Gold Line	21 in.
RUB197740	Heavy Duty	EPDM	Gold Line	31 in.
RUB738940	Heavy Duty	EPDM	Gold Line	41 in.

### **Economy**

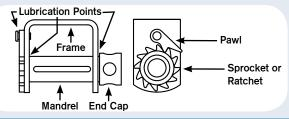
PROTS10NR Natural Rubber Extreme Cold 10 in.  PROTS15NR Natural Rubber Extreme Cold 15 in.  PROTS21NR Natural Rubber Extreme Cold 21 in.  PROTS31NR Natural Rubber Extreme Cold 31 in.  PROTS41NR Natural Rubber Extreme Cold 41 in.  PROTS10EPDM EPDM Rubber Heat Resistance 10 in.  PROTS15EPDM EPDM Rubber Heat Resistance 15 in.  PROTS21EPDM EPDM Rubber Heat Resistance 21 in.  PROTS31EPDM EPDM Rubber Heat Resistance 31 in.  PROTS41EPDM EPDM Rubber Heat Resistance 41 in.				
PROTS15NR Natural Rubber Extreme Cold 15 in.  PROTS21NR Natural Rubber Extreme Cold 21 in.  PROTS31NR Natural Rubber Extreme Cold 31 in.  PROTS41NR Natural Rubber Extreme Cold 41 in.  PROTS10EPDM EPDM Rubber Heat Resistance 10 in.  PROTS15EPDM EPDM Rubber Heat Resistance 15 in.  PROTS21EPDM EPDM Rubber Heat Resistance 21 in.  PROTS31EPDM EPDM Rubber Heat Resistance 31 in.		Description	Туре	Length
PROTS21NR Natural Rubber Extreme Cold 21 in. PROTS31NR Natural Rubber Extreme Cold 31 in. PROTS41NR Natural Rubber Extreme Cold 41 in.  PROTS10EPDM EPDM Rubber Heat Resistance 10 in. PROTS15EPDM EPDM Rubber Heat Resistance 15 in. PROTS21EPDM EPDM Rubber Heat Resistance 21 in. PROTS31EPDM EPDM Rubber Heat Resistance 31 in.	PROTS10NR	Natural Rubber	Extreme Cold	10 in.
PROTS31NR Natural Rubber Extreme Cold 31 in. PROTS41NR Natural Rubber Extreme Cold 41 in.  PROTS10EPDM EPDM Rubber Heat Resistance 10 in. PROTS15EPDM EPDM Rubber Heat Resistance 15 in. PROTS21EPDM EPDM Rubber Heat Resistance 21 in. PROTS31EPDM EPDM Rubber Heat Resistance 31 in.	PROTS15NR	Natural Rubber	Extreme Cold	15 in.
PROTS41NR Natural Rubber Extreme Cold 41 in.  PROTS10EPDM EPDM Rubber Heat Resistance 10 in.  PROTS15EPDM EPDM Rubber Heat Resistance 15 in.  PROTS21EPDM EPDM Rubber Heat Resistance 21 in.  PROTS31EPDM EPDM Rubber Heat Resistance 31 in.	PROTS21NR	Natural Rubber	Extreme Cold	21 in.
PROTS10EPDM EPDM Rubber Heat Resistance 10 in. PROTS15EPDM EPDM Rubber Heat Resistance 15 in. PROTS21EPDM EPDM Rubber Heat Resistance 21 in. PROTS31EPDM EPDM Rubber Heat Resistance 31 in.	PROTS31NR	Natural Rubber	Extreme Cold	31 in.
PROTS15EPDM EPDM Rubber Heat Resistance 15 in.  PROTS21EPDM EPDM Rubber Heat Resistance 21 in.  PROTS31EPDM EPDM Rubber Heat Resistance 31 in.	PROTS41NR	Natural Rubber	Extreme Cold	41 in.
PROTS15EPDM EPDM Rubber Heat Resistance 15 in. PROTS21EPDM EPDM Rubber Heat Resistance 21 in. PROTS31EPDM EPDM Rubber Heat Resistance 31 in.				
PROTS21EPDM EPDM Rubber Heat Resistance 21 in. PROTS31EPDM EPDM Rubber Heat Resistance 31 in.	PROTS10EPDM	EPDM Rubber	Heat Resistance	10 in.
PROTS31EPDM EPDM Rubber Heat Resistance 31 in.	PROTS15EPDM	EPDM Rubber	Heat Resistance	15 in.
1101001=1011	PROTS21EPDM	EPDM Rubber	Heat Resistance	21 in.
PROTS41EPDM EPDM Rubber Heat Resistance 41 in.	PROTS31EPDM	EPDM Rubber	Heat Resistance	31 in.
	PROTS41EPDM	EPDM Rubber	Heat Resistance	41 in.

### Pro-Par



# Tech Tip Identification & Maintenance

### Maintenance



Dirt, mud, road salt and ice should be cleaned from winches. Regular lubrication ensures that the winch pawl will drop freely into the sprocket teeth and sprocket will rotate freely.

Damaged or non-operation winches need to be replaced.

Portable winches should be cleaned & stored in a dry location.

Stra

328







# Winches

	Туре	Overall Length	Spool Width	Frame Height	Frame Depth
ACR49207-137	Slider Double L Track	7-1/2 in.	4-19/32 in.	6 in.	4 in.
ACR49706-10	Wilson Style	7-7/8 in.	4-7/8 in.	6-1/2 in.	4 in.
ACR49716-10	Standard Outward Off-set	8-27/64 in.	4-23/32 in.	4-5/8 in.	3-5/32 in.
ACR49246-10-BP	Standard / Sliding				



(ACR49207-137)







### Ratcheting Cap ACR49723-10



Converts any winch to a ratcheting winch. Simple bolt-on design.

SilverCap® OverDrive™



	Туре	Overall Length	Inside Frame	Overall Height	Frame Width
KIN1820P2	Standard Portable / Clamp-On	7-3/4 in.	4-7/8 in.	5-1/2 in.	3-1/2 in.
KIN1820	Standard / Weld-On	7-21/32 in.	4-7/8 in.	5-33/64 in.	3-35/64 in.
KIN3820	Standard / Sliding	7-21/32 in.	4-7/8 in.	5-63/64 in.	3-15/16 in.
KIN7820P2	Low Profile Portable / Clamp-On	7-3/4 in.	4-7/8 in.	4-3/8 in.	4 in.
KIN7820	Low Profile / Weld-On	7-11/16 in.	4-7/8 in.	4-21/64 in.	3-15/16 in.
KIN5820	Storable / Sliding	7-11/16 in.	4-7/8 in.	7-23/32 in.	3-15/16 in.
KIN1020	Standard Double "L" / Sliding	7-23/32 in.	4-7/8 in.	5-7/8 in.	3-15/16 in.
KIN1020LP	Low Profile Double "L" / Sliding	7-23/32 in.	4-7/8 in.	5-1/4 in.	3-15/16 in.
KIN1022	Double "L" Sliding	7-23/32 in.	4-7/8 in.	5-1/4 in.	3-15/16 in.
KIN13008	Standard / Weld-On	7-3/4 in.	4-7/8 in.	6-1/2 in.	3-35/64 in.



www.AuroraParts.com



(KIN1020)



(KIN1020LP)





(KIN7820P2)



(KIN13008)





# **Winches**

	Туре	Overall Length	Inside Frame	Overall Height	Frame Width
PROCC-WINCH1	Standard / Sliding	7-21/32 in.	4-7/8 in.	5-63/64 in.	3-15/16 in.
PROCC-WINCH2	Standard Double "L" / Sliding	7-23/32 in.	4-7/8 in.	5-7/8 in.	3-15/16 in.
PROCC-WINCH3	High Profile / Sliding	7-11/16 in.	4-7/8 in.	7-23/32 in.	3-15/16 in.
PROCC-WINCH4	Low Profile / Weld On	7-11/16 in.	4-7/8 in.	4-21/64 in.	3-15/16 in.
PROCC-WINCH5	Standard / Weld On	7-21/32 in.	4-7/8 in.	5-33/64 in.	3-35/64 in.
PROCC-WINCH6	Standard Portable	7-3/4 in.	4-7/8 in.	5-1/2 in.	3-1/2 in.
PROCC-WINCH7	Low Profile Portable	7-3/4 in.	4-7/8 in.	4-3/8 in.	4 in.











(PROCC-WINCH1)

(PROCC-WINCH3)


(PROCC-WINCH4)

(PROCC-WINCHS

Pro-Par

# Winch Tracks

### BBTP7160-0137-004




Material: Aluminum

Compatible Winch: 1020

Size Material
1.69 in. x 4.65 in. Steel KIN3606
1.85 in. x 4.93 in. Aluminum KIN3607

Length: 6 ft.
Compatible Winches: 3820 & 5820



Length
45-37/64 ft. TSCPZC-191
50-37/64 ft. TSCPZC-192

3-5/64 in.

1-7/64 in.

# **More Information**

www.MyAuroraPlus.com

Need more information on a particular trailer? Log into www.MyAuroraPlus.com for Aurora's Graphical Bill of Material (GBOM). Easily point and click through visual elements of a trailer to drill down to an individual trailer component.

Clara

330





# **Winch Bars**

	Coating	Туре	Length	Additional
KIN37030	Painted Black	Standard Bar	35 in.	
KIN37031	Chrome Plated	Standard Bar	35 in.	
KIN10032	Painted Black	Combination Bar, Box Type	End 39-1/2 in.	Chain Binder Tightener
KIN37033	Chrome Plated	Combination Bar, Wide Mou	th 32 in.	Chain Binder Tightener
KIN10033	Chrome Plated	Combination Bar, Box Type	End 39-1/2 in.	Chain Binder Tightener



Knurled non-slip handle & a tapered, carbon-steel nose piece for strength & easy operation.

Kinedyne





KINEDYNE

Straps

331

# **Tank Parts**

<u>Gask</u>	<u>ets</u>
-------------	------------

	Туре	Inner Diameter	Additional
EVR30GSKBU	Buna	3 in.	
FRUTKA9699	Envelope	30 in.	For Aerator Pad
FRUTKA9700	Envelope	19-5/8 in.	Pad
FRUTKA9889	Evnelope	19 in.	For Aerator Pad
FRUVKA1650	Square Cork-Buna	3 in.	4 hole
FRUVKA5927	Dome Lid	20 in.	Pre-1993 Fruehauf
FRUVKA9234	Neoprene	19 in.	Outer Diameter 19-5/8 in.
KNA3395	Buna		



**Pressure Gauge** 

i icaaic daage				
_	Dial	Fill	PSI	
BUYHPGS100	2-1/2	Silicone		
FRUTKA5593	2-1/2	Liquid	60	
FRUVKA9867		Liquid	0-30	
FRUVKA6629		Dry	0-30	
FRUVKA6750		Dry	0-30	





(FRUTKA5593)

(FRUVKA6750)

### **Static Ball Ground** FRUTKG2519-1







Material: Rubber For Fender Mount

### **J-Bolt**

### Material FRUZKA9836 Cadmium Plated Stainless Steel FRUZKA9836-A



### **Wear Plate** FRUTKA8242-A



Material: Stainless Steel Pre-1993 Fruehauf Manhole

3/8 in. - 18 x 2 in. Size:

