

CALL NO. 428
CONTRACT ID. 142149

MASON COUNTY

FED/STATE PROJECT NUMBER 081GR14P057-FD05

DESCRIPTION MAYSVILLE-FLEMINGSBURG ROAD (KY 11)

WORK TYPE ASPHALT RESURFACING

PRIMARY COMPLETION DATE 11/15/2014

**LETTING DATE:** <u>May</u> 30,2014

Sealed Bids will be received electronically through the Bid Express bidding service until 10:00 AM EASTERN DAYLIGHT TIME May 30,2014. Bids will be publicly announced at 10:00 AM EASTERN DAYLIGHT TIME.

NO PLANS ASSOCIATED WITH THIS PROJECT.

**DEFERRED PAYMENT** 

**REQUIRED BID PROPOSAL GUARANTY:** Not less than 5% of the total bid.

#### TABLE OF CONTENTS

#### PART I SCOPE OF WORK

- PROJECT(S), COMPLETION DATE(S), & LIQUIDATED DAMAGES
- CONTRACT NOTES
- STATE CONTRACT NOTES
- 2014 DEFERRED PAY
- SURFACING AREAS
- ASPHALT MIXTURE
- DGA BASE FOR SHOULDERS
- INCIDENTAL SURFACING
- FUEL AND ASPHALT PAY ADJUSTMENT
- COMPACTION OPTION A
- COMPACTION OPTION B
- MATERIAL TRANSFER VEHICLE (MTV)
- SPECIAL NOTE(S) APPLICABLE TO PROJECT
- AWARD OF CONTRACT
- ASPHALT MIXTURE FOR PAVEMENT WEDGE
- EDGE KEY
- ASPHALT MILLING AND TEXTURING
- TYPICAL SECTION DIMENSIONS
- TRAFFIC CONTROL PLAN 3 LANE
- CENTER LINE RUMBLE STRIPES
- TRAFFIC SIGNAL LOOP DETECTORS
- SKETCH MAP(S)
- MATERIAL SUMMARY
- SUMMARY SHEET(S)
- TYPICAL SECTION(S)
- DETAIL SHEET(S)
- BRIDGE DETAIL FOR PAVING PROJECT

#### PART II SPECIFICATIONS AND STANDARD DRAWINGS

- SPECIFICATIONS REFERENCE
- SUPPLEMENTAL SPECIFICATION
- STANDARD DRAWINGS THAT APPLY ENTIRE LIST 2012
- CENTERLINE RUMBLE STRIPS
- SHOULDER RUMBLE STRIPS
- LANE CLOSURE TWO-LANE HIGHWAY

#### PART III EMPLOYMENT, WAGE AND RECORD REQUIREMENTS

- LABOR AND WAGE REQUIREMENTS
- EXECUTIVE BRANCH CODE OF ETHICS
- KENTUCKY EQUAL EMPLOYMENT OPPORTUNITY ACT OF 1978 LOCALITY 1,2,3,4 / STATE (OVER 250,000)
- PROJECT WAGE RATES LOCALITY 3 / FEDERAL & STATE

#### PART IV INSURANCE

#### PART V BID ITEMS

# PART I SCOPE OF WORK

#### **ADMINISTRATIVE DISTRICT - 09**

CONTRACT ID - 142149 081GR14P057-FD05 COUNTY - MASON

PCN - MP08100111401 FD05 081 0011 000-007

MAYSVILLE-FLEMINGSBURG ROAD (KY 11) (MP 0.000) FROM MASON-FLEMING COUNTY LINE EXTENDING NORTH TO 0.16 MILES NORTH OF KY 419 (MP 6.447), A DISTANCE OF 06.45 MILES.ASPHALT RESURFACING GEOGRAPHIC COORDINATES LATITUDE 38:33:44.00 LONGITUDE 83:45:44.00

PCN - MP08100111403 FD05 081 0011 008-012

FLEMINGSBURG ROAD (KY 11) (MP 8.103) FROM 0.264 MILES SOUTH OF KY 1448 @ MP 8.103 EXTENDING TO JUNCTION OF US 62 @ MP 11.225 (MP 11.225), A DISTANCE OF 03.12 MILES.ASPHALT RESURFACING GEOGRAPHIC COORDINATES LATITUDE 38:37:09.00 LONGITUDE 83:45:10.00

#### **COMPLETION DATE(S):**

COMPLETED BY 11/15/2014

APPLIES TO ENTIRE CONTRACT

#### **CONTRACT NOTES**

#### **PROPOSAL ADDENDA**

All addenda to this proposal must be applied when calculating bid and certified in the bid packet submitted to the Kentucky Department of Highways. Failure to use the correct and most recent addenda may result in the bid being rejected.

#### **BID SUBMITTAL**

Bidder must use the Department's Expedite Bidding Program available on the Internet web site of the Department of Highways, Division of Construction Procurement. (www.transportation.ky.gov/construction-procurement)

The Bidder must download the bid file located on the Bid Express website (www.bidx.com) to prepare a bid packet for submission to the Department. The bidder must submit electronically using Bid Express.

#### JOINT VENTURE BIDDING

Joint venture bidding is permissible. All companies in the joint venture must be prequalified in one of the work types in the Qualifications for Bidders for the project. The bidders must get a vendor ID for the joint venture from the Division of Construction Procurement and register the joint venture as a bidder on the project. Also, the joint venture must obtain a digital ID from Bid Express to submit a bid. A joint bid bond of 5% may be submitted for both companies or each company may submit a separate bond of 5%.

#### UNDERGROUND FACILITY DAMAGE PROTECTION

The contractor is advised that the Underground Facility Damage Protection Act of 1994, became law January 1, 1995. It is the contractor's responsibility to determine the impact of the act regarding this project, and take all steps necessary to be in compliance with the provision of the act.

#### **SPECIAL NOTE FOR PIPE INSPECTION**

Contrary to Section 701.03.08 of the 2012 Standard Specifications for Road and Bridge Construction and Kentucky Method 64-114, certification by the Kentucky Transportation Center for prequalified Contractors to perform laser/video inspection is not required on this contract. It will continue to be a requirement for the Contractor performing any laser/video pipe inspection to be prequalified for this specialized item with the Kentucky Transportation Cabinet-Division of Construction Procurement.

#### SPECIAL NOTE FOR COMPOSITE OFFSET BLOCKS

Contrary to the Standard Drawings (2012 edition) the Cabinet will allow 6" composite offset blocks in lieu of wooden offset blocks, except as specified on proprietary end treatments and crash cushions. The composite blocks shall be selected from the Cabinet's List of Approved Materials.

# REGISTRATION WITH THE SECRETARY OF STATE BY A FOREIGN ENTITY

Pursuant to KRS 176.085(1)(b), an agency, department, office, or political subdivision of the Commonwealth of Kentucky shall not award a state contract to a person that is a foreign entity required by KRS 14A.9-010 to obtain a certificate of authority to transact business in the Commonwealth ("certificate") from the Secretary of State under KRS 14A.9-030 unless the person produces the certificate within fourteen (14) days of the bid or proposal opening. If the foreign entity is not required to obtain a certificate as provided in KRS 14A.9-010, the foreign entity should identify the applicable exception. Foreign entity is defined within KRS 14A.1-070.

For all foreign entities required to obtain a certificate of authority to transact business in the Commonwealth, if a copy of the certificate is not received by the contracting agency within the time frame identified above, the foreign entity's solicitation response shall be deemed non-responsive or the awarded contract shall be cancelled.

Businesses can register with the Secretary of State at https://secure.kentucky.gov/sos/ftbr/welcome.aspx.

#### SPECIAL NOTE FOR PROJECT QUESTIONS DURING ADVERTISEMENT

Questions about projects during the advertisement should be submitted in writing to the Division of Construction Procurement. This may be done by fax (502) 564-7299 or email to <a href="mailto-kytc.projectquestions@ky.gov">kytc.projectquestions@ky.gov</a>. The Department will attempt to answer all submitted questions. The Department reserves the right not to answer if the question is not pertinent or does not aid in clarifying the project intent.

The deadline for posting answers will be 3:00 pm Eastern Daylight Time, the day preceding the Letting. Questions may be submitted until this deadline with the understanding that the later a question is submitted, the less likely an answer will be able to be provided.

The questions and answers will be posted for each Letting under the heading "Questions & Answers" on the Construction Procurement website (<a href="www.transportation.ky.gov/contract">www.transportation.ky.gov/contract</a>). The answers provided shall be considered part of

this Special Note and, in case of a discrepancy, will govern over all other bidding documents.

#### HARDWOOD REMOVAL RESTRICTIONS

The Kentucky Division of Forestry has imposed a quarantine in Anderson, Boone, Bourbon, Boyd, Boyle, Bracken, Campbell, Carroll, Fayette, Franklin, Gallatin, Garrard, Grant, Greenup, Hardin, Harrison, Henry, Jefferson, Jessamine, Kenton, Oldham, Owen, Pendleton, Scott, Shelby, Trimble, and Woodford Counties to prevent the spread of an invasive insect, the emerald ash borer. Hardwood cut in conjunction with the project may not be removed from the county of its origin. Chipping or burning on site is the preferred method of disposal.

#### INSTRUCTIONS FOR EXCESS MATERIAL SITES AND BORROW SITES

Identification of excess material sites and borrow sites shall be the responsibility of the Contractor. The Contractor shall be responsible for compliance with all applicable state and federal laws and may wish to consult with the US Fish and Wildlife Service to seek protection under Section 10 of the Endangered Species Act for these activities.

#### **ACCESS TO RECORDS**

The contractor, as defined in KRS 45A.030 (9) agrees that the contracting agency, the Finance and Administration Cabinet, the Auditor of Public Accounts, and the Legislative Research Commission, or their duly authorized representatives, shall have access to any books, documents, papers, records, or other evidence, which are directly pertinent to this contract for the purpose of financial audit or program review. Records and other prequalification information confidentially disclosed as part of the bid process shall not be deemed as directly pertinent to the contract and shall be exempt from disclosure as provided in KRS 61.878(1)(c). The contractor also recognizes that any books, documents, papers, records, or other evidence, received during a financial audit or program review shall be subject to the Kentucky Open Records Act, KRS 61.870 to 61.884.

In the event of a dispute between the contractor and the contracting agency, Attorney General, or the Auditor of Public Accounts over documents that are eligible for production and review, the Finance and Administration Cabinet shall review the dispute and issue a determination, in accordance with Secretary's Order 11-004. (See attachment)

Steven L. Beshear Governor Lori H. Flanery Secretary

Room 383, Capitol Annex 702 Capital Avenue Frankfort, KY 40601-3462 (502) 564-4240 Fax (502) 564-6785

OFFICE OF THE SECRETARY

#### **SECRETARY'S ORDER 11-004**

#### FINANCE AND ADMINISTRATION CABINET

#### **Vendor Document Disclosure**

WHEREAS, in order to promote accountability and transparency in governmental operations, the Finance and Administration Cabinet believes that a mechanism should be created which would provide for review and assistance to an Executive Branch agency if said agency cannot obtain access to documents that it deems necessary to conduct a review of the records of a private vendor that holds a contract to provide goods and/or services to the Commonwealth; and

WHEREAS, in order to promote accountability and transparency in governmental operations, the Finance and Administration Cabinet believes that a mechanism should be created which would provide for review and assistance to an Executive Branch agency if said agency cannot obtain access to documents that it deems necessary during the course of an audit, investigation or any other inquiry by an Executive Branch agency that involves the review of documents; and

WHEREAS, KRS 42.014 and KRS 12.270 authorizes the Secretary of the Finance and Administration Cabinet to establish the internal organization and assignment of functions which are not established by statute relating to the Finance and Administration Cabinet; further, KRS Chapter 45A.050 and 45A.230 authorizes the Secretary of the Finance and Administration Cabinet to procure, manage and control all supplies and services that are procured by the Commonwealth and to intervene in controversies among vendors and state agencies; and

**NOW, THEREFORE**, pursuant to the authority vested in me by KRS 42.014, KRS 12.270, KRS 45A.050, and 45A.230, I, Lori H. Flanery, Secretary of the Finance and Administration Cabinet, do hereby order and direct the following:

- I. Upon the request of an Executive Branch agency, the Finance and Administration Cabinet ("FAC") shall formally review any dispute arising where the agency has requested documents from a private vendor that holds a state contract and the vendor has refused access to said documents under a claim that said documents are not directly pertinent or relevant to the agency's inquiry upon which the document request was predicated.
- II. Upon the request of an Executive Branch agency, the FAC shall formally review any situation where the agency has requested documents that the agency deems necessary to



- conduct audits, investigations or any other formal inquiry where a dispute has arisen as to what documents are necessary to conclude the inquiry.
- III. Upon receipt of a request by a state agency pursuant to Sections I & II, the FAC shall consider the request from the Executive Branch agency and the position of the vendor or party opposing the disclosure of the documents, applying any and all relevant law to the facts and circumstances of the matter in controversy. After FAC's review is complete, FAC shall issue a Determination which sets out FAC's position as to what documents and/or records, if any, should be disclosed to the requesting agency. The Determination shall be issued within 30 days of receipt of the request from the agency. This time period may be extended for good cause.
- IV. If the Determination concludes that documents are being wrongfully withheld by the private vendor or other party opposing the disclosure from the state agency, the private vendor shall immediately comply with the FAC's Determination. Should the private vendor or other party refuse to comply with FAC's Determination, then the FAC, in concert with the requesting agency, shall effectuate any and all options that it possesses to obtain the documents in question, including, but not limited to, jointly initiating an action in the appropriate court for relief.
- V. Any provisions of any prior Order that conflicts with the provisions of this Order shall be deemed null and void.

#### SPECIAL NOTE FOR RECIPROCAL PREFERENCE

#### Reciprocal preference to be given by public agencies to resident bidders

By reference, KRS 45A.490 to 45A.494 are incorporated herein and in compliance regarding the bidders residency. Bidders who want to claim resident bidder status should complete the Affidavit for Claiming Resident Bidder Status along with their bid in the Expedite Bidding Program. Submittal of the Affidavit should be done along with the bid in Bid Express.

DEFERRED PAYMENT: The successful bidder on this project may request a work order with an effective date prior to June 15, 2014. The successful bidder must make the request in writing to the Department. The Department will issue a work at the request of the Contractor with the distinct understanding that payment for any Work Performed Estimates may be delayed until July 15, 2014. Unless the successful bidder requests an earlier work order date, the Department will issue a work order on June 15, 2014 for this project.

#### SURFACING AREAS

MP 0.000-6.447

The Department estimates the mainline surfacing width to vary from 24-41 feet.

The Department estimates the total mainline area to be surfaced to be 107,615 square yards.

The Department estimates the shoulder width to be 10 feet on each side.

The Department estimates the total shoulder area to be surfaced to be 75,645 square yards.

MP 8.103-11.225

The Department estimates the mainline surfacing width to be varied 24-40 feet.

The Department estimates the total mainline area to be surfaced to be 72,118 square yards.

The Department estimates the shoulder width to vary from 10-12 feet on each side.

The Department estimates the total shoulder area to be surfaced to be 36,631 square yards.

#### **ASPHALT MIXTURE**

Unless otherwise noted, the Department estimates the rate of application for all asphalt mixtures to be 110 lbs/sy per inch of depth.

#### DGA BASE FOR SHOULDERS

Unless otherwise noted, the Department estimates the rate of application for DGA Base for Shoulders to be 115 lbs/sy per inch of depth. The Department will not measure necessary grading and/or shaping of existing shoulders prior to placing of DGA Base, but shall be incidental to the Contract unit price per ton for DGA Base.

Accept payment at the Contract unit price per ton as full compensation for all labor, materials, equipment, and incidentals for grading and/or shaping of existing shoulders and furnishing, placing, and compacting the DGA Base.

#### INCIDENTAL SURFACING

The Department has included in the quantities of asphalt mixtures established in the proposal estimated quantities required for resurfacing or surfacing mailbox turnouts, farm field entrances, residential and commercial entrances, curve widening, ramp gores and tapers, and road and street approaches, as applicable. Pave these areas to the limits as shown on Standard Drawing RPM-110-06 or as directed by the Engineer. In the event signal detectors are present in the intersecting streets or roads, pave the crossroads to the right of way limit or back of the signal detector, whichever is the farthest back of the mainline. Surface or resurface these areas as directed by the Engineer. The Department will not measure placing and compacting for separate payment but shall be incidental to the Contract unit price for the asphalt mixtures.

#### FUEL AND ASPHALT PAY ADJUSTMENT

The Department has included the Contract items Asphalt Adjustment and Fuel Adjustment for possible future payments at an established Contract unit price of \$1.00. The Department will calculate actual adjustment quantities after work is completed. If existing Contract amount is insufficient to pay all items on the contract with the adjustments, the Department will establish additional monies with a change order.

#### OPTION A

MASON COUNTY 081GR14P057-FD05 Contract ID: 142149 Page 12 of 96

#### MP 0.000-6.447

Be advised that the Department will accept compaction of asphalt mixtures furnished for driving lanes and ramps, at 1 inch (25mm) or greater, on this project according to OPTION A in accordance with Section 402 and Section 403 of the current Standard Specifications. The Department will require joint cores as described in Section 402.03.02 for surface mixtures only. The Department will accept compaction of all other asphalt mixtures according to OPTION B.

#### OPTION B

MP 8.103-11.225

Be advised that the Department will control and accept compaction of asphalt mixtures furnished on this project under OPTION B in accordance with Sections 402 and 403.

# SPECIAL NOTE FOR FINAL PAVEMENT STRIPING 081GR14P057-FD05

On resurfacing projects involving 2-lane roads, the contractor shall locate by measurement the true geometric center of the road, and mark the true center prior to final permanent striping. The permanent centerline marking shall be placed at this true center, and not necessarily at the pavement joint. Edgelines shall be measured outward from the true centerline according to the dimensions shown on the typical sections and placed accordingly.

Where curve widening exists, the location of the centerline and edgeline striping shall be determined by the engineer, and these lines shall be marked prior to permanent striping.

On multi-lane roads, or 2-lane roads where additional lanes occur, the striping shall be determined by the engineer.

MASON COUNTY 081GR14P057-FD05

#### Contract ID: 142149 Page 14 of 96

#### SPECIAL NOTE FOR AWARD OF CONTRACT

Contrary to Section 103.02, the Department may hold the Bid Proposals of any or all bidders for a period not to exceed 90 calendar days for final disposition of award. The Department may hold the Bid Proposal of the lowest bidder longer than 90 calendar days if the bidder concurs.

Contrary to Section 103.04, The Department will hold the Proposal Guaranty of the lowest bidder and the Proposal Guaranty of the second lowest bidder, as determined by the Commissioner, until the Department awards the Contract and executes and approves the Contract and bond of the successful bidder, or until the Department rejects all Bid Proposals. If the Department does not make an award within 90 calendar days, the Department will return all Proposal Guaranties.

Except as provided in this note or elsewhere in the proposal, the Department will apply all other applicable portions of Section 103.

1-3002 Award of Contract 01/02/2012

# SPECIAL NOTE FOR PAVEMENT WEDGE AND SHOULDER SEPARATE OPERATION

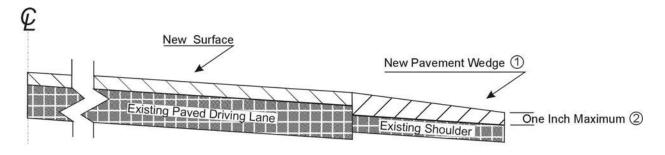
**1.0 MATERIALS.** Provide an Asphalt Mixture for Pavement Wedge conforming to Section 407 of the Standard Specifications or an Asphalt Surface Mixture conforming to Section 403 of the Standard Specifications, as applicable to the project, for the pavement wedge.

**2.0 CONSTRUCTION.** Place the Asphalt Mixture for Pavement Wedge or Asphalt Surface Mixture as a separate operation from the driving lane. Prime the existing shoulder with tack material as the Engineer directs before placing the wedge. Construct according to Sections 407.03 and 403.03 as applicable.

When the Engineer deems it appropriate to pave both the driving lane and the adjoining wedge monolithically, equip the paver with a modified screed that extends the full width of the wedge being placed and is tapered to produce a wedge. Obtain the Engineer's approval of the modified screed before placing shoulder wedge monolithically with the driving lane.

The wedge may vary in thickness at the edge of the driving lanes. Where existing site conditions permit, limit the outside edge thickness of the new paving limits to one inch above the existing shoulder wedge elevation. If an Asphalt Surface Mixture is furnished for the pavement wedge, texture according to Section 403.03.08.

The following sketch is primarily for the computation of quantities; however, the wedge will result in a similar cross-section where sufficient width exists. Do not construct a shoulder for placing the wedge unless specified elsewhere in the Contract.



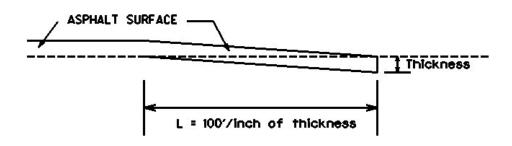
- ① Slope varies, but is down from the driving lanes except on outside of some curves where superelevation controls.
- ② Where existing site conditions permit.
- **3.0 MEASUREMENT.** The Department will measure Asphalt Mixture for Pavement Wedge or Asphalt Surface Mixture placed as the pavement wedge according to Sections 403 and 407 as applicable.
- **4.0 PAYMENT.** The Department will make payment for the completed and accepted quantities of Asphalt Surface Mixtures placed as pavement wedge according to Section 403. The Department will make payment for the completed and accepted quantities of Asphalt Mixture for Pavement Wedge according to Section 407.

#### SPECIAL NOTE FOR EDGE KEY

MP 8.103-11.225

Construct Edge Keys at the beginning of project, end of project, at railroad crossings, and at ramps, as applicable. Unless specified in the Contract or directed by the Engineer, do not construct edge keys at intersecting streets, roads, alleys, or entrances. Cut out the existing asphalt surface to the required depth and width shown on the drawing and heel the new surface into the existing surface. The Department will make payment for this work at the Contract unit price per ton for Asphalt Pavement Milling and Texturing, which shall be full compensation for all labor, materials, equipment, and incidentals for removal and disposal of the existing asphalt surface required to construct the edge key.

## EDGE KEY



Thickness = 1.0 Inch

L = 100 LF


L= Length of Edge Key

#### SPECIAL NOTE FOR EDGE KEY

MP 0.000-6.447

Construct Edge Keys at the beginning of project, end of project, at railroad crossings, and at ramps, as applicable. Unless specified in the Contract or directed by the Engineer, do not construct edge keys at intersecting streets, roads, alleys, or entrances. Cut out the existing asphalt surface to the required depth and width shown on the drawing and heel the new surface into the existing surface. The Department will make payment for this work at the Contract unit price per ton for Asphalt Pavement Milling and Texturing, which shall be full compensation for all labor, materials, equipment, and incidentals for removal and disposal of the existing asphalt surface required to construct the edge key.

## EDGE KEY



Thickness = 1.25 Inches

L = 125 LF

L= Length of Edge Key

MASON COUNTY 081GR14P057-FD05

#### SPECIAL NOTE FOR ASPHALT MILLING AND TEXTURING

Begin paving operations within <u>48 hours</u> of commencement of the milling operation. Continue paving operations continuously until completed. If paving operations are not begun within this time period, the Department will assess liquidated damages at the rate prescribed by Section 108.09 until such time as paving operations are begun.

Take possession of the millings and recycle the millings or dispose of the millings off the Right-of-Way at sites obtained by the Contractor at no additional cost to the Department.

1-3520 48 hours Contractor keeps millings 01/2/2012

MASON COUNTY 081GR14P057-FD05 Contract ID: 142149 Page 19 of 96

#### SPECIAL NOTE FOR TYPICAL SECTION DIMENSIONS

Consider the dimensions shown on the typical sections for pavement and shoulder widths and thickness' to be nominal or typical dimensions. The Engineer may direct or approve varying the actual dimensions to be constructed to fit existing conditions. Do not widen existing pavement or shoulders unless specified elsewhere in this proposal or directed by the engineer.

1-3725 Typical Section Dimensions 01/02/2012

#### TRAFFIC CONTROL PLAN

MP 0.000-6.447 & MP 8.103-11.225

#### TRAFFIC CONTROL GENERAL

Except as provided herein, maintain and control traffic in accordance with the Standard and Supplemental Specifications and the Standard and Sepia Drawings, current editions. Except for the roadway and traffic control bid items listed, all items of work necessary to maintain and control traffic will be paid at the lump sum bid price to "Maintain and Control Traffic".

Contrary to Section 106.01, furnish new, or used in like new condition, traffic control devices at the beginning of the work and maintain in like new condition until completion of the work.

#### PROJECT PHASING & CONSTRUCTION PROCEDURES

The Engineer may specify days and hours when lane closures will not be allowed.

At locations with three or more lanes, maintain one lane of traffic in each direction at all times during construction. At locations with two lanes, maintain alternating one way traffic during construction. Provide a minimum clear lane width of 10 feet; however, provide for passage of vehicles of up to 16 feet in width. If traffic should be stopped due to construction operations, and a school bus on an official run arrives on the scene, make provisions for the passage of the bus as quickly as possible.

#### LANE CLOSURES

Do not leave lane closures in place during non-working hours.

#### **SIGNS**

Contrary to section 112.04.02, only long term signs (signs intended to be continuously in place for more than 3 days) will be measured for payment; short term signs (signs intended to be left in place for 3 days or less) will not be measured for payment but will be incidental to Maintain and Control Traffic.

#### **CHANGEABLE MESSAGE SIGNS**

If deemed necessary by the Engineer, the Department will furnish, operate, and maintain Changeable Message Signs.

Traffic Control Plan Page 2 of 3

#### ARROW PANELS

Use arrow panels as shown on the Standard Drawings or as directed by the Engineer. The Department will measure for payment the maximum number of arrow panels in concurrent use at the same time on a single day on all sections of the contract. The Department will measure for payment the maximum number of Changeable Message Signs in concurrent use at the same time on a single day on all sections of the contract. The Department will measure individual Arrow Panels only once for payment, regardless of how many times they are set, reset, removed, and relocated during the duration of the project. The Department will not measure replacements for damaged Arrow Panels or for panels signs the Engineer directs be replaced due to poor condition or readability for payment. Retain possession of the Arrow Panels upon completion of the work.

#### **BARRICADES**

The Department will not measure barricades used in lieu of barrels and cones for channelization or delineation, but shall be incidental to Maintain and Control Traffic according to Section 112.04.01.

The Department will measure barricades used to protect pavement removal areas in individual units Each. The Department will measure for payment the maximum number of barricades in concurrent use at the same time on a single day on all sections of the contract. The Department will measure individual barricades only once for payment, regardless of how many times they are set, reset, removed, and relocated during the duration of the project. The Department will not measure replacements for damaged barricades the Engineer directs to be replaced due to poor condition or reflectivity. Retain possession of the Barricades upon completion of construction.

#### **PAVEMENT MARKINGS**

If there is to be a deviation from the existing striping plan, the Engineer will furnish the Contractor a striping plan prior to placement of the final surface course.

Install Temporary Striping according to Section 112 with the following exception:

If the Contractor's operations or phasing requires temporary markings that must subsequently be removed from the final surface course, use an approved removable lane tape; however, the Department will not measure removable lane tape for separate payment, but will measure and pay for removable lane tape as temporary striping.

Traffic Control Plan Page 3 of 3

#### PAVEMENT EDGE DROP-OFFS

Do not allow a pavement edge between opposing directions of traffic or lanes that traffic is expected to cross in a lane change situation with an elevation difference greater than  $1\frac{1}{2}$ ". Place Warning signs (MUTCD W8-11 or W8-9A) in advance of and at 1500' intervals throughout the drop-off area. Dual post the signs on both sides of the traveled way. Wedge all transverse transitions between resurfaced and unresurfaced areas which traffic may cross with asphalt mixture for leveling and wedging. Remove the wedges prior to placement of the final surface course.

Protect pavement edges that traffic is not expected to cross, except accidentally, as follows:

Less than 2" - No protection required.

2" to 4" - Place plastic drums, vertical panels, or barricades every 50 feet. During daylight working hours only, the Engineer will allow the Contractor to use cones in lieu of plastic drums, panels, and barricades. Wedge the drop-off with DGA or asphalt mixture for leveling and wedging with a 1:1 or flatter slope in daylight hours, or 3:1 or flatter slope during nighttime hours, when work is not active in the drop-off area.

Greater than 4' - Protect drop-offs greater than 4 inches within 10 feet of traffic by placing drums, vertical panels, or barricades every 25 feet. The Engineer will not allow the use of cones in lieu of drums, vertical panels, or barricades for drop-offs greater than 4". Place Type III Barricades directly in front of the drop-off facing on coming traffic in both directions of travel. Provide warning signs as shown on the Standard Drawings or as directed by the Engineer

Pedestrians & Bicycles - Protect pedestrian and bicycle traffic as directed by the engineer.

1-3830 Traffic Control Plan 3 or More Lanes Low ADT 01/02/2012

MASON COUNTY 081GR14P057-FD05

#### SPECIAL NOTE FOR CENTERLINE RUMBLE STRIPES

Construct Centerline Rumble Stripes at the locations listed on the Typical Sections. The milepoints listed are approximate only; the Engineer will determine exact milepoints at the time of construction. Contrary to Section 713, the existing striping pattern may change on the project. See attached drawings for Centerline Rumble Stripe Installation Details. Unless directed otherwise by the Engineer, DO NOT install Centerline Rumble Stripes where the posted speed limit is 45 MPH or less. If questions arise regarding changes in striping patterns or termini of the Centerline Rumble Stripes, obtain guidance from the District Traffic Engineer.

1-3883 Centerline Rumble Stripes 1/18/2012

#### SPECIAL NOTE FOR TRAFFIC SIGNAL LOOP DETECTORS

#### I. DESCRIPTION.

Be advised there are existing traffic signal loop detectors within the construction limits of this project. Except as specified herein, perform traffic signal loop replacement in accordance with the Department's Standard and Supplemental Specifications and Standard and Sepia Drawings, current editions. Article references are to the Standard Specifications. Furnish all materials, labor, equipment, and incidentals for replacement of traffic signal loop installation(s) and all other work specified as part of this contract.

#### II. MATERIALS.

Except as specified herein, furnish materials in accordance with Section 723. Provide for materials to be sampled and tested in accordance with the Department's Sampling Manual. Make materials available for sampling a sufficient time in advance of the use of the materials to allow for the necessary time for testing, unless otherwise specified in these Notes.

- **A. Maintain and Control Traffic.** See Traffic Control Plan.
- **B. Sand.** Furnish natural sand meeting the requirements of 804.04.01.
- **C. Seeding.** Use Seed Mix Type I.
- **D. Loop Saw Slot and Fill.** Furnish loop sealant, backer rod, and non-shrink grout according to the Saw Slot Detail.

#### III. CONSTRUCTION METHODS.

Except as specified herein, install and test Traffic Signal Loop Detectors in accordance with Section 723 and the drawings.

- **A. Coordination.** Notify the Engineer in writing, two (2) weeks prior to beginning any work. The Engineer will contact and maintain liaison with the District Traffic Engineer and the Central Office Division of Traffic Operations to coordinate the Department's operations with the Contractor's work.
- B. Maintain and Control Traffic. See Traffic Control Plan.
- **C. Milling.** On projects involving milling and texturing of the existing pavement, install loops in the existing pavement before performing the milling and texturing. If, after milling, the remnant contents of the existing saw slot (grout, loop wires, backer rod, and/or loop sealant) are not intact and flush with or below the top of the milled portion of the asphalt and with the saw slot completely filled with fines from the milling operation,

#### Traffic Signal Loop Detectors Page 2 of 7

clear the saw slot of loose remnant contents and refill the saw slot with natural sand. Obtain the Engineer's approval of the stabilized saw slot prior to resurfacing.

- **D.** Loop Saw Slot and Fill. The following is a typical step by step procedure for the installation of a loop.
  - Carefully mark the slot to be cut, perpendicular to the flow of traffic and centered in the lane.
  - Make each saw-cut 3/8-inch wide and at a depth such that the top of the backer rod is a minimum of 4 inches below the surface of asphalt pavement.
  - Drill a 1½ inch core hole at each corner and use a chisel to smooth corners to prevent sharp bends in the wire.
  - Clean ALL foreign and loose matter out of the slots and drilled cores and within 1 foot on all sides of the slots using a high pressure washer.
  - Completely dry the slots and drilled cores and within 1 foot on all sides of the slots.
  - Measure 9-12 inches from the edge of the paved surface (shoulder break or face of curb) and drill a 1½ inch hole on a 45° angle to the conduit adjacent to the roadway.
  - Closely inspect all cuts, cores, and slots for jagged edges or protrusions prior to the placement of the wire. All jagged edges and protrusions shall be ground or re-cut and cleaned again.
  - Place the loop wire splice-free from the termination point (cabinet or junction box) to the loop, continue around the loop for two turns (6'x30' loop) or three turns (6'x6' loop), and return to the termination point.
  - Push the wire into the saw slot with a blunt object such as a wooden stick. Make sure that the loop wire is pushed fully to the bottom of the saw slot. Screwdrivers shall not be used.
  - Install duct sealant to a minimum of 1" deep into the cored 1½ inch hole.
  - Apply loop sealant from the bottom up and fully encapsulate the loop wires in the saw slot. The wire should not be able to move when the sealant has set.
  - Cover the encapsulated loop wire with a continuous layer of backer rod along the entire loop and home run saw slots such that no voids are present between the loop sealant and backer rod.
  - Finish filling the saw cut with non-shrinkable grout per manufacturer's instructions. Alleviate all air pockets and refill low spaces. There shall be no concave portion to the grout in the saw slot. Any excess grout shall be cleaned from the roadway to alleviate tracking.
  - Clean up the site and dispose of all waste off the project.
  - Ensure that the grout has completely cured prior to subjecting the loop to traffic. Curing time varies with temperature and humidity.

Traffic Signal Loop Detectors Page 3 of 7

- **E. Final Dressing, Clean Up, and Seeding.** After all work is completed, clean work sites and all disturbed areas. Dispose of all waste and debris off the right of way at sites obtained by the Contractor at no additional cost to the Department. Sow all disturbed earthen areas with Seed Mix Type I.
- **F. Property Damage.** Be responsible for all damage to public and/or private property resulting from the work. Upon completion of the work, restore all disturbed highway features and private property in like kind design and materials at no additional cost to the Department.
- **G. On-Site Inspection.** Make a thorough inspection of the site prior to submitting bid and become thoroughly familiar with existing conditions so that the work can be expeditiously performed after a contract is awarded. The Department will consider submission of a bid as evidence of this inspection having been made. The Department will not honor any claims resulting from site conditions.
- **H. Right-of-Way Limits.** The Department has not established exact limits of Right-of-Way. Limit work activities to obvious Right-of-Way and work areas secured by the Department through Consent and Release of the adjacent property owners. Be responsible for all encroachments onto private lands.
- **I. Utility Clearance.** Work around and do not disturb existing utilities. The Department does not anticipate that existing utilities will require relocation; however, if utility relocation is required, the utility companies will work concurrently with the Contractor while relocating their facilities.
- **J. Caution.** Consider the information in this proposal and shown on the plans and the type of work listed herein to be approximate. Do not take the information to be an accurate evaluation of the materials and conditions to be encountered during construction. The bidder must draw his own conclusions as to the conditions encountered. The Department does not give any guarantee as to the accuracy of the data and will not consider any claims for additional compensation if the conditions encountered are not in accordance with the information shown.
- **K. Control.** Perform all work under under the absolute control of the Department of Highways. Obtain the Engineer's approval of all designs required to be furnished by the Contractor prior to incorporation into the work. The Department reserves the right to have other work performed by other contractors and its own forces and to permit public utility companies and others to do work during the construction within the limits of, or adjacent to, the project. Conduct operations and cooperate with such other parties so that interference with each other's work will be reduced to a minimum. By submitting bid, the Contractor agrees to make no claims against the Department for additional compensation due to delays or other conditions created by the operations of such other parties. Should a difference of opinion arise as to the rights of the Contractor and others working within the limits of, or adjacent to, the project, the Engineer will decide as to the respective rights of the various parties involved in order to assure the completion of the work in general harmony and in a satisfactory manner, and his decision shall be final and binding upon the Contractor.

MASON COUNTY 081GR14P057-FD05 Contract ID: 142149 Page 27 of 96

Traffic Signal Loop Detectors Page 4 of 7

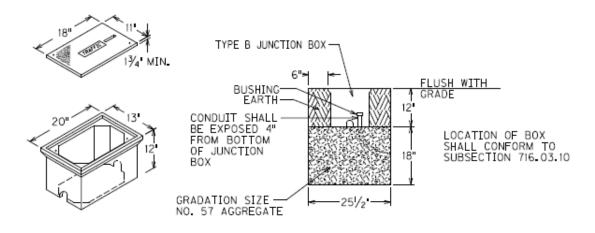
#### IV. MEASUREMENT.

The Department will measure for payment only the bid items listed. All other items required to complete the construction shall be incidental to the bid items listed.

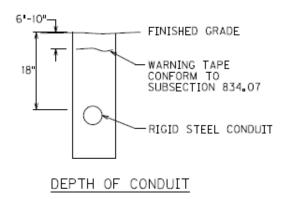
- A. Maintain and Control Traffic. See Traffic Control Plan.
- **B. Traffic Signal Loop detectors.** See Section 723.04.
- **C. Sand.** The department will not measure natural sand used to fill existing loop slots after milling, but shall be incidental to Milling and Texturing
- **V. PAYMENT**. The Department will make payment for the completed and accepted quantities of listed items according to Section 723.05. The Department will consider payment as full compensation for all work required under these notes and the Standard Specifications.

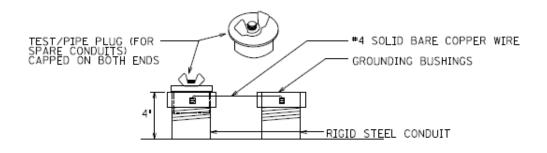
1-3892 Traffic Signal Loop Detectors 05/18/2012

Traffic Signal Loop Detectors Page 5 of 7



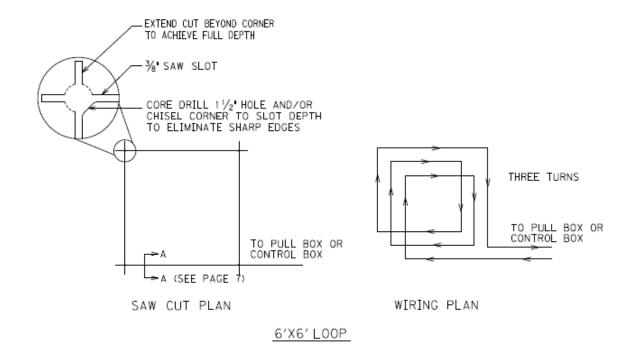
#### ELECTRICAL JUNCTION BOX TYPE B

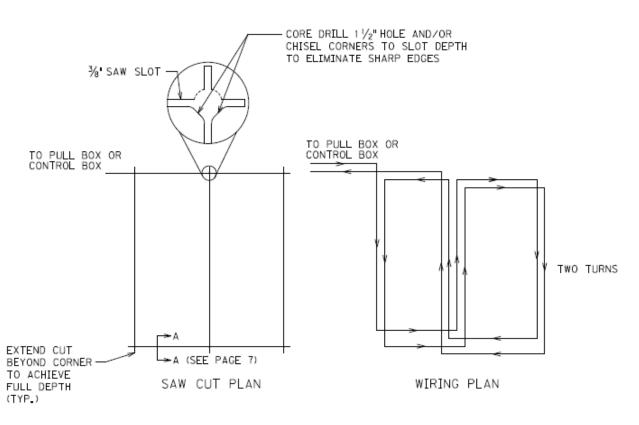




TYPICAL GROUNDING DETAIL

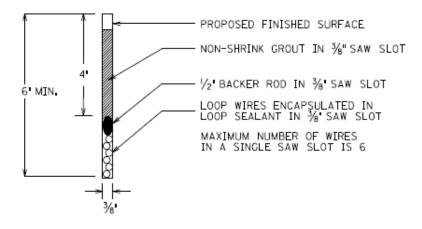
Traffic Signal Loop Detectors Page 6 of 7



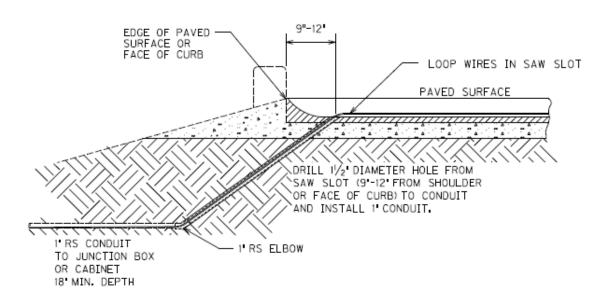


6'X30' QUADRAPOLE LOOP

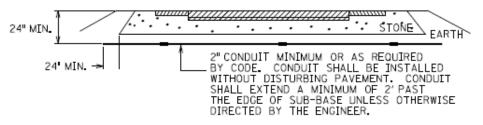
Traffic Signal Loop Detectors Page 7 of 7



#### SECTION A-A (SAW SLOT DETAIL)



SAW SLOT EDGE OF PAVEMENT TRANSITION



CONDUIT UNDER EXISTING PAVEMENT DETAIL

## **MATERIAL SUMMARY**

CONTRACT ID: 142149	081GR14P057-FD05	MP08100111401

MAYSVILLE-FLEMINGSBURG ROAD (KY 11) FROM MASON-FLEMING COUNTY LINE EXTENDING NORTH TO 0.16 MILES NORTH OF KY 419 ASPHALT RESURFACING, A DISTANCE OF 6.45 MILES.

Project Line No	Bid Code	DESCRIPTION	Quantity	Unit
0010	00001	DGA BASE	1,300.00	TON
0020	00191	ASPHALT SCRATCH COURSE PG64-22	3,680.00	TON
0030	00301	CL2 ASPH SURF 0.38D PG64-22	5,205.00	TON
0040	00388	CL3 ASPH SURF 0.38B PG64-22	7,405.00	TON
0050	02562	TEMPORARY SIGNS	300.00	SQFT
0060	02650	MAINTAIN & CONTROL TRAFFIC - (MP 0.000-6.447)	1.00	LS
0070	02676	MOBILIZATION FOR MILL & TEXT - (MP 0.000-6.447)	1.00	LS
0080	02677	ASPHALT PAVE MILLING & TEXTURING	1,815.00	TON
0090	02696	SHOULDER RUMBLE STRIPS-SAWED	68,200.00	LF
0100	02775	ARROW PANEL	2.00	EACH
0110	06510	PAVE STRIPING-TEMP PAINT-4 IN	118,500.00	LF
0120	06514	PAVE STRIPING-PERM PAINT-4 IN	118,500.00	LF
0130	06568	PAVE MARKING-THERMO STOP BAR-24IN	12.00	LF
0140	06574	PAVE MARKING-THERMO CURV ARROW	5.00	EACH
0150	06600	REMOVE PAVEMENT MARKER TYPE V	1,030.00	EACH
0160	10020NS	FUEL ADJUSTMENT	34,562.00	DOLL
0170	10030NS	ASPHALT ADJUSTMENT	86,809.00	DOLL
0180	20458ES403	CENTERLINE RUMBLE STRIPS	31,000.00	LF
0190	02569	DEMOBILIZATION	1.00	LS

## **MATERIAL SUMMARY**

CONTRACT ID: 142149	081GR14P057-FD05	MP08100111403
---------------------	------------------	---------------

FLEMINGSBURG ROAD (KY 11) FROM 0.264 MILES SOUTH OF KY 1448 @ MP 8.103 EXTENDING TO JUNCTION OF US 62 @ MP 11.225 ASPHALT RESURFACING, A DISTANCE OF 3.12 MILES.

Project Line No	Bid Code	DESCRIPTION	Quantity	Unit
0010	00001	DGA BASE	100.00	TON
0020	00190	LEVELING & WEDGING PG64-22	544.00	TON
0030	00301	CL2 ASPH SURF 0.38D PG64-22	5,370.00	TON
0040	02562	TEMPORARY SIGNS	150.00	SQFT
0050	02650	MAINTAIN & CONTROL TRAFFIC - (MP 8.103-11.225)	1.00	LS
0060	02676	MOBILIZATION FOR MILL & TEXT - (MP 8.103-11.225)	1.00	LS
0070	02677	ASPHALT PAVE MILLING & TEXTURING	1,000.00	TON
0080	02696	SHOULDER RUMBLE STRIPS-SAWED	23,000.00	LF
0090	02775	ARROW PANEL	2.00	EACH
0100	04830	LOOP WIRE	200.00	LF
0110	04895	LOOP SAW SLOT AND FILL	50.00	LF
0120	06510	PAVE STRIPING-TEMP PAINT-4 IN	57,000.00	LF
0130	06514	PAVE STRIPING-PERM PAINT-4 IN	57,000.00	LF
0140	06568	PAVE MARKING-THERMO STOP BAR-24IN	20.00	LF
0150	06573	PAVE MARKING-THERMO STR ARROW	1.00	EACH
0160	06574	PAVE MARKING-THERMO CURV ARROW	7.00	EACH
0170	06575	PAVE MARKING-THERMO COMB ARROW	1.00	EACH
0180	06600	REMOVE PAVEMENT MARKER TYPE V	620.00	EACH
0190	10020NS	FUEL ADJUSTMENT	8,085.00	DOLL
0200	10030NS	ASPHALT ADJUSTMENT	14,248.00	DOLL
0210	20458ES403	CENTERLINE RUMBLE STRIPS	15,000.00	LF
0220	02569	DEMOBILIZATION	1.00	LS

## MILLING SUMMARY MILEPOINTS 0.000-6.447 081GR14P057-FD05

				Total	1815
Milepoint	Comment	Length	Width	Avg Depth	Tons
0.000	Edge Key	100	44	0.625	17
0.161	Bridge Edge Key	200	44	0.625	34
3.932	Raised Median	380	44	1.25	128
4.004	Raised Median	195	50	1.25	74
4.041	KY 3170	260	56	1.25	111
4.090	Raised Median	782	44	1.25	263
4.238		211	51	1.25	82
4.380	Bridge Edge Key	200	44	1.25	67
4.418	Bridge Edge Key	100	44	0.625	17
5.105	Bridge Edge Key	200	44	0.625	34
6.032	Raised Median	80	61	1.25	37
6.047	Raised Median	782	56	1.25	335
6.195	Raised Median	243	62	1.25	115
6.241	Raised Median	285	68	1.25	148
6.295	Raised Median	724	56	1.25	310
6.432	End Project	80	61	1.25	37
0.238	Hord Pike	40	4	0.625	1
0.467	KY 324	40	4	0.625	1
1.395	Mill Creek Road	30	4	0.625	2
2.117	KY 597	40	4	0.625	2
5.208	Strodes Run Road	45	4	0.625	1

MILLING LOCATIONS

BEGIN	END	NOTES	LOCATION	LENGTH	WIDTH	DEPTH	TONS
8.103		Mainline Edgekey		100.32	56	0.5	17
8.200	8.262	Raised Median Section	Ξ	327.36	26	_	112
8.384		Edgekey Concrete Approach		100.32	89	_	42
8.403		Edgekey Concrete Approach	SB Lane	132	4	_	35
8.465		Raised Median/Concrete Approach		168.96	32	~	33
8.497		Raised Median Section	Both Lanes	506.88	89	_	211
8.593		Raised Median Section	Both Lanes	538.56	99	_	184
10.050		Culvert 081B00008N	Both Lanes	230	99	0.5	39
10.130		8' Taper	SB Lane	3447.84	∞	0.5	84
10.596	10.967	8' Taper	NB Lane	1958.88	∞	0.5	48
10.967	11.140	8' Taper	SB Lane	913.44	∞	0.5	22
11.140	11.225	Mill Full Width	MP 11.14 to JUNCT of US 62	448.8	40	1.0	110
8.341		Edge Key	KY 1448	48	4	0.5	_
11.010		Edge Key	KY 2519	100	4	0.5	_

940

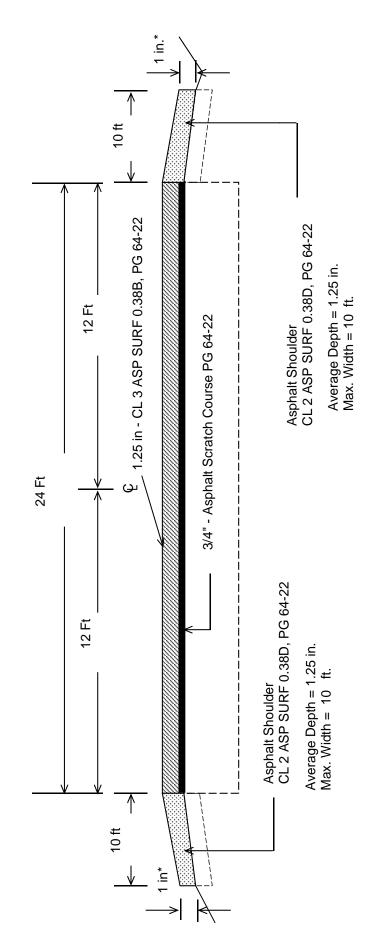
# THERMOPLASTIC INTERSECTION PAVEMENT MARKINGS SUMMARY 081GR14P057-FD05 **MASON COUNTY**

NOTES			2	2	2			3	4	2			
RAILROAD "R" 6 FOOT CROSS BUCK 16"	F												0
R. "R" 6 FOOT	EA												0
"ONLY" CATRAXX 6 INCH	LF												0
"ONLY"	EA												0
S COMB	EA								1				1
ARROWS STR	EA								1				-
ARROWS CURVE STR COMB	EA		1	1	1	1	1	2	1	4			12
	F	12								12			24
X-WALKS S'	占												0
X-WALKS 12"	F												0
Cross Hatch	F		200										200
INTERSECTION		KY 324			KY 3170	KY 419	KY 419						
MPT.		0.467	4.048	4.063	4.09	6.250	6.265	8.343	8.480	11.225			TOTAL

NOTES: 1. M.P. 0.467 Stop Bar KY 324 2. M.P. 4.09 Arrows turning from KY 11 onto KY 3170

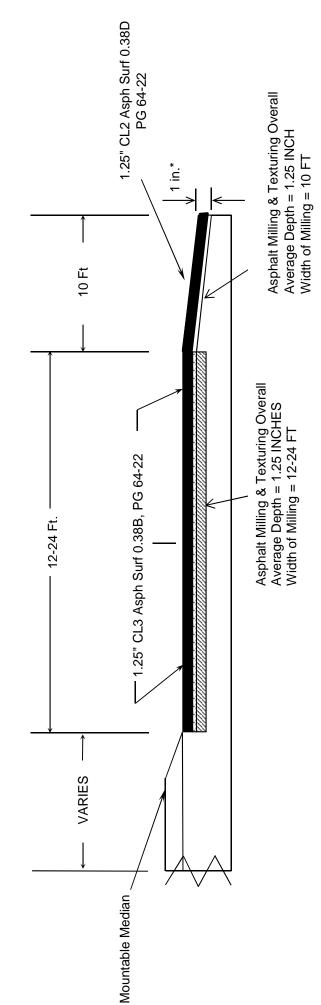
3. M.P. 8.343 KY 1448

### 081GR14P057-FD05 TYPICAL SECTION MILEPOINTS 0.000-3.932



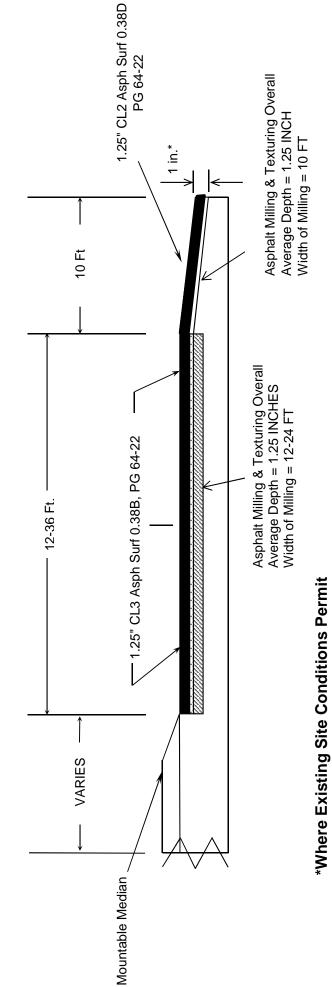
\*Where Existing Site Conditions Permit

081GR14P057-FD05
TYPICAL SECTION
\*\*HALF WIDTH\*\*
MILEPOINTS 3.932-4.090

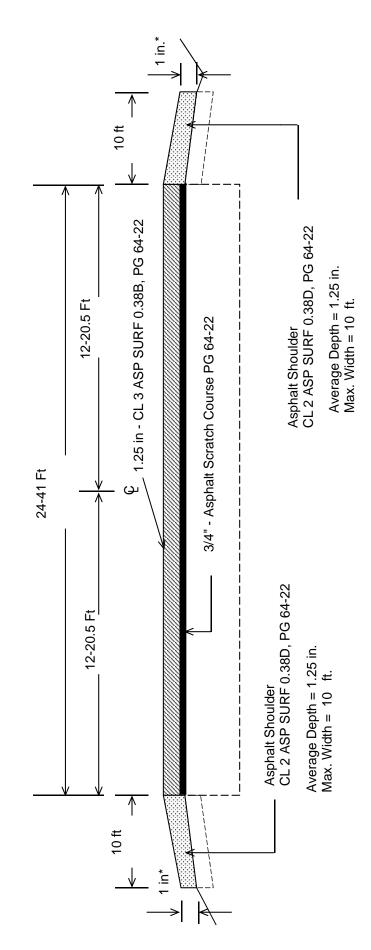


\*Where Existing Site Conditions Permit

081GR14P057-FD05 TYPICAL SECTION \*\*HALF WIDTH\*\* MP 4.090-4.248 & MP 6.052-6.447

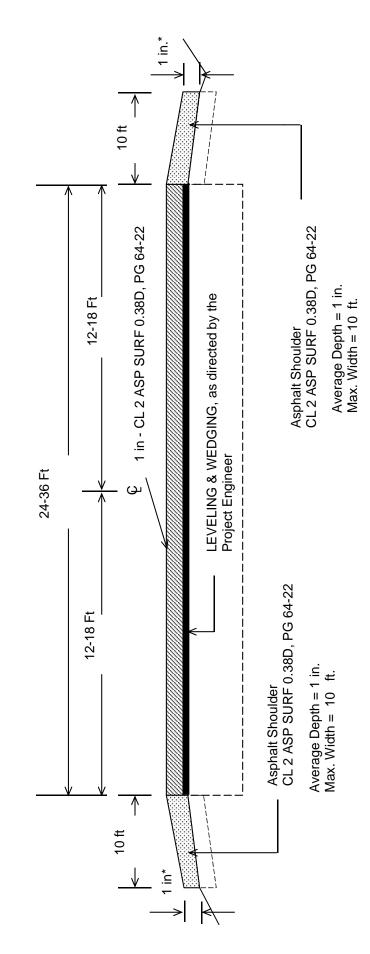


### 081GR14P057-FD05 TYPICAL SECTION MILEPOINTS 4.248-6.052



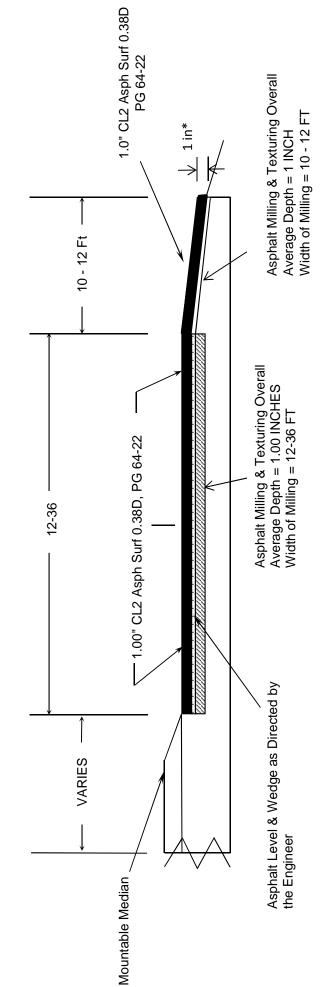
\*1" Maximum Drop-off Where Existing Site Conditions Permit

### 081GR14P057-FD05 TYPICAL SECTION MILEPOINTS 8.103-8.200 & 8.695-10.130



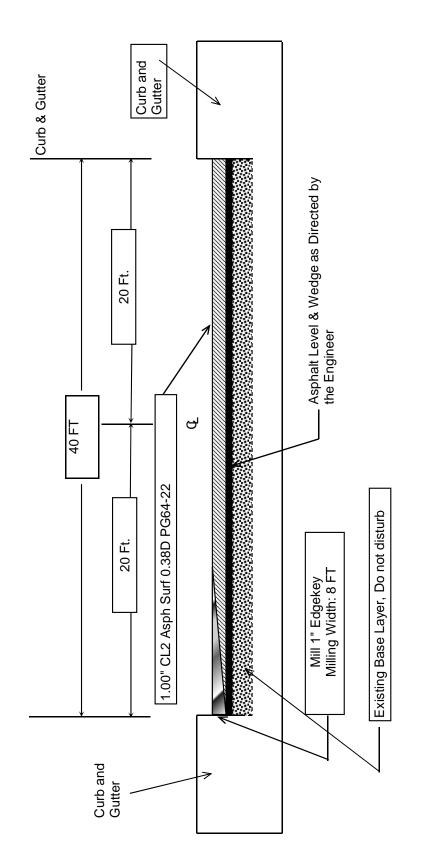
\*Where Existing Site Conditions Permit

081GR14P057-FD05 TYPICAL SECTION \*\*HALF WIDTH\*\* MP 8.200-8.695



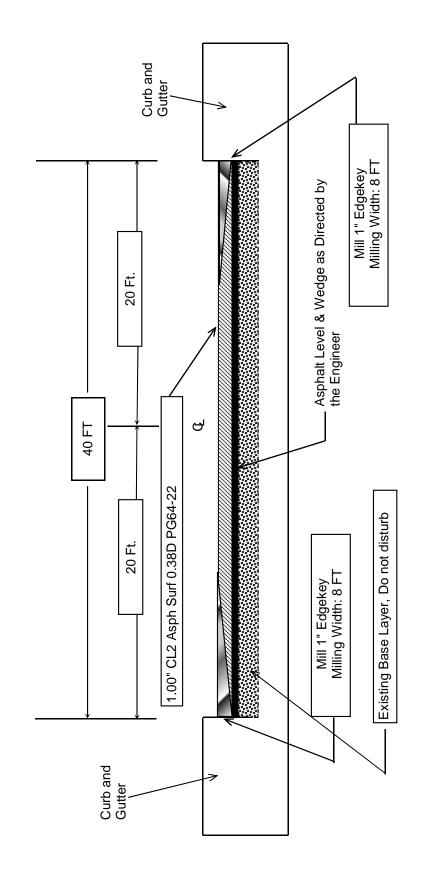
\*Where Existing Site Conditions Permit

081GR14P057-FD05 TYPICAL SECTION MP 10.130-10.596 & MP 10.967-11.140



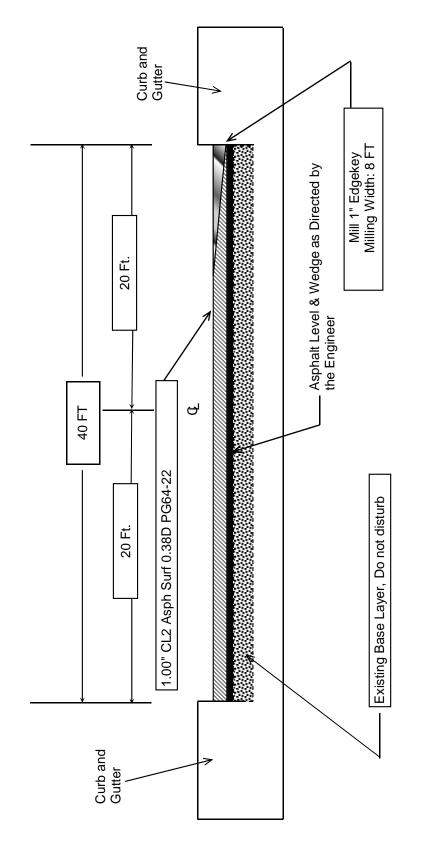
Construct Centerline Rumble Strips From MP 0.000-3.944; MP 4.234-6.477; MP 8.739-11.225

081GR14P057-FD05 TYPICAL SECTION MP 10.596-10.783



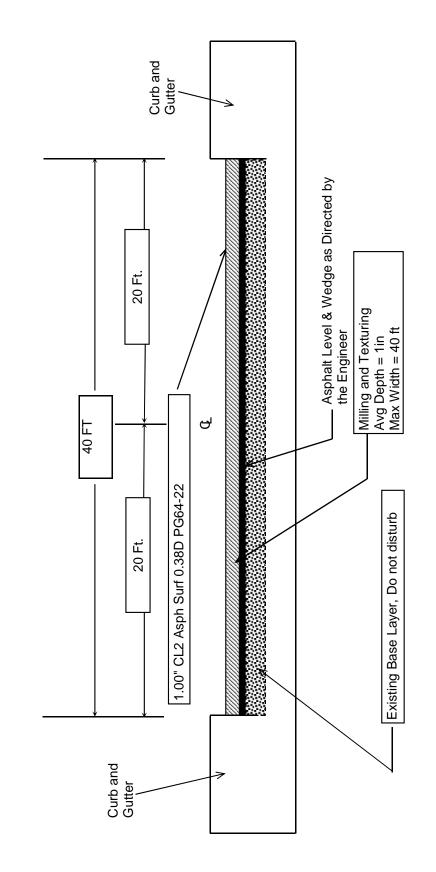
Construct Centerline Rumble Strips From MP 0.000-3.944; MP 4.234-6.477; MP 8.739-11.225

081GR14P057-FD05 TYPICAL SECTION MP 10.783-10.967

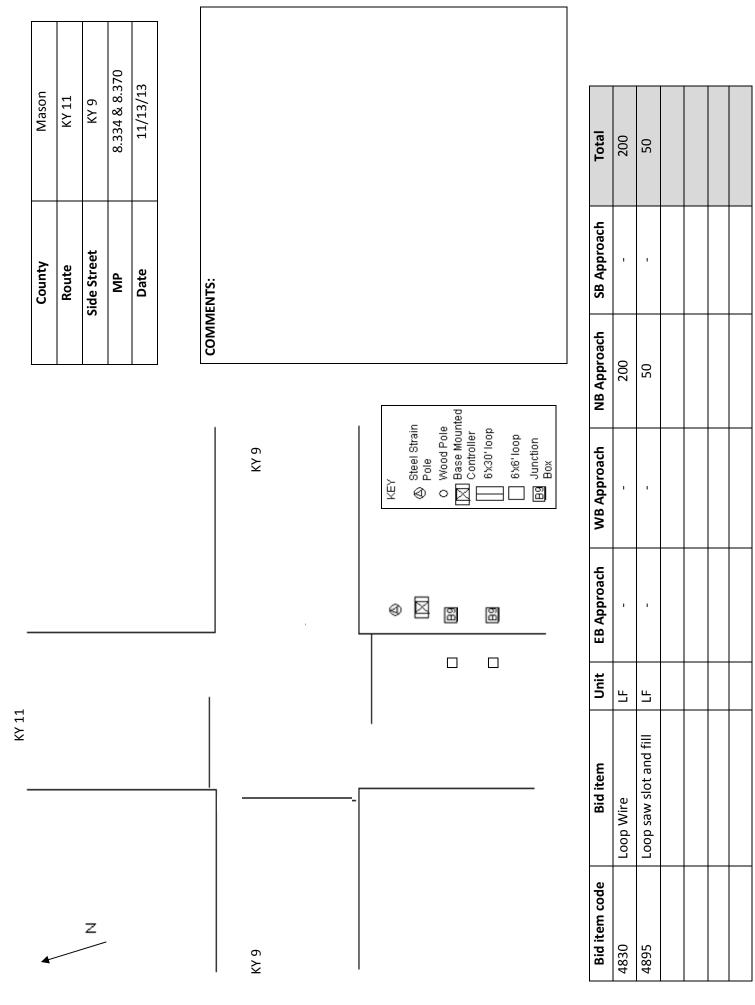


Construct Centerline Rumble Strips From MP 0.000-3.944; MP 4.234-6.477; MP 8.739-11.225

081GR14P057-FD05 TYPICAL SECTION MP 11.140-11.225

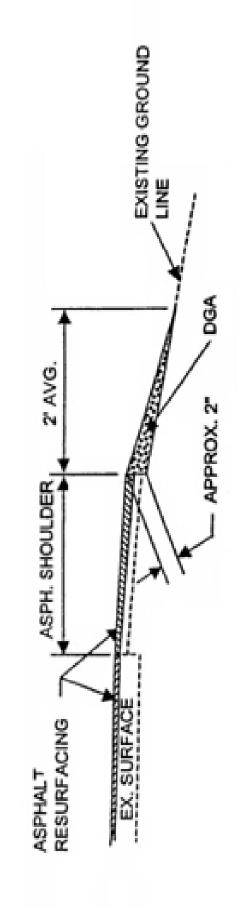


Construct Centerline Rumble Strips From MP 0.000-3.944; MP 4.234-6.477; MP 8.739-11.225



# STONE WEDGE

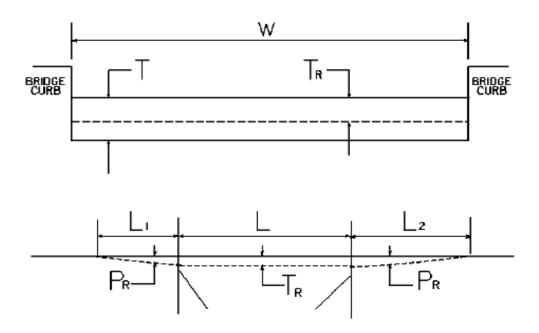
To be used at the edge of the resurfaced shoulder



DGA WEDGE MAX. WIDTH = 2 AVG. DEPTH = 1

Stone Shoulder Wedge to be used as directed by the engineer on the project Stone Shoulder Wedge to be used when shoulder dropoff is over 1" NOTE:

#### BRIDGE DETAIL FOR PAVING PROJECT



W = bridge width curb to curb

T = thickness of existing asphalt overlay

L = length of bridge

 $L_1 \& L_2 = length of approach pavement to be removed$ 

 $T_R$  = thickness to be removed and replaced on bridge  $P_R$  = thickness to be removed and replaced on pavement Note:  $L_1 \& L_2$  lengths shall be determined by using a transition rate of 100 ft/in of thickness

Route	Bridge	MP	W (ft)	T (in)	$L_1$ (ft)	$L_2$ (ft)	$T_R$	L (ft)	$P_{R}$ (in)
	No.						(in)		
KY 11	B00050	4.418	47.60	N/A	125.00	125.00	N/A	201.10	1.25
KY 11	B00049	5.105	47.60	N/A	125.00	125.00	N/A	251.00	1.25
KY 11	B00008	10.050	56.00	N/A	100.00	100.00	1.0	30.80	1.00

### PART II SPECIFICATIONS AND STANDARD DRAWINGS

#### **SPECIFICATIONS REFERENCE**

Any reference in the plans or proposal to previous editions of the *Standard Specifications* for Road and Bridge Construction and Standard Drawings are superseded by Standard Specifications for Road and Bridge Construction, Edition of 2012 and Standard Drawings, Edition of 2012 with the 2012 Revision.

<b>Subsection:</b>	108.03 Preconstruction Conference.
Revision:	Replace 8) Staking with the following:
	8) Staking (designated by a Professional Engineer or Land Surveyor licensed in the
	Commonwealth of Kentucky.
<b>Subsection:</b>	109.07.02 Fuel.
Revision:	Revise item Crushed Aggregate Used for Embankment Stabilization to the following:
	Crushed Aggregate
	Used for Stabilization of Unsuitable Materials
	Used for Embankment Stabilization
<b>Subsection:</b>	110.02 Demobilization.
Revision:	Replace the first part of the first sentence of the second paragraph with the following:
	Perform all work and operations necessary to accomplish final clean-up as specified in the first
	paragraph of Subsection 105.12;
Subsection:	112.03.12 Project Traffic Coordinator (PTC).
Revision:	Replace the last paragraph of this subsection with the following:
Te vision.	Ensure the designated PTC has sufficient skill and experience to properly perform the task
	assigned and has successfully completed the qualification courses.
Subsection:	112.04.18 Diversions (By-Pass Detours).
Revision:	Insert the following sentence after the 2nd sentence of this subsection.
Kevision.	The Department will not measure temporary drainage structures for payment when the contract
	documents provide the required drainage opening that must be maintained with the diversion.
	The temporary drainage structures shall be incidental to the construction of the diversion. If the
	contract documents fail to provide the required drainage opening needed for the diversion, the
	cost of the temporary drainage structure will be handled as extra work in accordance with
	section 109.04.
<b>Subsection:</b>	201.03.01 Contractor Staking.
Revision:	Replace the first paragraph with the following: Perform all necessary surveying under the
	general supervision of a Professional Engineer or Land Surveyor licensed in the
	Commonwealth of Kentucky.
<b>Subsection:</b>	201.04.01 Contractor Staking.
Revision:	Replace the last sentence of the paragraph with the following: Complete the general layout of
	the project under the supervision of a Professional Engineer or Land Surveyor licensed in the
	Commonwealth of Kentucky.
<b>Subsection:</b>	206.04.01 Embankment-in-Place.
Revision:	Replace the fourth paragraph with the following: The Department will not measure <b>suitable</b>
	excavation included in the original plans that is disposed of for payment and will consider it
	incidental to Embankment-in-Place.
<b>Subsection:</b>	208.02.01 Cement.
Revision:	Replace paragraph with the following:
	Select Type I or Type II cement conforming to Section 801. Use the same type cement
	throughout the work.

<b>Revision:</b> R	
	Replace the fourth paragraph with the following:
D	Do not allow traffic or equipment on the finished surface until the stabilized subgrade has cured
fc	for a total of 7-days with an ambient air temperature above 40 degrees Fahrenheit. A curing day
CO	consists of a continuous 24-hour period in which the ambient air temperature does not fall below
40	0 degrees Fahrenheit. Curing days will not be calculated consecutively, but must total seven (7)
,,,	24-hour days with the ambient air temperature remaining at or above 40 degrees Fahrenheit
b	before traffic or equipment will be allowed to traverse the stabilized subgrade. The Department
m	nay allow a shortened curing period when the Contractor requests. The Contractor shall give the
D	Department at least 3 day notice of the request for a shortened curing period. The Department
w	vill require a minimum of 3 curing days after final compaction. The Contractor shall furnish
CO	cores to the treated depth of the roadbed at 500 feet intervals for each lane when a shortened
CI	curing time is requested. The Department will test cores using an unconfined compression test.
R	Roadbed cores must achieve a minimum strength requirement of 80 psi.
Subsection: 20	208.03.06 Curing and Protection.
<b>Revision:</b> R	Replace paragraph nine with the following:
A	At no expense to the Department, repair any damage to the subgrade caused by freezing.
<b>Subsection:</b> 2	212.03.03 Permanent Seeding and Protection.
Part: A	A) Seed Mixtures for Permanent Seeding.
<b>Revision:</b> R	Revise Seed Mix Type I to the mixture shown below:
50	50% Kentucky 31 Tall Fescue (Festuca arundinacea)
3:	35% Hard Fescue (Festuca (Festuca longifolia)
10	0% Ryegrass, Perennial (Lolium perenne)
5	5% White Dutch Clover (Trifolium repens)
	212.03.03 Permanent Seeding and Protection.
Part: A	A) Seed Mixtures for Permanent Seeding.
Number: 2	
<b>Revision:</b> R	Replace the paragraph with the following:
P	Permanent Seeding on Slopes Greater than 3:1 in Highway Districts 4, 5, 6, and 7. Apply seed
	nix Type II at a minimum application rate of 100 pounds per acre. If adjacent to a golf course
	eplace the crown vetch with Kentucky 31 Tall Fescue.
<b>Subsection:</b> 2	212.03.03 Permanent Seeding and Protection.
Part: A	A) Seed Mixtures for Permanent Seeding.
Number:  3]	
	Replace the paragraph with the following:
	Permanent Seeding on Slopes Greater than 3:1 in Highway Districts 1, 2, 3, 8, 9, 10, 11, and 12.
	Apply seed mix Type III at a minimum application rate of 100 pounds per acre. If adjacent to
C1	erop land or golf course, replace the Sericea Lespedeza with Kentucky 31 Fescue.
<b>Subsection:</b> 2	212.03.03 Permanent Seeding and Protection.
Part: B	B) Procedures for Permanent Seeding.
<b>Revision:</b> D	Delete the first sentence of the section.

<b>Subsection:</b>	212.03.03 Permanent Seeding and Protection.
Part:	B) Procedures for Permanent Seeding.
Revision:	Replace the second and third sentence of the section with the following:
110 (151011)	Prepare a seedbed and apply an initial fertilizer that contains a minimum of 100 pounds of
	nitrogen, 100 pounds of phosphate, and 100 pounds of potash per acre. Apply agricultural
	limestone to the seedbed when the Engineer determines it is needed. When required, place
	agricultural limestone at a rate of 3 tons per acre.
Subsection:	212.03.03 Permanent Seeding and Protection.
Part:	D) Top Dressing.
Revision:	Change the title of part to D) Fertilizer.
Subsection:	212.03.03 Permanent Seeding and Protection.
Part:	D) Fertilizer.
Revision:	Replace the first paragraph with the following:
	Apply fertilizer at the beginning of the seeding operation and after vegetation is established. Use
	fertilizer delivered to the project in bags or bulk. Apply initial fertilizer to all areas prior to the
	seeding or sodding operation at the application rate specified in 212.03.03 B). Apply 20-10-10
	fertilizer to the areas after vegetation has been established at a rate of 11.5 pounds per 1,000
	square feet. Obtain approval from the Engineer prior to the 2nd fertilizer application. Reapply
	fertilizer to any area that has a streaked appearance. The reapplication shall be at no additional
	cost to the Department. Re-establish any vegetation severely damaged or destroyed because of
	an excessive application of fertilizer at no cost to the Department.
	The control of the co
<b>Subsection:</b>	212.03.03 Permanent Seeding and Protection.
Part:	D) Fertilizer.
Part: Revision:	
Revision:	Delete the second paragraph.
Revision:	
Revision: Subsection:	Delete the second paragraph. 212.04.04 Agricultural Limestone.
Revision: Subsection: Revision:	Delete the second paragraph.  212.04.04 Agricultural Limestone.  Replace the entire section with the following:
Revision: Subsection: Revision:	Delete the second paragraph.  212.04.04 Agricultural Limestone.  Replace the entire section with the following:  The Department will measure the quantity of agricultural limestone in tons.
Revision: Subsection: Revision: Subsection:	Delete the second paragraph.  212.04.04 Agricultural Limestone.  Replace the entire section with the following:  The Department will measure the quantity of agricultural limestone in tons.  212.04.05 Fertilizer.
Revision: Subsection: Revision: Subsection:	Delete the second paragraph.  212.04.04 Agricultural Limestone.  Replace the entire section with the following: The Department will measure the quantity of agricultural limestone in tons.  212.04.05 Fertilizer.  Replace the entire section with the following:
Revision: Subsection: Revision: Subsection:	Delete the second paragraph.  212.04.04 Agricultural Limestone.  Replace the entire section with the following: The Department will measure the quantity of agricultural limestone in tons.  212.04.05 Fertilizer.  Replace the entire section with the following: The Department will measure fertilizer used in the seeding or sodding operations for payment.
Revision: Subsection: Revision: Subsection: Revision:	Delete the second paragraph.  212.04.04 Agricultural Limestone.  Replace the entire section with the following: The Department will measure the quantity of agricultural limestone in tons.  212.04.05 Fertilizer.  Replace the entire section with the following: The Department will measure fertilizer used in the seeding or sodding operations for payment. The Department will measure the quantity by tons.
Revision: Subsection: Revision: Subsection: Revision:	Delete the second paragraph.  212.04.04 Agricultural Limestone. Replace the entire section with the following: The Department will measure the quantity of agricultural limestone in tons.  212.04.05 Fertilizer. Replace the entire section with the following: The Department will measure fertilizer used in the seeding or sodding operations for payment. The Department will measure the quantity by tons.  212.05 PAYMENT.
Revision: Subsection: Revision: Subsection: Revision:	Delete the second paragraph.  212.04.04 Agricultural Limestone. Replace the entire section with the following: The Department will measure the quantity of agricultural limestone in tons.  212.04.05 Fertilizer. Replace the entire section with the following: The Department will measure fertilizer used in the seeding or sodding operations for payment. The Department will measure the quantity by tons.  212.05 PAYMENT. Delete the following item code:
Revision: Subsection: Revision: Subsection: Revision:	Delete the second paragraph.  212.04.04 Agricultural Limestone.  Replace the entire section with the following: The Department will measure the quantity of agricultural limestone in tons.  212.04.05 Fertilizer.  Replace the entire section with the following: The Department will measure fertilizer used in the seeding or sodding operations for payment. The Department will measure the quantity by tons.  212.05 PAYMENT.  Delete the following item code:  Code Pay Item Pay Unit
Revision: Subsection: Revision: Subsection: Revision:	Delete the second paragraph.  212.04.04 Agricultural Limestone.  Replace the entire section with the following: The Department will measure the quantity of agricultural limestone in tons.  212.04.05 Fertilizer.  Replace the entire section with the following: The Department will measure fertilizer used in the seeding or sodding operations for payment. The Department will measure the quantity by tons.  212.05 PAYMENT.  Delete the following item code:  Code Pay Item Pay Unit  05966 Topdressing Fertilizer Ton
Revision: Subsection: Revision: Subsection: Revision: Subsection: Revision:	Delete the second paragraph.  212.04.04 Agricultural Limestone.  Replace the entire section with the following: The Department will measure the quantity of agricultural limestone in tons.  212.04.05 Fertilizer.  Replace the entire section with the following: The Department will measure fertilizer used in the seeding or sodding operations for payment. The Department will measure the quantity by tons.  212.05 PAYMENT.  Delete the following item code:  Code Pay Item Pay Unit  05966 Topdressing Fertilizer Ton  212.05 PAYMENT.
Revision: Subsection: Revision: Subsection: Revision: Subsection: Revision:	Delete the second paragraph.  212.04.04 Agricultural Limestone. Replace the entire section with the following: The Department will measure the quantity of agricultural limestone in tons.  212.04.05 Fertilizer. Replace the entire section with the following: The Department will measure fertilizer used in the seeding or sodding operations for payment. The Department will measure the quantity by tons.  212.05 PAYMENT.  Delete the following item code: Code Pay Item Pay Unit 05966 Topdressing Fertilizer Ton  212.05 PAYMENT. Add the following pay items:
Revision: Subsection: Revision: Subsection: Revision: Subsection: Revision:	Delete the second paragraph.  212.04.04 Agricultural Limestone. Replace the entire section with the following: The Department will measure the quantity of agricultural limestone in tons.  212.04.05 Fertilizer. Replace the entire section with the following: The Department will measure fertilizer used in the seeding or sodding operations for payment. The Department will measure the quantity by tons.  212.05 PAYMENT.  Delete the following item code:  Code Pay Item Pay Unit  05966 Topdressing Fertilizer Ton  212.05 PAYMENT.  Add the following pay items: Code Pay Item Pay Unit

<b>Subsection:</b>	213.03.02 Progress Requirements.
Revision:	Replace the last sentence of the third paragraph with the following:
ite vision.	Additionally, the Department will apply a penalty equal to the liquidated damages when all
	aspects of the work are not coordinated in an acceptable manner within 7 calendar days after
	written notification.
<b>Subsection:</b>	213.03.05 Temporary Control Measures.
Part:	E) Temporary Seeding and Protection.
Revision:	Delete the second sentence of the first paragraph.
<b>Subsection:</b>	304.02.01 Physical Properties.
Table:	Required Geogrid Properties
Revision:	Replace all references to Test Method "GRI-GG2-87" with ASTM D 7737.
<b>Subsection:</b>	402.03.02 Contractor Quality Control and Department Acceptance.
Part:	B) Sampling.
<b>Revision:</b>	Replace the second sentence with the following:
	The Department will determine when to obtain the quality control samples using the random-
	number feature of the mix design submittal and approval spreadsheet. The Department will
	randomly determine when to obtain the verification samples required in Subsections 402.03.03
	and 402.03.04 using the Asphalt Mixture Sample Random Tonnage Generator.
	402.03.02 Contractor Quality Control and Department Acceptance.
Part:	D) Testing Responsibilities.
Number:	3) VMA.
Revision:	Add the following paragraph below Number 3) VMA:
	Retain the AV/VMA specimens and one additional corresponding G <sub>mm</sub> sample for 5 working
	days for mixture verification testing by the Department. For Specialty Mixtures, retain a
	mixture sample for 5 working days for mixture verification testing by the Department. When
	the Department's test results do not verify that the Contractor's quality control test results are
	within the acceptable tolerances according to Subsection 402.03.03, retain the samples and
	specimens from the affected sublot(s) for the duration of the project.
	402.03.02 Contractor Quality Control and Department Acceptance.
Part:	D) Testing Responsibilities.
Number:	4) Density.
<b>Revision:</b>	Replace the second sentence of the Option A paragraph with the following:
G 1	Perform coring by the end of the following work day.
Subsection:	402.03.02 Contractor Quality Control and Department Acceptance.  D) Testing Responsibilities.
Part:	5) Gradation.
Number: Revision:	Delete the second paragraph.
Subsection:	402.03.02 Contractor Quality Control and Department Acceptance.
Part:	H) Unsatisfactory Work.
Number:	1) Based on Lab Data.
Revision:	Replace the second paragraph with the following:
ACVISIOII.	When the Engineer determines that safety concerns or other considerations prohibit an
	immediate shutdown, continue work and the Department will make an evaluation of
	acceptability according to Subsection 402.03.05.
L	

Contract ID: 142149 Page 56 of 96

<b>Subsection:</b>	402.03.03 Verification.
Revision:	Replace the first paragraph with the following:
	402.03.03 Mixture Verification. For volumetric properties, the Department will perform a minimum of one verification test for AC, AV, and VMA according to the corresponding procedures as given in Subsection 402.03.02. The Department will randomly determine when to obtain the verification sample using the Asphalt Mixture Sample Random Tonnage Generator. For specialty mixtures, the Department will perform one AC and one gradation determination per lot according to the corresponding procedures as given in Subsection 402.03.02. However, Department personnel will not perform AC determinations according to KM 64-405. The Contractor will obtain a quality control sample at the same time the Department obtains the mixture verification sample and perform testing according to the procedures given in Subsection 402.03.02. If the Contractor's quality control sample is verified by the Department's test results within the tolerances provided below, the Contractor's sample will serve as the quality control sample for the affected sublot. The Department may perform the mixture verification test on the
G 1 4	Contractor's equipment or on the Department's equipment.
Subsection: Part:	402.03.03 Verification.  A) Evaluation of Sublot(s) Verified by Department.
Revision:	Replace the third sentence of the second paragraph with the following:
Revision.	When the paired <i>t</i> -test indicates that the Contractor's data and Department's data are possibly not from the same population, the Department will investigate the cause for the difference according to Subsection 402.03.05 and implement corrective measures as the Engineer deems appropriate.
<b>Subsection:</b>	402.03.03 Verification.
Part:	B) Evaluation of Sublots Not Verified by Department.
Revision:	Replace the third sentence of the first paragraph with the following: When differences between test results are not within the tolerances listed below, the Department will resolve the discrepancy according to Subsection 402.03.05.
<b>Subsection:</b>	402.03.03 Verification.
Part:	B) Evaluation of Sublots Not Verified by Department.
Revision:	Replace the third sentence of the second paragraph with the following: When the $F$ -test or $t$ -test indicates that the Contractor's data and Department's data are possibly not from the same population, the Department will investigate the cause for the difference according to Subsection 402.03.05 and implement corrective measures as the Engineer deems appropriate.
<b>Subsection:</b>	402.03.03 Verification.
Part:	C) Test Data Patterns.
Revision:	Replace the second sentence with the following: When patterns indicate substantial differences between the verified and non-verified sublots, the Department will perform further comparative testing according to subsection 402.03.05.

Contract ID: 142149 Page 57 of 96

<b>Subsection:</b>	402.03 CONSTRUCTION.
Revision:	Add the following subsection: <b>402.03.04 Testing Equipment and Technician Verification.</b> For mixtures with a minimum quantity of 20,000 tons and for every 20,000 tons thereafter, the Department will obtain an additional verification sample at random using the Asphalt Mixture Sample Random Tonnage Generator in order to verify the integrity of the Contractor's and Department's laboratory testing equipment and technicians. The Department will obtain a mixture sample of at least 150 lb at the asphalt mixing plant according to KM 64-425 and split it according to AASHTO R 47. The Department will retain one split portion of the sample and provide the other portion to the Contractor. At a later time convenient to both parties, the Department and Contractor will simultaneously reheat the sample to the specified compaction temperature and test the mixture for AV and VMA using separate laboratory equipment according to the corresponding procedures given in Subsection 402.03.02. The Department will evaluate the differences in test results between the two laboratories. When the difference between the results for AV or VMA is not within ± 2.0 percent, the Department will investigate and resolve the discrepancy according to Subsection 402.03.05.
<b>Subsection:</b>	402.03.04 Dispute Resolution.
<b>Revision:</b>	Change the subsection number to 402.03.05.
<b>Subsection:</b>	402.05 PAYMENT.
Part:	Lot Pay Adjustment Schedule Compaction Option A Base and Binder Mixtures
Table:	AC
<b>Revision:</b>	Replace the Deviation from JMF(%) that corresponds to a Pay Value of 0.95 to ±0.6.
<b>Subsection:</b>	403.02.10 Material Transfer Vehicle (MTV).
<b>Revision:</b>	Replace the first sentence with the following:
	In addition to the equipment specified above, provide a MTV with the following minimum
	characteristics:
<b>Subsection:</b>	412.02.09 Material Transfer Vehicle (MTV).
<b>Revision:</b>	Replace the paragraph with the following:
	Provide and utilize a MTV with the minimum characteristics outlined in section 403.02.10.
<b>Subsection:</b>	412.03.07 Placement and Compaction.
<b>Revision:</b>	Replace the first paragraph with the following:
	Use a MTV when placing SMA mixture in the driving lanes. The MTV is not required on ramps
	and/or shoulders unless specified in the contract. When the Engineer determines the use of the
	MTV is not practical for a portion of the project, the Engineer may waive its requirement for
	that portion of pavement by a letter documenting the waiver.
<b>Subsection:</b>	412.04 MEASUREMENT.
<b>Revision:</b>	Add the following subsection:
	412.04.03. Material Transfer Vehicle (MTV). The Department will not measure the MTV for
	payment and will consider its use incidental to the asphalt mixture.
	1 <u>.</u>

#### Contract ID: 142149 Page 58 of 96

<b>Subsection:</b>	501.03.19 Surface Tolerances and Testing Surface.
Part:	B) Ride Quality.
Revision:	Add the following to the end of the first paragraph:
Revision.	The Department will specify if the ride quality requirements are Category A or Category B when
	ride quality is specified in the Contract. Category B ride quality requirements shall apply when
	the Department fails to classify which ride quality requirement will apply to the Contract.
<b>Subsection:</b>	603.03.06 Cofferdams.
<b>Revision:</b>	Replace the seventh sentence of paragraph one with the following:
	Submit drawings that are stamped by a Professional Engineer licensed in the Commonwealth of
	Kentucky.
<b>Subsection:</b>	605.03.04 Tack Welding.
<b>Revision:</b>	Insert the subsection and the following:
	605.03.04 Tack Welding. The Department does not allow tack welding.
<b>Subsection:</b>	606.03.17 Special Requirements for Latex Concrete Overlays.
Part:	A) Existing Bridges and New Structures.
Number:	1) Prewetting and Grout-Bond Coat.
<b>Revision:</b>	Add the following sentence to the last paragraph: Do not apply a grout-bond coat on bridge
	decks prepared by hydrodemolition.
<b>Subsection:</b>	609.03 Construction.
<b>Revision:</b>	Replace Subsection 609.03.01 with the following:
	609.03.01 A) Swinging the Spans. Before placing concrete slabs on steel spans or precast
	concrete release the temporary erection supports under the bridge and swing the span free on its
	supports.
	609.03.01 B) Lift Loops. Cut all lift loops flush with the top of the precast beam once the beam
	is placed in the final location and prior to placing steel reinforcement. At locations where lift
	loops are cut, paint the top of the beam with galvanized or epoxy paint.
<b>Subsection:</b>	611.03.02 Precast Unit Construction.
Revision:	Replace the first sentence of the subsection with the following:
	Construct units according to ASTM C1577, replacing Table 1 (Design Requirements for
	Precast Concrete Box Sections Under Earth, Dead and HL-93 Live Load Conditions) with
	<b>KY Table 1 (Precast Culvert KYHL-93 Design Table)</b> , and Section 605 with the following
	exceptions and additions:
<b>Subsection:</b>	613.03.01 Design.
Number:	2)
Revision:	Replace "AASHTO Standard Specifications for Highway Bridges" with "AASHTO LRFD
	Bridge Design Specifications"
<b>Subsection:</b>	615.06.02
<b>Revision:</b>	Add the following sentence to the end of the subsection.
	The ends of units shall be normal to walls and centerline except exposed edges shall be beveled
G 1 ···	34 inch.
<b>Subsection:</b>	615.06.03 Placement of Reinforcement in Precast 3-Sided Units.
<b>Revision:</b>	Replace the reference of 6.6 in the section to 615.06.06.

<b>Subsection:</b>	615.06.04 Placement of Reinforcement for Precast Endwalls.
Revision:	Replace the reference of 6.7 in the section to 615.06.07.
<b>Subsection:</b>	615.06.06 Laps, Welds, and Spacing for Precast 3-Sided Units.
<b>Revision:</b>	Replace the subsection with the following:
	Tension splices in the circumferential reinforcement shall be made by lapping. Laps may not be
	tack welded together for assembly purposes. For smooth welded wire fabric, the overlap shall
	meet the requirements of AASHTO 2012 Bridge Design Guide Section 5.11.2.5.2 and
	AASHTO 2012 Bridge Design Guide Section 5.11.6.3. For deformed welded wire fabric, the
	overlap shall meet the requirements of AASHTO 2012 Bridge Design Guide Section 5.11.2.5.1
	and AASHTO 2012 Bridge Design Guide Section 5.11.6.2. The overlap of welded wire fabric
	shall be measured between the outer most longitudinal wires of each fabric sheet. For deformed
	billet-steel bars, the overlap shall meet the requirements of AASHTO 2012 Bridge Design Guide
	Section 5.11.2.1. For splices other than tension splices, the overlap shall be a minimum of 12"
	for welded wire fabric or deformed billet-steel bars. The spacing center to center of the
	circumferential wires in a wire fabric sheet shall be no less than 2 inches and no more than 4
	inches. The spacing center to center of the longitudinal wires shall not be more than 8 inches.
	The spacing center to center of the longitudinal distribution steel for either line of reinforcing in
	the top slab shall be not more than 16 inches.
	1
<b>Subsection:</b>	615.06.07 Laps, Welds, and Spacing for Precast Endwalls.
Revision:	Replace the subsection with the following:
	Splices in the reinforcement shall be made by lapping. Laps may not be tack welded together
	for assembly purposes. For smooth welded wire fabric, the overlap shall meet the requirements
	of AASHTO 2012 Bridge Design Guide Section 5.11.2.5.2 and AASHTO 2012 Bridge Design
	Guide Section 5.11.6.3. For deformed welded wire fabric, the overlap shall meet the
	requirements of AASHTO 2012 Bridge Design Guide Section 5.11.2.5.1 and AASHTO 2012
	Bridge Design Guide Section 5.11.6.2. For deformed billet-steel bars, the overlap shall meet the
	requirements of AASHTO 2012 Bridge Design Guide Section 5.11.2.1. The spacing center-to-
	center of the wire fabric sheet shall not be less than 2 inches or more than 8 inches.
<b>Subsection:</b>	615.08.01 Type of Test Specimen.
Revision:	Replace the subsection with the following:
	Start-up slump, air content, unit weight, and temperature tests will be performed each day on the
	first batch of concrete. Acceptable start-up results are required for production of the first unit.
	After the first unit has been established, random acceptance testing is performed daily for each
	50 yd <sup>3</sup> (or fraction thereof). In addition to the slump, air content, unit weight, and temperature
	tests, a minimum of one set of cylinders shall be required each time plastic property testing is
	performed.
<b>Subsection:</b>	615.08.02 Compression Testing.
Revision:	Delete the second sentence.
<b>Subsection:</b>	615.08.04 Acceptability of Core Tests.
	Delete the entire subsection.
<u> </u>	

<b>Subsection:</b>	615.12 Inspec	tion.							
Revision:	Add the following sentences to the end of the subsection: Units will arrive at jobsite with the "Kentucky Oval" stamped on the unit which is an indication of acceptable inspection at the production facility. Units shall be inspected upon arrival for any evidence of damage resulting from transport to the jobsite.								
<b>Subsection:</b>	716.02.02 Paint.								
Revision:	Replace sentence with the following: Conform to Section 821.								
<b>Subsection:</b>	716.03 CONSTRUCTION.								
Revision:	Replace bullet 5) with the following: 5) AASHTO Standard Specifications for Structural Supports for Highway Signs, Luminaires, and Traffic Signals, 2013-6th Edition with current interims,								
<b>Subsection:</b>	716.03.02 Lig	hting Stand	ard Inst	tallation.					
Revision:	Replace the se	cond sente	nce witl	h the follo	owing:				
	Regardless of	the station	and offs	set noted,	locate a	ll poles/b	ases bel	nind the g	guardrail a minimum
	of four feet fro	om the fron	face of	f the guar	drail to	he front	face of t	he pole b	ase.
<b>Subsection:</b>	716.03.02 Lighting Standard Installation.								
Part:	A) Conventional Installation.								
Revision:	Replace the third sentence with the following: Orient the transformer base so the door is								
	positioned on the side away from on-coming traffic.								
Subsection:	716.03.02 Lighting Standard Installation.								
Part:	A) Conventional Installation.								
Number:	1) Breakaway Installation and Requirements.								
Revision:	Replace the first sentence with the following: For breakaway supports, conform to Section 12 of								
	the AASHTO Standard Specifications for Structural Supports for Highway Signs, Luminaires,								
	and Traffic Signals, 2013-6th Edition with current interims.								
<b>Subsection:</b>	716.03.02 Lig	hting Stand	ard Inst	tallation.					
Part:	B) High Mast Installation								
Revision:	Replace the first sentence with the following: Install each high mast pole as noted on plans.								
<b>Subsection:</b>	716.03.02 Lighting Standard Installation.								
Part:	B) High Mast Installation								
Number:	2) Concrete Base Installation								
Revision:	Modification of Chart and succeeding paragraphs within this section:								
	Drille	d Shaft Dep							
	3:1 Ground 2:1 Ground 1.5:1 Ground								
	Level Ground Slope Slope Slope (2)								
	Soil 17 f		Soil 19 ft	Rock 7 ft	Soil 20 ft	Rock 7 ft	Soil (1)	Rock 7 ft	
		l Requireme		/ 11	2011	, 11		/ It	J
		/ertical Bars		Ties	or Spiral				
	Size			1103	Spacir				
		Tota	1	Size	Pite				
	#10	16		#4	12 in	ch			

Contract ID: 142149 Page 61 of 96

#### Supplemental Specifications to the Standard Specifications for Road and Bridge Construction, 2012 Edition Effective with the January 24, 2014 Letting

- (1): Shaft length is 22' for cohesive soil only. For cohesionless soil, contact geotechnical branch for design.
- (2): Do not construct high mast drilled shafts on ground slopes steeper than 1.5:1 without the approval of the Division of Traffic.

If rock is encountered during drilling operations and confirmed by the engineer to be of sound quality, the shaft is only required to be further advanced into the rock by the length of rock socket shown in the table. The total length of the shaft need not be longer than that of soil alone. Both longitudinal rebar length and number of ties or spiral length shall be adjusted accordingly.

If a shorter depth is desired for the drilled shaft, the contractor shall provide, for the state's review and approval, a detailed column design with individual site specific soil and rock analysis performed and approved by a Professional Engineer licensed in the Commonwealth of Kentucky.

Spiral reinforcement may be substituted for ties. If spiral reinforcement is used, one and one-half closed coils shall be provided at the ends of each spiral unit. Subsurface conditions consisting of very soft clay or very loose saturated sand could result in soil parameters weaker than those assumed. Engineer shall consult with the geotechnical branch if such conditions are encountered.

The bottom of the drilled hole shall be firm and thoroughly cleaned so no loose or compressible materials are present at the time of the concrete placement. If the drilled hole contains standing water, the concrete shall be placed using a tremie to displace water. Continuous concrete flow will be required to insure full displacement of any water.

The reinforcement and anchor bolts shall be adequately supported in the proper positions so no movement occurs during concrete placement. Welding of anchor bolts to the reinforcing cage is unacceptable, templates shall be used.

Exposed portions of the foundation shall be formed to create a smooth finished surface. All forming shall be removed upon completion of foundation construction.

**Subsection:** 

716.03.03 Trenching.

Part:

A) Trenching of Conduit for Highmast Ducted Cables.

**Revision:** 

Add the following after the first sentence: If depths greater than 24 inches are necessary, obtain the Engineer's approval and maintain the required conduit depths coming into the junction boxes. No payment for additional junction boxes for greater depths will be allowed.

**Subsection:** 

716.03.03 Trenching.

Part:

B) Trenching of Conduit for Non-Highmast Cables.

**Revision:** 

Add the following after the second sentence: If depths greater than 24 inches are necessary for either situation listed previously, obtain the Engineer's approval and maintain the required conduit depths coming into the junction boxes. No payment for additional junction boxes for greater depths will be allowed.

**Subsection:** 

716.03.10 Junction Boxes.

**Revision:** 

Replace subsection title with the following: Electrical Junction Box.

Contract ID: 142149 Page 62 of 96

<b>Subsection:</b>	716.04.07 Pole with Secondary Control Equipment.
Revision:	Replace the paragraph with the following:
ite vision.	The Department will measure the quantity as each individual unit furnished and installed. The
	Department will not measure mounting the cabinet to the pole, backfilling, restoration, any
	necessary hardware to anchor pole, or electrical inspection fees, and will consider them
	incidental to this item of work. The Department will also not measure furnishing and installing
	electrical service conductors, specified conduits, meter base, transformer, service panel, fused
	cutout, fuses, lighting arrestors, photoelectrical control, circuit breaker, contactor, manual
	switch, ground rods, and ground wires and will consider them incidental to this item of work.
<b>Subsection:</b>	716.04.08 Lighting Control Equipment.
Revision:	Replace the paragraph with the following:
110 ( 151011)	The Department will measure the quantity as each individual unit furnished and installed. The
	Department will not measure constructing the concrete base, excavation, backfilling, restoration,
	any necessary anchors, or electrical inspection fees, and will consider them incidental to this
	item of work. The Department will also not measure furnishing and installing electrical service
	conductors, specified conduits, meter base, transformer, service panel, fused cutout, fuses,
	lighting arrestors, photoelectrical control, circuit breakers, contactor, manual switch, ground
	rods, and ground wires and will consider them incidental to this item of work.
<b>Subsection:</b>	716.04.09 Luminaire.
<b>Revision:</b>	Replace the first sentence with the following:
	The Department will measure the quantity as each individual unit furnished and installed.
<b>Subsection:</b>	716.04.10 Fused Connector Kits.
Revision:	Replace the first sentence with the following:
	The Department will measure the quantity as each individual unit furnished and installed.
<b>Subsection:</b>	716.04.13 Junction Box.
Revision:	Replace the subsection title with the following: Electrical Junction Box Type Various.
Subsection:	716.04.13 Junction Box.
Part:	A) Junction Electrical.
<b>Revision:</b>	Rename A) Junction Electrical to the following: A) Electrical Junction Box.
<b>Subsection:</b>	716.04.14 Trenching and Backfilling.
Revision:	Replace the second sentence with the following:
	The Department will not measure excavation, backfilling, underground utility warning tape (if
	required), the restoration of disturbed areas to original condition, and will consider them
	incidental to this item of work.
Subsection:	716.04.18 Remove Lighting.
Revision:	Replace the paragraph with the following:
	The Department will measure the quantity as a lump sum for the removal of lighting equipment.
	The Department will not measure the disposal of all equipment and materials off the project by
	the contractor. The Department also will not measure the transportation of the materials and
	will consider them incidental to this item of work.
	will consider them incidental to this item of work.

Revision: 716.04.20 Bore and Jack Conduit.  Replace the paragraph with the following: The Department will measure the feet. This item shall include all work necessary for boring and installing construction methods shall be in accordance with Section	• •						
feet. This item shall include all work necessary for boring and installing co	• •						
l							
	existing roadway. Construction methods shall be in accordance with Sections 706.03.02,						
	paragraphs 1, 2, and 4.						
Subsection: 716.05 PAYMENT.							
	Replace items 04810-04811, 20391NS835 and, 20392NS835 under <u>Code</u> , <u>Pay Item</u> , and <u>Pay</u>						
	Unit with the following:						
Code Pay Item Pay Unit							
04810 Electrical Junction Box Each							
04811 Electrical Junction Box Type B Each							
20391NS835 Electrical Junction Box Type A Each							
20392NS835 Electrical Junction Box Type C Each							
Subsection: 723.03 CONSTRUCTION.							
<b>Revision:</b> Replace bullet 5) with the following: 5) AASHTO Standard Specifications	s for Structural						
Supports for Highway Signs, Luminaires, and Traffic Signals, 2013-6th Edi	tion with current						
interims,							
Subsection: 723.02.02 Paint.							
<b>Revision:</b> Replace sentence with the following: Conform to Section 821.							
<b>Subsection:</b> 723.03.02 Poles and Bases Installation.							
<b>Revision:</b> Replace the first sentence with the following:	Replace the first sentence with the following:						
Regardless of the station and offset noted, locate all poles/bases behind the	Regardless of the station and offset noted, locate all poles/bases behind the guardrail a minimum						
<u> </u>	of four feet from the front face of the guardrail to the front face of the pole base.						
<b>Subsection:</b>   723.03.02 Poles and Bases Installation.							
Part: A) Steel Strain and Mastarm Poles Installation							
<b>Revision:</b> Replace the second paragraph with the following: For concrete base installa							
1	716.03.02, B), 2), Paragraphs 2-7. Drilled shaft depth shall be based on the soil conditions						
encountered during drilling and slope condition at the site. Refer to the des	ign chart below:						
<b>Subsection:</b> 723.03.02 Poles and Bases Installation.							
Part: B) Pedestal or Pedestal Post Installation.							
1	Replace the fourth sentence of the paragraph with the following: For breakaway supports,						
conform to Section 12 of the AASHTO Standard Specifications for Structur	* *						
Highway Signs, Luminaires, and Traffic Signals, 2013-6th Edition with cur	rent interims.						
Subsection: 723.03.03 Trenching.							
Part: A) Under Roadway.							
<b>Revision:</b> Add the following after the second sentence: If depths greater than 24 inche	~						
obtain the Engineer's approval and maintain ether required conduit depths c	=						
junction boxes. No payment for additional junction boxes for greater depth	s will be allowed.						
Subsection: 723.03.11 Wiring Installation.							
<b>Revision:</b> Add the following sentence between the fifth and sixth sentences: Provide a	n extra two feet of						
loop wire and lead-in past the installed conduit in poles, pedestals, and junc							

<b>Subsection:</b>	723.03.12 Loop Installation.			
<b>Revision:</b>	Replace the fifth sentence with the following: Provide an extra two feet of loop wire and lead-in			
	past the installed conduit in poles, pedestals, and junction boxes.			
<b>Subsection:</b>	723.04.02 Junction Box.			
<b>Revision:</b>	Replace subsection title with the following: Electrical Junction Box Type.			
<b>Subsection:</b>	723.04.03 Trenching and Backfilling.			
<b>Revision:</b>	Replace the second sentence with the following: The Department will not measure excavation,			
	backfilling, underground utility warning tape (if required), the restoration of disturbed areas to			
	original condition, and will consider them incidental to this item of work.			
<b>Subsection:</b>	723.04.10 Signal Pedestal.			
<b>Revision:</b>	Replace the second sentence with the following: The Department will not measure excavation,			
	concrete, reinforcing steel, specified conduits, fittings, ground rod, ground wire, backfilling,			
	restoring disturbed areas, or other necessary hardware and will consider them incidental to this			
	item of work.			
<b>Subsection:</b>	723.04.15 Loop Saw Slot and Fill.			
Revision:	Replace the second sentence with the following: The Department will not measure sawing,			
	cleaning and filling induction loop saw slot, loop sealant, backer rod, and grout and will			
	consider them incidental to this item of work.			
<b>Subsection:</b>	723.04.16 Pedestrian Detector.			
Revision:	Replace the paragraph with the following: The Department will measure the quantity as each			
	individual unit furnished, installed and connected to pole/pedestal. The Department will not			
	measure installing R10-3e (with arrow) sign, furnishing and installing mounting hardware for			
	sign and will consider them incidental to this item of work.			
<b>Subsection:</b>	723.04.18 Signal Controller- Type 170.			
Revision:	Replace the second sentence with the following: The Department will not measure constructing			
	the concrete base or mounting the cabinet to the pole, connecting the signal and detectors,			
	excavation, backfilling, restoration, any necessary pole mounting hardware, electric service, or			
	electrical inspection fees and will consider them incidental to this item of work. The			
	Department will also not measure furnishing and connecting the induction of loop amplifiers,			
	pedestrian isolators, load switches, model 400 modem card; furnishing and installing electrical			
	service conductors, specified conduits, anchors, meter base, fused cutout, fuses, ground rods,			
	ground wires and will consider them incidental to this item of work.			
<b>Subsection:</b>	723.04.20 Install Signal Controller - Type 170.			
Revision:	Replace the paragraph with the following: The Department will measure the quantity as each			
	individual unit installed. The Department will not measure constructing the concrete base or			
	mounting the cabinet to the pole, connecting the signal and detectors, and excavation,			
	backfilling, restoration, any necessary pole mounting hardware, electric service, or electrical			
	inspection fees and will consider them incidental to this item of work. The Department will also			
	not measure connecting the induction loop amplifiers, pedestrian, isolators, load switches,			
	model 400 modem card; furnishing and installing electrical service conductors, specified			
	conduits, anchors, meter base, fused cutout, fuses, ground rods, ground wires and will consider			
	them incidental to this item of work.			

<b>Subsection:</b>	723.04.22 Remove Signal Equipment.		
Revision:	Replace the paragraph with the following: The Department will measure the quantity as a sum removal of signal equipment. The Department will not measure the return of control		
	equipment and signal heads to the Department of Highways as directed by the District Traffic		
	Engineer. The Department also will not measure the transportation of materials of the disposal		
	of all other equipment and materials off the project by the contractor and will consider them		
	incidental to this item of work.		
Subsection:	723.04.28 Install Pedestrian Detector Audible.		
Revision:	Replace the second sentence with the following: The Department will not measure installing		
	sign R10-3e (with arrow) and will consider it incidental to this item of work.		
<b>Subsection:</b>	723.04.29 Audible Pedestrian Detector.		
Revision:	Replace the second sentence with the following: The Department will not measure furnishing		
	and installing the sign R10-3e (with arrow) and will consider it incidental to this item of work.		
<b>Subsection:</b>	723.04.30 Bore and Jack Conduit.		
Revision:	Replace the paragraph with the following: The Department will measure the quantity in linear		
	feet. This item shall include all work necessary for boring and installing conduit under an		
	existing roadway. Construction methods shall be in accordance with Sections 706.03.02,		
	paragraphs 1, 2, and 4.		
Subsection:	723.04.31 Install Pedestrian Detector.		
Revision:	Replace the paragraph with the following: The Department will measure the quantity as each		
	individual unit installed and connected to pole/pedestal. The Department will not measure		
	installing sign R 10-3e (with arrow) and will consider it incidental to this item of work.		
Subsection:	723.04.32 Install Mast Arm Pole.		
Revision:	Replace the second sentence with the following: The Department will not measure arms, signal		
	mounting brackets, anchor bolts, or any other necessary hardware and will consider them		
	incidental to this item of work.		
<b>Subsection:</b>	723.04.33 Pedestal Post.		
Revision:	Replace the second sentence with the following: The Department will not measure excavation,		
	concrete, reinforcing steel, anchor bolts, conduit, fittings, ground rod, ground wire, backfilling,		
	restoration, or any other necessary hardware and will consider them incidental to this item of		
Chaaatia	Work.		
Subsection:	723.04.36 Traffic Signal Pole Base.		
Revision:	Replace the second sentence with the following: The Department will not measure excavation,		
	reinforcing steel, anchor bolts, specified conduits, ground rods, ground wires, backfilling, or restoration and will consider them incidental to this item of work.		
Subsection:	723.04.37 Install Signal Pedestal.		
Revision:	Replace the second sentence with the following: The Department will not measure excavation,		
Kevisiuii:	concrete, reinforcing steel, anchor bolts, specified conduits, fittings, ground rod, ground wire,		
	backfilling, restoration, or any other necessary hardware and will consider them incidental to		
	this item of work.		
	juins item of work.		

<b>Subsection:</b>	723.04.38 Install Pedestal Post.					
Revision:	Replace the second sentence with the following: The Department will not measure excavation,					
	concrete, reinforcing steel, anchor bolts, specified conduits, fittings, ground rod, ground wire,					
	backfilling, restoration, or any other necessary hardware and will consider them incidental to					
	this item of work.					
<b>Subsection:</b>	723.05 PAYMENT.					
<b>Revision:</b>	Replace items 04810-04811, 20391NS835 and, 20392NS835 under <u>Code</u> , <u>Pay Item</u> , and <u>Pay</u>					
	Unit with the following:					
	<u>Code</u> <u>Pay Item</u> <u>Pay Unit</u>					
	04810 Electrical Junction Box Each					
	04811 Electrical Junction Box Type B Each					
	20391NS835 Electrical Junction Box Type A Each					
	20392NS835 Electrical Junction Box Type C Each					
<b>Subsection:</b>	813.04 Gray Iron Castings.					
<b>Revision:</b>	Replace the reference to "AASHTO M105" with "ASTM A48".					
<b>Subsection:</b>	813.09.02 High Strength Steel Bolts, Nuts, and Washers.					
Number:	A) Bolts.					
Revision:	Delete first paragraph and "Hardness Number" Table. Replace with the following:					
	A) Bolts. Conform to ASTM A325 (AASHTO M164) or ASTM A490 (AASHTO 253) as					
	applicable.					
<b>Subsection:</b>	814.04.02 Timber Guardrail Posts.					
<b>Revision:</b>	Third paragraph, replace the reference to "AWPA C14" with "AWPA U1, Section B, Paragraph					
	4.1".					
<b>Subsection:</b>	814.04.02 Timber Guardrail Posts.					
Revision:	Replace the first sentence of the fourth paragraph with the following:					
	Use any of the species of wood for round or square posts covered under AWPA U1.					
<b>Subsection:</b>	814.04.02 Timber Guardrail Posts.					
Revision:	Fourth paragraph, replace the reference to "AWPA C2" with "AWPA U1, Section B, Paragraph					
	4.1".					
<b>Subsection:</b>	814.04.02 Timber Guardrail Posts.					
Revision:	Delete the second sentence of the fourth paragraph.					
<b>Subsection:</b>	816.07.02 Wood Posts and Braces.					
Revision:	First paragraph, replace the reference to "AWPA C5" with "AWPA U1, Section B, Paragraph					
	4.1".					
<b>Subsection:</b>	816.07.02 Wood Posts and Braces.					
Revision:	Delete the second sentence of the first paragraph.					
Subsection:	818.07 Preservative Treatment.					
Revision:	First paragraph, replace all references to "AWPA C14" with "AWPA U1, Section A".					

a .					
Subsection:	834.14 LIGHTING POLES.				
Revision:	Replace the first sentence with the following: Lighting pole design shall be in accordance with				
	loading and allowable stress requirements of the AASHTO Standard Specifications for				
	Structural Supports for Highway Signs, Luminaires, and Traffic Signals, 2013-6th Edition w				
	current interims.				
<b>Subsection:</b>	: 834.14.03 High Mast Poles.				
Revision:	*Remove the second and fourth sentence from the first paragraph.				
	*Replace the third paragraph with the following: Provide calculations and drawings that are				
	stamped by a Professional Engineer licensed in the Commonwealth of Kentucky.				
	*Replace paragraph six with the following: Provide a pole section that conforms to ASTM A				
	595 grade A with a minimum yield strength of 55 KSI or ASTM A 572 with a minimum yield				
	strength of 55 KSI. Use tubes that are round or 16 sided with a four inch corner radius, have a				
	constant linear taper of .144 in/ft and contain only one longitudinal seam weld. Circumferential				
	welded tube butt splices and laminated tubes are not permitted. Provide pole sections that are				
	telescopically slip fit assembled in the field to facilitate inspection of interior surface welds and				
	the protective coating. The minimum length of the telescopic slip splices shall be 1.5 times the				
	inside diameter of the exposed end of the female section. Use longitudinal seam welds as				
	commended in Section 5.15 of the AASHTO 2013 Specifications. The thickness of the				
	opening of the handhole shall not be less than the diameter of the bottom tube of the pole but				
	needs to be at least 15 inches. The handhole frame width shall be 0.4 times the diameter of the				
	bottom tube. Provide				
	products that are hot-dip galvanized to the requirements of either ASTM A123 (fabricated				
	products) or ASTM A 153 (hardware items).				
Subsection:	834.16 ANCHOR BOLTS.				
Revision:	Insert the following sentence at the beginning of the paragraph: The anchor bolt design shall				
TTC VISIOII.	follow the NCHRP Report 494 Section 2.4 and NCHRP 469 Appendix A Specifications.				
Subsection:	834.17.01 Conventional.				
Revision:	Add the following sentence after the second sentence: Provide a waterproof sticker mounted on				
TTC VISIOII.	the bottom of the housing that is legible from the ground and indicates the wattage of the fixture				
	by providing the fist to numbers of the wattage.				
Subsection:	834.21.01 Waterproof Enclosures.				
Revision:	*Add the following sentence in the second paragraph in the thirteenth sentence: Provide a				
TTO VIDIOII.	cabinet door with a louvered air vent, Filter-retaining brackets and an easy clean metal filter.				
	*Replace sentence sixteen with the following: Use a 120-volt fixture and utilize a compact				
	fluorescent or L.E.D. bulb (equivalent to 60 watt minimum).				
Subsection:	835.07 Traffic Poles.				
Revision:	Replace the first sentence of the first paragraph with the following: Pole diameter and wall				
Kevisioii:	thickness shall be calculated in accordance with the AASHTO Standard Specifications for				
	Structural Supports for Highway Signs, Luminaires, and Traffic Signals, 2013-6th Edition with				
	current interims.				

<b>Subsection:</b>	835.07 Traffic Poles.			
Revision:	*Replace the first sentence of the fourth paragraph with the following: Ensure transverse plats			
KC VISIOII.	have a thickness $\geq 2$ inches.			
	*Add the following sentence to the end of the fourth paragraph: The bottom pole diameter shall			
	not be less than 16.25 inches.			
Subsection:	835.07 Traffic Poles.			
Revision:	Replace the second sentence of the fifth paragraph with the following: For anchor bolt design,			
110 ( 151011)	pole forces shall be positioned in such a manner to maximize the force on any individual anchor			
	bolt regardless of the actual anchor bolt orientation with the pole.			
Subsection:	835.07 Traffic Poles.			
Revision:	Replace the first and second sentence of the sixth paragraph with the following:  The			
110 ( 151011)	pole handhole shall be 25 inches by 6.5 inches. The handhole cover shall be removable from the			
	handhole frame. On the frame side opposite the hinge, provide a mechanism on the handhole			
	cover/frame to place the Department's standard padlock as specified in Section 834.25. The			
	handhole frame shall have two stainless studs installed opposite the hinge to secure the handhole			
	cover to the frame which includes providing stainless steel wing nuts and washers. The			
	handhole cover shall be manufactured from 0.25 inch thick galvanized steel (ASTM 153) and			
	have a neoprene rubber gasket that is permanently secured to the handhole frame to insure			
	weather-tight protection. The hinge shall be manufactured from 7 gauge stainless steel to			
	provide adjustability to insure a weather-tight fit for the cover. The minimum clear distance			
	between the transverse plate and the bottom opening of the handhole shall not be less than the			
	diameter of the bottom tube but needs to be at least 12 inches.			
<b>Subsection:</b>	835.07 Traffic Poles.			
Revision:	*Replace the first sentence of the last paragraph with the following: Provide calculations and			
	drawings that are stamped by a Professional Engineer licensed in the Commonwealth of			
	Kentucky.			
	*Replace the third sentence of the last paragraph with the following: All tables referenced in			
	835.07 are found in the AASHTO Standard Specifications for Structural Supports for Highway			
	Signs, Luminaires, and Traffic Signals, 2013-6th Edition with current interims.			
<b>Subsection:</b>	835.07.01 Steel Strain Poles.			
<b>Revision:</b>	Replace the second sentence of the second paragraph with the following:			
	The detailed analysis shall be certified by a Professional Engineer licensed in the			
	Commonwealth of Kentucky.			
<b>Subsection:</b>	835.07.01 Steel Strain Poles.			
Revision:	Replace number 7. after the second paragraph with the following: 7. Fatigue calculations should			
	be shown for all fatigue related connections. Provide the corresponding detail, stress category			
	and example from table 11.9.3.1-1.			
<b>Subsection:</b>	835.07.02 Mast Arm Poles.			
Revision:	Replace the second sentence of the fourth paragraph with the following: The detailed analysis			
	shall be certified by a Professional Engineer licensed in the Commonwealth of Kentucky.			

<b>Subsection:</b>	835.07.02 Mast Arm Poles.			
<b>Revision:</b>	Replace number 7) after the fourth paragraph with the following: 7) Fatigue calculations should			
	be shown for all fatigue related connections. Provide the corresponding detail, stress category			
	and example from table 11.9.3.1-1.			
<b>Subsection:</b>	835.07.03 ANCHORS.			
<b>Revision:</b>	Add the following to the end of the paragraph: There shall be two steel templates (one can be			
	used for the headed part of the anchor bolt when designed in this manner) provided per pole.			
	Templates shall be contained within a 26.5 inch diameter. All templates shall be fully			
	galvanized (ASTM A 153).			
<b>Subsection:</b>	835.16.05 Optical Units.			
<b>Revision:</b>	Replace the 3rd paragraph with the following:			
	The list of certified products can be found on the following website: http://www.intertek.com.			
<b>Subsection:</b>	835.19.01 Pedestrian Detector Body.			
<b>Revision:</b>	Replace the first sentence with the following: Provide a four holed pole mounted aluminum			
	rectangular housing that is a compatible with the pedestrian detector.			

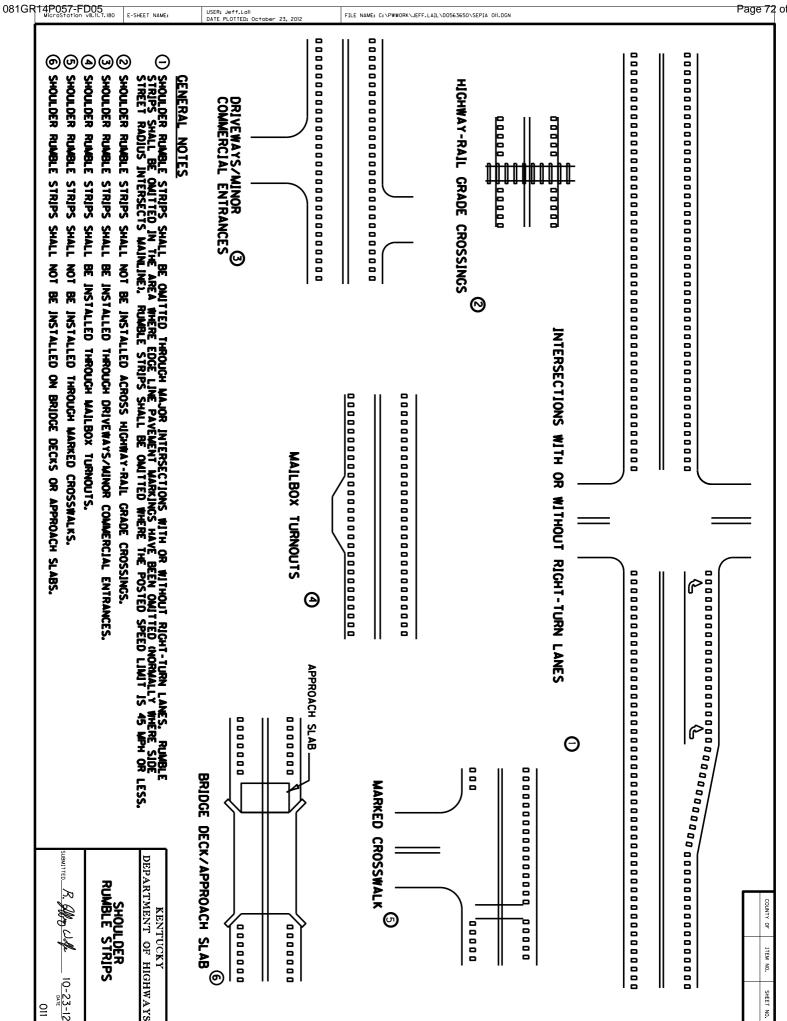
#### STANDARD DRAWINGS THAT APPLY

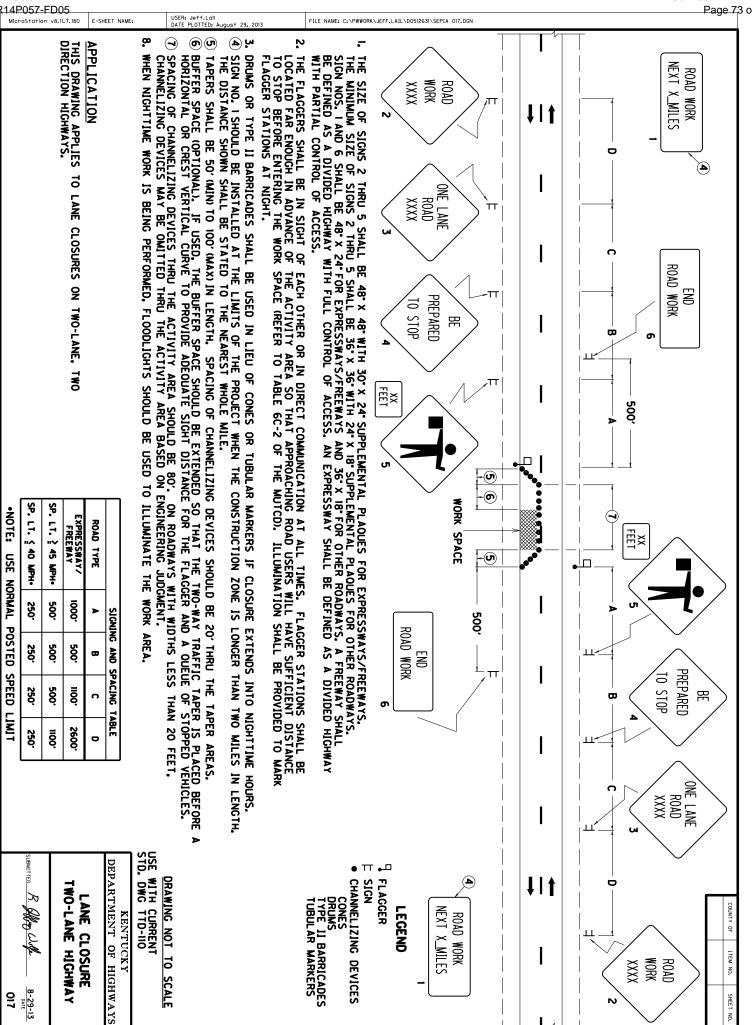
CURVE WIDENING AND SUPERELEVATION TRANSITIONS	RGS-001-06
SUPERELEVATION FOR MULTILANE PAVEMENTS	RGS-002-05
MISCELLANEOUS STANDARDS PART 1	RGX-001-05
APPROACHES, ENTRANCES, AND MAIL BOX TURNOUT	RPM-110-06
CENTERLINE RUMBLE STRIP 4 INCH STRIPING	TPM-155-01
LANE CLOSURE MULTI-LANE HIGHWAY CASE I	TTC-115-02
SHOULDER CLOSURE	TTC-135-01
POST SPLICING DETAIL	TTD-110-01
PAVEMENT CONDITION WARNING SIGNS	TTD-125-01
MOBILE OPERATION FOR PAINT STRIPING CASE I	TTS-100-01
MOBILE OPERATION FOR PAINT STRIPING CASE II	TTS-105-01
MOBILE OPERATION FOR PAINT STRIPING CASE III	TTS-110-01
MOBILE OPERATION FOR PAINT STRIPING CASE IV	TTS-115-01

SHEET NO.

**(4**)

010





## **PART III**

## EMPLOYMENT, WAGE AND RECORD REQUIREMENTS

MASON COUNTY 081GR14P057-FD05

# TRANSPORTATION CABINET DEPARTMENT OF HIGHWAYS

# LABOR AND WAGE REQUIREMENTS APPLICABLE TO OTHER THAN FEDERAL-AID SYSTEM PROJECTS

- I. Application
- II. Nondiscrimination of Employees (KRS 344)
- III. Payment of Predetermined Minimum Wages
- IV. Statements and Payrolls

#### I. APPLICATION

- 1. These contract provisions shall apply to all work performed on the contract by the contractor with his own organization and with the assistance of workmen under his immediate superintendence and to all work performed on the contract by piecework, station work or by subcontract. The contractor's organization shall be construed to include only workmen employed and paid directly by the contractor and equipment owned or rented by him, with or without operators.
- 2. The contractor shall insert in each of his subcontracts all of the stipulations contained in these Required Provisions and such other stipulations as may be required.
- 3. A breach of any of the stipulations contained in these Required Provisions may be grounds for termination of the contract.

#### II. NONDISCRIMINATION OF EMPLOYEES

AN ACT OF THE KENTUCKY GENERAL ASSEMBLY TO PREVENT DISCRIMINATION IN EMPLOYMENT KRS CHAPTER 344 EFFECTIVE JUNE 16, 1972

The contract on this project, in accordance with KRS Chapter 344, provides that during the performance of this contract, the contractor agrees as follows:

- 1. The contractor shall not fail or refuse to hire, or shall not discharge any individual, or otherwise discriminate against an individual with respect to his compensation, terms, conditions, or privileges of employment, because of such individual's race, color, religion, national origin, sex, disability or age (between forty and seventy); or limit, segregate, or classify his employees in any way which would deprive or tend to deprive an individual of employment opportunities or otherwise adversely affect his status as an employee, because of such individual's race, color, religion, national origin, sex, disability or age (between forty and seventy). The contractor agrees to post in conspicuous places, available to employees and applicants for employment, notices to be provided setting forth the provisions of this nondiscrimination clause.
- 2. The contractor shall not print or publish or cause to be printed or published a notice or advertisement relating to employment by such an employer or membership in or any classification or referral for employment by the employment agency, indicating any preference, limitation, specification, or discrimination, based on race, color, religion, national origin, sex, disability or age (between forty and seventy), except that such notice or advertisement may indicate a preference, limitation, or specification based on religion, or national origin when religion, or national origin is a bona fide occupational qualification for employment.
- 3. If the contractor is in control of apprenticeship or other training or retraining, including on-the-job training programs, he shall not discriminate against an individual

because of his race, color, religion, national origin, sex, disability or age (between forty and seventy), in admission to, or employment in any program established to provide apprenticeship or other training.

4. The contractor will send to each labor union or representative of workers with which he has a collective bargaining agreement or other contract or understanding, a notice to be provided advising the said labor union or workers' representative of the contractor's commitments under this section, and shall post copies of the notice in conspicuous places available to employees and applicants for employment. The contractor will take such action with respect to any subcontract or purchase order as the administrating agency may direct as a means of enforcing such provisions, including sanctions for non-compliance.

## III. PAYMENT OF PREDETERMINED MINIMUM WAGES

- 1. These special provisions are supplemented elsewhere in the contract by special provisions which set forth certain predetermined minimum wage rates. The contractor shall pay not less than those rates.
- 2. The minimum wage determination schedule shall be posted by the contractor, in a manner prescribed by the Department of Highways, at the site of the work in prominent places where it can be easily seen by the workers.

#### IV. STATEMENTS AND PAYROLLS

- 1. All contractors and subcontractors affected by the terms of KRS 337.505 to 337.550 shall keep full and accurate payroll records covering all disbursements of wages to their employees to whom they are required to pay not less than the prevailing rate of wages. Payrolls and basic records relating thereto will be maintained during the course of the work and preserved for a period of one (1) year from the date of completion of this contract.
- 2. The payroll records shall contain the name, address and social security number of each employee, his correct classification, rate of pay, daily and weekly number of hours worked, itemized deductions made and actual wages paid.
- 3. The contractor shall make his daily records available at the project site for inspection by the State Department of Highways contracting office or his authorized representative.

Periodic investigations shall be conducted as required to assure compliance with the labor provisions of the contract. Interrogation of employees and officials of the contractor shall be permitted during working hours.

Aggrieved workers, Highway Managers, Assistant District Engineers, Resident Engineers and Project Engineers shall report all complaints and violations to the Division of Contract Procurement.

The contractor shall be notified in writing of apparent violations. The contractor may correct the reported violations and notify the Department of Highways of the action taken or may request an informal hearing. The request for hearing shall be in writing within ten (10) days after receipt of the notice of the reported violation. The contractor may submit

records and information which will aid in determining the true facts relating to the reported violations.

Any person or organization aggrieved by the action taken or the findings established as a result of an informal hearing by the Division of Contract Procurement may request a formal hearing.

- 4. The wages of labor shall be paid in legal tender of the United States, except that this condition will be considered satisfied if payment is made by a negotiable check, on a solvent bank, which may be cashed readily by the employee in the local community for the full amount, without discount or collection charges of any kind. Where checks are used for payments, the contractor shall make all necessary arrangements for them to be cashed and shall give information regarding such arrangements.
- 5. No fee of any kind shall be asked or accepted by the contractor or any of his agents from any person as a condition of employment on the project.
- 6. No laborers shall be charged for any tools used in performing their respective duties except for reasonably avoidable loss or damage thereto.
- 7. Every employee on the work covered by this contract shall be permitted to lodge, board, and trade where and with whom he elects and neither the contractor nor his agents, nor his employees shall directly or indirectly require as a condition of employment that an employee shall lodge, board or trade at a particular place or with a particular person.
- 8. Every employee on the project covered by this contract shall be an employee of either the prime contractor or an approved subcontractor.
- 9. No charge shall be made for any transportation furnished by the contractor or his agents to any person employed on the work.
- 10. No individual shall be employed as a laborer or mechanic on this contract except on a wage basis, but this shall not be construed to prohibit the rental of teams, trucks or other equipment from individuals.

No Covered employee may be employed on the work except in accordance with the classification set forth in the schedule mentioned above; provided, however, that in the event additional classifications are required, application shall be made by the contractor to the Department of Highways and (1) the Department shall request appropriate classifications and rates from the proper agency, or (2) if there is urgent need for additional classification to avoid undue delay in the work, the contractor may employ such workmen at rates deemed comparable to rates established for similar classifications provided he has made written application through the Department of Highways, addressed to the proper agency, for the supplemental rates. The contractor shall retroactively adjust, upon receipt of the supplemental rates schedule, the wages of any employee paid less than the established rate and may adjust the wages of any employee overpaid.

11. No contractor or subcontractor contracting for any part of the contract work which may require or involve the employment of laborers or mechanics shall require or permit any laborer or mechanic in any work-week in which he is employed on such work, to work in excess of eight hours in any calendar day or in excess of forty hours in such workweek unless such laborer or mechanic receives compensation at a rate not less than one and one half times his basic rate of pay for all hours worked in excess of eight hours in any calendar day or in excess of forty hours in such work-week. A laborer, workman or mechanic and an employer may enter into a written agreement or a collective bargaining agreement to work more than eight (8) hours a calendar day but not more than ten (10) hours a calendar day for the straight time hourly rate. This agreement shall be in writing and shall be executed prior to the employee working in excess of eight (8) hours, but not more than ten (10) hours, in any one (1) calendar day.

12. Payments to the contractor may be suspended or withheld due to failure of the contractor to pay any laborer or mechanic employed or working on the site of the work, all or part of the wages required under the terms of the contract. The Department may suspend or withhold payments only after the contractor has been given written notice of the alleged violation and the contractor has failed to comply with the wage determination of the Department of Highways.

13. Contractors and subcontractors shall comply with the sections of Kentucky Revised Statutes, Chapter 337 relating to contracts for Public Works.

Revised 2-16-95

MASON COUNTY 081GR14P057-FD05

#### Contract ID: 142149 Page 77 of 96

#### **EXECUTIVE BRANCH CODE OF ETHICS**

In the 1992 regular legislative session, the General Assembly passed and Governor Brereton Jones signed Senate Bill 63 (codified as KRS 11A), the Executive Branch Code of Ethics, which states, in part:

### KRS 11A.040 (6) provides:

No present or former public servant shall, within six (6) months of following termination of his office or employment, accept employment, compensation or other economic benefit from any person or business that contracts or does business with the state in matters in which he was directly involved during his tenure. This provision shall not prohibit an individual from returning to the same business, firm, occupation, or profession in which he was involved prior to taking office or beginning his term of employment, provided that, for a period of six (6) months, he personally refrains from working on any matter in which he was directly involved in state government. This subsection shall not prohibit the performance of ministerial functions, including, but not limited to, filing tax returns, filing applications for permits or licenses, or filing incorporation papers.

### KRS 11A.040 (8) states:

A former public servant shall not represent a person in a matter before a state agency in which the former public servant was directly involved, for a period of one (1) year after the latter of:

- a) The date of leaving office or termination of employment; or
- b) The date the term of office expires to which the public servant was elected.

This law is intended to promote public confidence in the integrity of state government and to declare as public policy the idea that state employees should view their work as a public trust and not as a way to obtain private benefits.

If you have worked for the executive branch of state government within the past six months, you may be subject to the law's prohibitions. The law's applicability may be different if you hold elected office or are contemplating representation of another before a state agency.

Also, if you are affiliated with a firm which does business with the state and which employs former state executive-branch employees, you should be aware that the law may apply to them.

In case of doubt, the law permits you to request an advisory opinion from the Executive Branch Ethics Commission, Room 136, Capitol Building, 700 Capitol Avenue, Frankfort, Kentucky 40601; telephone (502) 564-7954.

### **Kentucky Equal Employment Opportunity Act of 1978**

The requirements of the Kentucky Equal Employment Opportunity Act of 1978 (KRS 45.560-45.640) shall apply to this Contract. The apparent low Bidder will be required to submit EEO forms to the Division of Construction Procurement, which will then forward to the Finance and Administration Cabinet for review and approval. No award will become effective until all forms are submitted and EEO/CC has certified compliance. The required EEO forms are as follows:

- EEO-1: Employer Information Report
- Affidavit of Intent to Comply
- Employee Data Sheet
- Subcontractor Report

These forms are available on the Finance and Administration's web page under *Vendor Information*, *Standard Attachments and General Terms* at the following address: <a href="https://www.eProcurement.ky.gov">https://www.eProcurement.ky.gov</a>.

Bidders currently certified as being in compliance by the Finance and Administration Cabinet may submit a copy of their approval letter in lieu of the referenced EEO forms.

For questions or assistance please contact the Finance and Administration Cabinet by email at **finance.contractcompliance@ky.gov** or by phone at 502-564-2874.

General Decision Number: KY140100 05/09/2014 KY100

Superseded General Decision Number: KY20130100

State: Kentucky

Construction Type: Highway

Counties: Anderson, Bath, Bourbon, Boyd, Boyle, Bracken, Breckinridge, Bullitt, Carroll, Carter, Clark, Elliott, Fayette, Fleming, Franklin, Gallatin, Grant, Grayson, Greenup, Hardin, Harrison, Henry, Jefferson, Jessamine, Larue, Lewis, Madison, Marion, Mason, Meade, Mercer, Montgomery, Nelson, Nicholas, Oldham, Owen, Robertson, Rowan, Scott, Shelby, Spencer, Trimble, Washington and Woodford Counties in Kentucky.

HIGHWAY CONSTRUCTION PROJECTS (excluding tunnels, building structures in rest area projects & railroad construction; bascule, suspension & spandrel arch bridges designed for commercial navigation, bridges involving marine construction; and other major bridges).

Modification Number	Publication Date
0	01/03/2014
1	02/14/2014
2	04/18/2014
3	05/09/2014

BRIN0004-003 06/01/2011

BRECKENRIDGE COUNTY

	Rates	Fringes
BRICKLAYER	.\$ 24.11	10.07
BRKY0001-005 06/01/2013		

BULLITT, CARROLL, GRAYSON, HARDIN, HENRY, JEFFERSON, LARUE, MARION, MEADE, NELSON, OLDHAM, SHELBY, SPENCER, & TRIMBLE COUNTIES:

	Rates	Fringes
BRICKLAYER	.\$ 24.82	10.71
BRKY0002-006 06/01/2011		

BRACKEN, GALLATIN, GRANT, MASON & ROBERTSON COUNTIES:

	Rates	Fringes
BRICKLAYER	\$ 26.57	10.26
BRKY0007-004 06/01/2011		

BOYD, CARTER, ELLIOT, FLEMING, GREENUP, LEWIS & ROWAN COUNTIES:

	Rates	Fringes
BRICKLAYER	·	16.80
BRKY0017-004 06/01/2009		
ANDERSON, BATH, BOURBON, BOYLE, HARRISON, JESSAMINE, MADISON, ME OWEN, SCOTT, WASHINGTON & WOODFO	RCER, MONTGOMERY	
	Rates	Fringes
BRICKLAYER	·	9.97
CARP0064-001 04/01/2014		
	Rates	Fringes
CARPENTER  Diver  PILEDRIVERMAN	.\$ 41.63 .\$ 27.75	14.96 14.96 14.96
ELEC0212-008 06/03/2013		
BRACKEN, GALLATIN and GRANT COUN	ITIES	
	Rates	Fringes
ELECTRICIAN	.\$ 26.35	16.09
ELEC0212-014 07/01/2013		
BRACKEN, GALLATIN & GRANT COUNTI	ES:	
	Rates	Fringes
Sound & Communication Technician	.\$ 22.50	9.51
ELEC0317-012 05/29/2013		
BOYD, CARTER, ELLIOT & ROWAN COL	UNTIES:	
	Rates	Fringes
Electricians: Cable Splicer Electrician		18.13 20.84
ELEC0369-007 05/29/2013		

ANDERSON, BATH, BOURBON, BOYLE, BRECKINRIDGE, BULLITT, CARROLL, CLARK, FAYETTE, FRAONKLIN, GRAYSON, HARDIN, HARRISON, HENRY, JEFFERSON, JESSAMINE, LARUE, MADISON, MARION, MEADE, MERCER, MONTGOMERY, NELSON, NICHOLAS, OLDHAM, OWEN, ROBERTSON, SCOTT, SHELBY, SPENCER, TRIMBLE, WASHINGTON, & WOODFORD COUNTIES:

	Rates	Fringes	
ELECTRICIAN	·	14.37	
ELEC0575-002 12/31/2012			
FLEMING, GREENUP, LEWIS & MASON	COUNTIES:		
	Rates	Fringes	
ELECTRICIAN		13.55	
ENGI0181-018 07/01/2013			
	Rates	Fringes	
Operating Engineer:  GROUP 1	.\$ 25.45 .\$ 25.85	13.90 13.90 13.90 13.90	

#### OPERATING ENGINEER CLASSIFICATIONS

GROUP 1 - A-Frame Winch Truck; Auto Patrol; Backfiller; Batcher Plant; Bituminous Paver; Bituminous Transfer Machine; Boom Cat; Bulldozer; Mechanic; Cableway; Carry-All Scoop; Carry Deck Crane; Central Compressor Plant; Cherry Picker; Clamshell; Concrete Mixer (21 cu. ft. or Over); Concrete Paver; Truck-Mounted Concrete Pump; Core Drill; Crane; Crusher Plant; Derrick; Derrick Boat; Ditching & Trenching Machine; Dragline; Dredge Operator; Dredge Engineer; Elevating Grader & Loaders; Grade-All; Gurries; Heavy Equipment Robotics Operator/Mechanic; High Lift; Hoe-Type Machine; Hoist (Two or More Drums); Hoisting Engine (Two or More Drums); Horizontal Directional Drill Operator; Hydrocrane; Hyster; KeCal Loader; LeTourneau; Locomotive; Mechanic; Mechanically Operated Laser Screed; Mechanic Welder; Mucking Machine; Motor Scraper; Orangepeel Bucket; Overhead Crane; Piledriver; Power Blade; Pumpcrete; Push Dozer; Rock Spreader, attached to equipment; Rotary Drill; Roller (Bituminous); Rough Terrain Crane; Scarifier; Scoopmobile; Shovel; Side Boom; Subgrader; Tailboom; Telescoping Type Forklift; Tow or Push Boat; Tower Crane (French, German & other types); Tractor Shovel; Truck Crane; Tunnel Mining Machines, including Moles, Shields or similar types of Tunnel Mining Equipment

GROUP 2 - Air Compressor (Over 900 cu. ft. per min.);
Bituminous Mixer; Boom Type Tamping Machine; Bull Float;
Concrete Mixer (Under 21 cu. ft.); Dredge Engineer;
Electric Vibrator; Compactor/Self-Propelled Compactor;
Elevator (One Drum or Buck Hoist); Elevator (When used to
Hoist Building Material); Finish Machine; Firemen & Hoist
(One Drum); Flexplane; Forklift (Regardless of Lift
Height); Form Grader; Joint Sealing Machine; Outboard Motor
Boat; Power Sweeper (Riding Type); Roller (Rock); Ross
Carrier; Skid Mounted or Trailer Mounted Conrete Pump; Skid
Steer Machine with all Attachments; Switchman or Brakeman;
Throttle Valve Person; Tractair & Road Widening Trencher;

Tractor (50 H.P. or Over); Truck Crane Oiler; Tugger; Welding Machine; Well Points; & Whirley Oiler

GROUP 3 - All Off Road Material Handling Equipment, including Articulating Dump Trucks; Greaser on Grease Facilities servicing Heavy Equipment

GROUP 4 - Bituminous Distributor; Burlap & Curing Machine; Cement Gun; Concrete Saw; Conveyor; Deckhand Oiler; Grout Pump; Hydraulic Post Driver; Hydro Seeder; Mud Jack; Oiler; Paving Joint Machine; Power Form Handling Equipment; Pump; Roller (Earth); Steerman; Tamping Machine; Tractor (Under 50 H.P.); & Vibrator

CRANES - with booms 150 ft. & Over (Including JIB), and where the length of the boom in combination with the length of the piling leads equals or exceeds 150 ft. - \$1.00 over Group 1 rate

EMPLOYEES ASSIGNED TO WORK BELOW GROUND LEVEL ARE TO BE PAID 10%

ABOVE BASIC WAGE RATE. THIS DOES NOT APPLY TO OPEN CUT WORK.

\_\_\_\_\_

IRON0044-009 06/01/2013

BRACKEN, GALLATIN, GRANT, HARRISON, ROBERTSON, BOURBON (Northern third, including Townships of Jackson, Millersburg, Ruddel Mills & Shawhan); CARROLL (Eastern third, including the Township of Ghent); FLEMING (Western part, excluding Townships of Beechburg, Colfax, Elizaville, Flemingsburg, Flemingsburg Junction, Foxport, Grange City, Hillsboro, Hilltop, Mount Carmel, Muses Mills, Nepton, Pecksridge, Plummers Landing, Plummers Mill, Poplar Plains, Ringos Mills, Tilton & Wallingford); MASON (Western two-thirds, including Townships of Dover, Lewisburg, Mays Lick, Maysville, Minerva, Moranburg, Murphysville, Ripley, Sardis, Shannon, South Ripley & Washington); NICHOLAS (Townships of Barefoot, Barterville, Carlisle, Ellisville, Headquarters, Henryville, Morningglory, Myers & Oakland Mills); OWEN (Townships of Beechwood, Bromley, Fairbanks, Holbrook, Jonesville, Long Ridge, Lusby's Mill, New, New Columbus, New Liberty, Owenton, Poplar Grove, Rockdale, Sanders, Teresita & Wheatley); SCOTT (Northern two-thirds, including Townships of Biddle,

SCOTT (Northern two-thirds, including Townships of Biddle, Davis, Delaplain, Elmville, Longlick, Muddy Ford, Oxford, Rogers Gap, Sadieville, Skinnersburg & Stonewall)

Ŧ	Rates	Fringes
IRONWORKER		
Fence Erector\$	22.50	18.40
Structural\$	24.80	18.40

IRON0070-006 06/01/2013

ANDERSON, BOYLE, BRECKINRIDGE, BULLITT, FAYETTE, FRANKLIN,

GRAYSON, HARDIN, HENRY, JEFFERSON, JESSAMINE, LARUE, MADISON, MARION, MEADE, MERCER, NELSON, OLDHAM, SHELBY, SPENCER, TRIMBLE, WASHINGTON & WOODFORD
BOURBON (Southern two-thirds, including Townships of Austerlity, Centerville, Clintonville, Elizabeth, Hutchison, Littlerock, North Middletown & Paris);
CARROLL (Western two-thirds, including Townships of Carrollton, Easterday, English, Locust, Louis, Prestonville & Worthville);
CLARK (Western two-thirds, including Townships of Becknerville, Flanagan, Ford, Pine Grove, Winchester & Wyandotte);
OWEN (Eastern eighth, including Townships of Glenmary, Gratz, Monterey, Perry Park & Tacketts Mill);
SCOTT (Southern third, including Townships of Georgetown, Great

Rates Fringes

IRONWORKER.....\$ 26.47 19.30

Crossing, Newtown, Stampling Ground & Woodlake);

BRACKEN, GALLATIN, GRANT, HARRISON and ROBERTSON

IRON0372-006 06/01/2013

BOURBON (Northern third, including Townships of Jackson, Millersburg, Ruddel Mills & Shawhan);
CARROLL (Eastern third, including the Township of Ghent);
FLEMING (Western part, Excluding Townships of Beechburg, Colfax, Elizaville, Flemingsburg, Flemingsburg Junction, Foxport, Grange City, Hillsboro, Hilltop, Mount Carmel, Muses Mills, Nepton, Pecksridge, Plummers Landing, Plummers Mill, Poplar Plains,

Ringos Mills, Tilton & Wallingford);

MASON (Western two-thirds, including Townships of Dover, Lewisburg, Mays Lick, Maysville, Minerva, Moranburg, Murphysville, Ripley, Sardis, Shannon, South Ripley & Washington);

NICHOLAS (Townships of Barefoot, Barterville, Carlisle, Ellisville, Headquarters, Henryville, Morningglory, Myers & Oakland Mills);

OWEN (Townships of Beechwood, Bromley, Fairbanks, Holbrook, Jonesville, Long Ridge, Lusby's Mill, New, New Columbus, New Liberty, Owenton, Poplar Grove, Rockdale, Sanders, Teresita & Wheatley);

SCOTT (Northern two-thirds, including Townships of Biddle, Davis, Delaplain, Elmville, Longlick, Muddy Ford, Oxford, Rogers Gap, Sadieville, Skinnersburg & Stonewall) COUNTIES

BATH, BOYD, CARTER, ELLIOTT, GREENUP, LEWIS, MONTGOMERY & ROWAN CLARK (Eastern third, including townships of Bloomingdale, Hunt, Indian Fields, Kiddville, Loglick, Rightangele & Thomson); FLEMING (Townships of Beechburg, Colfax, Elizaville, Flemingsburg, Flemingsburg Junction, Foxport, Grange City, Hillsboro, Hilltop, Mount Carmel, Muses Mills, Nepton,

Pecksridge, Plummers Landing, Plummers Mill, Poplar Plains, Ringos Mills, Tilton & Wallingford);
MASON (Eastern third, including Townships of Helena, Marshall, Orangeburg, Plumville & Springdale);
NICHOLAS (Eastern eighth, including the Township of Moorefield Sprout)

	Rates	Fringes
IRONWORKER	.\$ 32.54	20.18
LABO0189-003 07/01/2013		

BATH, BOURBON, BOYD, BOYLE, BRACKEN, CARTER, CLARK, ELLIOTT, FAYETTE, FLEMING, FRANKLIN, GALLATIN, GRANT, GREENUP, HARRISON, JESSAMINE, LEWIS, MADISON, MASON, MERCER, MONTGOMERY, NICHOLAS, OWEN, ROBERTSON, ROWAN, SCOTT, & WOOLFORD COUNTIES

	I	Rates	Fringes
Laborers:			
GROUP	1\$	21.35	11.61
GROUP	2\$	21.60	11.61
GROUP	3\$	21.65	11.61
GROUP	4\$	22.25	11.61

#### LABORERS CLASSIFICATIONS

GROUP 1 - Aging & Curing of Concrete; Asbestos Abatement Worker; Asphalt Plant; Asphalt; Batch Truck Dump; Carpenter Tender; Cement Mason Tender; Cleaning of Machines; Concrete; Demolition; Dredging; Environmental - Nuclear, Radiation, Toxic & Hazardous Waste - Level D; Flagperson; Grade Checker; Hand Digging & Hand Back Filling; Highway Marker Placer; Landscaping, Mesh Handler & Placer; Puddler; Railroad; Rip-rap & Grouter; Right-of-Way; Sign, Guard Rail & Fence Installer; Signal Person; Sound Barrier Installer; Storm & Sanitary Sewer; Swamper; Truck Spotter & Dumper; Wrecking of Concrete Forms; General Cleanup

GROUP 2 - Batter Board Man (Sanitary & Storm Sewer);
Brickmason Tender; Mortar Mixer Operator; Scaffold Builder;
Burner & Welder; Bushammer; Chain Saw Operator; Concrete
Saw Operator; Deckhand Scow Man; Dry Cement Handler;
Environmental - Nuclear, Radiation, Toxic & Hazardous Waste
- Level C; Forklift Operator for Masonary; Form Setter;
Green Concrete Cutting; Hand Operated Grouter & Grinder
Machine Operator; Jackhammer; Pavement Breaker; Paving
Joint Machine; Pipelayer; Plastic Pipe Fusion; Power Driven
Georgia Buggy & Wheel Barrow; Power Post Hole Digger;
Precast Manhole Setter; Walk-Behind Tamper; Walk-Behind
Trencher; Sand Blaster; Concrete Chipper; Surface Grinder;
Vibrator Operator; Wagon Driller

GROUP 3 - Asphalt Luteman & Raker; Gunnite Nozzleman; Gunnite Operator & Mixer; Grout Pump Operator; Side Rail Setter; Rail Paved Ditches; Screw Operator; Tunnel (Free Air); Water Blaster GROUP 4 - Caisson Worker (Free Air); Cement Finisher; Environmental - Nuclear, Radiation, Toxic & Hazardous Waste - Levels A & B; Miner & Driller (Free Air); Tunnel Blaster; & Tunnel Mucker (Free Air); Directional & Horizontal Boring; Air Track Drillers (All Types); Powdermen & Blasters; Troxler & Concrete Tester if Laborer is Utilized

-----

LABO0189-008 07/01/2013

ANDERSON, BULLITT, CARROLL, HARDIN, HENRY, JEFFERSON, LARUE, MARION, MEADE, NELSON, OLDHAM, SHELBY, SPENCER, TRIMBLE & WASHINGTON COUNTIES

	F	Rates	Fringes
Laborers:			
GROUP	1\$	22.01	10.95
GROUP	2\$	22.26	10.95
GROUP	3\$	22.31	10.95
GROUP	4\$	22.91	10.95

#### LABORERS CLASSIFICATIONS

GROUP 1 - Aging & Curing of Concrete; Asbestos Abatement Worker; Asphalt Plant; Asphalt; Batch Truck Dump; Carpenter Tender; Cement Mason Tender; Cleaning of Machines; Concrete; Demolition; Dredging; Environmental - Nuclear, Radiation, Toxic & Hazardous Waste - Level D; Flagperson; Grade Checker; Hand Digging & Hand Back Filling; Highway Marker Placer; Landscaping, Mesh Handler & Placer; Puddler; Railroad; Rip-rap & Grouter; Right-of-Way; Sign, Guard Rail & Fence Installer; Signal Person; Sound Barrier Installer; Storm & Sanitary Sewer; Swamper; Truck Spotter & Dumper; Wrecking of Concrete Forms; General Cleanup

GROUP 2 - Batter Board Man (Sanitary & Storm Sewer);
Brickmason Tender; Mortar Mixer Operator; Scaffold Builder;
Burner & Welder; Bushammer; Chain Saw Operator; Concrete
Saw Operator; Deckhand Scow Man; Dry Cement Handler;
Environmental - Nuclear, Radiation, Toxic & Hazardous Waste
- Level C; Forklift Operator for Masonary; Form Setter;
Green Concrete Cutting; Hand Operated Grouter & Grinder
Machine Operator; Jackhammer; Pavement Breaker; Paving
Joint Machine; Pipelayer; Plastic Pipe Fusion; Power Driven
Georgia Buggy & Wheel Barrow; Power Post Hole Digger;
Precast Manhole Setter; Walk-Behind Tamper; Walk-Behind
Trencher; Sand Blaster; Concrete Chipper; Surface Grinder;
Vibrator Operator; Wagon Driller

GROUP 3 - Asphalt Luteman & Raker; Gunnite Nozzleman; Gunnite Operator & Mixer; Grout Pump Operator; Side Rail Setter; Rail Paved Ditches; Screw Operator; Tunnel (Free Air); Water Blaster

GROUP 4 - Caisson Worker (Free Air); Cement Finisher; Environmental - Nuclear, Radiation, Toxic & Hazardous Waste - Levels A & B; Miner & Driller (Free Air); Tunnel Blaster; & Tunnel Mucker (Free Air); Directional & Horizontal Boring; Air Track Drillers (All Types); Powdermen & Blasters; Troxler & Concrete Tester if Laborer is Utilized

\_\_\_\_\_

LABO0189-009 07/01/2013

#### BRECKINRIDGE & GRAYSON COUNTIES

	I	Rates	Fringes
Laborers:			
GROUP	1\$	21.96	11.00
GROUP	2\$	22.21	11.00
GROUP	3\$	22.26	11.00
GROUP	4\$	22.86	11.00

#### LABORERS CLASSIFICATIONS

GROUP 1 - Aging & Curing of Concrete; Asbestos Abatement Worker; Asphalt Plant; Asphalt; Batch Truck Dump; Carpenter Tender; Cement Mason Tender; Cleaning of Machines; Concrete; Demolition; Dredging; Environmental - Nuclear, Radiation, Toxic & Hazardous Waste - Level D; Flagperson; Grade Checker; Hand Digging & Hand Back Filling; Highway Marker Placer; Landscaping, Mesh Handler & Placer; Puddler; Railroad; Rip-rap & Grouter; Right-of-Way; Sign, Guard Rail & Fence Installer; Signal Person; Sound Barrier Installer; Storm & Sanitary Sewer; Swamper; Truck Spotter & Dumper; Wrecking of Concrete Forms; General Cleanup

GROUP 2 - Batter Board Man (Sanitary & Storm Sewer);
Brickmason Tender; Mortar Mixer Operator; Scaffold Builder;
Burner & Welder; Bushammer; Chain Saw Operator; Concrete
Saw Operator; Deckhand Scow Man; Dry Cement Handler;
Environmental - Nuclear, Radiation, Toxic & Hazardous Waste
- Level C; Forklift Operator for Masonary; Form Setter;
Green Concrete Cutting; Hand Operated Grouter & Grinder
Machine Operator; Jackhammer; Pavement Breaker; Paving
Joint Machine; Pipelayer; Plastic Pipe Fusion; Power Driven
Georgia Buggy & Wheel Barrow; Power Post Hole Digger;
Precast Manhole Setter; Walk-Behind Tamper; Walk-Behind
Trencher; Sand Blaster; Concrete Chipper; Surface Grinder;
Vibrator Operator; Wagon Driller

GROUP 3 - Asphalt Luteman & Raker; Gunnite Nozzleman; Gunnite Operator & Mixer; Grout Pump Operator; Side Rail Setter; Rail Paved Ditches; Screw Operator; Tunnel (Free Air); Water Blaster

GROUP 4 - Caisson Worker (Free Air); Cement Finisher; Environmental - Nuclear, Radiation, Toxic & Hazardous Waste - Levels A & B; Miner & Driller (Free Air); Tunnel Blaster; & Tunnel Mucker (Free Air); Directional & Horizontal Boring; Air Track Drillers (All Types); Powdermen & Blasters; Troxler & Concrete Tester if Laborer is Utilized

-----

PAIN0012-005 06/11/2005

BATH, BOURBON, BOYLE, CLARK, FAYETTE, FLEMING, FRANKLIN, HARRISON, JESSAMINE, MADISON, MERCER, MONTGOMERY, NICHOLAS, ROBERTSON, SCOTT & WOODFORD COUNTIES:

	Rates	Fringes
PAINTER		
Bridge/Equipment Tender and/or Containment Builder.	'	5.90
Brush & Roller Elevated Tanks;	.\$ 21.30	5.90
Steeplejack Work; Bridge &	<b>4</b> 22 20	F 00
Lead AbatementSandblasting &	.\$ 22.30	5.90
Waterblasting		5.90
Spray	.\$ 41.8U	5.90

<sup>\*</sup> PAIN0012-017 05/01/2014

BRACKEN, GALLATIN, GRANT, MASON & OWEN COUNTIES:

I	Rates		
PAINTER (Heavy & Highway			
Bridges - Guardrails -			
Lightpoles - Striping)			
Bridge Equipment Tender			
and Containment Builder\$	20.73	8.71	
Brush & Roller\$	23.39	8.71	
Elevated Tanks;			
Steeplejack Work; Bridge &			
Lead Abatement\$	24.39	8.71	
Sandblasting & Water			
Blasting\$	24.14	8.71	
Spray\$	23.89	8.71	

PAIN0118-004 05/01/2010

ANDERSON, BRECKINRIDGE, BULLITT, CARROLL, GRAYSON, HARDIN, HENRY, JEFFERSON, LARUE, MARION, MEADE, NELSON, OLDHAM, SHELBY, SPENCER, TRIMBLE & WASHINGTON COUNTIES:

	Rates	Fringes	
PAINTER Brush & Roller	\$ 18.50	10.30	
Spray, Sandblast, Power Tools, Waterblast & Steam			
Cleaning	\$ 19.50	10.30	

PAIN1072-003 12/01/2013

BOYD, CARTER, ELLIOTT, GREENUP, LEWIS and ROWAN COUNTIES

Rates Fringes

Painters:

Bridges; Locks; Dams;

Tension Towers & Energi	ized	
Substations	\$ 31.03	15.10
Power Generating Facili	ities.\$ 27.79	15.10

PLUM0248-003 06/01/2013

BOYD, CARTER, ELLIOTT, GREENUP, LEWIS & ROWAN COUNTIES:

	Rates	Fringes	
Plumber and Steamfitter	\$ 33.00	17.93	
PLUM0392-007 06/01/2013			

BRACKEN, CARROLL (Eastern Half), GALLATIN, GRANT, MASON, OWEN & ROBERTSON COUNTIES:

	Rates	Fringes
Plumbers and Pipefitters	\$ 29.60	17.09
PLUM0502-003 08/01/2013		

BRECKINRIDGE, BULLITT, CARROLL (Western Half), FRANKLIN (Western three-fourths), GRAYSON, HARDIN, HENRY, JEFFERSON, LARUE, MARION, MEADE, NELSON, OLDHAM, SHELBY, SPENCER, TRIMBLE & WASHINGTON COUNTIES

	Rates	Fringes
PLUMBER	.\$ 32.00	17.17
SUKY2010-160 10/08/2001		

	Rates	Fringes
Truck drivers:		
GROUP 1	.\$ 16.57	7.34
GROUP 2	.\$ 16.68	7.34
GROUP 3	.\$ 16.86	7.34
GROUP 4	.\$ 16.96	7.34

#### TRUCK DRIVER CLASSIFICATIONS

GROUP 1 - Mobile Batch Truck Tender

GROUP 2 - Greaser; Tire Changer; & Mechanic Tender

GROUP 3 - Single Axle Dump; Flatbed; Semi-trailer or Pole Trailer when used to pull building materials and equipment; Tandem Axle Dump; Distributor; Mixer; & Truck Mechanic

GROUP 4 - Euclid & Other Heavy Earthmoving Equipment & Lowboy; Articulator Cat; 5-Axle Vehicle; Winch & A-Frame when used in transporting materials; Ross Carrier; Forklift when used to transport building materials; & Pavement Breaker

-----

WELDERS - Receive rate prescribed for craft performing operation to which welding is incidental.

-----

Unlisted classifications needed for work not included within the scope of the classifications listed may be added after award only as provided in the labor standards contract clauses (29CFR 5.5 (a) (1) (ii)).

------

The body of each wage determination lists the classification and wage rates that have been found to be prevailing for the cited type(s) of construction in the area covered by the wage determination. The classifications are listed in alphabetical order of "identifiers" that indicate whether the particular rate is union or non-union.

#### Union Identifiers

An identifier enclosed in dotted lines beginning with characters other than "SU" denotes that the union classification and rate have found to be prevailing for that classification. Example: PLUM0198-005 07/01/2011. The first four letters , PLUM, indicate the international union and the four-digit number, 0198, that follows indicates the local union number or district council number where applicable , i.e., Plumbers Local 0198. The next number, 005 in the example, is an internal number used in processing the wage determination. The date, 07/01/2011, following these characters is the effective date of the most current negotiated rate/collective bargaining agreement which would be July 1, 2011 in the above example.

Union prevailing wage rates will be updated to reflect any changes in the collective bargaining agreements governing the rates.

0000/9999: weighted union wage rates will be published annually each January.

#### Non-Union Identifiers

Classifications listed under an "SU" identifier were derived from survey data by computing average rates and are not union rates; however, the data used in computing these rates may include both union and non-union data. Example: SULA2004-007 5/13/2010. SU indicates the rates are not union majority rates, LA indicates the State of Louisiana; 2004 is the year of the survey; and 007 is an internal number used in producing the wage determination. A 1993 or later date, 5/13/2010, indicates

the classifications and rates under that identifier were issued as a General Wage Determination on that date.

Survey wage rates will remain in effect and will not change until a new survey is conducted.

-----

#### WAGE DETERMINATION APPEALS PROCESS

- 1.) Has there been an initial decision in the matter? This can be:
- \* an existing published wage determination
- \* a survey underlying a wage determination
- \* a Wage and Hour Division letter setting forth a position on a wage determination matter
- \* a conformance (additional classification and rate) ruling

On survey related matters, initial contact, including requests for summaries of surveys, should be with the Wage and Hour Regional Office for the area in which the survey was conducted because those Regional Offices have responsibility for the Davis-Bacon survey program. If the response from this initial contact is not satisfactory, then the process described in 2.) and 3.) should be followed.

With regard to any other matter not yet ripe for the formal process described here, initial contact should be with the Branch of Construction Wage Determinations. Write to:

Branch of Construction Wage Determinations Wage and Hour Division U.S. Department of Labor 200 Constitution Avenue, N.W. Washington, DC 20210

2.) If the answer to the question in 1.) is yes, then an interested party (those affected by the action) can request review and reconsideration from the Wage and Hour Administrator (See 29 CFR Part 1.8 and 29 CFR Part 7). Write to:

Wage and Hour Administrator U.S. Department of Labor 200 Constitution Avenue, N.W. Washington, DC 20210

The request should be accompanied by a full statement of the interested party's position and by any information (wage payment data, project description, area practice material, etc.) that the requestor considers relevant to the issue.

3.) If the decision of the Administrator is not favorable, an interested party may appeal directly to the Administrative Review Board (formerly the Wage Appeals Board). Write to:

Administrative Review Board U.S. Department of Labor 200 Constitution Avenue, N.W.

Washington, DC 20210

4.) All decisions by the Administrative Review Board are final.

\_\_\_\_\_

END OF GENERAL DECISION

Fringe benefit amounts are applicable for all hours worked except when otherwise noted.

These rates are listed pursuant to the Kentucky Determination No. CR-13-III- HWY dated April 15, 2013.

No laborer, workman or mechanic shall be paid at a rate less than that of a Journeyman except those classified as bona fide apprentices.

Apprentices or trainees shall be permitted to work as such subject to Administrative Regulations adopted by the Commissioner of Workplace Standards. Copies of these regulations will be furnished upon request from any interested person.

Before using apprentices on the job the contractor shall present to the Contracting Officer written evidence of registration of such employees in a program of a State apprenticeship and training agency approved and recognized by the U. S. Bureau of Apprenticeship and Training. In the absence of such a State agency, the contractor shall submit evidence of approval and registration by the U. S. Bureau of Apprenticeship and Training.

The contractor shall submit to the Contracting Officer, written evidence of the established apprenticeship-journeyman ratios and wage rates in the project area, which will be the basis for establishing such ratios and rates for the project under the applicable contract provisions.

#### TO: EMPLOYERS/EMPLOYEES

### **PREVAILING WAGE SCHEDULE:**

The wages indicated on this wage schedule are the least permitted to be paid for the occupations indicated. When an employee works in more than one classification, the employer must record the number of hours worked in each classification at the prescribed hourly base rate.

#### **OVERTIME:**

Overtime is to be paid after an employee works eight (8) hours a day or forty (40) hours a week, whichever gives the employee the greater wages. At least time and one-half the base rate is required for all overtime. A laborer, workman or mechanic and an employer may enter into a written agreement or a collective bargaining agreement to work more than eight (8) hours a calendar day but not more than ten (10) hours a calendar day for the straight time hourly rate. Wage violations or questions should be directed to the designated Engineer or the undersigned.

Diana Castle Radcliffe, P.E. Director, Division of Construction Procurement Frankfort, Kentucky 40622

## **PART IV**

## **INSURANCE**

#### **INSURANCE**

The Contractor shall procure and maintain the following insurance in addition to the insurance required by law:

- 1) Commercial General Liability-Occurrence form not less than \$2,000,000 General aggregate, \$2,000,000 Products & Completed Aggregate, \$1,000,000 Personal & Advertising, \$1,000,000 each occurrence.
- 2) Automobile Liability- \$1,000,000 per accident
- 3) Employers Liability:
  - a) \$100,000 Each Accident Bodily Injury
  - b) \$500,000 Policy limit Bodily Injury by Disease
  - c) \$100,000 Each Employee Bodily Injury by Disease
- 4) The insurance required above must be evidenced by a Certificate of Insurance and this Certificate of Insurance must contain one of the following statements:
  - a) "policy contains no deductible clauses."
  - b) "policy contains \_\_\_\_\_ (amount) deductible property damage clause but company will pay claim and collect the deductible from the insured."
- 5) KENTUCKY WORKMEN'S COMPENSATION INSURANCE. The contractor shall furnish evidence of coverage of all his employees or give evidence of self-insurance by submitting a copy of a certificate issued by the Workmen's Compensation Board.

The cost of insurance is incidental to all contract items. All subcontractors must meet the same minimum insurance requirements.

## PART V

## **BID ITEMS**

#### 142149

### **PROPOSAL BID ITEMS**

Report Date 5/9/14

Page 1 of 1

### Section: 0001 - PAVING

LINE	BID CODE	ALT	DESCRIPTION	QUANTITY	UNIT	UNIT PRICEFP	AMOUNT
0010	00001		DGA BASE	1,400.00	TON	\$	
0020	00190		LEVELING & WEDGING PG64-22	544.00	TON	\$	
0030	00191		ASPHALT SCRATCH COURSE PG64-22	3,680.00	TON	\$	
0040	00301		CL2 ASPH SURF 0.38D PG64-22	10,575.00	TON	\$	
0050	00388		CL3 ASPH SURF 0.38B PG64-22	7,405.00	TON	\$	
0060	02562		TEMPORARY SIGNS	450.00	SQFT	\$	
0070	02650		MAINTAIN & CONTROL TRAFFIC (MP 8.103-11.225)	1.00	LS	\$	
0800	02650		MAINTAIN & CONTROL TRAFFIC (MP 0.000-6.447)	1.00	LS	\$	
0090	02676		MOBILIZATION FOR MILL & TEXT (MP 8.103-11.225)	1.00	LS	\$	
0100	02676		MOBILIZATION FOR MILL & TEXT (MP 0.000-6.447)	1.00	LS	\$	
0110	02677		ASPHALT PAVE MILLING & TEXTURING	2,815.00	TON	\$	
0120	02696		SHOULDER RUMBLE STRIPS-SAWED	91,200.00	LF	\$	
0130	02775		ARROW PANEL	4.00	EACH	\$	
0140	04830		LOOP WIRE	200.00	LF	\$	
0150	04895		LOOP SAW SLOT AND FILL	50.00	LF	\$	
0160	06510		PAVE STRIPING-TEMP PAINT-4 IN	175,500.00	LF	\$	
0170	06514		PAVE STRIPING-PERM PAINT-4 IN	175,500.00	LF	\$	
0180	06568		PAVE MARKING-THERMO STOP BAR-24IN	32.00	LF	\$	
0190	06573		PAVE MARKING-THERMO STR ARROW	1.00	EACH	\$	
0200	06574		PAVE MARKING-THERMO CURV ARROW	12.00	EACH	\$	
0210	06575		PAVE MARKING-THERMO COMB ARROW	1.00	EACH	\$	
0220	06600		REMOVE PAVEMENT MARKER TYPE V	1,650.00	EACH	\$	
0230	10020NS		FUEL ADJUSTMENT	42,647.00	DOLL	\$1.00 \$	\$42,647.00
0240	10030NS		ASPHALT ADJUSTMENT	101,057.00	DOLL	\$1.00 \$	\$101,057.00
0250	20458ES403		CENTERLINE RUMBLE STRIPS	46,000.00	LF	\$	

### Section: 0002 - DEMOBILIZATION

LINE	BID CODE	ALT	DESCRIPTION	QUANTITY	UNIT	UNIT PRICEFP A	MOUNT
0260	02569		DEMOBILIZATION	1.00	LS	\$	