Data Sheet

Cisco Catalyst IE3300 Rugged Series

Contents

Product Overview	3
Features and Benefits	4
Products Overview	4
Product Specifications	5
System Dimensions	6
Ordering Information	15
Warranty	16
Cisco Services	16
Cisco Capital	16

The Cisco Catalyst[®] IE3300 Rugged Series ushers in mainstream adoption of Gigabit Ethernet connectivity in a compact, form-factor, modular switch that is purpose-built for a wide variety of extended enterprise and industrial applications.

Product Overview

Cisco Catalyst IE3300 Rugged Series switches deliver high-speed Gigabit Ethernet connectivity in a compact form factor, and are designed for a wide range of industrial applications where hardened products are required. The modular design of the Cisco Catalyst IE3300 Rugged Series offers the flexibility to expand to up to 26 ports of Gigabit Ethernet with a range of expansion module options. The platform is built to withstand harsh environments in manufacturing, energy, transportation, mining, smart cities, and oil and gas. The IE3300 platform is also ideal for extended enterprise deployments in outdoor spaces, warehouses, and distribution centers.

These switches run Cisco IOS[®] XE, a next-generation operating system with built-in security and trust, featuring secure boot, image signing, and the Cisco[®] Trust anchor module. Cisco IOS XE also provides API-driven configuration with open APIs and data models.

The Cisco Catalyst IE3300 Rugged Series can be managed with powerful management tools such as Cisco DNA Center and Cisco Industrial Network Director, and can be easily set up with a completely redesigned user-friendly modern GUI tool called WebUI. The platform also supports Flexible NetFlow (FNF) for real-time visibility into traffic patterns and threat analysis with Cisco Stealthwatch®.

The IE3300 series (with expansion module) supports up to 24 ports of PoE or 16 ports of PoE+ that is ideal for connecting PoE-powered end devices such as IP cameras, phones, wireless access points, sensors, and more.





Figure 1.

Features and Benefits

Table 1. IE3300 Features and Benefits

Feature	Benefit
Robust industrial design	 Built for harsh environments and temperature ranges (-40°C to +75°C) Fanless, convection-cooled with no moving parts for extended durability Hardened for vibration, shock and surge, and electrical noise immunity Complies with multi-industry specifications for automation, ITS, and substation environments Improves uptime, performance, and safety of industrial systems and equipment Covers a wide range of Power over Ethernet (PoE) application requirements Alarm I/O for monitoring and signaling to external equipment
Full Gigabit Ethernet interfaces	 Provides secure access for new high-speed applications in the industrial space Packs up to 10 ports of GE - 2x1 Gigabit Small Form-Factor Pluggable (SFP) uplinks plus 8x1 Gigabit copper or PoE+ RJ45 downlinks in a small form-factor base system Expandable to 26 ports of GE by attaching one of 7 compatible modules (copper, PoE, fiber options) Connects high-speed wireless access points (802.11n, 802.11ac) Enables High-Definition (HD) IP cameras and Programmable Logic Controller (PLC) Delivers multiple rings and redundant ring topology for new network configurations Extends geographical scalability where longer-distance connectivity is required
High-density industrial Power over Ethernet (PoE)	 Supports up to 24 PoE or 16 PoE+ ports Controls costs by limiting wiring, distribution panels, and circuit breakers Reduces equipment needs, thus requiring less space and reducing heat dissipation Enables ready-to-use PoE devices, such as IP phones, cameras, and wireless access points
User-friendly GUI, called WebUI	 Allows for easy configuration and monitoring Eliminates the need for more complex, terminal emulation programs Reduces the cost of deployment
SwapDrive for zero- configuration replacement	 True zero-configuration and simple switch replacement in the event of a failure No networking expertise required Helps ensure fast recovery
Flexible NetFlow (FNF)	 Provides enhanced flow and threat visibility Enables optimization of the network infrastructure, reduces operation costs, and improves capacity planning and security incident detection

Products Overview

Table 2. Product feature sets

Product family	Platforms supported	Cisco IOS Software image (feature sets) supported
IE3000	IE3300	Network Essentials

Product Specifications

Table 3 highlights the hardware configuration for Cisco Catalyst IE3300 Rugged Series switches.

 Table 3.
 IE3300 Hardware Configurations

Hardware specification	Cisco IE-3300-8T2S-E	Cisco IE-3300-8P2S-E
Total 100/1000 ports	10	10
SFP-based ports	2	2
PoE/PoE+ ports	0	8
PoE power budget	Not applicable	36oW ¹ (including expansion module)
Removable storage	SD card ²	SD card ²
Alarm inputs	2 alarms in, 1 alarm out	2 alarms in, 1 alarm out
Console ports	1 RS-232 (via RJ-45), 1 USB Mini Type B	1 RS-232 (via RJ-45), 1 USB Mini Type B
Power inputs	Dual DC power inputs	Dual DC power inputs

¹In order to achieve 36oW power budget, the minimum power requirements as specified in Table 7 for the switch need to be considered when selecting the power supply.

² The SD card is optional and is not shipped by default with the switch.



 $\mathsf{IEM-3300-8T=} \ \mathsf{IEM-3300-8S=} \ \mathsf{IEM-3300-8P=} \ \mathsf{IEM-3300-6T2S=} \ \mathsf{IEM-3300-14T2S=} \ \mathsf{IEM-3300-16T=} \ \mathsf{IEM-3300-16P=} \ \mathsf{IEM-3300-16T=} \ \mathsf{IEM-3300-$

Figure 2.

Table 4 highlights the hardware configuration for Cisco Catalyst IE3300 Rugged Series modules.

Table 4. Hardware Configuration for Cisco Catalyst IE3300 Rugged Series Modules

Descriptions	Total ports on expansion module	Copper (RJ45)	PoE/PoE+	SFP	Total system ports (including expansion module)
IEM-3300-8T=	8	8	-	-	18
IEM-3300-8P=	8	-	8		18
IEM-3300-8S=	8	-	-	8	18
IEM-3300-16T=	16	16			26
IEM-3300-16P=	16	-	16	-	26

Descriptions	Total ports on expansion module	Copper (RJ45)	PoE/PoE+	SFP	Total system ports (including expansion module)
IEM-3300-6T2S=	8	6	-	2	18
IEM-3300-14T2S=	16	14	-	2	26

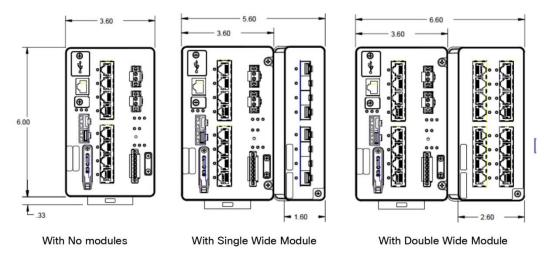
Table 5 highlights the physical configuration for Cisco Catalyst IE3300 Rugged Series switches and modules.

Table 5. IE₃₃00 physical Configurations

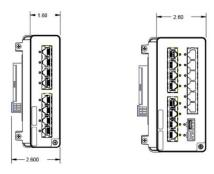
PID details	Dimensions (H x W x D)	Weight	Mounting
IE-3300-8T2S-E	6 in. X ₃ .6 in. X _{5.3} in.	3.75 lbs	DIN rail
IE-3300-8P2S-E	6 in. X ₃ .6 in. X _{5.3} in.	3.75 lbs	DIN rail
IEM-3300-8T=	6 in. X 2.4 in. X 5.3 in.	1.94 lbs	DIN rail
IEM-3300-8P=	6 in. X 2.4 in. X 5.3 in.	1.94 lbs	DIN rail
IEM-3300-8S=	6 in. X 2.4 in. X 5.3 in.	2.06 lbs	DIN rail
IEM-3300-16T=	6 in. X _{3.4} in. X _{5.3} in.	2.06 lbs	DIN rail
IEM-3300-16P=	6 in. X _{3.4} in. X _{5.3} in.	2.06 lbs	DIN rail
IEM-3300-6T2S=	6 in. X 2.4 in. X 5.3 in.	1.94 lbs	DIN rail
IEM-3300-14T2S=	6 in. X _{3.4} in. X _{5.3} in.	2.06 lbs	DIN rail

System Dimensions

Front View



Module Dimensions – Front View



Single wide module

Double wide module

Top View

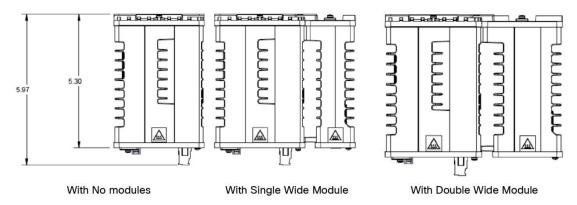


Table 6 highlights the performance and scalability features for Cisco Catalyst IE₃₃00 Rugged Series switches.

 Table 6.
 IE3300 Performance and Scalability Features

Features	Cisco IE-3300-8T2S-E	Cisco IE-3300-8P2S-E
Forwarding rate	Line rate for all ports and all packet sizes	Line rate for all ports and all packet sizes
Number of queues	8	8
Unicast MAC addresses	8K	8K
Internet Group Management Protocol (IGMP) multicast groups	1K	ıK
VLAN IDs	256	256
Spanning Tree Protocol (STP) instances	128	128
Access Control Lists (PACL)	1.5K	1.5K

Features	Cisco IE-3300-8T2S-E	Cisco IE-3300-8P2S-E
DRAM	2 GB	2 GB
Flash	1.5 GB	1.5 GB
SD card capacity ¹	4 GB	4 GB

¹The SD card is optional and is not shipped by default with the switch.

Table 7 highlights the power specifications for Cisco Catalyst IE3300 Rugged Series switches.

Table 7. IE3300 Power Specifications

Features	Cisco IE-3300-8T2S-E	Cisco IE-3300-8P2S-E
Input voltage range	Redundant DC input voltage: nominal 9.6 to 6oVDC	Redundant DC input voltage: nominal 9.6 to 6oVDC 48VDC is required for PoE and 54VDC is required for PoE+
Maximum Input current	4.5A	10.6A
Power consumption ¹	33W	35W

¹ Power consumption for non PoE supported model is measured at 12V and for the PoE supported model is measured at 54V. Power consumption does not include PoE power.

Table 8 highlights the power specifications for supported expansion modules in Cisco Catalyst IE3300 Rugged Series switches.

Table 8. IEM3300 modules Power Consumption

Product ID detail	Power Consumption ¹
IEM-3300-8T=	7W
IEM-3300-8P=	18W
IEM-3300-8S=	13W
IEM-3300-16T=	13W
IEM-3300-16P=	24W
IEM-3300-6T2S=	8W
IEM-3300-14T2S=	15W

¹ Power consumption for non PoE supported model is measured at 12V and for the PoE supported model is measured at 54V.

Table 9 highlights the power supply options for Cisco Catalyst IE3300 Rugged Series switches.

Table 9. Power Supply Options

Features	Wattage	Rated nominal input operating range	PoE/PoE+ support ¹
PWR-IE50W-AC=	50W	AC 100-240V/1.25A 50-60Hz or DC 125-250V/1.25A	No
PWR-IE ₅ oW-AC-L= ²	50W	AC 100-240V/1.0A 50-60Hz	No
PWR-IE6 ₅ W-PC-AC=	65W	AC 100-240V / 1.4A 50-60Hz or DC 125-250V / 1.0A	Yes
PWR-IE6 ₅ W-PC-DC=	65W	DC 24-48VDC / 4.5A	Yes
PWR-IE170W-PC-AC=	170W	AC 100-240V / 2.3A 50-60Hz or DC 125-250V / 2.1A	Yes
PWR-IE170W-PC-DC=	170W	DC 12-54VDC / 2.3A	Yes
PWR-IE240W-PCAC-L=2	240W	AC 100-240V/2.5A 50-60Hz	Yes
PWR-IE48oW-PCAC-L= ²	480W	AC 100-240V/5.0A 50-60Hz	Yes

 $^{^{\}mathtt{1}}$ The entire power budget for the switch and PoE ports must stay within the power supply.

Table 10 highlights the supported software features for Cisco Catalyst IE3300 Rugged Series switches.

Table 10. Key Supported Software Features

Network Essentials License(default)	Features
Layer 2 switching	IEEE 802.1, 802.3 standard, NTP, UDLD, CDP, LLDP, unicast MAC filter, VTPv2, VTPv3, EtherChannel, voice VLAN, PVST+, MSTP, and RSTP
Multicast	IGMPv1, v2, v3 snooping, IGMP filtering, IGMP querier
Management	WebUI, MIB, SmartPort, SNMP, syslog, DHCP server, SPAN session, RSPAN, Express setup
Security	Port security, 802.1x, Dynamic Host Configuration Protocol (DHCP) snooping, dynamic ARP inspection, IP source guard, guest VLAN
	MAC authentication bypass, 802.1x multidomain authentication, storm control - unicast, multicast, broadcast, SCP, SSH, SNMPv3, TACACS+, RADIUS server/client, MAC address notification, BPDU guard, Port ACL, Flexible NetFlow (FNF)
Quality of Service (QoS)	Ingress policing, rate limit, egress queuing and shaping, auto QoS
Layer 2 IPv6	IPv6 host support, SNMP over IPv6
Layer 3 routing	Inter-VLAN routing

² The power supplies are not certified for smart grid and hazardous locations. These power supplies are IP20 rated.

Network Essentials License(default)	Features
Industrial Ethernet	CIP Ethernet/IP, IEEE 1588 PTP v2
Redundancy	Resilient Ethernet Protocol (REP) ring
Utility	Dying gasp

Table 11 highlights the compliance specifications for Cisco Catalyst IE3300 Rugged Series switches.

Table 11. Compliance Specifications¹

Descriptions	Specifications
Electromagnetic emissions	FCC 47 CFR Part 15 subpart B Class A
_	EN 55032/CISPR 32 Class A
	VCCI Class A
	AS/NZS CISPR 32 Class A
	CISPR 11 Class A
	ICES 003 Class A
	CNS 13438 Class A
	KN 32 Class A
	EN 300 386
Electromagnetic immunity	CISPR 35
,	EN 55024
	KN 35
	EN 61000-4-2 Electro Static Discharge (air – 15kV, contact – 8kV)
	EN 61000-4-3 Radiated RF (10V/m UTP, 20V/m STP)
	EN 61000-4-4 Electromagnetic Fast Transients (4kV)
	EN 61000-4-5 Surge (2KV/1KV Power, 4KV STP)
	EN 61000-4-6 Conducted RF (10V UTP)
	EN 61000-4-8 Power Frequency Magnetic Field (300A/m)
	EN 61000-4-10 Pulsed Magnetic Field (30 A/m)
	EN 61000-4-16 Conducted CM Disturbances (30V, Cont/ 300V, 1 sec)
	EN 61000-4-17 Ripple Immunity DC Power (10%)
	EN 61000-4-18 Damped Oscillatory Wave (2.5kV, 1MHz)
	EN-61000-4-29 DC Voltage Dips and Interruptions

Descriptions	Specifications
Industry standards	EN 61000-6-2 Industrial Immunity EN 61000-6-4 Industrial Emissions EN 61000-6-1 Light Industrial Immunity EN 61326-1 Measurement, Control & Laboratory Equipment IEEE 1613 Electric Power Stations Communications Networking EN/IEC 61850-3 Electric Substations Communications Networking EN50121-4 Railway – Signaling and Telecommunications Apparatus [test in progress] ODVA Industrial EtherNet/IP IP30
Safety standards and certifications	Information Technology Equipment: UL/CSA 60950-1,CB to IEC 60950-1 with all country deviations UL/CSA 62368-1, CB to IEC 62368-1 with all country deviations [test in progress] Industrial floor (control equipment) ² : UL/CSA 61010-2-201 CB report and certificate to IEC/EN 61010-2-201 Hazardous locations ² : UL121201(Class I, Div 2, groups A-D) CSA 213 (Class I, Div 2, groups A-D) UL/CSA 60079-0, -15 (Class I, Zone 2, Gc/IIC) IEC 60079-0, -15 IECEx test report (Class I, Zone 2, Gc/IIC) EN 60079-0, -15 ATEX certificate (Class I, Zone 2, Gc/IIC)
Operating environment	Operating temperature: -40°C to +70°C (40 LFM vented enclosure) -40°C to +60°C (sealed enclosure) -34°C to +75°C (Min. 200 LFM fan or blower-equipped enclosure) +85°C (type tested for 16 hours) Altitude: up to 15,000 feet
Storage environment	Temperature: -40°C to +85°C degrees Altitude: 15,000 feet IEC 60068-2-14
Humidity	Relative humidity of 5% to 95% non-condensing IEC 60068-2-78 IEC 60068-2-30
Shock and vibration	IEC 60068-2-27 (operational shock, 50G, 3ms, half sine) IEC 60068-2-27 (non-operational shock, 65-80G, 9ms, trapezoidal) MIL-STD-810, Method 514.4
Corrosion	EN 60068-2-52 (salt fog) - [test in progress] EN 60068-2-60 (flowing mixed gas) - [test in progress]

Descriptions	Specifications
Warranty	Five-year limited hardware warranty on all IE3300 product IDs and all Industrial Ethernet (IE) power supplies. See more information under the Warranty section

¹ For more detailed information on safety approved power/thermal ratings refer the Hardware Installation Guide

Table 12 highlights Mean-Time-Between-Failures (MTBF) for Cisco Catalyst IE3300 Rugged Series switches.

Table 12. MTBF Information

Product ID detail	Rated MTBF (hours)
IE-3300-8T2S-E	633,420
IE-3300-8P2S-E	611,350
IEM-3300-8T=	3,041,040
IEM-3300-8P=	2,931,233
IEM-3300-8S=	6,810,960
IEM-3300-16T=	1,594,210
IEM-3300-16P=	1,043,520
IEM-3300-6T2S=	3,729,130
IEM-3300-14T2S=	1,865,300

Table 13 highlights information about management and standards for Cisco Catalyst IE3300 Rugged Series switches.

Table 13. Management and Standards

Descriptions	Specifications	
IEEE standards	IEEE 802.1D MAC Bridges, STP	IEEE 802.3ah 100BASE-X SMF/MMF only
	IEEE 802.1p Layer2 COS prioritization	IEEE 802.3x full duplex on 10BASE-T
	IEEE 802.1q VLAN	IEEE 802.3 10BASE-T specification
	IEEE 802.1s Multiple Spanning-Trees	IEEE 802.3U 100BASE-TX specification
	IEEE 802.1w Rapid Spanning-Tree	IEEE 802.3ab 1000BASE-T specification
	IEEE 802.1x Port Access Authentication	IEEE 802.3z 1000BASE-X specification
	IEEE 802.1AB LLDP	IEEE 802.3af Power over Ethernet
	IEEE 802.3ad Link Aggregation (LACP)	IEEE 802.3at Power over Ethernet plus
	IEEE 1588v2 PTP Precision Time Protocol	

² In progress

Descriptions	Specifications			
RFC compliance	RFC 768: UDP	RFC 1157: SNMPv1		
·	RFC 783: TFTP	RFC 1901,1902-1907 SNMPv2		
	RFC 791: IPv4 protocol	RFC 2273-2275: SNMPv3		
	RFC 792: ICMP	RFC 2571: SNMP Management		
	RFC 793: TCP	RFC 1166: IP Addresses		
	RFC 826: ARP	RFC 1256: ICMP Router Discovery		
	RFC 854: Telnet	RFC 1305: NTP		
	RFC 959: FTP	RFC 951: BootP		
		RFC 1492: TACACS+		
		RFC 1493: Bridge MIB Objects		
		RFC 1534: DHCP and BOOTP interoperation		
		RFC 1542: Bootstrap Protocol		
		RFC 1643: Ethernet Interface MIB		
		RFC 1757: RMON		
		RFC 2068: HTTP		
		RFC 2131, 2132: DHCP		
		RFC 2236: IGMP v2		
		RFC 3376: IGMP v3		
		RFC 2474: DiffServ Precedence		
		RFC 3046: DHCP Relay Agent Information Option		
		RFC 3580: 802.1x RADIUS		
		RFC 4250-4252 SSH Protocol		
SNMP MIB objects	802.1X MIB	CISCO-IF-EXTENSION-MIB		
	CISCO-DHCP-SNOOPING-MIB	CISCO-IMAGE-MIB		
	CISCO-UDLDP-MIB	CISCO-MEMORY-POOL-MIB		
	CISCO-ENVMON-MIB	CISCO-PING-MIB		
	CISCO-PRIVATE-VLAN-MIB	SNMP-TARGET-EXT-MIB		
	CISCO-PAE-MIB	IF_MIB		
	Cisco-Port-QoS-MIB	ENTITY-MIB		
	CISCO-ERR-DISABLE-MIB	LLDP-EXT-PNO-MIB		
	CISCO- PROCESS-MIB	NOTIFICATION-LOG-MIB		
	LLDP-MIB	OLD-CISCO-CPU-MIB		
	CiscoMACNotification-MIB	ETHERLIKE-MIB		
	CISCO-CONFIG-COPY-MIB	OLD-CISCO-SYSTEM-MIB		
	LLDP-MED-MIB	OLD-CISCO-MEMORY-MIB		
	Bridge-MIB	RMON-MIB		
	CISCO-CAR-MIB	SNMP-COMMUNITY-MIB		
	CISCO-LAG-MIB	SNMP-FRAMEWORK-MIB		
	CISCO-SYSLOG-MIB	SNMP-PROXY-MIB		
	CISCO-FTP-CLIENT-MIB	SNMP-MPD-MIB		
	CISCO-VLAN-IFTABLE-RELATIONSHIP-MIB	SNMP-NOTIFICATION-MIB		
	CISCO-VLAN-MEMBERSHIP-MIB	SNMP-TARGET-MIB		

Descriptions	Specifications	
	Cisco-REP-MIB	SNMP-USM-MIB
	CISCO-PORT-STORM-CONTROL-MIB	CISCO-DATACOLLECTION-MIB
	CISCO-CDP-MIB	CISCO-CABLE-DIAG-MIB
	CISCO-IP-STAT-MIB	CISCO -PORT-SECURITY-MIB
	CISCO-LICENSE-MGMT-MIB	BULK_FILE_MIB
	CISCO-STP-EXTN-MIB	NAC-NAD-MIB
	CISCO-VTP-MIB	CISCO-ENTITY-ALARAM-MIB
	IEEE8023-LAG-MIB	SNMP-VIEW-BASED-ACM-MIB
	SMON-MIB	CISCO-MAC-AUTH-BYPASS-MIB
	CISCO-ACCESS-ENVMON-MIB	CISCO-AUTH-FRAMEWORK-MIB
	CISCO-CALLHOME-MIB	CISCO-BRIDGE-Ext-MIB
	CISCO-CONFIG-MAN-MIB	SNMPv2-MIB
	CISCO-FLASH-MIB	CISCO-ENTITY-VENDORTYPE-OID-MIB
		CISCO-PRODUCTS-MIB

Table 14 highlights information about supported SFPs for Cisco Catalyst IE3300 Rugged Series switches.

Table 14. SFP Support

Part number	Specifications	SFP type	Temperature range ¹	Maximum distance	Cable type	Dom support
GLC-FE-100FX-RGD	100BASE-FX	FE	IND	2 km	Multimode fiber (MMF)	No
GLC-FE-100LX-RGD	100BASE-LX10	FE	IND	10 km	Single-Mode Fiber (SMF)	No
GLC-FE-100FX	100BASE-FX	FE	COM	2 km	MMF	No
GLC-FE-100LX	100BASE-LX10	FE	COM	10 km	SMF	No
GLC-FE-100EX	100BASE-EX	FE	COM	40 km	SMF	No
GLC-FE-100ZX	100BASE-ZX	FE	COM	80 km	SMF	No
GLC-FE-100BX-U	100BASE-BX10	FE	COM	10 km	SMF	No
GLC-FE-100BX-D	100BASE-BX10	FE	COM	10 km	SMF	No
GLC-SX-MM-RGD	1000BASE-SX	GE	IND	220-550 m	MMF	Yes
GLC-LX-SM-RGD	1000BASE-LX/LH	GE	IND	550 m / 10 km	MMF / SMF	Yes
GLC-ZX-SM-RGD	1000BASE-ZX	GE	IND	70 km	SMF	Yes
SFP-GE-S	1000BASE-SX	GE	EXT	220-550 m	MMF	Yes
SFP-GE-L	1000BASE-LX/LH	GE	EXT	550 m / 10 km	MMF / SMF	Yes

Part number	Specifications	SFP type	Temperature range ¹	Maximum distance	Cable type	Dom support
SFP-GE-Z	1000BASE-ZX	GE	EXT	70 km	SMF	Yes
GLC-BX-U	1000BASE-BX10	GE	COM	10 km	SMF	Yes
GLC-BX-D	1000BASE-BX10	GE	COM	10 km	SMF	Yes
GLC-SX-MM	1000BASE-SX	GE	COM	220-550 m	MMF	Yes
GLC-LH-SM	1000BASE-LX/LH	GE	COM	550 m / 10 km	MMF / SMF	Yes
GLC-ZX-SM	1000BASE-ZX	GE	COM	70 km	SMF	Yes
GLC-EX-SMD	1000BASE-EX	GE	COM	40 km	SMF	Yes
GLC-TE	1000BASE-T	GE	EXT	100 M	Cat5e	No

 $^{^{\}mathtt{1}}$ If non-industrial SFPs (EXT, COM) are used, the switch operating temperature must be derated.

Ordering Information

Table 15 lists the ordering information for fixed system, expansion modules and memory that are commonly used with the Cisco Catalyst IE3300 switches.

Table 15. Ordering Information

Product ID detail	Description
IE-3300-8T2S-E	Cisco Catalyst IE3300 Rugged Series System, 8 non-PoE copper ports, 2 fiber SFPs, Network Essentials
IE-3300-8P2S-E	Cisco Catalyst IE3300 Rugged Series System, 8 PoE copper ports, 2 fiber SFPs, Network Essentials
IEM-3300-8T=	Cisco Catalyst IE3300 Rugged Series module, 8 non-PoE copper
IEM-3300-8P=	Cisco Catalyst IE3300 Rugged Series module, 8 PoE copper
IEM-3300-8S=	Cisco Catalyst IE3300 Rugged Series module, 8 SFP fiber
IEM-3300-16T=	Cisco Catalyst IE3300 Rugged Series module, 16 non-PoE copper
IEM-3300-16P=	Cisco Catalyst IE3300 Rugged Series module, 16 PoE copper
IEM-3300-6T2S=	Cisco Catalyst IE3300 Rugged Series module, 6 non-PoE copper, 2 SFP fiber
IEM-3300-14T2S=	Cisco Catalyst IE3300 Rugged Series module, 14 non-PoE copper, 2 SFP fiber
SD-IE-4GB=	IE 4GB SD memory card for IE
STK-RACK-DINRAIL=	19" DIN Rail mount kit

Warranty

Five-year limited HW warranty on all IE3300 PIDs and all IE Power Supplies (<u>see table 9 above</u>) See link below for more details on warranty <u>https://www.cisco.com/c/en/us/products/warranties/warranty-doc-c99-740591.html</u>.

Cisco Services

https://www.cisco.com/web/services/

Cisco Capital

Flexible payment solutions to help you achieve your objectives

Cisco Capital makes it easier to get the right technology to achieve your objectives, enable business transformation and help you stay competitive. We can help you reduce the total cost of ownership, conserve capital, and accelerate growth. In more than 100 countries, our flexible payment solutions can help you acquire hardware, software, services and complementary third-party equipment in easy, predictable payments. <u>Learn more</u>.

Americas Headquarters Cisco Systems, Inc. San Jose, CA Asia Pacific Headquarters Cisco Systems (USA) Pte. Ltd. Singapore **Europe Headquarters**Cisco Systems International BV Amsterdam,
The Netherlands

Cisco has more than 200 offices worldwide. Addresses, phone numbers, and fax numbers are listed on the Cisco Website at https://www.cisco.com/go/offices.

Cisco and the Cisco logo are trademarks or registered trademarks of Cisco and/or its affiliates in the U.S. and other countries. To view a list of Cisco trademarks, go to this URL: https://www.cisco.com/go/trademarks. Third-party trademarks mentioned are the property of their respective owners. The use of the word partner does not imply a partnership relationship between Cisco and any other company. (1110R)

Printed in USAs C78-741759-00 02/19