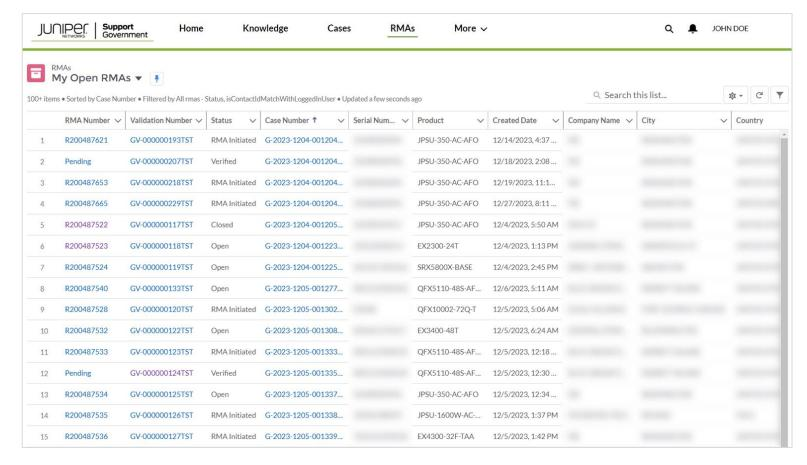


View and Manage RMAs

Navigation Guide: Government



RMAs



You can view and manage RMA requests for replacement hardware in the Juniper Support Portal.

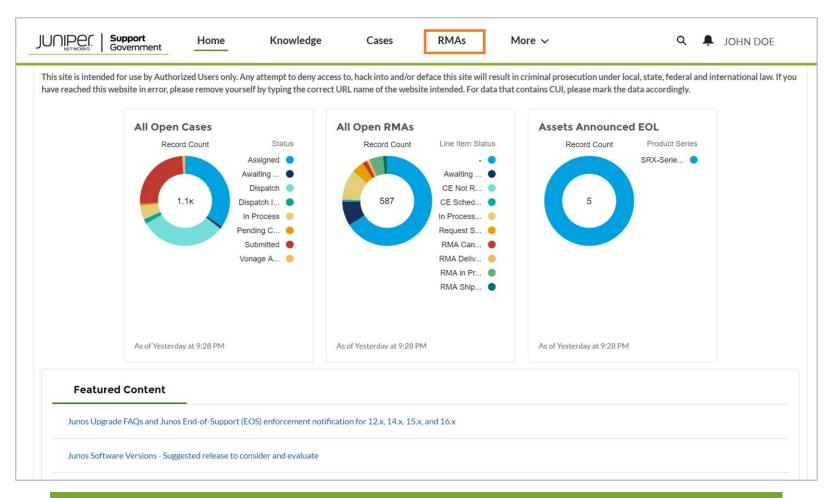


- You manage requests to create RMAs through the **Create Case** button in the **Cases** tab.
- This guide explains how to view and manage RMAs post-RMA creation.



The RMAs Section





Select **RMAs** to navigate to the RMAs section.



The navigation to the RMA section differs based on your screen resolution.



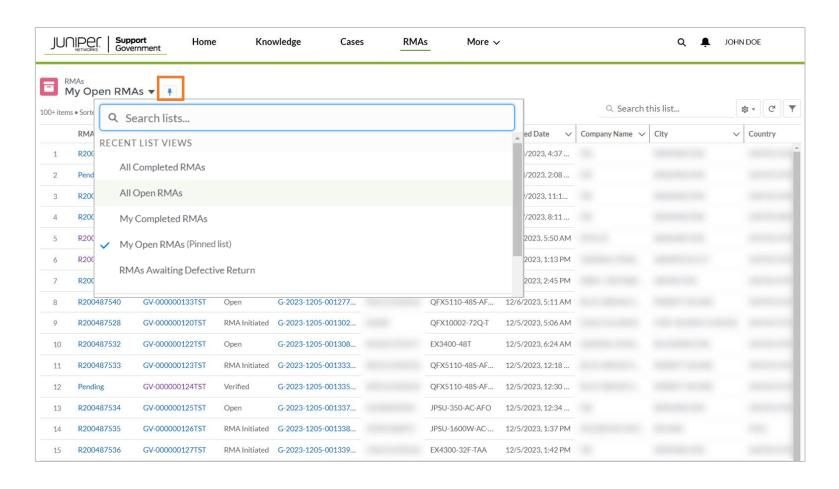


Manage RMAs



Access Multiple Views



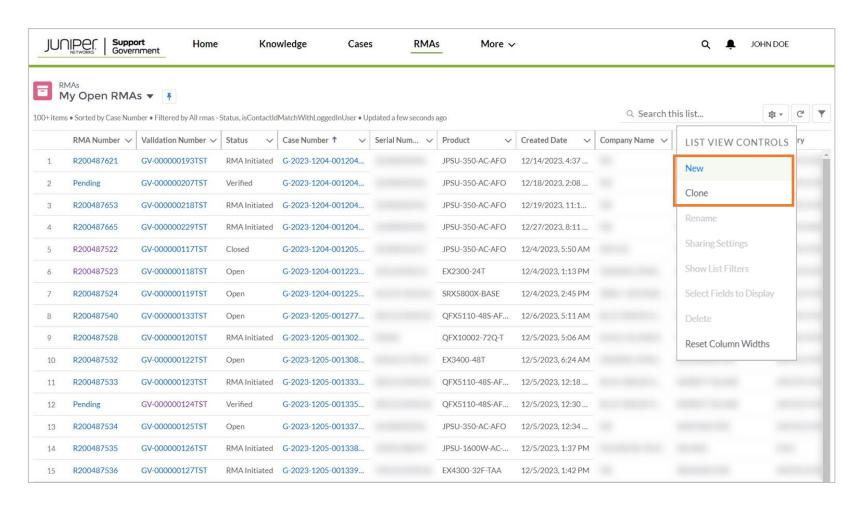


- The RMAs page provides a list of multiple view options.
- You can pin the view of your choice to display by default.



Create Views

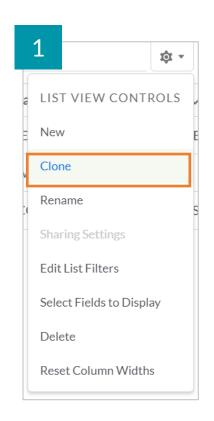


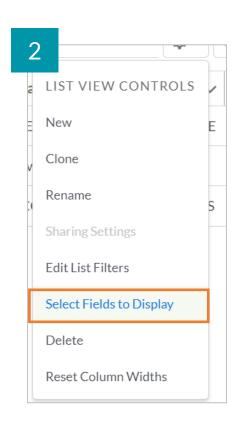


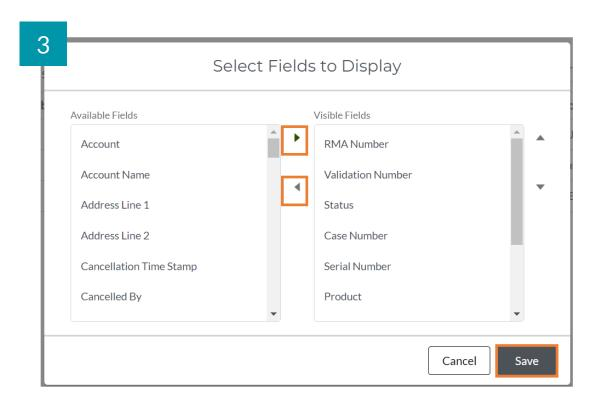
You can create new views or clone from existing views.



Select RMA Fields







You can select the fields you want to display in an RMA view by using the left and right arrows to remove or add the required fields.



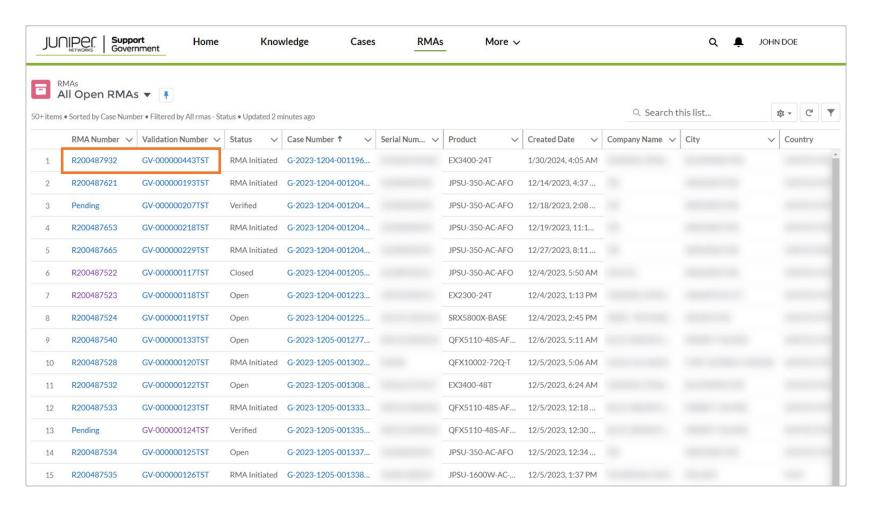


View RMAs



View an RMA





You can view an existing RMA record by clicking the RMA Number or the Validation Number in an RMA view.





DETAILS	RELATED	ASK A QUESTION
∨ RMA Inform	ation	
RMA Number		
R123456789		
Status		
Verified		
∨ Ship To Infor	rmation	
Company Name		
ABC COMPANY	'LLC	
Address Line 1		
3031 WORLD CO	OMMERCE WAY	
Address Line 2		
200		
City		
State		
Country		
Postal Code		
© 1999 - 2024 Junip All rights reserved	per Networks, Inc.	

An RMA record details are listed in three sections: Details, Related, and Ask a Question.





DETAILS DELATED AGE	(A OLIFCTION
DETAILS RELATED ASK	(A QUESTION
∨ RMA Information	
RMA Number	
R123456789	
Status	
Verified	

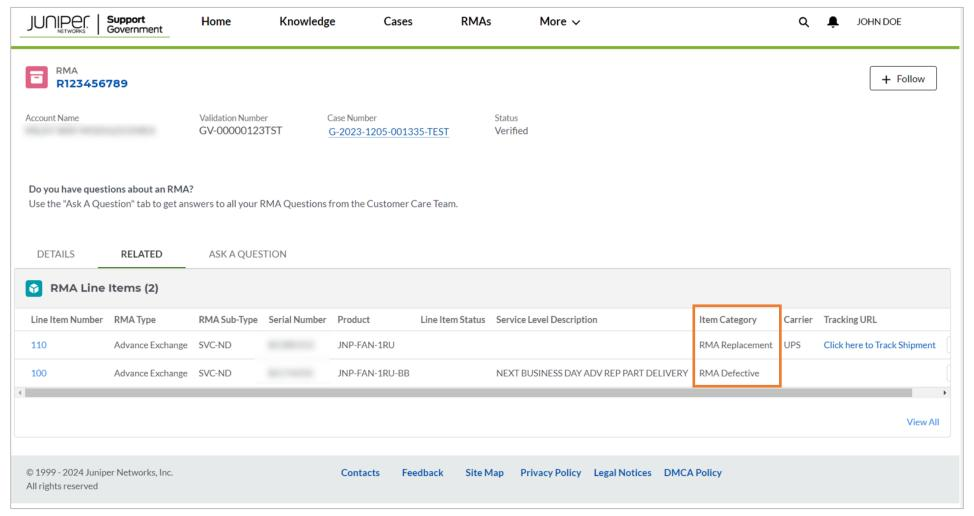
Get answers to all your RMA questions from the customer care team.

View RMA line-item information, including shipping details such as the Carrier and Tracking URLs.

View RMA header details such as status and shipping address information.



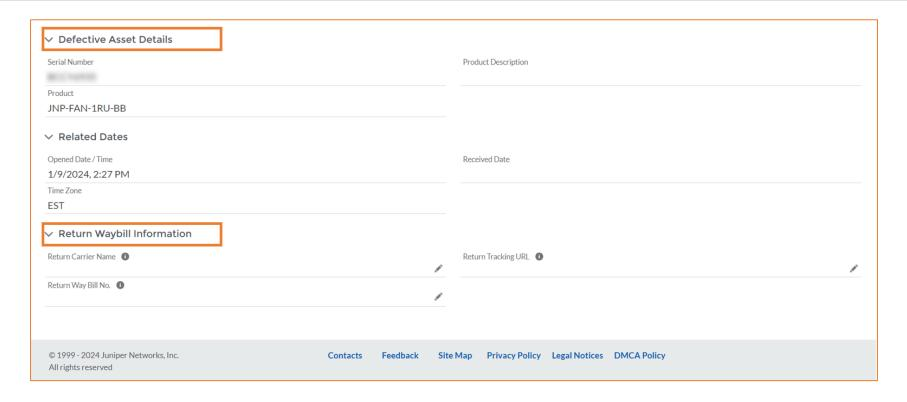




RMA Line Items in the Related section display the defective and replacement line-item information.







- Defective Asset Details: This section provides the details of the RMA defective product.
- **Return Waybill Information**: This section helps customers enter the name of the carrier service used to return the defective item and the return tracking number.





THANK YOU

