

RFID UHF fan beam antenna





RFID UHF fan beam antenna



Benefits:

- Slightly narrow beam in the long edge
- Wide beam in the short edge
- High gain
- Very thin form factor
- Cost effective

Applications:

- Time keeping of sport events
- Race timing
- Overhead loss prevention systems

- Toll systems
- Vehicle tracking

Product overview

Advantenna-p16 is a compact RFID UHF 6 elements patch antenna with circular polarization and a radiation pattern characterized by a 20° beam width in the direction of the antenna long edge and 90° in the direction of the antenna short edge. This radiation pattern makes this antenna ideal for many RFID applications such as:

- Time keeping of sport events, marathons, race timing
- Overhead loss prevention systems
- Portals
- Corridors
- Doors
- Toll systems
- Vehicle tracking

Connector options





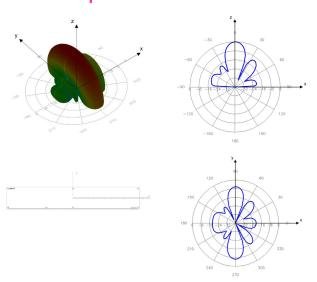


Flange straight

Flange right angle

Edge mount

Antenna radiation pattern



*Front-to-back ratio not drawn

🦅 @KeonnTech



RFID UHF fan beam antenna

Tecnical specifications



Operating Frequency EU Version	865 - 868 MHz (ETSI EN 302 208)				
Operating Frequency US Version	902 - 928 MHz (FCC part 15)				
Operating Detection distance	Up to 9 m				
Antenna Technology	Patch				
Radiation pattern	Fan beam				
Gain	EU version 9.4 dBiC (Typical), 9.5 dBiC (Max) 6.8 dBiL* US version 9.2 dBiC (Typical), 9.4 dBiC (Max) 6.8 dBiL*				
VSWR	<1.4:1				
Beam width (AZ / EL)	20° / 90°				
Sidelobe level	<-15 dB				
Front-to-Back Ratio	<-20 dB				
Polarization	Circular - RHCP (Right Hand Circular Polarization)				
Axial Ratio	EU version* At Boresight 0.6 dB At 3dB Beamwidth 0.5 dB (Typical), 2.5 dB (Max)				
	US version* At Boresight 0.6 dB At 3dB Beamwidth 1.0 dB (Typical), 2.8 dB (Max)				
Input Impedance	50 Ω				
Connector	SMA or MCX Flange, flange right angle, or edge mount (on the long side of the antenna)				
Regulation	ROHS - EU Directive 2015/863 WEEE - EU Directive 2012/19/EU REACH - EC No 1907/2006 ETSI EN 302 208				
IP rating	Indoor antenna IP68 Dust resistant, even in high concentration Immersion resistant (up to 1 m for up to 30 minutes)				
Temperature range	-20°C to +80°C				
Size excluding connector	837 mm x 137 mm x 3.3 mm 32.9 inches x 5.4 inches x 0.13 inches				
Size with edge mount connector	837 mm x 137 mm x 15 mm 32.9 inches x 5.4 inches x 0.6 inches				
Size with flange mount connector	837 mm x 137 mm x 8 mm 32.9 inches x 5.4 inches x 0.3 inches				
Antenna weight	725 g				

^{*}Measured at the center of the band

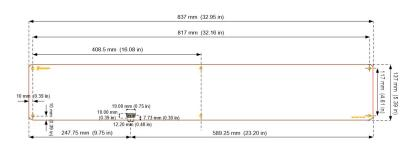


RFID UHF fan beam antenna

Mechanical specifications

With flange straight or flange right angle connector






Antenna Board Thickness = 3.3 mm (0.13 in)

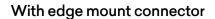
6 Holes \varnothing = 3.3 mm (0.13 in)


2 Holes \varnothing = 2.5 mm (0.10 in)

1 Holes Ø = 1.4 mm (0.06 in)


View from the side that radiates







View from the side that radiates





RFID UHF fan beam antenna

Product codes for ordering

ADAN-p16	FF	-	cs	COR	СТ	-	mmm	
								FF = frequency band
	EU							865,6 MHz - 867,6 MHz
	US							902,0 MHz - 928,0 MHz
								Connector shape
			EL					Edge mount, at the long side of the antenna
			FL					Flange straight
			FR					Flange right angle
								Connector orientation (only for right angle SMA connector)
								Default orientation
				90				Rotated 90° counterclockwise
				180				Rotated 180° counterclockwise
				270				Rotated 270° counterclockwise
								Connector type
					SMA			SMA connector
					MCX			MCX connector (only available in edge mount and flange straight)
								Model
							200	Model number

Examples:

ADAN-p16EU-ELSMA-200:

- Advantenna-**p16**
- Frequency band: 865,6 MHz 867,6 MHz
- Edge mount connector, placed at the long side of the antenna
- SMA connector
- Model 200

ADAN-p16US-FRSMA-200:

- Advantenna-p16
- Frequency band: 902,0 MHz 928,0 Mhz
- Flange right angle connector
- Default connector orientation
- SMA connector
- Model 200

ADAN-p16EU-FR270SMA-200:

- Advantenna-**p16**
- Frequency band: 865,6 MHz 867,6 MHz
- Flange right angle connector
- Connector rotated 270o counterclockwise
- SMA connector
- Model 200

Disposal of the product

Do not dispose the product in municipal or household waste. Please check your local regulations for disposal/recycle of electronic products.









Copyright © Keonn Technologies S.L. All rights reserved.

Information in this publication supersedes all earlier versions. Specifications subject to change without notice.

