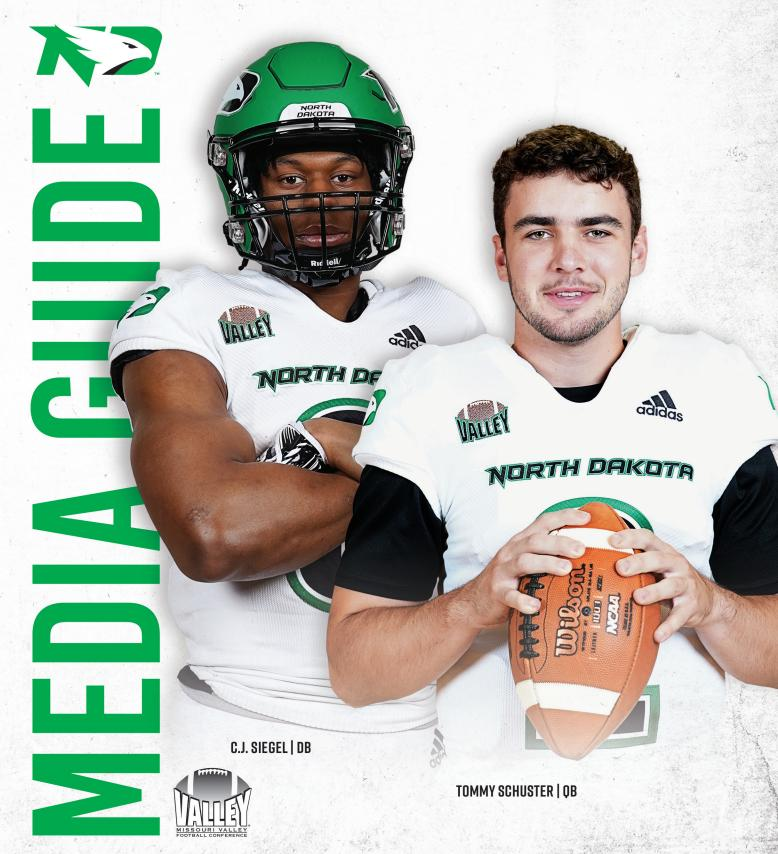
2023 NORTH DAKOTA FOOTBALL



2023 MEDIA GUIDE

Table of Contents1
THE UNIVERSITY Dr. Andrew Armacost
GENERAL INFORMATION
Quick Facts8
Media Information 9
Alerus Center
FOOTBALL STAFF Head Coach Bubba Schweigert
Assistant Coaches
Danny Freund
Joel Schwenzfeier15
Shawn Kostich16
Joe Pawlak17
Austin Flyger17
Sam King18
Travis Stepps18
Tom Dosch
Donnell Kirkwood Jr
Carl Reinholz20
Support Staff
Nate Baukol
Travis Kahlbaugh 20
Joe Caulfield21

Tyler Wells......21

FOOTBALL HISTORY

CREDITS

The 2023 University of North Dakota football media guide is a production of the UND Athletics Communications office. The guide was written and edited by UND Director of Communications Tyler Wells. Editorial assistance was also provided by the Assistant A.D. for Communications & Content Alec Stocker Johnson.

Special thanks to Chuck Kimmerle, the Dallas Cowboys, Los Angeles Chargers, Hamilton Tiger-Cats and Winnipeg Blue Bombers for allocated photo use. All other photos are UND athletics file photos except where noted.

Cover design by Amy Chandler, UND Athletics.



PRESIDENT Andrew Armacost



Andrew Armacost was chosen by the State Board of Higher Education to serve as the University of North Dakota's 13th president on Dec. 3, 2019. He succeeds Mark Kennedy and Dr. Joshua Wynne, vice president for health affairs and dean of the School of Medicine & Health Sciences at UND, who has served as interim president since Kennedy's departure.

Armacost officially began his tenure as UND President on June 1, 2020.

Armacost recently completed his service as the Dean of the Faculty at the U.S. Air Force Academy. With

more than 30 years on active duty and 20 years at the Academy, Armacost served in the rank of Brigadier General as the chief academic officer for this nationally ranked institution. He had direct responsibility for a faculty of 550, an academic program with 31 majors, and a student body of 4,300. He has been a champion of shared governance, academic freedom, inclusion, student growth, and applied learning and research. The Academy's sponsored research program of more than \$50 million annually made it the nation's top-funded research program among undergraduate schools.

Prior to that role, Armacost served as the head of the Academy's AACSB-accredited business management program, leading 40 faculty members and the Academy's largest academic major. As a faculty member, he attained the academic rank of Professor, while sustaining a particular focus on developing and delivering applied learning opportunities for his students. His additional service to the Air Force has included assignments as the Chief Analyst at Air Force Space Command and as a program manager for systems supporting the intelligence community and the White House.

He has been widely recognized for his disciplinary expertise, academic leadership, and commitment to interdisciplinary learning. His lifetime of work, as both scholar and leader, earned him recent recognition as a Fellow of the Institution for Operations Research and the Management Sciences and lifetime achievement awards from both the Air Force and the Military Operations Research Society. In addition, he has received numerous teaching, research, and curriculum design awards at the institutional, national, and international levels.

Armacost has been an active member of state and local non-profit boards, including an inaugural member of the Colorado Innovation Network, and a founding advisor to the QUAD Initiative, a collaboration between local colleges to craft innovative solutions for community organizations in Colorado Springs, Colo. He has been similarly active in support of academic bodies, including service on the Board of Directors of the Military Operations Research Society and key editorial roles for professional journals.

As a former student-athlete and campus leader at Northwestern University, Armacost is a strong proponent of providing curricular and extra-curricular opportunities that promote growth and development in all students and the opportunity to leverage education for a better society. His degrees include a Bachelor of Science in Industrial Engineering from Northwestern, and a Master of Science and Ph.D. in Operations Research from the Massachusetts Institute of Technology.



Kathy and Dr. Armacost are the proud parents of Ava, a 2018 graduate of Northwestern University (Cognitive Science), and Audrey, a 2020 graduate of the University of Oklahoma (Drama). A graduate of Old Dominion University with a B.A. in Speech Communications, Kathy has been a great partner in building a sense of community, wherever they have lived, to include the Air Force Academy in the City of Colorado Springs. Her volunteer service has included work on the board of directors for the Pikes Peak Performance Company and significant committee work in strategic planning for local school districts. She brings that same strong sense of service and selflessness to UND and the City of Grand Forks.



ATHI ETICS DIRECTOR

Bill Chaves was named director of athletics at the University of North Dakota on Jan. 13, 2018, and officially began his tenure at the helm of UND Athletics on March 1, 2018. A two-time recipient of national Athletic Director of the Year honors, Chaves came to Grand Forks after having spent the previous decade as director of athletics at Eastern Washington University.

Chaves was honored in 2015-16 for the second time by the National Association of Collegiate Directors of Athletics (NACDA) as one of 28 winners of the Under Armour AD of the Year Award (ADOY). One of four athletic directors in the NCAA Football Championship Subdivision to be honored, Chaves had also previously won the honor in 2012-13.

Highlighted by the installation of the first-ever red synthetic surface in America, the tenure of Chaves at EWU was punctuated by progress and innovation – but with a definite eye toward the future. He played an integral role in advancing an overall athletics facility vision for the department. His accomplishments also included several key revenue generation initiatives which played a major part in growing EWU's athletic department with an eye toward keeping pace with other NCAA Division I programs.

In 2015, Chaves was appointed to the NCAA Division I Council representing the Big Sky and served for three years. During his time on the council, he also served on the competition oversight committee and on the women's basketball oversight committee.

Recently, Chaves was the only Division I athletic director to serve on the 2-year NCAA Governance Working Group as requested by the NCAA's Board of Directors. He also has served on a national working group that studied transfers.

In addition, Chaves served four years (2008-12) on the NCAA Administration Cabinet and in his last year served as chair. He also spent 2013-14 on the NCAA Committee on Sportsmanship and Ethical Conduct.

Chaves came to Eastern after three years as an associate athletic director for external affairs at Baylor University. He has vast experience in marketing and development at several schools, including two years at Northern Colorado (1999-2001), which became a member of the Big Sky in the 2006-07 school year.

The high point of Eastern's existence in NCAA Division I and the Big Sky Conference came under the direction of Chaves. Eastern's football program won its final 11 games of the 2010 season and captured the NCAA Division I Championship. It was Eastern's fourth national team title, but its first as a member of NCAA Division I. The football program also advanced to the semifinals in 2012, 2013 and 2016.

He provided the initial idea and was a driving force in having Eastern's football field at Roos Field (formerly Woodward Field) re-surfaced in red. The project was completed in September 2010 and the Eagles were 8-0 on the red Sprinturf surface at "The Inferno" en route to the national title.

Besides the turf project, his tenure in Cheney, Wash., included several key fundraising initiatives to help the athletic department grow and keep pace with other NCAA Division I programs. Most recently, as part of a \$1.1 million project, EWU installed a new videoboard/scoreboard at Roos Field and a new videoboard at Reese Court. In addition, a seating project at Reese Court provided new seating options and upgrades for fans for the 2012-13 school year and beyond.

Eastern also completed a \$1.5 million locker-room project that enhanced all of Eastern's 14 athletic programs. His guidance also helped provide a new throws area for the track and field program, as well as improvements to the strength and conditioning center and a dedicated student-athlete academic facility.

Eastern's success on the field and in the classroom was also impressive. EWU's sports teams have had collective grade point averages in excess of 3.3 and have had a greater than 3.0 GPA since the Fall Quarter of 2007.

In the 2009-10 school year, Eastern won its first Big Sky Presidents' Cup Award. The winner of this award is determined by overall athletic success combined with team grade point averages, graduation rates, and all-conference performers with grade point averages of at least 3.0. The Eagles jumped to the top of the Presidents' Cup standings with a first-place finish in academics, compiling the highest overall grade point average in the league at 3.244.



Eastern added its second and third President's Cup trophies in 2014-15 and 2015-16 while finishing second in 2016-17 to North Dakota.

EWU's football program had seven playoff berths in an 11-year span (2007-17) under Chaves. The women's basketball program won the Big Sky regular-season title in the 2009-10 school year and appeared in three NIT Tournaments (2010-2013-2015) – winning it's first-ever national postseason game in 2015.

Under Chaves' leadership, the men's basketball team made their second alltime appearance in the NCAA tournament in 2015 by virtue of winning the Big Sky Tournament in Missoula, Mont. In 2016, the men's program won its first-ever postseason game as a member of NCAA Division I with a victory over Pepperdine in the College Basketball Invitational.

His first year at the helm at EWU began with the football team finishing 9-4 and advancing to the quarterfinals of the 2007 NCAA FCS Playoffs. Also in 2007-08, Eastern won the Big Sky title in men's tennis – Eastern's first-ever championship in that sport.

In his second year at the helm, Eastern's volleyball program won the Big Sky regular season title and host status for the 2009 league tournament.

Chaves has also served on the Big Sky Championship and Competition Committee since 2008, including as chair from 2010-12. Since 2010 he has also served on the league's Eligibility Committee.

Besides three years at Baylor, Chaves was also at the University of Massachusetts-Amherst as an assistant athletic director (2002-04) and at Northeastern University as director of external affairs for the athletic department (2001-02).

Chaves was also sports information director from 1990-95 at Quinnipiac University in Hamden, Conn. Chaves received his bachelor's degree in sports administration from Saint Thomas University in Miami Gardens, Fla., in 1988. He received the first of two master's degrees from Oklahoma State in 1991 in health, physical education and leisure. He earned a second master's degree in sport management in 1999 from Massachusetts.

Chaves was born June 2, 1966. He and his wife, Liz, have a daughter, Erin, and two sons, Derek and Kevin.



North Dakota Head Coaches



Mallory Bernhard Women's Basketball



Brad Berry



Tom Boysen



Kris Kroetsch



Chris Logan



Paul Sather



Bubba Schweigert



Todd Schaefer Men's Golf



Tom Scott Cross Country



Jordan Stevens



Jesse Tupac



Jim Vahrenkamp

All-time UND Conference Championships

Regular Season

Baseball

1962 (NCC Co-Champs), 1967 (NCC)

Men's Basketball

1927-28 (NCC), 1933-34 (NCC), 1934-35 (NCC), 1935-36 (NCC), 1936-37 (NCC), 1953-54 (NCC Co-Champs), 1954-55 (NCC), 1964-65 (NCC), 1965-66 (NCC), 1966-67 (NCC), 1973-74 (NCC), 1974-75 (NCC), 1975-76 (NCC Co-Champs), 1976-77 (NCC), 1981-82 (NCC), 1989-90 (NCC), 1990-91 (NCC), 1994-95 (NCC Co-Champs), 2016-17 (Big Sky)

Women's Basketball

1989-90 (NCC), 1990-91 (NCC), 1992-93 (NCC Co-Champs), 1993-94 (NCC), 1997-98 (NCC), 1998-99 (NCC), 2000-01 (NCC), 2001-02 (NCC), 2004-05 (NCC), 2005-06 (NCC), 2006-07 (NCC), 2009-10 (Great West), 2011-12 (Great West), 2013-14 (Big Sky Co-Champs), 2016-17 (Big Sky Co-Champs)

Men's Cross Country

1968 (NCC)

Women's Cross Country

1992 (NCC), 1994 (NCC), 1996 (NCC), 2001 (NCC), 2006 (NCC)

Football

1928 (NCC), 1929 (NCC), 1930 (NCC), 1931 (NCC), 1934 (NCC), 1936 (NCC), 1937 (NCC), 1939 (NCC Co-Champs), 1958 (NCC), 1964 (NCC Co-Champs), 1966 (NCC Co-Champs), 1971 (NCC), 1972 (NCC Co-Champs), 1974 (NCC Co-Champs), 1975 (NCC), 1979 (NCC), 1993 (NCC), 1994 (NCC Co-Champs), 1975 (NCC), 1995 (NCC), 1999 (NCC Co-Champs), 2001 (NCC), 2003 (NCC), 2005 (NCC Co-Champs), 2006 (NCC Co-Champs), 2011 (Great West Co-Champs), 2016 (Big Sky Co-Champs), 2020 (Missouri Valley Co-Champs)

Men's Golf

1937 (NCC), 1942 (NCC), 1956 (NCC), 1963 (NCC), 1964 (NCC), 1965 (NCC), 1966 (NCC), 1968 (NCC), 1970 (NCC), 1974 (NCC), 1979 (NCC), 1980 (NCC), 1981 (NCC), 1982 (NCC), 1996 (NCC), 1997 (NCC), 1998 (NCC), 1999 (NCC)

Women's Golf

1997 (NCC), 2005 (NCC)

Men's Hockey

1957-58 (WCHA Co-Champs), 1962-63 (WCHA Co-Champs), 1964-65 (WCHA), 1966-67 (WCHA), 1978-79 (WCHA), 1979-80 (WCHA), 1981-82 (WCHA), 1986-87 (WCHA), 1996-97 (WCHA Co-Champs), 1997-98 (WCHA), 1998-99 (WCHA), 2000-01 (WCHA), 2003-04 (WCHA), 2008-09 (WCHA), 2010-2011 (WCHA), 2014-15 (NCHC), 2015-16 (NCHC), 2019-20 (NCHC), 2020-21 (NCHC), 2021-22 (NCHC)

Softball

2010 (Great West)

Men's Swimming & Diving

1986 (NCC), 1987 (NCC), 1988 (NCC), 1989 (NCC), 1990 (NCC), 1991 (NCC), 1992 (NCC), 1993 (NCC), 1994 (NCC), 1995 (NCC), 1996 (NCC), 1998 (NCC), 2000 (NCC), 2001 (NCC), 2002 (NCC), 2003 (NCC), 2004 (NCC), 2005 (NCC), 2006 (NCC), 2007 (NCC), 2008 (NCC)

Women's Swimming & Diving

1982 (NCC), 1983 (NCC), 1984 (NCC), 1985 (NCC), 1986 (NCC), 1987 (NCC), 1988 (NCC), 1989 (NCC), 1990 (NCC), 1991 (NCC Co-Champs), 1992 (NCC), 1993 (NCC), 1994 (NCC), 1995 (NCC), 1996 (NCC), 1997 (NCC), 1998 (NCC), 1999 (NCC), 2000 (NCC), 2001 (NCC), 2002 (NCC), 2003 (NCC), 2004 (NCC), 2006 (NCC), 2007 (NCC)

Men's Tennis

1923 (NCC Doubles), 1928 (NCC Singles & Doubles), 1937 (NCC Singles & Doubles), 1940 (Singles & Doubles), 1979 (NCC), 1984 (NCC), 1985 (NCC), 1989 (NCC)

Women's Tennis

1984 (NCC), 2003 (NCC), 2004 (NCC), 2008 (NCC)

Men's Track & Field

1933 (NCC), 1934 (NCC), 1937 (NCC), 1938 (NCC)

Volleyball

2009 (Great West), 2010 (Great West), 2011 (Great West), 2013 (Big Sky Co-Champs), 2016 (Big Sky)



2023 MEDIA GUIDE

The University of North Dakota boasts a proud history of varsity athletics nicknames. UND's first official nickname was the "Flickertails," although its origin remains somewhat a mystery. The nickname made its first public appearance in a *Grand Forks Herald* account of UND's football loss to Minnesota on Oct. 8, 1904, 15 years after UND's first athletics contest was played. According to Lee Bohnet's *A Century of UND Sports*, "the author was not identified, but there is strong evidence the nickname was coined by a Minneapolis sportswriter who may have covered the game for the Herald. The writer lauded the fighting spirit of the North Dakota players."

In 1911, UND's student body officially adopted "Flickertails" as its nickname. UND would remain known as the "Flickertails" (as well, unofficially, as the "Nodaks") for a third of a century, establishing an early athletics history.

In the fall of 1930, the university adopted the nickname "Sioux" for its varsity teams following a successful renaming campaign by the *Dakota Student*, UND's student newspaper. The word "Fighting" was later added and UND would be known as the "Fighting Sioux" until the summer of 2012.

The university utilized several "Fighting Sioux" logos throughout the decades, perhaps most notably the green geometric logo introduced in 1976 and the most recent full-color logo was unveiled in 1999. The former was designed by an artist at the UND News Bureau with input from American Indian students, while the latter was created by noted Native American artist and UND alum Bennett Brien.

The University of North Dakota officially retired its longtime "Fighting Sioux" nickname and logo prior to the 2012-13 athletics season. Following the retirement of the Fighting Sioux nickname, UND's varsity athletics teams operated without an official nickname for three seasons.

On Nov. 18, 2015, UND began a new chapter in its athletics history when President Robert Kelley announced that 'Fighting Hawks' would be the University's new athletics nickname effective immediately.

With a new nickname selected, Kelley also announced that the University would begin the process of developing, selecting and implementing a visual identity to accompany the name. In June 2016, Interim President Edward T. Schafer introduced the new Fighting Hawks primary mark (top right) at a ceremony at the UND Athletics High Performance Center.

Please refer to our programs as: North Dakota, UND, Fighting Hawks, Hawks or NoDak.




Following the University's first athletic competition in 1889, UND's earliest teams were known unofficially as the "Nodaks" (pictured above is the 1896 football team). The "Flickertails" nickname made its first appearance in a 1904 Grand Forks Herald article and was officially adopted in 1911.



UND adopted its current Fighting Hawks mark in June 2016. The primary logo features a stoic hawk head icon emphasized by a resolute hawk eye to personify the persistence, hard work and determination of UND student-athletes. The icon rests within an "ND" ligature to place UND Athletics at the heart of North Dakota.



The University of North Dakota adopted the interlocking ND as its official logo during the summer of 2012 following the retirement of the Fighting Sioux nickname and logo. The interlocking ND servied as UND Athletics' primary logo until June 2016.







The geometric Fighting Sioux logo was introduced in 1976 and remained in use through the 1999-2000 season.

The current University of North Dakota logo has been in use since the close of Centennial year activities in 1984. It serves as the official logo of the University, but typically is not used for athletics purposes.





ALL-TIME ACADEMIC ALL-AMERICANS

A longtime hallmark of North Dakota Athletics has been academic excellence.


Since making the transition to Division I competition in 2008-09, UND's studentathletes have earned 30 Academic All-America honors, 16 NCAA Postgraduate Scholarships, and five prestigious NCAA academic awards.

UND established its academic reputation with 64 Academic All-Americans at the Division II level, fourth-most all-time among DII schools.

Soccer 2018

Softball

Olivia Swenson



Outfielder and kinesiology major Taylor Nadler became UND's most recent CoSIDA Academic All-American when she earned first-team honors as a senior in 2018.

Baseba 1978 2014	Lowell Schweigert	2nd Team 3rd Team
Basket 1977	ball (M) Fred Lukens	3rd Team
Basket 1985 1992 1994 1999 2000 2003 2003	Jenny Walter Tracey Pudenz Jaime Pudenz Jaime Pudenz Jenny Boll	2nd Team 1st Team 1st Team 3rd Team 2nd Team 3rd Team 3rd Team
Footbal 1975 1977 1984 1988 1988 1988 1992 1996 1996 1998 2001 2002 2003 2005 2005 2006 2006 2007 2007 2008 2008 2008 2008 2009 2009	Fred Slone Fred Slone Glen Kucera Kurt Otto Chuck Clairmont Rusty Ekness Matt Gulseth Mark Ewen Tim Gelinske Tim Tibesar Marcus McKenzie Brant Grimes Mac Schneider Jesse Ahlers Jeff Glas Digger Anderson Danny Gagner Weston Dressler Michael Greenwood Mitch Braegelmann Weston Dressler Rory Manke Mitch Braegelmann Rory Manke Andrew Miller Brady Trenbeath Brandon Hellevang Nick Nolte	2nd Team 2nd Team 1st Team 2nd Team 1st Team 1st Team 1st Team 2nd Team 1st Team 1st Team 1st Team 1st Team 1st Team 2nd Team
Golf (W 2009) Amanda Kaler	2nd Team
Hockey 2000 2001 2009 2014 2015	(M) Karl Goehring Karl Goehring Chay Genoway Nick Mattson Nick Mattson	2nd Team 1st Team 3rd Team 3rd Team 2nd Team
Hockey 2012 2013 2013 2014 2015 2016	Jocelyne Lamoureux Jocelyne Lamoureux Monique Lamoureux Shelby Amsley-Benzie Shelby Amsley-Benzie Shelby Amsley-Benzie	2nd Team 1st Team 3rd Team 3rd Team 1st Team 1st Team


Softbal		
2002	Holly Bonk	3rd Team
2007	Casie Hanson	3rd Team
2008	Casie Hanson	1st Team
2010	Casie Hanson	1st Team
2018	Taylor Nadler	1st Team
2010	Taylor Naulei	1St Tealli
Curimam	ing 0 Diving (M)	
3WIIIIIII	ing & Diving (M) Carlo Waldfried	0 J T
1993	Carlo Waldirled	3rd Team
1999	Ryan Requist	2nd Team
2000	Ryan Requist	1st Team
2001	Ryan Requist	1st Team
2002	Sebastian Andersson	3rd Team
2004	Sebastian Andersson	2nd Team
Swimm	ing & Diving (W)	
1984	Kim Edwards	3rd Team
1985	Kim Edwards	2nd Team
1990	Janine Etchepare	2nd Team
1991	Janine Etchepare	1st Team
2001	Katie Bjerke	2nd Team
2002	Katie Bjerke	1st Team
2006	Lauren Mickelson	3rd Team
2017	Steph Frey	3rd Team
2017	Stephritey	Jiu Tealli
Tonnio	(W)	
Tennis		Ord Toom
2006	Erin Sullivan	3rd Team
2021	Kaede Amano	3rd Team
	F: 11/0 0 . (18)	
	Field/Cross Country (M)	4
1989	Steve Burian	1st Team
1990	Steve Burian	1st Team
1999	Marc Sondreal	1st Team
1999 2002	Marc Sondreal Mike Backes	1st Team 1st Team
		1st Team
2002 2016	Mike Backes Jimmy Evers	1st Team 1st Team
2002 2016	Mike Backes	1st Team 1st Team 2nd Team
2002 2016	Mike Backes Jimmy Evers	1st Team 1st Team 2nd Team
2002 2016 Track 8 1984	Mike Backes Jimmy Evers Field/Cross Country (W) Kari McIntire	1st Team 1st Team
2002 2016 Track & 1984 1985	Mike Backes Jimmy Evers Field/Cross Country (W) Kari McIntire Kari McIntire	1st Team 1st Team 2nd Team 3rd Team 2nd Team
2002 2016 Track & 1984 1985 1992	Mike Backes Jimmy Evers Field/Cross Country (W) Kari McIntire Kari McIntire Steph Bruening	1st Team 1st Team 2nd Team 3rd Team 2nd Team 2nd Team
2002 2016 Track & 1984 1985 1992 1993	Mike Backes Jimmy Evers Field/Cross Country (W) Kari McIntire Kari McIntire Steph Bruening Steph Bruening	1st Team 1st Team 2nd Team 3rd Team 2nd Team 2nd Team 1st Team
2002 2016 Track & 1984 1985 1992 1993 1994	Mike Backes Jimmy Evers Field/Cross Country (W) Kari McIntire Kari McIntire Steph Bruening Steph Bruening Steph Bruening	1st Team 1st Team 2nd Team 3rd Team 2nd Team 2nd Team 1st Team
2002 2016 Track & 1984 1985 1992 1993 1994 2010	Mike Backes Jimmy Evers Field/Cross Country (W) Kari McIntire Kari McIntire Steph Bruening Steph Bruening Steph Bruening Kristi Dahlheimer	1st Team 1st Team 2nd Team 3rd Team 2nd Team 2nd Team 1st Team 2nd Team 2nd Team
2002 2016 Track 8 1984 1985 1992 1993 1994 2010 2012	Mike Backes Jimmy Evers Field/Cross Country (W) Kari McIntire Kari McIntire Steph Bruening Steph Bruening Steph Bruening Kristi Dahlheimer Lindsay Anderson	1st Team 1st Team 2nd Team 2nd Team 2nd Team 2nd Team 1st Team 1st Team 3rd Team 3rd Team
2002 2016 Track & 1984 1985 1992 1993 1994 2010	Mike Backes Jimmy Evers Field/Cross Country (W) Kari McIntire Kari McIntire Steph Bruening Steph Bruening Steph Bruening Kristi Dahlheimer	1st Team 1st Team 2nd Team 3rd Team 2nd Team 2nd Team 1st Team 2nd Team 2nd Team
2002 2016 Track & 1984 1985 1992 1993 1994 2010 2012 2013	Mike Backes Jimmy Evers Field/Cross Country (W) Kari McIntire Kari McIntire Steph Bruening Steph Bruening Steph Bruening Kristi Dahlheimer Lindsay Anderson Kirsten Haas	1st Team 1st Team 2nd Team 2nd Team 2nd Team 2nd Team 1st Team 1st Team 3rd Team 3rd Team
2002 2016 Track & 1984 1985 1992 1993 1994 2010 2012 2013 Volleyb	Mike Backes Jimmy Evers Field/Cross Country (W) Kari McIntire Kari McIntire Steph Bruening Steph Bruening Steph Bruening Kristi Dahlheimer Lindsay Anderson Kirsten Haas	1st Team 1st Team 2nd Team 2nd Team 2nd Team 1st Team 1st Team 2nd Team 3rd Team 3rd Team 3rd Team
2002 2016 Track 8 1984 1992 1993 1994 2010 2012 2013 Volleyb 1991	Mike Backes Jimmy Evers Field/Cross Country (W) Kari McIntire Kari McIntire Steph Bruening Steph Bruening Steph Bruening Kristi Dahlheimer Lindsay Anderson Kirsten Haas all Karla Danielson	1st Team 1st Team 2nd Team 2nd Team 2nd Team 2nd Team 1st Team 2nd Team 3rd Team 3rd Team 3rd Team
2002 2016 Track 8 1984 1985 1992 1993 1994 2010 2012 2013 Volleyb 1991 2002	Mike Backes Jimmy Evers Field/Cross Country (W) Kari McIntire Kari McIntire Steph Bruening Steph Bruening Steph Bruening Kristi Dahlheimer Lindsay Anderson Kirsten Haas All Karla Danielson Kate Cahill	1st Team 1st Team 2nd Team 2nd Team 2nd Team 2nd Team 1st Team 1st Team 3rd Team 3rd Team 3rd Team 3rd Team 3rd Team
2002 2016 Track 8 1984 1985 1992 1993 1994 2010 2012 2013 Volleyb 1991 2002 2013	Mike Backes Jimmy Evers Field/Cross Country (W) Kari McIntire Kari McIntire Steph Bruening Steph Bruening Steph Bruening Kristi Dahlheimer Lindsay Anderson Kirsten Haas all Karla Danielson Kate Cahill Ronni Munkeby	1st Team 1st Team 2nd Team 2nd Team 2nd Team 2nd Team 1st Team 1st Team 3rd Team
2002 2016 Track 8 1984 1985 1992 1993 1994 2010 2012 2013 Volleyb 1991 2002	Mike Backes Jimmy Evers Field/Cross Country (W) Kari McIntire Kari McIntire Steph Bruening Steph Bruening Steph Bruening Kristi Dahlheimer Lindsay Anderson Kirsten Haas All Karla Danielson Kate Cahill	1st Team 1st Team 2nd Team 2nd Team 2nd Team 2nd Team 1st Team 1st Team 3rd Team 3rd Team 3rd Team 3rd Team 3rd Team
2002 2016 Track 8 1984 1992 1993 1994 2010 2012 2013 Volleyb 1991 2002 2013 2015	Mike Backes Jimmy Evers Field/Cross Country (W) Kari McIntire Kari McIntire Steph Bruening Steph Bruening Steph Bruening Kristi Dahlheimer Lindsay Anderson Kirsten Haas all Karla Danielson Kate Cahill Ronni Munkeby Lauren Clarke	1st Team 1st Team 2nd Team 2nd Team 2nd Team 2nd Team 1st Team 1st Team 3rd Team
2002 2016 Track 8 1984 1995 1992 1993 2010 2012 2013 Volleyb 1991 2002 2013 2015 Wrestlii	Mike Backes Jimmy Evers Field/Cross Country (W) Kari McIntire Kari McIntire Steph Bruening Steph Bruening Steph Bruening Kristi Dahlheimer Lindsay Anderson Kirsten Haas all Karla Danielson Kate Cahill Ronni Munkeby Lauren Clarke	1st Team 1st Team 2nd Team 2nd Team 2nd Team 2nd Team 1st Team 1st Team 3rd Team
2002 2016 Track 8 1984 1985 1992 1993 1994 2010 2012 2013 Volleyb 1991 2002 2013 2015 Wrestli 1990	Mike Backes Jimmy Evers Field/Cross Country (W) Kari McIntire Kari McIntire Steph Bruening Steph Bruening Kristi Dahlheimer Lindsay Anderson Kirsten Haas all Karla Danielson Kate Cahill Ronni Munkeby Lauren Clarke ng Kris Presler	1st Team 1st Team 2nd Team 2nd Team 2nd Team 2nd Team 1st Team 1st Team 3rd Team
2002 2016 Track 8 1984 1995 1992 1993 2010 2012 2013 Volleyb 1991 2002 2013 2015 Wrestlii	Mike Backes Jimmy Evers Field/Cross Country (W) Kari McIntire Kari McIntire Steph Bruening Steph Bruening Steph Bruening Kristi Dahlheimer Lindsay Anderson Kirsten Haas all Karla Danielson Kate Cahill Ronni Munkeby Lauren Clarke	1st Team 1st Team 2nd Team 2nd Team 2nd Team 2nd Team 1st Team 1st Team 3rd Team
2002 2016 Track 8 1984 1985 1992 1993 1994 2010 2012 2013 Volleyb 1991 2002 2013 2015 Wrestli 1990	Mike Backes Jimmy Evers Field/Cross Country (W) Kari McIntire Kari McIntire Steph Bruening Steph Bruening Kristi Dahlheimer Lindsay Anderson Kirsten Haas all Karla Danielson Kate Cahill Ronni Munkeby Lauren Clarke ng Kris Presler	1st Team 1st Team 2nd Team 2nd Team 2nd Team 2nd Team 1st Team 1st Team 3rd Team
2002 2016 Track 8 1984 1985 1992 1993 1994 2010 2012 2013 Volleyb 1991 2002 2013 2015 Wrestli 1990	Mike Backes Jimmy Evers Field/Cross Country (W) Kari McIntire Kari McIntire Steph Bruening Steph Bruening Kristi Dahlheimer Lindsay Anderson Kirsten Haas all Karla Danielson Kate Cahill Ronni Munkeby Lauren Clarke ng Kris Presler	1st Team 1st Team 2nd Team 2nd Team 2nd Team 2nd Team 1st Team 1st Team 3rd Team
2002 2016 Track 8 1984 1985 1992 1993 1994 2010 2012 2013 Volleyb 1991 2002 2013 2015 Wrestli 1990	Mike Backes Jimmy Evers Field/Cross Country (W) Kari McIntire Kari McIntire Steph Bruening Steph Bruening Kristi Dahlheimer Lindsay Anderson Kirsten Haas all Karla Danielson Kate Cahill Ronni Munkeby Lauren Clarke ng Kris Presler	1st Team 1st Team 2nd Team 2nd Team 2nd Team 2nd Team 1st Team 1st Team 3rd Team
2002 2016 Track 8 1984 1985 1992 1993 1994 2010 2012 2013 Volleyb 1991 2002 2013 2015 Wrestli 1990	Mike Backes Jimmy Evers Field/Cross Country (W) Kari McIntire Kari McIntire Steph Bruening Steph Bruening Kristi Dahlheimer Lindsay Anderson Kirsten Haas all Karla Danielson Kate Cahill Ronni Munkeby Lauren Clarke ng Kris Presler	1st Team 1st Team 2nd Team 2nd Team 2nd Team 2nd Team 1st Team 1st Team 3rd Team
2002 2016 Track 8 1984 1985 1992 1993 1994 2010 2012 2013 Volleyb 1991 2002 2013 2015 Wrestli 1990	Mike Backes Jimmy Evers Field/Cross Country (W) Kari McIntire Kari McIntire Steph Bruening Steph Bruening Kristi Dahlheimer Lindsay Anderson Kirsten Haas all Karla Danielson Kate Cahill Ronni Munkeby Lauren Clarke ng Kris Presler	1st Team 1st Team 2nd Team 2nd Team 2nd Team 2nd Team 1st Team 1st Team 3rd Team

3rd Team		NCAA Postgradua	ate Scholarships
	1979	Dale Lian	Football
0 - I T	1980	Todd Thomas	Football
3rd Team 3rd Team	1981	Doug Moen	Football
1st Team	1982	Paul Franzmeier	Football
1st Team		Alison Myhra	Tennis
1st Team	1984	Glen Kucera	Football
	1988	Kurt Otto	Football
		Matt Gulseth	Football
3rd Team	1991	Kris Presler	Wrestling
2nd Team		Steve Burian	Track & Field
1st Team 1st Team	1992	Tim Gelinske	Football
3rd Team		Jenny Walter	Basketball
2nd Team	1996	Tim Ťibesar	Football
2.10 . 00		Tom Langer	Football
	1998	Tiffany Pudenz	Basketball
3rd Team	1999	Marc Sondreal	Track & Field
2nd Team	2000	Stacy Brown	Swimming
2nd Team		Jaime Pudenz	Basketball
1st Team 2nd Team	2001	Missy Berg	Track & Field
1st Team		Karl Goehring	Hockey
3rd Team		Becky Leppard	Track & Field
3rd Team		Ryan Requist	Swimming
	2002	Mike Backes	Track & Field
		Katie Bjerke	Swimming
3rd Team	2003	Kate Cahill	Volleyball
3rd Team		Kelby Klosterman	Football
		Becky Moen	Basketball
1st Team	2004	Jessica Schill	Track & Field
1st Team	2007	Michael Greenwood	Football
1st Team	2008	Heidi Evans	Track & Field/Cross Country
1st Team	2009	Rory Manke	Football
2nd Team	2009	Amanda Kaler	Golf
	2010	Andrew Miller	Football
3rd Team	2010	Kristi Dahlheimer	Track & Field/Cross Country
2nd Team	2012	Brad Eidsness	Hockey
2nd Team	2013	Brett Cameron	Football
1st Team		Jocelyne Lamoureux	Hockey
1st Team	2016	Shelby Amsley-Benzie	Hockey
2nd Team		Jimmy Evers	Track & Field
3rd Team 3rd Team		Nick Mattson	Hockey
siu realli	2017	Halli Krzyzaniak	Hockey
		Steph Frey	Swimming
2nd Team	2021	Tyron Vrede	Football
3rd Team		Julia Fleecs	Basketball
3rd Team	2023	Adam Zavalney	Football
3rd Team		NCAA Crass	ial Awarda
	NCAA.	NCAA Spec	
1st Team		Today's Top 10 Award (for	, ,
1st Team	2011	Casie Hanson	Hockey, Softball
	2014	Jocelyne Lamoureux	Hockey
	NCAA	Elite 90 Award (formerly E	lite 88, Elite 89 Award)
	2011	Brad Eidsness	Hockey
	2014	Nick Mattson	Hockey
	2015	Nick Mattson	Hockey
			skej



Team National Champions

	i Caill Nativilai Cilaill
1959	Men's Hockey
1963	Men's Hockey
1980	Men's Hockey
1982	Men's Hockey
1987	Men's Hockey
1997	Men's Hockey
1997	Women's Basketball
1998	Women's Basketball
1999	Women's Basketball
2000	Men's Hockey
2001	Football
2016	Men's Hockey (right)



Individual National Champions

		Individual Nat	ion
1969	Arjan Gelling	Track & Field (Six Mile)	2
1984	Kim Edwards	Swimming (50 Free)	
1985	Dave Levos	Track & Field (Shot Put)	
	Mary Beth Dunlevy	Swimming (100 Fly, 200 Freestyle Relay)	
	Kim Edwards	Swimming (200 Freestyle Relay)	
	Janine Owens	Swimming (200 Freestyle Relay)	
1006	Peggy Schmidt	Swimming (200 Freestyle Relay)	
1986	Dave Levos	Track & Field (Discus)	
1987 1988	Norm McGee Norm McGee	Track & Field (100M, 55M) Track & Field (100M, 55M)	2
1988	Norm McGee		Z
1989	Janine Etchepare	Track & Field (100M) Swimming (200 Medley Relay)	
1303	Kristin McClocklin	Swimming (200 Medley Relay)	
	Michelle Puetz	Swimming (200 Medley Relay)	
	Jodie Schwartz	Swimming (200 Medley Relay)	2
1990	Janine Etchepare	Swimming (50 Mediey Relay) Swimming (50 Freestyle)	
1990	Marion Warner	Swimming (110 Breaststroke,	
1330	Wallon Wallici	100 Butterfly, 200 Medley Relay)	
	Janine Etchepare	Swimming (200 Medley Relay)	
	Michelle Puetz	Swimming (200 Medley Relay)	
	Jodie Schwartz	Swimming (200 Medley Relay)	
1991	Shelly Ebbighausen	Swimming (200 Medley Relay)	
	Janine Etchepare	Swimming (200 Medley Relay)	2
	Jodie Schwartz	Swimming (200 Medley Relay)	
	Marion Warner	Swimming (200 Medley Relay)	
1992	Shelly Ebbighausen	Swimming (100 Butterfly)	
1993	Shelly Ebbighausen	Swimming (100 Butterfly)	
1993	Tisha Yantzer	Swimming (200 Breaststroke)	2
1994	Marie Crep	Track & Field (800 Meter)	
	Andrea Rudser	Swimming (100 Butterfly, 200 Butterfly)	
1997	Tania Younkin	Swimming (100 Butterfly)	
1998	Tara Bruels	Swimming (200 Medley Relay)	
	Sarah Doeden	Swimming (200 Medley Relay)	
	Katherine Poole	Swimming (200 Medley Relay)	
	Tania Younkin	Swimming (200 Medley Relay)	
1999	Sarah Doeden	Swimming (200 Medley Relay)	
	Rebecca Fischer	Swimming (400 Individual Medley)	2
	Brook McKee	Swimming (200 & 400 Medley Relay)	
	Beth Morris	Swimming (100 Breaststroke, 200 & 400 Medley Relay)	
	Holly Skarsgard	Swimming (200 & 400 Medley Relay)	
0000	Trish Stoutenberg	Swimming (400 Medley Relay)	
2000	Marie Burdkhard	Swimming (200 Medley Relay)	•
	Barb Colbert	Swimming (200 & 400 Medley Relay)	2
	Brook Mckee	Swimming (200 & 400 Medley Relay)	
	Beth Morris	Swimming (200 & 400 Medley Relay)	
2001	Trish Stoutenberg	Swimming (400 Medley Relay)	
2001	Sebastian Andersso Mats Liden		
		Swimming (200 Medley Relay)	
	Jacob Mills Vesa Nurmiviita	Swimming (200 Medley Relay) Swimming (200 Medley Relay)	
	vesa muniminina	Swiffining (200 Medley Relay)	

iai C	manipions	
2002	Fernando Alves Sebastian Andersson Janice Berry Andrew Burckhard Rodrigo Cintra Mats Liden Jacob Mills Beth Morris	Swimming (400 Medley Relay) Swimming (400 Medley Relay) Swimming (400 Indi. Medley, 200 Breaststroke) Swimming (200 Medley Relay) Swimming (1650 Freestyle) Swimming (200 & 400 Medley Relay) Swimming (200 & 400 Medley Relay) Swimming (100 Breaststroke)
2003	Vesa Nurmiviita Fernando Alves Erin Borgschatz Andrew Burckhard Jacob Mills	Swimming (200 Medley Relay) Swimming (400 Medley Relay) Diving (1 Meter) Swimming (400 Medley Relay) Swimming (400 Medley Relay)
2004	Jeffrey Schnieder Fernando Alves	Swimming (400 Medley Relay) Swimming (200 Freestyle Relay, 100 Butterfly, 200 Butterfly & 400 Freestyle Relay)
	Sebastian Andersson Jenny Bachmeier Andy Burckhard Rodrigo Ferrira Jason Mraule	Swimming (400 Freestyle Relay) Swimming (100 Backstroke) Swimming (200 Freestyle Relay) Swimming (200 Freestyle Relay, 100 Backstroke) Swimming (200 Freestyle Relay, 400 Freestyle Relay)
2005	Kasey Moseley Fernando Alves Rodrigo Ferreira Eric Knight Jason Mraule Rodrigo Cintra	Diving (1 Meter) Swimming (100 Butterfly & 200 Freestyle Relay) Swimming (100 Backstroke & 200 Freestyle Relay) Swimming (200 Freestyle Relay) Swimming (200 Freestyle Relay) Swimming (500 Freestyle)
2006	Jeff Schneider Jared Peters Eric Knight Rodrigo Ferreira Pedro Pereira Per Westergren Adam Rollins	Swimming (200 Medley Relay) Swimming (200 Medley Relay, 400 Medley Relay) Swimming (200 Medley Relay) Swimming (100 Backstroke, 400 Freestyle Relay, 200 Medley Relay, 400 Medley Relay) Swimming (400 Medley Relay) Swimming (400 Medley Relay) Swimming (400 Freestyle Relay)
2007		Swimming (400 Freestyle Relay) Swimming (200 Freestyle Relay) Swimming (100 Backstroke, 200 & 400 Medley Relay) mming (200 Freestyle Relay, 200 & 400 Medley Relay) mming (200 Freestyle Relay, 200 & 400 Medley Relay) Swimming (200 Freestyle Relay, 200 Medley Relay) Swimming (400 Medley Relay)
2008	Carissa Gormally Heidi Evans Matt Litzinger	Swimming (400 Mediey Relay) Swimming (50 & 100 Freestyle) Track (1500M) Track (Javelin)



»GENERAL

School	University of North Dakota
Location	Grand Forks, ND (58202)
Founded	
Enrollment	
School Colors	Kelly Green & White
	Alerus Center (12,283)
	NCAA Division I
Conference	. Missouri Valley Football Conference
President	Dr. Andrew Armacost
Director of Athletics	Bill Chaves
	Liz Jarnigan
Faculty Athletic Representative	· Dr. Gary Schindler
	(701) 777-2234
Ticket Office	(701) 777-0855

»HISTORY

First Year of Football	
All-time Record	675-428-31 (129th season)
All-time DI Record	85-79 (16th season)
All-time DII Record	590-349-31 (110 seasons)

»COACHING STAFF

Head Coach	Bubba Schweigert (Jamestown, 1985)
Record at UND	54-45 .545 (10th season)
Career Record as Head Co	ach

	Danny Freund (13th season) Joel Schwenzfeier (11th season)
Special Teams Coord./TEs/FBs	Shawn Kostich (10th season)
Running Backs	Donnell Kirkwood Jr. (1st season)
Wide Receivers	Sam King (5th season)
Offensive Line	Joe Pawlak (5th season)
Defensive Backs	Travis Stepps (8th season)
Defensive Line	Austin Flyger (4th season)
Outside Linebackers	Tom Dosch (1st season)
Video Coordinator/ILBs	Carl Reinholz (9th season)
Athletic Trainer	Jeremy Glaser (4th season)
Strength & Conditioning	Nate Baukol (21st season)
Football Operations	Travis Kahlbaugh (21st season)
Player Personnel & Office Opera	tions Joe Caulfield (2nd season)

»TEAM INFORMATION

2022 Overall Record	
2022 Conference Record (Finish)	
2022 Home Record	
2022 Away Record	
2022 Postseason	FCS First Round
Starters Returning/Lost	17/8
	Offense: 8/3

Defense: 7/4 Specialists: 2/1

»2022 RESULTS

DATE	OPPONENT	RESULT	ATTEND.	RECORD
9/3	at Nebraska	L, 17-38	86,590	0-1 (0-0)
9/10	No. 24 Northern Iowa*	W, 29-27	9,940	1-1 (1-0)
9/17	at Northern Arizona	W, 27-24	7,841	2-1 (1-0)
9/24	at No. 24 Southern Illinois*	L, 17-34	8,053	2-2 (1-1)
10/1	No. 7 Missouri State*	W, 48-31	10,020	3-2 (2-1)
10/8	at Youngstown State*	W, 35-30	11,009	4-2 (3-1)
10/22	No. 1 South Dakota State*	L, 35-49	11,067	4-3 (3-2)
10/29	Abilene Christian	W, 34-31	8,355	5-3 (3-2)
11/5	at Indiana State*	W, 42-7	2,534	6-3 (4-2)
11/12	South Dakota*	W, 28-19	9,516	7-3 (5-2)
11/19	at No. 4 North Dakota State*	L, 21-42	18,806	7-4 (5-3)
11/26	at No. 9 Weber State#	L, 31-38	4,495	7-5 (5-3)

Home games listed in **BOLD** | *Denotes MVFC contest | #Denotes FCS playoff game

»2023 SCHEDULE

DATE	OPPONENT	TIME	TV
9/2	Drake	3 p.m.	Midco Sports
9/9	Northern Arizona	3 p.m.	Midco Sports Two
9/16	at Boise State	11 a.m.	FS1
9/30	at South Dakota State*	2 p.m.	Midco Sports
10/7	Western Illinois*	1 p.m.	Midco Sports
10/14	North Dakota State*	1 p.m.	Midco Sports
10/21	at Northern Iowa*	4 p.m.	ESPN3
10/28	Indiana State*	1 p.m.	Midco Sports Two
11/4	at Murray State*	1 p.m.	Midco Sports Two
11/11	at South Dakota*	Noon	Midco Sports
11/18	Illinois State*	1 p.m.	Midco Sports

Home games listed in **BOLD** | *Denotes MVFC contest | All times Central

»MEDIA INFORMATION

Football Contact	Tyler Wells
Cell Phone	(701) 317-0753
Email	. tyler.wells.1@und.edu

AC Mailing Address

Athletic Communications Office University of North Dakota Hyslop Sports Center Room 120 2751 2nd Avenue North, Stop 9013 Grand Forks, ND 58202-9013

»SOCIAL MEDIA

Twitter	@UNDfootball
Instagram	UNDfootball
Facebook	www.Facebook.com/UNDfootball

»HOME OF ECONOMY RADIO NETWORK

Play-By-Play	Jack Michaels
Color Analyst	Mike Berg
Sideline Reporter	Paul Ralston

»MIDCO SPORTS

Play-By-Play	Brian Shawn
Color Analyst	







Alec Stocker Johnson
Assistant A.D.,
Communications/Content



Tyler WellsCommunications Director
(FB Contact)



Josh McSwainCommunications Director



Kelsey Lee Sagvold
Communications Director

»MEDIA INFORMATION

The 2023 University of North Dakota football media guide has been produced by the UND athletic communications office to provide information for the media. We appreciate your interest and will do everything possible to meet your needs. Please take a few minutes to read through the information on this page to familiarize yourself with this publication. Thank you again for your interest and coverage and enjoy the season.

»ATHLETIC COMMUNICATIONS Mailing Address:

Hyslop Sports Center Rm 127 2751 2nd Ave N Stop 9013 Grand Forks, ND 58202-9013 Fax: 701.777.4352

Alec Stocker Johnson

Assistant AD, Communications/Content Hockey, Tennis, Golf Cell: 701.412.6169 E-mail: alec.stocker.johnson@und.edu

Tyler Wells

Communications Director Football, Cross Country, Track & Field Cell: 701.317.0753 E-mail: tyler.wells.1@und.edu

Josh McSwain

Communications Director Volleyball, Men's Basketball, Softball Cell: 701.317.4050 E-mail: joshua.mcswain@und.edu

Kelsey Lee Sagvold

Communications Director Soccer, Women's Basketball, Web Cell: 701.317.0903 E-mail: kelsey.lee.sagvold@und.edu

Dominic Taylor

Video Content Director Cell: 701.330.0383 E-mail: dominic.taylor@und.edu

Blake Crawford

Assistant Video Content Director Cell: 701.314.9000 E-mail: blake.crawford.1@und.edu

»MEDIA CREDENTIALS

Credentials will be issued ONLY to working media, sports information personnel, league officials or staff members of competing institutions with a legitimate need for access to the press box. All requests for working media credentials for the 2023 season must be made in advance with Tyler Wells (701.317.0753) in the UND Athletics Communications office.

Please make requests at least one week prior to the game you plan on covering.

»PHOTOGRAPHERS

Photographers must have a media credential issued by the UND athletics department and are reminded that they must shoot from the sideline areas outside the sideline boxes on the field or the end zone.

»INTERVIEWS

Requests for interviews with players or members of the coaching staff may be made through the UND Athletics Communications office. Media must call ahead to inform the Athletic Communications office of their attendance at practice.

NO media interviews will be conducted with players on game day prior to games.

North Dakota football will continue to hold weekly press conferences on Mondays.

»RADIO & TELEVISION

The Alerus Center press box has electronic media booths from which on-air talent may broadcast games, along with limited space above the main press box. Space is reserved for North Dakota's home radio station, for the visiting team's radio station and for TV, if necessary. Stations wishing to broadcast games are asked to contact the UND athletic communications office at least three weeks in advance of the game you intend to cover.

»PRESS BOX OPERATIONS

Flip cards, game notes, statistics and media guides will be available in the press box prior to all North Dakota home games.

- Quarter flash stats, final stats and play-by-play description will be available postgame.
- The press box will be equipped with a copy machine.
- Cheering or betting in the press box will not be tolerated and violators will be asked to leave.

»UND ON THE INTERNET

FightingHawks.com is the official online home of University of North Dakota athletics. Featuring breaking news, feature stories, game notes, video highlights, live stats, podcasts, blogs, player profiles, merchandise, photo galleries, news feeds, camp registration and much, much more.

PRIMARY MEDIA OUTLETS

Grand Forks Herald

Sports Editor: Tom Miller E-mail: tmiller@gfherald.com Phone: 701.780.1129

Fargo Forum

Sports Editor: Tom Larson E-mail: talarson@forumcomm.com Phone: 701.241.5549

Bismarck Tribune

Sports Editor: Dave Selvig

E-mail: david.selvig@bismarcktribune.com

Phone: 701.250.8246

Minot Daily News

Sports Editor: Sean Williams
E-mail: swilliams@minotdailynews.com

Phone: 701.857.1900

Dakota Student

Editor & Chief: Kelsie Hildebrand E-mail: und.dakotastudent@und.edu Phone: 701.777.2678

Associated Press (N.D.)

E-Mail: ndsports@ap.org Phone: 800.472.2186

iHeart Radio

Senior V.P., Programming: Dave Andrews E-mail: daveandrews@iheartmedia.com Phone: 701.620.6715

KFGO Radio

Sports Director: Jack Michaels E-mail: jackmichaels@radiofargomoorhead.com Phone: 701.237.5346

WDAY-TV & Radio (ABC)

Sports Director: Dom Izzo E-mail: dizzo@wday.com Phone: 701.237.6500

Valley News (NBC & CBS, Fargo)

Sports Director: Devin Fry
E-mail: devin.fry@valleynewslive.com
Phone: 907.460.0980

KVRR-TV (FOX)

Sports Director: Adam Chalifoux E-mail: achalifoux@kvrr.com Phone: 701.277.1515



»ALERUS CENTER

North Dakota plays its football home games at the Alerus Center a 12,283-seat stadium located just minutes from the UND campus in Grand Forks.

The Alerus Center features a new Kiefler USA playing surface which was installed prior to the 2020 season that allows for permanent field coverage and the best surface in the FCS. Locker rooms are adorned in UND colors and are dividable into four 25-locker sections. There are also dressing rooms for coaches and officials. State-of-the art scoreboards, 15-by-30 Daktronics video replay boards and a BOSE sound system make the stadium one of the most exciting places in the nation to watch Football Championship Subdivision football.

The Alerus has 18 luxury VIP suites, eight concession stands, two vending stands, 14 ticket windows in three locations and four merchandise stands. There are 4,075 parking spaces available.

»HOME-FIELD ADVANTAGE

Nearly 1.2 million fans have seen UND post a 104-29 record at the Alerus Center in its 21 seasons of existence. That mark includes an 11-1 postseason record and a school record 23-game home winning streak from 2002 to 2005.

In 2004, UND led the nation in Division II total attendance for the second straight year, with 75,110 fans passing through the gates to watch Fighting Sioux football - an average of 9,389 per game.

In 2008, which was the team's first at the FCS level, fans broke yet another attendance record as UND averaged 10,617 fans for its five home games.

UND fans have been enthusiastic ever since the Alerus Center opened, but one of the most vocal crowds came in that first year as the venue hosted a 2001 NCAA semifinal game against UC Davis. In that game, UC Davis was flagged seven times for illegal procedure among its 12 penalties on the day. After the game, UC Davis players cited the noise level of the Alerus Center crowd as one of the reasons for the penalties.

During the 2001 season, more than 100,000 fans turned out to watch their home team play at the Alerus, and UND's regular season average attendance of 10,517 was a school record. The previous school record was 9,150 in 1976 when UND drew an estimated 36,600 for four games at Memorial Stadium.

In 2020, North Dakota capped off the sixth perfect regular season and second straight since moving indoors to the Alerus Center with a 4-0 mark (2003, 2004, 2007, 2016, 2019, 2020).

In both of the last two seasons, the Fighting Hawks have posted 4-1 records inside the Alerus Center. In 2021, UND ended the home slate on a three-game winning streak, picking up the 100th victory inside the Alerus Center in a 14-7 win over Illinois State on Nov. 13.

2001 Seaso Sept. 8	n UM-Crookston	10,396	2013 Seaso Aug. 29		9,269
	Northern Colorado	9,265	Sept. 7		0,038
	New Haven	8,850	Sept. 14		9,726
Sept. 29 Oct. 6	South Dakota State North Dakota State	9,182 13,500	Sept. 28 Oct. 12		8,899 7,951
Oct. 20	Nebraska-Omaha#	12,580	Oct. 19		6,634
Nov. 3	Augustana	9,847	Nov. 9		5,984
Nov. 17 Nov. 24	Winona State\$ Pittsburg State\$	6,700 8,222	2014 Seaso	58,501 (8,	,35/)
Dec. 1	UC Davis\$	11,696	Sept. 6		9,118
2002 C	100,238 (1	10,023)	Sept. 20		7,030
2002 Seaso Aug. 29	n UM-Crookston	9,277	Oct. 4 Oct. 11		9,025 7,894
	Central Washington	10,518	Nov. 8	Weber State	5,932
Sept. 14	Mesa State	9,653	Nov. 15		5,916
Oct. 19 Nov. 2	St. Cloud State# MSU, Mankato	11,368 8,786	2015 Seaso	44,915 (7,	,485)
	South Dakota	7,328	Sept. 12	Drake 9	9,865
2002 C	56,930	(9,488)	Sept. 26		8,450
2003 Seaso Sept. 6	n UM-Crookston	9,253	Oct. 10 Oct. 31		9,188 7,090
Sept. 20	Newberry	7,669	Nov. 14		6,996
Sept. 27	Augustana#	10,173	2016 6	41,589 (8,	,318)
Oct. 4 Oct. 18	St. Cloud State North Dakota State	7,647 12,267	2016 Seaso Sept. 17		1,477
Nov. 1	Nebraska-Omaha	9,534	Oct. 1	Cal Poly 10	0,097
	Pittsburg State\$	7,160	Oct. 15		0,506
	Winona State\$ North Alabama\$	7,944 9,652	Oct. 29 Nov. 12		8,699 9,049
DCC. 0	81,299		Dec. 3		9,837
2004 Seaso	n			59,665 (9,	,944)
	Delta State Mesa State	10,613 8,441	2017 Seaso Sept. 9		2,057
Sept. 11	Central Washington	10,584	Sept. 23		2,342
Oct. 9	Ferris State	9,212	Oct. 7		0,234
	Minnesota Duluth# Minnesota State	11,665 8,301	Oct. 21 Nov. 11		9,259 8,247
	South Dakota	8,072	1101.11	52,139 (10,	
Nov. 27	Grand Valley State\$	8,222			
2005 Seaso	75,110 n	(9,389)	2018 Seaso Aug. 30		8,884
Sept. 3	West Chester	9,356	Sept. 22	Idaho State# 1	1,157
	Western Washington	10,681	Oct. 13	Montana 10	0,497
Sept. 24 Oct. 1	Augustana St. Cloud State#	8,952 12,202	Oct. 27 Nov. 10		8,650 7,494
	Ferris State	8,838	1101.10	42,682 (8,	
	Nebraska-Omaha	10,728	2019 Seaso		0.545
Nov. 12	Minn. Duluth\$ 65,980	5,223 (9.426)	Aug. 31 Sept. 14		8,545 8,697
2006 Seaso		(2) .=0)	Oct. 5	UC Davis#	8,987
Sept. 16	Winona State	10,333	Oct. 26		8,594
Sept. 23 Oct. 7	Western Washington Minnesota State#	9,007 11,463	Nov. 16 Nov. 23		7,732 7,485
	Minnesota Duluth	8,009	1101.25	50,040 (8,	
Nov. 11	South Dakota	9,078	******		
Nov. 18	Winona State\$ 52,963	5,073 (8.827)	*2020 Seas Feb. 20		3,176
2007 Seaso	n		Feb. 27	South Dakota State	3,638
	Humboldt State	10,178	Mar. 4		3,491
	Central Washington Augustana#	10,743 12,148	Apr. 24	Missouri State\$ 13,379 (3,	3,074 . 345)
	Nebraska-Omaha	11,563	*2020 seaso	on played in Spring 2021	
Nov. 3	St. Cloud State	9,320		nit of 4,000 due to COV	/ID-19
Nov. 17	Winona State\$ 59,322	5,370 (9.887)	pandemic		
2008 Seaso	<u>n</u>		2021 Seaso		
	Texas A&M-Kingsville St. Cloud State	11,434	Sept. 18		0,143
Sept. 6 Sept. 13	Wisconsin-LaCrosse	9,143 10,256	Oct. 2 Oct. 23		2,846 8,807
	Western Washington#	12,164	Nov. 6		8,441
Nov. 8	Southern Utah 50,837 (1	7,840	Nov. 13	Illinois State 48,305 (9 ,	8,068
2009 Seaso		. 0,0 . 7)		TO,505 (5)	,501)
	South Dakota#	12,431	2022 seaso		0.040
Oct. 10 Oct. 17	Stony Brook Sioux Falls	8,494 7,807	Sept. 10 Oct. 1		9,940 0,020
Oct. 31	Cal Poly	6,711	Oct. 22		1,067
Nov. 7	Southern Oregon	7,253	Oct. 29		8,355
2010 Seaso	42,696 n	(8,539)	Nov. 12	South Dakota 48,898 (9 ,	9,516 .780)
	Northeastern State	9,719		10,000 (0)	,,,,,,
Sept. 25	Northwestern State	7,966		lomecoming game	
	Southern Utah# Lamar	10,215 6,238	\$ NCAA Play	/oπ Game	
Nov. 6	UC Davis	6,633			
2011 Seaso	40,771	(8,154)	FIGURES TO		2 500
	Drake	8,484	Record Atte	Oct. 6, 2001 vs. N	3,500 IDSU)
Sept. 24	Black Hills State	8,545		ason (121 games) 1,098	8,901
	Montana Western	6,407			9,082
Oct. 22 Nov. 4	Cal Poly# Sioux Falls	9,930 6,279	Playoff Hor		8,173 7,348
	South Dakota	7,400	Overall Ho	me (133 games) 1,18	7,074
	47,045	(7,841)	Overall Ho	me Avg.	8,926
2012 Seaso		0.047			
Aug. 30 Sept. 8	South Dakota Mines Portland State	8,847 9,210			
	Cal Poly	9,531			
Oct. 13	Northern Arizona#	9,742			
Oct. 20 Nov. 3	Montana Southern Utah	9,296 7,144			
	53.770				







BUBBA SCHWEIGERT HEAD COACH

Year at UND: 24th year (10th as head coach)

Collegiate Experience: 37th year **Hometown:** Zeeland, N.D.

Alma Mater: Jamestown ('85), North Dakota ('95)

The 2023 season will be the 10th for head coach Bubba Schweigert. It will mark the fourth season for the Fighting Hawks as members of the Missouri Valley Football Conference.

For the third time in the last four seasons, North Dakota made the FCS playoffs in 2022 and finished the year with a 7-5 record and a 5-3 standing in the MVFC to finish third in the conference. With his coaching, North Dakota won four of its five games decided by seven points or fewer during the season, with the only loss during that stretch coming in a 38-31 loss at No. 9 Weber State in the opening round of the FCS Playoffs. All of UND's FCS losses came to teams ranked in at least one of the two major top-25 polls at the time, with two of those squads playing for the national championship. The Fighting Hawks were frequent members of the Stats Perform Top-25 Poll throughout the season and ended the year ranked No. 20 nationally

Eight Hawks garnered All-MVFC accolades in 2022, with two players also being selected as members of the MVFC All-Newcomer Team. Academically, North Dakota shined in the classroom with a league-leading 10 student-athletes making the MVFC All-Academic Team and 12 Fighting Hawks earning NFF Hampshire Honor Society status.

Facing the quickest turnaround in program history, Schweigert navigated through an up-anddown second campaign in the MVFC to finish with a 5-6 record and 3-5 mark in conference play to sit just outside the playoff picture in 2021. Overall, UND lost five of its six games by single digits, becoming the first team in program history to do so, and either had the lead or had a chance to tie the game in the fourth quarter of all 11 games this season.

UND still saw six players earn all-conference honors, headlined by offensive tackle Matt Waletzko. The senior was named an All-American by five-different publications, becoming the first offensive lineman in the program's Division I era to earn that honor. Waletzko was drafted by the Dallas Cowboys in the fifth round (155th overall) of the 2022 NFL Draft.

Off the field, it was another banner year for the green and white. Eight Fighting Hawks earned a selection to the MVFC All-Academic Team, tying for the most in the league. The program also finished with a GPA over 3.0 once again and saw 17 players get named to the Dean's and President's Lists.

Despite a global pandemic and playing in the spring season, the 2020-21 campaign was a magical run for the Fighting Hawks with a 5-2 record. UND advanced to the FCS quarterfinals for the first time in program history, knocking off No. 12 Missouri State at the Alerus Center. The Hawks also became the first program in MVFC history to claim the conference title in their first year as a member to earn the 27th conference crown in program history.

North Dakota climbed the polls as well, reaching as high as No. 2 for the first time since moving to Division I after starting the season 4-0 with three of those wins coming against ranked opponents. UND defeated four ranked opponents for the first time in the DI era, all coming at home and all by double digits.

Redshirt sophomore running back Otis Weah earned All-America honors with five-different publications, freshman wide receiver Bo Belquist was selected as an FCS Freshman All-American and senior offensive lineman was an AP All-America choice. Nine-different Hawks earned All-MVFC honors, three were selected for the MVFC All-Newcomer Team, six were MVFC All-Academic selections and a trio were runners-up for major awards in the conference.

Off the field, UND kept the bar high with another pair of semesters over the 3.0 mark for GPA and Jake Rastas earned a NFF Hampshire Honor Society selection. Team captain Hunter Pinke was honored nationally with the Wilma Rudolph Student-Athlete Achievement Award, an award presented to student-athletes who have overcome great personal, academic, and/or emotional odds to achieve academic success while participating in intercollegiate athletics.

UND returned to its winning ways in 2019, reaching the FCS playoffs for the second time in four seasons with a 7-4 mark as a FCS Independent. The Hawks finished the home portion of the schedule with a perfect 6-0 mark and picked up wins over three ranked opponents. Against one of the most difficult schedules in the nation, UND battled seven ranked foes in 12 weeks and became one of only 25 FCS programs to reach the playoffs twice in the last four seasons.

Senior linebacker Donnell Rodgers became only the seventh linebacker in program history to receive multiple All-America selections by different publications in the same season since it began being tracked in 1930. Freshman defensive back CJ Siegel was named as an FCS Freshman All-American by Phil Steele while senior defensive end Mason Bennett earned AP All-America honors as well. Bennett also became only the fourth player in program history to be selected in the first round of the Canadian Football League (CFL) Draft, being selected eighth by the Hamilton Tiger-Cats.

Off the field, the Fighting Hawks put up another strong season in the classroom, breaking the program's GPA mark for a semester and eclipsing the 3.0 mark as a team once again. Three players were also named to the NFF Hampshire Honor Society, a place UND has been represented every year since joining Division I in 2008.

THE SCHWEIGERT FILE

Birthdate

Sept. 15, 1962

Hometown

Zeeland, N.D.

Education

- Bachelor's Degree: Business Administration Jamestown '85
- Master's Degree: Physical Education North Dakota '95

Family

Wife, Laura; sons, Alex & Cooper

Coaching

- 2014-present Head Coach University of North Dakota
- 2008-13 Defensive Coordinator Southern Illinois University
- 2004-07 Head Coach University of MInnesota Duluth
- 1997-2003 Defensive Coordinator University of North Dakota
- 1990-96 Secondary Coach University of North Dakota
- 1989-90 Graduate Assistant University of North Dakota
- 1985-90 Assistant Coach University of Jamestown



Schweigert currently ties for fifth in North Dakota football history with 54 wins as a head coach. The Zeeland, N.D., native is also the winningest coach for UND in its Division I era.

2018 was a bit of a roller coaster ride for Schweigert and the Fighting Hawks, finishing with their third winning season in the last five years (6-5) but coming up just short in reaching the FCS playoffs. The highs saw UND defeat No. 5 Sam Houston State, 24-23, to snap the FCS' longest-running home winning streak, erupt for 34 first-half points in a 44-14 drubbing over No. 22 Montana, racking up 480 yards on the ground in a 41-15 win at Sacramento State, and battling No. 9 Washington in Seattle. However, three losses over the final four games of the season left the Hawks at 6-5 and one of the first four teams left out of the playoff picture.

Linebacker Noah Larson was named a Jerry Rice Award finalist for his efforts, defensive end Mason Bennett was named to the HERO Sports All-America Third Team entering 2019, and wide receiver Noah Wanzek was named one of the top pass catchers in the country entering 2019 by HERO Sports.



Injuries took their toll on the roster and derailed a promising 2017 season that had UND pegged to repeat as Big Sky Champions but ended in a 3-8 campaign. All was not lost, however, as the Fighting Hawks did post their first shutout during Schweigert's tenure with a 38-0 blanking of future MVFC foe Missouri State and recorded league wins against Northern Colorado and on the road at Portland State.

Junior running back John Santiago claimed All-America honors for the third consecutive season and was joined by four other Fighting Hawks in garnering All-Big Sky accolades. The Fighting Hawks also continued their success in the classroom, matching a program record by having 18 student-athletes named to the Big Sky All-Academic team.

Schweigert developed a nice pattern through his first three seasons as the head coach at North Dakota. Each year his squad produced more positive results than the previous one and 2016 was no exception as he was named the Big Sky and FCS Region 5 Coach of the Year.

The Fighting Hawks shared the Big Sky Conference regular season title with Eastern Washington, reeled off a 9-game winning streak and earned the No. 7 overall seed in the Football Championship Subdivision Playoffs in 2016.

After losing the first two games of the season by a combined four points, a double-overtime victory against South Dakota launched UND into Big Sky play where the Fighting Hawks ran the table. There were tight games and lopsided games, but his team always found a way to come out on top in league play and give UND its first undefeated conference record since Dale Lennon's 2003 squad went 7-0 in North Central Conference play.

The defense was once again the top-rated run defense in the league and sixth in the FCS. The unit was also tops in the Big Sky with 20 interceptions and tied for second nationally, trailing only national champion James Madison in that category.

Four Fighting Hawks earned All-America accolades, including safety Cole Reyes, who landed on six different All-America squads. The junior captain was also named the Big Sky Defensive Player of the Year. Reyes was one of 15 UND players to earn All-Big Sky honors on the field, while 18 set a program record by being named to the All-Big Sky Academic Team. Senior Brian Labat led those efforts in the classroom and also earned CoSIDA All-District 6 Team honors.

Schweigert wrapped up the 2015 season with what was the first three-game winning streak of his UND head-coaching tenure. Those three victories gave his second UND squad a 7-4 overall record and 5-3 mark in Big Sky play, which were both two-game improvements from his first season back in Grand Forks.

Schweigert's defense led the Big Sky in rushing defense for the second straight season under his watch and the offense improved immensely thanks in large part to the record-breaking production of true freshman running back John Santiago.

After a 4-3 start that included the program's first victory over an FBS opponent (24-13 win at Wyoming) and first DI victory over a ranked opponent on the road (19-17 win at No. 16 Portland State), the Fighting Hawks would go on to post the program's first seven-win season since 2011.

Santiago was named the Co-Big Sky Freshman of the Year and collected All-America honors from the Associated Press and STATS, Inc. He was also a unanimous All-Big Sky first team performer and was joined on that team by senior linebacker Will Ratelle and offensive lineman Sean Meehan, who was also named to the AFCA All-America Team.

Eight more Fighting Hawks would garner all-league honors in 2015 as the defense once again ranked among the tops in the Big Sky, ranking first in rush defense and second in total defense.

In the classroom, 17 UND football players were named to the All-Big Sky Academic Team, breaking the previous year's record by one.

In his first season back at UND, Schweigert's 2014 squad won five games overall, which was a two-game improvement from the previous season. The campaign was highlighted by a 30-28 upset of No. 22 Northern Arizona in the final home game of the season at the Alerus Center.

UND took the positive vibes from a victory that knocked NAU out of the FCS playoff hunt to Greely, Colo., the next Saturday where the team closed out the season with its first Big Sky road win of the season -- a 33-14 defeat of Northern Colorado.

The defensive-minded head coach still works with the team's cornerbacks and they were part of a unit that led the Big Sky in total defense and rush defense in 2014. Two newcomers earned All-Big Sky Conference honors (KR Alex Tillman and PK Reid Taubenheim) and seven more players were named honorable mention in Schweigert's first season.

There were also 16 UND football players named to the All-Big Sky Academic team, which tied a program record for individuals honored in one season.

The Zeeland, N.D., native returned to Grand Forks after 10 years away from a program that he helped lead to the 2001 NCAA Division II national title as defensive coordinator.

Prior to his return to UND, Schweigert was the defensive coordinator at Southern Illinois for the previous six seasons (2008-13) and served as associate head coach for the last five of that stretch. His 2010 defense led the Missouri Valley in total defense and his unit finished in the top half of the league in four of his six campaigns at SIU.

In his six seasons at SIU, Schweigert coached three first team All-Americans and 20 all-conference selections (10 first team, six second team, four honorable mentions). His defensive standouts have included linebacker and 2012 graduate Jayson DiManche, currently playing for Cincinnati Bengals, and cornerback Korey Lindsey, a three-time All-American and a 2011 draft pick of the Bengals. In 2013, SIU linebacker Bryan Presume earned first team All-MVFC honors after ranking third in the league with 104 tackles. His 55 solo stops were tops in the conference.

Prior to arriving at SIU, Schweigert took on his first head coaching job at the collegiate level, leading the Division II program at Minnesota Duluth from 2004-07. He guided the Bulldogs to a 22-21 overall record during his tenure, including the program's first North Central Conference title in 2005. The NCAA playoff berth that season was the program's second in four seasons. That same season, Schweigert was also named the D2football.com Northwest Region Coach of the Year and the AFCA Division II Coach of the Year for Region 5.

This will be the second stint at UND for Schweigert. He spent 15 seasons as an assistant coach in Grand Forks (1989-2003) where he was part of eight NCAA playoff teams and six NCC title squads.

Schweigert was elevated to defensive coordinator at UND prior to the 1997 season and left for Duluth after the 2003 UND team finished as national runner-up. Schweigert was named the American Football Coaches Association Division II Assistant Coach of the Year in 2000.

BUBBA SCHWEIGERT'S RECORD					
Year	NCC*/Big Sky#/MVFC\$	Win%	Finish	Overall	Win%
2004*	1-5	.167	6th	4-7	.364
2005*	4-2	.667	t1st	8-4	.667
2006*	4-4	.500	4th	6-4	.600
2007*	3-5	.375	t5th	4-6	.400
2014#	3-5	.375	t8th	5-7	.417
2015#	5-3	.625	t4th	7-4	.636
2016#	8-0	1.000	t1st	9-3	.750
2017#	2-6	.250	t9th	3-8	.300
2018	N/A (FCS Ind.)			6-5	.545
2019	N/A (FCS Ind.)			7-5	.583
2020\$	4-1	.800	t1st	5-2	.714
2021	3-5	.375	T4th	5-6	.455
2022	5-3	.625	3rd	7-5	.583
Totals	42-39	.519		76-66	.535
*Denotes time at Minnesota Duluth					

In his seven seasons as UND's defensive coordinator, Schweigert's defensive players earned 14 All-America honors and 23 first-team All-NCC accolades. His 2001 defense yielded just 191.4 yards of offense and 50.3 rushing yards per game, while limiting opponents to 12.5 points per game on the way to the program's first national championship.

Schweigert began his coaching career at his alma mater, now the University of Jamestown, from 1985-1988. He earned a bachelor's degree in business administration from Jamestown and a master's degree from UND. In 2002, he was honored with Jamestown's Rollie Greeno Award for outstanding commitment in the field of education and coaching.

Schweigert and his wife, Laura, have two sons, Alex and Cooper.

SCHWEIGERT VS. OPPONENTS	
Abilene Christian	1-0
Augustana	2-2
Bemidji State	2-0
Bowling Green	0-1
Cal Poly	3-0
Central Washington	1-1
Chadron State	2-0
Concordia-St. Paul	1-1
Drake	3-0
Eastern Washington	0-3
Idaho	0-1
Idaho State	2-3
Illinois State	1-0
Indiana State	1-0
James Madison	1-0
Mary	1-0
MSU-Moorhead	2-0
Missouri Western State	0-1
Minnesota State	2-2
Mississippi Valley State	1-0
Missouri State	3-2
Montana	1-3
Montana State	3-2
Nebraska	0-1
Nicholls State	0-1
North Dakota State	0-5
Northern Arizona	3-1
Northern Colorado	6-0
Northern Iowa	1-1
Omaha	1-3
Portland State	4-0
Richmond	0-1
Robert Morris	1-0
Sacramento State	2-1
St. Cloud State	3-1
Sam Houston State	2-0
San Jose State	0-1
South Dakota	4-5
South Dakota State	1-2
Southern Illinois	1-2
Southern Utah	2-2
Stony Brook	1-1
UC Davis	2-1
Upper lowa	2-0
Utah	0-1
Utah State	0-1
Washington	0-1
Weber State	1-4
Western Illinois	2-0
Western Washington	2-0
Wisconsin-La Crosse	0-1
Wyoming Youngstown State	1-0
Youngstown State	2-0





DANNY FREUND ASSOC. HC/OFFENSIVE COORDINATOR/OBS

Year at UND: 13th year Collegiate Experience: 14th year Hometown: Kenosha, Wis. Alma Mater: North Dakota ('08, '13)

Former North Dakota quarterback Danny Freund is heading into his 13th season on his alma mater's coaching staff in 2023, entering his first year as the associate head coach and fifth season as the offensive coordinator.

Coach Freund has a wide range of experience, not only serving as the offensive coordinator but also spending time with the wide receivers (2014-18), quarterbacks (2013) and running backs (2011-12). During his time as the offensive coordinator, the Fighting Hawks have reached the FCS Playoffs three out of the last four seasons.

The 2022 season was a successful year for UND quarterbacks, with the group successfully completing 67.1 percent of their passes to rank No. 11 nationally and No. 2 in the MVFC in completion percentage. The Fighting Hawks were also efficient in the red zone, scoring 91.5 percent of the time, a mark which sat No. 6 in the country. UND also successfully chewed up the clock in 2022, averaging 33:23 minutes of offense per game to lead the MVFC and rank No. 8 in the FCS.

The success of the quarterbacks was highlighted by Tommy Schuster, who completed 68.8 percent of his passes to sit No. 2 in the conference and No. 8 in the nation. Schuster also averaged 20.92 completions per game and cemented his place in UND history as the all-time record holder for passing yards in a career, all-time completions and Division I touchdown passes thrown. At the end of the 2022 season, Schuster was 15 touchdown passes away from breaking the all-time record. In the year alone, Schuster went 251-for-365 passing for 2,730 yards and 20 touchdowns while only throwing five interceptions. He has averaged 20-ormore completions per game in each of the past two seasons.

Freund coached his first 1,000-yard rusher in a single season in 2022 with Tyler Hoosman, who piled up 1,023 yards to rank No. 3 in UND's Division I history. The Northern Iowa transfer had six 100-yard rushing games, including a season-high 147 yards in the 48-31 win on Homecoming over No. 7 Missouri State.

In 2021, Freund's offense leaned on his all-conference quarterback Schuster's efficiency. The redshirt sophomore QB finished No. 9 in the nation and No. 1 in the MVFC with a completion percentage of 65.5, while throwing for nearly 2,500 passing yards and 13 touchdowns. Schuster wasn't alone in throwing the ball; however, as Quincy Vaughn saw an elevated role in the passing attack.

Running the ball was also a focus for the Fighting Hawks, with Otis Weah, Isaiah Smith, Luke Skokna and Gaven Ziebarth leading a running-by-committee attack. The group combined to finish in the top-5 in the conference with 163 yards per game and saw three different backs record 100-yard rushing games.

With a new quarterback, running back and with only one wide receiver returning entering 2020-21, Freund once again saw improvements in scoring offense, total offense and a rushing attack that led UND to the FCS quarterfinals for the first time in program history.

Redshirt sophomore running back Weah was dynamic in his first season as the team's leading rusher, earning an All-America nod by five-different publications, finishing as the league's runner-up as offensive player of the year, and sixth in the Walter Payton Award for the nation's top offensive player.

Quarterback Schuster took over as the signal caller for the Fighting Hawks as a redshirt freshman and won his first four starts, three over ranked foes, and helped UND etch its first FCS playoff win in program history over No. 12 Missouri State. Schuster tossed for over 1,400 yards and 10 touchdowns in seven games, completing over 65 percent of his passes to earn a runner-up nod for both the league's freshman and newcomer of the year. The rookie hurler also finished tied for sixth for the Jerry Rice Award, presented to the nation's top freshman.

In his first season as an offensive coordinator, UND reached new heights in the passing game under Freund and his offense. The Fighting Hawks broke several program passing records at the Division I level, with Nate Ketteringham under center and standout wide receivers Noah Wanzek and Travis Toivonen.

2018 was a strong year for the UND wide receiving corps, as the Hawks topped the previous season's best in catches (159), yards (1,846), and touchdowns (16). Wanzek continued to assert himself as one of the top wideouts in the FCS by leading the team in catches (52), yards (685), and TDs (6). Freshman Garett Maag also burst onto the scene with 18 grabs, 266 yards, and five scores.

In 2017, UND's passing attack put up its best numbers during the Schweigert era with Freund's top three wideouts combining for 118 catches, 1,564 receiving yards and seven touchdowns. Wanzek topped the team in catches (52), receiving yards (648) and touchdowns (5).

Freund's 2016 "Jets" were an integral part of a 9-3 team that earned the program's first FCS Playoff berth and earned a share of the Big Sky Championship. Toivonen provided an immediate impact and was the team's top pass catcher, hauling in 39 receptions for 433 yards.

FBS transfer De'mun Mercer emerged as the team's top deep threat, averaging 19.8 ypc and leading the team with 553 receiving yards and four touchdowns. He registered a pair of 100-yard receiving games to close out the season.

In 2015, the wideouts helped balance out an offense that increased its production remarkably from the previous season. Redshirt freshman Luke Stanley emerged as the team's top pass-catching threat, sharing the team lead with 26 receptions, while leading the group in yardage (312) and touchdowns (5). Junior Josh Seibel was also productive for his second-straight season under Freund, equaling Stanley with 26 catches.

Junior Clive Georges provided the first 100-yard receiving game in two seasons when he capped the year with a six-catch, 150-yard performance in the win at Cal Poly.

In his first season working with the wide receivers, Freund turned Seibel, who is a former defensive back, into the team's leading receiver in 2014. Seibel went catchless through the first six games of the season but finished the campaign with a team-high 25 receptions. Seibel filled in admirably for senior R.J. McGill, who was lost for the season after catching 23 passes through seven games.

As the quarterback's coach in 2013, Freund's year was highlighted by the efforts of redshirt freshman Ryan Bartels, who broke UND freshman records for singlegame completions (39), passing yards (367) and passing touchdowns (4) at Northern Arizona.

In 2012 as the running backs coach, senior Mitch Sutton was one of the top touchdown producers at running back in the Big Sky. His 11 touchdowns ranked fourth among league running backs. Sutton (467) shared the workload with sophomore Jake Miller (543) and the two combined to rush for more than 1,000 yards.

In 2011, sophomore Jake Miller earned All-Great West Conference first team honors and became the first player in league history to earn three consecutive GWC Offensive Player of the Week accolades. Miller finished the campaign with 942 rushing yards and 13 rushing touchdowns, which both ranked second among GWC backs.

Freund's rushers averaged nearly 150 yards per game on the ground, accounting for more than 1,500 yards. Miller and junior Sutton combined for five 100-yard rushing efforts and the ground attack churned out a season-high six rushing scores vs. Black Hills State.

Miller burst onto the scene at FBS foe Fresno State when he rushed for 145 yards and three scores, including a 70-yard touchdown run. He added a season-high 32 carries for 161 yards and two touchdowns in a GWC road win at Southern Utah.

As a player, Freund went 16-6 as a two-year starter for the Fighting Sioux, finishing his career as the program's most accurate passer. His 68.9 career completion percentage still tops the charts and he also owns the top single-season completion mark of 71.9 that he set as a senior in 2008. He threw for 5,239 yards and 47 touchdowns, which both rank third on the all-time career lists at LIND.

Freund returned to Grand Forks after spending the 2010 season as the quarterbacks coach at Carthage College in his hometown of Kenosha, Wis. At Carthage, Freund coached Red Men quarterback Evan Jones, who earned first team all-conference and CCIW Offensive Player of the Year honors in 2010.

In his first year out of college, Freund returned to his high school alma mater and served as the quarterbacks coach on his father's staff at Kenosha St. Joseph.

As a prep athlete playing for his father, Bob, Freund earned Associated Press and Wisconsin Football Coaches' Association first team all-state honors as a senior and holds the state's single season record for touchdown passes (40).

Freund earned a banking and financial economics degree from UND in 2008 and completed his master's degree in educational leadership in the spring of 2013. In the summer of 2013, he worked as a camp instructor at the prestigious Manning Passing Academy. He was a two-time All-Academic honoree (2007, NCC; and 2008, Great West) during his college days and was named to the National Football Foundation and College Hall of Fame Hampshire Honor Society as a senior.

Freund and his wife, Ann, have two daughters, Jossy and Jillian, and son, Tucker.





JOEL SCHWENZFEIER DEFENSIVE COORDINATOR/SAFETIES

Year at UND: 11th year Collegiate Experience: 11th year Hometown: Hallock, Minn. Alma Mater: North Dakota ('11)

Joel Schwenzfeier will embark on his first season as the defensive coordinator in 2023 and his 11th season as an assistant coach at his alma mater.

Schwenzfeier has been a coach on the defensive side of the ball for nine seasons at UND, working with the outside linebackers from 2014-17 before spending the 2018-2022 seasons with the safeties. Prior to his work with the defense, Schwenzfeier spent time coaching the running backs in 2013.

With the help of his safeties in 2022, the Fighting Hawks ranked No. 2 in the MVFC in fourth down conversion percentage defensively, turning opponents away from first downs on fourth down attempts 53.8 percent of the time. The Hawks also turned opponents away from points in the red zone 19.2 percent of the time, allowing the Hawks to sit No. 2 in the conference in red zone defense.

Starting safeties Kadon Kauppinen and Jayson Coley played large roles for the UND defense in 2022. Kauppinen ended the season as the No. 2 tackler on the team with 63 total stops, a pari of TFL's, one interception, a forced fumble and four pass breakups. On the opposite side, Coley recorded 36 total tackles, 1.5 tackles for loss and a sack that sealed the 35-30 victory at Youngstown State.

Aided by Jordan Canady's return from an injury in 2020, the safeties group had another strong season in 2021. Canady finished third on the team with 49 tackles, had one interception and forced a fumble. The secondary finished as one of the top passing defenses in the nation, ranking third in the MVFC and 27th in the FCS at 197.4 yards allowed per game.

His secondary took a step at safety with a pair of returners in 2020-21, as both Canady and Hayden Galvin returned to their starting roles for most of the season. The duo each grabbed a pair of interceptions to lead the team while Kadon Kauppinen finished third on the team with 34 tackles and stepped into a starting spot for the final two games following an injury to Canady.

The 2019 season marked his second leading the safeties, with Jordan Canady leading the way. The junior finished second on the team with 87 tackles, including a team-best 53 solo stops, while also grabbing an interception and three breakups. Galvin was thrust into a starting role and shined with 63 tackles and an INT.

In his first year working with the safeties, Schwenzfeier led a young, but talented group led by sophomore Jordan Canady and junior Leonard Nelson IV. The duo combined for four of the team's eight interceptions, including Canady's team-leading three. Canady also finished fourth on the team with 33 solo tackles and second on the team with seven pass breakups.

Prior to that year, Schwenzfeier's outside linebackers were a key part of a defensive unit that led the Big Sky in rush defense in three of the past four seasons and ranked near the top in several other categories. In 2017, junior Tanner Palmborg collected All-Big Sky third team honors after totaling 43 tackles and sharing the team lead with 8.5 tackles for loss.

In 2016, senior Brian Labat continued his successes on and off the field, earning All-Big Sky accolades on the field and CoSIDA Academic All-District honors for his work in the classroom. He led the team once again with 8.0 tackles for loss and added two sacks and two interceptions.

In 2015, Schwenzfeier's position group helped UND once again rank among the tops in the Big Sky in defense, holding the top spot in rush defense (100.3 ypg) and second spot in total defense (2nd; 359.9 ypg). Labat was named second team All-Big Sky after racking up 9.0 tackles for a loss and 2.5 sacks. Sophomore Jake Disterhaupt shared the team lead with 4.0 sacks in his first season as a starter.

In his first year working with the outside linebackers, his unit accounted for 38 of the team's 111 tackles for loss, which ranked sixth nationally in the Football Championship Subdivision in 2015. The defense also ranked a top the Big Sky in total defense and rush defense.

Labat led that group with a team-high 12.0 TFL's, while junior Dayo Idowu had 9.0 and was named ROOT SPORTS Big Sky Player of the Week for his efforts in the win over Stony Brook.

Schwenzfeier made 37 career starts and played in all 44 games at strong safety during a four-year career that spanned from 2007-10. He finished his career with 11 interceptions and tied a UND single-game record with three in the 2009 season-opener at Texas Tech.

Schwenzfeier was named to the media's All-Great West first team following his senior season in 2010. He had three interceptions in that season, including taking one back for a 100-yard touchdown return. Schwenzfeier earned his bachelor's degree in business economics from UND in 2011.

Schwenzfeier and his wife, Annika, have a daughter (Jovi) and son (Koi).





SHAWN KOSTICH SPECIAL TEAMS COORDINATOR/TES/FBS

Year at UND: 10th year Collegiate Experience: 15th year Hometown: Moorhead, Minn. Alma Mater: Minnesota ('08, '09, '15)

Shawn Kostich is coming into his 10th season with UND football in 2023 as the special teams coordinator and coach of the tight ends and fullbacks.

North Dakota flipped the field with special teams in 2022, ranking No. 3 nationally in punt returns (20.20 yards) and No. 7 in kickoff return yardage (20.20 yards). The Hawks were also spectacular when going after specialists, recording four blocked punts and a total of six blocked kicks to rank No. 3 and No. 5 in the nation, respectfully.

Defensive back C.J. Siegel played a key role in the phenomenal field position, averaging 29.1 yards per kickoff return to sit No. 7 in the FCS in that category. He also tied for No. 12 nationally in blocked kicks with teammate Malachi McNeal, with both Hawks blocking two kicks on the season. Cole Davis and Marcus Vaughn-Jones each scored a touchdown off a blocked punt to finish the season tied for No. 12 in the FCS in punt return touchdowns.

UND specialists also stepped up in 2022, led by fifth-year punter Cade Peterson averaging 39.86 yards per punt and tallying 37 punts for 1,475 yards. He pinned teams inside their own 20 on 13 occasions and had six punts of over 50 yards, allowing just three returns on the season. At the end of the year, Peterson was a Campbell Trophy Semifinalist. Senior kicker Brady Stevens went a perfect 45-for-45 on extra point attempts, made 13 field goals and averaged 6.0 points per game to tie as the No. 8 point scorer in the MVFC. True freshman long snapper David Neuberger appeared in all 12 games and helped the Hawks successfully get off 39 punts for 1,550 yards and average 39.74 yards per punt.

North Dakota brought back its entire battery in 2021, with Adam Stage (kicker), Peterson (punter) and Ross Hinders (long snapper) all set to return for the season. An injury to Stage forced Stevens into the kicking duties, and the walk-on shined by hitting 5-of-7 field goals and averaging over 62 yards per kick-off and 35 touchbacks. Peterson put together his best season in a UND uniform with 40.4 yards per punt, only three touchbacks and 19 going inside the 20. He booted six punts over 50 yards, including a 57-yarder.

Tight end Adam Zavalney emerged as an elite receiving threat for the Fighting Hawks in 2021, hauling in 20 catches for 303 yards and four touchdowns. Those four scores were tied for second on the team and finished third among tight ends in the Missouri Valley.

Some shuffling occurred for the Fighting Hawks in 2020-21, as transfer Adam Stage took over the kicking duties. The senior nailed three of his four field goals on the season and converted 26-of-29 extra points. He split the kickoff duties with Stevens, teaming up to not allow a single touchdown return on the campaign. Kostich's coverage team once again provided some big moments on the season, blocking a pair of punts in wins over No. 3 South Dakota State and No. 12 Missouri State, with the block against the Bears going for a touchdown in the FCS playoffs. Peterson also converted a fake punt that led to a scoring drive in that upset win over the Jackrabbits.

Fullback Brett Finke and tight ends Adam Zavalney and Derek Paulson also made big plays in the passing game, as Finke hauled in the first score of the season in a win over No. 24 Southern Illinois and Paulson grabbing three of his six catches for first downs. Zavalney made his catches count as a redshirt freshman, matching the lead in touchdowns with three.

With his entire battery returned for the 2019 season, Kostich and his special teams unit saw a lot of improvement. Sophomore kicker Brady Leach nailed 12 field goals on the season, including a game-winner against No. 12 UC Davis, while also averaging over 60 yards per kickoff. The coverage team also had its moments, blocking a pair of punts for touchdowns, and not allowing a single TD return all season. Alex Cloyd came up with both blocked kicks, including the go-ahead score to defeat No. 9 Montana State.

Cloyd was also big in the passing game for the Hawks, hauling in 10 passes for 67 yards and three scores. The senior grabbed a pair of touchdowns, including the game-winner, in a road win at Cal Poly.

The 2018 campaign was one of the biggest challenges for Kostich, as he welcomed an entirely new battery to his special teams unit. Redshirt freshman kicker Brady Leach, true freshman punter Peterson, and true freshman long snapper Ross Hinders anchored the squad in 2018.

UND once again provided offense in the return game, accounting for a pair of scores in a near-upset over No. 4 Weber State. Evan Holm had a 90-yard kick return for a touchdown and the Hawks returned a blocked field goal the distance in the contest. The tight ends and fullbacks accounted for nearly 200 yards receiving and a pair of scores.

In 2017, senior Reid Taubenheim connected on 15 field goals and ended his UND career with 59 regular-season field goals, which are the second most in program history, and 60 for his career, which are the third most. Taubenheim earned the third All-Big Sky accolade of his career as well. Austin Dussold finished his two-year run as the team's starting punter with the third-best overall average of 41.1 ypp in program history.

John Santiago combined for 970 return yards in 2017 en route to collecting All-America accolades as an all-purpose player. He averaged 18.5 yards per punt return and had four returns of 30-plus yards, including a 64-yarder for a touchdown in the road win at Portland State. Three of Kostich's tight ends all scored a receiving touchdown on the season and accounted for 16 catches and 235 receiving yards.

Kostich's special teams units served a major role during UND's historic output in 2016 that saw the Fighting Hawks win a share of the Big Sky Championship and earn the program's first FCS Playoff berth. Santiago tied the school-record with a 100-yard kickoff return in the win over Weber State and went on to earn numerous All-America honors as a return specialist.

Taubenheim returned to his all-conference form in 2016, earning All-Big Sky second team accolades. He matched his make total from his freshman season with 16 and his 45 career makes are tied for the fifth most field goals in UND history. Dussold's punting average of 42.1 ypp was the sixth-best, single-season effort in program history.

His fullbacks and tight ends helped UND produce its second-straight season with more than 2,500 rushing yards.

The same was true in 2015 when his position groups contributed a great deal to that team's success. UND won seven games for the first time since the 2011 season. Senior fullback Zach Adler was named to the All-Big Sky second team after catching 18 passes for 179 yards and three touchdowns and helping pave the way for a record-breaking ground game that amassed 2,645 yards.

Sophomore punter Mitch Meindel also earned second team All-Big Sky accolades after breaking a UND single-season record by averaging 44.5 ypp in 2015.

In his first season at UND, Kostich coached three of his players to All-Big Sky honors, including Taubenheim, who earned third-team honors after leading all FCS rookies with those 16 made field goals.

Taubenheim connected on 11 of his final 12 attempts during the season and hit a game-winner from 35 yards out with four seconds remaining to upset No. 22 Northern Arizona. Adler also had a productive season en route to honorable mention All-Big Sky honors as a tight end. He finished second on the team with 24 receptions and led the team with 265 receiving yards.

Adler and fullback Dwayne Pecosky, who also collected honorable mention honors, were key blockers for a run game that found its footing late in the season, averaging 170.0 ypg in the final five contests.

Kostich arrived in Grand Forks after a five-year stint that spanned two coaching staffs at Minnesota. In his first role as an offensive intern on head coach Tim Brewster's staff, Kostich worked with the tight ends and broke down opponent's defensive film from 2009-10.

When Jerry Kill took over as head coach, Kostich rejoined the staff as a defensive graduate assistant and worked primarily with the safeties for the past three seasons (2011-13). He was also the lead coach for the kickoff unit and coached individual positions on punt units, punt return units and kickoff return units.

His first coaching job after graduating with a bachelor's degree in kinesiology (2008) from Minnesota was at Breck High School where he worked with the wide receivers and defensive backs. Kostich also holds master's degrees from Minnesota in applied kinesiology (2009) and exercise physiology (2015).

Kostich and his wife, Emily, were married in 2020.





JOE PAWLAK OFFENSIVE LINE

Year at UND: 5th year Collegiate Experience: 10th season

Hometown: Grayslake, Ill. Alma Mater: Northern Illinois ('11, '15), Iowa ('18)

Joe Pawlak was introduced as the offensive line coach for the Fighting Hawks entering the 2019 season. Previously, Pawlak was a standout at Northern Illinois and served as an offensive assistant at lowa. The 2023 season will mark his fifth season at North Dakota.

Under Coach Pawlak, the Fighting Hawks shined up front in 2022, helping UND quarterbacks to a completion percentage of 67.1 to rank No. 11 nationally in that category at the end of the season. The protection up front allowed the Hawks to find the end zone 91.5 percent of the time when in the red zone to sit No. 6 in the country. UND's blocking also allowed the Hawks to chew up the clock in crunch time, averaging 33:23 minutes of clock per game, a mark which came in No. 8 in the FCS. The Fighting Hawks were anchored up front by All-MVFC left tackle Donny Ventrelli and All-MVFC Newcomer Brayden Bryant at left guard.

It was another year of strong play along the offensive line in 2021 for Pawlak and his group. Led by five-time All-American left tackle Matt Waletzko, the group finished as the top passing offensive line in the nation with only three sacks allowed. They also ranked at the top of the conference and inside the top-3 of the FCS with the fewest negative plays allowed. Waletzko was drafted by the Dallas Cowboys in the fifth round (155th overall) of the 2022 NFL Draft.

UND turned back to its dominating running ways under Pawlak in his second year, helping the squad rank inside the top half of the conference in rushing offense, time of possession, total offense, turnovers lost and passing offense. The Hawks upped their scoring as well, leading the MVFC with 29.9 points per game.

Seniors Nathan Nguon and Ryan Tobin each earned all-conference accolades, with Nguon earning All-America status from the Associated Press. Waletzko also earned an all-conference selection and entered the 2021 season as an NFL draft prospect.

In his first year coaching the offensive line at UND, Pawlak helped the offense turn to a passing attack. The Hawks broke multiple offensive passing records in the 2019 season while the offensive line surrendered only 19 sacks. The offensive line also paved the way for a rushing attack that eclipsed over 1,600 yards and 18 scores.

Prior to coming to North Dakota, Pawlak had spent the previous three seasons as a graduate assistant with the lowa football program where he assisted with the Hawkeye offense. While in lowa City, Pawlak helped the Hawkeyes win a combined 28 games over three seasons, matching the third-best total in school history over any three-year period. He helped coach the offensive line to a 1,000-yard rusher in each of his three seasons, including a pair of backs who crossed over the 1,000-yard plateau in 2016 for the first time in school history. The lowa offensive line earned the 2016 Joe Moore Award, which is presented to the best offensive line in college football.

Pawlak served as a graduate assistant on the Northern Illinois coaching staff for two seasons before moving to lowa. There, he helped the Huskies earn back-to-back bowl appearances in 2014 and 2015, including six straight appearances in the Mid-American Conference championship game.

A three-year starter at NIU, Pawlak started the final 41 games of his career and appeared in 52 total games. As a member of the 2011 MAC championship team, he was part of an offensive line that allowed just 12 sacks to rank 10th in the nation for fewest sacks allowed as the NIU offense broke 12 single-season records led by future Heisman finalist Jordan Lynch at quarterback. Pawlak earned all-conference honors in 2010 and academic all-conference recognition in 2011.

Pawlak graduated from Northern Illinois with a bachelor's degree in sociology in 2011 and a master's degree in sport management in 2015. He also completed his master's degree in leisure and recreational sports management at lowa in 2018.



AUSTIN FLYGER DEFENSIVE LINE

Year at UND: 4th year Collegiate Experience: 17th year Hometown: Sioux Falls, S.D. Alma Mater: Augustana ('05)

Austin Flyger, a former All-North Central Conference defensive lineman at Augustana, was named North Dakota's defensive line coach in February of 2020. The 2023 season will be his fourth on staff.

In 2022, Flyger had one of the more disciplined groups in the country, helping the Hawks rank No. 1 in the MVFC and No. 2 in the nation in penalties per game with only 3.67 flags thrown per game. With the help of his coaching, Ben McNaboe had a breakout year on the defensive line, finishing the year ranked No. 4 in the conference in both tackles-for-loss per game (1.1) and sacks per game (0.59). McNaboe garnered all-conference accolades and paced UND in sacks with 6.5 and TFL's with 13.

His group improved once again in 2021, holding opponents to under 140 yards per game on the ground and ranking near the top of the Missouri Valley and FCS in total scoring defense. Led by a dominating rotation of players, Chandon finished with 21 tackles to pace all defensive linemen. Newcomer McNaboe earned MVFC All-Newcomer Team honors after finishing with 19 tackles, a pair of sacks, an interception and three tackles for loss.

In his first season, Flyger helped guide a defensive line that improved on all fronts in stopping the run, creating negative plays and forcing turnovers. Redshirt sophomore defensive end Jaelen Johnson anchored the line with 13 total tackles, 1.5 TFLs, a sack and three quarterback hurries to help UND reach the FCS quarterfinals for the first time in program history during the 2020-21 season.

Flyger returned to North Dakota, where he started his coaching career as the defensive line coach in 2007-08, after stints at both the Football Championship Subdivision (FCS) and Division II levels. Most recently before UND, he served as the defensive coordinator for Northern State in 2019, where he helped guide the Wolves to a winning record and a defense that ranked near the top in rushing and red zone defense.

Prior to his second stint at Northern State, Flyger worked at Southern Illinois for seven seasons. While at SIU, he worked with AFCA All-American Ken Boatright, who went on to play in the National Football League with the Dallas Cowboys and Seattle Seahawks, Deondre Barnett, who signed with the Tampa Bay Buccaneers in 2017, and Anthony Knighton, who was the runner-up for the MVFC Freshman of the Year.

For two seasons, Flyger joined the Northern State staff in his first stint with the Wolves, spending two seasons as the defensive line coach. He worked closely with NSIC first team selection Lincoln Smith during the 2011 season before returning to Southern Illinois.

Flyger was a standout player at Augustana from 2000-03, where he earned All-North Central Conference honors and was named the league's most valuable defensive lineman as a senior in 2003. Flyger went on to play three seasons with the Sioux Falls Storm of the United Indoor Football League before embarking on a coaching career.

He is a 2005 graduate of Augustana with a Bachelor of Science in Business Administration. Flyger and his wife, Kirsten have two daughters, Norah and Naomi





SAM KING WIDE RECEIVERS

Year at UND: 5th year Collegiate Experience: 7th year Hometown: Grand Forks, N.D.

Alma Mater: Bemidji State ('15), Minnesota Duluth ('19)

Sam King, a Grand Forks native, was announced as the wide receivers coach for the Fighting Hawks entering the 2019 season. The 2023 season will be his fifth year on staff as the coach of the wide receivers.

Coach King's receivers hauled in 253 catches for 2,738 yards and 20 touchdowns in 2022. The group finished the season as the No. 4 passing offense in the MVFC, racking up 228.2 yards receiving per game. In addition to this, the UND receivers helped quarterback Tommy Schuster average 20-or-more completions per game for the second consecutive season. Junior receiver Bo Belquist paced the talented group with 63 receptions for 811 yards and six receiving touchdowns, finishing the year No. 3 in the conference in receptions per game with 5.2. Fifthyear receiver Garett Maag also helped bolster the receiving corps with 36 catches for 477 yards and five touchdowns.

In 2021, King helped his group of wide receivers finish with over 1,800 yards and 13 touchdowns. Led by Belquist's 52 catches for 535 yards and five touchdowns, the sophomore finished seventh in the conference in touchdown catches and fourth in receptions per contest. The return of Brock Boltmann also boosted the offense, as the redshirt senior finished second on the team in catches (38), yards (377) and four scores.

With nearly an entire new group of pass catchers at his disposal in 2020-21, King helped his receivers finish with over 1,400 total yards and 11 touchdowns in a seven-game slate. Maag led the way with 523 yards and finished second in the league with nearly 21 yards per catch. True freshman Belquist exploded on the scene by matching the team lead with 25 catches for 255 yards and a team-best three touchdowns to earn MVFC All-Newcomer Team honors and HERO Sports Freshman All-America status.

In 2019, King and the wide receivers pieced together spectacular seasons, led by senior Noah Wanzek. The senior broke UND's Division I record for catches in a single season as well as etched his spot near the top of the all-time record book for career catches, touchdowns, and yards. Fellow senior Travis Toivonen joined Wanzek to become the first duo in UND's DI history with at least 10 touchdown catches each in their careers.

King spent the previous two seasons as a graduate assistant coach at Minnesota Duluth where he primarily worked with the running backs. While at UMD, King helped the Bulldogs rush for over 5,000 combined yards over those two years, cumulating in a perfect 11-0 regular season and appearance in the NCAA Division II playoffs in 2018.

Prior to that, the Grand Forks native served as the quality control coach for Schweigert at North Dakota for two seasons, including the 2016 Big Sky Championship season and program's first appearance in the FCS playoffs.

King was a four-time letterwinner at Bemidji State where he played quarterback. He graduated from BSU in 2015 with a degree in physical education and completed his Master of Education at Minnesota Duluth in the spring of 2019.

King and his wife, Chelsea, have two daughters, Landry and Brooklyn.



TRAVIS STEPPS DEFENSIVE BACKS

Year at UND: 8th year Collegiate Experience: 20th year Hometown: Pittsburg, Kan.

Alma Mater: Pittsburg State ('02), Southern Illinois ('06)

Travis Stepps will begin his eighth season at UND in 2023 and his sixth year coaching the cornerbacks. Coach Stepps spent his first two seasons at UND with the safeties.

Aided by the play of All-MVFC defensive back C.J. Siegel, the secondary had another successful season in 2022. Siegel finished the year as the No. 5 tackler on the team with 46 tackles, led the team and tied for No. 4 in the MVFC in pass breakups with eight and recorded two interceptions. He also racked up 79 interception return yards to sit No. 3 in the conference, highlighted by a 50-yard pick six in the 27-24 win at Northern Arizona early in the season. The emergence of All-MVFC Newcomer Edmund Ocansey also helped the UND secondary, with him starting the final eight games of the season and finishing No. 3 on the team in pass breakups with three to go with 20 total tackles.

It was another banner year in the secondary for Stepps and his group, finishing third in the conference and 27th in the nation with only 197.4 passing yards allowed per game. The defensive backs also helped the defense end the season third in the MVFC for total defense and fourth in scoring defense. Led by all-conference defensive back Evan Holm, who finished with 45 tackles and two interceptions.

He gained his full battery back in 2020-21 and boasted one of the top secondaries in the MVFC and nation to help the Fighting Hawks reach the FCS quarterfinal for the first time in program history. The starting duo of Holm and Siegel combined for 40 tackles, nine pass breakups, 1.5 TFLs, a sack, and a forced fumble to help the Hawks rank near the top in the nation in turnovers forced. Holm earned MVFC All-Conference honors and Siegel finished with only two allowed completions over 25-yards.

Despite the injury to Holm for most of the year, the defensive backs had another strong year under Stepps in the 2019 campaign. Redshirt freshman Siegel was named as an FCS Freshman All-American after leading all defensive backs in tackles, pass deflections, and interceptions. His 12 passes defensed ranked inside the top-50 among all defensive players in the FCS and cracked the top-10 among rookies. The two interceptions, both coming in a win over No. 12 UC Davis, tied for the team lead and were the first of his career.

With the return of Deion Harris to the lineup, the defensive backs were strong for UND in 2018, led by the emergence of Holm. The Edina, Minn., native finished with 46 total tackles, including 35 solo stops, to rank third on the team in both categories. Holm also finished with 10 pass breakups, two forced fumbles, a fumble recovery, and a kick return for a touchdown. Harris concluded his strong UND career with 27 total tackles, seven pass breakups, and an interception.

In 2017, Senior Chuck Flowers emerged as one of the team's top tacklers under Stepps' guidance, finishing with 72 total tackles in his first season as a starter. Flowers, who also shared the team lead with two interceptions, also helped fill a void in the secondary that saw returning All-Americans Cole Reyes (three games) and Harris (zero games) combine to miss a majority of the campaign.

In his first season as the Fighting Hawks' defensive backs coach in 2016, Stepps helped Reyes and Harris collect those All-America honors after the duo helped UND record 20 interceptions in 2016 – a total that tied for second in the FCS. Reyes was also named the FCS ADA Defensive Back of the Year and Big Sky Defensive Player of the Year, helping a unit rank among the tops in the Big Sky in scoring defense (1st; 22.0 ppg), rush defense (91.3 ypg) and total defense (2nd; 355.2 ypg).

The Fort Scott, Kan., native arrived in Grand Forks following a 12-year stint at Southern Illinois, which included eight seasons under former UND head coach Dale Lennon. Stepps is also familiar with UND head coach Bubba Schweigert, who was the defensive coordinator at SIU for six of those seasons.

During his dozen seasons at SIU, Stepps worked with different defensive groups, including the linemen, outside linebackers and defensive backs. Under his watch, 13 SIU players earned All-Missouri Valley Conference honors and Craig Turner and Korey Lindsey earned All-America honors.

In 2009, the Saluki defense was second nationally with 23 interceptions. Stepps' defensive backs also returned 12 interceptions for touchdowns throughout his coaching tenure in Carbondale.

Prior to joining the Southern Illinois coaching staff, Stepps spent two seasons on the staff at Washburn University. As a player, he was a two-time All-American defensive back at Pittsburg State. He earned a bachelor's degree in social studies and education from Pittsburg State and a master's degree in sports management from Southern Illinois.

Stepps and his wife, Kristina, were married following the 2012 football season.





TOM DOSCH OUTSIDE LINEBACKERS

Year at UND: 11th year Collegiate Experience: 29th year Hometown: Strasburg, N.D.

Alma Mater: Dickinson State ('92), North Dakota ('97)

University of North Dakota head football coach Bubba Schweigert announced the hiring of Tom Dosch as the outside linebackers coach on March 17, 2023. The 2023 season will be his first season on staff since returning to UND.

Dosch comes with a wealth of coaching experience, highlighted by 10 years as the head coach at Northern State. He coached the Wolves from 2010-19 and helped NSU win a share of the NSIC North Division Title in 2015 with a 6-5 record.

In 2014, Dosch was named the NSIC Coach of the Year after leading Northern State to its best season since 1999, with an 8-3 overall record, including a 6-1 mark in the NSIC North Division and 5-1 record in road contests. That season, the Wolves finished second in the North and fourth in the league, making it their best finish since 2005 at the time.

Prior to his time at Northern State, Dosch spent two seasons at Southern Illinois University, coaching the inside linebackers and serving as the special teams coordinator. The Salukies won the MVFC titles both of those seasons and qualified for the NCAA FCS playoffs in both 2008 and 2009, finishing the 2008 season ranked eighth nationally. SIU was also ranked No. 1 in both national polls at the end of the 2009 season.

Dosch began his head coaching career at Jamestown College, where he compiled a record of 25-17 through four seasons (2004-07). With his leadership, the Jimmies qualified for the NAIA playoffs twice and were ranked as high as No. 6 in 2007. He also served as the offensive coordinator and assistant head coach for the Jimmies in the 1995 season.

UND fans are familiar with Coach Dosch, as he spent eight seasons as the defensive line and outside linebackers coach at North Dakota from 1995-2003. Dosch also served as a graduate assistant for the Fighting Sioux in the 1993-94 seasons. North Dakota won five North Central Conference titles (1993, 1994, 1999, 2001 and 2003) and made national title game appearances in 2001 and 2003 in that span, winning the Division II National Championship in 2001.

From 2020-22, Dosch was a voice on the radio for UND football games, serving as the analyst for all games on the Home of Economy Radio Network. He also spent those three years with the University of North Dakota Alumni Association and Foundation, most notably being responsible for primary fundraising for the UND School of Law.

Prior to his coaching career, Dosch was a four-year letterwinner and two-year starter at Dickinson State. He also spent two seasons with the basketball program before graduating in 1992. After his collegiate playing career, Dosch spent the 1991 season coaching the wide receivers at Dickinson State.

Dosch and his wife, Tina, have a daughter (Lauren) and son (Matthew).



DONNELL KIRKWOOD JR. RUNNING BACKS

Year at UND: 1st year

Collegiate Experience: 4th year **Hometown:** Delray Beach, Fla. **Alma Mater:** Minnesota ('13)

University of North Dakota head football coach Bubba Schweigert announced the hiring of Donnell Kirkwood Jr. as the running backs coach on March 7, 2023. Kirkwood Jr. will be entering his first season with the Fighting Hawks in 2023.

Before coaching at UND, Kirkwood Jr. coached the running backs and was the director of player personnel at Western Illinois in 2022. Under his direction, Erin Collins became the first running back at WIU to go over 150 yards rushing in a single game since 2016. Kirkwood Jr. also ran all scout special teams, helping the Leathernecks rank No. 2 nationally in punt return yardage allowed, only allowing teams an average of -0.50 yards per return.

Prior to that, he was on the staff at Northern State in 2020 and 2021 and coached the running backs. With his leadership, the Wolves piled up 1,485 yards rushing and scored 15 touchdowns on the ground during the 2021 season.

His coaching experience also includes serving as the running back coach for Minnesota's Southwest High School from 2015 to 2019. He was also the special teams coordinator and defensive backs coach during the 2019 season.

Kirkwood Jr. played for the University of Minnesota from 2010 to 2014. During his time with the Golden Gophers, Kirkwood Jr. won the 2014 Paul Giel Award and was named the 2013 Offensive Back of the Year and 2013 Offensive Player of the Year. He led Minnesota with 926 yards rushing and six touchdowns during his sophomore season.

Kirkwood Jr. earned his bachelor's degree in youth studies from the University of Minnesota in December of 2013.





CARL REINHOLZ INSIDE LINEBACKERS/VIDEO COORDINATOR

Year at UND: 9th year Collegiate Experience: 9th year Hometown: Molt, Mont. Alma Mater: Minot State ('14)

Carl Reinholz will be entering his ninth year on staff as the defensive assistant and video coordinator in 2023. He was elevated to his current role after spending the 2014 season as a volunteer intern for the program following a four-year playing career at Minot State University.

In 2022, inside linebackers Devon Krzanowski and Wyatt Pedigo sat near the top of the defensive unit in several categories to help UND. Krzanowski ended the season with honorable mention All-MVFC accolades, pacing the team in both tackles (65) and solo stops (35) while finishing second in TFL's with 5.5. Pedigo broke onto the scene with an interception in both of the first two games of the season and was No. 9 in the MVFC in interceptions per game with 0.2, while also sitting second on North Dakota's roster for solo tackles with 34.

With the help of Reinholz's coaching in 2021, inside linebackers Krzanowski and Noah Larson paced UND with 68 and 59 total tackles, while Jaxson Turner's six sacks allowed him to become the UND Division I leader in sacks in a career with 22.

In the 2020-21 season, Krzanowski finished near the top of the league in tackles, TFL's and led the team in turnovers forced to earn a runner-up selection as the MVFC Defender of the Year. Krzanowski was also named to the MVFC All-Newcomer Team at the conclusion of the season.

Turner had a breakout year in 2019 with the help of Reinholz's leadership, finishing second on the team in sacks with 4.5, while racking up 44 tackles. Jade Lawrence also put in a career-best campaign in his final season with 51 total tackles, a pair of sacks and two interceptions.

From the 2015-18 seasons, Reinholz assisted the defensive coaches and ran the scout team offense.

Reinholz lettered four years at wide receiver for the Beavers under former UND offensive coordinator Paul Rudolph. He earned his bachelor's degree in corporate fitness from Minot State in 2014 and prepped at Rapelje (Mont.) High School near his hometown of Molt, Mont.



NATE BAUKOL DIRECTOR OF STRENGTH AND CONDITIONING

Year at UND: 21st year **Hometown:** Moorhead, Minn.

Alma Mater: Minnesota State, Moorhead ('00)

Nate Baukol is entering his 17th season as North Dakota's director of strength and conditioning and 21st overall at UND in 2023. In May of 2015, he was named a Master Strength and Condi-tioning Coach by the CSCCa, which is the highest honor in his profession.

He oversees a full-time staff of three assistant coaches and the year-round training of UND's 17 sports. He works directly with the football and women's basketball programs that have both made the full transition from Division II to Division I during his tenure.

During his career, Baukol has worked directly with numerous All-Americans in a variety of sports and a pair of national champion divers at the Division II level. Several of Baukol's student-athletes have also gone on to enjoy successful professional careers in basketball and football.

Baukol served as assistant strength and conditioning coach at UND from 2002 to 2005 before tak-ing a similar position at the University of Wyoming in May 2006.

A native of Moorhead, Minn., Baukol graduated from Minnesota State Moorhead in 2000 with a bachelor's degree in exercise science. He received his master's degree in kinesiology from UND in 2004.

Baukol is a certified strength coach through the Collegiate Strength and Conditioning Coaches Association and the National Strength and Conditioning Association. He is also a certified Level I Olympic lifting club coach and is certified in Functional Movement Screen (FMS).

Baukol's family includes his wife (Jennifer), daughters (Emma and Molly) and son (Gunnar).



TRAVIS KAHLBAUGH DIRECTOR OF FOOTBALL OPERATIONS

Year at UND: 20th year **Hometown:** Grand Forks, N.D. **Alma Mater:** North Dakota ('00)

Travis Kahlbaugh serves as the Director of Football Operations for North Dakota Athletics. He oversees the transportation, equipment, lodging and day-to-day operations of the North Dakota football program.

Kahlbaugh is a 2000 graduate of the University of North Dakota with a bachelor's degree in physical education and teaching and learning. Before coming to UND, he spent the previous four years teaching in Grand Forks and Rugby, N.D.

Kahlbaugh's background includes a stint as a player in the AFHL, as well as coaching experience in Grand Forks and Rugby (N.D.).

A native of Grand Forks, Kahlbaugh is a 1996 high school graduate of Grand Forks Central High School.

Kahlbaugh and his wife, Moncia, have a daughter (Kimber).





JOE CAULFIELD DIRECTOR OF PLAYER PERSONNEL

Year at UND: 2nd year **Hometown:** Philadelphia, Pa.

Alma Mater: Pennsylvania ('04), North Dakota ('19)

Joe Caulfield will be entering his second season as the Director of Player Personnel and Football Office Operations in 2023.

He arrived in Grand Forks from Philadelphia, where he served as the defensive quality control coach at Lafayette College in Easton, Pa., during the 2021 season.

In 2020, he was an intern with the Washington Commanders in the NFL. In this role, Caulfield managed the Kinexon Contact Tracing program due to the COVID-19 pandemic, while also reporting to the Senior Vice President of Football Administration, Infection Control Officer and Director of Football Operations. He traveled with the team and assisted with football operations and logistics. During his time in D.C., the Washington Football Team won the 2020 NFC East Championship and set the bar for the NFL with only two players appearing on the COVID-19 list during the season.

From 2016-19, Caulfield was an assistant coach for St. Joe's Prep in Philadelphia and worked with the linebackers and special teams. During his time there, St. Joe's Prep won the Pennsylvania 6A State Championship in 2016, 2018 and 2019, finishing in the USA Today Top 25 all three seasons.

In 2015, Caulfield was an assistant at Princeton University and worked with the varsity sprint football team. Caulfield has also worked part-time for Pro Football Focus and served as an intern for the College Gridiron Showcase, a collegiate all-star event which has featured several UND players in the past. He also worked football camps at Rutgers University, Dartmouth College, the University of Pennsylvania, University of Maine and the University of Connecticut.

A dual citizen of Ireland, Caulfield has played and coached lacrosse for Ireland's National Team and earned 37 international caps as a player. He saw action in three world championships, two European championships and two Celtic Cup tournaments, while also being a member of the 2006 squad that finished seventh in the world.

As an undergrad, Caulfield was a two-time letterman for the varsity sprint football team at the University of Pennsylvania. Before that, he played two years of varsity lacrosse at Haverford College.

Caulfield earned his bachelor's degree in economics from the University of Pennsylvania in 2004, a bachelor's degree in nursing from Thomas Jefferson University in 2009 and graduated with a master's degree in business administration from the University of North Dakota in 2019.

Caulfield and his wife, Morganne, recently relocated to Grand Forks with their daughter, Leighton Caiomhe, and their dogs, Cruise and Gracie.



TYLER WELLS DIRECTOR OF FOOTBALL COMMUNICATIONS

Year at UND: 3rd year **Hometown:** Norfolk, Neb.

Alma Mater: Wayne State ('15), Briar Cliff ('18)

Tyler Wells joined UND on Oct. 1, 2021, and serves as the Athletic Communications Director for football, cross country and track & field.

Wells is entering his third year with UND football, cross country and track & field. He also spent two years as the men's basketball and volleyball contact and one year with soccer. This past March, Wells served as the Assistant Media Coordinator for the NCAA Division I Men's Ice Hockey Regional in Fargo.

Prior to UND, Wells spent the 2020-21 season as a freelance statistician for the Big Ten Network for volleyball, football and both men's and women's basketball. Before that, he was the 2018-19 and 2019-20 intern in athletic communications at the University of Nebraska, serving as the primary contact for cross country, bowling and track & field, while also working as the host contact for USA Wrestling's 2019 Final X: Lincoln. As an intern at Nebraska, Wells oversaw 12 student contacts.

In 2016, Wells moved to Sioux City, Iowa, to pursue a master's degree in Sports Management at Briar Cliff University and was the first-ever graduate assistant in the BCU sports information department. As a graduate assistant, Wells was the assistant sports information director and oversaw all 18 varsity sports at the Cliff, while also serving two stints as the interim sports information director.

Before Briar Cliff, Wells was an undergraduate at Wayne State College and was a student-assistant in the Wildcats' sports information department from 2012-2015. Upon graduation from WSC, Wells served as a student intern in athletic communications at the University of Nebraska from January 2015 until December 2015. From November 2015 until March 2016, he was a Stat Crew statistician for the Nebraska basketball teams, while also volunteering at various home events.

From 2015 to 2020, Wells was a freelance statistician and time out coordinator for the Big Ten Network, ESPN and Fox Sports. He was also one of the primary statisticians for the 2016 and 2017 NAIA Division II Women's Volleyball National Championship tournaments and the 2016-17 and 2017-2018 NAIA Division II Women's Basketball National Championship tournaments. While at Nebraska in 2015 as a student assistant, he was a member of the support staff for the 2015 NCAA Women's Volleyball National Championship tournament and served as a locker room liaison following the National Title match.

A native of Norfolk, Neb., Wells earned his bachelor's degree in Sport Management from Wayne State College in 2015 and his master's degree in Sports Management from Briar Cliff University in 2018.



CONFERENCE CHAMPIONS

2020





NO.	NAME	POS.	HT.	WT.	YR.	HOMETOWN/PREVIOUS SCHOOL
0	Jeffrey Griffin Jr.	DL	6-0	315	5th	Homewood, Ill. / Northern Illinois
1	Bo Belquist	WR	6-1	185	Sr.	New Rockford, N.D. / New Rockford-Sheyenne
2	Tommy Schuster	QB	6-0	195	Sr.	Macomb, Mich. / Chippewa Valley
3	Trey Feeney	QB	6-3	205	So.	Moorhead, Minn. / Moorhead
3	C.J. Siegel	DB	6-0	180	5th	La Crosse, Wis. / Logan
4	Malachi Buckner	DB	6-1	210	5th	Tucker, Ga. / Gardner-Webb
4	Quincy Vaughn	TE	6-4	250	Sr.	Hamilton, Ontario / Clarkson Football North
5	Clayton Bishop	DB	6-0	185	So.	Kenosha, Wis. / Indian Trail
6	Simon Romfo	QB	5-11	185	So.	Calvin, N.D. / Langdon Area
7	Luke Skokna	RB	5-9	180	Sr.	Hinsdale, III. / Hinsdale Central
7	Marcus Wahl	DB	5-11	170	Fr.	Winnipeg, Manitoba / Dakota Collegiate
8	Edmund Ocansey	DB	6-0	180	So.	Champlin, Minn. / Champlin Park
9	Wesley Eliodor	WR	6-0	210	5th	Fort Lauderdale, Fla. / South Dakota
9	Tyler Erkman	DB	6-1	195	Fr.	Lake Zurich, III. / Lake Zurich
10	Caden Dennis	WR	6-2	175	So.	Kansas City, Mo. / Liberty
11	Jerry Kaminski	QB	6-2	200	Fr.	Sun Prairie, Wis. / Sun Prairie
12	Red Wilson	WR	5-9	185	Sr.	Americus, Ga. / Mesabi Range College
13	Jack Wright	WR	6-0	190	Jr.	Broken Arrow, Okla. / Regent Prep
14	Donavan Hunt	RB	5-11	190	So.	Brookfield, Wis. / Jackson State
15	Korey Tai	WR	5-11	175	Fr.	Glen Ellyn, III. / Glenbard West
16	Elijah Klein	WR	6-6	230	Jr.	Mandan, N.D. / Mandan
17	Jamal Dixon	DB	6-2	195	R-Fr.	Moorhead, Minn. / Moorhead
18	Ben McNaboe	DL	6-3	245	Sr.	Rogers, Minn. / Minnesota
19	Payton Bodine	LB	6-2	210	Fr.	Voltaire, N.D. / Velva
19	Noah Schaffner	WR	6-3	190	So.	Bismarck, N.D. / Century
20	Sawyer Seidl	RB	5-10	170	Fr.	Hugo, Minn. / Hill-Murray
21	Sammy Fort	DB	6-0	195	Gr.	Lynn, Mass. / Blue Ridge
22	Antonio Bluiett	DB	6-1	190	R-Fr.	Buffalo, Minn. / Buffalo
23	Devin Hembry	DB	6-2	190	Sr.	Muskogee, Okla. / Northeastern Oklahoma A&M
24	Kadon Kauppinen	DB	6-2	210	5th	Sun Prairie, Wis. / Sun Prairie
24	Adam Poncelet	WR	6-3	195	Fr.	Goodhue, Minn. / Goodhue
25	Sam Klestinski	Р	6-1	200	Fr.	Madison, Wis. / Edgewood
25	Teagan Pfeffer	DB	6-0	185	R-Fr.	
26	Paine Parks	LB	6-3	230	R-Fr.	•
27	Lance Rucker	LB	6-3	210	Fr.	Omaha, Neb. / Millard South
28	Matt Koshiol	LB	6-2	215	Sr.	Cold Spring, Minn. / Rocori
28	Gaven Ziebarth	RB	6-0	205	So.	Cambridge, Minn. / Cambridge-Isanti
29	Isaiah Smith	RB	6-0	200	Jr.	Minneapolis, Minn. / Benilde-St. Margaret's School
30	Jack Ihry	FB	6-1	220	So.	Hope, N.D. / Hope-Page
31	Cole Davis	DB	5-10	175	So.	Marengo, III. / Marengo
32	Dylan Boecker	LB	6-2	225	Jr.	Menomonie, Wis. / Menomonie
33	Jett Sutton	DB	5-11	195	R-Fr.	•
34	Josh Navratil	LB	6-2	225	Sr.	Pine Island, Minn. / Pine Island
35	Ethan Ball	DB	6-1	195	Jr.	Regina, Saskatchewan / Riffel
36	Malachi McNeal	LB	6-0	235	So.	Waukegan, III. / Warren Township
37	Jace Boswell	LB	6-2	225	Fr.	Holton, Kan. / Holton
38	Ethan Boll	LB	6-2	220	Fr.	Crookston, Minn. / Crookston
38	Grant Romfo	WR	6-1	210	So.	Calvin, N.D. / Langdon Area
39	Noah Gehin	TE	6-3	230	Fr.	De Pere, Wis. / De Pere
40	Haydn Stay	TE	6-4	250	R-Fr.	
42	Kason Kelley	LB	6-2	235	Jr.	Omaha, Neb. / Millard North
43	Jaden Norby	TE	6-3	245	Jr.	Evansville, Minn. / West Central Area-Ashby
44	Mason South	TE	6-2	240	R-Fr.	
45	Landon Docken	K	6-0	165	Fr.	Fargo, N.D. / Fargo South
45	Hayden Stec	LB	6-1	220	R-Fr.	
46	Ted Mullin	LB	6-1	220	Gr.	Littleton, Colo. / Columbine

2023 ROSTER					
	(Alphabetical)				
71	Seth Anderson				
35	Ethan Ball	. DB			
48	Jack Baretz	. LB			
93	Elijah Beach				
67	Liam Becher	. OL			
1	Bo Belquist	WR			
5	Clayton Bishop	. DB			
22	Antonio Bluiett	. DB			
19	Payton Bodine	. LB			
32	Dylan Boecker	. LB			
38	Ethan Boll	. LB			
69	Cade Borud	. OL			
37	Jace Boswell	. LB			
68	Brayden Bryant	. OL			
4	Malachi Buckner	. DB			
62	Ben Buxa	. OL			
61	Danny Carroll	. OL			
31	Cole Davis	. DB			
84	Nate DeMontagnac	WR			
10	Caden Dennis	WR			
17	Jamal Dixon				
45	Landon Docken				
52	Logan Doell				
97	Logyn Eckheart				
64	Dolapo Egunjobi				
9	Wesley Eliodor				
53	C.J. Elrichs				
9	Tyler Erkman				
3	Trey Feeney				
66	Isaac Folland				
21	Sammy Fort	. DB			
39	Noah Gehin				
76	Gus German				
0	Jeffrey Griffin Jr				
85	Michael Gross				
86	Max Gunderson				
75		. OL			
83	Vuciri Hakim				
23	Devin Hembry				
56	Sam Hindbjorgen				
14	Donavan Hunt				
30	Jack Ihry				
99	Jaelen Johnson				
11	Jerry Kaminski				
24	Kadon Kauppinen				
42	Kason Kelley				
77	Easton Kilty				
88	Kellen Kinzer				
16	Elijah Klein				
25	Sam Klestinski				
28	Matt Koshiol				
73	Jack Kuntz				
80	Nick Kupfer				
72	Colin Lavell				
78	Jacob Lopau				
. 0					

2023 MEDIA GUIDE

NO.	NAME	POS.	HT.	WT.	YR.	HOMETOWN/PREVIOUS SCHOOL
47	Bartholomew Ogbu	DL	6-3	250	Gr.	Bismarck, N.D. / North Dakota State
47	Zack Schusted	TE	6-6	245	Fr.	Ham Lake, Minn. / Blaine
48	Jack Baretz	LB	6-3	230	R-Fr.	Franklin, Wis. / Franklin
49	Josh Yon	LB	6-1	225	R-Fr.	Thompson, N.D. / Thompson
51	Caleb Olson	OL	6-2	285	R-Fr.	Fort Ransom, N.D. / Lisbon
52	Logan Doell	LB	6-3	220	R-Fr.	Luxemburg, Wis. / Luxemburg-Casco
53	C.J. Elrichs	K/P	6-2	190	R-Fr.	Olathe, Kan. / Olathe Northwest
55	Lucas Schweigert	DL	6-0	280	R-Fr.	Bismarck, N.D. / Century
56	Sam Hindbjorgen	DL	6-4	265	Fr.	Sioux Falls, S.D. / Lincoln
57	Casey Schultz	DL	6-3	245	So.	Caledonia, Minn. / Caledonia
58	Owen McCloud	LB	6-0	225	Fr.	Lakeville, Minn. / Lakeville South
59	Wyatt Pedigo	LB	6-0	230	Jr.	Hoisington, Kan. / Hoisington
61	Danny Carroll	OL	6-1	280	So.	Overland Park, Kan. / St. Thomas Aquinas
62	Ben Buxa	OL	6-3	285	Fr.	Lake Mills, Wis. / Lakeside Lutheran
64	Dolapo Egunjobi	OL	6-5	310	Jr.	Winnipeg, Manitoba / Manitoba
66	Isaac Folland	OL	6-3	335	Fr.	Halma, Minn. / Kittson County Central
67	Liam Becher	OL	6-6	315	R-Fr.	Iowa City, Iowa / West
68	Brayden Bryant	OL	6-2	305	Jr.	Ardmore, Okla. / Butler CC
69	Cade Borud	OL	6-2	315	R-Fr.	Pleasant Hill, Iowa / Southeast Polk
70	Matthew Schoenecker	OL	6-7	265	Fr.	New Prague, Minn. / New Prague
71	Seth Anderson	OL	6-4	305	Jr.	Moorhead, Minn. / North Dakota State
72	Colin Lavell	OL	6-4	300	Sr.	Parker, Colo. / Legend
73	Jack Kuntz	OL	6-4	315	Jr.	Devils Lake, N.D. / Devils Lake
74	Donny Ventrelli	OL	6-4	300	5th	St. Paul, Minn. / Como Park
75	Sam Hagen	OL	6-6	320	So.	Fordville, N.D. / Park River Area-Fordville Lankin
76	Gus German	OL	6-7	330	Jr.	Colorado Springs, Colo. / Purdue
77	Easton Kilty	OL	6-5	305	Jr.	Stratford, Wis. / Stratford
78	Jacob Lopau	OL	6-7	295	Fr.	St. Joseph, Minn. / Rocori
79	Trace Thaden	OL	6-7	260	R-Fr.	Omaha, Neb. / Millard West
80	Nick Kupfer	WR	6-3	195	So.	Bismarck, N.D. / Legacy
81	Sam Strandell	WR	6-2	205	R-Fr.	Grand Forks, N.D. / Central
83	Vuciri Hakim	WR	6-4	195	Fr.	Fargo, N.D. / Shanley
84	Nate DeMontagnac	WR	6-2	190	So.	Mississauga, Ontario / Clarkson Football North
85	Michael Gross	WR	6-3	175	Fr.	Eden Prairie, Minn. / Eden Prairie
85	Luke Silvernale	P/K	6-0	185	R-Fr.	Grand Rapids, Mich. / Forest Hills Northern
86	Max Gunderson	TE	6-5	255	Jr.	Detroit Lakes, Minn. / Detroit Lakes
88	Kellen Kinzer	LB	6-4	220	Fr.	St. Cloud, Minn. / St. Cloud Cathedral
89	Kaden Vig	DL	6-5	235	Fr.	Hallock, Minn. / Kittson County Central
90	Craig Orlando	DL	6-3	290	Jr.	Verndale, Minn. / Verndale
91	Jack Teiken	DL	6-4	245	R-Fr.	Moorhead, Minn. / Moorhead
92	Brady Stevens	K	6-1	170	Gr.	Highlands Ranch, Colo. / Colorado
93	Elijah Beach	DL	6-3	290	Sr.	Streamwood, III. / Streamwood
94	Braden Mohr	DL	6-3	240	Fr.	Farmington, Minn. / Farmington
95	Jake Saltonstall	DL	6-4	270	Gr.	Morgan Hill, Calif. / New Mexico
96	David Neuberger	LS	6-0	205	So.	Davenport, Iowa / Assumption
97	Logyn Eckheart	DL	6-3	280	Fr.	Glenwood, Iowa / Glenwood
98	Adam Newel	DL	6-2	285	Fr.	Green Bay, Wis. / Ashwaubenon
99	Jaelen Johnson	DL	6-2	260	5th	Greendale, Wis. / Greendale
23	oucien domison	DL	0.2	200	Jui	Gicentale, Wis. / Gicentale

58	Owen McCloudLB
18	Ben McNaboe DL
36	Malachi McNealLB
94	Braden MohrDL
46	Ted Mullin LB
34	Josh Navratil LB
96	David Neuberger LS
98	Adam NewelDL
43	Jaden NorbyTE
8	Edmund OcanseyDB
47	Bartholomew Ogbu DL
51	Caleb Olson OL
90	Craig Orlando DL
26	Paine ParksLB
59	Wyatt Pedigo LB
25	Teagan Pfeffer DB
24	Adam Poncelet WR
38	Grant Romfo WR
6	Simon Romfo QB
95	Jake Saltonstall DL
19	Noah Schaffner TE
70	Matthew Schoenecker OL
57	Casey SchultzDL
47	Zack Schusted TE
2	Tommy Schuster QB
55	
	Lucas Schweigert DL
20	Sawyer SeidlRB
3	C.J. Siegel
85	Luke Silvernale P/K
7	Luke Skokna RB
29	Isaiah Smith RB
44	Mason South TE
40	Haydn Stay TE
45	Hayden Stec LB
92	Brady Stevens K
81	Sam Strandell WR
33	Jett Sutton DB
15	Korey Tai WR
91	Jack TeikenDL
79	Trace Thaden OL
4	Quincy VaughnTE
74	Donny Ventrelli OL
89	Kaden Vig DL
7	Marcus Wahl DB
12	Red Wilson WR
13	Jack Wright WR
49	Josh YonLB
29	Gaven ZiebarthRB

 $[\]label{eq:YR-eligibility} \textit{YR-eligibility for 2023 season} \ | \ \textit{Roster as of } \textbf{August 8, 2023} \ | \ \textit{Roster subject to change}$



ROSTER BY LOCATION

UNITED STATES

Minnesota (31)

#3 Trey Feeney, QB #8 Edmond Ocansey, DB #17 Jamal Dixon, DB #18 Ben McNaboe, DL #20 Sawyer Seidl, RB #22 Antonio Bluiett, DB #24 Adam Poncelet, WR #25 Teagan Pfeffer, DB #28 Matt Koshiol, LB #28 Gaven Ziebarth, RB #29 Isaiah Smith, RB #34 Josh Navratil, LB #38 Ethan Boll, LB #40 Haydn Stay, TE #43 Jaden Norby, TE #44 Mason South, TE

#47 Zack Schusted, TE #57 Casey Schultz, DL #58 Owen McCloud, LB #66 Isaac Folland, OL

#70 Matthew Schoenecker, OL #71 Seth Anderson, OL

#74 Donny Ventrelli, OL #78 Jacob Lopau, OL #85 Michael Gross, WR

#86 Max Gunderson, TE

#88 Kellen Kinzer, LB #89 Kaden Vig, DL

#90 Craig Orlando, DL

#91 Jack Teiken, DL #94 Braden Mohr, DL

North Dakota (18)

#1 Bo Belguist, WR #6 Simon Romfo, QB #16 Elijah Klein, WR #19 Payton Bodine, LB #19 Noah Schaffner, WR #26 Paine Parks, LB #30 Jack Ihry, TE #38 Grant Romfo, WR #45 Landon Docken, K #47 Bartholomew Ogbu, DL #49 Josh Yon, LB #51 Caleb Olson, OL #55 Lucas Schweigert, DL #73 Jack Kuntz, OL #75 Sam Hagen, OL #80 Nick Kupfer, WR #81 Sam Strandell, WR #83 Vuciri Hakim, WR

Wisconsin (15)

#3 C.J. Siegel, DB #5 Clayton Bishop, DB #11 Jerry Kaminski, QB #14 Donavan Hunt, RB #15 Korey Tai, WR #24 Kadon Kauppinen, DB #25 Sam Klestinski, P #32 Dylan Boecker, LB #39 Noah Gehin, TE #48 Jack Baretz, LB #52 Logan Doell, LB #62 Ben Buxa, OL #77 Easton Kilty, OL #98 Adam Newel, DL #99 Jaelen Johnson, DL

Illinois (6)

#0 Jeffrey Griffin Jr., DL #7 Luke Skokna, RB #9 Tyler Erkman, DB #31 Cole Davis, DB #36 Malachi McNeal, LB #93 Elijah Beach, DL

Colorado (4)

#46 Ted Mullin, LB #72 Colin Lavell, OL #76 Gus German, OL #92 Brady Stevens, K

lowa (4)

#67 Liam Becher, OL #69 Cade Borud, OL #96 David Neuberger, LS #97 Logyn Eckheart, DL

Kansas (4)

#37 Jace Boswell, LB #53 C.J. Elrichs, K/P #59 Wyatt Pedigo, LB #61 Danny Carroll, OL

Nebraska (4)

#27 Lance Rucker, LB #42 Kason Kelley, LB #45 Hayden Stec, LB #82 Trace Thaden, TE

Oklahoma (3)

#13 Jack Wright, WR #23 Devin Hembry, DB #68 Brayden Bryant, OL

Georgia (2)

#4 Malachi Buckner, DB #12 Red Wilson, WR

Michigan (2)

#2 Tommy Schuster, QB #85 Luke Silvernale, P/K

Missouri (2)

#10 Caden Dennis, WR #33 Jett Sutton, DB

California (1)

#95 Jake Saltonstall, DL

Florida (1)

#9 Wesley Eliodor, WR

Massachusetts (1)

#21 Sammy Fort, DB

South Dakota (1)

#56 Sam Hindbjorgen, DL

CANADA

Manitoba (2)

#7 Marcus Wahl, DB #64 Dolapo Egunjobi, OL

Ontario (2)

#4 Quincy Vaughn, QB #84 Nate DeMontagnac, WR

Saskatchewan (1)

#35 Ethan Ball, DB





JEFFREY GRIFFIN JR. **5TH | DL | 6-0 | 315**

Hometown: Homewood, III.

Previous School: Northern Illinois

Major: Social Science

0

Before UND: Spent time on the defensive line at Northern Illinois University ... Appeared in 34 games as a Husky and had 28 tackles and 0.5 tacklesfor-loss ... Joined NIU from Homewood Flossmoor HS, where he was a First Team All-Conference selection as a senior.

Personal: Major is social science.



BO BELQUIST **SR | WR | 6-1 | 185**

Hometown: New Rockford, N.D. **High School:** New Rockford-Sheyenne

Major: Marketing


2022 (Junior): Saw action at receiver in every game with eight starts ... Ranked No. 3 in the MVFC in receptions per game with 5.2 ... Hauled in a team-high 63 receptions and led the team with 811 yards receiving and six touchdowns ... Ranked as the No. 4 receiver in the league in receiving yards (811) and was No. 5 in receiving yards per game (67.6) ... Tied for No. 4 in the MVFC in receiving touchdowns with six ... Recorded two games with at least 100 yards receiving ... Put up 100 yards receiving in the 34-31 win over Abilene Christian ... Racked up 102 receiving yards at No. 4 North Dakota State ... Returned four punts for 78 yards ... Had a 61-yard punt return against No. 1 South Dakota State ... Named Second Team All-MVFC.

2021 (Sophomore): Appeared in 10 contests with seven starts at WR ... Led the team in both receptions (52) and receiving yards (535) ... Averaged a team leading 53.50 receiving yards per game ... Had more touchdown grabs (5) than any other Hawk on the roster ... Recorded 10.29 yards per catch ... Hauled in one touchdown reception in five games ... Ranked No. 4 in the MVFC in receptions per game with 5.2 ... Sat third on the team in plays over 20-yards with seven ... Put down a career-high 142 yards receiving vs. WIU.

2020-21 (Freshman): Saw action in six of the seven games before suffering an injury in the FCS playoff win over Missouri State ... Finished tied for the team lead with 25 catches ... Ranked second with 255 yards ... Also matched the team best with a trio of touchdown catches ... Averaged just over 10 yards per catch ... Made his collegiate debut in the win over No. 24 Southern Illinois, scoring his first TD in the process ... Ended his season with back-to-back touchdown games against No. 4 North Dakota State and No. 12 Missouri State ... Named to the MVFC All-Newcomer Team ... Earned HERO Sports FCS Freshman All-America honors.

Before UND: Lettered all four seasons at New Rockford-Sheyenne HS ... Finished as a three-time all-state player at football while earning one all-state honor in baseball ... Caught 54 passes for 1,096 yards and 18 touchdowns as a junior ... Reached the state quarterfinals as a junior ... North Dakota 9-Man Player of the Year.

Personal: Majoring in marketing ... Father played football at North Dakota State.



TOMMY SCHUSTER **SR | QB | 6-0 | 195**

Hometown: Macomb, Mich. **High School:** Chippewa Valley

Major: Business Administration (MBA)

2

2022 (Junior): Started every game at quarterback ... Ranked No. 2 in the MVFC and No. 8 nationally in completion percentage, completing 68.8 percent of his passes ... Averaged 20.92 completions per game to sit No. 2 in the conference ... No. 4 in the league in both total passing yards (2,730) and passing yards per game (227.5) ... Accounted for 136 points during the season, a mark which was No. 4 in the conference ... His 20 passing touchdowns ranked No. 3 in the MVFC ... Went 251-for-365 passing for 2,730 yards and 20 touchdowns while only throwing five interceptions ... Threw at least one touchdown pass in every game except one ... Had a seasonhigh 297 yards through the air in the 29-27 win in the Potato Bowl against No. 24 Northern Iowa ... Garnered MVFC Co-Offensive Player of the Week honors on Nov. 14 after going 24-for-28 passing for 223 yards and three scores in the 28-19 win over South Dakota ... Cemented his place in UND history as the all-time record holder for passing yards in a career (6,819), all-time completions (635) and Division I touchdown passes thrown (44) .. Garnered All-MVFC Honorable Mention accolades ... Earned the MVFC President's Council Academic Award ... Named to the National Football Foundation Hampshire Honor Society ... Gained Second Team MVFC All-Academic status.

2021 (Sophomore): Started all 11 games at QB ... Completed a MVFC-leading 65.5 percent of his passes Led the conference with a completion percentage of 65.5 percent and ranked ninth nationally ... Averaged 226.6 yards per game to sit No. 4 in the MVFC ... Went 237-for-362 for 2,493 yards passing ... Threw for 13 touchdowns ... Accounted for at least one touchdown in every game but one ... Passed for two touchdowns in three contests ... Recorded a season-high two touchdown passes at Utah state while going 29-of-43 through the air ... Also accounted for a career-high 345 yards passing at Utah State ... Earned All-Academic MVFC Second Team honors

2020-21 (Redshirt Freshman): Started all seven games at quarterback ... Won his first five appearances, including four over ranked opponents ... Finished with a 4-2 record against Top-25 foes ... Ranked inside the top-3 for passing in the conference ... Finished 129-for-197 for 1,428 yards through the air ... Had a 2:1 touchdown to interception ratio ... Completed over 65.5% of his passes ... Tossed 10 touchdowns ... Three of his 15 completions went for scores in his first-career start against No. 24 Southern Illinois ... Broke the 200-yard mark for the first time in a win over No. 20 South Dakota ... Threw for a season-high 328 yards on 29 completions and a trio of scores in the victory at Western Illinois ... Named MVFC Offensive Player of the Week following the win over the Leathernecks ... Went 13-for-18 for 223 yards and two touchdowns in the FCS playoff win vs. No. 12 Missouri State ... Earned All-MVFC Second Team honors ... Also named to the All-MVFC Newcomer Team ... Finished as runner-up for the league's freshman and newcomer of the year ... Ranked second in the nation among rookie quarterbacks for passing.

2019 (Freshman): Redshirt season ... Saw action in three games ... Made his season debut against No. 24 Sam Houston State in relief of injured Andrew Zimmerman ... Completed 17 of 33 passes for 165 yards and a touchdown in the upset win over the Bearkats ... Went 1-for-1 in the playoff matchup against No. 19 Nicholls State.

Before UND: Started at QB during his final three seasons at Chippewa Valley ... Won 30 games while only losing six as a starter ... Named as the 2018 AP Player of the Year for the state of Michigan ... Finished 13-for-13 with 207 yards and two TDs a 31-30 victory in the state title game as a senior ... Named the National Player of the Week for that performance ... Became the first QB in Michigan HS history to not throw an incompletion in a state title game ... Named the 2018 Macomb County Player of the Year ... Selected as the 2018 conference player of the year ... 2018 All-State selection ... Threw for 4,958 yards, 67 touchdowns, and 10 interceptions in three seasons as a starter ... Ran for 1,033 yards and 14 touchdowns as well.

Personal: Working on his Masters of Business Administration (MBA).





TREY FEENEY **SO | QB | 6-3 | 205**

Hometown: Moorhead, Minn. High School: Moorhead Major: Kinesiology

3

2022 (Redshirt Freshman): Saw action in the 48-31 win over No. 7 Missouri State ... Did not attempt any passes.

2021 (Freshman): Redshirt season ... Saw action vs. Drake ... Went one-forthree passing for 33.3 percent through the air.

Before UND: Helped Moorhead finish the 2020 season as the top-ranked team in 5A ... Completed 68% of his passes for 1,973 yards with 36 TDs and just one interception as a senior ... Named the 2020 Prepzone Minnesota Player of the Year ... Honored as a finalist for Mr. Football in Minnesota ... Named Gatorade Player of the Year in Minnesota ... Also earned Offensive MVP honors by the USA Today ... Over his career, completed 65% of his throws for nearly 6,900 yards with 85 TDs to just 15 INTs ... Added 798 rushing yards and 18 scores ... Earned three straight all-district selections and back-to-back district MVP honors.

Personal: Major is kinesiology.



C.J. SIEGEL **5TH | DB | 6-0 | 180**

Hometown: La Crosse, Wis. High School: Logan Major: Kinesiology

3

2022 (Senior): Started all 12 games at defensive back ... Piled up 46 tackles to sit fifth on the team ... Had 1.5 TFL's for 13 yards ... Recorded an 11-yard sack in the 27-24 win at Northern Arizona ... Led the team and tied for No. 4 in the conference in pass breakups with eight ... Picked off two passes ... Racked up 79 interception return yards to sit No. 3 in the MVFC ... Scored on a 50-yard interception return at Northern Arizona ... Returned 15 kickoffs for 436 yards ... Averaged 29.07 yards per kickoff return to lead the conference and rank No. 7 nationally ... Blocked two field goal attempts ... Named Second Team All-MVFC ... Served as a team captain.

2021 (Junior): Saw action in all 11 games and started 10 at defensive back ... Piled up 28 total tackles ... Put down a career-high nine tackles at Missouri State ... Posted 3.5 tackles-for-loss for 22 yards ... Ranked third on the team in sacks with 2.0 sacks for 17 yards ... Recorded an interception at Utah State ... Broke up a pass in the 14-7 win over Illinois State ... Returned two kick returns for 30 yards at No. 4 Southern Illinois.

2020-21 (Sophomore): Saw action and started all seven games at defensive back ... Finished with 21 total tackles ... Forced a fumble on a strip sack that led to a touchdown in the season-opening win over No. 24 Southern Illinois ... Had three straight games with four tackles to begin the season, with all four of those games being wins ... Posted a tackle for loss against No. 4 North Dakota State ... His pass breakup led to an interception on a deflection vs. NDSU ... Allowed only two passes of over 25 yards all season

2019 (Redshirt Freshman): Saw action in all 12 games and made 11 starts at defensive back ... Led all defensive backs in tackles, pass deflections and interceptions ... Named to the 2019 Phil Steele FCS Freshman All-American team ... His 12 passes defensed ranked inside the top-50 among all defensive players in the FCS and cracked the top-10 among rookies ... The two interceptions, both coming in a win over No. 12 UC Davis, tied for the team lead and were the first of his career ... Finished with a career-high seven tackles and a pair of breakups at No. 1 North Dakota State ... Had a pair of breakups at Idaho State and vs. Southern Utah.

2018 (Freshman): Redshirt season ... Appeared in two games ... Recorded his first sack at Sacramento State (Oct. 20) ... Had a tackle vs. No. 22 Montana (Oct. 13).

Personal: Majoring in kinesiology.



MALACHI BUCKNER 5TH | DB | 6-1 | 210

Hometown: Tucker, Ga.

Previous School: Gardner-Webb

Major: Communication

4

2022 (Senior): Appeared in all 12 games as a reserve linebacker ... Recorded 17 total tackles ... Put down a season-high five tackles at No. 4 North Dakota State ... Intercepted a pass and returned it 16 yards in the 34-31 win over Abilene Christian ... Recovered a fumble in the 42-7 victory at Indiana State ... Entered the season ranked as the No. 19 safety in the FCS by HERO Sports.

Before UND: Appeared in 27 games at Gardner-Webb ... Named First Team All-Big South in 2021 ... led the Big South with five interceptions and had five pass breakups in 2021 while piling up 41 tackles and one tackle-for-loss ... Played in four games and put down 20 tackles to go with a pass breakup and a tackle-for-loss in 2020 ... Appeared in all 12 games as a redshirt freshman in 2019 and racked up 31 tackles, one tackle-for-loss, an interception and had three pass breakups ... Redshirted in 2018 and had 10 tackles and three tackles-for-loss in three games.

Personal: Major is communication.



QUINCY VAUGHN **SR | TE | 6-4 | 250**

Hometown: Hamilton, Ontario **High School:** Clarkson Football North

Major: Marketing

4

2023 (Senior): Moved from quarterback to tight end prior to the start of the season.

2022 (Junior): Saw action in all 12 games as the backup quarterback ... Rushed 35 times for 83 yards and six touchdowns ... Scored six touchdowns from less than two yards out to rank No. 13 in the MVFC for rushing touchdowns scored ... Recorded two scores in short yardage situations at both Northern Arizona and at No. 4 North Dakota State ... Accounted for at least one rushing touchdowns in four games ... Went 1-for-8 passing ... Hauled in a five-yard reception at Nebraska.

2021 (Sophomore): Appeared in all 11 contests as the backup quarterback ... Rushed 38 times for 134 yards and a touchdown ... Completed nine passes on 17 attempts for 70 yards and three touchdowns ... Accounted for five touchdowns on the season ... Threw a three-yard touchdown pass for his first TD of the season in a 38-0 victory at Drake ... Found the end zone for the second time of the season with a 15-yard touchdown grab in the 34-10 win over Western Illinois ... Threw a 21-yard touchdown pass the following week at Missouri State ... Two weeks later three a three-yard touchdown pass in a 14-7 win vs. Illinois State ... Found the end zone for the final time of the season at South Dakota State with a one-yard plunge over the top for the score.

2020-21 (Freshman): Saw action in all seven games as the backup quarterback ... Carried 12 times for 62 yards and a touchdown ... Averaged over five yards per carry ... Completed his only pass for a touchdown ... Took his first snap against No. 24 Southern Illinois in the season opener ... Completed his first pass for a 21-yard touchdown in the win over No. 20 South Dakota ... Scampered for 23 yards in the FCS playoff win over No. 12 Missouri State ... Ran in his first touchdown on a career-high four carries against No. 1 James Madison in the FCS quarterfinal.

Before UND: Named to the All-Canadian First Team as a quarterback in both 2018 and 2019 ... Earned team MVP honors in each of his four years as a starting quarterback ... Selected by his entire school as athlete of the year following his junior season ... Ranked as a three-star recruit out of Canada.

Personal: Majoring in marketing.





CLAYTON BISHOP **SO | DB | 6-0 | 185**

Hometown: Kenosha, Wis. High School: Indian Trail Major: Kinesiology

5

2022 (Redshirt Freshman): Saw action in seven games as a special teams contributor ... Started at defensive back at Nebraska ... Recorded six total tackles ... Put down a season-high four tackles at Nebraska.

2021 (Freshman): Redshirt season ... Did not appear in any games.

Before UND: Played three sports at Indian Trail High School ... Served as a four-year starter on the football field ... Earned three straight all-conference nods ... Named to the all-area team in two seasons ... Finished third in the 4x200 relay at the Wisconsin state track tournament ... Collected 12 varsity letters over his career ... Named to the National Honor Society on three occasions.

Personal: Major is kinesiology.



SIMON ROMFO **SO | QB | 5-11 | 185**

Hometown: Calvin, N.D. **High School:** Langdon Area

Major: Finance

6

2022 (Redshirt Freshman): Appeared as a reserve quarterback in four games ... Recorded a six-yard rush at Nebraska ... Went one-for-one passing, completing a seven yard pass in the 29-27 win over No. 24 Northern Iowa in the Potato Bowl.

2021 (Freshman): Redshirt season ... Did not compete in any contests.

Before UND: Started at quarterback for three seasons at Langdon Area HS and finished with a 37-0 record ... Won three straight state titles ... Earned four all-conference nods and a trio of all-state honors ... Amassed over 7,700 passing yards and 100 TDs ... Ran for another 3,100 yards and 47 scores ... Named the Class A Senior Athlete of the Year ... Three-time MidcoSN Class A Player of the Year ... Member of the National Honor Society.

Personal: Majoring in finance ... Twin brother of teammate Grant Romfo.



LUKE SKOKNA SR | RB | 5-9 | 180

Hometown: Hinsdale, Ill. High School: Hinsdale Central

Major: Kinesiology

7

2022 (Senior): Redshirt season ... Saw action at kick return in three games ... Returned three kickoffs for 82 yards ... Averaged 27.33 yards per kickoff return ... Recorded one carry for six yards in the 42-7 win at Indiana State

2021 (Junior): Saw action in eight games as the primary kick returner and reserve running back ... Started at running back at Utah State and at No. 4 Southern Illinois ... Earned a start at receiver vs. Drake ... Averaged 24.8 yards per kick return to sit No. 3 in the MVFC ... Returned eight kicks for 198 yards, averaging just under 25 yards per return ... Accounted for 81.8 yards per game to sit No. 10 in the MVFC for all-purpose yards ... Ranked as the third-favorite receiving target with 27 grabs for 183 yards ... Netted the third most yards on the ground for UND with 221 yards on 35 attempts ... Scored a rushing touchdown vs. Drake in the 38-0 victory ... Led the Fighting Hawks in punt returns with five for 52 yards ... Averaged 10.4 yards per punt return ... Garnered honorable mention All-MVFC Academic accolades.

2020-21 (Sophomore): Appeared in all seven games as a reserve running back and the primary kick returner ... Carried 68 times for 329 yards and four touchdowns ... Averaged just under five yards per carry ... Added 13 catches for 78 yards ... Broke out for over 70 yards and a touchdown in the opening wins of the season vs. No. 24 Southern Illinois and No. 3 South Dakota State ... Carried a season-high 15 times for 97 yards and a score at Western Illinois ... Scored a touchdown in the FCS playoff win over No. 12 Missouri State ... Averaged over 26 yards per kick return ... Had a season-long 44-yard return ... Finished second in the league in all-purpose yardage ... Named to the All-MVFC Honorable Mention Team ... Earned All-MVFC Second Team Academic honors.

2019 (Freshman): Appeared in six games and made one start at running back ... Finished fourth on the team with 190 rushing yards on 25 carries ... Made his debut at Cal Poly with a 45-yard kick return ... Recorded a season-high 11 carries for 114 yards and two touchdowns in the win vs. Southern Utah ... Caught 13 passes for 72 yards out of the backfield ... The 114 rushing yards were the most by a freshman at UND since John Santiago in 2015.

Before UND: Three-year letterwinner in football at Hinsdale Central High School in Illinois ... A three-time all-conference selection at running back, wide receiver, safety, kick returner, and punt returner ... Named to the all-area football team in two seasons ... Earned all-state honors in the 400-meter track event ... Ranked as the No. 4 running back by the Chicago Sun-Times in the Chicago area ... Tabbed 15th by HERO Sports among the top committed running backs in the FCS.

Personal: Major is kinesiology.



MARCUS WAHL FR | DB | 5-11 | 170

Hometown: Winnipeg, Manitoba High School: Dakota Collegiate Major: General Studies

7

Before UND: Spent two seasons at cornerback at Dakota Collegiate ... Did not give up a touchdown in his prep career ... Runs a 4.5 second 40-yard dash ... Has a 38-inch vertical ... Also played basketball and ran track for Dakota Collegiate.

Personal: Majoring in general studies.





EDMUND OCANSEY **SO | DB | 6-0 | 180**

Hometown: Champlin, Minn. **High School:** Champlin Park

Major: Marketing

8

2022 (Redshirt Freshman): Appeared 11 games and started the final eight games of the season at defensive back ... Third on the team in pass breakups with three ... Recorded 20 tackles (14 solo, six assisted) ... Put down a season-high four tackles at both Indiana State and at No. 9 Weber State ... Named to the MVFC All-Newcomer Team.

2021 (Freshman): Redshirt season ... Did not appear in any games.

Before UND: Finished his career with 55 total tackles as a defensive back at Champlin Park HS ... Forced nine fumbles ... Hauled in six interceptions and scored four touchdowns in his career ... Named to the all-conference team as a junior ... Earned academic honors as a senior.

Personal: Major is marketing.



WESLEY ELIODOR **5TH | WR | 6-0 | 210**

Hometown: Fort Lauderdale, Fla. **Previous School:** South Dakota

Major: Sociology

9

Before UND: Spent five years at the University of South Dakota ... Two-time All-MVFC honorable mention wide receiver ... Led USD with 30 catches for 482 yards and six touchdowns in 2022 ... Ranked No. 10 nationally and No. 2 in the MVFC in kickoff return yardage with 28.7 yards per return in 2021.

Personal: Majoring in sociology.



TYLER ERKMAN FR | DB | 6-1 | 195

Hometown: Lake Zurich, III. High School: Lake Zurich Major: Business Economics

9

Before UND: Spent time as a wide receiver, defensive back and kick returner at Lake Zurich High School ... Named the All-Area Player of the Year as a senior ... Two-time member of the First Team All-Conference and First Team All-Area Teams ... Gained First Team All-State status in 2022 ... Piled up 1,976 all-purpose yards in his prep career ... Scored 17 touchdowns ... Finished his high school career with 66 tackles and nine interceptions ... Helped the Bears win the 2022 Conference Championship.

Personal: Major is business economics.



CADEN DENNIS **SO | WR | 6-2 | 175**

Hometown: Kansas City, Mo. High School: Liberty Major: Information Systems

10

2022 (Freshman): Appeared in nine contests with one start at wide receiver ... Hauled in 11 catches for 13 yards and averaged 12.18 yards per catch ... Put up a season-high 40 yards receiving with two receptions in the 34-31 win over Abilene Christian ... Also had a season-long 31-yard grab against the Wildcats ... Received his first career start at South Dakota and hauled in one catch for eight yards in the 28-19 win.

Before UND: Played three seasons at Liberty High School ... Hauled in 120 passes for nearly 1,800 yards and 15 touchdowns ... Also rushed for over 400 yards and added four scores ... Brought five kickoffs back for touchdowns ... Also played defensive back ... Picked off seven passes and returned three of them for scores ... Earned first team all-conference honors as a kick returner, wide receiver and defensive back as a junior ... Selected to the all-state second team as a wide receiver ... Also a three-time all-state selection in track.

Personal: Majoring in information systems.



JERRY KAMINSKI FR | QB | 6-2 | 200

Hometown: Sun Prairie, Wis. High School: Sun Prairie Major: Kinesiology

11

Before UND: Spent four years playing quarterback at Sun Prairie East High School ... Earned Wisconsin Sports Network's Dave Krieg Award, given to the state's top senior quarterback ... Named the 2022 Wisconsin Offensive Player of the Year ... Two-time selection to the First Team All-State, All-Region and All-Conference Teams ... Completed 62.0 percent of his passes as a senior for 2,785 yards passing and 40 touchdowns ... Also added 296 rushing yards and five rushing TD's ... Threw for 94 touchdowns in his prep career and finished with a record of 30-4 ... Set the school record for the Cardinals in career passing yards, passing touchdowns, single-season passing yards and single-season passing touchdowns.

Personal: Major is kinesiology.



RED WILSON **SR | WR | 5-9 | 185**

Hometown: Americus, Ga.

Previous School: Mesabi Range College

Major: Communication

12

2022 (Junior): Appeared in all 12 games with five starts at wide receiver and one at running back ... Rushed 29 times for 159 yards and a touchdown ... Had a season-long 45-yard touchdown rush in the 42-7 win over Indiana State ... Hauled in 30 catches for 207 yards ... Averaged 6.90 yards per catch ... Third on the team in receptions with 30 ... Helped UND lead the conference and rank No. 7 nationally as a team with 26.0 yards per kickoff return ... Returned seven kickoffs for 214 yards ... Averaged 30.57 yards per kick return.

Before UND: A first team all-conference selection at Mesabi Range College as both a wide receiver and an athlete ... Finished with over 800 yards receiving and 10 scores ... Averaged over 90 yards per game ... Totaled over 1,200 all-purpose yards as a returner and pass catcher ... All of those numbers ranked inside the top three in the conference.

Personal: Majoring in communication.





JACK WRIGHT JR | WR | 6-0 | 190

Hometown: Broken Arrow, Ga. **High School:** Regent Prep

Major: Finance

13

2022 (Sophomore): Appeared in all 12 games as a reserve wide receiver ... Hauled in 18 receptions for 216 yards ... His 216 yards made him the fourth most productive receiver on the team based on receiving yards ... Averaged 12.0 yards per catch ... Recorded two kickoff returns for 40 yards ... Brought down a 23-yard touchdown grab with 53 seconds left at Northern Arizona to secure the 27-24 victory ... Piled up a season-best 53 yards receiving in the 34-31 win against Abilene Christian ... Recorded a four-yard touchdown grab in the first round of the FCS playoffs at No. 9 Weber State.

2021 (Redshirt Freshman): Saw action in 10 games at WR ... Hauled in 18 grabs for 182 yards ... Averaged 10.11 yards per catch to sit seventh on the team ... Had a season-high of 53 yards on three catches in the 38-0 victory vs. Drake ... Put down a season-best five catches for 43 yards vs. NDSU ... Recorded 18.20 receiving yards per game.

2020-21 (Freshman): Redshirt season ... Bounced back from an injury in camp ... Appeared in one game.

Before UND: One of the best wide receivers in the history of high school football ... A four-year letterwinner for Regent Prep ... Finished with the most receiving yards in the state of Oklahoma in 2016, 2017, and 2019 ... Earned district player of the year honors in 2018 ... Named a finalist for offensive player of the year by the Tulsa World ... Finished his career with 276 catches for 6,227 yards and 112 touchdowns ... The 112 touchdowns are a national record for receiving.

Personal: Major is finance.



DONAVAN HUNT **SO | RB | 5-11 | 190**

Hometown: Brookfield, Wis. Previous School: Jackson State

Major: Political Science

Before UND: Spent two seasons at Jackson State ... Rushed four times for 17 yards in 2022 ... Spent the final two years of his prep career as a running back at Brookfield East High School ... Piled up 2,104 yards rushing and scored 36 touchdowns as a senior ... Helped lead BEHS to the state championship game as a junior.

Personal: Majoring in political science.



KOREY TAI FR | WR | 5-11 | 175

Hometown: Glen Ellyn, III. High School: Glenbard West

Major: Business

Before UND: Spent time at quarterback and wide receiver at Glenbard West High School ... Helped lead the Hilltoppers to the 2022 8A State Semi-Final ... Led GWHS to an 11-2 record as a senior ... Has a 40-yard dash time of 4.48 seconds ... Also ran track at GWHS.

Personal: Majoring in business.



ELIJAH KLEIN **JR | WR | 6-6 | 230**

Hometown: Mandan, N.D. High School: Mandan Major: Management

16

2022 (Sophomore): Missed most of the season due to injury ... Saw reserve action at wide receiver at Southern Illinois and against No. 1 South Dakota State ... Did not record any receiving stats.

2021 (Redshirt Freshman): Sidelined due to injury ... Did not appear in any games.

2020-21 (Freshman): Redshirt season ... Did not see any game action ... Suffered a season-ending injury in camp prior to the season.

Before UND: One of the greatest wide receivers in North Dakota prep history ... Earned All-WDA honors as both a junior and senior at Mandan HS ... Was named to the All-North Dakota Team as a junior and senior ... Set the North Dakota AAA single-season and career records for receiving yards.

Personal: Majoring in management.



JAMAL DIXON R-FR | DB | 6-2 | 195

Hometown: Moorhead, Minn. High School: Moorhead Major: Communication

17

2022 (Freshman): Redshirt season ... Saw reserve action at defensive back in the final moments of the first round of the FCS Playoffs at No. 9 Weber State.

Before UND: Played at Moorhead High School ... Starred at cornerback for the Spuds ... Earned all-district honors as a senior and was an honorable mention as a junior ... Helped the Spuds earn the 5A state title as a junior with a perfect season ... Reached the section championship in his final season ... Named the district's special team player of the year as a senior ... Played in the Minnesota All-Star Football Game.

Personal: Major is communication.





BEN MCNABOE **SR | DL | 6-3 | 245**

Hometown: Rogers, Minn. High School: Rogers Major: Kinesiology (M.S.)

2022 (Junior): Started all 12 games on the defensive line ... Ranked No. 4 in the MVFC in both tackles-for-loss per game (1.1) and sacks per game (0.59) ... Piled up 35 total tackles ... Put down 22 solo stops ... Led the team in tackles-for-loss with 13 for 71 yards ... Paced UND in sacks with 6.5 for 56 yards ... Recorded four QB hurries ... Forced a fumble in the season opener at Nebraska ... Had two sacks for 22 yards against South Dakota ... Earned Second Team All-MVFC accolades ... Garnered Second Team MVFC All-Academic honors.

2021 (Sophomore): Appeared in 10 games on the defensive line ... Started the final five games of the season at defensive end when Jaelen Johnson was lost for the season ... Racked up 19 total tackles ... Had three tackles-for-loss for 20 yards ... Recorded two sacks for 13 yards ... Hauled in an interception and returned it for 20 yards in the win vs. Western Illinois ... Also had a quarterback hurry and a pass breakup to go with one tackle in the victory vs. Drake ... Put down a season-high three tackles at South Dakota, at Southern Illinois and vs. Youngstown State ... Named to the MVFC All-Newcomer Team.

Before UND: Played two seasons at Minnesota ... Appeared in a pair of games against Maryland and Michigan ... Earned Academic All-Big Ten honors in 2020 ... Made 76 tackles (53 solo), 17 tackles for loss, 4.5 sacks and forced one fumble as a senior at Rogers HS ... Earned all-conference honors after his final year with the Royals ... Totaled 65 tackles (45 solo), 10 tackles for loss, two sacks, recovered one fumble and scored one defensive touchdown during his junior year.

Personal: Working on his Masters of Science in Kinesiology.



PAYTON BODINE **FR | LB | 6-2 | 210**

Hometown: Voltaire, N.D. High School: Velva Major: Secondary Education

19

Before UND: Spent four seasons at Velva High School ... Helped lead the Aggies to the playoffs in 2022 and finish with a 11-2 record ... Named First Team All-State in 2022 ... Gained All-Conference accolades in both 2021 and 2022 ... Also played baseball and basketball at VHS.

Personal: Majoring in secondary education.



NOAH SCHAFFNER **SO | WR | 6-3 | 190**

Hometown: Bismarck, N.D. **High School:** Century **Major:** Communication

19

2022 (Redshirt Freshman): Saw reserve action at wide receiver in the 48-31 win over No. 7 Missouri State.

2021 (Freshman): Redshirt season ... Did not appear in any contests.

Before UND: Starred at quarterback for the top team in North Dakota in back-to-back seasons ... Helped the Patriots win two straight state titles without losing a game ... Earned all-state honors at quarterback as a senior ... Threw for over 700 yards and nine scores ... Added over 500 rushing yards and 12 TDs on the ground.

Personal: Major is communication.



SAWYER SEIDL **FR | RB | 5-10 | 170**

Hometown: Hugo, Minn. High School: Hill-Murray Major: Management

20

Before UND: Spent four seasons at running back at Hill-Murray High School ... Named All-State and First Team All-Conference in 2022 ... Piled up 5,069 yards rushing in his prep career and scored 65 touchdowns ... Finished with 5,802 all-purpose yards as a Pioneer ... Also participated in hockey and track & field.

Personal: Majoring in management.



SAMMY FORT **GR | DB | 6-0 | 195**

Hometown: Lynn, Mass. High School: Blue Ridge Major: Cyber Security (M.S.)

21

2022 (Junior): Started at safety at Nebraska ... Recorded three tackles in the season opener ... Missed the rest of the season with an injury.

2021 (Sophomore): Saw action in all 11 games as a reserve defensive back ... Accumulated 15 total tackles ... Had 0.5 tackles-for-loss ... Recovered a fumble in the 38-0 win over Drake ... Recorded the second interception of his career vs. Western Illinois in the 34-10 victory ... Tallied a season-high three stops at both Utah State and at Southern Illinois.


2020-21 (Redshirt Freshman): Appeared in all seven games as a reserve defensive back ... Finished with 20 total tackles ... Had one TFL ... Totaled four solo stops and came up with his first-career interception in the win over No. 24 Southern Illinois ... Had a career-high five tackles at Western Illinois ... Also tallied four stops in the FCS playoff win over No. 12 Missouri State

2019 (Freshman): Redshirt season ... Appeared in the first four games of the season ... Made his collegiate debut against Drake ... Finished the season with three tackles ... Made his first-career tackle vs. No. 24 Sam Houston State ... Had a pair of stops on the road at No. 21 Eastern Washington.

Before UND: A 6-0 corner from Blue Ridge School ... One of the top 250 recruits in the pipeline state of Virginia ... Led the team in interceptions with five during his senior season ... Posted 14 tackles and two forced fumbles as a defensive back as a senior ... Accumulated 912 all-purpose yards and scored 12 touchdowns during 2018.

Personal: Working on his Masters of Science in Cyber Security.





ANTONIO BLUIETT R-FR | DB | 6-1 | 190

Hometown: Buffalo, Minn. High School: Buffalo Major: Management

2022 (Freshman): Redshirt season ... Saw action in four games as a reserve defensive back ... Recorded the first solo tackle of his collegiate career at No. 4 North Dakota State.

Before UND: Earned all-metro honors as a defensive back from the Star Tribune in his senior year \dots Also selected to the all-state team by the AP \dots Named the district's defensive back of the year ... Tallied six interceptions in his final campaign ... Also had a fumble recovery and a return touchdown ... Finished with 35 tackles.

Personal: Major is management.



DEVIN HEMBRY SR | DB | 6-2 | 190

Hometown: Muskogee, Okla.


Previous School: Northeastern Oklahoma A&M 23

Major: Kinesiology

2022 (Junior): Appeared in every game as a defensive back with one start ... Recorded 12 total tackles ... Put down a season-high three tackles in the season opener at Nebraska ... Had a quarterback hurry at South Dakota ... Recorded one pass breakup at No. 4 North Dakota State.

Before UND: Transfer from Northeastern Oklahoma A&M ... Finished with 31 tackles in 2021 ... Responsible for 11 pass breakups ... Picked off a pair of passes and returned them both for touchdowns ... Also forced a fumble ... His interception return of 61 yards helped Northeastern Oklahoma A&M beat Navarro College 39-15 ... Recorded three tackles in limited action during his redshirt year in 2020-21 ... Racked up a total of 2,789 yards of offense for Hilldale High School in his prep career ... Put up 2,262 yards on the ground, 527 yards receiving, 265 yards in kick returns and 55 yards in punt returns ... Put down 80 total tackles with six tackles-for-loss and two sacks ... Had 14 pass deflections and one fumble recovery on defense as a high schooler.

Personal: Majoring in kinesiology.



KADON KAUPPINEN 5TH | DB | 6-2 | 210

Hometown: Sun Prairie, Wis. High School: Sun Prairie Major: Communication

2022 (Senior): Started all 12 games at safety ... Second on the team with 63 total tackles ... Piled up 28 solo stops ... Recorded two TFL's for five yards ... Put down a season-best nine tackles in the 35-30 win at Youngstown State ... Forced a fumble in the 29-27 win against No. 24 Northern Iowa ... Recorded an interception in the 34-31 victory over Abilene Christian ... Finished the season with four pass breakups ... Named to the National Football Foundation Hampshire Honor Society.

2021 (Junior): Saw action in five games before missing the second half of the season with injury ... Racked up 15 total tackles ... Had two tacklesfor-loss for five yards ... Piled up a season-high five tackles at Utah State ... Earned the MVFC President's Council Academic Excellence Award.

2020-21 (Sophomore): Appeared in all seven games and made a pair of starts ... Earned his first-career start in the FCS playoffs against No. 12 Missouri State following a season-ending injury to Jordan Canady ... Finished third on the team with 34 total tackles ... Had 17 solo stops ... Finished with a trio of pass breakups ... Started the season with five tackles in the win over No. 24 Southern Illinois ... Tallied a career-best five solo stops in the win at Western Illinois ... Recorded five total tackles and a TFL at No. 4 North Dakota State ... Broke up a pair of passes and had four stops in the playoff win over the Bears ... Finished with a career-high 10 tackles in the FCS quarterfinal contest at No. 1 James Madison.

2019 (Redshirt Freshman): Appeared in all 12 games as a reserve defensive back and on special teams ... Made nine total tackles and six solo stops ... Tallied a season-high two tackles in the win over No. 24 Sam Houston State ... Scored his first-career touchdown on a 7-yard blocked punt return against Northern Colorado.

2018 (Freshman): Redshirt season ... Appeared in one game.

Personal: Major is communication.



ADAM PONCELET FR | WR | 6-3 | 195

Hometown: Goodhue, Minn. High School: Goodhue Major: General Studies

Before UND: Played wide receiver all four years for Goodhue High School ... Three-time member of the All-Area Team ... Also made the All-Conference Team thrice ... Had 118 receptions for 1,957 yards in his prep career ... Also added 138 yards rushing ... Scored 24 touchdowns for the Wildcats in his career ... Played in the 2022 Minnesota All-Star Football Game.

Personal: Majoring in general studies.





SAM KLESTINSKI **FR | P | 6-1 | 200**

Hometown: Madison, Wis. High School: Edgewood Major: Marketing

25

Before UND: Spent four seasons as the punter, kicker, tight end and linebacker at Madison Edgewood High School ... Five-time All-Conference honoree, earning first team status as a punter in 2022 and first team as a kicker in 2021 ... Earned All-State accolades as a punter his senior season ... Recorded 43 punts in his prep career, averaging 40 yards per boot ... Pinned eight teams inside their own 20-yard line ... Made eight field goals with a long of 43 yards ... Also had 13 receptions and two touchdowns as a tight end and 47 tackles, 10 TFL's and three interceptions as a linebacker ... Won the conference title with an 11-0 record ... Helped the class of 2023 finish with best winning percentage in school history as a Crusader.

Personal: Major is marketing.



TEAGAN PFEFFER R-FR | DB | 6-0 | 185

Hometown: Alexandria, Minn. High School: Alexandria Major: Communication

25

2022 (Freshman): Redshirt season ... Did not see any game action.

Before UND: A two-time all-district selection as a junior and senior for the Cardinals ... Earned all-state honors in his final season ... Helped lead Alexandria to the section title last season ... Finished with 60 tackles ... Hauled in five interceptions ... Broke up 27 passes ... Also forced a safety.

Personal: Majoring in communication.



PAINE PARKS **R-FR | LB | 6-3 | 230**

Hometown: Grand Forks, N.D. High School: Red River Major: Management

26

2022 (Freshman): Redshirt season ... Did not appear in any contests.

Before UND: Lettered three seasons at Red River High School at linebacker ... Earned all-state and all-EDC honors in his senior year ... Finished with 43.5 tackles, including 27 solo ... Had 10 tackles for loss ... Also reached the quarterback four times for a sack ... Forced two fumbles ... Selected to the all-EDC team for basketball.

Personal: Major is management.




LANCE RUCKER **FR | LB | 6-3 | 210**

Hometown: Omaha, Neb. High School: Millard South Major: Business

27

Before UND: Appeared at defensive end and tight end for Millard South High School for all four seasons ... Named First Team All-Metro and All-State in 2022 ... Also earned All-Nebraska Team status as a senior ... Gained Honorable Mention accolades as a member of the All-Metro and All-State Teams in 2021 ... Piled up 162 total tackles, 39.0 tackles-for-loss, 21 sacks and four fumble recoveries as a Patriot ... Hauled in 46 grabs for 602 yards and seven TD's as a tight end during his prep career ... Voted three times as the Defensive Player of the Year at MSHS ... Twice voted the Lineman of the Year at Millard South.

Personal: Majoring in business.



MATT KOSHIOL SR | LB | 6-2 | 215

Hometown: Cold Spring, Minn. High School: Rocori Major: Kinesiology

28

2022 (Junior): Appeared in 11 games on special teams and as a reserve defensive back ... Recorded seven total tackles ... Put down two solo stops in the 35-30 win at Youngstown State and in the 42-7 victory at Indiana State.

2021 (Sophomore): Saw action in six contests as a reserve defensive back ... Hauled in the first interception of his career in the 38-0 win vs.

2020-21 (Redshirt Freshman): Appeared in four games ... Saw action primarily as a special teamer ... Made his collegiate debut vs. No. 20 South Dakota ... Recorded his first-career tackle at Western Illinois ... Also had a solo tackle in the FCS playoff win over No. 12 Missouri State.

2019 (Freshman): Redshirt season.

Before UND: Played on both the offensive and defensive side of the ball at Rocori High School ... Named to the 2018 AP All-State Team ... Captained the 2018 Football All-Star Showcase ... Was a two-time North Central All-District selection as a junior and senior ... Was the team's offensive MVP during his final two years ... Accumulated 910 total yards and 13 TDs as a senior.

Personal: Major is kinesiology.





GAVEN ZIEBARTH SO | RB | 6-0 | 205

Hometown: Cambridge, Minn. High School: Cambridge-Isanti Major: Criminal Justice

28

2022 (Redshirt Freshman): Saw action in five games as a reserve running back and on special teams ... Recorded 10 rushes for 37 yards.

2021 (Freshman): Redshirt season ... Appeared in three games as a reserve running back ... Fourth most productive rusher on the team with 116 yards on 16 carries ... Went over 100 yards rushing for the first time in his career in the 34-10 win over WIU, carrying the ball 15 times for 110 yards ... Scored the game-winning touchdown vs. Illinois State with a three-yard touchdown grab late in the 14-7 win.

Before UND: Rushed for over 1,000 yards and 12 touchdowns in just seven games in 2020 due to COVID-19 ... Helped the Bluejackets reach state in his sophomore season ... Earned second-team all-state honors as a senior ... Named to back-to-back all-district teams ... Selected to the KARE-11 All-Metro Team ... Also played hockey, baseball and ran track.

Personal: Majoring in criminal justice.



ISAIAH SMITH **JR | RB | 6-0 | 200**

Hometown: Minneapolis, Minn.

High School: Benilde-St. Margaret's School

Major: Business Economics

29

2022 (Sophomore): Saw action in every game at running back with four starts ... Ranked No. 17 in the MVFC in both total rushing yards (447) and total touchdowns (7) ... Sat No. 21 in the conference in yards per reception with 12.75 ... Rushed 61 times for 447 yards and four scores ... Averaged 7.3 yards per carry ... Hauled in 24 receptions for 306 yards and three touchdowns ... Averaged 12.75 yards per catch ... His 306 receiving yards made him the No. 3 favorite target on the team ... Enjoyed his third 100-yard rushing game of his career in the season opener, pacing the Fighting Hawks with 104 yards on just 10 carries at Nebraska ... Recorded a careerlong rush of 63 yards at both Nebraska and at No. 9 Weber State in the first round of the FCS playoffs.

2021 (Redshirt Freshman): Appeared in eight games at running back with one start ... Ranked as the No. 15 rusher in the MVFC with 356 yards on 52 carries and two scores ... Averaged 44.50 yards per game rushing ... Became only the seventh freshman in UND's Division I era (2008-present) to rush for over 100 yards in a game, scampering for 125 yards and a touchdown on 12 carries in the win over Drake ... Joined John Santiago as the only freshman to do it in his college debut as well ... Took 17 carries for 111 yards and a score for his second-career 100-yard game at Southern Illinois ... Also hauled in eight receptions for 67 yards ... Named to the MVFC All-Newcomer Team and received Offensive Player of the Week Honors on Oct. 17.

2020-21 (Freshman): Redshirt season ... Did not see any game action.

Before UND: Played for three seasons at Benilde-St. Margaret's before an injury forced him to miss his senior year ... Rushed for over 1,300 yards for his career ... Named to the all-district honorable mention team ... Also played basketball.

Personal: Major is business economics.



JACK IHRY SO | FB | 6-1 | 220

Hometown: Hope, N.D.

High School: Kasson-Mantorville **Major:** Business Economics

30

2022 (Redshirt Freshman): Saw action in nine games on special teams and at fullback ... Hauled in one reception for two yards against South Dakota ... Recorded the first solo stop of his collegiate career against No. 1 South Dakota State ... His blocking helped the Hawks find the end zone 91.5 percent of the time when in the red zone to sit No. 6 nationally.

2020-21 (Freshman): Redshirt season ... Did not see any game action.

Before UND: A four-year letterwinner at Hope-Page HS ... Earned all-region honors in each of his four seasons ... Collected one second team all-state selection and two first team all-state selections ... Amassed over 5,100 yards rushing and 6,700 all-purpose yards on offense during his career ... Totaled 383 tackles on the defensive side of the ball.

Personal: Major is unmanned aircraft systems ... Member of the United States Army (ROTC).



COLE DAVIS **SO | DB | 5-10 | 175**

Hometown: Marengo, III. High School: Marengo Major: Finance

31

2022 (Redshirt Freshman): Appeared in seven games on special teams ... Recorded five total tackles ... Helped the Fighting Hawks finish No. 3 nationally in blocked punts as a team with four ... Scored his first collegiate touchdown off a blocked punt with a three-yard return for the score in the 35-30 victory at Youngstown State ... Garnered MVFC Newcomer of the Week honors on Oct. 9.

2021 (Freshman): Redshirt season ... Did not appear in any games.

Before UND: Played on both sides of the ball at Marengo Community HS in Illinois ... Caught 87 passes for 1,281 yards and 24 touchdowns over his career at WR ... Hauled in four interceptions and had five pass breakups as a DB ... Earned back-to-back all-conference selections as a sophomore and junior ... Member of National Honor Society.

Personal: Majoring in finance.





DYLAN BOECKER **JR | LB | 6-2 | 225**

Hometown: Menomonie, Wis. High School: Menomonie Major: Civil Engineering

32

2022 (Sophomore): Appeared in eight games on special teams and as a reserve linebacker ... Put down two tackles ... Recorded an eight-yard sack in the 42-7 win at Indiana State for the first sack of his career.

2021 (Redshirt Freshman): Saw action on special teams in four games.

2020-21 (Freshman): Redshirt season ... Saw action in one game.

Before UND: A three-year letterwinner from Menomonie HS ... Earned all-conference selection as a junior at receiver and as a senior at linebacker and defensive end ... Selected to the all-region and All-Northwest teams in Wisconsin ... Helped his team claim two conference titles and reach the state quarterfinals and semifinals.

Personal: Major is civil engineering.



JETT SUTTON **R-FR | DB | 5-11 | 195**

Hometown: Kansas City, Mo. **High School:** Oak Park

Major: Finance

33

2022 (Freshman): Redshirt season ... Did not compete in any contests.

Before UND: Lettered three seasons at safety for Oak Park High School ... Finished with over 180 tackles in his career ... Tabbed with a 4.52 40-yard dash time and 37-inch vertical ... Earned two all-conference selections ... Was a second team honoree as a junior ... Jumped up to the first team in his final season ... Also selected as an all-conference hurdler ... Is a two-time all-state academic selection.

Personal: Majoring in finance.



JOSH NAVRATIL SR | LB | 6-2 | 225

Hometown: Pine Island, Minn. **High School:** Pine Island

High School: Pine Island **Major:** Business Administration (MBA)

34

2022 (Junior): Saw action in all 12 games as a reserve linebacker ... Piled up 29 total tackles ... Accounted for 16 solo stops ... Recorded 2.5 TFL's for 20 yards ... Tied for third on the team in total sacks with two for 18 yards, both coming in the 29-27 win over No. 24 Northern lowa ... Put down a season-best five solo tackles in the first round of the FCS playoffs at No. 9 Weber State ... Named to the National Football Foundation Hampshire Honor Society.

2021 (Sophomore): Appeared in five games as a reserve linebacker ... Recorded three tackles ... Finished with a tackle, one sack and a fumble recovery in the 14-7 win vs. Illinois State ... Named to the MVFC President's Council Academic Excellence Team.

2020-21 (Redshirt Freshman): Had a breakout campaign as a reserve linebacker ... Saw action in all seven games ... Finished seventh on the team with 27 total tackles ... Tied for third with 5.0 TFL's ... Second on the team with 4.0 sacks ... Totaled seven tackles and a half sack in the season-opening win over No. 24 Southern Illinois ... Came up with a fourth quarter sack and five tackles in the upset win over No. 3 South Dakota State ... Earned MVFC Newcomer of the Week honors following the win ... Made it three straight games with a sack in the win over No. 20 South Dakota ... Forced a fumble and had three stops in the victory at Western Illinois ... Matched his season high with seven tackles in the FCS playoff win over No. 12 Missouri State ... Also recorded his first multi-sack game of his career against the Bears ... Closed the season with two tackles against No. 1 James Madison in the FCS quarterfinals.

2019 (Freshman): Redshirt season ... Saw action in two games ... Made his debut against Northern Colorado ... Finished with three tackles ... Recorded his first-career stop against the Bears ... Followed it up with a pair of solo tackles vs. Southern Utah.

Before UND: Played on both offensive and defense for Pine Island High School in Minnesota ... Averaged 8.8 yards per carry and ran for 173.6 yards per game at running back during his senior season ... Finished with over 1,860 total yards on the ground and scored 17 TDs during 2018 ... Finished with 42 total tackles and an interception returned for a touchdown while playing linebacker as a senior ... Ran for 319 yards and four TDs in a section quarterfinal win over Stewartville ... Recorded a game-high 18 tackles in a 27-14 win over Kasson-Mentorville.

Personal: Working on his Masters of Business Administration (MBA).





ETHAN BALL JR | DB | 6-1 | 195

Hometown: Regina, Saskatchewan

High School: Riffel

Major: Environmental Studies

2022 (Sophomore): Saw action in all 12 games on special teams and as a reserve defensive back ... Racked up 25 total tackles, with 18 of them being solo ... Accounted for a season-best four solo tackles at Southern Illinois ... Earned honorable mention MVFC All-Academic Team status.

2021 (Redshirt Freshman): Appeared in seven games as a reserve defensive back ... Recorded three total tackles ... Had a season-high two tackles in the 38-0 win vs. Drake.

2020-21 (Freshman): Redshirt season ... Saw action in one game ... Made his collegiate debut against Western Illinois ... Had a solo tackle in the win over the Leathernecks.

Before UND: Reached the Regina Intercollegiate Football League title game as a senior ... Played both WR and DB for the Royals ... Tallied nearly 1,000 yards receiving and had multiple touchdown grabs in four contests as a senior ... Named a top scholar.

Personal: Majoring in environmental studies.



MALACHI MCNEAL SO | LB | 6-0 | 235

Hometown: Waukegan, Ill. High School: Warren Township Major: Communication

2022 (Redshirt Freshman): Saw action in 10 games on special teams and as a reserve linebacker ... Recorded nine total tackles ... Put down a seasonbest four tackles in the 42-7 win at Indiana State ... Helped UND finish No. 3 nationally in blocked punts as a team with four ... Blocked a punt against No. 1 South Dakota State ... Played a key role in the 28-19 win over South Dakota, blocking a punt before intermission that led to a 14-13 edge on the scoreboard at halftime ... Named the MVFC Newcomer of the Week on Nov. 14.

2021 (Freshman): Redshirt season ... Appeared in two games as a reserve linebacker ... Recorded his first career tackle at Idaho State.

Before UND: Helped Warren Township reach the state title game as a junior ... Finished with 179 career tackles ... Tallied 10.5 sacks ... Forced nine fumbles and recovered seven of them ... Earned all-conference and allarea honors as a junior ... Named to the preseason all-state team in Illinois entering his senior year ... Did not compete as a senior due to COVID-19.

Personal: Major is communication.



JACE BOSWELL FR | LB | 6-2 | 225

Hometown: Holton, Kan. High School: Holton Major: Business Economics

Before UND: Spent three years on the football team at Holton High School ... Earned First Team All-State honors twice ... Two-time Defensive Player of the Year finalist ... Racked up 152 tackles (90 solo), 7.0 TFL's, two sacks and a fumble recovery in his Wildcat career ... Appeared at fullback as well and had 1,565 yards on 120 carries and 22 touchdowns.

Personal: Majoring in business economics.



ETHAN BOLL FR | LB | 6-2 | 220

Hometown: Crookston, Minn. High School: Crookston Major: Business Economics

Before UND: Played four seasons at Crookston High School ... Named the 2022 Midwest District Tyler Stone Defensive Lineman of the Year ... Also earned the title of Midwest District Football Co-Player of the Year in 2022 ... Three-time member of the All-District Team ... Had 38 sacks and 65 tackles-for-loss as a Pirate ... Also played running back and piled up 3,645 yards and scored 50 touchdowns ... Led the Pirates in both rushing and receiving yards in 2022 ... Played in the Minnesota All-Star Football Game ... Was a four-sport athlete, also competing in wrestling, baseball and track.

Personal: Major is business economics.



GRANT ROMFO SO | WR | 6-1 | 210

Hometown: Calvin, N.D. High School: Langdon Area

Major: Kinesiology

2022 (Redshirt Freshman): Did not see any game action.

Before UND: Spent one season with North Dakota State ... Started at running back at Langdon Area HS and finished with a 49-1 record Won three consecutive state titles ... Rushed for 53 career touchdowns and caught 33 career touchdowns ... Named all-state three times and earned four all-conference nods ... Recorded 107 carries for 837 yards and 19 touchdowns as a senior and also had 69 receptions for 975 yards and 11

Personal: Majoring in kinesiology ... Twin brother of teammate Simon Romfo



NOAH GEHIN FR | TE | 6-3 | 230

Hometown: De Pere, Wis. High School: De Pere

Major: Biology Professional Health

Before UND: Spent three years playing tight end at De Pere High School ... Named First Team All-Conference both junior and senior years ... Also gained All-Region status as a senior ... Hauled in 36 catches for 483 yards and eight touchdowns at DPHS ... Won the conference championship in 2020 and 2021 with the Redbirds ... Also played basketball for DPHS.

Personal: Major is biology professional health.





HAYDN STAY **R-FR | TE | 6-4 | 250**

Hometown: Princeton, Minn. High School: Princeton Major: General Studies

40

2022 (Freshman): Redshirt season ... Did not appear in any contests.

Before UND: Played tight end and linebacker at Princeton High School for four seasons ... Caught 42 passes for 864 yards and 11 touchdowns ... Also totaled 203 tackles on defense ... Grabbed four interceptions ... Reached the quarterback 12 times for a sack ... Earned three all-district selections ... Finished as the conference's top basketball player as a junior.

Personal: Majoring in general studies.



KASON KELLEY JR | LB | 6-2 | 235

Hometown: Omaha, Neb. High School: Millard North Major: Marketing

42

2022 (Sophomore): Appeared in all 12 games at linebacker with one start ... Fourth on the team with 50 total tackles ... Recorded 26 solo stops ... Put down 2.5 TFL's for six yards ... Had a QB hurry in the 42-7 win at Indiana State ... Notched a season-best 15 tackles and a three-yard sack in the first round of the FCS playoffs at No. 9 Weber State.

2021 (Redshirt Freshman): Saw action in 10 games as a reserve linebacker ... Recorded 12 stops and 1.5 tackles-for-loss ... Had a half a sack for seven yards in the 14-7 win over Illinois State ... Recorded a season-high three tackles vs. Drake, vs. Illinois State and at South Dakota State.

2020-21 (Freshman): Redshirt season ... Saw action in one game ... Made a tackle in the FCS quarterfinal against No. 1 James Madison.

Before UND: Racked up tackles over his last two seasons at Millard North in Omaha ... Finished with 74 tackles, including nine for a loss, as a junior ... Exploded with 92 tackles and 16 tackles for loss as a senior ... Of those 92 tackles, 51 of them were solo.

Personal: Major is marketing.



JADEN NORBY JR | TE | 6-3 | 245

Hometown: Ashby, Minn.

High School: West Central Area-Ashby

Major: Kinesiology

43

2022 (Sophomore): Saw action in every game as a tight end with three starts ... Brought in four receptions for 41 yards and a touchdown ... Recorded a season-long 31-yard grab against No. 1 South Dakota State ... Scored his first collegiate touchdown with a five-yard TD reception in the first round of the FCS playoffs at No. 9 Weber State ... His blocking helped the Hawks find the end zone 91.5 percent of the time when in the red zone to sit No. 6 nationally.

2021 (Freshman): Appeared in 10 games on special teams.

Before UND: Starred on both sides of the ball for West Central Area-Ashby for four seasons ... Ran for 1,308 yards and 29 TDs ... Threw for 727 yards and four touchdowns ... Caught 12 passes for 170 yards ... Totaled 133 tackles ... Racked up 8.5 TFL's ... Recorded a pair of sacks and a trio of interceptions ... Earned three straight all-district selections ... Named the Midwest Blue District Player of the Year in 2020 ... Served as team captain for two seasons ... Selected to the academic all-district team in three straight years ... Reached the section final in 2020 before season was halted due to COVID-19.

Personal: Majoring in kinesiology.



MASON SOUTH R-FR | TE | 6-2 | 240

Hometown: Maple Grove, Minn. High School: Maple Grove Major: Kinesiology

44

2022 (Freshman): Redshirt season ... Saw time as a reserve tight end at Southern Illinois.

Before UND: Team captain for a team that reached the state title game as a senior ... Finished with 84 tackles as a senior ... Also totaled 11 sacks and 22 tackles for loss in his final year ... Forced a pair of fumbles ... Earned all-state honors ... Also named to the all-metro and all-district teams ... Served as the team captain ... Caught one touchdown as a fullback.

Personal: Major is kinesiology.



LANDON DOCKEN FR | K | 6-0 | 165

Hometown: Fargo, N.D. **High School:** Fargo South **Major:** Pre-Nursing

45

Before UND: Spent three seasons as a specialist at Fargo South High School ... Helped the Bruins win the 2022 EDC Class 11A Conference Championship ... Went a perfect 15-for-15 on extra points and 3-for-3 in field goals as a senior ... Made a career-long 42-yard field goal last season ... Also had 10 touchbacks in 2022 ... Recorded 14 touchbacks, went 7-for-9 kicking and 17-for-18 on extra points as a junior ... Put down a prep-best punt of 56 yards ... Gained 2021 All-Eastern Dakota Conference Football Team status.

Personal: Majoring in pre-nursing.





HAYDEN STEC **R-FR | LB | 6-1 | 220**

Hometown: Elkhorn, Neb. High School: Elkhorn Major: Management

45

2022 (Freshman): Redshirt season ... Did not appear in any contests.

Before UND: Lettered three seasons at outside linebacker for Elkorn High School ... Earned two selections to the all-state team ... Also was a two-time all-conference choice ... Served as a team captain ... Helped his team to a state title as a junior in 2020 ... Started all three seasons ... Twice named to the All-Nebraska Second Team for defense.

Personal: Major is management.



TED MULLIN GR | LB | 6-1 | 220

Hometown: Littleton, Colo. High School: Columbine

Major: Business Administration (MBA)

46

2022 (Senior): Started all 12 games at linebacker ... Piled up 29 total tackles ... Fifth on the team in tackles-for-loss with 3.5 for nine yards ... Recorded a season-best seven stops at Nebraska to go with a half a sack for five yards ... Had three quarterback hurries ... Broke up a pass in the 34-31 win over Abilene Christian ... Served as a team captain.

2021 (Junior): Appeared in 10 games as a reserve linebacker and special teams contributor ... Put down 11 tackles and a quarterback hurry ... Recorded a season-high three stops in the 38-0 win over Drake ... Recorded the second quarterback hurry of his career vs. NDSU to go with two tackles.

2020-21 (Sophomore): Saw action in all seven games ... Played primarily on special teams ... Had two tackles, a TFL and his first-collegiate sack in the win over No. 24 Southern Illinois ... Had a tackle in the win at Western Illinois ... Came up with a solo stop in the FCS playoff victory over No. 12 Missouri State.

2019 (Redshirt Freshman): Saw action in three games ... Had a quarterback hurry in the season opener against Drake.

2018 (Freshman): Redshirt season ... Appeared in four games.

Personal: Working on his Masters of Business Administration (MBA).



GR | DL | 6-3 | 250

Hometown: Bismarck, N.D.
Previous School: North Dakota State
Major: Public Administration (MPA)

47

2022 (Senior): Saw action in nine games as a reserve defensive lineman ... Had five total tackles ... Put down a tackle-for-loss for four yards at Southern Illinois ... Recorded a quarterback hurry in the 42-7 win at Indiana State ... Named to the National Football Foundation Hampshire Honor Society.

Before UND: Appeared in 13 games at North Dakota State ... Saw action in seven games at defensive end in 2021 ... Made four tackles ... Credited with 2.5 tackles-for-loss and 1.5 sacks ... Appeared in two games at defensive end in 2021 ... Played against Central Arkansas and South Dakota State in 2020 ... Participated in the first four games of the 2019 season before missing the rest of the season with an injury ... Had three tackles in 2019 ... Joined the Bison program in 2018 and did not appear in any games ... Three-time member of the MVFC honor roll ... Earned the MVFC Commissioner's Academic Excellence Award in 2020-21 and 2021.

Personal: Working on his Masters of Public Administration (MPA).



ZACK SCHUSTED **FR | TE | 6-6 | 245**

Hometown: Ham Lake, Minn. High School: Blaine Major: Kinesiology

47

Before UND: Spent three seasons at tight end at Blaine High School ... Hauled in 14 grabs for 250 yards and a touchdown as a senior ... Also punted for the Bengals and had 26 punts for 922 yards, averaging 35.5 yards per boot ... Also played basketball for the Bengals.

Personal: Major is marketing.



JACK BARETZ R-FR | LB | 6-3 | 230

Hometown: Franklin, Wis. High School: Franklin Major: Data Science

48

2022 (Freshman): Redshirt season ... Saw reserve action at linebacker in the 42-7 win at Indiana State.

Before UND: Starred at Franklin High School in Wisconsin ... Tallied 128 tackles at inside linebacker ... 30 of those 128 stops came for a loss ... Reached the quarterback 17 times for a sack ... Named as an all-conference selection during both his junior and senior years ... Also earned all-state and all-region honors in his final season ... Earned a finalist spot for linebacker of the year in the state ... Went 19-0 as a starter at linebacker, earning a state championship in 2021 ... Was an all-conference performer as a baseball and wrestler.

Personal: Majoring in data science.





JOSH YON R-FR | LB | 6-1 | 225

Hometown: Thompson, N.D. **High School:** Thompson **Major:** Biology Professional Health

49

2022 (Freshman): Redshirt season ... Did not see any game action.

Before UND: A two-time all-region selection out of Thompson ... Played both linebacker and fullback ... Also earned second team all-state honors in his senior season ... Finished with 175 total tackles ... 29 of those came behind the line of scrimmage ... Totaled six sacks ... Deflected three passes and intercepted one ... Helped the Tommies to a state title in 2018.

Personal: Major is biology professional health.



CALEB OLSON **R-FR | OL | 6-2 | 285**

Hometown: Fort Ransom, N.D. **High School:** Lisbon **Major:** Kinesiology

5

2022 (Freshman): Redshirt season ... Did not appear in any contests.

Before UND: Played four seasons along both lines for Lisbon High School ... Reached the playoffs in three of his four years, including a runner-up as a junior ... Blocked for the 2020 squad that broke nearly every school rushing record ... Finished with 84 career tackles ... 26 of those came behind the line ... Also tallied 10 sacks ... Forced five fumbles ... Returned his lone interception for a touchdown ... Earned all-state selections along the offensive and defensive lines ... Voted the team's MVP as a senior ... Also was the state place winner in both the shot put and discus in two straight seasons.

Personal: Majoring in kinesiology.



LOGAN DOELL R-FR | LB | 6-3 | 220

Hometown: Luxemburg, Wis. **High School:** Luxemburg-Casco

Major: Management

52

2022 (Freshman): Redshirt season ... Did not see any game action.

Before UND: Played three seasons at outside linebacker for Luxenburg-Casco High School ... Totaled 60 tackles ... Sacked the quarterback 13.5 times over his career ... Also picked off four passes ... Returned two of those for touchdowns ... Earned honorable mention honors as a junior ... Selected to the all-conference team as a senior ... Helped his team win 17 straight games over his junior and senior years to earn back-to-back conference titles.

Personal: Major is management.



C.J. ELRICHS R-FR | K/P | 6-2 | 190

Hometown: Olathe, Kan. **High School:** Olathe Northwest

Major: Marketing

53

2022 (Freshman): Redshirt season ... Did not appear in any contests.

Before UND: Helped his team break the school record for wins a senior ... Earned all-state honorable mention honors ... Named to the all-conference first team as a punter and second team as a kicker.

Personal: Majoring in marketing.



LUCAS SCHWEIGERT R-FR | DL | 6-0 | 280

Hometown: Bismarck, N.D. **High School:** Century

Major: Biology Professional Health

55

2022 (Freshman): Redshirt season ... Did not appear in any contests.

Before UND: Played four seasons at Bismarck Century High School ... Had 70 tackles as a sophomore, 61 as a junior and a personal-best 89 as a senior ... Helped the Patriots reach three straight state title games, winning two as a sophomore and junior ... Earned three straight all-state selections at defensive line ... Also named to the all-region team in three consecutive seasons on both the offensive and defensive lines ... Named the Powerade Senior Athlete of the Year in North Dakota ... Honored as the Gatorade Player of the Year in North Dakota as a senior ... Member of the National Honor Society.

Personal: Major is biology professional health.



SAM HINDBJORGEN FR | DL | 6-4 | 265

Hometown: Sioux Falls, S.D. **High School:** Lincoln **Major:** Chemical Engineering

56

Before UND: Played three years at tight end and defensive end at Sioux Falls Lincoln High School ... First Team All-State and All-Conference as both a junior and senior ... Two-time member of the All-Metro Team ... Recorded 17 sacks in his prep career, including seven TFL's as a senior ... Also had one interception ... Saw time at tight end and hauled in 20 grabs for 179 yards and three touchdowns in 2022.

Personal: Majoring in chemical engineering.






CASEY SCHULTZ **SO | DL | 6-3 | 245**

Hometown: Caledonia, Minn. High School: Caledonia Major: General Studies

57



WYATT PEDIGO **JR | LB | 6-0 | 230**

Hometown: Hoisington, Kan. **High School:** Hoisington **Major:** Kinesiology

59

2022 (Redshirt Freshman): Appeared in 11 games as a reserve defensive lineman ... Put down 15 total tackles ... Recorded a season-best four tackles at Southern Illinois to go with a TFL for two yards and a pair of QB hurries.

2021 (Freshman): Redshirt season ... Saw reserve action in two games on the defensive line ... Had his first career tackle in the 34-10 win vs. Western Illinois ... Also saw action on the defensive line at Missouri State.

Before UND: Was the defensive anchor for one of the top teams in Minnesota ... Helped the Warriors win 71 straight games, the longest active streak in the nation and second-longest streak in Minnesota state history ... Recorded 14 tackles and a pick-6 in a shorted senior season ... Also played offensive line for the Warriors ... Earned all-conference honors as a junior ... Named an honorable mention at the state level in 2019.

Personal: Major is general studies.



OWEN MCCLOUD **FR | LB | 6-2 | 225**

Hometown: Lakeville, Minn. High School: Lakeville South Major: Kinesiology

58

Before UND: Spent four seasons at linebacker at Lakeville South High School ... Named to the Second Team All-Metro Team twice ... Two-time member of the All-District Team ... Recorded 103 tackles, four TFL's, one forced fumble, four interceptions and a pick-6 in 2022 ... Tallied 161 total tackles, 7.0 TFL's, two fumble recoveries, two forced fumbles, four interceptions and two touchdowns in his prep career ... Helped the Cougars win the State Championship in 2020 and 2021 ... Also participated in Olympic weightlifting and track & field at LSHS.

Personal: Majoring in kinesiology.

2022 (Sophomore): Saw action in 11 games at linebacker with seven starts ... Tied for No. 9 in the MVFC in interceptions per game with 0.2 ... Third on the team in both total tackles (54) and tackles-for-loss (4.5) ... Second on the roster in solo stops with 34 ... Recorded 4.5 tackles-for-loss for 16 yards ... Tied for the team lead in interceptions with two ... Picked off a pass in the season opener at Nebraska and returned it 15 yards ... Had an 18-yard interception in the 29-27 victory against No. 24 Northern lowa the following week ... Had his first collegiate sack against No. 1 South Dakota State ... Put down 2.5 TFL's for eight yards in the 42-7 win at Indiana State ... Recorded a season-best eight tackles in the 28-19 win over South Dakota.

2021 (Redshirt Freshman): Appeared in eight contests as a reserve linebacker ... Piled up eight total tackles ... Recorded two tackles-for-loss for 10 yards ... Had one sack for eight yards ... Racked up a season-high six tackles and one tackle-for-loss in the 38-0 victory vs. Drake ... Notched his first career sack in the 34-10 win vs. Western Illinois.

2020-21 (Freshman): Redshirt season ... Saw action in one game.

Before UND: As a senior, rushed for 2,352 yards and 37 touchdowns ... Posted 115 tackles in his final season ... Over his career, tallied 5,171 yards and 74 touchdowns on the ground ... Posted 348 tackles as a linebacker during his career ... Two-time state champion with a 110-13 career record in wrestling ... Named 2A Kansas Offensive Player of the Year.

Personal: Major is kinesiology.



DANNY CARROLL **SO | OL | 6-1 | 280**

Hometown: Overland Park, Kan. High School: St. Thomas Aquinas Major: Communication

61

2022 (Redshirt Freshman): Saw action on the offensive line in 11 games ... Started seven games at center ... UND QB's had a completion percentage of 66.4 in games he appeared on the offensive line ... His blocking helped UND lead the league and rank No. 8 nationally in time of possession with an average of 33:23 minutes of clock per game ... Helped the Hawks find points 91.5 percent of the time in the red zone to rank No. 6 in the country in red zone offense.

2021 (Freshman): Redshirt season ... Did not record any game action.

Before UND: Two time first team all-state selection in Kansas ... Led team with 116 pancakes as a senior ... Became the first player in Saint Thomas Aquinas history to be named MVP as an offensive lineman ... Named 5A Offensive Player of the Year finalist ... Buck Buchanan Award finalist ... Earned Simone Team honors as one of the top players in the Kansas City area ... Selected as the Kansas Offensive Lineman of the Year.

Personal: Major is communication.





BEN BUXA **FR | OL | 6-3 | 285**

Hometown: Lake Mills, Wis. **High School:** Lakeside Lutheran

Major: Mathematics

62



BRAYDEN BRYANT JR | OL | 6-2 | 305

Hometown: Ardmore, Okla. Previous School: Butler CC Major: Public Affairs

68

Before UND: Spent four seasons on the offensive and defensive lines at Lakeside Lutheran HS ... Named the Capitol Conference Offensive Lineman of the Year in 2021 and 2022 ... Earned First Team All-State honors on the offensive line as a senior ... Finalist for the Joe Thomas Award ... His blocking helped Lakeside amass 2,943 rushing yards and 38 rushing touchdowns in 2022 ... Posted a team-leading 49 tackles, 18 tackles-forloss and eight pass breakups as a senior.

Personal: Majoring in mathematics.



DOLAPO EGUNJOBI **JR | OL | 6-5 | 310**

Hometown: Winnipeg, Manitoba Previous School: Manitoba Major: General Studies

64

Before UND: Appeared in six games on the offensive line for the Manitoba Bisons in 2021 ... Helped Manitoba rack up 888 yards rushing and 1,011 yards passing in the six games he played ... Spent his prep career playing basketball at Fort Richmond Collegiate.

Personal: Major is general studies ... Born in Nigeria before moving to Canada with his family in the 2010's ... Played football for the first time in the summer of 2020.



ISAAC FOLLAND FR | OL | 6-3 | 335

Hometown: Halma

High School: Kittson County Central

Major: Management

66

Before UND: Started on the offensive line for four years at Kittson County Central High School ... Three-time All-District and All-Conference Selection ... His blocking helped KCCHS pile up 3,578 yards rushing and 676 yards passing in 2022 ... Put down 201 tackles, 32 TFL's, 6.5 sacks, a fumble and a fumble recovery on the defensive side of the ball ... Also made 59 extra points for the Bearcats.

Personal: Majoring in management.



LIAM BECHER R-FR | OL | 6-6 | 315

Hometown: Iowa City, Iowa High School: West Major: Communication

67

2022 (Freshman): Redshirt season ... Did not appear in any contests.

Before UND: Spent three seasons along the offensive line for West High School in Iowa City ... Earned a pair of all-district honorable mention selections and a first team honor ... Served as team captain in his senior year ... Selected twice as an all-state recipient ... Helped his team reach the quarterfinals as a junior ... Also competes in track and field ... Runs a 5.5 40-vard dash.

Personal: Major is communication.

2022 (Sophomore): Saw action in 11 games on the offensive line ... Started the final 10 games of the season at left guard ... UND QB's had a completion percentage of 67.1 percent to rank No. 2 in the MVFC and No. 11 nationally with the help of his blocking ... Helped the Hawks lead the league and rank No. 8 in the country in time of possession with 33:23 minutes of clock per game ... His blocking helped UND score 91.5 percent of the time in the red zone to sit No. 6 in the nation ... Named to the MVFC All-Newcomer Team.

Before UND: Spent two seasons on the offensive line at Butler Community College in Kansas ... Missed a portion of the 2021 season with an injury ... Named second-team all-conference as a freshman ... Spent four seasons on the offensive line at Ardmore High School ... Earned all-state honors as an offensive lineman both his junior and senior seasons ... Also earned his district's offensive lineman of the year award ... Two-time state champion in the shot put.

Personal: Majoring in public affairs.



CADE BORUD **R-FR | OL | 6-2 | 315**

Hometown: Pleasant Hill, Iowa High School: Southeast Polk Major: Management

69

2022 (Freshman): Redshirt season ... Saw reserve action on the offensive line in the 42-7 win at Indiana State, helping UND rack up 391 yards of total offense in the victory.

Before UND: Played three seasons for Southeast Polk High School as a tackle and center along the offensive line ... Helped his school capture a state title as a senior ... Earned three straight all-state first team selections ... Selected to the all-state elite team in his last season ... Ranked as the top center in the state of lowa ... Also slated inside the top-10 for the state at the guard position.

Personal: Major is management.



MATTHEW SCHOENECKER FR | OL | 6-7 | 265

Hometown: New Prague, Minn. High School: New Prague Maior: Fisheries & Wildlife Biology

70

Before UND: Played four years on the offensive line at New Prague High School ... Gained Honorable Mention All-District accolades as a senior ... Named to the honorable mention All-Conference Team ... Also participated in track & field for the Trojans.

Personal: Majoring in fisheries and wildlife biology.





SETH ANDERSON JR | OL | 6-4 | 305

Hometown: Moorhead, Minn. Previous School: North Dakota State

Major: Kinesiology

2022 (Sophomore): Saw action on the offensive line in eight games with seven starts ... In games he appeared on the offensive line, UND QB's completed 70.5 percent of their passes ... North Dakota posted a record of 6-2 in games he was on the offensive line.

Before UND: Spent two seasons at North Dakota State ... Saw action on the offensive line in three games in 2021 ... Made an appearance in one game in 2020-21, playing on the offensive line against Eastern Washington in the first round of the NCAA playoffs ... Three-year starter at Moorhead High School ... Team captain as a senior ... Played both defensive tackle and offensive guard at MHS ... Made 20 pancake blocks and two sacks before an injury two games into his senior year ... Racked up 121 tackles, 22 tackles-for-loss and seven sacks in high school ... Two-time all-district honoree ... Also competed in basketball and track & field.

Personal: Major is kinesiology.



COLIN LAVELL SR | OL | 6-4 | 300

Hometown: Parker. Colo. High School: Legend Major: Kinesiology (M.S.)

2022 (Junior): Saw action on the offensive line in all 12 games ... Started at right tackle at Northern Arizona, where the Hawks won 27-24 ... UND QB's had a completion percentage of 67.1 to rank No. 2 in the MVFC and No. 11 nationally with the help of his blocking ... Helped the Hawks lead the league and sit No. 8 in the country in time of possession with 33:23 minutes of clock per game ... His blocking helped UND score 91.5 percent of the time in the red zone to rank No. 6 in the nation.

2021 (Sophomore): Appeared on the offensive line for six games, starting four of them ... UND surrendered only six sacks during the time which he played ... North Dakota also ranked at the top of the conference in fewest negative plays ... Recorded one tackle in the 38-0 win vs. Drake.

2020-21 (Redshirt Freshman): Saw action in a pair of games as a reserve offensive lineman.

2019 (Freshman): Redshirt season.

Before UND: A three-year letterwinner on the offensive line for Legend High School in Parker, Colo. ... After earning an all-conference honorable mention as a junior, named to the all-conference first team as a senior on the offensive line ... Named the team's most valuable player on the offensive line in 2018.

Personal: Working on his Masters of Science in Kinesiology.



JACK KUNTZ JR | OL | 6-4 | 315

Hometown: Devils Lake, N.D. High School: Devils Lake Major: Kinesiology

2022 (Sophomore): Appeared as a reserve offensive lineman in eight games ... In games he appeared on the offensive line, UND QB's completed 67.3 percent of their passes.

2021 (Redshirt Freshman): Saw reserve action on the offensive line in three games ... Helped UND rack up 607 yards of total offense in the 34-10 win over Western Illinois.

2020-21 (Freshman): Redshirt season ... Appeared in one game.

Before UND: Shined on the offensive line for the Firebirds ... Earned allconference honors as a junior and senior ... Selected to the North Dakota all-state team in his final two seasons ... Played football, wrestling, and

Personal: Majoring in kinesiology.



DONNY VENTRELLI 5TH | OL | 6-4 | 300

Hometown: St. Paul, Minn. High School: Como Park Major: Kinesiology

2022 (Senior): Started all 12 games on the offensive line at left tackle ... UND QB's had a completion percentage of 67.1 percent to rank No. 2 in the MVFC and No. 11 nationally with the help of his blocking ... Helped the Hawks lead the league and rank No. 8 in the country in time of possession with 33:23 minutes of clock per game ... His blocking helped UND score 91.5 percent of the time in the red zone to sit No. 6 in the nation ... Named the MVFC Offensive Lineman of the Week on Nov. 7 after the 42-7 win at Indiana State ... Served as a team captain ... Earned Second Team All-MVFC honors.

2021 (Junior): Started all 11 games on the offensive line ... Started the first three games of the season at left guard before moving to right tackle ... UND surrendered only eight sacks the entire season ... North Dakota also ranked at the top of the conference in fewest negative plays ... Recorded a tackle at Utah State.

2020-21 (Sophomore): Appeared in all seven games and started each at right tackle.

2019 (Redshirt Freshman): Appeared in 10 games and made eight starts on the offensive line ... Made his collegiate debut in the season opener vs. Drake ... Made his first-career start at right tackle in the win vs. No. 24 Sam Houston State ... Returned to the starting lineup for good at Idaho State.

2018 (Freshman): Redshirt season.

Personal: Major is kinesiology.





SAM HAGEN **SO | OL | 6-6 | 320**

Hometown: Fordville, N.D.

High School: Park River Area-Fordville Lankin

Major: Entrepreneurship

75

2022 (Redshirt Freshman): Saw action in all 12 games on the offensive line with five starts at right tackle ... UND QB's had a completion percentage of 67.1 to rank No. 2 in the MVFC and No. 11 nationally with the help of his blocking ... Helped the Hawks lead the league and sit No. 8 in the country in time of possession with 33:23 minutes of clock per game ... His blocking helped UND find the end zone 91.5 percent of the time in the red zone to rank No. 6 in the nation.

2021 (Freshman): Redshirt season ... Did not see any game action.

Before UND: Named to the regional first team in back-to-back seasons on the football field ... Also one of the top basketball players in the state of North Dakota ... Has won back-to-back state baseball titles.

Personal: Majoring in entrepreneurship.



GUS GERMAN JR | OL | 6-7 | 330

Hometown: Colorado Springs, Colo. Previous School: Purdue Major: Commercial Aviation

76

Before UND: Member of the 2021 Academic All-Big Ten Team at Purdue ... Prior to joining the Boilermakers, spent four years on the offensive line at Lafayette Central Catholic High School in Indiana ... Named All-Hoosier Conference as a prep senior and was a member of the Journal and All-Courier All-Area Teams ... Helped the Knights rack up 4,695 yards of total offense (3,140 passing and 1,519 rushing) in 2019 ... With the help of his blocking, the Knights scored 51 touchdowns his senior year and won the 2019 Indiana 1A State Championship.

Personal: Major is commercial aviation.



EASTON KILTY **JR | OL | 6-5 | 305**

Hometown: Stratford, Wis. High School: Stratford Major: Communication

77

2022 (Sophomore): Started all 12 games on the offensive line at right guard ... UND QB's had a completion percentage of 67.1 to sit No. 2 in the conference and No. 11 in the nation with the help of his blocking ... Helped the Fighting Hawks lead the league and rank No. 8 in the country in time of possession with 33:23 minutes of clock per game ... His blocking helped UND find the end zone 91.5 percent of the time in the red zone to sit No. 6 nationally.

2021 (Redshirt Freshman): Started all 11 games on the offensive line ... Began the first three games of the season at right tackle before moving to left guard ... UND surrendered only eight sacks the entire season ... North Dakota also ranked at the top of the conference in fewest negative plays.

2020-21 (Freshman): Redshirt season ... Saw action in three games ... Made his first-career start at right guard in the FCS playoff game vs. No. 12 Missouri State ... Also started the FCS quarterfinal contest at No. 1 James Madison.

Before UND: A two-time letterwinner for Stratford HS ... Earned first team all-conference as a senior ... Helped lead Stratford to the state title game in his final season ... Named to the all-region team.

Personal: Majoring in communication.



JACOB LOPAU **FR | OL | 6-7 | 295**

Hometown: St. Joseph, Minn. High School: Rocori Major: Business Economics

78

Before UND: Spent four years on the offensive line at Rocori High School ... Named Second Team All-State as a senior ... His blocking helped the Spartans put up 2,042 yards on the ground for 30 rushing TD's in 2022 ... He also helped RHS pile up 1,820 yards through the air for 23 touchdowns as a senior ... During his junior season the Spartans racked up 2,425 yards of total offense and 23 total touchdowns ... Saw action in the 2022 All-Star Football Game.

Personal: Major is business economics.



TRACE THADEN R-FR | OL | 6-7 | 260

Hometown: Omaha, Neb. High School: Millard West Major: Kinesiology

79

2022 (Freshman): Redshirt season ... Did not see any game action.

Before UND: Played tight end for Millard West High School ... Also earned two letters for basketball and another for track & field ... Ranked as one of the top tight ends in the state of Nebraska by Rivals ... Used primarily as a blocking tight end.

Personal: Majoring in kinesiology.





NICK KUPFER SO | WR | 6-3 | 195

Hometown: Bismarck, N.D. High School: Legacy Major: Economics

80

2022 (Redshirt Freshman): Appeared in 10 games at wide receiver with four starts ... Hauled in six receptions for 60 yards ... Averaged 10.0 yards per grab ... Had at least one reception in five games ... Recorded a seasonlong 19-yard reception in the 29-27 win over No. 24 Northern Iowa.

2021 (Freshman): Redshirt season ... Saw action at Southern Illinois.

Before UND: Passed the 1,000-yard mark for his career ... Totaled 13 touchdowns over his tenure ... Led the Sabres with 665 receiving yards as a senior ... Earned WDA honorable mention honors as a junior.

Personal: Majoring in economics.



SAM STRANDELL R-FR | WR | 6-2 | 205

Hometown: Grand Forks, N.D. **High School:** Central **Major:** Communication

81

2022 (Freshman): Redshirt season ... Did not appear in any contests.

Before UND: Played three seasons at Central High School ... Caught 74 balls for over 1,100 yards and nine touchdowns as a wide receiver for the Knights ... Also picked off four passes on defense ... Earned three all-EDC selections ... Captured back-to-back all-state selections as a junior and senior ... Helped the Knights defeat cross-town rival Red River as a junior.

Personal: Major is communication.



VUCIRI HAKIM FR | WR | 6-4 | 195

Hometown: Fargo, N.D. High School: Shanley Major: General Studies

83

Before UND: Played wide receiver for Shanley High School in 2022 ... Named Second Team All-State as a senior ... Hauled in 48 receptions for 802 yards and nine touchdowns ... Helped the Deacons win the 2022 State Championship ... Also played basketball at SHS.

Personal: Major is general studies.



NATE DEMONTAGNAC SO | WR | 6-2 | 190

Hometown: Mississauga, Ontario **High School:** Clarkson Football North **Major:** Communication

84

2022 (Redshirt Freshman): Saw action in 10 games at wide receiver and on special teams ... Had one start at wide receiver ... Hauled in five receptions for 52 yards ... Grabbed a season-long 21 yard reception against No. 1 South Dakota State ... Recovered a blocked punt and returned it nine yards against the Jackrabbits ... Recorded a solo tackle on special teams at No. 4 North Dakota State.

2021 (Freshman): Redshirt season ... Did not appear in any contests.

Before UND: Starred at the same program as current UND TE Quincy Vaughn ... Was on the end of a Hail Mary pass from Vaughn to defeat St. Ignatius (Ohio) in what was called the biggest football win in Canadian history by the Canadian Football League ... Named team MVP after his junior season ... Led his team in touchdowns in both his junior and senior seasons.

Personal: Majoring in communication.



MICHAEL GROSS FR | WR | 6-3 | 175

Hometown: Eden Prairie, Minn. High School: Eden Prairie Major: Marketing

85

Before UND: Played wide receiver on the varsity squad for three seasons at Eden Prairie High School ... Named First Team All-District in 2022 ... Hauled in 50 grabs for 888 yards and seven receiving touchdowns in his prep career ... Helped the Eagles to a 26-5 record as a varsity player ... Also was a four-time All-State performer on the track & field team, winning the 4x200-meter relay at the state meet as a senior.

Personal: Major is marketing.



LUKE SILVERNALE **R-FR | P/K | 6-0 | 185**

Hometown: Grand Rapids, Mich. **High School:** Forest Hills Northern **Major:** Finance

85

2022 (Freshman): Redshirt season ... Saw action in the 42-7 win at Indiana State ... Recorded a 65-yard kickoff and a 56-yard punt in the win over the Sycamores.

Before UND: Ranked as the No. 12 punter in the nation by Kohl's Kicking Camp ... A five-star recruit as a punter and four star as a kicker ... Earned all-state honors by the Detroit Free Press ... Named to back-to-back all-conference first team selections ... Averaged over 40 yards per kick ... Had an 85 percent touchback rate as a kicker.

Personal: Majoring in finance.





MAX GUNDERSON JR | TE | 6-5 | 255

Hometown: Detroit Lakes, Minn. High School: Detroit Lakes Major: General Studies

86



CRAIG ORLANDO JR | DL | 6-3 | 290

Hometown: Verndale, Minn. High School: Verndale Major: Kinesiology

90

2022 (Sophomore): Appeared in all 12 games at tight end and on special teams ... Started at tight end against No. 24 Northern Iowa and No. 1 South Dakota State ... UND QB's had a completion percentage of 67.1 to rank No. 2 in the MVFC and No. 11 nationally with the help of his blocking ... His blocking helped the Hawks find the end zone 91.5 percent of the time when in the red zone to sit No. 6 in the country.

2021 (Redshirt Freshman): Saw action in five games at tight end ... Caught a pass for a two-point conversion at Idaho State ... Recorded a 12-yard reception at Utah State ... Brought in a five-yard catch in the 38-0 win vs. Drake.

2020-21 (Freshman): Redshirt season ... Did not see any game action.

Before UND: A dual-threat quarterback from Detroit Lakes ... Threw for over 2,100 yards and 28 touchdowns while rushing for 765 yards and 11 touchdowns ... Tallied five interceptions as a defensive player ... Named to the all-district team as a junior and a senior for football and as a junior for basketball

Personal: Major is general studies.



KELLEN KINZER **FR | LB | 6-4 | 220**

Hometown: St. Cloud, Minn. High School: St. Cloud Cathedral

Major: Kinesiology

88

Before UND: Played both tight end and defensive end at St. Cloud Cathedral High School for four years ... Named First Team All-District in 2021 and 2022 ... Earned the titles of SCCHS Defensive Player of the Year and Team MVP ... Recorded 52 catches for 742 yards and three receiving touchdowns in his prep career while also scoring a rushing touchdown ... Put down 114 tackles, 17.5 TFL's, 5.5 sacks and three fumble recoveries in his prep career.

Personal: Majoring in kinesiology.



KADEN VIG **FR | DL | 6-5 | 235**

Hometown: Hallock, Minn.

High School: Kittson County Central

Major: Kinesiology

89

Before UND: Played tight end, defensive end and punted for three years at Kittson County Central High School ... Named the 2022 District 9 West-North Defensive Player of the Year ... Earned the All-District 9 West-North Award in 2021 and 2022 ... Named All-Conference as both a junior and senior ... Set the single-season sack record (18.5) and the single-season TFL record (47.5) ... Piled up 200 tackles (138) solo in his prep career to go with 56 TFL's, 28 sacks ... Also had three fumble recoveries, three forced fumbles and a fumble return for TD ... Recorded two interceptions and had a pick-six ... Hauled in 27 grabs at tight end for 582 yards and seven scores ... Also played basketball for the Bearcats.

Personal: Major is kinesiology.

2022 (Sophomore): Appeared in all 12 games as a reserve defensive lineman ... Compiled 12 total tackles ... Recorded half a tackle-for-loss in the 42-7 win at Indiana State ... Put down a season-best four tackles at No. 4 North Dakota State ... Named to the honorable mention MVFC All-Academic Team.

2021 (Redshirt Freshman): Saw action in seven games as a reserve defensive lineman ... Had five tackles on the season ... Recorded two tackles and had half a tackle-for-loss at Missouri State ... Put down a season-high three tackles at South Dakota State.

2020-21 (Freshman): Redshirt season ... Did not appear in any games.

Before UND: Shined at nearly every position at Verndale HS ... As a running back, rushed for 1,430 yards on 187 carries ... Caught 43 balls for 602 yards ... Scored 30 touchdowns ... On the defensive side of the ball, had 258 career tackles, including 41 for loss ... Earned all-conference honors in each of his final three seasons ... Exited with a 40-5 career record, the best in Verndale history ... All-area selection as a sophomore, junior, and senior ... Earned all-state in the junior and senior.

Personal: Majoring in kinesiology.



JACK TEIKEN R-FR | DL | 6-4 | 245

Hometown: Moorhead, Minn. High School: Moorhead Major: Entrepreneurship


91

2022 (Freshman): Redshirt season ... Saw reserve action on the defensive line in the 42-7 win at Indiana State and recorded a quarterback hurry.

Before UND: Dominated along the defensive line for three seasons for the Spuds ... Earned three straight all-district selections ... Named the district's top defensive player as a senior ... Earned the Minnesota All Star Class 5A Preseason Defensive Player of the Year Award ... Helped Moorhead to the 5A title as a junior ... Had multiple FBS offers ... Had seven sacks as a junior ... Played in the Minnesota All-Star Game.

Personal: Major is entrepreneurship.





BRADY STEVENS GR | K | 6-1 | 170

Hometown: Highlands Ranch, Colo. Previous School: Colorado

92 Major: Business Administration (MBA)



ELIJAH BEACH SR | DL | 6-3 | 290

Hometown: Streamwood, Ill. High School: Streamwood Major: Kinesiology

2022 (Senior): Handled kicking duties in all 12 duties ... Went a perfect 45for-45 on extra point attempts ... Attempted 13 field goals and made nine of them, with his only misses coming from beyond 40 yards ... Averaged 6.0 points per game to tie for No. 8 in the MVFC ... Recorded 64 kickoffs for 3,691 yards and 21 touchbacks ... Averaged 57.67 yards per kickoff ... Made a season-long field goal of 42 yards in the 48-31 win over No. 7 Missouri State ... Named the MVFC Special Teams Player of the Week on Oct. 2 for his contributions in the win over the Bears ... Earned honorable mention MVFC All-Academic accolades ... Member of the National Football Foundation Hampshire Honor Society.

2021 (Junior): Handled kickoff duties the entire season ... Recorded 52 kicks for 3,262 yards ... Averaged 62.73 yards per kick ... Piled up 35 touchbacks ... Also handled kicking duties for the final seven games of the season ... Went a perfect 19-of-19 on extra points ... Made five field goals on 10 attempts ... Put in a season-long of 41-yards at South Dakota ... Went 2-for-2 at both South Dakota and vs. Western Illinois.

2020-21 (Sophomore): Split the kickoff duties with Adam Stage ... Boomed 19 kicks for 1,123 yards ... Averaged 59.1 yards per kick ... Tallied five touchbacks ... Did not allow a kick return for a touchdown.

2019 (Freshman): Took over the kickoff duties as a freshman ... Appeared in the first 11 games of the season ... Averaged 55.3 yards per kick on 53 kickoffs ... Tallied a pair of touchbacks.

Before UND: Spent the previous season at the University of Colorado where he did not play football ... Pegged as a 4.5-star kicker by Chris Sailer Kicking ... Finished his senior season with three makes on five attempts, with one being blocked ... Was 29-for-30 on PATs ... Recorded 29 touchbacks in eight games ... Named to the first team all-conference as a senior.

Personal: Working on his Masters of Business Administration (MBA).

2022 (Junior): Saw action in all 12 games on the defensive line with two starts ... Tallied 10 total tackles ... Had five solo stops ... Put down a seasonbest three tackles and a quarterback hurry in the 27-24 win at Northern Arizona.

2021 (Sophomore): Appeared in 10 games as a reserve defensive lineman ... Put down seven tackles with four of them solo ... Piled up a season-high four tackles to go with a half a sack for two yards in the 38-0 win vs. Drake.

2020-21 (Redshirt Freshman): Saw action in a pair of games ... Made his season debut in the win over No. 3 South Dakota State ... Also took the field at No. 4 North Dakota State.

2019 (Freshman): Redshirt season ... Appeared in four games ... Made six tackles in a win at Cal Poly ... Also picked up a pair of stops in a win over No. 9 Montana State.

Before UND: Starred both on the football field and the track for Streamwood High School in Illinois ... Has grown into his 6-4 frame to help become one of the best run stoppers in the state of Illinois ... Attended the Rivals Adizero Combine prior to his senior season ... Was named to the all-conference team as both a junior and a senior.

Personal: Majoring in kinesiology.



BRADEN MOHR FR | DL | 6-3 | 240

Hometown: Farmington, Minn. High School: Farmington Major: Marketing

Before UND: Played defensive end at Farmington High School the past three seasons ... Named Second Team All-Metro as a senior ... Twice named Second Team All-District ... Piled up 61 tackles as a senior ... Racked up 105 total tackles, 11.0 TFL's and five sacks in his prep career ... Helped Farmington win its first-ever 6A Section Championship in 2020 and 2021.

Personal: Major is marketing.



JAKE SALTONSTALL GR | DL | 6-4 | 270

Hometown: Morgan Hill. Calif. Previous School: New Mexico Major: Public Administration (MPA)

Before UND: Played three seasons on the defensive line at the University of New Mexico ... Appeared in 31 games as a Lobo, piling up 75 tackles (32 solo), 10.5 TFL's and 5.5 sacks at UNM ... Played in 12 games in 2022 and racked up 27 tackles, four tackles-for-loss and had one sack ... Prior to New Mexico, spent one year at Foothills Junior College and had 52 tackles with 18.0 TFL's and 9.5 sacks.

Personal: Working on his Masters of Public Administration (MPA).





DAVID NEUBERGER SO | LS | 6-0 | 205

Hometown: Davenport, Iowa **High School:** Assumption **Major:** Assumption

96



JAELEN JOHNSON **5TH | DL | 6-2 | 260**

Hometown: Greendale, Wis. High School: Greendale Major: Civil Engineering

99

2022 (Freshman): Appeared in all 12 games as the team's long snapper ... As the long snapper helped UND get off 39 punts for 1,550 yards and average 39.74 yards per punt ... Helped the punters record 13 punts inside the 20-yard line and seven punts of over 50 yards.

Before UND: Ranked as the 24th best long snapper in the nation by Kohl's Kicking Camp ... Went a perfect 158-for-158 on snaps during his high school career ... Also finished third in the state with five interceptions as a defensive back ... Earned all-district honors as a DB ... Totaled 38 tackles ... Reached the round of 16 in both his junior and senior seasons.

Personal: Major is psychology.



LOGYN ECKHEART FR | DL | 6-3 | 280

Hometown: Glenwood, Iowa High School: Glenwood Major: Kinesiology

97

Before UND: Played three seasons on the defensive line at Gleenwood High School ... Two-time All-State selection ... Named to the First Team All-District and All-Conference Teams all three years ... Earned the title of 2022 KMAland Lineman of the Year ... Put down 70 tackles, 12 tackles-for-loss and six sacks in his prep career ... Helped the Rams make it to the state quarterfinals, becoming only the third team in Glenwood history to do so ... Also plays basketball for the Rams.

Personal: Majoring in kinesiology.



ADAM NEWEL **FR | DL | 6-2 | 285**

Hometown: Green Bay, Wis. **High School:** Ashwaubenon **Major:** Business Economics

98

Before UND: Appeared on the defensive line his last three seasons at Ashwaubenon High School ... Twice named Second Team All-Conference ... Voted a team captain and the defensive MVP as a senior ... Put down 127 tackles, 31.0 tackles-for-loss, 18 sacks and five forced fumbles in his prep career.

Personal: Major is business economics.

2022 (Senior): Started all 12 games on the defensive line ... Put down 18 total tackles ... Had 10 solo stops ... Recorded three tackles-for-loss for 20 yards ... Fourth on the team in sacks with two for 18 yards ... Had three quarterback hurries ... Recorded a sack at Nebraska and at Indiana State ... Piled up a season-best five solo stops in the first round of the FCS playoffs at No. 9 Weber State.

2021 (Junior): Started the first six games of the season at defensive end before missing the rest of the season with injury ... Recorded 17 total tackles ... Piled up 10 solo stops ... Had 3.5 tackles-for-loss for five yards ... Put down a season-high six tackles at Idaho State Recorded a season-high two tackles for loss for three yards in the 38-0 win vs. Drake ... Finished with one sack to go with three stops at South Dakota ... Forced a fumble at Southern Illinois.

2020-21 (Sophomore): Appeared and started all seven games on the defensive line ... Finished with 13 total tackles ... Racked up seven solo stops ... Had 1.5 tackles for loss and a sack ... Pressured the quarterback for three hurries ... Had a trio of tackles and a 0.5 TFL in the win over No. 3 South Dakota State ... Recorded his first sack of the season in the win over No. 20 South Dakota ... Tallied two solo tackles and three total at No. 4 North Dakota State ... Posted a pair of stops in the FCS quarterfinals at No. 1 James Madison.

2019 (Redshirt Freshman): Appeared and started all 12 games on the defensive line for the Fighting Hawks ... Made his first career start in the season opener against Drake ... Finished with 29 tackles ... Sat in a tie for fifth with 5.0 tackles for loss ... Had three tackles in his starting debut vs. the Bulldogs ... Had a career-high eight tackles, including eight solo stops, three TFLs and a sack in the win at Cal Poly ... Recorded five tackles in the playoffs against No. 19 Nicholls State.

2018 (Freshman): Redshirt season ... Appeared in three games.

Personal: Majoring in civil engineering.





LOOKING BACK: 2022

CONSISTENCY IS KEY

Last season, North Dakota made the FCS playoffs and finished the year with a 7-5 record and 5-3 standing in the MVFC to finish third in the conference. By making the playoffs, UND became one of only 11 FCS programs to make the playoffs in three of the last four seasons.

The Fighting Hawks won four of their five games decided by seven points or fewer during the season, with the only loss during that stretch coming in a 38-31 loss at No. 9 Weber State in the opening round of the FCS playoffs.

All of UND's FCS losses came to teams ranked in at least one of the two major top-25 polls at the time, with two of those squads (South Dakota State and North Dakota State) playing for the national championship.

The Hawks were frequent members of the Stats Perform Top-25 Poll throughout the season and ended the year ranked No. 20 nationally.

REWRITING THE RECORD BOOKS

Quarterback **Tommy Schuster** cemented his place in UND history as the all-time record holder for passing yards in a career (6,819), all-time completions (635) and Division I touchdown passes thrown (44). He is only 15 touchdown passes from becoming the all-time record holder at North Dakota.

Last season, Schuster went 251-for-365 passing for 2,730 yards and 20 touchdowns while only throwing five interceptions. His 251 completions in 2022 is a single-season school record. At the end of the season, he ranked No. 8 nationally in completion percentage, completing 68.8 percent of his passes.

In his career, Schuster has completed 66.3 percent of his passes and has averaged 20-or-more completions per game in each of the past two seasons.

THE HOOS IS LOOSE

Northern lowa transfer, **Tyler Hoosman**, played a key role in UND's success in 2022. He saw action at running back in every game, rushing 176 times for 1,023 yards and 12 touchdowns. He recorded six 100-yard rushing games, including a careerhigh 147 yards in the 48-31 win over No. 7 Missouri State.

His 12 rushing touchdowns ranked No. 4 in the MVFC at the end of the season, while his 1,023 yards rushing ranked No. 3 in the conference. His rushing yardage last season also sits No. 3 in UND's Division I history for yards rushed in a single season.

At the end of April, Hoosman signed with the Los Angeles Chargers as a priority free agent. He was one of 18 undrafted free agents that agreed to terms with the Chargers at the conclusion of the 2023 NFL Draft.

DON'T FLY BY SIEGEL

Teams were hesitant to throw **C.J. Siegel**'s way in 2022, but Northern Arizona tested him early and paid the price in the form of a 50-yard interception return for touchdown. It was Siegel's first touchdown of his career. Siegel also intercepted a pass at Indiana State and returned it 29 yards, tying him for No. 6 on UND's Division I list for interceptions in a career with five.

Siegel also made his presence felt in the kick return game, returning 15 kickoffs for 436 yards. He averaged 29.07 yards per return to lead the conference and rank No. 7 nationally.

The La Cross, Wis., native turned specialists away from scoring points on two occasions, blocking field goal attempts at No. 4 North Dakota State and at No. 9 Weber State.

BEN SACKNABOE

Defensive end **Ben McNaboe** had a breakout year in 2022, starting all 12 games on the defensive line and ending the season ranked No. 4 in the MVFC in both tackles-for-loss per game (1.1) and sacks per game (0.59).

In 2022, he piled up 35 total tackles, including 22 solo stops. He led the defensive unit in both TFL's with 13 for 71 yards and sacks with 6.5 for 56 yards.

McNaboe enters the 2023 season tied for No. 8 in UND's Division I history for career sacks with 9.5. His 6.5 sacks last year tied him for No. 3 in UND's Division I single-season sack records.



Tyler Hoosman runs through an open hole and breaks a tackle in the first round of the FCS playoffs at No. 9 Weber State. Hoosman signed as a priority free agent with the Los Angeles Chargers at the conclusion of the 2023 NFL Draft.



2022 NORTH DAKOTA FOOTBALL TEAM AWARDS

Most Valuable Offensive Player	Tommy Schuster
Most Valuable Defensive Player	
Most Valuable Special Teams Player	Cade Peterson
Most Valuable Defensive Lineman	Ben McNaboe
Most Valuable Offensive Lineman	Donny Ventrelli
Most Valuable Linebacker	Wyatt Pedigo
Most Valuable Offensive Back	Tyler Hoosman
Most Valuable Defensive Back	
Most Valuable Receiver	Bo Belquist
Rookie of the Year	
Ira Frendberg Award (Most Inspirational)	Kadon Kauppinen
Most Valuable Offensive Scout	Sam Strandell
Most Valuable Defensive Scout	
2022 UND Captains	laag, Ted Mullin, C.J. Siegel, Donny Ventrelli

OPPONENT	LT	LG	c	RG	RT	TE/WR	QB	RB	WR	WR	WR/TE
at Nebraska	Ventrelli	Lotysz	Carroll	Kilty	Hagen	Zavalney	Schuster	Smith	Maag	Belquist	Kupfer
Northern Iowa	Ventrelli	Anderson	Carroll	Kilty	Hagen	Zavalney	Schuster	Smith	Maag	Wilson	Gunderson
at Northern Arizona	Ventrelli	Bryant	Carroll	Kilty	Lavell	Norby	Schuster	Smith	Maag	Belquist	Preston
at Southern Illinois	Ventrelli	Bryant	Lotysz	Kilty	Hagen	Norby	Schuster	Hoosman	Maag	Belquist	Kupfer
Missouri State	Ventrelli	Bryant	Carroll	Kilty	Hagen	Zavalney	Schuster	Smith	Maag	Belquist	DeMontagnac
at Youngstown State	Ventrelli	Bryant	Lotysz	Kilty	Anderson	Zavalney	Schuster	Hoosman	Maag	Wilson	Kupfer
South Dakota State	Ventrelli	Bryant	Lotysz	Kilty	Anderson	Zavalney	Schuster	Hoosman	Maag	Belquist	Gunderson
Abilene Christian	Ventrelli	Bryant	Lotysz	Kilty	Anderson	Zavalney	Schuster	Hoosman	Maag	Belquist	Wilson
at Indiana State	Ventrelli	Bryant	Lotysz	Kilty	Anderson	Zavalney	Schuster	Hoosman	Maag	Preston	Wilson
South Dakota	Ventrelli	Bryant	Carroll	Kilty	Anderson	Zavalney	Schuster	Hoosman	Wilson	Dennis	Norby
at North Dakota State	Ventrelli	Bryant	Carroll	Kilty	Hagen	Zavalney	Schuster	Hoosman	Maag	Belquist	Preston
at Weber State	Ventrelli	Bryant	Carroll	Kilty	Anderson	Zavalney	Schuster	Wilson	Maag	Belguist	Kupfer

DEFENSIVE S	TARTER	S									
OPPONENT	DE	DT	DE	LB	LB	LB	LB	DB	S	S	DB
at Nebraska	Johnson	Morrison	McNaboe	Mullin	Krzanowski	White	Vaughn-Jones	Bishop	Fort	Kauppinen	Siegel
Northern Iowa	Johnson	Morrison	McNaboe	Mullin	Krzanowski	White	Vaughn-Jones	Hembry	Coley	Kauppinen	Siegel
at Northern Arizona	Johnson	Morrison	McNaboe	Mullin	Krzanowski	White	Vaughn-Jones	Agyekum	Coley	Kauppinen	Siegel
at Southern Illinois	Johnson	Morrison	McNaboe	Mullin	Krzanowski	White	Vaughn-Jones	Agyekum	Coley	Kauppinen	Siegel
Missouri State	Johnson	Morrison	McNaboe	Mullin	Pedigo	White	Vaughn-Jones	Ocansey	Coley	Kauppinen	Siegel
at Youngstown State	Johnson	Morrison	McNaboe	Mullin	Pedigo	White	Vaughn-Jones	Ocansey	Coley	Kauppinen	Siegel
South Dakota State	Johnson	Morrison	McNaboe	Mullin	Pedigo	White	Vaughn-Jones	Ocansey	Coley	Kauppinen	Siegel
Abilene Christian	Johnson	Beach	McNaboe	Mullin	Pedigo	Krzanowski	Vaughn-Jones	Ocansey	Coley	Kauppinen	Siegel
at Indiana State	Johnson	Beach	McNaboe	Mullin	Pedigo	Krzanowski	Vaughn-Jones	Ocansey	Coley	Kauppinen	Siegel
South Dakota	Johnson	Morrison	McNaboe	Mullin	Pedigo	Krzanowski	Vaughn-Jones	Ocansey	Coley	Kauppinen	Siegel
at North Dakota State	Johnson	Morrison	McNaboe	Mullin	Pedigo	Krzanowski	Vaughn-Jones	Ocansey	Coley	Kauppinen	Siegel
at Weber State	Johnson	Morrison	McNaboe	Mullin	Krzanowski	Kelley	Cooper	Ocansey	Coley	Kauppinen	Siegel



UND GAME-BY-GAME

			Rushi	ng		F	Receiv	ing		Pas	ssing			Kid	k Re	tur	ns	Pu	nt Re	tur	ns	tot
Date	Opponent	no.	yds	td	lg	no.	yds	td	lg	cmp-att-int	yds	td	lg	no.	yds	td	lg	no.	yds	td	lg	off
09/03/2022	at Nebraska	33	175	1	63	24	131	1	15	24-37-0	131	1	15	2	8	0	12	0	0	0	0	306
09/10/2022	UNI	40	134	2	46	22	304	2	39	22-26-1	304	2	39	1	58	0	58	0	0	0	0	438
09/17/2022	at Northern Ariz.	25	112	0	39	21	206	2	27	21-33-0	206	2	27	2	54	0	30	1	9	0	9	318
09/24/2022	at Southern III.	28	38	2	15	20	233	0	42	20-34-0	233	0	42	4	109	0	31	0	0	0	0	271
10/01/2022	Missouri St.	40	248	4	55	22	267	2	38	22-30-1	267	2	38	3	83	0	32	2	8	0	5	515
10/08/2022	at Youngstown St.	26	93	3	26	20	292	1	50	20-31-0	292	1	50	3	79	0	37	0	3	1	3	385
10/22/2022	South Dakota St.	38	74	3	10	27	291	1	34	27-40-2	291	1	34	2	53	0	28	2	81	1	61	365
10/29/2022	Abilene Christian	40	171	2	20	23	292	2	37	23-32-0	292	2	37	2	68	0	44	0	0	0	0	463
11/05/2022	at Indiana St.	42	229	4	45	16	162	2	25	16-20-0	162	2	25	0	0	0	0	0	0	0	0	391
11/12/2022	South Dakota	34	128	1	23	24	223	3	47	24-28-1	223	3	47	2	40	0	21	0	0	0	0	351
11/19/2022	at North Dakota St.	35	165	2	23	11	153	1	63	11-22-0	153	1	63	5	122	0	37	0	0	0	0	318
11/26/2022	at Weber St.	25	204	1	72	23	184	3	19	23-44-0	184	3	19	4	106	0	60	0	0	0	0	388
North Dake	ota	406	1771	25	72	253	2738	20	63	253-377-5	2738	20	63	30	780	0	60	5	101	2	61	4509
Opponents	i	397	2060	23	59	214	2722	24	76	214-325-6	2722	24	76	36	818	0	91	3	101	0	58	4782

North Dakota Averages

Games	Avg/ rush	Avg/ catch	Pass effic	KR avg	PR avg	All purpose avg/game	Total offense avg/game
12	4.4	10.8	143.0	26.0	20.2	459.8	375.8

			Т	ackle	:S	Sacks	Fι	ımble	Pass	Defe	nse	blkd	PAT a	ttem	ots		off	
Date	Opponent	ua	a	total	tfl-yds	no-yds	ff	fr-yds	int-yds	qbh	brup	kick	kick	rush	rcv	saf	t/o	pts
09/03/2022	at Nebraska	29	38	67	5.0-30	3-27	1	1-0	1-15	0	2	0	2-2	0	0	0	7	17
09/10/2022	UNI	32	10	42	3.0-22	2-19	1	0-0	1-18	0	1	0	3-3	1	0	0	7	29
09/17/2022	at Northern Ariz.	28	62	90	5.0-28	2-19	0	0-0	1-50	2	2	0	3-3	0	0	0	7	27
09/24/2022	at Southern III.	48	12	60	4.0-10	0-0	0	0-0	0-0	2	0	0	2-2	0	0	0	0	17
10/01/2022	Missouri St.	35	14	49	5.0-23	2-18	0	0-0	0-0	5	4	0	4-4	0	1	0	0	48
10/08/2022	at Youngstown St.	44	20	64	5.0-23	2-16	0	0-0	0-0	1	2	1	5-5	0	0	0	0	35
10/22/2022	South Dakota St.	29	14	43	3.0-8	1-6	0	0-0	0-0	1	0	2	5-5	0	0	0	0	35
10/29/2022	Abilene Christian	24	26	50	1.0-8	1-8	0	0-0	2-16	3	1	0	4-4	0	0	0	7	34
11/05/2022	at Indiana St.	27	30	57	8.0-39	3-25	1	1-0	1-29	5	3	0	6-6	0	0	0	14	42
11/12/2022	South Dakota	30	16	46	3.0-33	3-33	0	0-0	0-0	5	3	2	4-4	0	0	0	0	28
11/19/2022	at North Dakota St.	42	26	68	5.0-10	0-0	1	0-0	0-0	1	2	1	3-3	0	0	0	0	21
11/26/2022	at Weber St.	43	30	73	4.0-14	2-11	1	0-0	0-0	0	3	0	4-4	0	0	0	0	31
North Dake	ota	411	298	709	51.0-248	21-182	5	2-0	6-128	25	23	6	45-45	1	1	0	42	364
Opponents		449	304	753	54.0-297	26-205	6	4-8	5-66	36	37	2	44-46	0	1	0	35	370

					Punt	ting					Field	l Goa	ls		Kic	koffs		
Date	Opponent	no.	yds	avg	long	blkd	tb	fc	50+	i20	md-att	long	blkd	no.	yds	avg	tb	ob
09/03/2022	at Nebraska	6	191	31.8	59	1	1	3	1	2	1-1	23	0	4	222	55.5	1	0
09/10/2022	UNI	2	61	30.5	33	0	0	2	0	1	0-1	0	0	5	323	64.6	3	0
09/17/2022	at Northern Ariz.	4	209	52.3	59	0	2	2	3	0	2-3	38	1	6	385	64.2	4	0
09/24/2022	at Southern III.	2	87	43.5	47	0	0	2	0	0	1-1	32	0	4	206	51.5	1	1
10/01/2022	Missouri St.	1	49	49.0	49	0	0	1	0	0	2-2	42	0	8	485	60.6	2	0
10/08/2022	at Youngstown St.	2	75	37.5	49	0	1	0	0	0	0-1	0	0	6	366	61.0	1	0
10/22/2022	South Dakota St.	4	143	35.8	38	0	0	2	0	1	0-0	0	0	5	259	51.8	3	0
10/29/2022	Abilene Christian	3	123	41.0	50	0	0	1	1	2	2-3	34	0	7	386	55.1	1	0
11/05/2022	at Indiana St.	3	147	49.0	56	0	0	0	2	2	0-0	0	0	7	426	60.9	4	0
11/12/2022	South Dakota	2	66	33.0	34	0	0	2	0	2	0-0	0	0	5	198	39.6	0	2
11/19/2022	at North Dakota St.	6	233	38.8	42	0	0	4	0	1	0-0	0	0	4	207	51.8	0	0
11/26/2022	at Weber St.	4	166	41.5	43	0	0	3	0	2	1-1	23	0	5	298	59.6	2	0
North Dake	ota	39	1550	39.7	59	1	4	22	7	13	9-13	42	1	66	3761	57.0	22	3
Opponents		31	1066	34.4	53	4	1	14	5	8	12-22	47	1	70	4178	59.7	28	2



OPPONENT GAME-BY-GAME

			Rushi	ng		F	Receiv	ing		Pas	ssing			Kid	k Re	tur	ns	Pui	nt Re	tur	ns	tot
Date	Opponent	no.	yds	td	lg	no.	yds	td	lg	cmp-att-int	yds	td	lg	no.	yds	td	lg	no.	yds	td	lg	off
09/03/2022	at Nebraska	41	244	3	46	14	193	2	35	14-21-1	193	2	35	2	22	0	15	0	0	0	0	437
09/10/2022	UNI	19	115	2	47	20	334	1	72	20-27-1	334	1	72	2	39	0	27	0	0	0	0	449
09/17/2022	at Northern Ariz.	35	124	1	17	33	324	2	52	33-48-1	324	2	52	2	40	0	22	0	0	0	0	448
09/24/2022	at Southern III.	34	148	0	15	22	310	4	67	22-28-0	310	4	67	2	24	0	16	0	0	0	0	458
10/01/2022	Missouri St.	20	118	1	55	24	271	3	46	24-39-0	271	3	46	6	132	0	28	0	0	0	0	389
10/08/2022	at Youngstown St.	34	178	1	46	21	280	2	39	21-32-0	280	2	39	5	127	0	40	0	0	0	0	458
10/22/2022	South Dakota St.	25	95	3	20	17	212	3	39	17-22-0	212	3	39	2	58	0	30	1	58	0	58	307
10/29/2022	Abilene Christian	15	122	1	59	21	239	3	32	21-32-2	239	3	32	6	208	0	91	0	0	0	0	361
11/05/2022	at Indiana St.	32	126	1	57	14	139	0	21	14-26-1	139	0	21	1	0	0	0	1	3	0	3	265
11/12/2022	South Dakota	28	97	0	26	15	151	3	20	15-27-0	151	3	20	2	16	0	16	0	0	0	0	248
11/19/2022	at North Dakota St.	55	363	6	51	8	159	0	76	8-12-0	159	0	76	3	73	0	47	1	40	0	40	522
11/26/2022	at Weber St.	59	330	4	39	5	110	1	46	5-11-0	110	1	46	3	79	0	28	0	0	0	0	440
Opponents	}	397	2060	23	59	214	2722	24	76	214-325-6	2722	24	76	36	818	0	91	3	101	0	58	4782
North Dake	ota	406	1771	25	72	253	2738	20	63	253-377-5	2738	20	63	30	780	0	60	5	101	2	61	4509

Opponents Averages

Games	Avg/ rush	Avg/ catch	Pass effic	KR avg	PR avg	All purpose avg/game	Total offense avg/game
12	5.2	12.7	156.9	22.7	33.7	480.6	398.5

			Т	ackle	s	Sacks	Fι	ımble	Pass	Defe	nse	blkd	PAT a	ttem	ots		off	
Date	Opponent	ua	a	total	tfl-yds	no-yds	ff	fr-yds	int-yds	qbh	brup	kick	kick	rush	rcv	saf	t/o	pts
09/03/2022	at Nebraska	39	34	73	4.0-14	2-8	1	1-0	0-0	5	6	1	5-5	0	0	0	0	38
09/10/2022	UNI	45	18	63	6.0-28	1-16	1	0-0	1-22	0	2	0	3-3	0	0	0	7	27
09/17/2022	at Northern Ariz.	18	46	64	2.0-17	0-0	0	0-0	0-0	2	6	1	3-3	0	0	0	0	24
09/24/2022	at Southern III.	35	20	55	10.0-58	7-52	1	0-0	0-0	10	4	0	4-4	0	0	0	0	34
10/01/2022	Missouri St.	46	24	70	3.0-20	2-18	0	0-0	1-13	1	3	0	4-4	0	0	0	7	31
10/08/2022	at Youngstown St.	30	22	52	4.0-18	2-15	0	0-0	0-0	3	1	0	1-1	0	1	0	0	30
10/22/2022	South Dakota St.	54	14	68	9.0-56	5-38	2	1-8	2-31	2	3	0	7-7	0	0	0	14	49
10/29/2022	Abilene Christian	40	32	72	4.0-20	2-14	0	0-0	0-0	2	2	0	4-4	0	0	0	0	31
11/05/2022	at Indiana St.	33	32	65	5.0-18	1-9	0	0-0	0-0	0	1	0	1-1	0	0	0	0	7
11/12/2022	South Dakota	41	20	61	1.0-1	0-0	0	0-0	1-0	4	0	0	1-3	0	0	0	0	19
11/19/2022	at North Dakota St.	31	24	55	2.0-12	2-12	0	1-0	0-0	3	3	0	6-6	0	0	0	7	42
11/26/2022	at Weber St.	37	18	55	4.0-35	2-23	1	1-0	0-0	4	6	0	5-5	0	0	0	0	38
Opponents	j	449	304	753	54.0-297	26-205	6	4-8	5-66	36	37	2	44-46	0	1	0	35	370
North Dake	ota	411	298	709	51.0-248	21-182	5	2-0	6-128	25	23	6	45-45	1	1	0	42	364

					Punt	ting					Field	Goa	ls		Kic	koffs		
Date	Opponent	no.	yds	avg	long	blkd	tb	fc	50+	i20	md-att	long	blkd	no.	yds	avg	tb	ob
09/03/2022	at Nebraska	2	84	42.0	46	0	0	2	0	1	1-2	46	0	7	400	57.1	5	0
09/10/2022	UNI	1	34	34.0	34	0	0	1	0	0	2-3	29	0	6	334	55.7	3	0
09/17/2022	at Northern Ariz.	3	122	40.7	53	0	1	0	1	0	1-3	42	0	5	323	64.6	3	0
09/24/2022	at Southern III.	0	0	0.0	0	0	0	0	0	0	2-3	45	0	7	415	59.3	1	0
10/01/2022	Missouri St.	3	143	47.7	51	0	0	1	1	0	1-3	32	0	4	234	58.5	0	0
10/08/2022	at Youngstown St.	2	21	10.5	21	1	0	0	0	0	3-4	47	0	7	416	59.4	3	0
10/22/2022	South Dakota St.	5	143	28.6	53	2	0	2	1	2	0-0	0	0	8	519	64.9	6	0
10/29/2022	Abilene Christian	3	90	30.0	38	0	0	1	0	1	1-1	30	0	6	336	56.0	2	0
11/05/2022	at Indiana St.	5	203	40.6	51	0	0	3	1	2	0-0	0	0	2	129	64.5	1	1
11/12/2022	South Dakota	2	36	18.0	36	1	0	1	0	0	0-0	0	0	4	252	63.0	1	0
11/19/2022	at North Dakota St.	2	98	49.0	52	0	0	2	1	1	0-1	0	1	7	396	56.6	0	1
11/26/2022	at Weber St.	3	92	30.7	36	0	0	1	0	1	1-2	40	0	7	424	60.6	3	0
Opponents	}	31	1066	34.4	53	4	1	14	5	8	12-22	47	1	70	4178	59.7	28	2
North Dake	ota	39	1550	39.7	59	1	4	22	7	13	9-13	42	1	66	3761	57.0	22	3



RUSHING/RECEIVING

Rushing

Player	No-Yds/TD	Nebr	UNI	NAU	SIU	MOST	YSU	SDSU	ACU	INS	SD	NDSU	Weber
Tyler Hoosman	176-1023/12	10-41/1	17-101/1	12-102/0	7-31/2	16-147/1	14-51/2	15-44/1	20-112/2	15-81/2	23-100/0	13-75/0	14-138/0
Tommy Schuster	74-26/2	4-1/0	7-11/1	5-11/0	1237/0	33/0	3-11/0	15-21/1	41/0	42/0	2-3/0	11-27/0	416/0
Isaiah Smith	61-447/4	10-104/0	8-10/0	5-11/0	3-20/0	8-78/1	2-20/1	5-7/0	4-11/0	7-48/1	4-21/0	4-53/0	1-64/1
Quincy Vaughn	35-83/6	3-10/0	4-8/0	1-2/0	1-10/0	6-1/2	3-14/0	3-2/1	2-5/0	5-21/0	2-2/1	4-4/2	1-4/0
Red Wilson	29-159/1	2-5/0	2-6/0	-	2-12/0	3-13/0	1-0/0	-	4-30/0	7-77/1	1-2/0	3-6/0	4-8/0
Gaven Ziebarth	10-37/0	3-8/0	DNP	DNP	2-3/0	2-12/0	DNP	DNP	3-14/0	DNP	DNP	-	DNP
Simon Romfo	1-6/0	1-6/0	-	DNP	DNP	-	DNP	DNP	DNP	-	DNP	DNP	DNP
Luke Skokna	1-6/0	DNP	DNP	DNP	DNP	DNP	DNP	DNP	DNP	1-6/0	-	-	-
Cade Peterson	1-6/0	-	-	-	-	-	-	-	-	-	-	-	1-6/0
Creighton Mitchell	1-1/0	DNP	DNP	DNP	DNP	DNP	DNP	DNP	DNP	1-1/0	DNP	DNP	DNP

Receiving

Receiving													
Player	No-Yds/TD	Nebr	UNI	NAU	SIU	MOST	YSU	SDSU	ACU	INS	SD	NDSU	Weber
Bo Belquist	63-811/6	6-40/0	5-85/1	6-56/1	5-78/0	7-55/0	5-82/0	6-82/1	7-100/1	3-18/0	7-92/2	4-102/0	2-21/0
Garett Maag	41-540/5	2-21/0	2-18/0	5-47/0	4-67/0	5-104/2	3-56/0	2-17/0	3-27/1	5-71/1	2-24/0	3-25/1	5-63/0
Red Wilson	30-207/0	5-30/0	2-23/0	22/0	1-1/0	1-11/0	3-16/0	3-24/0	3-4/0	3-29/0	5-55/0	-	2-16/0
Isaiah Smith	24-306/3	2-5/0	5-65/0	-	1-5/0	4-57/0	3-90/1	3-16/0	1-20/0	2-12/1	1-11/1	1-8/0	1-6/0
Tyler Hoosman	22-125/0	2-0/0	-	-	2-8/0	2-18/0	-	4-42/0	3-5/0	-	5-26/0	1-11/0	3-15/0
Adam Zavalney	20-183/3	3-7/1	4-50/1	2-14/0	2-24/0	2-14/0	1-18/0	1-0/0	1-28/0	-	1-2/0	-	3-26/1
Jack Wright	18-216/2	1-8/0	-	3-51/1	2-23/0	-	3-13/0	4-44/0	2-53/0	1-15/0	-	1-5/0	1-4/1
Caden Dennis	11-134/0	DNP	1-30/0	-	DNP	DNP	1-14/0	1-6/0	2-40/0	2-17/0	1-8/0	1-2/0	2-17/0
Nick Kupfer	6-60/0	1-3/0	1-19/0	2-21/0	1-11/0	-	-	-	DNP	-	DNP	-	1-6/0
Nate DeMontagnac	5-52/0	-	1-7/0	DNP	2-16/0	-	-	2-29/0	DNP	-	-	-	-
Marcus Preston	5-46/0	1-12/0	-	1-8/0	-	1-8/0	DNP	DNP	1-15/0	-	-	-	1-3/0
Jaden Norby	4-41/1	-	-	-	-	-	1-3/0	1-31/0	-	-	-	-	2-7/1
Tommy Schuster	1-7/0	-	1-7/0	-	-	-	-	-	-	-	-	-	-
Quincy Vaughn	1-5/0	1-5/0	-	-	-	-	-	-	-	-	-	-	-
Trae Steckler	1-3/0	-	-	DNP	DNP	-	-	-	-	-	1-3/0	-	-
Jack Ihry	1-2/0	-	-	DNP	DNP	DNP	-	-	-	-	1-2/0	-	-

PUNT & KICK RETURNS

Punt Returns

Player	No-Yds	Nebr	UNI	NAU	SIU	MOST	YSU	SDSU	ACU	INS	SD	NDSU	Weber
Bo Belquist	4-78	-	-	1-9	-	2-8	-	1-61	-	-	-	-	-
Nate DeMontagnac	1-9	-	-	DNP	-	-	-	1-9	DNP	-	-	-	-

Kick Returns

Player	No-Yds	Nebr	UNI	NAU	SIU	MOST	YSU	SDSU	ACU	INS	SD	NDSU	Weber
CJ Siegel	15-436	-	1-58	2-54	4-109	3-83	3-79	2-53	-	-	-	-	-
Red Wilson	7-214	-	-	-	-	-	-	-	2-68	-	2-40	-	3-106
Luke Skokna	3-82	DNP	DNP	DNP	DNP	DNP	DNP	DNP	DNP	-	-	3-82	-
Jack Wright	2-40	-	-	-	-	-	-	-	-	-	-	2-40	-
Marcus Preston	1-12	1-12	-	-	-	-	DNP	DNP	-	-	-	-	-
Luke Lennon	1-0	-	-	-	-	-	-	-	-	-	-	-	1-0
Marcus Vaughn-Jones	14	14	-	-	-	-	-	-	-	-	-	-	-



PASSING

#2 Tommy Schuster	Comp	Att	Int	Pct	Yards	TD	Long	Sacked	Effic.
Nebraska	24	37	0	64.9	131	1	15	2-8	103.5
UNI	21	24	1	87.5	297	2	39	1-16	210.6
Northern Ariz.	21	32	0	65.6	206	2	27	0-0	140.3
Southern III.	19	32	0	59.4	232	0	42	7-52	120.3
Missouri St.	22	29	1	75.9	267	2	38	1-8	169.1
Youngstown St.	20	31	0	64.5	292	1	50	2-15	154.3
South Dakota St.	27	39	2	69.2	291	1	34	5-36	130.1
Abilene Christian	23	32	0	71.9	292	2	37	2-14	169.2
Indiana St.	16	19	0	84.2	162	2	25	1-9	190.6
South Dakota	24	28	1	85.7	223	3	47	0-0	180.8
North Dakota St.	11	19	0	57.9	153	1	63	2-12	142.9
Weber St.	23	43	0	53.5	184	3	19	2-23	112.5
Totals	251	365	5	68.8	2730	20	63	25-193	146.9

#6 Simon Romfo	Comp	Att	Int	Pct	Yards	TD	Long	Sacked	Effic.
UNI	1	1	0	100.0	7	0	7	0-0	158.8
Totals	1	1	0	100.0	7	0	7	0-0	158.8

#14 Quincy Vaughn	Comp	Att	Int	Pct	Yards	TD	Long	Sacked	Effic.
UNI	0	1	0	0.0	0	0	0	0-0	0.0
Northern Ariz.	0	1	0	0.0	0	0	0	0-0	0.0
Southern III.	1	2	0	50.0	1	0	1	0-0	54.2
Indiana St.	0	1	0	0.0	0	0	0	0-0	0.0
North Dakota St.	0	2	0	0.0	0	0	0	0-0	0.0
Weber St.	0	1	0	0.0	0	0	0	0-0	0.0
Totals	1	8	0	12.5	1	0	1	1-10	13.6



TACKLES

Diaman	6.4	T-4-1	NI - I		NIAII	CIII	MOST	VCII	CDCII	A CII	INC	CD	NDCII	VA7 - I
Player	S-A		Nebr		NAU		MOST						-	Weber
Devon Krzanowski	35-30	65	2-0	4-1	1-6	1-1	5-1	2-0	1-1	4-1	2-4	4-4	5-4	4-7
Kadon Kauppinen	28-35	63	2-4	2-2	4-5	1-1	3-3	5-4	1-6		1-1	2-2	3-1	3-4
Wyatt Pedigo	34-20	54	-	3-0	3-5	3-0	1-0	7-1	4-2	2-6	2-3	7-2	2-1	DNP
Kason Kelley	26-24	50	1-4	2-0	0-6	3-0	1-0	3-0	1-1	-	4-2	-	3-4	8-7
CJ Siegel	33-13	46	2-0	3-1	2-1	5-2	4-0	3-2	4-0	1-1	3-1	1-2	2-1	3-2
Caden White	26-11	37	2-2	2-1	3-4	8-1	2-1	5-1	4-1	DNP	DNP	DNP	DNP	DNP
Jayson Coley	19-17	36	1-0	2-0	1-5	2-3	3-0	1-3	0-1	2-1	0-2	5-0	1-1	1-1
Ben McNaboe	22-13	35	2-3	2-1	2-1	2-0	2-0	3-1	2-0	1-1	1-2	3-0	1-3	1-1
Marcus Vaughn-Jones	15-20	35	0-4	1-0	3-4	2-0	1-3	2-1	1-2	2-1	0-3	1-2	-	2-0
Ted Mullin	18-11	29	3-4	1-0	3-4	1-0	-	1-1	3-0	2-0	1-1	-	2-0	1-1
Josh Navratil	16-13	29	1-3	3-1	0-5	1-0	2-0	0-2	-	0-1	1-0	1-0	2-1	5-0
Aaron Cooper	20-8	28	-	1-1	1-1	3-0	1-0	2-1	-	2-2	1-1	2-0	4-1	3-1
Ethan Ball	18-7	25	1-1	2-1	-	4-0	2-0	-	3-0	1-2	1-2	0-1	3-0	1-0
Edmund Ocansey	14-6	20	-	-	DNP	-	1-0	2-0	1-0	2-2	2-2	1-0	3-0	2-2
Jaelen Johnson	10-8	18	1-1	-	0-3	1-0	-	0-1	1-0	0-1	1-2	1-0	-	5-0
Malachi Buckner	11-6	17	1-1	0-1	1-0	-	1-0	0-1	-	1-0	0-1	-	4-1	3-1
Casey Schultz	10-5	15	3-0	-	0-1	4-0	1-1	1-0	-	1-2	DNP	0-1	-	DNP
Devin Hembry	6-6	12	1-2	2-0	0-1	1-1	0-1	1-0	-	-	0-1	-	1-0	DNP
Craig Orlando	3-9	12	1-2	-	0-2	-	-	1-0	-	0-1	0-1	-	1-3	-
Elijah Beach	5-5	10	0-1	-	2-1	1-1	-	-	-	-	-	0-1	1-1	1-0
Malachi McNeal	7-2	9	DNP	DNP	-	1-0	1-0	-	1-0	1-0	3-1	-	0-1	-
Jalen Morrison	1-7	8	-	-	0-2	-	-	0-1	-	1-0	DNP	-	0-1	0-3
Matt Koshiol	6-1	7	DNP	-	-	-	1-0	2-0	-	0-1	2-0	1-0	-	-
Richard Agyekum	3-4	7	-	1-0	0-3	2-1	DNP	-	-	DNP	DNP	-	-	-
Tommy Kimball	3-4	7	1-0	-	0-1	0-1	0-1	2-0	-	0-1	DNP	-	-	-
Luke Lennon	3-4	7	1-2	-	-	-	0-1	-	-	-	1-0	-	1-1	-
Clayton Bishop	4-2	6	3-1	DNP	DNP	1-0	0-1	-	-	-	DNP	-	DNP	DNP
Cole Davis	3-2	5	DNP	DNP	2-1	DNP	1-1	-	DNP	-	DNP	-	-	DNP
Bartholomew Ogbu	3-2	5	DNP	DNP	-	1-0	-	1-0	-	-	-	1-1	0-1	DNP
Sammy Fort	0-3	3	0-3	DNP	DNP	DNP	DNP	DNP	DNP	DNP	DNP	DNP	DNP	DNP
Dylan Boecker	2-0	2	-	DNP	DNP	DNP	1-0	DNP	-	-	1-0	-	-	-
Bo Belquist	1-0	1	-	1-0	-	-	-	-	-	-	-	-	-	-
Jack Ihry	1-0	1	-	-	DNP	DNP	DNP	-	1-0	-	-	-	-	-
Antonio Bluiett	1-0	1	DNP	DNP		:	:	DNP	DNP	DNP	DNP	-	1-0	-
Brayden Bryant	1-0	1	DNP	-	-	_	1-0	-	-	-	-	-		-
Nate DeMontagnac	1-0	1	-	-	DNP	-		-	-	DNP	-	-	1-0	-
Cade Peterson	1-0	1	_	-		_	-	-	-		-	-	1-0	-
Tommy Schuster	1-0	1	-	-	-	-	-	-	1-0	-	-	-	-	-



TACKLES-FOR-LOSS

Player	UA-A	Total	Nebr	UNI	NAU	SIU	MOST	YSU	SDSU	ACU	INS	SD	NDSU	Weber
Ben McNaboe	11-4	13.0	1.5-13	1.0-3	2.0-10	1.0-2	1.0-6	1.5-7	1.0-1	-	1.0-3	2.0-22	1.0-4	-
Devon Krzanowski	5-1	5.5	1.0-1	-	-	-	1.0-12	-	-	1.0-8	1.5-9	-	1.0-1	-
Wyatt Pedigo	4-1	4.5	-	-	-	1.0-2	-	-	1.0-6	-	2.5-8	-	-	DNP
Aaron Cooper	4-0	4.0	-	-	1.0-4	-	-	-	-	-	-	1.0-11	1.0-1	1.0-8
Ted Mullin	3-1	3.5	0.5-5	-	-	-	-	-	1.0-1	-	-	-	1.0-2	1.0-1
Jaelen Johnson	3-0	3.0	1.0-9	-	-	-	-	-	-	-	1.0-9	-	-	1.0-2
Josh Navratil	2-1	2.5	-	2.0-19	-	-	-	0.5-1	-	-	-	-	-	-
Kason Kelley	2-1	2.5	-	-	-	-	-	-	-	-	0.5-1	-	1.0-2	1.0-3
Caden White	2-0	2.0	1.0-2	-	-	-	1.0-1	-	-	DNP	DNP	DNP	DNP	DNP
Kadon Kauppinen	1-2	2.0	-	-	0.5-1	-	0.5-1	1.0-3	-	-	-	-	-	-
CJ Siegel	1-1	1.5	-	-	1.5-13	-	-	-	-	-	-	-	-	-
Jayson Coley	1-1	1.5	-	-	-	-	-	1.5-11	-	-	-	-	-	-
Marcus Vaughn-Jones	1-1	1.5	-	-	-	-	1.5-3	-	-	-	-	-	-	-
Dylan Boecker	1-0	1.0	-	DNP	DNP	DNP	-	DNP	-	-	1.0-8	-	-	-
Bartholomew Ogbu	1-0	1.0	DNP	DNP	-	1.0-4	-	-	-	-	-	-	-	DNP
Casey Schultz	1-0	1.0	-	-	-	1.0-2	-	-	-	-	DNP	-	-	DNP
Craig Orlando	0-1	0.5	-	-	-	-	-	-	-	-	0.5-1	-	-	-
Jalen Morrison	0-1	0.5	-	-	-	-	-	0.5-1	-	-	DNP	-	-	-

SACKS

Player	UA-A	Total	Nebr	UNI	NAU	SIU	MOST	YSU	SDSU	ACU	INS	SD	NDSU	Weber
Ben McNaboe	6-1	6.5	1.5-13	-	1-8	-	1-6	1-7	-	-	-	2-22	-	-
Devon Krzanowski	3-0	3	-	-	-	-	1-12	-	-	1-8	1-8	-	-	-
Aaron Cooper	2-0	2	-	-	-	-	-	-	-	-	-	1-11	-	1-8
Josh Navratil	2-0	2	-	2-19	-	-	-	-	-	-	-	-	-	-
Jaelen Johnson	2-0	2	1-9	-	-	-	-	-	-	-	1-9	-	-	-
CJ Siegel	1-0	1	-	-	1-11	-	-	-	-	-	-	-	-	-
Jayson Coley	1-0	1	-	-	-	-	-	1-9	-	-	-	-	-	-
Dylan Boecker	1-0	1	-	DNP	DNP	DNP	-	DNP	-	-	1-8	-	-	-
Kason Kelley	1-0	1	-	-	-	-	-	-	-	-	-	-	-	1-3
Wyatt Pedigo	1-0	1	-	-	-	-	-	-	1-6	-	-	-	-	DNP
Ted Mullin	0-1	0.5	0.5-5	-	-	-	-	-	-	-	-	-	-	-



ALL-PURPOSE YARDS

Player	Total	Nebr	UNI	NAU	SIU	MOST	YSU	SDSU	ACU	INS	SD	NDSU	Weber
Tyler Hoosman	1148	41	101	102	39	165	51	86	117	81	126	86	153
Bo Belquist	889	40	85	65	78	63	82	143	100	18	92	102	21
Isaiah Smith	753	109	75	22	25	135	110	23	31	60	32	61	70
Red Wilson	580	35	29	-2	13	24	16	24	102	106	97	6	130
Garett Maag	540	21	18	47	67	104	56	17	27	71	24	25	63
CJ Siegel	515	-	58	104	109	83	79	53	-	29	-	-	-
Jack Wright	256	8	-	51	23	-	13	44	53	15	-	45	4
Adam Zavalney	183	7	50	14	24	14	18	-	28	-	2	-	26
Caden Dennis	134	DNP	30	-	DNP	DNP	14	6	40	17	8	2	17
Luke Skokna	88	DNP	DNP	DNP	DNP	DNP	DNP	DNP	DNP	6	-	82	-
Quincy Vaughn	88	15	8	2	10	1	14	2	5	21	2	4	4
Nate DeMontagnac	61	-	7	DNP	16	-	-	38	DNP	-	-	-	-
Nick Kupfer	60	3	19	21	11	-	-	-	DNP	-	DNP	-	6
Marcus Preston	58	24	-	8	-	8	DNP	DNP	15	-	-	-	3
Jaden Norby	41	-	-	-	-	-	3	31	-	-	-	-	7
Gaven Ziebarth	37	8	DNP	DNP	3	12	DNP	DNP	14	DNP	DNP	-	DNP
Tommy Schuster	33	1	18	11	-37	-3	11	21	-1	-2	3	27	-16
Wyatt Pedigo	33	15	18	-	-	-	-	-	-	-	-	-	DNP
Malachi Buckner	16	-	-	-	-	-	-	-	16	-	-	-	-
Marcus Vaughn-Jones	7	-4	-	-	-	-	-	11	-	-	-	-	-
Simon Romfo	6	6	-	DNP	DNP	-	DNP	DNP	DNP	-	DNP	DNP	DNP
Cade Peterson	6	-	-	-	-	-	-	-	-	-	-	-	6
Cole Davis	3	DNP	DNP	-	DNP	-	3	DNP	-	DNP	-	-	DNP
Trae Steckler	3	-	-	DNP	DNP	-	-	-	-	-	3	-	-
Jack Ihry	2	-	-	DNP	DNP	DNP	-	-	-	-	2	-	-
Creighton Mitchell	1	DNP	DNP	DNP	DNP	DNP	DNP	DNP	DNP	1	DNP	DNP	DNP

RED ZONE RECAP

NORTH DAKOTA									
Opponent	Scores/Chances	Result	Pct.						
at NEB	3/3	2 TD, 1 FG	100%						
UNI	3/4	3 TD	75.0%						
at NAU	2/2	1 TD, 1 FG	100%						
at SIU	3/4	2 TD, 1 FG	75.0%						
MSU	4/4	3 TD, 1 FG	100%						
at YSU	3/3	3 TD	100%						
SDSU	4/4	4TD	100%						
ACU	6/6	4 TD, 2 FG	100%						
at ISU	4/4	4TD	100%						
USD	4/6	4TD	66.7%						
at NDSU	3/3	3 TD	100%						
at WSU	4/4	3 TD, 1 FG	100%						
TOTAL	43/47	36 TD, 7 FG	91.5%						

		OPPONENT	
Opponent	Series	Result	Pct.
at NEB	4/5	4 TD	80.0%
UNI	2/3	2 FG	66.7%
at NAU	4/6	3 TD, 1 FG	66.7%
at SIU	3/4	2 TD, 1 FG	75.0%
MSU	5/6	4 TD, 1 FG	83.3%
at YSU	3/3	2 TD, 1 FG	100%
SDSU	5/5	5 TD	100%
ACU	5/5	4 TD, 1 FG	100%
at ISU	1/2	1 TD	50.0%
USD	3/3	3 TD	100%
at NDSU	4/5	4 TD	80.0%
WSU	3/5	2 TD, 1 FG	60.0%
TOTAL	42/52	34 TD, 8 FG	80.8%

SCORING BREAKDOWN

NORTH DAKOTA DRIVES

Totals: 43 scoring drives (36 TD, 7 FG) ${\bf Special \, Teams/Defensive \, Touchdown:}$

C.J. Siegel 50-yard interception return at NAU Cole Davis 3-yard blocked punt return at YSU

Vaughn-Jones 11-yard blocked punt return vs. SDSU

LONGEST DRIVES BY:

Plays: at Nebraska (9/3) 16

93 Yards: vs. South Dakota State (10/22) Time: 8:21 vs. South Dakota (11/12)

OPPONENT DRIVES

Totals: 42 scoring drives (34 TD, 8 FG) Special Teams/Defensive Touchdown:

DyShawn Gales 31-yard interception return vs. SDSU

LONGEST DRIVES BY: Plays: 13

vs. Northern Iowa (9/10), vs. South Dakota (11/12), vs. North Dakota State (11/19)

Yards: 97 at North Dakota State (11/19) Time: 7:07 at North Dakota State (11/19)



SEASON SUPERLATIVES

NORTH DAKOTA INDIVIDUAL					
Rushes	23	Hoosman, Tyler vs. South Dakota (11/12/2022)			
Yards Rushing	147	Hoosman, Tyler vs. Missouri State (10/1/2022)			
TD Rushes	2	Hoosman, Tyler (four times), last at Indiana State (11/5/2022)			
	2	Vaughn, Quincy (twice), last at North Dakota State (11/19/2022)			
Long Rush	72	Hoosman, Tyler at Weber State (11/26/2022)			
Pass Attempts	43	Schuster, Tommy at Weber State (11/26/2022)			
Pass Completions	27	Schuster, Tommy vs. South Dakota State (10/22/2022)			
Yards Passing	297	Schuster, Tommy vs. Northern Iowa (9/10/2022)			
TD Passes	3	Schuster, Tommy (twice), last at Weber State (11/26/2022)			
Long Pass	63	Schuster, Tommy at North Dakota State (11/19/2022)			
Receptions	7	Belquist, Bo (three times), last at South Dakota (11/12/2022)			
Yards Receiving	104	Maag, Garett vs. Missouri State (10/1/2022)			
TD Receptions	2	Belquist, Bo vs. South Dakota (11/12/2022)			
	2	Maag, Garett vs. Missouri State (10/1/2022)			
Long Reception	63	Belquist, Bo at North Dakota State (11/19/2022)			
Field Goals	2	Stevens, Brady (three times), last vs. Abilene Christian (10/29/2022)			
Long Field Goal	42	Stevens, Brady vs. Missouri State (10/1/2022)			
Punts	6	Peterson, Cade at North Dakota State (11/19/2022)			
Punting Avg	56.0	Silvernale, Luke at Indiana State (11/5/2022)			
Long Punt	59	Peterson, Cade (twice), last at Northern Arizona (9/17/2022)			
Punts inside 20	2	Peterson, Cade (five times), last at Weber State (11/26/2022)			
Long Punt Return	61	Belquist, Bo vs. South Dakota State (10/22/2022)			
Long Kickoff Return	60	Wilson, Red at Weber State (11/26/2022)			
Tackles	15	Kelley, Kason at Weber State (11/26/2022)			
Sacks	2.0	McNaboe, Ben vs. South Dakota (11/12/2022)			
	2.0	Navratil, Josh vs. Northern Iowa (9/10/2022)			
Tackles For Loss	2.5	Pedigo, Wyatt at Indiana State (11/5/2022)			
Interceptions	1	Four players, last at Indiana State (11/5/2022)			

OPPONENT	NDIVI	DUAL
Rushes	23	Grant, Anthony at Nebraska (9/3/2022)
Yards Rushing	189	Grant, Anthony at Nebraska (9/3/2022)
TD Rushes	5	Miller, Cam at North Dakota State (11/19/2022)
Long Rush	59	Dobbins, Jermiah vs. Abilene Christian (10/29/2022)
Pass Attempts	47	Martinez, R.J. at Northern Arizona (9/17/2022)
Pass Completions	33	Martinez, R.J. at Northern Arizona (9/17/2022)
Yards Passing	334	Day, Theo vs. Northern Iowa (9/10/2022)
TD Passes	4	Baker, Nic at Southern Illinois (9/24/2022)
Long Pass	76	Miller, Cam at North Dakota State (11/19/2022)
Receptions	9	Owen, Coleman at Northern Arizona (9/17/2022)
Yards Receiving	157	McShane, Deion vs. Northern Iowa (9/10/2022)
TD Receptions	2	Four players, last vs. South Dakota (11/12/2022)
Long Reception	76	Hart, D.J. at North Dakota State (11/19/2022)
Field Goals	3	McFadden, Colt at Youngstown State (10/8/2022)
Long Field Goal	47	McFadden, Colt at Youngstown State (10/8/2022)
Punts	4	Traum, Harry at Indiana State (11/19/2022)
Punting Avg	49.0	Steindorf, Kaedin at North Dakota State (11/19/2022)
Long Punt	53	Two players, last vs. South Dakota State (10/22/2022)
Punts Inside 20	2	Dustman, Hunter vs. South Dakota State (10/22/2022)
Long Punt Return	58	Janke, Jadon vs. South Dakota State (10/22/2022)
Long Kickoff Return	91	Johnson, Davion vs. Abilene Christian (10/29/2022)
Tackles	12	Young, Von vs. Missouri State (10/1/2022)
Sacks	2.0	Hagarty, Richie at Southern Illinois (9/24/2022)
Tackles For Loss	2.5	Combs, Branson at Southern Illinois (9/24/2022)
Interceptions	1	Five players, last vs. South Dakota (11/12/2022)

NORTH DAKOTA TEAM

	Highs	Opponent
Rushes	42	at Indiana State (11/5/2022)
Yards Rushing	248	vs. Missouri State (10/1/2022)
Yards Per Rush	8.2	at Weber State (11/26/2022)
TD Rushes	4	at Indiana State (11/5/2022)
	4	vs. Missouri State (10/1/2022)
Pass Attempts	44	at Weber State (11/26/2022)
Pass Completions	27	vs. South Dakota State (10/22/2022)
Yards Passing	304	vs. Northern Iowa (9/10/2022)
Yards Per Pass	11.7	vs. Northern Iowa (9/10/2022)
TD Passes	3	2x, last at Weber State (11/26/2022)
Total Plays	78	vs. South Dakota State (10/22/2022)
Total Offense	515	vs. Missouri State (10/1/2022)
Yards Per Play	7.4	vs. Missouri State (10/1/2022)
Points	48	vs. Missouri State (10/1/2022)
Sacks By	3	3x, last at South Dakota (11/12/2022)
First Downs	28	vs. Missouri State (10/1/2022)
Penalties	6	3x, last at Weber State (11/26/2022)
Penalty Yards	70	at Nebraska (9/3/2022)
Turnovers	3	vs. South Dakota State (10/22/2022)
Punts	6	2x, last at North Dakota State (11/19/2022)
Punting Avg.	52.3	at Northern Arizona (9/17/2022)
Long Punt	59	2x, last at Northern Arizona (9/17/2022)
Punts Inside 20	2	5x, last at Weber State (11/26/2022)
Long Punt Return	61	vs. South Dakota State (10/22/2022)

OPPONEN	T TEAM	
Rushes	59	at Weber State (11/26/2022)
Yards Rushing	363	at North Dakota State (11/19/2022)
Yards Per Rush	8.1	vs. Abilene Christian (10/29/2022)
TD Rushes	6	at North Dakota State (11/19/2022)
Pass Attempts	48	at Northern Arizona (9/17/2022)
Pass Completions	33	at Northern Arizona (9/17/2022)
Yards Passing	334	vs. Northern Iowa (9/10/2022)
Yards Per Pass	13.3	at North Dakota State (11/19/2022)
TD Passes	4	at Southern Illinois (9/24/2022)
Total Plays	83	at Northern Arizona (9/17/2022)
Total Offense	522	at North Dakota State (11/19/2022)
Yards Per Play	9.8	vs. Northern Iowa (9/10/2022)
Points	49	vs. South Dakota State (10/22/2022)
Sacks By	7	at Southern Illinois (9/24/2022)
First Downs	28	at Northern Arizona (9/17/2022)
Penalties	10	vs. Abilene Christian (10/29/2022)
Penalty Yards	93	vs. Abilene Christian (10/29/2022)
Turnovers	2	3x, last at Indiana State (11/5/2022)
Punts	5	2x, last at Indiana State (11/5/2022)
Punting Avg.	49.0	at North Dakota State (11/19/2022)
Long Punt	53	2x, last vs. South Dakota State (10/22/2022)
Punts Inside 20	2	2x, last at Indiana State (11/5/2022)
Long Punt Return	58	vs. South Dakota State (10/22/2022)

Highs Opponent 59



TURNOVERS BY GAME

		OTA: 8 GAINED				OPPON	ENT:	8 GAINED			
TYPE	QTR	PLAYER	PLAYS/ YDS	1s	t NS RESULT	TYPE	QTR	PLAYER	PLAYS/ YDS	1s	t NS RESULT
at Nebraska (2		PLATER	103	DOW	NS RESULI	at Nebraska (PLATER	103	DOW	N3 RESULI
Fumble	1	Devon Krzanowski	4/1	0	Punt	Fumble	3	Stephon Wynn Jr.	5/18	1	Field Goal
Interception	3	Wyatt Pedigo	2/8	0	Touchdown	- Tamble		Stephon Wynnsi.	3,10	· ·	Tield dour
		yaaa caage				Northern low	a (1)				
Northern Iowa	(1)					Interception	2	Woo Governor	7/68	3	Touchdown
Interception	4	Wyatt Pedigo	5/66	2	Touchdown	-					
						at Northern A		. ,			
at Northern Ar					-		-	-	-	-	-
Interception	2	C.J. Siegel	-	-	Touchdown	at Southern II	linois (0	0)			
at Southern III	inois (0))				-	_	-	-	-	-
-	-	-	-	-	-						
						Missouri State	e (1)				
Missouri State	(0)					Interception	2	Von Young	4/27	2	Touchdown
	-	-	-	-	-	-		(0)			
-4 V	Canan	(0)				at Youngstow	n State	(0)			
at Youngstown	- -	-				-		-	-		
		-				South Dakota	State (3)			
South Dakota	State (0	0)				Interception	1	DyShawn Gales	-	-	Touchdown
	-	-	-	-	-	Interception	2	Malik Lofton	1/-1	0	End of Half
						Fumble	3	Isaiah Stalbird	3/8	0	Touchdown
Abilene Christ	ian (2)					-					
Interception	2	Kadon Kauppinen	8/53	3	Missed FG	Abilene Chris	tian (0)				
Interception	4	Malachi Buckner	4/11	1	Touchdown	-	-	-	-	-	-
at Indiana Stat	e (2)					at Indiana Sta	te (0)				
Fumble	2	Malachi Buckner	1/6	0	Touchdown	-	-	-	_	_	_
Interception	2	C.J. Siegel	8/36	2	Touchdown	-					
						South Dakota	(1)				
South Dakota	(0)					Interception	2	Da'Raun McKinney	5/2	0	Punt
-	-	-	-	-	-	<u>.</u>					
						at North Dako					
at North Dako	ta State	e (0)				Fumble	1	Loshiaka Roques	6/60	2	Touchdown
-	-	-	-	-	-	_ at Weber Stat	e (0)				
at Weber State	(0)					-	-	-	-	-	-
_	_	-	_	_	-						
						-					



LONG PLAY BREAKDOWN (20+ YARDS)

LONG PLAYS BY THE NUMBERS

BY YAR	DAGE		BY TYPE		
Yards	No.	TD	By Type	No.	TD
100+	0	0	Rushing	14	4
90-99	0	0	Passing	34	5
80-89	0	0	Punt returns	1	0
70-79	1	0	Kick returns	20	0
60-69	5	1	Interceptions	2	1
50-59	5	3	Fumble returns	0	0
40-49	5	1	Other	0	0
30-39	18	3	TOTAL	71	10
20-29	37	2			

20+ YARD PLAYS BY PLAYER								
Player	No.	TD	R	Р	KR	PR	IR	FR
Siegel, C.J.	15	1	0	0	13	0	2	0
Belquist, Bo	10	1	0	9	0	1	0	0
Hoosman, Tyler	9	1	8	1	0	0	0	0
Smith, Isaiah	8	3	4	4	0	0	0	0
Wilson, Red	8	1	1	2	5	0	0	0
Maag, Garett	7	2	0	7	0	0	0	0
Zavalney, Adam	3	0	0	3	0	0	0	0
Wright, Jack	3	1	0	3	0	0	0	0
Dennis, Caden	2	0	0	2	0	0	0	0
Skokna, Luke	2	0	0	0	2	0	0	0
Kupfer, Nick	1	0	0	1	0	0	0	0
Schuster, Tommy	1	0	1	0	0	0	0	0
Norby, Jaden	1	0	0	1	0	0	0	0
DeMontagnac, Na	ite 1	0	0	1	0	0	0	0
TOTAL	71	10	14	34	20	1	2	0

LONGEST PLAYS OF THE YEAR

Rı	ısi	hi	nc	4

Rushing Touchdown

Isaiah Smith at Weber State (11/26)

Passing

Bo Belquist from Tommy Schuster at North Dakota State (11/19)

Passing Touchdown

Bo Belquist from Tommy Schuster vs. Northern Iowa (9/10)

Punt Return

61 Bo Belquist vs. South Dakota State (10/22)

Kick Return

60 Red Wilson at Weber State (11/26)

Interception Return

50 C.J. Siegel at Northern Arizona (9/17)

Fumble Return

Punt59Cade Petersonat Nebraska (9/3), at Northern Arizona (9/17)

Field Goal

42 Brady Stevens vs. Missouri State (10/1)

BY YARDAGE (20+)

OFFENSE

OI I	LINDL		
Yds	Туре	Player(s)	Opponent
72	Rush	Tyler Hoosman	at Weber State
63	Rush	Isaiah Smith	at Nebraska
63	Pass	Bo Belquist from Tommy Schuster	at North Dakota State
63	Rush	Isaiah Smith	at Weber State
55	Rush	Tyler Hoosman	vs. Missouri State
54	Rush	Isaiah Smith	vs. Missouri State
50	Pass	lasiah Smith from Tommy Schuster	at Youngstown State
47	Pass	Bo Belquist from Tommy Schuster	vs. South Dakota
46	Rush	Tyler Hoosman	vs. Northern Iowa
45	Rush	Red Wilson	at Indiana State
42	Pass	Bo Belquist from Tommy Schuster	at Southern Illinois
39	Pass	Bo Belquist from Tommy Schuster	vs. Northern Iowa
39	Rush	Tyler Hoosman	at Northern Arizona
38	Pass	Garett Maag from Tommy Schuster	vs. Missouri State
37	Pass	Bo Belquist from Tommy Schuster	vs. Missouri State
37	Pass	Bo Belquist from Tommy Schuster	vs. Abilene Christian
34	Pass	Jack Wright from Tommy Schuster	vs. South Dakota State
34	Pass	Jack Wright from Tommy Schuster	vs. Abilene Christian
32	Pass	Isaiah Smith from Tommy Schuster	vs. Missouri State
32	Pass	Isaiah Smith from Tommy Schuster	at Youngstown State
31	Pass	Jaden Norby from Tommy Schuster	vs. South Dakota State
31	Pass	Caden Dennis from Tommy Schuster	vs. Abilene Christian
30	Pass	Caden Dennis from Tommy Schuster	vs. Northern Iowa
29	Pass	Garett Maag from Tommy Schuster	vs. Missouri State
28	Pass	Adam Zavalney from Tommy Schuster	vs. Abilene Christian
27	Pass	Bo Belquist from Tommy Schuster	at Northern Arizona
26	Rush	Tommy Schuster	at Youngstown State
26	Pass	Garett Maag from Tommy Schuster	at Youngstown State
25	Pass	Bo Belquist from Tommy Schuster	vs. South Dakota State
25 24	Pass Pass	Garett Maag from Tommy Schuster	at Indiana State vs. Northern Iowa
24	Pass	Adam Zavalney from Tommy Schuster Garett Maag from Tommy Schuster	at Southern Illinois
24	Pass		at Northern Arizona
23	Rush	Jack Wright from Tommy Schuster Tyler Hoosman	vs. South Dakota
23	Rush	Isaiah Smith	at North Dakota State
22	Pass	Bo Belguist from Tommy Schuster	vs. South Dakota State
22	Pass	Red Wilson from Tommy Schuster	vs. Northern Iowa
22	Pass	Adam Zavalney from Tommy Schuster	vs. Northern Iowa
22	Pass	Nick Kupfer from Tommy Schuster	at Northern Arizona
21	Pass	Garett Maag from Tommy Schuster	at Southern Illinois
21	Pass	Garett Maag from Tommy Schuster	at Youngstown State
21	Pass	Tyler Hoosman from Tommy Schuster	vs. South Dakota State
21	Pass	Nate DeMontagnac from Tommy Schuster	vs. South Dakota State
21	Rush	Tyler Hoosman	at Indiana State
21	Pass	Red Wilson from Tommy Schuster	vs. South Dakota
21	Rush	Tyler Hoosman	at North Dakota State
20	Pass	Isaiah Smith from Tommy Schuster	vs. Abilene Christian
20	Rush	Tyler Hoosman	vs. Abilene Christian
		.,	Tarristic Constituti

DEFENSE

Yds	Type	Player(s)	Opponent
50	INT	C.J. Siegel interception return for TD	at Northern Arizona
29	INT	C.J. Siegel interception return	at Indiana State

SPECIAL TEAMS

Yds	Type	Player(s)	Opponent
61	PR	Bo Belquist	vs. South Dakota State
60	KR	Red Wilson	at Weber State
58	KR	C.J. Seigel	vs. Northern Iowa
44	KR	Red Wilson	vs. Abilene Christian
37	KR	C.J. Siegel	at Youngstown State
37	KR	Luke Skokna	at North Dakota State
32	KR	C.J. Siegel	vs. Missouri State
31	KR	C.J. Siegel	at Southern Illinois
30	KR	C.J. Siegel	at Northern Arizona
30	KR	Red Wilson	at Weber State
28	KR	C.J. Siegel	at Southern Illinois
28	KR	C.J. Siegel	vs. South Dakota State
26	KR	C.J. Siegel	at Southern Illinois
26	KR	Luke Skokna	at North Dakota State
25	KR	C.J. Siegel	vs. South Dakota State
24	KR	C.J. Siegel	at Northern Arizona
24	KR	C.J. Siegel	at Southern Illinois
24	KR	C.J. Siegel	vs. Missouri State
24	KR	Red Wilson	vs. Abilene Christian
23	KR	C.J. Siegel	at Youngstown State
20	KR	Red Wilson	at Weber State



NORTH DAKOTA **17**

Nebraska Holds Off Pesky North Dakota, 38-17, in Season Opener

LINCOLN, Neb. – Anthony Grant rushed for 189 yards and two scores on 23 carries to help Nebraska survive a push from North Dakota, 38-17, on Saturday afternoon from a sold-out Memorial Stadium.

UND (0-1) rallied from a 10-point deficit to knot the game at 17 late in the third quarter, but the Cornhuskers (1-1) struck for 21 unanswered to come away with the victory.

Isaiah Smith enjoyed his third 100-yard rushing game of his career, pacing the Fighting Hawks with 109 yards on just 10 carries. Tyler Hoosman scampered for 41 yards and a score on 10 carries of his own in his first game in the green and white.

Tommy Schuster was efficient once again with 24 completions for 131 yards and a touchdown. Bo Belquist was his favorite target, hauling in six catches for 40 yards.

On defense, Ted Mullin led the Hawks with seven tackles and a half sack. Ben McNaboe had his first multi-sack game and forced a fumble in the first quarter.

Following a Nebraska touchdown midway through the first quarter, both teams went scoreless until North Dakota knotted up the score at 7-7 with 13 seconds before the half. The UND touchdown was a one-yard pass from Schuster to Adam Zavalney to even the score following a Brady Stevens extra point. In the first half, North Dakota dominated in time of possession with a 20:38 to 9:22 advantage. The Fighting Hawks also held a 174-147 edge in total offensive yardage.

After intermission, Nebraska opened the second half with a 75-yard drive and then extended the lead to 10 at 17-7 with a field goal midway through the third quarter. The Fighting Hawks pulled within a touchdown with 5:52 left in the third quarter with a Brady Stevens field goal. One minute and 30 seconds later, Tyler Hoosman found the end zone to knot the game up at 17-17. The Hoosman score came after a 63-yard rush from Smith. The final score of the third quarter came from Nebraska with a 46-yard touchdown rush to hold a 24-17 lead heading into the fourth quarter.

The Huskers increased their lead to two scores midway through the final stanza with Ajay Allen scampered in from nine yards out before the hosts capped off the victory with a final touchdown with just two minutes remaining to close out the 38-17 score.

NEBRASKA **38**



- · North Dakota drops to 0-2 all-time in the series.
- \cdot UND has now either had the lead or a chance to take the lead in the fourth quarter in each of its last 12 games.
- · Nebraska finished with a 437-306 advantage in yardage.
- · UND held the ball for over 36 minutes, including a 16-play, 80-yard drive in the second quarter.
- North Dakota won the turnover battle, 2-1, with Wyatt Pedigo recording the first INT of his career.
- \cdot Nebraska rushed for 244 yards on 41 carries while UND posted 33 rushes for 175 yards.
- · UND finished 6-of-15 on third down and 1-of-2 on fourth down.
- \cdot Zavalney now has eight career touchdowns, ties him for sixth on the UND top-10 Division I list.
- \cdot Tommy Schuster's one touchdown pass moves him up to No. 3 in the UND Division I history with 25 TD passes.
- \cdot At the end of the first half, North Dakota held a 173-147 yard edge in total offense, while also holding a 20:38-9:22 advantage in time of possession.
- · Isaiah Smith put down a 63-yard rush to lead to a Brady Stevens field goal of 23-yards to cut the deficit to 17-10. Smith's rush was the longest of his career. Smith finished with 104 yards, good for his third career 100-yard game.



NO. 24 NORTHERN IOWA **27**

North Dakota Rallies Past No. 24 Northern Iowa, 29-27

GRAND FORKS, N.D. – In a back-and-forth game inside the Alerus Center, it was North Dakota (1-1, 1-0 MVFC) coming away victorious over No. 24 Northern Iowa (0-2, 0-1 MVFC), 29-27, on Saturday afternoon.

Tommy Schuster went 21-for-24 through the air for 297 yards and two touchdowns, while also rushing seven times for 11 yards and a score in the win. Schuster's two points on a successful two-point conversion early in the fourth quarter ended up being the difference. With his 21 completions, Schuster has now completed the most passes in UND's Division I history with 429, breaking the previous record of 428 held by Keaton Studsrud (2014-17).

Bo Belquist and Isaiah Smith were Schuster's favorite targets. Belquist had five receptions for 85 yards and a score, while Smith had five grabs for 65 yards. Tyler Hoosman rushed 17 times for 101 yards and a touchdown, averaging 5.9 yards per carry.

Devon Krzanowski was the top Hawk defensively with five tackles. Josh Navratil led UND with two sacks in key moments of the game, which is a career high to go with four tackles.

North Dakota scored on its first drive of the game, marching 41 yards down the field and ending with a three-yard touchdown pass from Schuster to Zavalney to put the Hawks up 7-0 early. The drive started with great field position, following a 58-yard opening kickoff return from C.J. Siegel.

Northern lowa found the scoreboard at the end of the first quarter, connecting on a 22-yard field goal attempt after eating up over six minutes of clock and racking up 78 yards of offense. In the early moments of the second quarter, the Panthers picked off Schuster in UNI territory and scored seven plays later, capped off by a 41-yard touchdown scamper from Dom Williams to give the Panthers the 10-7 lead.

North Dakota had a chance to even the score up at 10 as time expired with a 38-yard field goal attempt at intermission but it went wide right. To open the second half, the Panthers marched down the field and looked to be knocking on the door before a Navratil sack dropped Theo Day at the UND 12 and forced a field goal. Matthew Cook connected from 22-yards out to put UNI up 13-7 with 11:27 left in the third quarter.

UND reclaimed the lead with seven minutes left in the third quarter when Schuster connected to Bo Belquist with a 39-yard touchdown pass to give the Fighting Hawks a 14-13 lead. On the following Northern lowa possession, the Panthers were driving and in North Dakota territory until Navratil found Day for the second time of the day and dropped him for a loss. On the next play, the Panthers missed a field goal from 47-yards out.

Neither team would score again until the opening play of the fourth quarter when Hoosman punched it in from six yards out to put the Hawks up 20-13. Instead of opting for the extra point, UND chose to go for two and Schuster converted the try with his feet, juking a defender and reaching the end zone to make it a two-score game early in the fourth quarter.

Four plays later, Northern Iowa responded with a 47-yard scamper from Williams to trim the UND lead to 22-20.

Northern Iowa got the ball back following a UND punt, but Wyatt Pedigo put an end to that drive with an interception with 10:00 minutes left in the game. North Dakota capitalized on the turnover and marched 77 yards down the field, scoring on a six-yard Schuster scamper to extend the Fighting Hawk lead to 29-20 with 7:08 left in the contest.

The back-and-forth contest continued with Northern Iowa scoring on the next play, with a 72-yard touchdown pass from Day to Deion McShane.

UND took over with 6:51 remaining in the game and picked up four first downs to hold on for the victory. The Panthers had a shot to get the ball back late in the game, but Schuster connected with Zavalney for a 24-yard completion to bring up the final first down of the game.

NORTH DAKOTA **29**



- \cdot North Dakota has now won 36-straight home openers, the longest home opening streak in the country.
- · UND is now 44-12 in Potato Bowl USA history and is on a three-game Potato Bowl USA winning streak.
- · UND has now either had the lead or a chance to take the lead in the fourth quarter in each of its last 13 games.
- \cdot The Fighting Hawks piled up 134 yards on the ground and had 304 yards through the air for 438 yards of offense. Comparatively, the Panthers had 115 yards rushing and 334 yards passing for 449 yards of total offense.
- \cdot There were only three punts in the entire game, with UND having two punts to UNI's one.
- \cdot Zavalney has now caught a touchdown pass in the red zone in both of UND's games this season and is currently tied for No. 5 on UND's Division I history in career touchdown receptions with 9.
- · With Belquist's touchdown grab in the third quarter, he now moves into a tie for No. 5 in UND's Division I history in career touchdown receptions with 9.
- \cdot Hoosman rushed for 101 yards, the first 100-yard game of his career.
- \cdot Caden Dennis recorded the first reception of his career, a 30-yard reception early in the opening quarter.
- \cdot Pedigo recorded the second interception of his career and now has two on the season.
- · Navratil had two sacks in the game, good for a career high.
- · Schuster went 21-of-24 passing for 297 yards through the air for two touchdowns while allowing one interception. With his 21 completions, Schuster has now completed more passes than anyone else in UND's Division I history in a career with 429, bettering the record of 428 set by Keaton Studsrud (2014-17).



NO. 22 NORTH DAKOTA **27**

No. 22 North Dakota Escapes Northern Arizona, 27-24

FLAGSTAFF, Ariz. – Despite a scoreless third quarter, there were plenty of fireworks in the fourth quarter with North Dakota (2-1) escaping Northern Arizona (1-2) with a 27-24 win on Saturday afternoon.

The Lumberjacks found the end zone to take a 24-20 lead with 1:42 remaining and the Fighting Hawks went to work from their own 25. Tommy Schuster started with four consecutive pass completions to get UND down to the NAU 23. It was the next play that was the difference when Schuster found Jack Wright in the end zone for the go-ahead score. The play was a reverse flea flicker pass that looked to be a Tyler Hoosman rush that turned into a Bo Belquist end around and then found its way back to Schuster who found Wright in the end zone for the touchdown. Brady Stevens connected on the extra point to give the Hawks a 27-24 advantage late. Schuster was a perfect 5-for-5 passing on the final drive.

NAU got the ball back with 53 seconds remaining and started at its own 25 yard-line. The Lumberjacks marched all the way down to the 50 with one play remaining with three seconds left. After facing pressure, R.J. Martinez found a receiver at the UND 39, but he immediately went down when attempting to pitch the ball to allow the Hawks to leave with the 27-24 victory.

Schuster was efficient once again, going 21-of-32 through the air for 206 yards, two touchdowns and no interceptions. Belquist was his favorite target with six receptions for 56 yards, including a touchdown that put UND up 20-17 with just over five minutes left. Garett Maag hauled in five receptions for 47 yards.

Hoosman had the second 100-yard rushing game of his career, gaining 102 yards on the ground on 12 carries for 8.5 yards per carry.

Defensively, UND was led by Kadon Kauppinen with nine tackles and a half a tackle-for-loss. Wyatt Pedigo was next in tackles with eight, followed by Marcus Vaughn-Jones, Ted Mullin, Caden White and Devon Krzanowski each with seven tackles. C.J. Siegel made the Lumberjacks pay for throwing his way, taking a 50-yard interception to the house early in the second quarter.


Northern Arizona struck first, scoring on a 14-yard touchdown run from Kevin Daniels to cap a 7-play, 72-yard drive midway through the first quarter. North Dakota responded in the early seconds of the second quarter, connecting on a 38-yard field goal from Stevens to trim the deficit to 7-3.

On the next drive, North Dakota marched down the field but had to settle for a 22-yard Stevens field goal to bring the score to 7-6. A few plays later, Siegel picked off Martinez and took it to the house for a 50-yard pick six to put UND up 13-7 with 9:33 left before the half. Neither team would find the end zone again until the Lumberjacks scored on a 12-yard touchdown pass with 28 seconds left before intermission to reclaim the 14-13 lead.

Neither team would score in the third quarter, but the Lumberjacks would extend their lead to 17-13 with 13:40 left in the game when Collin Robbins made a 42-yard field goal. The Fighting Hawks reclaimed the lead at 20-17 after an amazing effort from Belquist to find the end zone on an eight-yard reception, not giving up on the play, breaking a tackle and leapfrogging a defender to score.

NORTHERN ARIZONA

24



- · The win snaps a five-game road winless skid for North Dakota.
- \cdot North Dakota is now 3-5 all-time against Northern Arizona. This was UND's first win in Flagstaff.
- · UND has now either had the lead or a chance to take the lead in the fourth quarter in each of its last 14 games.
- \cdot Nine of North Dakota's last 11 games have been decided by one score. The Fighting Hawks have won four of the last five one-score games.
- \cdot UND won the time of possession battle for the third straight game (31:15-28:45).
- · Northern Arizona held a 448-318 edge in total offense, including advantages through the air (324-206) and on the ground (124-112).
- The Fighting Hawks won the turnover battle, 1-0.
- · C.J. Siegel recorded his first sack of the season, forcing a 42-yard Lumberjack field goal early that landed wide right.
- · Siegel had a 50-yard interception return for touchdown, becoming the first Hawk to score on a pick-six since Hayden Galvin vs. Missouri State (W, 44-10) on April 24, 2021. It was also Siegel's first touchdown of his career.
- \cdot Siegel is now tied for No. 8 on UND's Division I list for interceptions in a career with four.
- Bo Belquist moves up to No. 5 on UND's Division I list for touchdown receptions in a career with 10.
- \cdot UND has now recorded an interception in each of its first three games.
- · Peyton Lotysz took over at center in the second quarter.
- Jack Wright recorded his first touchdown reception of his career and it was the game-winner.
- · Tyler Hoosman had his second 100-yard game of his career, piling up 102 yards.
- •This is the first time since Sept. 2-16, 2000, that UND has had a 100-yard rusher in its first three games to start a season.
- · UND has won its two games by an average of 2.5 points.



NO. 19 NORTH DAKOTA 17

No. 24 Southern Illinois Upends No. 19 North Dakota, 34-17

CARBONDALE, III. – No. 24 Southern Illinois (2-2, 1-0 MVFC) upended No. 19 North Dakota (2-2, 1-1 MVFC), 34-17 at Saluki Stadium on Saturday afternoon. In the game, the Salukis outgained the Fighting Hawks in total yardage 458-271

Tommy Schuster finished the day 19-of-32 for 232 yards. SIU got to Schuster seven times, the most he has been sacked in his career.

Bo Belquist was the top target for UND, with five grabs for 78 yards. Garett Maag was the next most popular receiver for the Hawks, finishing with four catches for 67 yards.

Tyler Hoosman picked up 31 yards on the ground on seven touches for two scores, while Isaiah Smith added three rushes for 20 yards.

Caden White led the UND defense with nine tackles, eight of them being solo. C.J. Siegel was the next most productive tackler with seven takedowns (five solo, two assisted).

For SIU, Nic Baker led the Salukis through the air, going 21-of-27 for 289 yards and four touchdowns. D'Ante' Cox was the leading receiver with seven grabs for 90 yards and a touchdown. Jacob Garrett found the end zone twice, finishing with five receptions for 78 yards.

Richie Haggerty caused problems in the backfield all day, leading the Salukis with two sacks and two QB hurries to go with three tackles. The SIU defense finished the day with seven sacks.

On its first drive, Southern Illinois drove down to the UND 8 and faced third and four. On the next play, Baker found Garrett for the eight-yard touchdown pass to take the early 7-0 lead. On the next Saluki possession, they marched down to the UND 16 but had to settle for a 34-yard field goal from Baumgarte to extend their lead to 10-0.

North Dakota began its first drive of the second quarter at its own 34 and worked its way down to the SIU 1. The drive was highlighted by a 21-yard pass to Maag. On the drive, Schuster picked up 19 yards on the ground on four rushes before the second and one play from the one, where Hoosman leaped into the end zone for the one-yard score.

Southern Illinois faced third and 9 from its own 33 on the following possession, but Baker found Cox in the open field for the 67-yard touchdown score to extend its lead to 17-7. North Dakota drove all the way down to the SIU 3 following a 42-yard reception by Belquist but ultimately had to settle for a Brady Stevens 32-yarder to trim the deficit down to 17-10. Before intermission, the Salukis responded, eating up three minutes and 44 seconds of possession, while picking up 75 yards, capped by an eight-yard touchdown reception by Cox.

After a missed Southern Illinois field goal early in the third quarter, North Dakota looked to have life. The Fighting Hawks made it down to the SIU 15 and faced fourth and five but were unable to convert. The next score would come with 23 seconds left in the third quarter when Baker connected with Garrett for a 25-yard score to extend the Saluki lead to 31-10.

UND opened the scoring with 11:27 left in the fourth quarter when Hoosman found the end zone on a four-yard rush to cap a 12-play, 75-yard drive and to cut the deficit to 31-17. SIU extended their lead to 34-17 after a 45-yard field goal make from Baumgarte with 7:29 left in the game.

NO. 24 SOUTHERN ILLINOIS

34



- · North Dakota is now 1-3 against Southern Illinois.
- \cdot For the first time in 15 games, UND did not have the lead or a chance to take the lead in the fourth quarter.
- · For the first time this season, the Fighting Hawks did not win the time of possession battle. SIU held the 30:05-29:55 edge in that category.
- · With his first punt of the game, Cade Peterson became the UND Division I record holder for most punts in a career, passing Brett Cameron (2009-12). Peterson now has 188 punts in his career.
- · Bo Belquist's 45-yard reception to set up the second quarter field goal is his longest catch of the season.
- · SIU held a 277-120 yard advantage in total offense at halftime.
- · Tommy Schuster was sacked seven times, the most of his career.
- \cdot The seven sacks by the Salukis are the most any Fighting Hawk quarterback has been sacked since Oct. 27, 2012, when Montana State brought down Braden Hanson eight times.
- The Salukis went 8-for-12 on third downs, converting the most third downs against the Hawks since NDSU went 9-of-14 on Sept. 7, 2019.
- · SIU did not punt in the entire game, while UND punted twice.
- \cdot The 38 rushing yards for UND is the least the team has had in a game since 2015 at North Dakota State.
- \cdot SIU finished with yard advantages through the air (310-233) and on the ground (148-38).
- · Neither team had a turnover in the game.



NO.7 MISSOURI STATE **31**

North Dakota Runs Past No. 7 Missouri State, 48-31

GRAND FORKS, N.D. – After going down 11 points late in the first half, North Dakota (3-2, 2-1 MVFC) ended the game on a 38-10 scoring run to defeat No. 7 Missouri State (2-3, 0-2 MVFC), 48-31, inside the Alerus Center on Saturday afternoon.

An interception led to an MSU touchdown with just over two minutes left before halftime to extend its lead to 21-10, but UND rattled off 24 straight points between that point and the early moments of the fourth quarter to claim a 34-21 lead heading into the final stanza. A Bears field goal in the first moments of the fourth quarter ended their scoring drought to trim the deficit to 34-24, but the Hawks responded five plays later with a 54-yard touchdown scamper from Isaiah Smith to extend the North Dakota lead back to 41-24.

The Hawks added another touchdown seven minutes later with an 18-yard touchdown pass from Tommy Schuster to Garett Maag to put the game out of reach for the Bears with just under five minutes to go. Missouri State would score with 1:43 left in the game but was unable to recover the ensuing onside kick and North Dakota ran out the final moments to secure the 48-31 win over Missouri State.

UND had a well-balanced attack, finishing with 515 yards of offense (248 on the ground and 267 through the air). Comparatively, MSU ended with 389 yards of offense with 271 yards passing and 118 yards rushing.

Schuster remained efficient, going 22-of-29 for 267 yards and two touchdowns, while allowing one interception. The Missouri State defense only got to Schuster once on the afternoon.

Bo Belquist was the top receiving target with seven grabs for 55 yards. Maag had the second 100-yard receiving game of his career, pulling down five receptions for 104 yards and two scores.

Tyler Hoosman was the top rusher, piling up 147 yards on 16 carries for a touchdown, while averaging 9.2 yards per carry. Isaiah Smith also saw time in the backfield and had eight rushes for 78 yards and a score, averaging 9.8 yards per rush. Smith also added four receptions for 57 yards.

Devon Krzanowski paced the Hawks on defense with six tackles (five solo, one assisted), to go with a sack and a quarterback hurry. Kadon Kauppinen was next in takedowns with six (three solo, three assisted) to go with a half a TFL. Twenty-four other players for UND accumulated at least one tackle.

After winning the toss and electing to receive, Missouri State marched down the field on its opening possession with an 11-yard touchdown strike from Jason Shelley to Naveon Mitchell to take the 7-0 lead early. On UND's opening drive, the Hawks made it all the way down to the MSU 32 but ended up having to settle for a Brady Stevens 42-yard field goal to trim the deficit to 7-3.

A missed field goal from the Bears at the end of the first quarter gave UND the ball to open the second stanza. North Dakota took advantage on its next drive, going 13 plays and 80-yards, concluding with a three-yard rush from Quincy Vaughn to put the Hawks up 10-7 with 8:30 left in the half. On Missouri State's next possession, it reclaimed the lead with a two-yard touchdown pass from Shelley to Kevon Latulas to go back in front 14-10. On the next offensive play for North Dakota, Schuster was intercepted by Von Young. Four plays later, the Bears pushed their lead to 21-10 with a Trae Thompson touchdown run from two yards out.

North Dakota battled back quickly, scoring two plays later off a 38-yard pass from Schuster to Maag to bring the tally to 21-17. The UND defense stood tall on the next drive and gave the Hawks the ball back at their own 28 with 1:24 left before intermission. The Hawks marched all the way down to the MSU 18 and connected on a 35-yarder from the leg of Brady Stevens to cut the deficit to a single point (21-20) at the break.

The Bears started the second half with great field position, beginning at the UND 26 after recovering its own pooch kick. Once again, the Hawks stood tall defensively and forced a 38-yard field goal for the Bears that landed wide right.

Four offensive plays later, the Hawks found the end zone on a 55-yard touchdown run from Hoosman to get the lead back at 26-20. UND attempted

NORTH DAKOTA 48



the two-point conversion, which was a pass to Donny Ventrelli, but it fell short of the goal line. Following another three-and-out for MSU, UND chewed up over seven minutes of clock and ended the drive with a one-yard QB sneak from Vaughn. This time, the two-point conversion was successful on a pass from Schuster to Belquist to put the Hawks up 34-21. At this point, it was a 24-0 scoring swing by UND.

- · The Fighting Hawks now hold a 3-2 lead in the series, having not lost inside the Alerus Center.
- \cdot UND has defeated MSU by double digits every time the game has been played inside the Alerus Center 2017 (W, 34-0), 2020-21 (W, 44-10) and 2022 (W, 48-31).
- · Missouri Valley teams are now 1-9 in the Alerus Center since the Fighting Hawks joined the league. Since 2016, MVFC teams are 1-11 inside the Alerus.
- The Fighting Hawks are now 9-1 at home against ranked teams since 2019.

 North Dakota has now either had the lead or a chance to take the lead in the
- Fourth quarter in 15 of its last 16 games.

 UND held a 36:05-23:55 advantage in time of possession. It has won the time of possession battle in every game this season but one.
- The Hawks went 1-for-2 on two-point conversion attempts and are 2-for-3 in two-point conversions this season.
- · It is North Dakota's first win over a top-10 team inside the Alerus Center since defeating No. 3 South Dakota State, 28-17, on Feb. 27, 2021.
- Missouri State led 21-10 late in the second quarter and would not score again until the first moments of the fourth quarter with a field goal to trim the deficit to 34-21. It was a 24-0 run for UND between those two periods.
- The interception thrown before halftime was UND's first turnover in three games, the first since an interception against Northern lowa on Sept. 10, 2022.
 It was Garett Maag's first 100-yard receiving game since March 13, 2021, when he hauled in four grabs for 151 yards vs. Western Illinois.
- Tyler Hoosman piled up a career-high 147 yards on the ground, good for his third 100-yard game as a Hawk.



NO. 22 NORTH DAKOTA **35**

No. 22 North Dakota Defeats Youngstown State, 35-30

YOUNGSTOWN, Ohio – In a back-and-forth game, it was No. 22 North Dakota squeaking out the 35-30 victory at Stambaugh Stadium on Saturday night. With the win, the Fighting Hawks move to 4-2 (3-1 MVFC), while the Penguins drop to 2-3 (0-2 MVFC).

Jayson Coley took down Mitch Davidson for a nine-yard sack on third-and-seven from the UND 29 with just over a minute left in the game. The sack brought up fourth-and-16 from the UND 38. On the next play, Davidson connected on a 10-yard pass to Bryce Oliver and was immediately tackled by C.J. Siegel. The turnover on downs allowed the Fighting Hawks to escape with the 35-30 victory.

In the back-and-forth contest, it looked like the Hawks had momentum after a blocked punt from Cole Davis led to a three-yard score to put UND up 35-24 with 8:38 remaining. On the following possession, Youngstown State responded with a four-yard touchdown scamper from Jaleel McLaughlin to cut the deficit to 35-30. The Penguins attempted the two-point conversion but excellent coverage from Edmund Ocansey broke up the pass in the end zone. YSU forced a three-and-out on the following possession, which allowed the Penguins to have the shot at the end.

In the game, Tommy Schuster went 20-of-31 passing for 292 yards. He finished with one touchdown, a long pass of 50-yards and was sacked twice. He also became UND's Division I record holder for career passing yards and now has 5,492 yards through the air in his career.

Bo Belquist was Schuster's favorite target, racking up 82 yards on five catches for an average of 16.4 yards per catch. Isaiah Smith finished with the most receiving yards, putting up 90 yards receiving on three grabs and a touchdown. Eight Hawks had at least one catch in the victory.

Tyler Hoosman was the leading rusher, putting down 51 yards on 14 attempts while scoring a touchdown. Smith finished with two rushes for 20 yards and a score to go with his receiving yardage.

Twenty-two UND players finished with at least one tackle, led by Kadon Kauppinen with nine (five solo, four assisted) and a TFL. Wyatt Pedigo was next with eight tackles (seven solo, one assisted). Coley and Ben McNaboe each had one sack, with Coley's sealing the win for the Fighting Hawks.

North Dakota finished with 385 yards on 57 plays, while Youngstown State piled up 458 yards on 66 plays. The Penguins had 178 yards rushing and 280 yards receiving. Comparatively, the Fighting Hawks finished with 93 yards on the ground and 292 yards through the air.

North Dakota led 14-3 after the first quarter. The Fighting Hawks opened with a 7-0 lead after their first drive, following chunk plays in the form of a 14-yard pass from Schuster to Caden Dennis and then a 26-yard completion to Garett Maag before Hoosman punched it in from two yards out. Youngstown State responded on its second offensive possession in the form of a 47-yard field goal to bring the tally to 7-3. Three offensive plays later for UND, the Hawks led 14-3, when Smith took a 32-yard screen pass to the end zone.

The Penguins trimmed the deficit to 14-6 in the first moments of the second quarter when McFadden made a 38-yard field goal. Midway through the quarter, YSU knotted the game up at 14-14 when Davidson found Max Tomczak for a 21-yard touchdown pass. The Penguins then went for a two-point conversion and it was successful on a pass to Oliver.

On the next possession for North Dakota, the Hawks went down to the YSU 16 and faced third-and-one. Quincy Vaughn lined up in the shotgun before going under center, faking a handoff to Maag before pitching the other way to Smith who went untouched into the end zone for the 16-yard score to give UND a 21-14 lead with 2:18 before intermission.

The Penguins went 10 plays and 70 yards over the next 2:05 and evened the score up at 21-21 with a 11-yard throw from Davidson to Oliver for the touchdown to knot the game up at intermission.

On YSU's first possession of the second half, it made it down to the UND 15 before facing fourth-and-seven after a Pedigo quarterback hurry forced an incomplete pass on third down. McFadden made the 32-yarder on the next play and gave the Penguins their first lead of the night at 24-21.

YOUNGSTOWN STATE

30



In the first drive of the fourth quarter, North Dakota ate up over five minutes of clock and picked up 76 yards. In the drive, Schuster become UND's Division I record holder for career passing yardage with a 21-yard pass completion to Maag. The Hawks worked their way down the field on that drive and ended it with a 14-yard scamper from Hoosman to put UND up 28-24 with just under 10 minutes left in the game.

- · North Dakota moves to 4-0 in the series over Youngstown State.
- The Fighting Hawks are now 2-2 on the road this season, making it the most road wins for UND since going 3-3 in 2018.
- \cdot With 292 yards passing, Tommy Schuster now has the most career passing yards in UND's Division I history (5,492 yards). He passed Keaton Studsrud (2014-17), who had 5,452 yards.
- · Schuster is now also 17 completions away from becoming UND's all-time record holder for career completions. He currently has 510 completions and is trailing only Todd Kovash (1987-90), who had 526 completions.
- · With his five receptions, Bo Belquist moved up to No. 5 on UND's Division I list for receptions in a career now with 111 and is now No. 7 in Division I career receiving yards list with 1,186.
- · For the second time this season, UND was edged out in time of possession, 30:38-29:22.
- \cdot UND held a 16:17-13:43 edge in time of possession at the break.
- Neither team turned the ball over in the game.
- · Cole Davis scored the first touchdown of his career off a blocked punt with a three-yard return. With the score, it became the first blocked punt returned for a touchdown since April 24, 2021, when Hayden Reynolds blocked Missouri State and scored in the 44-10 win.
- \cdot North Dakota has now either had the lead or a chance to take the lead in the fourth quarter in 16 of its last 17 games.
- · 10 of UND's last 14 games have been decided by one score. The Fighting Hawks have won five of the last six one-score games.



NO. 1 SOUTH DAKOTA STATE **49**

No. 20 UND Stumbles, 49-35, Against No. 1 SDSU

GRAND FORKS, N.D. – No. 20 North Dakota led 21-14 at halftime but was outscored 35-14 in the second half to allow No. 1 South Dakota State to leave the Alerus Center victorious, 49-35, on Saturday evening.

The Jackrabbits (7-1, 5-0 MVFC) scored four touchdowns between the 1:55 point in the second quarter and the 10:32 mark in the fourth quarter to jump out to a 42-21 lead after trailing at the break. The Fighting Hawks (4-3, 3-2 MVFC) would score two touchdowns in the final seven minutes and recovered an onside kick but it was not enough to overcome the deficit, as SDSU left the Alerus Center with the 49-35 win. With the Jackrabbit win, they become the second team in the Alerus Center to defeat the Fighting Hawks over the last 19-game stretch.

Tommy Schuster went 27-of-39 passing for 291 yards and a touchdown, while also throwing two interceptions. With his 27 completions, Schuster has now thrown more completions in his career than any other UND quarterback in program history, connecting with his receivers 538 times. He broke the record on a four-yard pass to Tyler Hoosman midway through the third quarter.

Bo Belquist was the top target with six receptions for 82 yards and a touchdown. Jack Wright and Hoosman were the next most productive receivers with four grabs each for 44 and 42 yards, respectfully. Hoosman was also the top rusher with 15 carries for 44 yards and a score.

Kadon Kauppinen was the leading tackler for UND, recording seven tackles. Wyatt Pedigo was next with six tackles and a six-yard sack. Ted Mullin and Ben McNaboe also had one tackle-for-loss each.

North Dakota outgained South Dakota State in total offensive yardage, 365-308. The Hawks had 291 yards through the air and 74 yards on the ground, while the Jackrabbits accumulated 213 yards passing and 95 yards rushing. SDSU forced three UND turnovers, while North Dakota was not able to get any takeaways.

The Fighting Hawks started the game with momentum, jumping out to a 14-0 lead midway through the first quarter. UND started with the ball on the opening possession and had chunk plays to start the drive, opening with a 31-yard pass to Jaden Norby and then a 21-yard pass to Hoosman. The first drive was capped by a 10-yard pass from Schuster to Belquist to put the Hawks up 7-0 early.

Following a SDSU three-and-out, UND was in scoring distance quickly with Belquist receiving the punt at the UND 28 and returning it 61 yards to the SDSU 11. Four plays later, the Hawks went up 14-0 with a Quincy Vaughn one-yard leap over the pile for the score.

NoDak would get the ball back 1:38 later after forcing another Jackrabbit punt, but three plays later disaster struck when Schuster was intercepted by DyShawn Gales who returned it 31-yards for South Dakota State's first score of the game.

A Pedigo sack early in the next drive shut down the ensuing SDSU possession and UND would find the end zone again, 12 plays and 93-yards later. The Fighting Hawks went up 21-7 with a Hoosman two-yard rush.

The opening half closed with Mark Gronowski finding Tucker Kraft for a 32-yard touchdown pass to trim the deficit to 21-14 with 1:55 left. North Dakota would march down the field to the SDSU 25 before Malik Lofton picked off the Hawks in the end zone. Even with the turnover, UND headed into the locker room with a 21-14 edge on the scoreboard.

In the first 19:34 of the second half, the Jack scored four touchdowns and forced a Fighting Hawk fumble to take a commanding 42-21 lead. North Dakota would find its first points of the second half with 6:44 left in the game, when Schuster scampered for a nine-yard touchdown to cut the deficit to 42-28.

Twenty-six seconds later, the Jackrabbits increased their lead to 49-28 with an Amar Johnson one-yard score.

The final points of the game came when Jason Coley blocked an SDSU punt with 1:10 left. Marcus Vaughn-Jones recovered the blocked punt at the SDSU 11 and ran it in for the score.

NO. 20 NORTH DAKOTA 35



- \cdot North Dakota has now only lost two of the last 19 games in the Alerus Center, with the only other game along that stretch being North Dakota State last season.
- \cdot UND is now 47-36-5 in the series against SDSU.
- \cdot Tommy Schuster became the all-time career completions record holder at UND, completing 538 passes in his career. He passed Todd Kovash (1987-90) who had 526 completions.
- \cdot Schuster is now No. 2 in UND's Division I history for career touchdowns thrown with 33. He is four TD passes away from breaking the record of 36 touchdown passes, held by Keaton Studsrud (2014-17).
- · With the blocked punt by Jayson Coley and 11-yard touchdown return by Marcus Vaughn-Jones, North Dakota has now blocked two punts and returned them for touchdowns on the season. The first came two weeks ago when Cole Davis blocked Youngstown State and returned it for a score.
- \cdot The 49 points are the most the Fighting Hawks have allowed in the Alerus Center since a 49-21 loss to Montana State on Sept. 23, 2017.
- \cdot The three turnovers are the most UND has had in a game since Oct. 30, 2021 (at Missouri State, L 32-28).
- $\cdot It is the first time a team has forced Schuster to throw two interceptions since Sept. 10, 2021 (at Utah State, L 48-24).$
- · North Dakota has not forced a turnover in the last four games.
- \cdot UND has won the time of possession battle in every game but two this season, holding a 36:20-23:40 advantage in this one.



ABILENE CHRISTIAN **31**

NO. 23 NORTH DAKOTA **34**

Fighting Hawks Hold Off Wildcats, 34-31

GRAND FORKS, N.D. – In a game where neither team led by more than 10 points, No. 23 North Dakota (5-3) defeated Abilene Christian (5-3), 34-31, in nonconference play inside the Alerus Center on Saturday evening.

The Fighting Hawks saw their lead trimmed to 34-31 with 7:48 left to play following a one-yard touchdown run from the Wildcats. The North Dakota offensive line played a large role in the final drive, allowing the Fighting Hawks to pick up first downs twice on third-and-short with quarterback sneaks from Quincy Yaughn. UND made a statement with its final drive, gaining 49 yards on the ground, chewing up 7:48 of clock and picking up four first downs to earn the victory.

Tyler Hoosman was involved in five rushing plays on the final drive, gaining 30 yards in that drive alone. In the game, he finished as the top rusher, piling up 112 yards on 20 carries to go with two scores. It was his fourth 100-yard rushing game of his career.

In the passing game, Tommy Schuster went 23-for-32 for 292 yards and two touchdowns. His top receiver was Bo Belquist, who hauled in seven grabs for 100 yards and a touchdown.

Jack Wright and Caden Dennis were the next most productive UND receivers, each finishing with two grabs for 53 and 40 yards, respectfully.

Wyatt Pedigo led UND defensively with eight tackles. Devon Krzanowski was next in tackles with five (four of them being solo) to go with a sack.

Kadon Kauppinen and Malachi Buckner both picked off the Wildcats once. Buckner returned his interception for 16 yards, giving UND the ball deep in ACU territory, which eventually led to a touchdown to put the Fighting Hawks up 34-24 early in the fourth quarter.

In the game, North Dakota finished with 463 yards of offense, compared to Abilene Christian gaining 361 offensive yards. UND picked up 292 yards through the air and 171 yards on the ground, while ACU earned 239 yards passing and 122 yards rushing. The Fighting Hawk defense played a large role in the victory, helping North Dakota finish the game +2.0 in turnovers with two interceptions.

The Wildcats struck first in the opening quarter, going seven plays and 65 yards, capped by a five-yard touchdown pass from Maverick McIvor to Kobe Clark. The next possession for North Dakota, it made it down to the ACU 3 before having to settle for a 20-yard field goal from the leg of Brady Stevens to trim the deficit to 7-3.

The Fighting Hawks claimed the 10-7 lead in the opening minutes of the second quarter, going seven plays and 72 yards before Schuster found Belquist for the four-yard touchdown pass.

Neither team would score again until 3:46 left before halftime when Abilene Christian responded with an 11-yard touchdown pass from McIvor to Tristan Golightly to go up 14-10.

North Dakota went to work from its own 25 right away on the next possession, picking up three consecutive first downs with a 15-yard completion to Marcus Preston, a 12-yard grab by Garett Maag and then a 13-yard rush from Red Wilson to get the ball down to the ACU 48. Later in the drive the Hawks made it to the Wildcat 15 yard-line with a 20-yard pass from Schuster to Isaiah Smith. The drive was capped with Schuster finding Maag open in the back of the end zone for the four-yard touchdown reception to put UND back up 17-14.

The Fighting Hawk defense forced a three-and-out to give the offense the ball back at its own 47 with 13 seconds left. Schuster was poised and found Jack Wright for the 34-yard completion to get the ball down to the ACU 19 with seven seconds left on the clock. Stevens connected on a 34-yarder on the next play to put UND up 20-14 at the break.

The early moments of the second half started with a Cade Peterson 50-yard punt that pinned the Wildcats at their own one. ACU earned 87 yards over the next 11 plays and made a 30-yard field goal to get within three at 20-17 with 5:40 left in the third quarter.

On the following NoDak possession, the Fighting Hawks picked up chunk plays with a 19-yard pass to Wright and a 20-yard rush by Hoosman to get the ball down to the ACU 46. A few plays later, Schuster found Dennis for a 31-yard gain to give the Hawks first and goal from the ACU 2. On the next play, Hoosman drove over the pile for the two-yard score to allow UND to go up 27-17.

Abilene Christian responded quickly, starting at the UND 4 after a 91-yard kick return from Davion Johnson. Following two penalties later in the drive, ACU had third and goal from the UND 12 before converting for a touchdown on a pass from McIvor to Blayne Taylor to get back within three at 27-24 with 1:13 left in the third quarter.

North Dakota punted in its next possession and ACU had the ball at its own 8. On second down, the Wildcats decided to go deep on a pass play that was intercepted by Buckner and returned 16 yards all the way down to the ACU 11. Four plays later, the Fighting Hawks would go up 34-24 with a five-yard touchdown scamper from Hoosman.



On the next ACU possession, Abilene Christian started at its own 43 and went five plays and 57 yards, capped by a Royvaughn Banks Jr. touchdown to cut the lead to 34-31 with 7:48 left in the game. ACU's touchdown drive took just under two minutes.

- · North Dakota is now 1-0 all-time vs. Abilene Christian.
- · UND is now 11-6 in its history vs. the WAC.
- · Tommy Schuster is now two touchdown passes away from throwing more touchdown passes than anyone else in UND's Division I history. He has thrown for 35 touchdowns in his career, trailing only Keaton Studsrud (2014-17), who had 36 touchdown passes.
- · Schuster is also now 138 passing yards away from becoming the all-time career passing yards leader at UND. The current record is held by Todd Kovash (1987-90) with 6,234 yards. Schuster has thrown for 6,097 yards.
- Schuster has now accounted for at least one touchdown in 17 of the last 19 games. Tyler Hoosman had 112 yards rushing, good for his fourth 100-yard game of his career.
- · Bo Belquist had 100 yards receiving, good for his second 100-yard receiving game of his career.
- · It marks the second time this season UND had a running back and receiver go over 100-yards in the same game. The last was the 48-31 win vs. Missouri State, when Garett Maag had 104 yards receiving and Hoosman piled up 147 yards rushing.
- · Belquist now has 1,368 receiving yards in his career, moving him up to No. 5 on UND's Division I receiving yards list.
- · With his two rushing touchdowns, Hoosman now moves up to No. 5 on UND's Division I list for single-season touchdowns, tying himself with Brady Olivera with 10.
- · North Dakota recorded two interceptions, finishing the game +2.0 in turnovers. It marked the first time the Fighting Hawks turned a team over since Sept. 17, 2022 (W, 27-24 at Northern Arizona).
- · Kadon Kauppinen recorded the first interception of his career, picking off the Wildcats in the second guarter.



NO. 21 NORTH DAKOTA **42**

No. 21 North Dakota Routs Indiana State, 42-7

TERRE HAUTE, Ind. – No. 21 North Dakota (6-3, 4-2 MVFC) defeated Indiana State (1-8, 0-6 MVFC), 42-7, at Memorial Stadium on Saturday afternoon.

The game was knotted up at 7-7 early in the second quarter before a pair of Sycamore turnovers led to Fighting Hawk touchdowns to put UND up by two scores (21-7) at the break. UND finished the game with 35 unanswered points.

Tommy Schuster paced the offense through the air, going 16-of-19 for 162 yards and two touchdowns. The two touchdowns thrown gave Schuster the UND Division I record for touchdown passes (37), while the 162 yards passing gives him 6,259 yards through the air to make him the all-time career passing yards leader at UND.

Garett Maag was the top receiver with five grabs for 71 yards and a score. Red Wilson was next with three catches for 29 yards. Isaiah Smith helped Schuster break the UND Division I touchdown record with a 16-yard touchdown reception in the third quarter.

Tyler Hoosman had 15 carries for a team-high 81 yards rushing and two touchdowns. Wilson added seven carries for 77 yards, scoring the first touchdown of his UND career on a 45-yard scamper. Smith also had seven rushes for 48 yards and a touchdown.

Twenty-one Fighting Hawks recorded at least one tackle in the game, led by Kason Kelley and Devon Krzanowski with six tackles apiece. Krzanowski, Jaelen Johnson and Dylan Boecker each recorded one sack.

The UND defense forced two turnovers, which helped give UND a 21-7 lead before halftime. Aaron Cooper forced a fumble that was recovered by Malachi Buckner and led to a Hoosman touchdown on the next play. C.J. Siegel picked off the Sycamores on the next possession, which led to Hoosman's second touchdown of the day eight plays later.

North Dakota piled up 391 yards of offense with 229 yards rushing and 162 yards passing. Comparatively, Indiana State had 265 yards of offense with 139 yards through the air and 126 yards on the ground. The Fighting Hawks played a clean game with no turnovers, while forcing two Sycamore turnovers.

In the opening quarter, North Dakota took over at its own 26 after an Indiana State three-and-out. NoDak went 74 yards over the next 4:10 to take the early 7-0 lead with 9:05 left in the quarter. The drive was capped with a 25-yard touchdown pass from Schuster to Maag. In the drive, UND went 24 yards on the ground and 50 yards through the air.

Indiana State evened the game up at 7-7 in the early moments of the second quarter. On the possession, backup QB Gavin Screws went 6-for-6 on the final six passes of the drive. The ISU drive was highlighted by a one-handed 21-yard catch from Harry Van Dyne that went to review and was upheld. Justin Dinka knotted the game up four plays later on a two-yard touchdown rush.

Later in the quarter, North Dakota punted and Jack Wright downed the Sycamores at their own one-yard line. Two plays later, Aaron Cooper forced an ISU fumble that was recovered by Malachi Buckner. On the next play, Hoosman scampered in for the six-yard touchdown to put the Fighting Hawks up 14-7 with 8:29 left before intermission.

Midway through the quarter, Siegel picked off Screws and returned it 29 yards. Eight plays later, Hoosman extended North Dakota's lead to 21-7, running it in from two yards out to put UND up 21-7 with 2:03 before intermission. Sacks from Krzanowski and Jaelen Johnson on the next Indiana State possession allowed the Hawks to hold the 21-7 lead at intermission.

INDIANA STATE

7



Six plays into the second half, the Fighting Hawks went up 28-7 following a 45-yard touchdown scamper from Wilson. For Wilson, it was both the longest run of his UND career and his first touchdown in a North Dakota uniform.

The Hawks would extend their lead to 35-7 nine minutes later when Schuster foundSmithfora16-yardtouchdownpasson4th&4.Smithwouldscoreagainwith 9:33 left in the game on a seven-yard touchdown rush to extend the lead to 42-7.

- \cdot North Dakota is now 1-0 all-time vs. Indiana State
- •The 42 points are the most the Fighting Hawks have scored on the road since a 51-6 victory at Winona State in 2005.
- · With 162 yards passing, Tommy Schuster now holds the all-time record in career passing yards for UND with 6,259 yards in his career. He passed Todd Kovash (1987-90) for the record, who had 6,234 yards.
- · After a 16-yard touchdown pass to Isaiah Smith in the third quarter, Schuster broke the Division I record for touchdown passes with 37. He passed Keaton Studsrud (2014-17), who threw 36 touchdowns in his career.
- · Tyler Hoosman has now scored a touchdown in every game this season except one. Hoosman has now scored in six consecutive games.
- \cdot Hoosman is now tied with Keaton Studsrud (2014-17) on the UND Division I career touchdowns list at No. 8 with 12 TD's.
- · Red Wilson scored the first touchdown of his North Dakota career on a 45-yard touchdown run in the third quarter.
- · Both Luke Skokna and Creighton Mitchell received their first action on the season for UND and had rushes in the fourth quarter.
- \cdot This is the second game in a row where the Fighting Hawks finished +2.0 in turnover margin.



south DAKOTA **19**

Special Teams Come Up Big, No. 19 Hawks Down Coyotes, 28-19

GRAND FORKS, N.D. – North Dakota (7-3, 5-2 MVFC) defeated South Dakota (3-7, 2-5 MVFC), 28-19, inside the Alerus Center on Saturday afternoon. In the game, Malachi McNeal came up with a blocked punt right before intermission that gave UND momentum and led to a 14-3 lead on the scoreboard at the break.

The Coyotes picked off the Hawks with just over two minutes to go before intermission and looked to be in control with a 13-7 lead. Four plays later, USD went to punt from their own 22 yard-line when Malachi McNeal broke through the line and blocked the punt and Nate DeMontagnac recovered it at the USD 2. One play later, Bo Belquist caught a two-yard touchdown pass from Tommy Schuster to put the Hawks up 14-7 going into halftime.

In the third quarter, North Dakota would go up 21-13 on the first drive coming out of intermission, scoring on a three-yard pass from Schuster to Belquist for the second time of the afternoon. The Hawks would extend their lead to 28-13 on an 11-yard screen pass from Schuster to Isaiah Smith with 1:50 left in the third quarter.

The Coyotes managed to trim the lead down to 28-19 less than three minutes into the final stanza, scoring on a five-yard pass from Aidan Bouman to Carter Bell. On the extra point, C.J. Siegel rushed in and blocked the kick to keep it a two-score game at 28-19 with 12:37 remaining in the game. In the fourth quarter, North Dakota took control of the game, picking up three first downs in the quarter and eating up 9:59 minutes of possession.

Back-to-back sacks from Aaron Cooper and Ben McNaboe in the final moments would seal the deal and allow North Dakota to win 28-19.

UND racked up 351 yards of offense in the game, picking up 223 yards through the air and 128 yards on the ground. USD finished with 248 yards offensively, passing for 151 yards and rushing for 97 yards. The Fighting Hawks held the ball for over 36 minutes (36:30) in the contest.

Schuster went 24-for-28 passing for 223 yards and three touchdowns. He gave up one interception and was not sacked in the game.

Belquist hauled in a game-high seven receptions for 92 yards and a pair of touchdowns. Red Wilson was the next most popular receiver for UND, piling up 55 yards on five receptions.

Isaiah Smith had the other receiving touchdown, scoring on the 11-yard screen play in the third quarter.

Tyler Hoosman led the Hawks on the ground with 100 yards on 23 touches. Smith added 21 yards on four carries.

Wyatt Pedigo paced the defense with nine tackles, seven of them being solo. Devon Krzanowski was second in takedowns for UND with eight tackles. Jayson Coley finished with five tackles.

McNaboe and Cooper had all the sacks for UND, with McNaboe getting two sacks for 22 yards and Cooper adding a sack for 11 yards.

Prior to the blocked punt before intermission, South Dakota held a 13-7 edge on the scoreboard. The first touchdown for the Yotes came with 9:51 left in the first quarter, when Bouman found Bell for a four-yard score. The ensuing extra point landed wide left.

NO. 19 NORTH DAKOTA **28**



North Dakota got on the board late in the first half, when Quincy Vaughn punched in a two-yard QB sneak to give the Hawks a 7-6 lead at the end of the first quarter.

Bowman tossed his second touchdown pass with 10:33 left before intermission, finding Wesley Eliodor for the 16-yard completion. The Coyotes led 13-7 at that point and would not lead again after the Fighting Hawks went up 14-13 at intermission following the blocked punt.

- · North Dakota is now 63-31-5 all-time in the series vs. South Dakota.
- \cdot The Fighting Hawks have now won 15 straight in the series over the Coyotes in Grand Forks.
- \cdot UND has now blocked four punts this season, a mark which ranks No. 3 nationally.
- \cdot Tyler Hoosman piled up 100 yards rushing, good for his fifth 100-yard game of his career. He now has 810 yards rushing as a Fighting Hawk, moving him up to No. 9 on the UND Division I record book.
- \cdot With two touchdown grabs, Bo Belquist now comes in at No. 4 on UND's Division I list for career touchdowns with 14.
- \cdot UND has either had the lead or a chance to take the lead in the fourth quarter in 19 of its last 21 games.
- · NoDak has won the time of possession battle in eight games this season and won the T.O.P. possession against South Dakota, holding the ball for 36:30 minutes of clock.



GAME 11

NO. 16 NORTH DAKOTA **21**

No. 16/23 Hawks Fall at No. 4 Bison, 42-21

FARGO, N.D. – No. 16/23 North Dakota fell 42-21 at No. 4 North Dakota State on Saturday late afternoon. The Fighting Hawks were within two scores at the break at 28-14, but the 14-0 lead for the Bison at the end of the first quarter proved to be too big of a deficit to climb out of.

Cam Miller led NDSU (9-2, 7-1 MVFC) with five rushing touchdowns, while piling up 93 yards on 16 carries. He was also 8-for-12 passing for 159 yards. NDSU finished with 522 total yards of offense, with 363 yards on the ground and 159 through the air.

Tommy Schuster went 11-for-19 for UND (7-4, 5-3 MVFC), putting down 153 yards passing and two touchdowns. NDSU got to the elusive QB twice on the afternoon.

Bo Belquist was Schuster's top target with four receptions for 102 yards. Garett Maag was next with three grabs for 25 yards and a score.

Tyler Hoosman paced UND on the ground with 75 yards on 13 touches. Isaiah Smith also had 53 yards on four carries.

Devon Krzanowski led the defense with nine tackles, five of them being solo. Kason Kelley also added seven tackles. Krzanowski, Kelley and Aaron Cooper each recorded one tackle-for-loss.

North Dakota had 318 yards of offense, passing for 153 of them and rushing for the other 165.

North Dakota State led 14-0 after the first quarter. The Bison scored on their second play of the game, when TaMerik Williams ran it in from 51-yards out. On its next possession, NDSU was pinned at their own three following a UND punt but found the end zone for the second time of the afternoon when Cam Miller scored on a four-yard scamper, capping the 8-play, 97 yard drive.

The Bisons would get the ball back following a Hawk fumble on the following possession late in the first quarter. Seven plays later, Miller scored his second rushing touchdown of the afternoon from seven yards out.

Less than three minutes into the second quarter, Schuster would connect with Belquist for a 63-yard pass to give UND first and goal at the two. Two plays later, Quincy Vaughn scored on a one-yard rush to bring the tally to 21-7.

North Dakota State would score 13 plays later, with the 92-yard drive capped by a three-yard touchdown rush from Miller. On its next drive, North Dakota would face fourth and one late in the half and picked up the first down on a Vaughn rush. Moments later, UND would make it 28-14 with six seconds left in the half when Schuster found Maag for an 18-yard touchdown pass.

The Fighting Hawks looked to have momentum coming out of intermission, forcing a fumble after a 57-yard kick return, but the Bisons were ruled down after review. On the next play, Kobe Johnson would rush 44 yards down to the UND 1. Three plays later, Miller added another touchdown run, this time from five yards out to bring the score to 35-14.

NO. 4 NORTH DAKOTA STATE

42



North Dakota responded with a 72-yard drive, capped by Vaughn jumping over the pile on fourth and one to cut the deficit to 35-21 with 7:41 left in the third quarter. North Dakota State would next score with 1:22 left in the quarter to make it 42-21 after a 30-yard Miller rushing touchdown. Neither team would score in the final 15 minutes.

Postgame Notes

- · North Dakota is now 62-50-3 all-time in the series against North Dakota State.
- In the first half, the Bisons had 303 yards of offense with 170 on the ground and 133 through the air. The Fighting Hawks had 207 total offensive yards in the opening 30 minutes, rushing for 67 yards and passing for 140.
- Cam Miller for NDSU had a career-high five rushing touchdowns. It marks the first time the UND defense has given up five rushing touchdowns since Sept. 28, 2019 a 35-20 loss at Eastern Washington.
- · North Dakota had the lone turnover of the game.
- \cdot NDSU won the time of possession battle by a 35:25 to 24:35, margin. It is only the third time this season that North Dakota did not win the time of possession battle.
- \cdot Bo Belquist had 102 yards receiving, good for the third 100-yard game of his career.



GAME 12

NO. 20 NORTH DAKOTA **31**

No. 9/10 Weber State Holds on to Defeat No. 20/24 North Dakota, 38-31

OGDEN, Utah – No. 20/24 North Dakota fell 38-31 to No. 9/10 Weber State in the opening round of the FCS Playoffs on Saturday afternoon. Despite trailing 24-0 late in the first half, the Fighting Hawks clawed their way back within seven late but were not able to overcome the early deficit.

UND trailed 31-14 at intermission and opened the second half with a 60-yard kickoff return from Red Wilson. The Fighting Hawks marched all the way down to the WSU 6 before settling for a 23-yard field goal from the leg of Brady Stevens to trim the deficit to 31-17 early in the third quarter.

Weber State responded less than four minutes later, when Josh Davis scored his second rushing touchdown of the afternoon, this time from two yards out. North Dakota responded with an 80-yard touchdown drive, capped by a Schuster seven-yard pass to Adam Zavalney to make it 38-24 in the early moments of the final stanza.

On its next possession, North Dakota would go 11 plays and 74 yards over 3:19, finishing the drive with a four-yard touchdown pass from Schuster to Jack Wright to cut the deficit to 38-31 with 3:04 remaining.

North Dakota's defense held tough and gsetot the offense the ball back at their own 16 yard-line with 1:49 left in the game for a chance to tie it. Tommy Schuster connected with Garett Maag for a 13-yard completion on the first play of the drive to get the ball to the UND 29. A sack on the following play and three straight incompletions allowed Weber State to escape with the 38-31 victory.

Schuster finished the game 23-for-43 for 183 yards and three touchdowns. He was only sacked once in the contest.

Tyler Hoosman put an exclamation mark on his UND career, rushing 14 times for 138 yards, including a 72-yard scamper that led to a touchdown before halftime. With the 138 yards on the afternoon, Hoosman went over 1,000 yards rushing this season and finished with 1,023 yards on the ground as a Fighting Hawk.

Maag was Schuster's favorite target, hauling in five grabs for 63 yards. Zavalney was next with three catches for 26 yards, including the late touchdown grab.

Sixteen different Hawks had at least one tackle, led by Kason Kelley with 15 takedowns and a sack. Devon Krzanowski was the next most productive Fighting Hawk defensively with 11 tackles.

In the game, North Dakota had 338 yards of offense, with 204 on the ground and 184 through the air. Comparatively, Weber State finished with 440 yards total, rushing for 330 of them and passing for the other 110.

Weber State held a 7-0 edge on the scoreboard at the end of the first quarter. The Wildcats scored on their second possession, which started at their own six yard-line. WSU went nine plays and 94 yards over the next 4:11, scoring on a two-yard scamper from running back Dontae McMillan to lead 7-0 with 5:01 left in the quarter. The touchdown was set up by a 46-yard pass from Bronson Barron to Jon Christensen.

On the first play of the second quarter, Kyle Thompson increased Weber State's lead to 10-0 with a 40-yard field goal. The Wildcats would push their lead to 24-0 with 4:50 left before halftime, scoring on a 30-yard run from Josh Davis and later finding the end zone again this time with a 39-yard rush from Damon Bankston.

North Dakota found the end zone for the first time of the afternoon with 3:52 left in the half, when a Schuster pass was ruled a fumble and Isaiah Smith picked it up and sprinted 63-yards for the touchdown to trim the deficit to 24-7.

NO. 9 WEBER STATE



The Fighting Hawks held the Wildcats to fourth down with less than a minute to go before intermission, but on fourth down, Barron connected with Hayden Meacham for the 25-yard score to bring the tally to 31-7. Hoosman jumpstarted the next UND drive, finding a hole and scampering 72-yards down to the WSU 5. On the next play, NoDak scored on a five-yard pass from Schuster to Jaden Norby and the Hawks went into the break trailing 31-14.

Postgame Notes

- · North Dakota is now 21-16 in its postseason history, including a 1-4 mark in its Division I history.
- \cdot NoDak has appeared in 16 first round postseason games and are now 8-8 in those contests.
- · In the opening half, Weber State had 322 yards of offense with 239 on the ground and 83 through the air. North Dakota mustered 198 yards of offense, rushing for 161 of them and passing for 37.
- The Wildcats won the time of possession battle in the first half by an 18:00-12:00 margin.
- · Weber State finished with a 31:07 to 28:53 edge in time of possession.
- · Tyler Hoosman had 138 yards rushing, putting him over 1,000 yards rushing on the season with a total of 1,023 yards.
- · UND won the fourth quarter by a 14-0 margin and the second half by a 17-7 score
- · Weber State finished with a 440-388 advantage in total offensive yardage.
- ·The Fighting Hawks are now 1-5 all-time against the Wildcats.







REGULAR SEASON RECORDS (ALL YEARS)

		AN SEASON NECONDS (ALL TEA			
CAREER RUSHING ATTEMPTS		REER PASSES ATTEMPTED		REER RECEIVING YARDS	
1. Phillip Moore (1995-98) 1,060	1.	Todd Kovash (1987-90)	1.	Greg Hardin (2010-13)	
2. Shannon Burnell (1990-93)	2.	Tommy Schuster (2019-pres.)	2.	Weston Dressler (2004-07)	
3. Bill Deutsch (1973-76)	3. 4.	Kurt Otto (1985-87)	3.	Noah Wanzek (2016-19)	
3	4. 5.	Jay Gustafson (1971-73)	4. 5.	Ron Gustafson (1971-74)	
	5. 6.	Nate Ketteringham (2018-19)	5. 6.	Brady Trenbeath (2006-08)	
6. Jed Perkerewicz (1998-2001)	7.	Kelby Klosterman (1999-2002)	o. 7.	Jesse Smith (1999-2002)	
8. Dale Kasowski (1972-75)	8.	Kevin Klancher (1994-97)585	7. 8.	Dan Graf (1997-2001)	
9. Omar Mickens (1987-90)	9.	Corey Colehour (1964-66)	9.	Tracy Martin (1984-86)	
10. Mark Bellmore (1969-72)	10.	John Bowenkamp (2001-04)		Tim Gelinske (1989-92)	
10. Mark Bellinoic (1909 72)		, , , , , , , , , , , , , , , , , , ,	10.	Tim Gemiske (1969-92)	1,010
CAREER RUSHING YARDS	CAI	REER PASSES COMPLETED	CAI	REER TOUCHDOWN RECEPTIONS	
1. Phillip Moore (1995-98) 5,467	1.	Tommy Schuster (2019-pres.) 582	1.	Weston Dressler (2004-07)	
2. Shannon Burnell (1990-93) 4,218	2.	Todd Kovash (1987-90)	2.	Greg Hardin (2010-13)	
3. John Santiago (2015-18) 3,663	3.	Kurt Otto (1985-87)	3.	Dan Graf (1997-2001)	
4. Bill Deutsch (1973-76)	4.	Keaton Studsrud (2014-17)	4.	Tracy Martin (1984-86)	
5. Brady Oliveira (2015-18)	5.	Danny Freund (2005-08)		Jeff McElroy (1994-95)	
6. Milson Jones (1979-81)	6. 7	Nate Ketteringham (2018-19)	6.	Ron Gustafson (1971-74)	
7. Dale Kasowski (1972-75) 2,383	7. 8.	John Bowenkamp (2001-04)	_	Noah Wanzek (2016-19)	
8. Jed Perkerewicz (1998-2001) 2,373	o. 9.	Kevin Klancher (1994-97)	8.	Mike Juhasz (1996-99)	
9. Mike Deutsch (1970-72)	10.		9.	Brady Trenbeath (2006-08)	
10. Josh Murray (2007-10) 2,307	10.	Jay Gustaisoii (1971-73)		Tim Gelinske (1989-92)	15
	CAI	REER PASSING YARDS	CAI	REER TOTAL TOUCHDOWNS SCORED	
	1.	Todd Kovash (1987-90) 6,234	1.	Phillip Moore (1995-98)	51
	2.	Tommy Schuster (2019-pres.)6,196	2.	Weston Dressler (2004-07)	
	3.	Keaton Studsrud (2014-17) 5,211	3.	Shannon Burnell (1990-93)	
	4.	Danny Freund (2005-08) 4,952	4.	Dale Kasowski (1972-75	
	5.	Kurt Otto (1985-87) 4,874		Mike Deutsch (1970-72)	
	6.	Jay Gustafson (1971-73) 4,654	6.	Greg Hardin (2010-13)	
F	7.	Kelby Klosterman (1999-2002) 4,531	7.	John Santiago (2015-18)	32
1600	8.	Corey Colehour (1964-66) 4,520	8.	Ron Gustafson (1971-74)	
	9.	Kevin Klancher (1994-97) 4,440	9.	Willis Jacox (1983-86)	
	10.	Nate Ketteringham (2018-19) 4,188	10.	Ryan Chappell (2006-07)	
	CAI	DEED TOUGUDOWN DAGGEG		Tracy Martin (1984-86)	
STATE OF TAXABLE PARTY.		REER TOUCHDOWN PASSES Kevin Klancher (1994-97)		Mark Bellmore (1969-72)	25
	1. 2.	Danny Freund (2005-08)			
	۷.	Kelby Klosterman (1999-02)		REER TOTAL POINTS SCORED	
	4.	Chris Belmore (2003-06)	1.	Jeff Glas (2002-05)	
		Todd Kovash (1987-90)	2.	Cameron Peterka (1998-2001)	
	6.	Jay Gustafson (1971-73)	3.	Phillip Moore (1995-98)	
	7.	Tommy Schuster (2019-pres.)39	4. 5.	Brandon Hellevang (2006-09) Zeb Miller (2010-13)	
The second secon	8.	Corey Colehour (1964-66)	5. 6.	Pat Beaty (1985-88)	
STATE OF THE PARTY	9.	Keaton Studsrud (2014-17)	7	Weston Dressler (2004-07)	
	10.	Nate Ketteringham (2018-19)	8.	Shannon Burnell (1990-93)	
			9.	Dale Kasowski (1972-75)	
		REER COMPLETION PCT.	10.		
		n. 100 attempts and .500 pct.)		, ,	
	1. 2.	Danny Freund (2005-08)	CAI	REER ALL-PURPOSE YARDS	
	3.	Braden Hanson (2012)68.2	1.	Weston Dressler (2004-07)	
Phillip Moore (1995-98) is UND's regular season	4.	Tommy Schuster (2019-pres.)66.9	2.	John Santiago (2015-18)	
career leader in rushing attempts (1,060), rushing	5.	John Bowenkamp (2001-04) 62.5	3.	Phillip Moore (1995-98)	
yards (5,467), rushing touchdowns (50), and total	6.	Chris Belmore (2003-06) 61.8	4.	Greg Hardin (2010-13)	
touchdowns scored (51). He also holds single-season	7.	Nate Ketteringham (2018-19)60.1	5.	Shannon Burnell (1990-93)	
records in rushing attempts (315) and rushing yards	8.	Jake Landry (2007-10) 59.6	6.	Bill Deutsch (1973-76)	
(1,771).	9.	Tony Stein (1996-99)	7.	Tracy Martin (1984-86)	
CAREER RUSHING TOUCHDOWNS	10.	Joe Mollberg (2013-16)	8. 9.	Mike Deutsch (1970-72)	
1. Phillip Moore (1995-98) 50				Dale Kasowski (1972-75)	
2. Dale Kasowski (1972-75)		REER RECEPTIONS Group Hardin (2010-12)		/ / / / / / / / / / / / / / / /	2,333
3. Shannon Burnell (1990-93)	1.	Greg Hardin (2010-12)	All r	records date back to 1954 unless noted.	
4. Mike Deutsch (1970-72)	2. 3.	Weston Dressler (2004-07)			
5. John Santiago (2015-18.)	3. 4.	Brady Trenbeath (2006-08)			
6. Jed Perkerewicz (1998-2001)	4. 5.	Garett Maag (2018-22)			
7. Ryan Chappell (2006-07)	5. 6.	Dan Graf (1997-2001)			
8. Bill Deutsch (1973-76)	7.	Ron Gustafson (1971-74)			
Brady Oliveira (2015-18)	8.	Bo Belquist (2020-pres.)			
9. Willis Jacox (1983-86) 20	9.	Dan Grossman (2002-05)			
Mark Bellmore (1969-72) 20	10.				

10. Tim Gelinske (1989-92)......129




REGULAR SEASON RECORDS (ALL YEARS)

SIN	GLE-SEASON RUSHING ATTEMPTS	SIN	GLE-SEASON TOUCHDOWN PASSES	SIN	GLE-SEASON RECEIVING YARDS	
1.	Phillip Moore (1998)	1.	Danny Freund (2007)	1.	Ron Gustafson (1973)	. 1,210
2.	Phillip Moore (1997)	2.	Danny Freund (2008)	2.	Greg Hardin (2013)	
3.	Shannon Burnell (1991)		Kelby Klosterman (2001)	3.	Greg Hardin (2012)	
4.	Mike Deutsch (1972)	4.	John Bowenkamp (2003)	4.	Weston Dressler (2007)	
5.	Phillip Moore (1996)	5.	Kelby Klosterman (2000)	5.	Jesse Smith (2002)	
5. 6.	Shannon Burnell (1993)	٥.	Tony Stein (1999)	5. 6.	Dan Grossman (2005)	
	Shannon Burnell (1993)		Corey Colehour (1966)	7.		
7.		8.	Chris Belmore (2005)	7. 8.	Weston Dressler (2006)	
8.	Jed Perkerewicz (2000)231	٠.	Kevin Klancher (1995)		Noah Wanzek (2019)	
9.	John Santiago (2015)	10	Jay Gustafson (1972)	9.	Mike Juhasz (1999)	
10.	Chris Beatty (2005)		Tommy Schuster (2022)17	10.	Kenny Golladay (2013)	884
SIN	GLE-SEASON RUSHING YARDS			SIN	GLE-SEASON TOUCHDOWN RECEPTION	NS
1.	Phillip Moore (1997) 1,771		GLE-SEASON PASS ATTEMPTS	1.	Greg Hardin (2012)	14
2.	Phillip Moore (1998) 1,567	1.	Kurt Otto (1986)		Weston Dressler (2006)	14
3.	Shannon Burnell (1991) 1,461	2.	Tommy Schuster (2021)	3.	Weston Dressler (2007)	12
4.	John Santiago (2015) 1,459	3.	Todd Kovash (1989)	4.	Jeff McElroy (1995)	11
5.	Ryan Chappell (2007) 1,456	4.	Nate Ketteringham (2019)	5.	Ron Gustafson (1973)	
6.	Phillip Moore (1996) 1,283	5.	Tommy Schuster (2022)	6.	Greg Hardin (2010)	
7.	Shannon Burnell (1993) 1,224	6.	Todd Kovash (1988)		Dan Graf (2001)	
8.	Bill Deutsch (1974)	7.	Kurt Otto (1987)		Mike Juhasz (1999)	
9.	Bill Deutsch (1975)	8.	Danny Freund (2008)		Tracy Martin (1986)	
10.		9.	Jake Landry (2009)		Peter Porinsh (1966)	
	1,1135	10.	Corey Colehour (1966)		Otis Weah (2021)	
SIN	GLE-SEASON RUSHING TOUCHDOWNS	CIN	GLE-SEASON PASS COMPLETIONS		Otis **Cuit (2021)	
1.	Mike Deutsch (1972)	31IV	Nate Ketteringham (2019)245	SIN	GLE-SEASON TOTAL TOUCHDOWNS SO	ORED
2.	John Santiago (2015)	2.	Tommy Schuster (2021)	1.	Mike Deutsch (1972)	
	Dale Kasowski (1975)	3.	Tommy Schuster (2022)	2.	Peter Porinsh (1966)	
4.	Phillip Moore (1998)	3. 4.	· · · · · · · · · · · · · · · · · · ·	3.	John Santiago (2015)	
5.	Phillip Moore (1997)	4. 5.	Danny Freund (2008)	٥.	Dale Kasowski (1975)	
٥.	Shannon Burnell (1991)	5. 6.	Kurt Otto (1986)	5.	Greg Hardin (2012)	
7.	Jake Miller (2011)	7.	Todd Kovash (1989) 191 John Bowenkamp (2003) 183	٦.	Ryan Chappell (2007)	
7. 8.	Josh Murray (2008)	7. 8.	Danny Freund (2007)		Phillip Moore (1998)	
0.		9.	Todd Kovash (1988)	0		
	Ryan Chappell (2007)		Jake Landry (2009)	8.	Jake Miller (2011)	
	Phillip Moore (1995)	10.	Jake Landry (2009)178		Weston Dressler (2006)	
	Tom Biolo (1979)				Phillip Moore (1997)	14
	T.I. II. (2022)	CIN	CLE-CEACON DACCING VADDO			
	Tyler Hoosman (2022)		GLE-SEASON PASSING YARDS Danny Freund (2007) 2 573		Shannon Burnell (1991)	
	Tyler Hoosman (2022)	1.	Danny Freund (2007) 2,573	CIN	Shannon Burnell (1991)	
	Tyler Hoosman (2022)	1. 2.	Danny Freund (2007) 2,573 Tommy Schuster (2022) 		Shannon Burnell (1991)	14
	Tyler Hoosman (2022)	1. 2. 3.	Danny Freund (2007) 2,573 Tommy Schuster (2022) 2,546 Tommy Schuster (2021) 2,493	1.	Shannon Burnell (1991)	14
	Tyler Hoosman (2022)	1. 2. 3. 4.	Danny Freund (2007) 2,573 Tommy Schuster (2022) 2,546 Tommy Schuster (2021) 2,493 Danny Freund (2008) 2,379	1. 2.	Shannon Burnell (1991)	14 162 124
	Tyler Hoosman (2022)	1. 2. 3. 4. 5.	Danny Freund (2007) 2,573 Tommy Schuster (2022) 2,546 Tommy Schuster (2021) 2,493 Danny Freund (2008) 2,379 Nate Ketteringham (2019) 2,343	1. 2. 3.	Shannon Burnell (1991)	14 162 124 102
	Tyler Hoosman (2022)	1. 2. 3. 4. 5. 6.	Danny Freund (2007) 2,573 Tommy Schuster (2022) 2,546 Tommy Schuster (2021) 2,493 Danny Freund (2008) 2,379 Nate Ketteringham (2019) 2,343 John Bowenkamp (2003) 2,247	1. 2. 3. 4.	Shannon Burnell (1991)	14 162 102 100
	Tyler Hoosman (2022)	1. 2. 3. 4. 5. 6. 7.	Danny Freund (2007) 2,573 Tommy Schuster (2022) 2,546 Tommy Schuster (2021) 2,493 Danny Freund (2008) 2,379 Nate Ketteringham (2019) 2,343 John Bowenkamp (2003) 2,247 Tony Stein (1999) 2,245	1. 2. 3.	Shannon Burnell (1991)	14 162 124 102 100 96
	Tyler Hoosman (2022)	1. 2. 3. 4. 5. 6. 7. 8.	Danny Freund (2007) 2,573 Tommy Schuster (2022) 2,546 Tommy Schuster (2021) 2,493 Danny Freund (2008) 2,379 Nate Ketteringham (2019) 2,343 John Bowenkamp (2003) 2,247 Tony Stein (1999) 2,245 Todd Kovash (1988) 2,183	1. 2. 3. 4. 5.	Shannon Burnell (1991)	14 162 124 102 100 96 96
	Tyler Hoosman (2022)	1. 2. 3. 4. 5. 6. 7. 8. 9.	Danny Freund (2007) 2,573 Tommy Schuster (2022) 2,546 Tommy Schuster (2021) 2,493 Danny Freund (2008) 2,379 Nate Ketteringham (2019) 2,343 John Bowenkamp (2003) 2,247 Tony Stein (1999) 2,245 Todd Kovash (1988) 2,183 Corey Colehour (1966) 2,175	1. 2. 3. 4. 5.	Shannon Burnell (1991)	142 162 124 102 100 96 96
	Tyler Hoosman (2022)	1. 2. 3. 4. 5. 6. 7. 8. 9.	Danny Freund (2007) 2,573 Tommy Schuster (2022) 2,546 Tommy Schuster (2021) 2,493 Danny Freund (2008) 2,379 Nate Ketteringham (2019) 2,343 John Bowenkamp (2003) 2,247 Tony Stein (1999) 2,245 Todd Kovash (1988) 2,183	1. 2. 3. 4. 5.	Shannon Burnell (1991)	142 162 102 100 96 96 94
	Tyler Hoosman (2022)	1. 2. 3. 4. 5. 6. 7. 8. 9. 10.	Danny Freund (2007) 2,573 Tommy Schuster (2022) 2,546 Tommy Schuster (2021) 2,493 Danny Freund (2008) 2,379 Nate Ketteringham (2019) 2,343 John Bowenkamp (2003) 2,247 Tony Stein (1999) 2,245 Todd Kovash (1988) 2,183 Corey Colehour (1966) 2,175 Todd Kovash (1989) 2,100	1. 2. 3. 4. 5.	Shannon Burnell (1991)	142 162 102 100 96 96 94 92
	Tyler Hoosman (2022)	1. 2. 3. 4. 5. 6. 7. 8. 9. 10.	Danny Freund (2007) 2,573 Tommy Schuster (2022) 2,546 Tommy Schuster (2021) 2,493 Danny Freund (2008) 2,379 Nate Ketteringham (2019) 2,343 John Bowenkamp (2003) 2,247 Tony Stein (1999) 2,245 Todd Kovash (1988) 2,183 Corey Colehour (1966) 2,175 Todd Kovash (1989) 2,100	1. 2. 3. 4. 5.	Shannon Burnell (1991)	142 162 102 100 96 96 94 92
	Tyler Hoosman (2022)	1. 2. 3. 4. 5. 6. 7. 8. 9. 10. SIN (100	Danny Freund (2007) 2,573 Tommy Schuster (2022) 2,546 Tommy Schuster (2021) 2,493 Danny Freund (2008) 2,379 Nate Ketteringham (2019) 2,343 John Bowenkamp (2003) 2,247 Tony Stein (1999) 2,245 Todd Kovash (1988) 2,183 Corey Colehour (1966) 2,175 Todd Kovash (1989) 2,100 GLE-SEASON COMPLETION PERCENTAGE	1. 2. 3. 4. 5. 7. 8. 9.	Shannon Burnell (1991)	142 162 102 100 96 96 94 92
	Tyler Hoosman (2022)	1. 2. 3. 4. 5. 6. 7. 8. 9. 10. SIN (100 1.	Danny Freund (2007) 2,573 Tommy Schuster (2022) 2,546 Tommy Schuster (2021) 2,493 Danny Freund (2008) 2,379 Nate Ketteringham (2019) 2,343 John Bowenkamp (2003) 2,247 Tony Stein (1999) 2,245 Todd Kovash (1988) 2,183 Corey Colehour (1966) 2,175 Todd Kovash (1989) 2,100 GLE-SEASON COMPLETION PERCENTAGE For more attempts) Danny Freund (2008) 71.9	1. 2. 3. 4. 5. 7. 8. 9.	Shannon Burnell (1991)	14 162 102 100 96 94 92 90
- 2	Tyler Hoosman (2022)	1. 2. 3. 4. 5. 6. 7. 8. 9. 10. SIN (100	Danny Freund (2007) 2,573 Tommy Schuster (2022) 2,546 Tommy Schuster (2021) 2,493 Danny Freund (2008) 2,379 Nate Ketteringham (2019) 2,343 John Bowenkamp (2003) 2,247 Tony Stein (1999) 2,245 Todd Kovash (1988) 2,183 Corey Colehour (1966) 2,175 Todd Kovash (1989) 2,100 GLE-SEASON COMPLETION PERCENTAGE Tor more attempts) Danny Freund (2008) 71.9 Tommy Schuster (2022) 70.8	1. 2. 3. 4. 5. 7. 8. 9.	Shannon Burnell (1991)	14 162 124 102 100 96 94 92 90 90
- 2	Tyler Hoosman (2022)	1. 2. 3. 4. 5. 6. 7. 8. 9. 10. SIN (100 1. 2. 3.	Danny Freund (2007) 2,573 Tommy Schuster (2022) 2,546 Tommy Schuster (2021) 2,493 Danny Freund (2008) 2,379 Nate Ketteringham (2019) 2,343 John Bowenkamp (2003) 2,247 Tony Stein (1999) 2,245 Todd Kovash (1988) 2,183 Corey Colehour (1966) 2,175 Todd Kovash (1989) 2,100 GLE-SEASON COMPLETION PERCENTAGE For more attempts) Danny Freund (2008) 71.9 Tommy Schuster (2022) 70.8 Reed Manke (2006) 70.2	1. 2. 3. 4. 5. 7. 8. 9.	Shannon Burnell (1991)	14 162 102 100 96 94 92 90 90 90
- 8	Tyler Hoosman (2022)	1. 2. 3. 4. 5. 6. 7. 8. 9. 10. SIN (100 1. 2. 3. 4.	Danny Freund (2007) 2,573 Tommy Schuster (2022) 2,546 Tommy Schuster (2021) 2,493 Danny Freund (2008) 2,379 Nate Ketteringham (2019) 2,343 John Bowenkamp (2003) 2,247 Tony Stein (1999) 2,245 Todd Kovash (1988) 2,183 Corey Colehour (1966) 2,175 Todd Kovash (1989) 2,100 GLE-SEASON COMPLETION PERCENTAGE For more attempts) Danny Freund (2008) 71.9 Tommy Schuster (2022) 70.8 Reed Manke (2006) 70.2 Danny Freund (2007) 68.7	1. 2. 3. 4. 5. 7. 8. 9.	Shannon Burnell (1991)	14 162 102 100 96 94 92 90 90 90
- 2	Tyler Hoosman (2022)	1. 2. 3. 4. 5. 6. 7. 8. 9. 10. SIN (100 1. 2. 3. 4. 5.	Danny Freund (2007) 2,573 Tommy Schuster (2022) 2,546 Tommy Schuster (2021) 2,493 Danny Freund (2008) 2,379 Nate Ketteringham (2019) 2,343 John Bowenkamp (2003) 2,247 Tony Stein (1999) 2,245 Todd Kovash (1988) 2,183 Corey Colehour (1966) 2,175 Todd Kovash (1989) 2,100 GLE-SEASON COMPLETION PERCENTAGE For more attempts) Danny Freund (2008) 71.9 Tommy Schuster (2022) 70.8 Reed Manke (2006) 70.2 Danny Freund (2007) 68.7 Braden Hanson (2012) 68.2	1. 2. 3. 4. 5. 7. 8. 9. SIN 1. 2.	Shannon Burnell (1991)	14 162 102 100 96 94 92 90 90 2,159 2,017 . 1,949
_ 12	Tyler Hoosman (2022)	1. 2. 3. 4. 5. 6. 7. 8. 9. 10. SIN (100 1. 2. 3. 4.	Danny Freund (2007) 2,573 Tommy Schuster (2022) 2,546 Tommy Schuster (2021) 2,493 Danny Freund (2008) 2,379 Nate Ketteringham (2019) 2,343 John Bowenkamp (2003) 2,247 Tony Stein (1999) 2,245 Todd Kovash (1988) 2,183 Corey Colehour (1966) 2,175 Todd Kovash (1989) 2,100 GLE-SEASON COMPLETION PERCENTAGE For more attempts) Danny Freund (2008) 71.9 Tommy Schuster (2022) 70.8 Reed Manke (2006) 70.2 Danny Freund (2007) 68.7 Braden Hanson (2012) 68.2 Tommy Schuster (2020) 65.5	1. 2. 3. 4. 5. 7. 8. 9. SIN 1. 2. 3.	Shannon Burnell (1991)	14 162 102 100 96 94 92 90 90 2,159 2,017 1,949 1,850
- 2	Tyler Hoosman (2022)	1. 2. 3. 4. 5. 6. 7. 8. 9. 10. SIN (100 1. 2. 3. 4. 5.	Danny Freund (2007) 2,573 Tommy Schuster (2022) 2,546 Tommy Schuster (2021) 2,493 Danny Freund (2008) 2,379 Nate Ketteringham (2019) 2,343 John Bowenkamp (2003) 2,247 Tony Stein (1999) 2,245 Todd Kovash (1988) 2,183 Corey Colehour (1966) 2,175 Todd Kovash (1989) 2,100 GLE-SEASON COMPLETION PERCENTAGE Or more attempts) Danny Freund (2008) 71.9 Tommy Schuster (2022) 70.8 Reed Manke (2006) 70.2 Danny Freund (2007) 68.7 Braden Hanson (2012) 68.2 Tommy Schuster (2020) 65.5 Tommy Schuster (2020) 65.5	1. 2. 3. 4. 5. 7. 8. 9. SIN 1. 2. 3. 4.	Shannon Burnell (1991) GLE-SEASON TOTAL POINTS SCORED Mike Deutsch (1972) Jeff Glas (2005) Pete Porinsh (1966) Dale Kasowski (1975) John Santiago (2015) Cameron Peterka (2001) Cameron Peterka (2000) Phillip Moore (1998) Greg Hardin (2012) Ryan Chappell (2007) GLE-SEASON ALL-PURPOSE YARDS John Santiago (2015) Greg Hardin (2013) Ryan Chappell (2007) Weston Dressler (2007).	14 162 102 100 96 94 92 90 90 2,159 2,017 1,949 1,780
- 2	Tyler Hoosman (2022)	1. 2. 3. 4. 5. 6. 7. 8. 9. 10. SIN (100 1. 2. 3. 4. 5. 6.	Danny Freund (2007) 2,573 Tommy Schuster (2022) 2,546 Tommy Schuster (2021) 2,493 Danny Freund (2008) 2,379 Nate Ketteringham (2019) 2,343 John Bowenkamp (2003) 2,247 Tony Stein (1999) 2,245 Todd Kovash (1988) 2,183 Corey Colehour (1966) 2,175 Todd Kovash (1989) 2,100 GLE-SEASON COMPLETION PERCENTAGE Or more attempts) Danny Freund (2008) 71.9 Tommy Schuster (2022) 70.8 Reed Manke (2006) 70.2 Danny Freund (2007) 68.7 Braden Hanson (2012) 68.2 Tommy Schuster (2020) 65.5 Tommy Schuster (2020) 65.5 Tommy Schuster (2020) 65.5	1. 2. 3. 4. 5. 7. 8. 9. SIN 1. 2. 3. 4. 5.	Shannon Burnell (1991) GLE-SEASON TOTAL POINTS SCORED Mike Deutsch (1972) Jeff Glas (2005) Pete Porinsh (1966) Dale Kasowski (1975) John Santiago (2015) Cameron Peterka (2001) Cameron Peterka (2000) Phillip Moore (1998) Greg Hardin (2012) Ryan Chappell (2007) GLE-SEASON ALL-PURPOSE YARDS John Santiago (2015) Greg Hardin (2013) Ryan Chappell (2007) Weston Dressler (2007). John Santiago (2017)	14 162 102 100 96 94 92 90 90 2,159 2,017 1,780 1,778
	Tyler Hoosman (2022)	1. 2. 3. 4. 5. 6. 7. 8. 9. 10. SIN (100 1. 2. 3. 4. 5. 6. 6. 8.	Danny Freund (2007) 2,573 Tommy Schuster (2022) 2,546 Tommy Schuster (2021) 2,493 Danny Freund (2008) 2,379 Nate Ketteringham (2019) 2,343 John Bowenkamp (2003) 2,247 Tony Stein (1999) 2,245 Todd Kovash (1988) 2,183 Corey Colehour (1966) 2,175 Todd Kovash (1989) 2,100 GLE-SEASON COMPLETION PERCENTAGE Or more attempts) Danny Freund (2008) 71.9 Tommy Schuster (2022) 70.8 Reed Manke (2006) 70.2 Danny Freund (2007) 68.7 Braden Hanson (2012) 68.2 Tommy Schuster (2020) 65.5 Tommy Schuster (2020) 65.5 Tommy Schuster (2020) 65.5 John Bowenkamp (2003) 65.1 Nate Ketteringham (2019) 65.1	1. 2. 3. 4. 5. 7. 8. 9. SIN 1. 2. 3. 4. 5. 6.	Shannon Burnell (1991) GLE-SEASON TOTAL POINTS SCORED Mike Deutsch (1972) Jeff Glas (2005) Pete Porinsh (1966) Dale Kasowski (1975) John Santiago (2015) Cameron Peterka (2001) Cameron Peterka (2000) Phillip Moore (1998) Greg Hardin (2012) Ryan Chappell (2007) GLE-SEASON ALL-PURPOSE YARDS John Santiago (2015) Greg Hardin (2013) Ryan Chappell (2007) Weston Dressler (2007) John Santiago (2017) Phillip Moore (1997)	14 162 102 100 96 96 92 90 90 2,159 2,017 1,749 1,780 1,778 1,708
_2	Tyler Hoosman (2022)	1. 2. 3. 4. 5. 6. 7. 8. 9. 10. SIN (100 1. 2. 3. 4. 5. 6. 6. 8.	Danny Freund (2007) 2,573 Tommy Schuster (2022) 2,546 Tommy Schuster (2021) 2,493 Danny Freund (2008) 2,379 Nate Ketteringham (2019) 2,343 John Bowenkamp (2003) 2,247 Tony Stein (1999) 2,245 Todd Kovash (1988) 2,183 Corey Colehour (1966) 2,175 Todd Kovash (1989) 2,100 GLE-SEASON COMPLETION PERCENTAGE Or more attempts) Danny Freund (2008) 71.9 Tommy Schuster (2022) 70.8 Reed Manke (2006) 70.2 Danny Freund (2007) 68.7 Braden Hanson (2012) 68.2 Tommy Schuster (2020) 65.5 Tommy Schuster (2020) 65.5 Tommy Schuster (2020) 65.5	1. 2. 3. 4. 5. 7. 8. 9. SIN 1. 2. 3. 4. 5. 6. 7.	Shannon Burnell (1991) GLE-SEASON TOTAL POINTS SCORED Mike Deutsch (1972) Jeff Glas (2005) Pete Porinsh (1966) Dale Kasowski (1975) John Santiago (2015) Cameron Peterka (2001) Cameron Peterka (2000) Phillip Moore (1998) Greg Hardin (2012) Ryan Chappell (2007) GLE-SEASON ALL-PURPOSE YARDS John Santiago (2015) Greg Hardin (2013) Ryan Chappell (2007) Weston Dressler (2007) John Santiago (2017) Phillip Moore (1997) Tracy Martin (1986)	14 162 102 100 96 96 92 90 90 2,159 2,017 1,749 1,788 1,768 1,668
_ 2	Tyler Hoosman (2022)	1. 2. 3. 4. 5. 6. 7. 8. 9. 10. SIN (100 1. 2. 3. 4. 5. 6. 8. 10.	Danny Freund (2007) 2,573 Tommy Schuster (2022) 2,546 Tommy Schuster (2021) 2,493 Danny Freund (2008) 2,379 Nate Ketteringham (2019) 2,343 John Bowenkamp (2003) 2,247 Tony Stein (1999) 2,245 Todd Kovash (1988) 2,183 Corey Colehour (1966) 2,175 Todd Kovash (1989) 2,100 GLE-SEASON COMPLETION PERCENTAGE Or more attempts) Danny Freund (2008) 71.9 Tommy Schuster (2022) 70.8 Reed Manke (2006) 70.2 Danny Freund (2007) 68.7 Braden Hanson (2012) 68.2 Tommy Schuster (2020) 65.5 Tommy Schuster (2020) 65.5 Tommy Schuster (2020) 65.5 John Bowenkamp (2003) 65.1 Nate Ketteringham (2019) 65.1	1. 2. 3. 4. 5. 7. 8. 9. SIN 1. 2. 3. 4. 5. 6. 7. 8. 9.	Shannon Burnell (1991) GLE-SEASON TOTAL POINTS SCORED Mike Deutsch (1972) Jeff Glas (2005) Pete Porinsh (1966) Dale Kasowski (1975) John Santiago (2015) Cameron Peterka (2001) Cameron Peterka (2000) Phillip Moore (1998) Greg Hardin (2012) Ryan Chappell (2007) GLE-SEASON ALL-PURPOSE YARDS John Santiago (2015) Greg Hardin (2013) Ryan Chappell (2007) Weston Dressler (2007) John Santiago (2017) Phillip Moore (1997) Tracy Martin (1986) Greg Hardin (2012)	14 162 102 100 96 96 92 90 90 2,159 2,017 1,749 1,780 1,778 1,668 1,666
. 2	Tyler Hoosman (2022)	1. 2. 3. 4. 5. 6. 7. 8. 9. 10. SIN (100 1. 2. 3. 4. 5. 6. 8. 10.	Danny Freund (2007) 2,573 Tommy Schuster (2022) 2,546 Tommy Schuster (2021) 2,493 Danny Freund (2008) 2,379 Nate Ketteringham (2019) 2,343 John Bowenkamp (2003) 2,247 Tony Stein (1999) 2,245 Todd Kovash (1988) 2,183 Corey Colehour (1966) 2,175 Todd Kovash (1989) 2,100 GLE-SEASON COMPLETION PERCENTAGE Oor more attempts) Danny Freund (2008) 71.9 Tommy Schuster (2022) 70.8 Reed Manke (2006) 70.2 Danny Freund (2007) 68.7 Braden Hanson (2012) 68.2 Tommy Schuster (2020) 65.5 Tommy Schuster (2021) 65.5 John Bowenkamp (2003) 65.1 Nate Ketteringham (2019) 65.1 Chris Belmore (2005) 64.5	1. 2. 3. 4. 5. 7. 8. 9. SIN 1. 2. 3. 4. 5. 6. 7. 8. 9.	Shannon Burnell (1991) GLE-SEASON TOTAL POINTS SCORED Mike Deutsch (1972) Jeff Glas (2005) Pete Porinsh (1966) Dale Kasowski (1975) John Santiago (2015) Cameron Peterka (2001) Cameron Peterka (2000) Phillip Moore (1998) Greg Hardin (2012) Ryan Chappell (2007) GLE-SEASON ALL-PURPOSE YARDS John Santiago (2015) Greg Hardin (2013) Ryan Chappell (2007) Weston Dressler (2007) John Santiago (2017) Phillip Moore (1997) Tracy Martin (1986) Greg Hardin (2012) Weston Dressler (2005).	14 162 102 100 96 96 92 90 90 2,159 2,017 1,749 1,780 1,778 1,668 1,666
. 2	Tyler Hoosman (2022)	1. 2. 3. 4. 5. 6. 7. 8. 9. 10. SIN (100 1. 2. 3. 4. 5. 6. 8. 10. SIN	Danny Freund (2007) 2,573 Tommy Schuster (2022) 2,546 Tommy Schuster (2021) 2,493 Danny Freund (2008) 2,379 Nate Ketteringham (2019) 2,343 John Bowenkamp (2003) 2,247 Tony Stein (1999) 2,245 Todd Kovash (1988) 2,183 Corey Colehour (1966) 2,175 Todd Kovash (1989) 2,100 GLE-SEASON COMPLETION PERCENTAGE Or more attempts) Danny Freund (2008) 71.9 Tommy Schuster (2022) 70.8 Reed Manke (2006) 70.2 Danny Freund (2007) 68.7 Braden Hanson (2012) 68.2 Tommy Schuster (2020) 65.5 John Bowenkamp (2003) 65.1 Nate Ketteringham (2019) 65.1 Chris Belmore (2005) 64.5	1. 2. 3. 4. 5. 7. 8. 9. SIN 1. 2. 3. 4. 5. 6. 7. 8. 9. 10.	Shannon Burnell (1991) GLE-SEASON TOTAL POINTS SCORED Mike Deutsch (1972) Jeff Glas (2005) Pete Porinsh (1966) Dale Kasowski (1975) John Santiago (2015) Cameron Peterka (2001) Cameron Peterka (2000) Phillip Moore (1998) Greg Hardin (2012) Ryan Chappell (2007) GLE-SEASON ALL-PURPOSE YARDS John Santiago (2015) Greg Hardin (2013) Ryan Chappell (2007) Weston Dressler (2007) John Santiago (2017) Phillip Moore (1997) Tracy Martin (1986) Greg Hardin (2012) Weston Dressler (2005).	14 162 102 100 96 96 92 90 90 2,159 2,017 1,749 1,780 1,778 1,668 1,666
2	Tyler Hoosman (2022)	1. 2. 3. 4. 5. 6. 7. 8. 9. 10. SIN (100 5. 6. 8. 10. SIN 1.	Danny Freund (2007) 2,573 Tommy Schuster (2022) 2,546 Tommy Schuster (2021) 2,493 Danny Freund (2008) 2,379 Nate Ketteringham (2019) 2,343 John Bowenkamp (2003) 2,247 Tony Stein (1999) 2,245 Todd Kovash (1988) 2,183 Corey Colehour (1966) 2,175 Todd Kovash (1989) 2,100 GLE-SEASON COMPLETION PERCENTAGE For more attempts) Danny Freund (2008) 71.9 Tommy Schuster (2022) 70.8 Reed Manke (2006) 70.2 Danny Freund (2007) 68.7 Braden Hanson (2012) 68.2 Tommy Schuster (2020) 65.5 John Bowenkamp (2003) 65.1 Nate Ketteringham (2019) 65.1 Chris Belmore (2005) 64.5 GLE-SEASON RECEPTIONS Mike Juhasz (1999) 79	1. 2. 3. 4. 5. 7. 8. 9. SIN 1. 2. 3. 4. 5. 6. 7. 8. 9. 10.	Shannon Burnell (1991) GLE-SEASON TOTAL POINTS SCORED Mike Deutsch (1972) Jeff Glas (2005) Pete Porinsh (1966) Dale Kasowski (1975) John Santiago (2015) Cameron Peterka (2001) Cameron Peterka (2000) Phillip Moore (1998) Greg Hardin (2012) Ryan Chappell (2007) GLE-SEASON ALL-PURPOSE YARDS John Santiago (2015) Greg Hardin (2013) Ryan Chappell (2007) Weston Dressler (2007) John Santiago (2017) Phillip Moore (1997) Tracy Martin (1986) Greg Hardin (2012) Weston Dressler (2005). Milson Jones (1981)	14 162 102 100 96 96 92 90 90 2,159 2,017 1,749 1,780 1,778 1,668 1,666
2	Tyler Hoosman (2022)	1. 2. 3. 4. 5. 6. 7. 8. 9. 10. SIN (100. SIN 1. 2. 3. 4. 5. 6. 8. 10. SIN 1. 2.	Danny Freund (2007) 2,573 Tommy Schuster (2022) 2,546 Tommy Schuster (2021) 2,493 Danny Freund (2008) 2,379 Nate Ketteringham (2019) 2,343 John Bowenkamp (2003) 2,247 Tony Stein (1999) 2,245 Todd Kovash (1988) 2,183 Corey Colehour (1966) 2,175 Todd Kovash (1989) 2,100 GLE-SEASON COMPLETION PERCENTAGE For more attempts) Danny Freund (2008) 71.9 Tommy Schuster (2022) 70.8 Reed Manke (2006) 70.2 Danny Freund (2007) 68.7 Braden Hanson (2012) 68.2 Tommy Schuster (2020) 65.5 John Bowenkamp (2003) 65.1 Nate Ketteringham (2019) 65.1 Chris Belmore (2005) 64.5 GLE-SEASON RECEPTIONS Mike Juhasz (1999) 79 Jesse Smith (2002) 70	1. 2. 3. 4. 5. 7. 8. 9. SIN 1. 2. 3. 4. 5. 6. 7. 8. 9. 10.	Shannon Burnell (1991) GLE-SEASON TOTAL POINTS SCORED Mike Deutsch (1972) Jeff Glas (2005) Pete Porinsh (1966) Dale Kasowski (1975) John Santiago (2015) Cameron Peterka (2001) Cameron Peterka (2000) Phillip Moore (1998) Greg Hardin (2012) Ryan Chappell (2007) GLE-SEASON ALL-PURPOSE YARDS John Santiago (2015) Greg Hardin (2013) Ryan Chappell (2007) Weston Dressler (2007) John Santiago (2017) Phillip Moore (1997) Tracy Martin (1986) Greg Hardin (2012) Weston Dressler (2005). Milson Jones (1981)	14 162 102 100 96 96 92 90 90 2,159 2,017 1,749 1,780 1,778 1,668 1,666
Dai	POLICE TO SERVICE TO S	1. 2. 3. 4. 5. 6. 7. 8. 9. 10. SIN (100. SIN 1. 2. 3. 4. 5. 6. 8. 10. SIN 1. 2.	Danny Freund (2007) 2,573 Tommy Schuster (2022) 2,546 Tommy Schuster (2021) 2,493 Danny Freund (2008) 2,379 Nate Ketteringham (2019) 2,343 John Bowenkamp (2003) 2,247 Tony Stein (1999) 2,245 Todd Kovash (1988) 2,183 Corey Colehour (1966) 2,175 Todd Kovash (1989) 2,100 GLE-SEASON COMPLETION PERCENTAGE For more attempts) Danny Freund (2008) 71.9 Tommy Schuster (2022) 70.8 Reed Manke (2006) 70.2 Danny Freund (2007) 68.7 Braden Hanson (2012) 68.2 Tommy Schuster (2020) 65.5 Tommy Schuster (2021) 65.5 John Bowenkamp (2003) 65.1 Nate Ketteringham (2019) 65.1 Chris Belmore (2005) 64.5 GLE-SEASON RECEPTIONS Mike Juhasz (1999) 79 Jesse Smith (2002) 70 Kenny Golladay (2013) 69	1. 2. 3. 4. 5. 7. 8. 9. SIN 1. 2. 3. 4. 5. 6. 7. 8. 9. 10.	Shannon Burnell (1991) GLE-SEASON TOTAL POINTS SCORED Mike Deutsch (1972) Jeff Glas (2005) Pete Porinsh (1966) Dale Kasowski (1975) John Santiago (2015) Cameron Peterka (2001) Cameron Peterka (2000) Phillip Moore (1998) Greg Hardin (2012) Ryan Chappell (2007) GLE-SEASON ALL-PURPOSE YARDS John Santiago (2015) Greg Hardin (2013) Ryan Chappell (2007) Weston Dressler (2007) John Santiago (2017) Phillip Moore (1997) Tracy Martin (1986) Greg Hardin (2012) Weston Dressler (2005). Milson Jones (1981)	14 162 102 100 96 96 92 90 90 2,159 2,017 1,749 1,780 1,778 1,668 1,666
	nny Freund (2005-08) set a school record in 2007	1. 2. 3. 4. 5. 6. 7. 8. 9. 10. SIN (100. SIN 1. 2. 3. 4. 5. 6. 8. 10. SIN 1. 2.	Danny Freund (2007) 2,573 Tommy Schuster (2022) 2,546 Tommy Schuster (2021) 2,493 Danny Freund (2008) 2,379 Nate Ketteringham (2019) 2,343 John Bowenkamp (2003) 2,247 Tony Stein (1999) 2,245 Todd Kovash (1988) 2,183 Corey Colehour (1966) 2,175 Todd Kovash (1989) 2,100 GLE-SEASON COMPLETION PERCENTAGE Or more attempts) Danny Freund (2008) 71.9 Tommy Schuster (2022) 70.8 Reed Manke (2006) 70.2 Danny Freund (2007) 68.7 Braden Hanson (2012) 68.2 Tommy Schuster (2020) 65.5 Tommy Schuster (2021) 65.5 John Bowenkamp (2003) 65.1 Nate Ketteringham (2019) 65.1 Chris Belmore (2005) 64.5 GLE-SEASON RECEPTIONS Mike Juhasz (1999) 79 Jesse Smith (2002) 70 Kenny Golladay (2013) 69 Brady Trenbeath (2008) 69	1. 2. 3. 4. 5. 7. 8. 9. SIN 1. 2. 3. 4. 5. 6. 7. 8. 9. 10.	Shannon Burnell (1991) GLE-SEASON TOTAL POINTS SCORED Mike Deutsch (1972) Jeff Glas (2005) Pete Porinsh (1966) Dale Kasowski (1975) John Santiago (2015) Cameron Peterka (2001) Cameron Peterka (2000) Phillip Moore (1998) Greg Hardin (2012) Ryan Chappell (2007) GLE-SEASON ALL-PURPOSE YARDS John Santiago (2015) Greg Hardin (2013) Ryan Chappell (2007) Weston Dressler (2007) John Santiago (2017) Phillip Moore (1997) Tracy Martin (1986) Greg Hardin (2012) Weston Dressler (2005). Milson Jones (1981)	14 162 102 100 96 96 92 90 90 2,159 2,017 1,749 1,780 1,778 1,668 1,666
wit	nny Freund (2005-08) set a school record in 2007 h 2,573 passing yards. In 2008, he set yet another	1. 2. 3. 4. 5. 6. 7. 8. 9. 10. SIN (100 1. 2. 3. 4. 5. 6. 8. 10. SIN 1. 2. 3.	Danny Freund (2007) 2,573 Tommy Schuster (2022) 2,546 Tommy Schuster (2021) 2,493 Danny Freund (2008) 2,379 Nate Ketteringham (2019) 2,343 John Bowenkamp (2003) 2,247 Tony Stein (1999) 2,245 Todd Kovash (1988) 2,183 Corey Colehour (1966) 2,175 Todd Kovash (1989) 2,100 GLE-SEASON COMPLETION PERCENTAGE For more attempts) 71.9 Danny Freund (2008) 71.9 Tommy Schuster (2022) 70.8 Reed Manke (2006) 70.2 Danny Freund (2007) 68.7 Braden Hanson (2012) 68.2 Tommy Schuster (2020) 65.5 Tommy Schuster (2021) 65.5 John Bowenkamp (2003) 65.1 Nate Ketteringham (2019) 65.1 Chris Belmore (2005) 64.5 GLE-SEASON RECEPTIONS Mike Juhasz (1999) 79 Jesse Smith (2002) 70 Kenny Golladay (2013) 69 Brady Trenbeath (2008) 69	1. 2. 3. 4. 5. 7. 8. 9. SIN 1. 2. 3. 4. 5. 6. 7. 8. 9. 10.	Shannon Burnell (1991) GLE-SEASON TOTAL POINTS SCORED Mike Deutsch (1972) Jeff Glas (2005) Pete Porinsh (1966) Dale Kasowski (1975) John Santiago (2015) Cameron Peterka (2001) Cameron Peterka (2000) Phillip Moore (1998) Greg Hardin (2012) Ryan Chappell (2007) GLE-SEASON ALL-PURPOSE YARDS John Santiago (2015) Greg Hardin (2013) Ryan Chappell (2007) Weston Dressler (2007) John Santiago (2017) Phillip Moore (1997) Tracy Martin (1986) Greg Hardin (2012) Weston Dressler (2005). Milson Jones (1981)	14 162 102 100 96 96 92 90 90 2,159 2,017 1,749 1,780 1,778 1,668 1,666
wit UN	nny Freund (2005-08) set a school record in 2007 h 2,573 passing yards. In 2008, he set yet another D record with a .719 completion percentage.	1. 2. 3. 4. 5. 6. 7. 8. 9. 10. SIN (100 1. 2. 3. 4. 5. 6. 8. 10. SIN 1. 2. 3.	Danny Freund (2007) 2,573 Tommy Schuster (2022) 2,546 Tommy Schuster (2021) 2,493 Danny Freund (2008) 2,379 Nate Ketteringham (2019) 2,343 John Bowenkamp (2003) 2,247 Tony Stein (1999) 2,245 Todd Kovash (1988) 2,183 Corey Colehour (1966) 2,175 Todd Kovash (1989) 2,100 GLE-SEASON COMPLETION PERCENTAGE For more attempts) Danny Freund (2008) 71.9 Tommy Schuster (2022) 70.8 Reed Manke (2006) 70.2 Danny Freund (2007) 68.7 Braden Hanson (2012) 68.2 Tommy Schuster (2020) 65.5 Tommy Schuster (2020) 65.5 John Bowenkamp (2003) 65.1 Nate Ketteringham (2019) 65.1 Chris Belmore (2005) 64.5 GLE-SEASON RECEPTIONS Mike Juhasz (1999) 79 Jesse Smith (2002) 70 Kenny Golladay (2013) 69 Brady Trenbeath	1. 2. 3. 4. 5. 7. 8. 9. SIN 1. 2. 3. 4. 5. 6. 7. 8. 9. 10.	Shannon Burnell (1991) GLE-SEASON TOTAL POINTS SCORED Mike Deutsch (1972) Jeff Glas (2005) Pete Porinsh (1966) Dale Kasowski (1975) John Santiago (2015) Cameron Peterka (2001) Cameron Peterka (2000) Phillip Moore (1998) Greg Hardin (2012) Ryan Chappell (2007) GLE-SEASON ALL-PURPOSE YARDS John Santiago (2015) Greg Hardin (2013) Ryan Chappell (2007) Weston Dressler (2007) John Santiago (2017) Phillip Moore (1997) Tracy Martin (1986) Greg Hardin (2012) Weston Dressler (2005). Milson Jones (1981)	14 162 102 100 96 96 92 90 90 2,159 2,017 1,749 1,780 1,778 1,668 1,666
wit UN Fre	anny Freund (2005-08) set a school record in 2007 h 2,573 passing yards. In 2008, he set yet another D record with a .719 completion percentage. and also holds single-season records in touchdown	1. 2. 3. 4. 5. 6. 7. 8. 9. 10. SIN (100 5. 6. 8. 10. SIN 1. 2. 3. 4. 6.	Danny Freund (2007) 2,573 Tommy Schuster (2022) 2,546 Tommy Schuster (2021) 2,493 Danny Freund (2008) 2,379 Nate Ketteringham (2019) 2,343 John Bowenkamp (2003) 2,247 Tony Stein (1999) 2,245 Todd Kovash (1988) 2,183 Corey Colehour (1966) 2,175 Todd Kovash (1989) 2,100 GLE-SEASON COMPLETION PERCENTAGE Oor more attempts) Danny Freund (2008) 71.9 Tommy Schuster (2022) 70.8 Reed Manke (2006) 70.2 Danny Freund (2007) 68.7 Braden Hanson (2012) 68.2 Tommy Schuster (2020) 65.5 Tommy Schuster (2020) 65.5 John Bowenkamp (2003) 65.1 Nate Ketteringham (2019) 65.1 Chris Belmore (2005) 64.5 GLE-SEASON RECEPTIONS Mike Juhasz (1999) 79 Jesse Smith (2002) 70 Kenny Golladay (2013) 69 Brady Trenbeath	1. 2. 3. 4. 5. 7. 8. 9. SIN 1. 2. 3. 4. 5. 6. 7. 8. 9. 10.	Shannon Burnell (1991) GLE-SEASON TOTAL POINTS SCORED Mike Deutsch (1972) Jeff Glas (2005) Pete Porinsh (1966) Dale Kasowski (1975) John Santiago (2015) Cameron Peterka (2001) Cameron Peterka (2000) Phillip Moore (1998) Greg Hardin (2012) Ryan Chappell (2007) GLE-SEASON ALL-PURPOSE YARDS John Santiago (2015) Greg Hardin (2013) Ryan Chappell (2007) Weston Dressler (2007) John Santiago (2017) Phillip Moore (1997) Tracy Martin (1986) Greg Hardin (2012) Weston Dressler (2005). Milson Jones (1981)	14 162 102 100 96 96 92 90 90 2,159 2,017 1,749 1,780 1,778 1,668 1,666
wit UN Fre	nny Freund (2005-08) set a school record in 2007 h 2,573 passing yards. In 2008, he set yet another D record with a .719 completion percentage.	1. 2. 3. 4. 5. 6. 7. 8. 9. 10. SIN (100 5. 6. 8. 10. SIN 1. 2. 3. 4. 6.	Danny Freund (2007) 2,573 Tommy Schuster (2022) 2,546 Tommy Schuster (2021) 2,493 Danny Freund (2008) 2,379 Nate Ketteringham (2019) 2,343 John Bowenkamp (2003) 2,247 Tony Stein (1999) 2,245 Todd Kovash (1988) 2,183 Corey Colehour (1966) 2,175 Todd Kovash (1989) 2,100 GLE-SEASON COMPLETION PERCENTAGE Oor more attempts) Danny Freund (2008) 71.9 Tommy Schuster (2022) 70.8 Reed Manke (2006) 70.2 Danny Freund (2007) 68.7 Braden Hanson (2012) 68.2 Tommy Schuster (2020) 65.5 Tommy Schuster (2020) 65.5 John Bowenkamp (2003) 65.1 Nate Ketteringham (2019) 65.1 Chris Belmore (2005) 64.5 GLE-SEASON RECEPTIONS Mike Juhasz (1999) 79 Jesse Smith (2002) 70 Kenny Golladay (2013) 69 Brady Trenbeath	1. 2. 3. 4. 5. 7. 8. 9. SIN 1. 2. 3. 4. 5. 6. 7. 8. 9. 10.	Shannon Burnell (1991) GLE-SEASON TOTAL POINTS SCORED Mike Deutsch (1972) Jeff Glas (2005) Pete Porinsh (1966) Dale Kasowski (1975) John Santiago (2015) Cameron Peterka (2001) Cameron Peterka (2000) Phillip Moore (1998) Greg Hardin (2012) Ryan Chappell (2007) GLE-SEASON ALL-PURPOSE YARDS John Santiago (2015) Greg Hardin (2013) Ryan Chappell (2007) Weston Dressler (2007) John Santiago (2017) Phillip Moore (1997) Tracy Martin (1986) Greg Hardin (2012) Weston Dressler (2005). Milson Jones (1981)	14 162 102 100 96 96 92 90 90 2,159 2,017 1,749 1,780 1,778 1,668 1,666



REGULAR SEASON RECORDS (ALL YEARS)



During his four years at North Dakota, Andy Dahlen (1977-80) collected 182 solo tackles. His record still stands.

500					
CAREER SOLO TACKLES					
1.	Andy Dahlen (1977-80)				
1. 2.	Digger Anderson (2002-05)				
2. 3.					
	Dean Witkowski (1987-90)				
4.	Jordan Canady (2017-21)				
5.	Jason Hoffschneider (2003-06)				
6.	Tom Hedberg (1982-85)				
7.	Will Ratelle (2012-15)				
8.	Dan Hendrickson (2008-11)				
9.	Doug Johnson (1981-84)				
10	Jeff Compton (1978-81)				
<i>- n</i>	REER ASSISTED TACKLES				
1.	Dean Witkowski (1987-90)				
1. 2.	Tim Tibesar (1993-96)				
2. 3.	Jason Mitchell (1994-97)				
3. 4.					
	Andy Dahlen (1977-80)				
5. 6.	Tom Hedberg (1982-85)				
7.					
7. 8.	Craig Koller (1989-92)				
o. 9.	Jeff Zellmer (1985-88)				
10	Matt Gulseth (1984-85, 1987-88)				
	Wilke Maililausau (1993-96)				
CA	REER TOTAL TACKLES				
1.	Dean Witkowski (1987-90)				
2.	Andy Dahlen (1977-80)				
3.	Tim Tibesar (1993-96)				
4.	Tom Hedberg (1982-85)				
5.	Jason Mitchell (1994-97)				
6.	Jeff Zellmer (1985-88)				
7.	Digger Anderson (2002-05) 280				
8.	Will Ratelle (2012-15)				
9.	Mark Callahan (1993-96)				
10					
	, ,				
CA	REER SACKS				
1.	Jaxson Turner (2017-21)22.0				
2.	Wes Atkinson (1996-99)21.5				
3.	Ross Brenneman (2009-2012)18.5				
	David Borowicz (1993-96)				
	Mason Bennett (2016-19)				
6.	Mark Turgeon (1980-83)16.0				
7.	Eric Schmidt (1998-2001)15.5				
8.	Ben Dixon (1999-2002)14.5				
9.	Zachariah Babington-Johnson (2003-06)13.5				
	Steve Brennan (2003-06)				
	Shawn Hanson (1989-92)				

IUL	AR SEASON RECORDS (ALL TEA
CAF	REER PASS BREAKUPS
1.	Brant Grimes (1996-99)
2.	Evan Holm (2016-21)
3.	Kelly Howe (1996-99)
4.	Dustin Thornburg (1999-2002)
5.	Deion Harris (2014-18)
6.	Jason Hoffschneider (2003-06)
0	Craig Riendeau (1998-2001)
8. 9.	Ryan Manke (2001-04)
9. 10.	Brad Wagner (1997-2000)
10.	Tom Tschider (1978-81)
	10111 13cmder (1970 01)
CAF	REER INTERCEPTIONS (Since 1966)
1.	Kelly Howe (1996-99)
	Daniel Martinsen (1969-71)
3.	Michael Voelker (1976-79)
4.	Craig Riendeau (1998-2001)
	John Woleske (1973-76)
6.	Thomas Tschider (1978-81)
	John Nyberg (1970-73)
8.	Danny Gagner (2002-05)
	Douglas Johnson (1982-84)
10.	Blaine O'Gorman (1990-92)
CINI	CLE SEASON SOLOTACKLES
	GLE-SEASON SOLO TACKLES
1.	Digger Anderson (2003)
2.	Will Ratelle (2015)
3.	Dan Hendrickson (2011)
4. 5.	Dean Witkowski (1989)
э.	Dan Hendrickson (2010)
7.	Andy Dahlen (1979)
/.	Jordan Canady (2021)
9.	Jeff Zellmer (1987)
٦.	Doug Johnson (1984)
	52 Journal (1961)
SIN	GLE-SEASON ASSISTED TACKLES
1.	Dean Witkowski (1990)
2.	Dean Witkowski (1988)
	Tom Hedberg (1985)91
4.	Mike Mooney (1994) 90
5.	Tim Tibesar (1996) 87
6.	Craig Koller (1991)
7.	Matt Gulseth (1988)
8.	Tim Tibesar (1995)
	Tim Tibesar (1994)
10.	Donnell Rodgers (2019)
	Jason Mitchell (1997)
CINI	CLE CEACONTOTAL TACKLES
3IN	GLE-SEASON TOTAL TACKLES Dean Witkowski (1990)
1. 2.	Dean Witkowski (1990)
2. 3.	Tom Hedberg (1985)
3. 4.	Dean Witkowski (1989)
4. 5.	Andy Dahlen (1979)
5. 6.	Donnell Rodgers (2019)
7.	Dale Greenlees (1985)
8.	Andy Dahlen (1980)
9.	Matt Gulseth (1988)
ر 10.	Will Ratelle (2015)
	Tim Tibesar (1996)
	, , , , , , , , , , , , , , , , , , , ,
SIN	GLE-SEASON SACKS
1.	Eric Schmidt (2001)
2.	Wes Atkinson (1999)
	Mason Bennett (2018) 9.0
4.	Ross Brenneman (2011) 8.5
	Wes Atkinson (1997) 8.5
_	David Borowicz (1995)
7.	Mark Turgeon (1981)8.0

- /	
9.	Steve Brennan (2006) 7.0 Monte Shaide (1992) 7.0
	Rod Borowicz (1989)
SIN	GLE-SEASON PASS BREAKUPS
1.	Mike Compton (1977) 14
2.	Deion Harris (2015)
	Dustin Thornburg (2001)
	Kelly Howe (1998) 12
	James Cheatham (1994) 12
6.	Ryan Manke (2003)
	Brant Grimes (1998)
8.	C.J. Siegel (2019)10
	Evan Holm (2018)
	Torrey Hunt (2016)
	Jason Hoffschneider (2006) 10
	Craig Riendeau (2000)
	Brant Grimes (1999)
	Brad Wagner (1998)
	Brant Grimes (1997)
	Wayne Pratt (1983)
	•
SIN	GLE-SEASON INTERCEPTIONS
(Sin	ce 1966)
1.	John Woleske (1973)
2.	Craig Riendeau (2001)
	Douglas Johnson (1984)
4.	Dustin Thornburg (2001)
	Kelly Howe (1999)
	Michael Voelker (1977)
	James Rotunno (1972)
	Daniel Martinsen (1969)6
9.	Deion Harris (2016)
	Joel Schwenzfeier (2009)5
	Digger Anderson (2005)5
	Craig Riendeau (2000)
	Kelly Howe (1997)5
	James Cheatham (1994)
	Michael Voelker (1979)5
	Daniel Martinsen (1971)5
	John Nyberg (1971)
	Daniel Martinsen (1970)5
	Darrier Mar (113-11 (1270)

All top 10 lists on this page are for regular season games only.

Defensive records date back to 1977 unless otherwise noted.




Dean Witkowski (1987-90) holds four UND defensive records: career assisted tackles (384), career total tackles (548), single-season assisted tackles (160), and single-season total tackles (185), and holds the top two spots in two of those categories.



REGULAR SEASON RECORDS (ALL YEARS)

CAF	REER PATS MADE	SIN	GLE-SEASON FIELD GOALS MADE
1.	Jeff Glas (2002-05)	1.	Jeff Glas (2005)
2.	Brandon Hellevang (2006-09) 156/159	2.	Cameron Peterka (2001) 20
3.	Cameron Peterka (1998-2001)135/144		Pat Beaty (1988)
4.	Zeb Miller (2010-13)	4.	Cory Solberg (1989)
5.	Reid Taubenheim (2014-2017)123/126	5.	Cameron Peterka (2000)
6.	Juan Gomez-Tagle (1993-96) 87/97	6.	Reid Taubenheim (2014)
7.	Pat Beaty (1985-88)	7.	Reid Taubenheim (2016)
8.	Darcy Dahlem (1991-93)		Reid Taubenheim (2017)
9.	John Roche (1982-84)		Zeb Miller (2011)
10.	James Gronowski (1971-74)		Brandon Hellevang (2006)
			Jeff Glas (2004)
CAF	REER FIELD GOALS MADE		Juan Gomez-Tagle (1996)
1.	Jeff Glas (2002-05) 67/96		
2.	Reid Taubenheim (2014-2017)59/80	CAF	REER PUNTING AVERAGE (Min. 70 att.)
3.	Cameron Peterka (1998-2001)58/80	1.	Mitch Meindel (2013-15)
4.	Pat Beaty (1985-88)	2.	Brandon Hellevang (2006-09) 41.9
5.	Brandon Hellevang (2006-09) 45/73	3.	Austin Dussold (2016-17)41.6
	Zeb Miller (2010-13)	4.	Tom Biolo (1977-80) 40.7
7.	Juan Gomez-Tagle (1993-96)	5.	Brett Cameron (2008-11)40.6
8.	Cory Solberg (1988-90)	6.	John Conrad (1965-67)
9.	Franklin Gelling (1968-70)20/49	7.	Dan Hildebrandt (1999-2000)
	Brady Leach (2018-20)	8.	Glen Kucera (1981-84)
		9.	Brent Halfmann (2004-07)
CAF	REER PUNTS	10.	Ken Conner (1969-70)
1.	Tom Biolo (1977-80)		, ,
1. 2.	Tom Biolo (1977-80)	SIN	GLE-SEASON PUNTS
1.	Tom Biolo (1977-80) 221 Cade Peterson (2018-2022) 194 Brett Cameron (2009-12) 186	SIN 1.	GLE-SEASON PUNTS Connor Bolduc (2014)
1. 2. 3.	Tom Biolo (1977-80) 221 Cade Peterson (2018-2022) 194 Brett Cameron (2009-12) 186 James Gronowski (1971-74) 186	SIN 1. 2.	GLE-SEASON PUNTS Connor Bolduc (2014)
1. 2. 3.	Tom Biolo (1977-80) 221 Cade Peterson (2018-2022) 194 Brett Cameron (2009-12) 186 James Gronowski (1971-74) 186 John Conrad (1965-67) 168	SIN 1.	GLE-SEASON PUNTS Connor Bolduc (2014) 82 John Conrad (1967) 75 Austin Dussold (2016) 66
 1. 2. 3. 6. 	Tom Biolo (1977-80) 221 Cade Peterson (2018-2022) 194 Brett Cameron (2009-12) 186 James Gronowski (1971-74) 186 John Conrad (1965-67) 168 Glen Kucera (1981-84) 167	SIN 1. 2. 3.	GLE-SEASON PUNTS Connor Bolduc (2014) 82 John Conrad (1967) 75 Austin Dussold (2016) 66 Tom Biolo (1977) 66
1. 2. 3. 5. 6. 7.	Tom Biolo (1977-80) 221 Cade Peterson (2018-2022) 194 Brett Cameron (2009-12) 186 James Gronowski (1971-74) 186 John Conrad (1965-67) 168 Glen Kucera (1981-84) 167 Cory Solberg (1987-90) 160	5IN 1. 2. 3.	GLE-SEASON PUNTS 82 Connor Bolduc (2014) 82 John Conrad (1967) 75 Austin Dussold (2016) 66 Tom Biolo (1977) 66 Ken Conner (1969) 65
1. 2. 3. 5. 6. 7. 8.	Tom Biolo (1977-80) 221 Cade Peterson (2018-2022) 194 Brett Cameron (2009-12) 186 James Gronowski (1971-74) 186 John Conrad (1965-67) 168 Glen Kucera (1981-84) 167 Cory Solberg (1987-90) 160 Brent Halfmann (2004-07) 147	5IN 1. 2. 3. 5. 6.	GLE-SEASON PUNTS Connor Bolduc (2014) 82 John Conrad (1967) 75 Austin Dussold (2016) 66 Tom Biolo (1977) 66 Ken Conner (1969) 65 Brett Cameron (2010) 64
1. 2. 3. 5. 6. 7. 8. 9.	Tom Biolo (1977-80) 221 Cade Peterson (2018-2022) 194 Brett Cameron (2009-12) 186 James Gronowski (1971-74) 186 John Conrad (1965-67) 168 Glen Kucera (1981-84) 167 Cory Solberg (1987-90) 160 Brent Halfmann (2004-07) 147 Darcy Dahlem (1991-93) 138	5. 6. 7.	GLE-SEASON PUNTS 82 Connor Bolduc (2014) 82 John Conrad (1967) 75 Austin Dussold (2016) 66 Tom Biolo (1977) 66 Ken Conner (1969) 65 Brett Cameron (2010) 64 Cory Solberg (1989) 63
1. 2. 3. 5. 6. 7. 8.	Tom Biolo (1977-80) 221 Cade Peterson (2018-2022) 194 Brett Cameron (2009-12) 186 James Gronowski (1971-74) 186 John Conrad (1965-67) 168 Glen Kucera (1981-84) 167 Cory Solberg (1987-90) 160 Brent Halfmann (2004-07) 147	5IN 1. 2. 3. 5. 6.	GLE-SEASON PUNTS Connor Bolduc (2014) 82 John Conrad (1967) 75 Austin Dussold (2016) 66 Tom Biolo (1977) 66 Ken Conner (1969) 65 Brett Cameron (2010) 64 Cory Solberg (1989) 63 Kurt Otto (1985) 62
1. 2. 3. 5. 6. 7. 8. 9.	Tom Biolo (1977-80) 221 Cade Peterson (2018-2022) 194 Brett Cameron (2009-12) 186 James Gronowski (1971-74) 186 John Conrad (1965-67) 168 Glen Kucera (1981-84) 167 Cory Solberg (1987-90) 160 Brent Halfmann (2004-07) 147 Darcy Dahlem (1991-93) 138 Austin Dussold (2016-17) 118	5IN 1. 2. 3. 5. 6. 7. 8.	GLE-SEASON PUNTS Connor Bolduc (2014)
1. 2. 3. 5. 6. 7. 8. 9. 10.	Tom Biolo (1977-80) 221 Cade Peterson (2018-2022). 194 Brett Cameron (2009-12). 186 James Gronowski (1971-74) 186 John Conrad (1965-67). 168 Glen Kucera (1981-84) 167 Cory Solberg (1987-90) 160 Brent Halfmann (2004-07) 147 Darcy Dahlem (1991-93) 138 Austin Dussold (2016-17) 118 GLE-SEASON PATS MADE	5. 6. 7.	GLE-SEASON PUNTS Connor Bolduc (2014) 82 John Conrad (1967) 75 Austin Dussold (2016) 66 Tom Biolo (1977) 66 Ken Conner (1969) 65 Brett Cameron (2010) 64 Cory Solberg (1989) 63 Kurt Otto (1985) 62 Tom Biolo (1979) 62 Bret Bentow (2001) 57
1. 2. 3. 5. 6. 7. 8. 9. 10. SIN 1.	Tom Biolo (1977-80) 221 Cade Peterson (2018-2022). 194 Brett Cameron (2009-12). 186 James Gronowski (1971-74) 186 John Conrad (1965-67). 168 Glen Kucera (1981-84) 167 Cory Solberg (1987-90) 160 Brent Halfmann (2004-07) 147 Darcy Dahlem (1991-93) 138 Austin Dussold (2016-17) 118 GLE-SEASON PATS MADE Brandon Hellevang (2007) 53	5IN 1. 2. 3. 5. 6. 7. 8.	GLE-SEASON PUNTS Connor Bolduc (2014)
1. 2. 3. 5. 6. 7. 8. 9. 10. SIN 1. 2.	Tom Biolo (1977-80) 221 Cade Peterson (2018-2022). 194 Brett Cameron (2009-12). 186 James Gronowski (1971-74) 186 John Conrad (1965-67). 168 Glen Kucera (1981-84) 167 Cory Solberg (1987-90) 160 Brent Halfmann (2004-07). 147 Darcy Dahlem (1991-93) 138 Austin Dussold (2016-17) 118 GLE-SEASON PATS MADE Brandon Hellevang (2007) 53 Jeff Glas (2005) 46	5. 6. 7. 8.	GLE-SEASON PUNTS Connor Bolduc (2014) 82 John Conrad (1967) 75 Austin Dussold (2016) 66 Tom Biolo (1977) 66 Ken Conner (1969) 65 Brett Cameron (2010) 64 Cory Solberg (1989) 63 Kurt Otto (1985) 62 Tom Biolo (1979) 62 Bret Bentow (2001) 57 Glen Kucera (1983) 57
1. 2. 3. 5. 6. 7. 8. 9. 10. SIN 1. 2. 3.	Tom Biolo (1977-80) 221 Cade Peterson (2018-2022). 194 Brett Cameron (2009-12). 186 James Gronowski (1971-74) 186 John Conrad (1965-67). 168 Glen Kucera (1981-84) 167 Cory Solberg (1987-90) 160 Brent Halfmann (2004-07). 147 Darcy Dahlem (1991-93) 138 Austin Dussold (2016-17) 118 GLE-SEASON PATS MADE Brandon Hellevang (2007) 53 Jeff Glas (2005) 46 Cameron Peterka (2000) 194	5IN 1. 2. 3. 5. 6. 7. 8.	GLE-SEASON PUNTS Connor Bolduc (2014)
1. 2. 3. 5. 6. 7. 8. 9. 10. SIN 1. 2. 3. 4.	Tom Biolo (1977-80) 221 Cade Peterson (2018-2022). 194 Brett Cameron (2009-12). 186 James Gronowski (1971-74). 186 John Conrad (1965-67). 168 Glen Kucera (1981-84). 167 Cory Solberg (1987-90). 160 Brent Halfmann (2004-07). 147 Darcy Dahlem (1991-93). 138 Austin Dussold (2016-17). 118 GLE-SEASON PATS MADE Brandon Hellevang (2007). 53 Jeff Glas (2005). 46 Cameron Peterka (2000). 43 Zeb Miller (2012). 42	5IN 1. 2. 3. 5. 6. 7. 8. 10.	GLE-SEASON PUNTS Connor Bolduc (2014)
1. 2. 3. 5. 6. 7. 8. 9. 10. SIN 1. 2. 3. 4. 5.	Tom Biolo (1977-80) 221 Cade Peterson (2018-2022). 194 Brett Cameron (2009-12). 186 James Gronowski (1971-74). 186 John Conrad (1965-67). 168 Glen Kucera (1981-84). 167 Cory Solberg (1987-90). 160 Brent Halfmann (2004-07). 147 Darcy Dahlem (1991-93). 138 Austin Dussold (2016-17). 118 GLE-SEASON PATS MADE Brandon Hellevang (2007). 53 Jeff Glas (2005). 46 Cameron Peterka (2000). 43 Zeb Miller (2012). 42 Brady Stevens (2022). 186	5IN 1. 2. 3. 5. 6. 7. 8. 10.	GLE-SEASON PUNTS Connor Bolduc (2014)
1. 2. 3. 5. 6. 7. 8. 9. 10. SIN 1. 2. 3. 4.	Tom Biolo (1977-80) 221 Cade Peterson (2018-2022). 194 Brett Cameron (2009-12). 186 James Gronowski (1971-74) 186 John Conrad (1965-67). 168 Glen Kucera (1981-84) 167 Cory Solberg (1987-90) 160 Brent Halfmann (2004-07) 147 Darcy Dahlem (1991-93) 138 Austin Dussold (2016-17) 118 GLE-SEASON PATS MADE Brandon Hellevang (2007) 53 Jeff Glas (2005) 46 Cameron Peterka (2000) 43 Zeb Miller (2012). 42 Brady Stevens (2022) 41 Brandon Hellevang (2008) 40	5IN 1. 2. 3. 5. 6. 7. 8. 10. SIN 1. 2. 3.	GLE-SEASON PUNTS Connor Bolduc (2014)
1. 2. 3. 5. 6. 7. 8. 9. 10. SIN 1. 2. 3. 4. 5. 6.	Tom Biolo (1977-80) 221 Cade Peterson (2018-2022). 194 Brett Cameron (2009-12). 186 James Gronowski (1971-74) 186 John Conrad (1965-67). 168 Glen Kucera (1981-84) 167 Cory Solberg (1987-90) 160 Brent Halfmann (2004-07) 147 Darcy Dahlem (1991-93) 138 Austin Dussold (2016-17) 118 GLE-SEASON PATS MADE Brandon Hellevang (2007) 53 Jeff Glas (2005) 46 Cameron Peterka (2000) 43 Zeb Miller (2012) 42 Brady Stevens (2022) 41 Brandon Hellevang (2008) 40 Jeff Glas (2003) 40	5IN 1. 2. 3. 5. 6. 7. 8. 10. SIN 1. 2. 3. 4.	GLE-SEASON PUNTS Connor Bolduc (2014)
1. 2. 3. 5. 6. 7. 8. 9. 10. SIN 1. 2. 3. 4. 5. 6. 8.	Tom Biolo (1977-80) 221 Cade Peterson (2018-2022). 194 Brett Cameron (2009-12). 186 James Gronowski (1971-74) 186 John Conrad (1965-67). 168 Glen Kucera (1981-84) 167 Cory Solberg (1987-90) 160 Brent Halfmann (2004-07). 147 Darcy Dahlem (1991-93) 138 Austin Dussold (2016-17) 118 GLE-SEASON PATS MADE Brandon Hellevang (2007) 53 Jeff Glas (2005) 46 Cameron Peterka (2000) 43 Zeb Miller (2012). 42 Brady Stevens (2022) 41 Brandon Hellevang (2008) 40 Jeff Glas (2003) 40 Reid Taubenheim (2016) 38	5IN 1. 2. 3. 5. 6. 7. 8. 10. SIN 1. 2. 3. 4. 5.	GLE-SEASON PUNTS Connor Bolduc (2014)
1. 2. 3. 5. 6. 7. 8. 9. 10. SIN 1. 2. 3. 4. 5. 6. 8. 9.	Tom Biolo (1977-80) 221 Cade Peterson (2018-2022). 194 Brett Cameron (2009-12). 186 James Gronowski (1971-74) 186 John Conrad (1965-67). 168 Glen Kucera (1981-84) 167 Cory Solberg (1987-90) 160 Brent Halfmann (2004-07). 147 Darcy Dahlem (1991-93) 138 Austin Dussold (2016-17) 118 GLE-SEASON PATS MADE Brandon Hellevang (2007) 53 Jeff Glas (2005) 46 Cameron Peterka (2000) 43 Zeb Miller (2012). 42 Brady Stevens (2022) 41 Brandon Hellevang (2008) 40 Jeff Glas (2003) 40 Reid Taubenheim (2016) 38 James Gronowski (1972) 37	5IN 1. 2. 3. 5. 6. 7. 8. 10. SIN 1. 2. 3. 4. 5. 6.	GLE-SEASON PUNTS Connor Bolduc (2014)
1. 2. 3. 5. 6. 7. 8. 9. 10. SIN 1. 2. 3. 4. 5. 6. 8.	Tom Biolo (1977-80) 221 Cade Peterson (2018-2022). 194 Brett Cameron (2009-12) 186 James Gronowski (1971-74) 186 John Conrad (1965-67) 168 Glen Kucera (1981-84) 167 Cory Solberg (1987-90) 160 Brent Halfmann (2004-07) 147 Darcy Dahlem (1991-93) 138 Austin Dussold (2016-17) 118 GLE-SEASON PATS MADE Brandon Hellevang (2007) 53 Jeff Glas (2005) 46 Cameron Peterka (2000) 43 Zeb Miller (2012) 42 Brady Stevens (2022) 41 Brandon Hellevang (2008) 40 Jeff Glas (2003) 40 Reid Taubenheim (2016) 38 James Gronowski (1972) 37 Brandon Hellevang (2006) 36	5IN 1. 2. 3. 5. 6. 7. 8. 10. 5IN 1. 2. 3. 4. 5. 6. 7.	GLE-SEASON PUNTS Connor Bolduc (2014)
1. 2. 3. 5. 6. 7. 8. 9. 10. SIN 1. 2. 3. 4. 5. 6. 8. 9.	Tom Biolo (1977-80) 221 Cade Peterson (2018-2022). 194 Brett Cameron (2009-12). 186 James Gronowski (1971-74). 186 John Conrad (1965-67). 168 Glen Kucera (1981-84). 167 Cory Solberg (1987-90). 160 Brent Halfmann (2004-07). 147 Darcy Dahlem (1991-93). 138 Austin Dussold (2016-17). 118 GLE-SEASON PATS MADE Brandon Hellevang (2007). 53 Jeff Glas (2005). 46 Cameron Peterka (2000). 43 Zeb Miller (2012). 42 Brady Stevens (2022). 41 Brandon Hellevang (2008). 40 Jeff Glas (2003). 40 Reid Taubenheim (2016). 38 James Gronowski (1972). 37 Brandon Hellevang (2006). 36 Jeff Glas (2004). 36	5IN 1. 2. 3. 5. 6. 7. 8. 10. SIN 1. 2. 3. 4. 5. 6. 7. 8.	GLE-SEASON PUNTS Connor Bolduc (2014)
1. 2. 3. 5. 6. 7. 8. 9. 10. SIN 1. 2. 3. 4. 5. 6. 8. 9.	Tom Biolo (1977-80) 221 Cade Peterson (2018-2022). 194 Brett Cameron (2009-12) 186 James Gronowski (1971-74) 186 John Conrad (1965-67) 168 Glen Kucera (1981-84) 167 Cory Solberg (1987-90) 160 Brent Halfmann (2004-07) 147 Darcy Dahlem (1991-93) 138 Austin Dussold (2016-17) 118 GLE-SEASON PATS MADE Brandon Hellevang (2007) 53 Jeff Glas (2005) 46 Cameron Peterka (2000) 43 Zeb Miller (2012) 42 Brady Stevens (2022) 41 Brandon Hellevang (2008) 40 Jeff Glas (2003) 40 Reid Taubenheim (2016) 38 James Gronowski (1972) 37 Brandon Hellevang (2006) 36	5IN 1. 2. 3. 5. 6. 7. 8. 10. 5IN 1. 2. 3. 4. 5. 6. 7.	GLE-SEASON PUNTS Connor Bolduc (2014)



Brady Stevens took over the kicking duties for the Fighting Hawks in 2021, connecting on five field goals and going 19-for-19 on extra point attempts

All special teams records date back to 1954 unless noted.



ALL-TIME NORTH DAKOTA KICKOFF AND PUNT RETURNS FOR TOUCHDOWNS

DATE	OPPONENT	LOCATION	GAME RESULT	TYPE	PLAYER	YARDS
Oct. 29, 2016	Weber State	Grand Forks	W, 27-19	Kickoff (opening)	John Santiago	100
Oct. 18, 1969	North Dakota State	Fargo, N.D.	L, 14-64	Kickoff	Dan Martinsen	100
Oct. 27, 2018	Weber State	Grand Forks	L, 30-35	Kickoff	Evan Holm	99
Oct. 5, 2013	Idaho State	Pocatello, Idaho	W, 28-25	Kickoff	Greg Hardin	99
Nov. 3, 2012	Southern Utah	Grand Forks	W, 33-29	Kickoff	Greg Hardin	98
Sep. 20, 1997	South Dakota State	Grand Forks	W, 28-7	Kickoff (opening)	Chris Schrantz	96
Sep. 26, 2009	Stephen F. Austin	Nacogdoches, Texas	L, 31-65	Kickoff	Ismael Bamba	95
Sep. 22, 1984	South Dakota State	Brookings, S.D.	W, 46-7	Kickoff (opening)	Tracy Martin	95
Sep. 3, 2005	West Chester	Grand Forks	W, 41-7	Kickoff	Weston Dressler	93
Oct. 19, 1963	North Dakota State	Fargo, N.D.	W, 21-7	Kickoff	Stan Wright	92
Oct. 7, 2000	Morningside	Grand Forks	W, 54-6	Kickoff	Dan Graf	91
Aug. 29, 2013	Valparaiso	Grand Forks	W, 69-10	Kickoff	Greg Hardin	90
Oct. 12, 2002	North Dakota State	Fargo, N.D.	W, 12-6	Kickoff	Jamel Alkins	90
Oct. 19, 1974	North Dakota State	Grand Forks	W, 31-20	Kickoff	Ron "Magic" Gustafson	90
Sep. 27, 1986	South Dakota State	Grand Forks	L, 21-52	Kickoff	Tracy Martin	85
Oct. 17, 1981	Nebraska-Omaha	Omaha, Neb.	L, 19-21	Kickoff	Wayne Pratt	84
Sep. 30, 1961	Morningside	Grand Forks	W, 49-15	Kickoff	Bill Haberkorn	75
Oct. 8, 1994	MSU, Mankato	Mankato, Minn.	W, 17-16	Kickoff	Karl Carlson	69
Oct. 1, 2005	St. Cloud State	Grand Forks	W, 37-14	Kickoff*	Tyler Dahlen	40
,			,		•	
DATE	OPPONENT	LOCATION	GAME RESULT	TYPE	PLAYER	YARDS
Oct. 11, 2014	Portland State	Grand Forks	W, 24-16	Punt	Alex Tillman	95
Aug. 29, 2002	UM-Crookston	Grand Forks	W, 57-0	Punt	Riza Mahmoud	87
Sep. 24, 2005	Augustana	Grand Forks	W, 52-3	Punt	Weston Dressler	86
Sep. 10, 2011	Idaho	Moscow, Idaho	L, 14-44	Punt	Erik Mersereau	79
Sep. 17, 1966	Montana	Missoula, Mont.	W, 17-10	Punt	Bill Predovich	77
Sep. 9, 1967	Northern Arizona	Flagstaff, Ariz.	L, 10-39	Punt	Pete Gilbert	73
Nov. 29, 2003	Winona State	Grand Forks	W, 36-29	Punt	Travis Lueck	73
Nov. 12, 1983	Morningside	Grand Forks	W, 20-7	Punt	Pat Juhl	72
Oct. 5, 1963	Morningside	Grand Forks	W, 16-10	Punt	Bob Glas	70
Aug. 27, 2005	Central Washington	Ellensburg, Wash.	W, 44-20	Punt	Weston Dressler	66
Oct. 31, 1970	Northern Iowa	Grand Forks	W, 41-6	Punt	Dan Martinsen	66
Oct. 20, 1962	North Dakota State	Grand Forks	W, 19-10	Punt	Bob Glas	65
Oct. 28, 2017	Portland State	Portland	W, 48-21	Punt	John Santiago	64
Aug. 29, 2013	Valparaiso	Grand Forks	W, 69-10	Punt	Kenny Golladay	64
Sep. 27, 1969	South Dakota	Vermillion, S.D.	W, 35-26	Punt	Dan Martinsen	62
Sep., 25, 2010	Northwestern State	Grand Forks	W, 49-24	Punt	Josh Murray	60
Oct. 7, 2000	Morningside	Grand Forks	W, 54-6	Punt	Dan Graf	59
Nov. 10, 1962	South Dakota	Grand Forks	W, 12-11	Punt	Ed Stevens	59
Sep. 24, 1966	Idaho State	Grand Forks	W, 41-0	Punt	Bill Predovich	56
Sep. 20, 2003	Augustana	Grand Forks	W, 13-3	Punt	Travis Lueck	51
Oct. 10, 1964	South Dakota State	Brookings, S.D.	W, 35-28	Punt	Dave Osborn	50
Oct. 29, 2005	Nebraska-Omaha	Grand Forks	L, 19-20	Punt	Weston Dressler	49
Aug. 29, 2002	UM-Crookston	Grand Forks	W, 57-0	Punt	Riza Mahmoud	43
Oct. 28, 1995	Morningside	Sioux City, Iowa	W, 44-21	Punt	James Cheatham	41
,	3	•	•			

Blocked punt returns for touchdown are not included \mid * Onside kickoff attempt by SCSU



DIVISION I CAREER RECORDS (SINCE 2008)

CAI	REER RUSHING ATTEMPTS
1.	John Santiago (2015-18) 622
2.	Brady Oliveira (2015-18)500
3.	Jake Miller (2010-13)
4.	Mitch Sutton (2009-12)
5.	Josh Murray (2008, 2010)309
6.	Jer Garman (2011-14)
7.	Keaton Studsrud (2014-17)274
8.	Otis Weah (2018-21)
9.	James Johannesson (2017-19)258
10.	Tyler Hoosman (2022)
	REER RUSHING YARDS
1.	John Santiago (2015-18) 3,722
2.	Brady Oliveira (2015-18) 2,822
3.	Jake Miller (2010-13)
4.	Josh Murray (2008, 2010) 1,816
5.	Mitch Sutton (2009-12) 1,734
6.	Otis Weah (2018-21) 1,576
7.	James Johannesson (2017-19) 1,429
8.	Jer Garman (2011-14) 1,371
9.	Tyler Hoosman (2022)



Tommy Schuster rewrote UND's Division I record book in 2022 and now holds the records for pass completions (635), passing yards (6,819) and passing touchdowns (44). He has helped lead the Fighting Hawks to the FCS playoffs two times in his career.

CAREER RUSHING TOUCHDOWNS

John Santiago (2015-18) 29
Jake Miller (2010-13)
Brady Oliveira (2015-18)
Mitch Sutton (2009-12)
Otis Weah (2018-21)
Josh Murray (2008, 2010)
James Johannesson (2017-19)
Keaton Studsrud (2014-17)
Tyler Hoosman (2022)
Adam Shaugabay (2011-14)

CAR	EER PASSES ATTEMPTED
1.	Tommy Schuster (2019-pres.) 958
2.	Keaton Studsrud (2014-17)
2. 3.	Nate Ketteringham (2018-19)
3. 4.	Jake Landry (2008-10)
٦. 5.	Joe Mollberg (2012-16)
5. 6.	Ryan Bartels (2012-16)
7.	Danny Freund (2008)
8.	Brent Goska (2008-11)
9.	Braden Hanson (2012)
10.	Marcus Hendrickson (2009-12) 206
CAR	EER PASSES COMPLETED
1.	Tommy Schuster (2019-pres.) 635
2.	Keaton Studsrud (2014-17)
3.	Nate Ketteringham (2018-19) 403
4.	Jake Landry (2008-10)
5.	Joe Mollberg (2012-16)
6.	Danny Freund (2008)
7.	Ryan Bartels (2012-16)
8.	Braden Hanson (2012)
9.	Brent Goska (2008-11)
10.	Marcus Hendrickson (2009-12) 102
CAR	EER PASSING YARDS
1.	Tommy Schuster (2019-pres.)6,819
2.	Keaton Studsrud (2014-17)
3.	Nate Ketteringham (2018-19) 4,457
4.	Jake Landry (2008-10)
5.	Joe Mollberg (2012-16) 2,648
6.	Danny Freund (2008) 2,379
7.	Ryan Bartels (2012-16) 2,246
8.	Braden Hanson (2012)
9.	Brent Goska (2008-11)
10.	Marcus Hendrickson (2009-12) 1,435
10.	Waled 5 Tellarick 5011 (2005 12)
CAR	EER TOUCHDOWN PASSES
1.	Tommy Schuster (2019-pres.)44
2.	Keaton Studsrud (2014-17) 36
3.	Nate Ketteringham (2018-19) 32
4.	Jake Landry (2008-10)
5.	Danny Freund (2008)
6.	Braden Hanson (2012)
	Marcus Hendrickson (2009-12)
8.	Ryan Bartels (2012-16)
9.	Brent Goska (2008-11)
10.	Joe Mollberg (2012-16)
CAR	EER COMPLETION PCT.
	. 20 attempts)
1.	Danny Freund (2008) 71.9
2.	Braden Hanson (2012)
3.	
4.	Tommy Schuster (2019-pres.)
	Tommy Schuster (2019-pres.)66.3 Jake Landry (2008-10)
	Jake Landry (2008-10)60.2
5.	Jake Landry (2008-10)
5. 6.	Jake Landry (2008-10) .60.2 Nate Ketteringham (2018-19) .60.0 Brent Goska (2008-11) .58.0
5. 6. 7.	Jake Landry (2008-10) .60.2 Nate Ketteringham (2018-19) .60.0 Brent Goska (2008-11) .58.0 Joe Mollberg (2012-16) .57.0
5. 6. 7. 8.	Jake Landry (2008-10) .60.2 Nate Ketteringham (2018-19) .60.0 Brent Goska (2008-11) .58.0 Joe Mollberg (2012-16) .57.0 Ryan Bartels (2012-16) .56.9
5. 6. 7.	Jake Landry (2008-10) .60.2 Nate Ketteringham (2018-19) .60.0 Brent Goska (2008-11) .58.0 Joe Mollberg (2012-16) .57.0
5. 6. 7. 8. 9.	Jake Landry (2008-10) .60.2 Nate Ketteringham (2018-19) .60.0 Brent Goska (2008-11) .58.0 Joe Mollberg (2012-16) .57.0 Ryan Bartels (2012-16) .56.9 Keaton Studsrud (2014-17) .55.9
5. 6. 7. 8. 9. 10.	Jake Landry (2008-10). .60.2 Nate Ketteringham (2018-19) .60.0 Brent Goska (2008-11) .58.0 Joe Mollberg (2012-16) .57.0 Ryan Bartels (2012-16) .56.9 Keaton Studsrud (2014-17) .55.9 Andrew Zimmerman (2017-19) .55.0
5. 6. 7. 8. 9. 10. CAR	Jake Landry (2008-10) .60.2 Nate Ketteringham (2018-19) .60.0 Brent Goska (2008-11) .58.0 Joe Mollberg (2012-16) .57.0 Ryan Bartels (2012-16) .56.9 Keaton Studsrud (2014-17) .55.9 Andrew Zimmerman (2017-19) .55.0 EEER RECEPTIONS Greg Hardin (2010-13) .216
5. 6. 7. 8. 9. 10. CAR 1. 2.	Jake Landry (2008-10) .60.2 Nate Ketteringham (2018-19) .60.0 Brent Goska (2008-11) .58.0 Joe Mollberg (2012-16) .57.0 Ryan Bartels (2012-16) .56.9 Keaton Studsrud (2014-17) .55.9 Andrew Zimmerman (2017-19) .55.0 EER RECEPTIONS Greg Hardin (2010-13) .216 Noah Wanzek (2016-19) .203
5. 6. 7. 8. 9. 10. CAR 1. 2. 3.	Jake Landry (2008-10) .60.2 Nate Ketteringham (2018-19) .60.0 Brent Goska (2008-11) .58.0 Joe Mollberg (2012-16) .57.0 Ryan Bartels (2012-16) .56.9 Keaton Studsrud (2014-17) .55.9 Andrew Zimmerman (2017-19) .55.0 EEER RECEPTIONS Greg Hardin (2010-13) .216 Noah Wanzek (2016-19) .203 Garett Maag (2018-2022) .164
5. 6. 7. 8. 9. 10. CAR 1. 2. 3. 4.	Jake Landry (2008-10) .60.2 Nate Ketteringham (2018-19) .60.0 Brent Goska (2008-11) .58.0 Joe Mollberg (2012-16) .57.0 Ryan Bartels (2012-16) .56.9 Keaton Studsrud (2014-17) .55.9 Andrew Zimmerman (2017-19) .55.0 IEER RECEPTIONS Greg Hardin (2010-13) .216 Noah Wanzek (2016-19) .203 Garett Maag (2018-2022) .164 Travis Toivonen (2016-19) .139
5. 6. 7. 8. 9. 10. CAR 1. 2. 3. 4. 5.	Jake Landry (2008-10) .60.2 Nate Ketteringham (2018-19) .60.0 Brent Goska (2008-11) .58.0 Joe Mollberg (2012-16) .57.0 Ryan Bartels (2012-16) .56.9 Keaton Studsrud (2014-17) .55.9 Andrew Zimmerman (2017-19) .55.0 EER RECEPTIONS Greg Hardin (2010-13) .216 Noah Wanzek (2016-19) .203 Garett Maag (2018-2022) .164 Travis Toivonen (2016-19) .139 Bo Belquist (2020-pres.) .140
5. 6. 7. 8. 9. 10. CAR 1. 2. 3. 4. 5. 6.	Jake Landry (2008-10) .60.2 Nate Ketteringham (2018-19) .60.0 Brent Goska (2008-11) .58.0 Joe Mollberg (2012-16) .57.0 Ryan Bartels (2012-16) .56.9 Keaton Studsrud (2014-17) .55.9 Andrew Zimmerman (2017-19) .55.0 EEER RECEPTIONS Greg Hardin (2010-13) .216 Noah Wanzek (2016-19) .203 Garett Maag (2018-2022) .164 Travis Toivonen (2016-19) .139 Bo Belquist (2020-pres.) .140 Jameer Jackson (2011-13) .108
5. 6. 7. 8. 9. 10. CAR 1. 2. 3. 4. 5. 6. 7.	Jake Landry (2008-10). .60.2 Nate Ketteringham (2018-19) .60.0 Brent Goska (2008-11) .58.0 Joe Mollberg (2012-16) .57.0 Ryan Bartels (2012-16) .56.9 Keaton Studsrud (2014-17) .55.9 Andrew Zimmerman (2017-19) .55.0 EEER RECEPTIONS Greg Hardin (2010-13) .216 Noah Wanzek (2016-19) .203 Garett Maag (2018-2022) .164 Travis Toivonen (2016-19) .139 Bo Belquist (2020-pres.) .140 Jameer Jackson (2011-13) .108 Kenny Golladay (2012-13) .99
5. 6. 7. 8. 9. 10. CAR 1. 2. 3. 4. 5. 6. 7. 8.	Jake Landry (2008-10)
5. 6. 7. 8. 9. 10. CAR 1. 2. 3. 4. 5. 6. 7. 8. 9.	Jake Landry (2008-10)
5. 6. 7. 8. 9. 10. CAR 1. 2. 3. 4. 5. 6. 7. 8.	Jake Landry (2008-10)

CAR	EER RECEIVING YARDS
1.	Greg Hardin (2010-13) 3,583
2.	Noah Wanzek (2016-19)
3.	Garett Maag (2018-2022) 2,205
4.	Travis Toivonen (2016-19) 1,719
5.	Bo Belquist (2020-pres.)1,601
6.	Kenny Golladay (2012-13) 1,313
7.	Jameer Jackson (2011-13) 1,211
8.	Ismael Bamba (2008-09) 1,169
9.	R.J. McGill (2010-14) 1,092
10.	De'mun Mercer (2016-17) 1,061
CAR	EER TOUCHDOWN RECEPTIONS
1.	Greg Hardin (2010-13)
2.	Garett Maag (2018-22)
3.	Noah Wanzek (2016-19)
4.	Bo Belquist (2020-pres.)14
5.	Travis Toivonen (2016-19)
6.	Adam Zavalney (2019-22)
7.	Kenny Golladay (2012-13)9
8.	Brady Trenbeath (2008)
9.	Ismael Bamba (2008-09)
	Jameer Jackson (2011-13)
	Luke Stanley (2014-18)
	FED TOTAL TOUGUD OWNER COOPED
	EER TOTAL TOUCHDOWNS SCORED
1.	Greg Hardin (2010-13)
2.	John Santiago (2015-18)
3. 4.	Jake Miller (2010-13) 25 Brady Oliveira (2015-18) 22
4. 5.	
5. 6.	Mitch Sutton (2009-12)
0.	Otis Weah (2018-21)
8.	Josh Murray (2008, 2010)
0.	Noah Wanzek (2016-19)
10.	James Johannesson (2017-19)
	Travis Toivonen (2016-19)
	EER TOTAL POINTS SCORED
1.	Reid Taubenheim (2014-17)
2.	Zeb Miller (2010-13)
3.	Greg Hardin (2010-13)
4. 5.	John Santiago (2015-18)
5. 6.	Jake Miller (2010-13)
7.	Brady Oliveira (2015-18)
7. 8.	Mitch Sutton (2009-12)
o. 9.	Otis Weah (2018-21)
۶.	Garett Maag (2018-22)
CAR	EER ALL-PURPOSE YARDS
1.	John Santiago (2015-18) 6,567
2.	Greg Hardin (2010-13) 5,052
3.	Brady Oliveira (2015-18) 3,086
4.	Josh Murray (2008, 2010)
5.	Noah Wanzek (2016-19)
6.	Jake Miller (2010-13) 2,477
7.	Mitch Sutton (2009-12) 2,340
8.	Garett Maag (2018-22) 2,198
9.	Dominique Hawkins (2008-11) 2,022
	R.J. McGill (2010-14) 2,022



DIVISION I SINGLE-SEASON SEASON RECORDS (SINCE 2008)

RUS	SHING ATTEMPTS
1.	John Santiago (2015)
2.	Jake Miller (2011)
3.	Josh Murray (2008)
4.	John Santiago (2016)
5.	Tyler Hoosman (2022)
6.	Jer Garman (2014)
7.	Brady Oliveira (2016)
8.	Brady Oliveira (2018)
9.	Otis Weah (2021)
10.	Mitch Sutton (2009)149
	THING VARRE
	SHING YARDS
1. 2.	John Santiago (2015)
2. 3.	Tyler Hoosman (2022)
3. 4.	John Santiago (2016)
-1 .	Jake Miller (2011)
5. 6.	Brady Oliveira (2018)
7.	Brady Oliveira (2016)
8.	Jer Garman (2014)
9.	Otis Weah (2021)
10.	Otis Weah (2020)
	HING TOUCHDOWNS
1.	John Santiago (2015)
2.	Jake Miller (2011)
3.	Josh Murray (2008)
_	Tyler Hoosman (2022)
5.	Mitch Sutton (2012)
6.	Brady Oliveira (2016)
	Otis Weah (2021)
9.	Adam Shaugabay (2013)
9.	Brady Oliveira (2018)8
	Diauy Olivella (2010)0



In the 2022 season, Bo Belquist etched his name into the program's DI record list for single-season receptions, receiving yards and touchdown receptions.

TOUCHDOWN PASSES		REC	RECEIVING YARDS		
1.	Danny Freund (2008)	1.	Greg Hardin (2013)		
2.	Tommy Schuster (2022)20	2.	Greg Hardin (2012)		
3.	Nate Ketteringham (2018)	3.	Noah Wanzek (2019)		
_	Nate Ketteringham (2019)	4.	Kenny Golladay (2013)		
5.	Braden Hanson (2012)	5.	Brady Trenbeath (2008)		
_	Marcus Hendrickson (2012)		Ismael Bamba (2009)859		
7.	Keaton Studsrud (2016)	7.	Bo Belquist (2022) 811		
8.	Tommy Schuster (2021)	8.	Greg Hardin (2010)		
9.	Jake Landry (2009)	9.	Jameer Jackson (2012) 709		
	Keaton Studsrud (2015)	10.	Noah Wanzek (2018)		
РΔ	SS ATTEMPTS				
1.	Nate Ketteringham (2019)382		JCHDOWN RECEPTIONS		
2.	Tommy Schuster (2022) 365	1.	Greg Hardin (2012)		
3.	Tommy Schuster (2021) 362	2.	Greg Hardin (2010)		
4.	Danny Freund (2008)	3.	Kenny Golladay (2013)		
5.	Jake Landry (2009)		Brady Trenbeath (2008)		
6.	Nate Ketteringham (2018)291	5.	Travis Toivonen (2019)		
7.	Keaton Studsrud (2016)	6.	Jameer Jackson (2012)		
8.	Keaton Studsrud (2017)		Alex Nichols (2008)		
9.	Joe Mollberg (2013)241		Noah Wanzek (2018)		
10.	Braden Hanson (2012)		Bo Belquist (2022)		
		10.	Greg Hardin (2013)		
	SS COMPLETIONS		Luke Stanley (2015)		
1.	Tommy Schuster (2022) 251		Noah Wanzek (2015)		
2.	Nate Ketteringham (2019)245		Garett Maag (2018)		
3.	Tommy Schuster (2021)		Garett Maag (2019)		
4.	Danny Freund (2008)		Bo Belquist (2021)		
5.	Jake Landry (2009)		Garett Maag (2022)		
6.	Braden Hanson (2012)				
7.	Nate Ketteringham (2018)	TOT	TAL TOUCHDOWNS SCORED		
8.	Keaton Studerud (2017)	1.	John Santiago (2015)		
9. 10.	Keaton Studsrud (2016) 150 Joe Mollberg (2013) 141	2.	Greg Hardin (2012)		
10.	Joe Moliberg (2013)141	3.	Jake Miller (2011)		
DΛC	SSING YARDS	4.	Josh Murray (2008)		
1.	Tommy Schuster (2022)2,730		Tyler Hoosman (2022)		
2.	Nate Ketteringham (2019)	6.	Mitch Sutton (2012)		
2. 3.	Tommy Schuster (2021)2,493	7.	Greg Hardin (2010)		
4.	Danny Freund (2008) 2,379		Brady Oliveira (2016)		
5.	Keaton Studsrud (2016) 2,027	9.	Kenny Golladay (2013)		
6.	Jake Landry (2009)		John Santiago (2016)		
7.	Braden Hanson (2012) 1,964		Otis Weah (2020)		
8.	Keaton Studsrud (2017) 1,887		Otis Weah (2021)		
9.	Nate Ketteringham (2018) 1,845				
10.	Joe Mollberg (2013)	TO	TAL POINTS SCORED		
		1.	John Santiago (2015)		
	MPLETION PERCENTAGE	2.			
	or more attempts)	3.	Reid Taubenheim (2016) 89		
1.	Danny Freund (2008) 71.9	4.	Jake Miller (2011)		
2.	Tommy Schuster (2022)68.8	5.	Zeb Miller (2012)		
3.	Braden Hanson (2012)	6.	Reid Taubenheim (2017) 77		
4.	Tommy Schuster (2020)	7.	Zeb Miller (2011)		
_	Tommy Schuster (2021)	8.	Reid Taubenheim (2015) 7		
6.	Nate Ketteringham (2019)64.1	9.	Josh Murray (2008)		
7.	Jake Landry (2010) 61.8 Ryan Bartels (2013) 61.1		Brandon Hellevang (2009) 72		
8. 9.	Keaton Studrsrud (2015)		Tyler Hoosman (2022)		
9. 10.			Brady Stevens (2022)		
10.	Dient Goska (2011)				
SIN	GLE-SEASON RECEPTIONS	ALL	-PURPOSE YARDS		
1.	Noah Wanzek (2019)	1.	John Santiago (2015)		
2.	Kenny Golladay (2013) 69	2.	Greg Hardin (2013)		
	Brady Trenbeath (2008) 69	3.	John Santiago (2017)		
4.	Greg Hardin (2013) 67	4.	Greg Hardin (2012)		
5.	Greg Hardin (2012)	5.	John Santiago (2016) 1,600		
6.	Bo Belquist (2022)	6.	Josh Murray (2008)		
7.	Garett Maag (2019)	7.	Ismael Bamba (2009)		
8.	Jameer Jackson (2012)	8.	Josh Murray (2010)		
9.	Ismael Bamba (2009)	9.	Jake Miller (2011)		
	Jameer Jackson (2013)	10.	Brady Oliveira (2018)		
	Noah Wanzek (2017)		1.1.1.1.2.2.2.2.2.2.2.2.2.2.2.2.2.2.2.2		
	Noah Wanzek (2018)	DI re	cords date back to 2008 unless noted.		



DIVISION I OVERALL CAREER RECORDS (SINCE 2008)

Linebacker Jaxson Turner shattered UND's Division I career sacks record with 22.0. He also racked up 6.0 sacks in 2021 to sit fourth in single-season sacks in UND's Division I history.

CAREER SOLO TACKLES

١.	Dominique Hawkins (2008-11) 159
2.	Jordan Canady (2017-21)154
3.	Cole Reyes (2013-17)146
4.	Will Ratelle (2011-15)
5.	Dan Hendrickson (2009-11)
6.	Donnell Rodgers (2016-19)118
	Jaxson Turner (2017-21)117
8.	Chavon Mackey (2010-13)116
9.	Baylee Carr (2011-14)
	Evan Holm (2016-21)109

CAREER ASSISTED TACKLES

1.	Noah Larson (2018-21)145
2.	Will Ratelle (2011-15)
3.	Donnell Rodgers (2016-19)123
4.	Connor O'Brien (2014-16) 94
5.	Jordan Canady (2017-21)
6.	Devon Krzanowski (2020-22) 92
7.	Jaxson Turner (2017-pres.) 89
8.	Jake Disterhaupt (2014-17) 82
9.	Cole Reyes (2013-17)
10.	Taj Rich (2012-16)
	Ben Peters (2011-14)

CAREER TOTAL TACKLES

1.	Will Ratelle (2011-15)
2.	Noah Larson (2018-21)245
3.	Donnell Rodgers (2016-19)241
4.	Cole Reyes (2013-17)225
5.	Jordan Canady (2017-21)247
6.	Jaxson Turner (2017-21)
7.	Dominique Hawkins (2008-11) 195
8.	Baylee Carr (2011-14)
	Devon Krzanowski (2020-22)
10.	Dan Hendrickson (2009-11) 172

CAREER SACKS

1.	Jaxson Turner (2017-21)22.0	
2.	Mason Bennett (2016-19)	
3.	Ross Brenneman (2009-12)18.5	
4.	Dominique Bennet (2010-13)13.0	
5.	Brandon Dranka (2014-17)	
	Ryan Kawowski (2008-10)	
7.	Jake Disterhaupt (2014-17)10.0	
8.	Austin Cieslak (2015-18)9.5	
	Ben McNaboe (2021-pres.) 9.5	
10.	Jay Nelson (2009-12)9.0	
	Donnell Rodgers (2016-19)9.0	
CAREER PASS BREAKUPS		

C

1.

2.	Evan Holm (2016-21)
3.	Dominique Hawkins (2008-11)
4.	Joel Schwenzfeier (2008-10)
5.	Chavon Mackey (2010-13)
	Jordan Canady (2017-21)
7.	Cole Reyes (2013-17)
	C.J. Siegel (2018-pres.)
9.	Kenny Watkins (2008-11)
10.	Torrey Hunt (2016-17)

CAREER INTERCEPTIONS (Since 2008)

1.	Joel Schwenzfeier (2008-10)
2.	Deion Harris (2014-18)
3.	Jordan Canady (2017-21)8
4.	Dominique Hawkins (2008-11)6
	Evan Holm (2016-21)6
6.	Cole Reyes (2013-17)5
	Hayden Galvin (2018-21)5
	C.J. Siegel (2018-pres.)
9.	Torrey Hunt (2016-17)4
	Chavon Mackey (2010-13)4

SINGLE-SEASON SOLO TACKLES

1.	Will Ratelle (2015)
2.	Dan Hendrickson (2011) 60
3.	Dylan Bakker (2016) 54
	Dan Hendrickson (2010) 54
5.	Jordan Canady (2019)
6.	Donnell Rodgers (2019)
7.	Cole Reyes (2015)50
8.	Curtis Dublanko (2009) 47
9.	Dominique Hawkins (2010) 46
10.	Will Ratelle (2014)
	Baylee Carr (2014) 45

SINGLE-SEASON ASSISTED TACKLES

1.	Donnell Rodgers (2019)
2.	Will Ratelle (2014)
3.	Noah Larson (2019)
4.	Taj Rich (2014)
5.	Will Ratelle (2015)
5.	Dylan Bakker (2016) 44
7.	Connor O'Brien (2015) 42
3.	Connor O'Brien (2016) 41
9.	Jake Rastas (2017)
	Noah Larson (2021)

SINGLE-SEASON TOTAL TACKLES

2.	Will Ratelle (2015)110
3.	Will Ratelle (2014)
4.	Dyan Bakker (2016)
	Jordan Canady (2019)
6.	Noah Larson (2019)
	Taj Rich (2014) 82
8.	Dan Hendrickson (2010)
9.	Dan Hendrickson (2011)
10.	Jake Rastas (2017)
SIN	GLE-SEASON SACKS
1.	Mason Bennett (2018)9.0
2.	Ross Brenneman (2011) 8.5
3.	Austin Cieslak (2018)6.5
	Ben McNaboe (2022)
	Den McNapoe (2022)
5.	Jaxson Turner (2021)
5. 6.	• •
	Jaxson Turner (2021)

Jaxson Turner (2020)......5.0 10. Dominique Bennett (2012)..............4.5

Jaxson Turner (2018) 4.5

Jaxson Turner (2019) 4.5 Josh Navratil (2020).................4.5

SINGLE-SEASON PASS BREAKUPS

	Deion Harris (2016)	14
	Deion Harris (2015)	14
3.	Torrey Hunt (2016)	13
ŀ.	Cole Reyes (2016)	1
5.	Evan Holm (2018)	10
	C.J. Siegel (2019)	10
7.	Alex Tillman (2014)	9
	Drake Otto (2008)	9
9.	Joel Schwenzfeier (2008)	8
	Joel Schwenzfeier (2009)	8
	Evan Holm (2020)	9

C.J. Siegel (2022)8

SINGLE-SEASON INTERCEPTIONS

(Since 1966)

11

1.	Deion Harris (2016)5
	Joel Schwenzfeier (2009)5
3.	Joel Schwenzfeier (2010)4
4.	Torrey Hunt (2016)
	Cole Reyes (2016)
	Dominique Hawkins (2008)
	Jordan Canady (2018)
3.	Mitch Kundrna (2011)2
	Dominique Hawkins (2009)2
	Daryl Brown (2011)
	Deion Harris (2015)
	Chris Hall (2010)
	Joel Schwenzfeier (2008)2
	Cam Hunt (2017)2
	Kenny Watkins (2009)
	Brian Labat (2016)
	Chuck Flowers (2017)
	Jade Lawrence (2019)2
	Noah Larson (2019)
	C.J. Siegel (2019)
	Jordan Canady (2020)
	Hayden Galvin (2020)
	1 1d y d C 11

Evan Holm (2021).....2 C.J. Siegel (2022)2 Wyatt Pedigo (2022)2

DI records date back to 2008.



DIVISION I OVERALL SEASON RECORDS (SINCE 2008)

CAI	REER PATS MADE
1.	Zeb Miller (2010-13)131-136
2.	Reid Taubenheim (2014-17)
3.	Brady Leach (2018-20)
4.	Brandon Hellevang (2008-09) 67-69
5.	Brady Stevens (2019-pres.)
6.	Adam Stage (2020-21)
7.	Tanner Naastad (2011-13)
CAI	REER FIELD GOALS MADE
1.	Reid Taubenheim (2014-17) 60/82
2.	Zeb Miller (2010-13)
3.	Brandon Hellevang (2008-09)
4.	Brady Leach (2018-20)
5.	Brady Stevens (2019-pres.)
6.	Adam Stage (2020-21) 8/10
CAI	REER PUNTS
1.	Cade Peterson (2018-22)
2.	Brett Cameron (2009-12)
3.	Austin Dussold (2016-17)
4.	Mitch Meindel (2013-15,17)
5.	Brandon Hellevang (2008-09) 96
6.	Connor Bolduc (2014,16)
SIN	GLE-SEASON PATS MADE
1.	Brady Stevens (2022)45
2.	Zeb Miller (2012)
3.	Reid Taubenheim (2016) 4
4.	Brandon Hellevang (2008) 40
5.	Reid Taubenheim (2015) 36
6.	Brady Leach (2018)
	Brady Leach (2019)
8.	Reid Taubenheim (2017) 32
9.	Zeb Miller (2010)
	7-l- Milley (2011)

SING	SINGLE-SEASON FIELD GOALS MADE		
1.	Reid Taubenheim (2014) 16		
	Reid Taubenheim (2016) 16		
3.	Brandon Hellevang (2009)		
	Reid Taubenheim (2017) 15		
	Zeb Miller (2011)		
6.	Reid Taubenheim (2015)		
7.	Zeb Miller (2012)		
	Brady Leach (2019) 12		
9.	Zeb Miller (2013)9		
	Zeb Miller (2010)9		
	Brady Stevens (2022)9		
CAR	CAREER PUNTING AVERAGE (Min. 70 att.)		

	Zeb Miller (2011)
5.	Reid Taubenheim (2015) 1
7.	Zeb Miller (2012)
	Brady Leach (2019) 1
9.	Zeb Miller (2013)
	Zeb Miller (2010)
	Brady Stevens (2022)
- A	REER PUNTING AVERAGE (Min. 70 att.)
CA 1.	
	Mitch Meindel (2013-15,17)
2.	Brandon Hellevang (2008-09) 41.9
3.	Austin Dussold (2016-17) 41.1
4.	Brett Cameron (2009-12) 40.6
5.	Connor Bolduc (2014,16) 39.0
5.	Cade Peterson (2018-22)
SIN	IGLE-SEASON PUNTS
1.	Connor Bolduc (2014) 8
2.	Austin Dussold (2016)
3.	Brett Cameron (2010) 6
4.	Brett Cameron (2011) 6
5.	Brandon Hellevang (2009) 5
5.	Brett Cameron (2012) 5
	Austin Dussold (2017)

Cade Peterson (2018) 52 10. Mitch Meindel (2015) 51

SINGLE-SEASON FONTING AVERAGE		
1.	Brett Cameron (2009)	
2.	Mitch Meindel (2015)	
3.	Brandon Hellevang (2009) 42.60	
4.	Brett Cameron (2012) 42.12	
5.	Austin Dussold (2016)	
6.	Mitch Meindel (2013) 41.71	
7.	Brandon Hellevang (2008) 41.14	
8.	Cade Peterson (2021) 40.37	
9.	Brett Cameron (2011) 40.17	
10.	Cade Peterson (2022)	

CINCLE-CEACON DUNTING AVERAGE

DI records date back to 2008.

DIVISION I RECORDS (SINCE 2008)

LOI	NGEST RUSHES (70-plus yards)	
1.	James Johannesson at Sacramento State (Oct. 20, 2018)	90
2.	John Santiago at UC Davis (Sept. 30, 2017)	81
	John Santiago vs. Northern Colorado (Nov. 14, 2015)	81
4.	John Santiago at Montana (Oct. 24, 2015)	80
5.	Jer Garman vs. Northern Arizona (Nov. 15, 2014)	78
6.	Austin Gordon at Sacramento State (Oct. 8, 2016)	76
7.	Josh Murray at Northwestern State (Sept. 25, 2010)	74
	Otis Weah at North Dakota State (Mar. 20, 2021)	74
9.	Tyler Hoosman at Weber State (Nov. 26, 2022)	
10.		
LON	NGEST PASS PLAYS (70-plus yards)	
1.	Jake Landry to Greg Hardin at Northern Illinois (Sept. 11, 2010)	85
2.	Braden Hansen to Greg Hardin vs. Montana (Oct. 20, 2012)	81
3.	Joe Mollberg to Greg Hardin at Portland State (Oct. 26, 2013)	80
4.	Keaton Studsrud to Luke Stanley vs. Cal Poly (Oct. 1, 2016)	74
5.	Ryan Bartels to Greg Hardin vs. South Dakota State (Sept. 7, 2013)	73

ALL-TIME MISCELLANEOUS RECORDS

LONGEST RUSH Bill Deutsch at Morningside (Sept. 28, 1974)
LONGEST RECEPTION Tracy Martin from at South Dakota State (Sept. 28, 1985)89
LONGEST FIELD GOAL Cameron Peterka vs. Pittsburg State (Nov. 24, 2001)59
LONGEST PUNT Jim Jarrett at South Dakota State (Oct. 11, 1958)
LONGEST KICKOFF RETURN Dan Martinsen at North Dakota State (Oct. 18, 1969)
LONGEST PUNT RETURN Alex Tillman vs. Portland State (Oct. 11, 2014)95
LONGEST INTERCEPTION RETURN Joel Schwenzfeier vs. Southern Litah (Oct. 9, 2010) 100



		PC	DSTSEASON SEASON RECORDS
CAI	REER RUSHING ATTEMPTS	CA	REER TOUCHDOWN PASSES
1.	Adam Roland (2001-04)	1.	Clay Wagner (1991-94)
2.	Jed Perkerewicz (1998-2001)	2.	Kelby Klosterman (1999-2002)
3.	Shannon Burnell (1990-93)	3.	Reed Manke (2003-06)
4.	Ross Almlie (1991-94)	4.	Corey Colehour (1964-66)
5.	Ryan Chappell (2006-07)	5.	John Bowenkamp (2001-04)
		Э.	
6.	Brandon Strouth (2003-06)	_	Tommy Schuster (2019-pres.)5
7.	Chris Beatty (2002-06)	7.	Joe Wilson (1999, 2001-03)
	Phillip Moore (1995-98) 41		Sean Greenwaldt (1995-98)
	Mike Deutsch (1970-72)	9.	Jay Gustafson (1971-73)2
10.	Kelby Klosterman (1999-2002)		Keaton Studsrud (2014-17)2
CA	REER RUSHING YARDS		REER COMPLETION PERCENTAGE
1.	Adam Roland (2001-04)	(Mi	n. 30 attempts and .485 pct.)
2.	Ryan Chappell (2006-07)	1.	Reed Manke (2003-06)
3.	Jed Perkerewicz (1998-2001) 565	2.	Joe Wilson (1999-2003)
4.	Shannon Burnell (1990-93)	3.	Tommy Schuster (2019-pres.)60.2
5.	Ross Almlie (1991-94)	4.	Danny Freund (2005-2008)59.6
6.	Brandon Strouth (2003-06)	5.	Chris Belmore (2003-06)58.8
7.	Phillip Moore (1995-98)	6.	Nate Ketteringham (2018-19)57.4
8.	Chris Beatty (2002-06)		John Bowenkamp (2001-04)57.4
9.	Dale Kasowski (1972-75)		Kelby Klosterman (1999-2002)57.4
10.	Otis Weah (2018-21)	9.	Corey Colehour (1964-66)54.9
	0.05 11-0.01 (2010 21) 1111111111111111111111111111111	10.	
CA	REER RUSHING TOUCHDOWNS		,,,,,,,,,,,,,,,,,,,,,,,,,,,,,,,,,,,,,,,
1.	Ryan Chappell (2006-07)	CA	REER PASS RECEPTIONS
	Adam Roland (2001-04)7	1.	Caleb Johnson (2001-04)
3.	Shannon Burnell (1990-93)	2.	Dan Grossman (2002-05)
4.	Brandon Brady (2005-08)2	3.	Weston Dressler (2004-07) 44
	Weston Dressler (2004-07)2	4.	Willis Stattelman (2000-03)
	Chris Beatty (2002-06)2	5.	Brady Trenbeath (2006-08)
	Gary Pietruszewski (1978-81)2	6.	Luke Schleusner (1998-2001)
	Dale Kasowski (1972-75)	7.	Ryan Leingang (1992-94)
	Pete Porinsh (1963-64, 66)2	8.	Garett Maag (2018-22)
	Otis Weah (2018-21)2	8.	Tom Hagert (1990-93)
		9.	Jesse Ahlers (2000-03)
CAI	REER PASS ATTEMPTS		Jesse Smith (1999-2002)
1.	Reed Manke (2003-06)		Dan Graf (1997-2001)
2.	Clay Wagner (1991-94)		Duit Graf (1997-2001)
3.	John Bowenkamp (2001-04)	CA	REER RECEIVING YARDS
4.	Chris Belmore (2003-06)	1.	Caleb Johnson (2001-04)
4 . 5.	Kelby Klosterman (1999-2002)	2.	Weston Dressler (2004-07)
5. 6.	Tommy Schuster (2019-pres.)88	2. 3.	Dan Grossman (2003-05)
	Corey Colehour (1964-66)	3. 4.	Brady Trenbeath (2006-08)
7.			Willis Stattelman (2000-03)
8.	Danny Freund (2005-08)	5.	
	Nate Ketteringham (2018-19)	6.	Luke Schleusner (1998-01)
10.	Tony Stein (1996-99)	7.	Jesse Smith (1999-02)
		8.	Tom Hagert (1990-93)257
CA	REER PASS COMPLETIONS	9.	Garett Maag (2018-22)
1.	Reed Manke (2003-06)	10.	Ryan Leingang (1992-94)176
2.	John Bowenkamp (2001-04)		
3.	Chris Belmore (2003-06) 70	CA	REER TOUCHDOWN RECEPTIONS
4.	Clay Wagner (1991-94) 65	1.	Jesse Smith (1999-02)5
5.	Kelby Klosterman (1999-02) 62	2.	Tom Hagert (1990-93)4
6.	Tommy Schuster (2019-pres.)53	3.	Weston Dressler (2004-07)
7.	Corey Colehour (1964-66)		Dan Graf (1997-01)3
8.	Danny Freund (2005-08)	5.	De'mun Mercer (2016-17)
9.	Nate Ketteringham (2018-19) 27		Brady Trenbeath (2006-08)
10.	Joe Wilson (1999, 01-03)		Dan Grossman (2003-05)2
_			John Kyvig (1998-01)
	REER PASSING YARDS		Mike Juhasz (1997-99)2
1.	Reed Manke (2003-06) 1,107		Josh Ostby (1993-95)2
2.	Kelby Klosterman (1999-2002) 873		Ryan Leingang (1992-94)2
3.	Clay Wagner (1991-94)		
4.	John Bowenkamp (2001-04)	CA	REER TOTAL TOUCHDOWNS SCORED
5.	Chris Belmore (2003-06)	1.	Ryan Chappell (2006-07)
6.	Tommy Schuster (2019-pres.) 623		Adam Roland (2001-04)7
7.	Corey Colehour (1964-66) 475	3.	Weston Dressler (2004-07) 5
8.	Danny Freund (2005-08)		Jesse Smith (1999-2002)5
9.	Joe Wilson (1999, 2001-03)	5.	Tom Hagert (1990-93)4

EASON SEASON RECORDS

CAREER TOUCHDOWN PASSES			
1.	Clay Wagner (1991-94)		
2.	Kelby Klosterman (1999-2002)		
3.	Reed Manke (2003-06)		
4.	Corey Colehour (1964-66)6		
5.	John Bowenkamp (2001-04)5		
	Tommy Schuster (2019-pres.)5		
7.	Joe Wilson (1999, 2001-03)3		
	Sean Greenwaldt (1995-98)3		
9.	Jay Gustafson (1971-73)2		
	Keaton Studsrud (2014-17)2		
	REER COMPLETION PERCENTAGE		
(Mi	n. 30 attempts and .485 pct.)		
1.	Reed Manke (2003-06)		
2.	Joe Wilson (1999-2003)		
3.	Tommy Schuster (2019-pres.)60.2		
4.	Danny Freund (2005-2008)59.6		
5.	Chris Belmore (2003-06)58.8		
6.	Nate Ketteringham (2018-19)		
	John Bowenkamp (2001-04)57.4		
	Kelby Klosterman (1999-2002)57.4		
9.	Corey Colehour (1964-66)		
10.	Kevin Klancher (1994-97)51.6		
	REER PASS RECEPTIONS		
1.	Caleb Johnson (2001-04)		
2.	Dan Grossman (2002-05)		
3.	Weston Dressler (2004-07)		
4. 5.	Willis Stattelman (2000-03)		
	Brady Trenbeath (2006-08)		
6. 7.	Luke Schleusner (1998-2001)		
8.	Garett Maag (2018-22)		
8. 9.	Tom Hagert (1990-93)		
9.	Jesse Smith (1999-2002)		
	Dan Graf (1997-2001)		
	2001/ 11		
CA	REER RECEIVING YARDS		
1.	Caleb Johnson (2001-04)648		
2.	Weston Dressler (2004-07) 463		
3.	Dan Grossman (2003-05)		
4.	Brady Trenbeath (2006-08) 402		
5.	Willis Stattelman (2000-03)		
6.	Luke Schleusner (1998-01) 284		
7.	Jesse Smith (1999-02)		
8.	Tom Hagert (1990-93)257		
9.	Garett Maag (2018-22)		
10.	Ryan Leingang (1992-94)		
	REER TOUCHDOWN RECEPTIONS		
1.	Jesse Smith (1999-02)		
2.	Tom Hagert (1990-93)		
3.	Weston Dressler (2004-07)		
_	Dan Graf (1997-01)		
5.	De'mun Mercer (2016-17)		
	Brady Trenbeath (2006-08)		
	Dan Grossman (2003-05)		
	Mike Juhasz (1997-99)		
	Josh Ostby (1993-95)		
	Ryan Leingang (1992-94)		
	,g 、 / 1/1		
CA	REER TOTAL TOUCHDOWNS SCORED		
1.	Ryan Chappell (2006-07)7		
	Adam Roland (2001-04)7		

	Pete Porinsh (1963-64, 66)	3
9.	Otis Weah (2018-21)	2
	De'mun Mercer (2016-17)	2
	Brady Trenbeath (2006-08)	2
	Chris Beatty (2002-06)	2
	Dan Grossman (2003-05)	2
	Travis Lueck (2003)	2
	John Kyvig (1998-2001)	2
	Mike Juhasz (1997-99)	2
	Phillip Moore (1995-98)	2
	Ryan Leingang (1992-94)	2
	Josh Ostby (1993-95)	2

CAREER TOTAL POINTS SCORED

١.	Jeff Glas (2002-05)	62
2.	Ryan Chappell (2006-07)	42
	Adam Roland (2001-04)	42
1.	Cameron Peterka (1998-2001)	38
5.	Brandon Hellevang (2006-09)	30
	Weston Dressler (2004-07)	30
	Jesse Smith (1999-2002)	30
3.	Tom Hagert (1990-93)	24
	Shannon Burnell (1990-93)	24
10.	Dan Graf (1997-2001)	18
	Darcy Dahlem (1991-93)	18
	Pata Parinch (1963-64, 66)	1 9

CAREER ALL-PURPOSE YARDS

1.	Weston Dressler (2004-07) 1,155
2.	Ryan Chappell (2006-07)
3.	Caleb Johnson (2001-04)648
4.	Jed Perkerewicz (1998-2001) 636
5.	Adam Roland (2001-04)608
6.	Shannon Burnell (1990-93)553
7.	Brandon Strouth (2003-06)
8.	Dan Grossman (2002-05)
9.	Willis Stattelman (2000-03)437
10.	Ross Almlie (1991-94)

Top 10 offensive playoff career records include all playoff games since 1965.



Cameron Peterka hit a school-record 59-yard field goal in a playoff victory over Pittsburg State in 2001. The kick stood as a NCAA Division II playoff record until 2009 and serves as the second-longest made field goal in DII playoff history.

Shannon Burnell (1990-93).....4



POSTSEASON SEASON RECORDS

SIN	GLE-SEASON RUSHING ATTEMPTS
1.	Adam Roland (2003) 94
2.	Jed Perkerewicz (2001)
3.	Ross Almlie (1994)
4.	Adam Roland (2004)
	Shannon Burnell (1993)
6.	Ryan Chappell (2006)
7.	Brandon Strouth (2004) 53
8.	Mike Deutsch (1972) 41
9.	Kelby Klosterman (2001)
10.	Shannon Burnell (1992)
	, , , , , , , , , , , , , , , , , , , ,
SIN	GLE-SEASON RUSHING YARDS
1.	Jed Perkerewicz (2001)
2.	Ryan Chappell (2006) 414
3.	Adam Roland (2003)
4.	Shannon Burnell (1993)
5.	Ross Almlie (1994)
6.	Brandon Strouth (2004)
7.	Adam Roland (2004)
8.	Ryan Chappell (2007)
9.	Otis Weah (2020)
10.	Phillip Moore (1998)
	GLE-SEASON RUSHING TOUCHDOWNS
1.	Ryan Chappell (2006)
2.	Adam Roland (2004)
3.	Adam Roland (2003)
4.	Otis Weah (2020)2
	Ryan Chappell (2007)
	Brandon Brady (2006)2
	Shannon Burnell (1992)
	Gary Pietruszewski (1979)
	Pete Porinsh (1966)2
 .	CLE CEACON DACC ATTEMPTS
	GLE-SEASON PASS ATTEMPTS
1.	Kelby Klosterman (2001)
2.	Chris Belmore (2004)
3.	Reed Manke (2006)
4.	John Bowenkamp (2003)
5.	Clay Wagner (1993)
6.	Reed Manke (2005)
7.	Clay Wagner (1994)
8.	Nate Ketteringham (2019)
9.	Tommy Schuster (2020)
10.	Tommy Schuster (2022)43

19000	

ln	2006,	Ryan	Cha	ppell	(20	006	-07)	set	UND	sing	le
se	ason p	oostsed	ison	recoi	ds	in	rush	ing	touch	ndow	ns
(fi	/e), tot	al toud	hdov	vns (f	îve)), to	tal p	oint	s scor	ed (3	0)
an	d all-p	urpose	yard	ls (50	0).						

SIN	GLE-SEASON PASS COMPLETIONS
1.	Reed Manke (2006)
2.	Chris Belmore (2004)
3.	Kelby Klosterman (2001) 62
4.	John Bowenkamp (2003) 57
5.	Clay Wagner (1993)
5.	Reed Manke (2005) 4
7.	Tommy Schuster (2020)29
3.	Danny Freund (2007)
٠.	Nate Ketteringham (2019)
10.	Tommy Schuster (2022)23
	GLE-SEASON PASSING YARDS
1.	Kelby Klosterman (2001)
2.	Reed Manke (2006)
3.	Chris Belmore (2004)
4.	John Bowenkamp (2003)594
	Clay Wagner (1993)
5.	Tommy Schuster (2020) 436
7.	Reed Manke (2005)
3.	Danny Freund (2007)
9.	Corey Colehour (1966)
10.	Nate Ketteringham (2019)269
CINI	GLE-SEASON TOUCHDOWN PASSES
). 1.	Kelby Klosterman (2001)
2.	Clay Wagner (1993)
3.	Reed Manke (2006)
4.	Clay Wagner (1994)
	Corey Colehour (1966)
5.	John Bowenkamp (2003)
	Joe Wilson (2003)
	Sean Greenwaldt (1998)
	Tommy Schuster (2022)
10.	Tommy Schuster (2020)
	John Bowenkamp (2004)
	Jay Gustafson (1972)
	GLE-SEASON COMPLETION PERCENTAGE
Mir	a. 30 attempts and .500 pct.)
1.	Reed Manke (2006)
2.	Tommy Schuster (2020)65.9
3.	Joe Wilson (2003)
4.	Reed Manke (2005)63.
5.	Danny Freund (2007)62.8
5.	John Bowenkamp (2003)62.0
7.	Chris Belmore (2004)61.9
3.	Corey Colehour (1966)
9.	Kelby Klosterman (2001)
	Nate Ketteringham (2019)57.4
SIN	GLE-SEASON PASS RECEPTIONS
1.	Caleb Johnson (2004) 4
2.	Willis Stattelman (2003)
z. 3.	Weston Dressler (2006)
٥.	Dan Grossman (2005)
-	Brady Trenbeath (2006)
	· · · · · · · · · · · · · · · · · · ·
5. s	
5.	Dan Grossman (2004)
5. 5. 7.	Luke Schleusner (2001)
5. 7.	Luke Schleusner (2001)
5. 7.	Luke Schleusner (2001) 16 Tom Hagert (1993) 16 Caleb Johnson (2003) 14
5. 7.	Luke Schleusner (2001) 16 Tom Hagert (1993) 16 Caleb Johnson (2003) 14 Dan Graf (2001) 14
5. 7.	Luke Schleusner (2001) 16 Tom Hagert (1993) 16 Caleb Johnson (2003) 14
5.	Luke Schleusner (2001) 16 Tom Hagert (1993) 16 Caleb Johnson (2003) 14 Dan Graf (2001) 14

SIN	GLE-SEASON RECEIVING YARDS
1.	Caleb Johnson (2004)
2.	Brady Trenbeath (2006)
3.	Jesse Smith (2001)
4.	Willis Stattelman (2003)
	Tom Hagert (1993)257
5.	Caleb Johnson (2003)
7.	Weston Dressler (2006)215
3.	Dan Grossman (2004) 209
9.	Luke Schleusner (2001)
10.	Dan Grossman (2005)
CIN	GLE-SEASON TOUCHDOWN RECEPTIONS
311 v	Jesse Smith (2001)5
2.	Tom Hagert (1993)
3.	Dan Graf (2001)
4.	De'mun Mercer (2016)
••	Brady Trenbeath (2006)
	Weston Dressler (2006)
	John Kyvig (2001)
	Mike Juhasz (1998)2
SIN	GLE-SEASON TOTAL TOUCHDOWNS
1.	Ryan Chappell (2006)
	Jesse Smith (2001)
3.	Adam Roland (2004)
	Tom Hagert (1993)4
5.	Weston Dressler (2006)
	Adam Roland (2003)
	Dan Graf (2001)
_	Pete Porinsh (1966)
9.	Otis Weah (2020)
	De'mun Mercer (2016)
	Ryan Chappell (2007)
	Brandon Brady (2006)
	Brady Trenbeath (2006)
	Travis Lueck (2003)
	John Kyvig (2001)
	Mike Juhasz (1998)
	Shannon Burnell (1993)
	Shannon Burnell (1992)
SIN	GLE-SEASON TOTAL POINTS SCORED
1.	Ryan Chappell (2006)
	Jesse Smith (2001)
3.	Cameron Peterka (2001)
4.	Jeff Glas (2004)
	Adam Roland (2004)
	Jeff Glas (2003)
	Tom Hagert (1993)
8.	Weston Dressler (2006)
	Adam Roland (2003)
	Pete Porinsh (1966)
	rete FOIIISII (1900) 10
SIN	GLE-SEASON ALL-PURPOSE YARDS
1.	Ryan Chappell (2006) 500
2.	Jed Perkerewicz (2001)
3.	Weston Dressler (2006)
4.	Shannon Burnell (1993)
5.	Caleb Johnson (2004)
6.	Adam Roland (2003)
7.	Ross Almlie (1994)
8.	Dan Graf (2001)341
9.	Travis Lueck (2003)
10.	Brandon Strouth (2003)

Top 10 offensive playoff season records include all playoff games since 1965.




POSTSEASON	SEASON	RECORDS
-------------------	--------	----------------

CAF	REER SOLO TACKLES
1.	Digger Anderson (2002-05) 49
2.	Jason Hoffschneider (2003-06) 41
3.	Mark Callahan (1993-96)
4.	Mike Mooney (1991-94)35
5.	Adam Stratton (2000-03)
	Tim Tibesar (1993-96)
7.	David Hillesheim (1992-95)
8.	Josh Brandsted (2002-05) 27
	Brent Johnson (1992-94) 27
10.	Danny Gagner (2002-05)
	Ryan Manke (2001-04)
	Craig Riendeau (1998-2001)

CAREER	ASSISTED	TACKI	_ES
---------------	-----------------	-------	-----

CAI	TEEN ASSISTED TACKEES
1.	Digger Anderson (2002-05)
2.	Mark Callahan (1993-96)
3.	Danny Gagner (2002-05)
4.	Tim Tibesar (1993-96)
	Devon Krzanowski (2020-22)
6.	Jake Nordick (2001-04)
7.	Robbie Meek (2004-07)
8.	Shane Duchscher (2002-05)
	Josh Brandsted (2002-05)
	Shane Duchscher (2002-05)
	Noah Larson (2017-21) 14



Digger Anderson (2002-06) is UND's leading tackler in every postseason category, both career and singleseason. In 2003 alone, he recorded 29 unassisted and 10 assisted tackles.

CAREER TOTAL TACKLES

١.	Digger Anderson (2002-05) 86
2.	Mark Callahan (1993-96) 60
3.	Jason Hoffschneider (2003-06)
4.	Tim Tibesar (1993-96) 50
5.	Mike Mooney (1991-94) 48
6.	Danny Gagner (2002-05)
7.	Josh Brandsted (2002-05) 41
8.	Adam Stratton (2000-03)
9.	Dan Ullsperger (2003-06) 38
10.	Rory Manke (2005-2008)
	David Hillesheim (1992-95) 35

CAF	REER SACKS
1.	Tyler Dahlen (2002-05)5.0
2.	Jason Peterson (2002-05)4.0
3.	Zachariah Babington-Johnson (2003-06)3.0
	Digger Anderson (2002-05)
5.	Noah Larson (2017-21)2.0
	Jaxson Turner (2017-21)2.0
	Josh Navratil (2019-pres.) 2.0
	Mason Bennett (2019) 2.0
	Bobby Stroup (2006-07)2.0
	Dan Ullsperger (2003-06)2.0
	Shane Duchscher (2002-05) 2.0
	Troy Newhouse (2001-04) 2.0
	Jeff Momerak (2000-02)2.0
	Eric Halverson (1999-02)2.0
	Josh Christofferson (2000-02) 2.0
	Josh Kotelnicki (1998-99, 2001)2.0
	Wes Atkinson (1996-99)2.0
	Mark Callahan (1993-96) 2.0
CAL	DEED DAKE DDEAKIDE
	REER PASS BREAKUPS
1.	Donovan Alexander (2004-07)

2.	Jason Hoffschneider (2003-06) 10
3.	Craig Riendeau (1998-2001)9
4.	Ryan Manke (2001-04)7
5.	Danny Gagner (2002-05)
	Eric Schmidt (1998-2001)6
7.	Dan Ullsperger (2003-06)5
8.	Adam Stratton (2000-03)4
	C.J. Siegel (2018-pres.)
10.	Rory Manke (2005-08)
	Michael Greenwood (2003-06)
	Jason Peterson (2002-05)
	Dustin Thornburg (1999-2002)
	Brant Grimos (1006-00)

CAREER INTERCEPTIONS

1.	Danny Gagner (2002-05)
2.	Jason Hoffschneider (2003-06) 4
	Ryan Manke (2001-04)
	Brent Johnson (1992-94)
5.	Dustin Thornburg (1999-2002)
5.	Rory Manke (2005-2008)
	Adam Stratton (2000-03)2
	Mike O'Neil (1998-2001)2

SINGLE-SEASON SOLO TACKLES

1.	Digger Anderson (2003)
2.	Craig Riendeau (2001)
3.	Adam Stratton (2003) 21
	Eric Schmidt (2001)
5.	Jason Hoffschneider (2003) 20
	Travis O'Neel (2001)
	Mark Callahan (1994) 20
8.	Mike Mooney (1994)
9.	Mike Mooney (1993)
	log Friederichs (1975)

SIN	GLE-SEASON ASSISTED TACKLES
1.	Digger Anderson (2004)
	Mark Callahan (1994)
3.	Noah Larson (2020)
4.	Tim Tibesar (1994)
	Mike Mooney (1994)
6.	Devon Krzanowski (2020)
7.	Kadon Kauppinen (2020)10
	Digger Anderson (2005)
	Jake Nordick (2004)
	Digger Anderson (2003)
	James Cheatham (1994)

SINGLE-SEASON TOTAL TACKLES

2.	Mark Callahan (1994)
3.	Digger Anderson (2004) 30
	Mike Mooney (1994)
5.	Craig Riendeau (2001)
6.	Tim Tibesar (1994)
7.	Adam Stratton (2003)
	Travis O'Neel (2001)
9.	Eric Schmidt (2001)
10.	Danny Gagner (2004)
	Jason Hoffschneider (2003) 23

1. Tyler Dahlen (2005) 4.0

SINGLE-SEASON SACKS

Noah Larson (2020)	2.0
Josh Navratil (2020)	2.0
Jaxson Turner (2020)	2.0
Mason Bennett (2019)	2.0
Bobby Stroup (2006)	2.0
Troy Newhouse (2004)	2.0
Jeff Momerak (2003)	2.0
Zachariah Babington-Johnson (2003)	2.0
Eric Halverson (2001)	2.0
Josh Christofferson (2001)	2.0
Wes Atkinson (1999)	2.0
Mark Callahan (1994)	2.0

SINGLE-SEASON PASS BREAKUPS

	Donovan Alexander (2005)	.!
	Ryan Manke (2004)	
	Craig Riendeau (2001)	
	Eric Schmidt (2001)	
5.	Danny Gagner (2004)	
	Jason Hoffschneider (2003)	
7.	Donovan Alexander (2007)	
	Donovan Alexander (2006)	
	Jason Hoffschneider (2004)	
	Dan Ullsperger (2003)	
	Adam Stratton (2003)	
	Dustin Thornburg (2001)	
	Brant Grimes (1999)	
	C I Siegel (2022)	

SINGLE-SEASON INTERCEPTIONS

١.	Dustin Thornburg (2001)
	Brent Johnson (1993)
3.	Rory Manke (2006)2
	Danny Gagner (2005)
	Danny Gagner (2004)
	Jason Hoffschneider (2004)2
	Ryan Manke (2004)2
	Jason Hoffschneider (2003)2
	Ryan Manke (2003)2
	Mike O'Neil (2001)

Defensive playoff records include all playoff games since 1975.



D	0	SI	۲C	F	Δ	S		N	J	5	F	Δ	5	0	N	2F		O	R	n	2
г	.,	-		_	~		u	711	w		Е	м	. 7	u	ıΝ	٦E	•	u	חו		J.7

1. 2. 3. 4. 5. 6. 7.	REER PATS MADE Brandon Hellevang (2006-09)
9.	Brady Stevens (2019-pres.) 4/4
10.	Tom Przybylski (1975-76)2/2
CAF	REER FIELD GOALS MADE
1.	Jeff Glas (2002-05)
2.	Cameron Peterka (1998-2001)
3.	Brandon Hellevang (2006-09)
4.	Darcy Dahlem (1991-93)3/8
5.	Brady Leach (2019)2/3
6.	Adam Stage (2020-21)
	Brady Stevens (2019-pres.)
	SEED DUNIE
	REER PUNTS
1.	Brent Halfmann (2004-07)
1. 2.	Brent Halfmann (2004-07)
1. 2. 3.	Brent Halfmann (2004-07). 55 Bret Bentow (2001-03). 29 Roger Bahl (1992-95). 19
1. 2. 3. 4.	Brent Halfmann (2004-07). 55 Bret Bentow (2001-03). 29 Roger Bahl (1992-95). 19 Cade Peterson (2019-22) 18
1. 2. 3. 4. 5.	Brent Halfmann (2004-07). 55 Bret Bentow (2001-03). 29 Roger Bahl (1992-95). 19 Cade Peterson (2019-22) 18 Darcy Dahlem (1991-93) 15
1. 2. 3. 4.	Brent Halfmann (2004-07). 55 Bret Bentow (2001-03). 29 Roger Bahl (1992-95). 19 Cade Peterson (2019-22) 18 Darcy Dahlem (1991-93) 15 Dan Hildebrandt (1999-2000) .8
1. 2. 3. 4. 5.	Brent Halfmann (2004-07). 55 Bret Bentow (2001-03) 29 Roger Bahl (1992-95). 19 Cade Peterson (2019-22) 18 Darcy Dahlem (1991-93) 15 Dan Hildebrandt (1999-2000) .8 John Conrad (1965-67) .7
1. 2. 3. 4. 5. 6.	Brent Halfmann (2004-07). 55 Bret Bentow (2001-03). 29 Roger Bahl (1992-95). 19 Cade Peterson (2019-22) 18 Darcy Dahlem (1991-93) 15 Dan Hildebrandt (1999-2000) .8
1. 2. 3. 4. 5. 6. 7.	Brent Halfmann (2004-07). 55 Bret Bentow (2001-03) 29 Roger Bahl (1992-95). 19 Cade Peterson (2019-22) 18 Darcy Dahlem (1991-93) 15 Dan Hildebrandt (1999-2000) .8 John Conrad (1965-67) .7 Austin Dussold (2016-17) .6
1. 2. 3. 4. 5. 6. 7. 8. 9.	Brent Halfmann (2004-07). 55 Bret Bentow (2001-03) 29 Roger Bahl (1992-95). 19 Cade Peterson (2019-22) 18 Darcy Dahlem (1991-93) 15 Dan Hildebrandt (1999-2000) .8 John Conrad (1965-67) .7 Austin Dussold (2016-17) .6 Tom Biolo (1979) .5 Jamie Gronowski (1972) .5
1. 2. 3. 4. 5. 6. 7. 8. 9.	Brent Halfmann (2004-07). 55 Bret Bentow (2001-03) 29 Roger Bahl (1992-95). 19 Cade Peterson (2019-22) 18 Darcy Dahlem (1991-93) 15 Dan Hildebrandt (1999-2000) 8 John Conrad (1965-67). 7 Austin Dussold (2016-17) 6 Tom Biolo (1979). 5 Jamie Gronowski (1972). 5 REER PUNTING AVERAGE
1. 2. 3. 4. 5. 6. 7. 8. 9. CAN	Brent Halfmann (2004-07). 55 Bret Bentow (2001-03) 29 Roger Bahl (1992-95). 19 Cade Peterson (2019-22) 18 Darcy Dahlem (1991-93) 15 Dan Hildebrandt (1999-2000) 8 John Conrad (1965-67). 7 Austin Dussold (2016-17) 6 Tom Biolo (1979). 5 Jamie Gronowski (1972). 5 REER PUNTING AVERAGE 1. 7 att.)
1. 2. 3. 4. 5. 6. 7. 8. 9. CAN (Mir 1.	Brent Halfmann (2004-07). 55 Bret Bentow (2001-03) 29 Roger Bahl (1992-95). 19 Cade Peterson (2019-22) 18 Darcy Dahlem (1991-93) 15 Dan Hildebrandt (1999-2000) 8 John Conrad (1965-67). 7 Austin Dussold (2016-17) 6 Tom Biolo (1979). 5 Jamie Gronowski (1972). 5 REER PUNTING AVERAGE 1. 7 att.) Bret Bentow (2001-03) .40.7
1. 2. 3. 4. 5. 6. 7. 8. 9. CAI (<i>Mir</i> 1. 2.	Brent Halfmann (2004-07). 55 Bret Bentow (2001-03) 29 Roger Bahl (1992-95). 19 Cade Peterson (2019-22) 18 Darcy Dahlem (1991-93) 15 Dan Hildebrandt (1999-2000) .8 John Conrad (1965-67)7 Austin Dussold (2016-17) .6 Tom Biolo (1979)5 Jamie Gronowski (1972)5 REER PUNTING AVERAGE 1. 7 att.) Bret Bentow (2001-03) 40.7 John Conrad (1965-67). 40.4
1. 2. 3. 4. 5. 6. 7. 8. 9. CAN (<i>Mir</i> 1. 2. 3.	Brent Halfmann (2004-07). 55 Bret Bentow (2001-03) 29 Roger Bahl (1992-95). 19 Cade Peterson (2019-22) 18 Darcy Dahlem (1991-93) 15 Dan Hildebrandt (1999-2000) 8 John Conrad (1965-67). 7 Austin Dussold (2016-17) 6 Tom Biolo (1979). 5 Jamie Gronowski (1972). 5 REER PUNTING AVERAGE 1. 7 att.) Bret Bentow (2001-03) 40.7 John Conrad (1965-67). 40.4 Cade Peterson (2019-22) 36.7
1. 2. 3. 4. 5. 6. 7. 8. 9. CAH (<i>Min</i> 1. 2. 3. 4.	Brent Halfmann (2004-07). 55 Bret Bentow (2001-03)
1. 2. 3. 4. 5. 6. 7. 8. 9. CAN (<i>Mir</i> 1. 2. 3.	Brent Halfmann (2004-07). 55 Bret Bentow (2001-03) 29 Roger Bahl (1992-95). 19 Cade Peterson (2019-22) 18 Darcy Dahlem (1991-93) 15 Dan Hildebrandt (1999-2000) 8 John Conrad (1965-67). 7 Austin Dussold (2016-17) 6 Tom Biolo (1979). 5 Jamie Gronowski (1972). 5 REER PUNTING AVERAGE 1. 7 att.) Bret Bentow (2001-03) 40.7 John Conrad (1965-67). 40.4 Cade Peterson (2019-22) 36.7

SIN	SINGLE-SEASON PATS MADE						
1.	Brandon Hellevang (2006)	3					
	Cameron Peterka (2001)	3					
3.	Jeff Glas (2003)	.9					
4.	Darcy Dahlem (1993)	3.					
	Adam Stage (2020)	3.					
6.	Jeff Glas (2004)	.6					
	Errol Mann (1966)	.6					
8.	Brandon Hellevang (2007)	.5					
	Jamie Gronowski (1972)	.5					
	Errol Mann (1965)	.5					

	E1101 Mailit (1903)
IN	GLE-SEASON FIELD GOALS MADE
	Jeff Glas (2004)
	Jeff Glas (2003)
8.	Jeff Glas (2005)
	Cameron Peterka (2001)4
· .	Brandon Hellevang (2007)3
	Darcy Dahlem (1993)3
' .	Brady Leach (2019)2
	Cameron Peterka (1999)2

9. Adam Stage (2020)1

	Brady Stevens (2022)1
SIN	GLE-SEASON PUNTS
1.	Brent Halfmann (2004)
2.	Bret Bentow (2003)
3.	Roger Bahl (1994) 14
4.	Bret Bentow (2001)
5.	Brent Halfmann (2005)
	Darcy Dahlem (1993)
7.	Brent Halfmann (2007)11
8.	Brent Halfmann (2006)
	Cade Peterson (2020)
10.	Dan Hildebrandt (1999)

SINGLE-SEASON PUNTING AVERAGE

1.	Todd Roush (1998)42.3
2.	Cade Peterson (2022)
3.	John Conrad (1965)41.0
4.	Bret Bentow (2001)40.9
5.	Bret Bentow (2003)40.6
6.	John Conrad (1966)40.0
7.	Austin Dussold (2016)38.7
8.	Tom Biolo (1979)38.6
9.	Brent Halfmann (2007)38.1
10.	Cade Peterson (2020)

Special team playoff records include all playoff games since 1965.



Bret Bentow set a UND postseason record when he averaged 40.7 yards per punt from 2001-03.



 ${\it UND fans showed up in full force at the 2001 NCAA\,D II national champions hip game in Florence, Ala.}$



OVERALL PROGRAM RECORDS

CAI	REER RUSHING ATTEMPTS
1.	Phillip Moore (1995-98) 1,101
2.	Shannon Burnell (1990-93)931
3.	Bill Deutsch (1973-76)698
4.	Jed Perkerewicz (1998-2001) 694
5.	Mike Deutsch (1970-72)
5. 6.	John Santiago (2015-18)
7.	Dale Kasowski (1972-75)
8.	Brady Oliveira (2015-18)
9.	Adam Roland (2001-04)
10.	Omar Mickens (1987-90)
CAI	REER RUSHING YARDS
1.	Phillip Moore (1995-98) 5,697 Shannon Burnell (1990-93) 4,710
2.	
3.	John Santiago (2015-18)
4.	Bill Deutsch (1973-76)
5.	Jed Perkerewicz (1998-2001) 2,938
6.	Ryan Chappell (2006-07) 2,893
7.	Brady Oliveira (2015-18) 2,822
8.	Dale Kasowski (1972-75) 2,578
9.	Milson Jones (1979-81) 2,432
10.	Mike Deutsch (1970-72) 2,468
CA	REER RUSHING TOUCHDOWNS
1.	Phillip Moore (1995-98) 51
2.	Shannon Burnell (1990-93)
	Dale Kasowski (1972-75)
4.	Mike Deutsch (1970-72)
5.	Ryan Chappell (2006-07)
	John Santiago (2015-18)
7.	Jed Perkerewicz (1998-2001)
8.	Adam Roland (2001-04)
9.	Brady Oliveira (2015-pres.)
10.	Bill Deutsch (1973-76)
	5 Deatsen (1975 76)
CAI	REER PASSES ATTEMPTED
	REER PASSES ATTEMPTED Tommy Schuster (2019-pres.) 958
1.	Tommy Schuster (2019-pres.) 958
1. 2.	Tommy Schuster (2019-pres.)
1. 2. 3.	Tommy Schuster (2019-pres.) 958 Todd Kovash (1987-90) 952 Kurt Otto (1985-87) 858
1. 2. 3. 4.	Tommy Schuster (2019-pres.) 958 Todd Kovash (1987-90) 952 Kurt Otto (1985-87) 858 Keaton Studsrud (2014-17) 765
1. 2. 3. 4. 5.	Tommy Schuster (2019-pres.) 958 Todd Kovash (1987-90) 952 Kurt Otto (1985-87) 858 Keaton Studsrud (2014-17) 765 Kelby Klosterman (1999-2002) 702
1. 2. 3. 4. 5. 6.	Tommy Schuster (2019-pres.) 958 Todd Kovash (1987-90) 952 Kurt Otto (1985-87) 858 Keaton Studsrud (2014-17) 765 Kelby Klosterman (1999-2002) 702 John Bowenkamp (2001-04) 699
1. 2. 3. 4. 5.	Tommy Schuster (2019-pres.) 958 Todd Kovash (1987-90) 952 Kurt Otto (1985-87) 858 Keaton Studsrud (2014-17) 765 Kelby Klosterman (1999-2002) 702 John Bowenkamp (2001-04) 699 Jay Gustafson (1971-73) 673
1. 2. 3. 4. 5. 6. 7.	Tommy Schuster (2019-pres.) 958 Todd Kovash (1987-90) 952 Kurt Otto (1985-87) 858 Keaton Studsrud (2014-17) 765 Kelby Klosterman (1999-2002) 702 John Bowenkamp (2001-04) 699 Jay Gustafson (1971-73) 673 Nate Ketteringham (2018-19) 673
1. 2. 3. 4. 5. 6. 7.	Tommy Schuster (2019-pres.) 958 Todd Kovash (1987-90) 952 Kurt Otto (1985-87) 858 Keaton Studsrud (2014-17) 765 Kelby Klosterman (1999-2002) 702 John Bowenkamp (2001-04) 699 Jay Gustafson (1971-73) 673 Nate Ketteringham (2018-19) 673 Corey Colehour (1964-66) 652
1. 2. 3. 4. 5. 6. 7.	Tommy Schuster (2019-pres.) 958 Todd Kovash (1987-90) 952 Kurt Otto (1985-87) 858 Keaton Studsrud (2014-17) 765 Kelby Klosterman (1999-2002) 702 John Bowenkamp (2001-04) 699 Jay Gustafson (1971-73) 673 Nate Ketteringham (2018-19) 673
1. 2. 3. 4. 5. 6. 7.	Tommy Schuster (2019-pres.) 958 Todd Kovash (1987-90) 952 Kurt Otto (1985-87) 858 Keaton Studsrud (2014-17) 765 Kelby Klosterman (1999-2002) 702 John Bowenkamp (2001-04) 699 Jay Gustafson (1971-73) 673 Nate Ketteringham (2018-19) 673 Corey Colehour (1964-66) 652 Chris Belmore (2003-06) 635
1. 2. 3. 4. 5. 6. 7. 9.	Tommy Schuster (2019-pres.) 958 Todd Kovash (1987-90) 952 Kurt Otto (1985-87) 858 Keaton Studsrud (2014-17) 765 Kelby Klosterman (1999-2002) 702 John Bowenkamp (2001-04) 699 Jay Gustafson (1971-73) 673 Nate Ketteringham (2018-19) 673 Corey Colehour (1964-66) 652 Chris Belmore (2003-06) 635 REER PASSES COMPLETED
1. 2. 3. 4. 5. 6. 7. 9. 10.	Tommy Schuster (2019-pres.) 958 Todd Kovash (1987-90) 952 Kurt Otto (1985-87) 858 Keaton Studsrud (2014-17) 765 Kelby Klosterman (1999-2002) 702 John Bowenkamp (2001-04) 699 Jay Gustafson (1971-73) 673 Nate Ketteringham (2018-19) 673 Corey Colehour (1964-66) 652 Chris Belmore (2003-06) 635 REER PASSES COMPLETED Tommy Schuster (2019-pres.) 635
1. 2. 3. 4. 5. 6. 7. 9. 10.	Tommy Schuster (2019-pres.) 958 Todd Kovash (1987-90) 952 Kurt Otto (1985-87) 858 Keaton Studsrud (2014-17) 765 Kelby Klosterman (1999-2002) 702 John Bowenkamp (2001-04) 699 Jay Gustafson (1971-73) 673 Nate Ketteringham (2018-19) 673 Corey Colehour (1964-66) 652 Chris Belmore (2003-06) 635 REER PASSES COMPLETED Tommy Schuster (2019-pres.) 635 Todd Kovash (1987-90) 526
1. 2. 3. 4. 5. 6. 7. 9. 10. CAI 1. 2. 3.	Tommy Schuster (2019-pres.) 958 Todd Kovash (1987-90) 952 Kurt Otto (1985-87) 858 Keaton Studsrud (2014-17) 765 Kelby Klosterman (1999-2002) 702 John Bowenkamp (2001-04) 699 Jay Gustafson (1971-73) 673 Nate Ketteringham (2018-19) 673 Corey Colehour (1964-66) 652 Chris Belmore (2003-06) 635 REER PASSES COMPLETED Tommy Schuster (2019-pres.) 635 Todd Kovash (1987-90) 526 Kurt Otto (1985-87) 445
1. 2. 3. 4. 5. 6. 7. 9. 10. CAI 1. 2. 3. 4.	Tommy Schuster (2019-pres.) 958 Todd Kovash (1987-90) 952 Kurt Otto (1985-87) 858 Keaton Studsrud (2014-17) 765 Kelby Klosterman (1999-2002) 702 John Bowenkamp (2001-04) 699 Jay Gustafson (1971-73) 673 Nate Ketteringham (2018-19) 673 Corey Colehour (1964-66) 652 Chris Belmore (2003-06) 635 REER PASSES COMPLETED Tommy Schuster (2019-pres.) 635 Todd Kovash (1987-90) 526 Kurt Otto (1985-87) 445 John Bowenkamp (2001-04) 430
1. 2. 3. 4. 5. 6. 7. 9. 10. CAI 1. 2. 3. 4. 5.	Tommy Schuster (2019-pres.) 958 Todd Kovash (1987-90) 952 Kurt Otto (1985-87) 858 Keaton Studsrud (2014-17) 765 Kelby Klosterman (1999-2002) 702 John Bowenkamp (2001-04) 699 Jay Gustafson (1971-73) 673 Nate Ketteringham (2018-19) 673 Corey Colehour (1964-66) 652 Chris Belmore (2003-06) 635 REER PASSES COMPLETED Tommy Schuster (2019-pres.) 635 Todd Kovash (1987-90) 526 Kurt Otto (1985-87) 445 John Bowenkamp (2001-04) 430 Keaton Studsrud (2014-17) 428
1. 2. 3. 4. 5. 6. 7. 9. 10. CAN 1. 2. 3. 4. 5. 6.	Tommy Schuster (2019-pres.) 958 Todd Kovash (1987-90) 952 Kurt Otto (1985-87) 858 Keaton Studsrud (2014-17) 765 Kelby Klosterman (1999-2002) 702 John Bowenkamp (2001-04) 699 Jay Gustafson (1971-73) 673 Nate Ketteringham (2018-19) 673 Corey Colehour (1964-66) 652 Chris Belmore (2003-06) 635 REER PASSES COMPLETED Tommy Schuster (2019-pres.) 635 Todd Kovash (1987-90) 526 Kurt Otto (1985-87) 445 John Bowenkamp (2001-04) 430 Keaton Studsrud (2014-17) 428 Danny Freund (2005-08) 426
1. 2. 3. 4. 5. 6. 7. 9. 10. CAN 1. 2. 3. 4. 5. 6. 7.	Tommy Schuster (2019-pres.) 958 Todd Kovash (1987-90) 952 Kurt Otto (1985-87) 858 Keaton Studsrud (2014-17) 765 Kelby Klosterman (1999-2002) 702 John Bowenkamp (2001-04) 699 Jay Gustafson (1971-73) 673 Nate Ketteringham (2018-19) 673 Corey Colehour (1964-66) 652 Chris Belmore (2003-06) 635 REER PASSES COMPLETED Tommy Schuster (2019-pres.) 635 Todd Kovash (1987-90) 526 Kurt Otto (1985-87) 445 John Bowenkamp (2001-04) 430 Keaton Studsrud (2014-17) 428 Danny Freund (2005-08) 426 Kelby Klosterman (1999-2002) 409
1. 2. 3. 4. 5. 6. 7. 9. 10. CAN 1. 2. 3. 4. 5. 6. 7. 8.	Tommy Schuster (2019-pres.) 958 Todd Kovash (1987-90) 952 Kurt Otto (1985-87) 858 Keaton Studsrud (2014-17) 765 Kelby Klosterman (1999-2002) 702 John Bowenkamp (2001-04) 699 Jay Gustafson (1971-73) 673 Nate Ketteringham (2018-19) 673 Corey Colehour (1964-66) 652 Chris Belmore (2003-06) 635 REER PASSES COMPLETED Tommy Schuster (2019-pres.) 635 Kurt Otto (1985-87) 445 John Bowenkamp (2001-04) 430 Keaton Studsrud (2014-17) 428 Danny Freund (2005-08) 426 Kelby Klosterman (1999-2002) 409 Nate Ketteringham (2018-19) 403
1. 2. 3. 4. 5. 6. 7. 9. 10. CAA11. 2. 3. 4. 5. 6. 7. 8. 9.	Tommy Schuster (2019-pres.) 958 Todd Kovash (1987-90) 952 Kurt Otto (1985-87) 858 Keaton Studsrud (2014-17) 765 Kelby Klosterman (1999-2002) 702 John Bowenkamp (2001-04) 699 Jay Gustafson (1971-73) 673 Nate Ketteringham (2018-19) 673 Corey Colehour (1964-66) 652 Chris Belmore (2003-06) 635 REER PASSES COMPLETED Tommy Schuster (2019-pres.) 635 Kurt Otto (1985-87) 445 John Bowenkamp (2001-04) 430 Keaton Studsrud (2014-17) 428 Danny Freund (2005-08) 426 Kelby Klosterman (1999-2002) 409 Nate Ketteringham (2018-19) 403 Chris Belmore (2003-06) 389
1. 2. 3. 4. 5. 6. 7. 9. 10. CAN 1. 2. 3. 4. 5. 6. 7. 8.	Tommy Schuster (2019-pres.) 958 Todd Kovash (1987-90) 952 Kurt Otto (1985-87) 858 Keaton Studsrud (2014-17) 765 Kelby Klosterman (1999-2002) 702 John Bowenkamp (2001-04) 699 Jay Gustafson (1971-73) 673 Nate Ketteringham (2018-19) 673 Corey Colehour (1964-66) 652 Chris Belmore (2003-06) 635 REER PASSES COMPLETED Tommy Schuster (2019-pres.) 635 Kurt Otto (1985-87) 445 John Bowenkamp (2001-04) 430 Keaton Studsrud (2014-17) 428 Danny Freund (2005-08) 426 Kelby Klosterman (1999-2002) 409 Nate Ketteringham (2018-19) 403
1. 2. 3. 4. 5. 6. 7. 9. 10. CAN 1. 2. 3. 4. 5. 6. 7. 8. 9. 10.	Tommy Schuster (2019-pres.) 958 Todd Kovash (1987-90) 952 Kurt Otto (1985-87) 858 Keaton Studsrud (2014-17) 765 Kelby Klosterman (1999-2002) 702 John Bowenkamp (2001-04) 699 Jay Gustafson (1971-73) 673 Nate Ketteringham (2018-19) 673 Corey Colehour (1964-66) 652 Chris Belmore (2003-06) 635 REER PASSES COMPLETED Tommy Schuster (2019-pres.) 635 Kurt Otto (1985-87) 445 John Bowenkamp (2001-04) 430 Keaton Studsrud (2014-17) 428 Danny Freund (2005-08) 426 Kelby Klosterman (1999-2002) 409 Nate Ketteringham (2018-19) 403 Chris Belmore (2003-06) 389 Kevin Klancher (1994-97) 356
1. 2. 3. 4. 5. 6. 7. 9. 10. CAI 1. 2. 3. 4. 5. 6. 7. 8. 9. 10. CAI	Tommy Schuster (2019-pres.) 958 Todd Kovash (1987-90) 952 Kurt Otto (1985-87) 858 Keaton Studsrud (2014-17) 765 Kelby Klosterman (1999-2002) 702 John Bowenkamp (2001-04) 699 Jay Gustafson (1971-73) 673 Nate Ketteringham (2018-19) 673 Corey Colehour (1964-66) 652 Chris Belmore (2003-06) 635 REER PASSES COMPLETED Tommy Schuster (2019-pres.) 635 Kurt Otto (1985-87) 445 John Bowenkamp (2001-04) 430 Keaton Studsrud (2014-17) 428 Danny Freund (2005-08) 426 Kelby Klosterman (1999-2002) 409 Nate Ketteringham (2018-19) 403 Chris Belmore (2003-06) 389 Kevin Klancher (1994-97) 356
1. 2. 3. 4. 5. 6. 7. 9. 10. CAI 1. 2. 3. 4. 5. 6. 7. 8. 9. 10. CAI 1. 1.	Tommy Schuster (2019-pres.) 958 Todd Kovash (1987-90) 952 Kurt Otto (1985-87) 858 Keaton Studsrud (2014-17) 765 Kelby Klosterman (1999-2002) 702 John Bowenkamp (2001-04) 699 Jay Gustafson (1971-73) 673 Nate Ketteringham (2018-19) 673 Corey Colehour (1964-66) 652 Chris Belmore (2003-06) 635 REER PASSES COMPLETED 635 Todd Kovash (1987-90) 526 Kurt Otto (1985-87) 445 John Bowenkamp (2001-04) 430 Keaton Studsrud (2014-17) 428 Danny Freund (2005-08) 426 Kelby Klosterman (1999-2002) 409 Nate Ketteringham (2018-19) 403 Chris Belmore (2003-06) 389 Kevin Klancher (1994-97) 356
1. 2. 3. 4. 5. 6. 7. 9. 10. CAN 1. 2. 9. 10. CAN 1. 2. CAN 1. 2. CAN 1. 2.	Tommy Schuster (2019-pres.) 958 Todd Kovash (1987-90) 952 Kurt Otto (1985-87) 858 Keaton Studsrud (2014-17) 765 Kelby Klosterman (1999-2002) 702 John Bowenkamp (2001-04) 699 Jay Gustafson (1971-73) 673 Nate Ketteringham (2018-19) 673 Corey Colehour (1964-66) 652 Chris Belmore (2003-06) 635 REER PASSES COMPLETED 635 Todd Kovash (1987-90) 526 Kurt Otto (1985-87) 445 John Bowenkamp (2001-04) 430 Keaton Studsrud (2014-17) 428 Danny Freund (2005-08) 426 Kelby Klosterman (1999-2002) 409 Nate Ketteringham (2018-19) 403 Chris Belmore (2003-06) 389 Kevin Klancher (1994-97) 356 REER PASSING YARDS Tommy Schuster (2019-pres.) 6,819 Todd Kovash (1987-90) 6,234
1. 2. 3. 4. 5. 6. 7. 9. 10. CAI 1. 2. 3. 4. 5. 6. 7. 8. 9. 10. CAI 1. 2. 3.	Tommy Schuster (2019-pres.) 958 Todd Kovash (1987-90) 952 Kurt Otto (1985-87) 858 Keaton Studsrud (2014-17) 765 Kelby Klosterman (1999-2002) 702 John Bowenkamp (2001-04) 699 Jay Gustafson (1971-73) 673 Nate Ketteringham (2018-19) 673 Corey Colehour (1964-66) 652 Chris Belmore (2003-06) 635 REER PASSES COMPLETED Tommy Schuster (2019-pres.) 635 Todd Kovash (1987-90) 526 Kurt Otto (1985-87) 445 John Bowenkamp (2001-04) 430 Keaton Studsrud (2014-17) 428 Danny Freund (2005-08) 426 Kelby Klosterman (1999-2002) 409 Nate Ketteringham (2018-19) 403 Chris Belmore (2003-06) 389 Kevin Klancher (1994-97) 356 REER PASSING YARDS Tommy Schuster (2019-pres.) 6,819 Todd Kovash (1987-90) 6,234 Keaton Studsrud (2014-17) 5,452
1. 2. 3. 4. 5. 6. 7. 9. 10. CAI 1. 2. 3. 4. 5. 6. 7. 8. 9. 10. CAI 1. 2. 3. 4. 4. 6. 7. 8. 9. 10. CAI 1. 2. 3. 4. 6. 7. 8. 9. 10. CAI 1. 2. 3. 4. 9. 10. CAI 1. 2. 3. 4. 9. 10. 10. 10. 10. 10. 10. 10. 10. 10. 10	Tommy Schuster (2019-pres.) 958 Todd Kovash (1987-90) 952 Kurt Otto (1985-87) 858 Keaton Studsrud (2014-17) 765 Kelby Klosterman (1999-2002) 702 John Bowenkamp (2001-04) 699 Jay Gustafson (1971-73) 673 Nate Ketteringham (2018-19) 673 Corey Colehour (1964-66) 652 Chris Belmore (2003-06) 635 REER PASSES COMPLETED 635 Todd Kovash (1987-90) 526 Kurt Otto (1985-87) 445 John Bowenkamp (2001-04) 430 Keaton Studsrud (2014-17) 428 Danny Freund (2005-08) 426 Kelby Klosterman (1999-2002) 409 Nate Ketteringham (2018-19) 403 Chris Belmore (2003-06) 389 Kevin Klancher (1994-97) 356 REER PASSING YARDS Tommy Schuster (2019-pres.) 6,819 Todd Kovash (1987-90) 6,234 Keaton Studsrud (2014-17) 5,452 Kelby Klosterman (1999-2002) 5,404
1. 2. 3. 4. 5. 6. 7. 9. 10. CAI 1. 2. 3. 4. 5. 6. 7. 8. 9. 10. CAI 1. 2. 3. 4. 5. 6. 7. 8. 9. 10. CAI 1. 2. 3. 4. 5.	Tommy Schuster (2019-pres.) 958 Todd Kovash (1987-90) 952 Kurt Otto (1985-87) 858 Keaton Studsrud (2014-17) 765 Kelby Klosterman (1999-2002) 702 John Bowenkamp (2001-04) 699 Jay Gustafson (1971-73) 673 Nate Ketteringham (2018-19) 673 Corey Colehour (1964-66) 652 Chris Belmore (2003-06) 635 REER PASSES COMPLETED 635 Todd Kovash (1987-90) 526 Kurt Otto (1985-87) 445 John Bowenkamp (2001-04) 430 Keaton Studsrud (2014-17) 428 Danny Freund (2005-08) 426 Kelby Klosterman (1999-2002) 409 Nate Ketteringham (2018-19) 403 Chris Belmore (2003-06) 389 Kevin Klancher (1994-97) 356 REER PASSING YARDS Tommy Schuster (2019-pres.) 6,819 Todd Kovash (1987-90) 6,234 Keaton Studsrud (2014-17) 5,452 Kelby Klosterman (1999-2002) 5,404 Danny Freun
1. 2. 3. 4. 5. 6. 7. 9. 10. CAI 1. 2. 3. 4. 5. 6. 7. 8. 9. 10. CAI 1. 2. 3. 4. 5. 6. 6. 6. 7. 6. 6.	Tommy Schuster (2019-pres.) 958 Todd Kovash (1987-90) 952 Kurt Otto (1985-87) 858 Keaton Studsrud (2014-17) 765 Kelby Klosterman (1999-2002) 702 John Bowenkamp (2001-04) 699 Jay Gustafson (1971-73) 673 Nate Ketteringham (2018-19) 673 Corey Colehour (1964-66) 652 Chris Belmore (2003-06) 635 REER PASSES COMPLETED 635 Todd Kovash (1987-90) 526 Kurt Otto (1985-87) 445 John Bowenkamp (2001-04) 430 Keaton Studsrud (2014-17) 428 Danny Freund (2005-08) 426 Kelby Klosterman (1999-2002) 409 Nate Ketteringham (2018-19) 403 Chris Belmore (2003-06) 389 Kevin Klancher (1994-97) 356 REER PASSING YARDS Tommy Schuster (2019-pres.) 6,819 Todd Kovash (1987-90) 6,234 Keaton Studsrud (2014-17) 5,452 Kelby Klosterman (1999-2002) 5,404
1. 2. 3. 4. 5. 6. 7. 9. 10. CAI 1. 2. 3. 4. 5. 6. 7. 8. 9. 10. CAI 1. 2. 3. 4. 5. 6. 7. 7. 8. 9. 10. CAI 1. 2. 3. 4. 5. 6. 7. 9. 10. CAI 1. 2. 3. 4. 5. 6. 7. 9. 10. 10. 10. 10. 10. 10. 10. 10. 10. 10	Tommy Schuster (2019-pres.) 958 Todd Kovash (1987-90) 952 Kurt Otto (1985-87) 858 Keaton Studsrud (2014-17) 765 Kelby Klosterman (1999-2002) 702 John Bowenkamp (2001-04) 699 Jay Gustafson (1971-73) 673 Nate Ketteringham (2018-19) 673 Corey Colehour (1964-66) 652 Chris Belmore (2003-06) 635 REER PASSES COMPLETED Tommy Schuster (2019-pres.) 635 Todd Kovash (1987-90) 526 Kurt Otto (1985-87) 445 John Bowenkamp (2001-04) 430 Keaton Studsrud (2014-17) 428 Danny Freund (2005-08) 426 Kelby Klosterman (1999-2002) 409 Nate Ketteringham (2018-19) 403 Chris Belmore (2003-06) 389 Kevin Klancher (1994-97) 356 REER PASSING YARDS Tommy Schuster (2019-pres.) 6,819 Todd Kovash (1987-90) 6,234 Keaton Studsrud (2014-17) 5,452
1. 2. 3. 4. 5. 6. 7. 9. 10. CAN 1. 2. 3. 4. 5. 6. 7. 8. 9. 10. CAN 1. 2. 3. 4. 5. 6. 7. 8. 9. 10.	Tommy Schuster (2019-pres.) 958 Todd Kovash (1987-90) 952 Kurt Otto (1985-87) 858 Keaton Studsrud (2014-17) 765 Kelby Klosterman (1999-2002) 702 John Bowenkamp (2001-04) 699 Jay Gustafson (1971-73) 673 Nate Ketteringham (2018-19) 673 Corey Colehour (1964-66) 652 Chris Belmore (2003-06) 635 REER PASSES COMPLETED 635 Todd Kovash (1987-90) 526 Kurt Otto (1985-87) 445 John Bowenkamp (2001-04) 430 Keaton Studsrud (2014-17) 428 Danny Freund (2005-08) 426 Kelby Klosterman (1999-2002) 409 Nate Ketteringham (2018-19) 403 Chris Belmore (2003-06) 389 Kevin Klancher (1994-97) 356 REER PASSING YARDS Tommy Schuster (2019-pres.) 6,819 Todd Kovash (1987-90) 6,234 Keaton Studsrud (2014-17) 5,452 Kelby Klosterman (1999-2002) 5,404
1. 2. 3. 4. 5. 6. 7. 9. 10. CAI 1. 2. 3. 4. 5. 6. 7. 8. 9. 10. CAI 1. 2. 3. 4. 5. 6. 7. 7. 8. 9. 10. CAI 1. 2. 3. 4. 5. 6. 7. 9. 10. CAI 1. 2. 3. 4. 5. 6. 7. 9. 10. 10. 10. 10. 10. 10. 10. 10. 10. 10	Tommy Schuster (2019-pres.) 958 Todd Kovash (1987-90) 952 Kurt Otto (1985-87) 858 Keaton Studsrud (2014-17) 765 Kelby Klosterman (1999-2002) 702 John Bowenkamp (2001-04) 699 Jay Gustafson (1971-73) 673 Nate Ketteringham (2018-19) 673 Corey Colehour (1964-66) 652 Chris Belmore (2003-06) 635 REER PASSES COMPLETED Tommy Schuster (2019-pres.) 635 Todd Kovash (1987-90) 526 Kurt Otto (1985-87) 445 John Bowenkamp (2001-04) 430 Keaton Studsrud (2014-17) 428 Danny Freund (2005-08) 426 Kelby Klosterman (1999-2002) 409 Nate Ketteringham (2018-19) 403 Chris Belmore (2003-06) 389 Kevin Klancher (1994-97) 356 REER PASSING YARDS Tommy Schuster (2019-pres.) 6,819 Todd Kovash (1987-90) 6,234 Keaton Studsrud (2014-17) 5,452

	at A.
WOOD ES DITEL	B WA

is now the all-time leader at UND for pass completions

Tommy Schuster shattered career records in 2022 and (635) and passing yardage (6,819) in a career. **CAREER TOUCHDOWN PASSES** Kelby Klosterman (1999-02)...... 58 Kevin Klancher (1994-97)..... 52 3. Danny Freund (2005-08) 47 4. Tommy Schuster (2019-pres.)......44 Chris Belmore (2003-06) 42 Jay Gustafson (1971-73)...... 42 Corey Colehour (1964-66) 42 8 Keaton Studsrud (2014-17)................ 36 10. John Bowenkamp (2001-04) 34 **CAREER COMPLETION PCT.** (Min. 100 attempts and .500 pct.) Danny Freund (2005-08) 69.8 2 Reed Manke (2003-06) 67.2 3. Tommy Schuster (2019-pres.)...........66.3 John Bowenkamp (2001-04) 61.5 Chris Belmore (2003-06) 61.3 5. 6. Nate Ketteringham (2018-19)60.0 7. Jake Landry (2007-10)..... 59.8 Joe Mollberg (2013-16)58.5 8. Kelby Klosterman (1999-02) 58.3 10. Brent Goska (2009-11)58.0 **CAREER PASS EFFICIENCY RATING** 1. Danny Freund (2005-08) 163.14 Kelby Klosterman (1999-2002) 145.92 3. 4. Reed Manke (2003-06) 145.03 Kevin Klancher (1994-97)..... 143.05 6. Joe Wilson (1999-2003) 138.27 7. Tommy Schuster (2019-pres.)...... 137.47 **CAREER RECEPTIONS** Weston Dressler (2004-07) 243 3. Noah Wanzek (2016-19)......203 5. 6. 8. Ron Gustafson (1971-74)......144

CAR	EER RECEIVING YARDS
1.	Greg Hardin (2010-12) 3,583
2.	Weston Dressler (2004-07) 3,382
3.	Noah Wanzek (2016-19)
4.	Brady Trenbeath (2006-08)
5.	Ron Gustafson (1971-74)
6.	Garett Maag (2018-22) 2,205
7.	Jesse Smith (1999-2002) 2,124
8.	Dan Graf (1997-2001) 1,979
9.	Dan Grossman (2002-05)
10.	Tim Gelinske (1989-92)
	EER TOUCHDOWN RECEPTIONS
1.	Weston Dressler (2004-07)
2.	Greg Hardin (2010-12)
3.	Dan Graf (1997-2001)
4.	Jeff McElroy (1994-95)
5.	Jesse Smith (1999-2002)
	Tracy Martin (1984-86)
	Ron Gustafson (1971-74)
	Garett Maag (2018-22)
0	Mike Juhasz (1996-99)
9.	, ,
	Noah Wanzek (2016-19)
CAR	EER TOTAL TOUCHDOWNS SCORED Phillip Moore (1995-98)
	Weston Dressler (2004-07)
2.	
3.	Shannon Burnell (1990-93)
4.	Dale Kasowski (1972-75)
	Mike Deutsch (1970-72)
6.	Greg Hardin (2010-12)
7.	Ryan Chappell (2006-07)
	John Santiago (2015-18)
9.	Ron Gustafson (1971-74)
10.	Dan Graf (1997-2001)
	Willis Jacox (1983-86)
	Pete Porinsh (1963-64, 66)
	reter offisit (1903-04, 00)
CAR 1.	Jeff Glas (2002-05)
2.	Cameron Peterka (1998-2001)
3.	Brandon Hellevang (2006-09)
4.	Phillip Moore (1995-98)
5.	Zeb Miller (2010-13)
6.	Weston Dressler (2004-07) 264
7.	Shannon Burnell (1990-93)246
8.	Pat Beaty (1985-88)
9.	Dale Kasowski (1972-75)
10.	Mike Deutsch (1970-72)222
CAR	EER TOTAL ALL-PURPOSE YARDS
1.	Weston Dressler (2004-07) 7,072
2.	John Santiago (2015-18) 6,567
3.	Phillip Moore (1995-98) 5,857
3. 4.	Shannon Burnell (1990-93)
5.	Greg Hardin (2010-13) 5,052

All top 10 lists on this page include both regular season and postseason games. All records date back to 1954 unless noted.

10. Dale Kasowski (1972-75) 3,550

Ryan Chappell (2006-07) 3,932

Dan Graf (1997-2001) 3,779

Mike Deutsch (1970-72).................. 3,621

7.

Willis Stattelman (2000-03)......140 Bo Belquist (2020-pres.)..... 140



OVERALL PROGRAM RECORDS

SIN	GLE-SEASON RUSHING ATTEMPTS	SIN	GLE-SEASON PASS ATTEMPTS
1.	Phillip Moore (1998)	1.	Kurt Otto (1986)
2.	Shannon Burnell (1993)	2.	Kelby Klosterman (2001)
3.	Mike Deutsch (1972)	3.	Nate Ketteringham (2019)382
4.	Phillip Moore (1997)	4.	John Bowenkamp (2003)
5.	Shannon Burnell (1992)	5.	Tommy Schuster (2022) 365
	Shannon Burnell (1991)	6.	Tommy Schuster (2021)
7.	Phillip Moore (1996)	7.	Todd Kovash (1989)359
8.	Chris Beatty (2005)	8.	Corey Colehour (1966)
9.	Adam Roland (2004)	9.	Tony Stein (1999)
). 10.	Adam Roland (2004)	10.	Danny Freund (2007)
10.	Additi Notatia (2003)		Todd Kovash (1988)
CINI	CLE CEACON PUCLUNG VAPPO		1044 1074311 (1700)
	GLE-SEASON RUSHING YARDS	SIN	GLE-SEASON PASS COMPLETIONS
1.	Phillip Moore (1997)	1.	Tommy Schuster (2022)
2.	Phillip Moore (1998) 1,722	2.	Nate Ketteringham (2019)
3.	Ryan Chappell (2007) 1,640	3.	John Bowenkamp (2003)240
4.	Shannon Burnell (1993) 1,589		
5.	Shannon Burnell (1991) 1,461	4.	Kelby Klosterman (2001)
6.	John Santiago (2015) 1,459	_	Tommy Schuster (2021)
7.	Phillip Moore (1996) 1,283	6.	Danny Freund (2008)
8.	Ryan Chappell (2006) 1,253	7.	Danny Freund (2007) 209
9.	Bill Deutsch (1975)	8.	Kurt Otto (1986)
10.	Bill Deutsch (1974)	9.	Reed Manke (2006)
10.	Dill Dedisci (17/4)	10.	Todd Kovash (1989)191
1		SIN	GLE-SEASON PASSING YARDS
		1.	Kelby Klosterman (2001) 2,961
	AND THE RESERVE OF THE PARTY OF	2.	Danny Freund (2007)
		3.	John Bowenkamp (2003) 2,841
	THE PERSON NAMED IN COLUMN TWO IS NOT THE OWNER, THE OW	4.	Tommy Schuster (2022)2,730
	The second	5.	Nate Ketteringham (2019) 2,612
	(CONT. COMMON TO THE CO.	6.	Tommy Schuster (2021)2,493
		7.	Corey Colehour (1966)
		8.	Danny Freund (2008)
3	A CONTRACTOR OF THE PARTY OF TH	9.	
-			Tony Stein (1999)
	A STATE OF THE STA	10.	Reed Manke (2006) 2,198
			CLE CEACON COMPLETION DEDCENTAGE
			GLE-SEASON COMPLETION PERCENTAGE
line.			0 or more attempts)
		1.	Danny Freund (2008) 71.9
		2.	Tommy Schuster (2022)68.8
A 4:1.	Deutsch (1070 73) act the account living lands	3.	Reed Manke (2006) 68.7
	e Deutsch (1970-72) set the overall single-season	4.	Braden Hanson (2012)
	ord when he scored 28 TDs during the 1972 season.	5.	Danny Freund (2007) 67.9
	t same year, he set the UND single-game record	6.	Tommy Schuster (2020)65.5
with	n six rushing TDs against Montana (Sept. 16).		Tommy Schuster (2021)65.5
		8.	Reed Manke (2005) 65.0
SIN	GLE-SEASON RUSHING TOUCHDOWNS	9.	John Bowenkamp (2003) 64.3
1.	Mike Deutsch (1972)	10.	
2.	Dale Kasowski (1975)		3 . , ,
3.	John Santiago (2015)	SIN	GLE-SEASON RECEPTIONS
4.	Ryan Chappell (2006)	1.	Willis Stattelman (2003)
٦.	Phillip Moore (1998)	2.	Weston Dressler (2006)90
6	•	3.	Dan Grossman (2005)
6.	Ryan Chappell (2007)	3. 4.	Mike Juhasz (1999)
	Phillip Moore (1997)		Caleb Johnson (2004)
_	Shannon Burnell (1991)	5.	
9.	Phillip Moore (1995)	6.	Weston Dressler (2007)
	Jake Miller (2011)	7.	Dan Graf (2001)
		•	Noah Wanzek (2019)
SIN	GLE-SEASON TOUCHDOWN PASSES	9.	Jesse Smith (2002)
1.	Kelby Klosterman (2001)	10.	Brady Trenbeath (2008)
١.			Tracy Martin (1986) 69
2.	Danny Freund (2007)		11acy Wartin (1500)
2.	Danny Freund (2008)	SIN	GLE-SEASON RECEIVING YARDS
2.	Danny Freund (2008) 23 John Bowenkamp (2003) 23	SIN 1.	
2.	Danny Freund (2008) 23 John Bowenkamp (2003) 23 Corey Colehour (1966) 23		GLE-SEASON RECEIVING YARDS
2. 3.	Danny Freund (2008) 23 John Bowenkamp (2003) 23 Corey Colehour (1966) 23 Tommy Schuster (2022) 20	1.	GLE-SEASON RECEIVING YARDS Weston Dressler (2007)
2.	Danny Freund (2008) 23 John Bowenkamp (2003) 23 Corey Colehour (1966) 23 Tommy Schuster (2022) 20 Reed Manke (2006) 19	1. 2.	GLE-SEASON RECEIVING YARDS Weston Dressler (2007)
2. 3.	Danny Freund (2008) 23 John Bowenkamp (2003) 23 Corey Colehour (1966) 23 Tommy Schuster (2022) 20	1. 2. 3.	GLE-SEASON RECEIVING YARDS Weston Dressler (2007)



Weston Dressler hauled in a school-record 16 touchdown passes in 2006 and 1,272 receiving yards in 2007. Both those records still stand today.

SIN	IGLE-SEASON TOUCHDOWN RECEPTIONS
1.	Weston Dressler (2006)
2.	Greg Hardin (2012)
3.	Weston Dressler (2007)
4.	Dan Graf (2001)
5.	Jeff McElroy (1995)
6.	Ron Gustafson (1973)
0.	Peter Porinsh (1966)
8.	Greg Hardin (2010)9
0.	Jesse Smith (2001)
	Mike Juhasz (1999)9
	Jeff McElroy (1994)
	Josh Ostby (1994)9
	Tracy Martin (1986)
	11acy Wartin (1500)
SIN	GLE-SEASON TOTAL TOUCHDOWNS SCORED
1.	Mike Deutsch (1972)
2.	Peter Porinsh (1966)
3.	Ryan Chappell (2007)
	Weston Dressler (2006)
	Dale Kasowski (1975)
6.	John Santiago (2015)
	Phillip Moore (1998)
8.	Ryan Chappell (2006)
	Shannon Burnell (1993)
	Greg Hardin (2012)
	IGLE-SEASON TOTAL POINTS SCORED
1.	Mike Deutsch (1972)
1. 2.	Mike Deutsch (1972) 168 Jeff Glas (2005) 138
1. 2. 3.	Mike Deutsch (1972) 168 Jeff Glas (2005) 138 Cameron Peterka (2001) 121
1. 2. 3. 4.	Mike Deutsch (1972) 168 Jeff Glas (2005) 138 Cameron Peterka (2001) 121 Pete Porinsh (1966) 120
1. 2. 3. 4. 5.	Mike Deutsch (1972) 168 Jeff Glas (2005) 138 Cameron Peterka (2001) 121 Pete Porinsh (1966) 120 Dale Kasowski (1975) 106
1. 2. 3. 4. 5.	Mike Deutsch (1972) 168 Jeff Glas (2005) 138 Cameron Peterka (2001) 121 Pete Porinsh (1966) 120 Dale Kasowski (1975) 106 Jeff Glas (2004) 105
1. 2. 3. 4. 5. 6. 7.	Mike Deutsch (1972) 168 Jeff Glas (2005) 138 Cameron Peterka (2001) 121 Pete Porinsh (1966) 120 Dale Kasowski (1975) 106 Jeff Glas (2004) 105 Brandon Hellevang (2007) 103
1. 2. 3. 4. 5.	Mike Deutsch (1972) 168 Jeff Glas (2005) 138 Cameron Peterka (2001) 121 Pete Porinsh (1966) 120 Dale Kasowski (1975) 106 Jeff Glas (2004) 105 Brandon Hellevang (2007) 103 Ryan Chappell (2007) 102
1. 2. 3. 4. 5. 6. 7.	Mike Deutsch (1972) 168 Jeff Glas (2005) 138 Cameron Peterka (2001) 121 Pete Porinsh (1966) 120 Dale Kasowski (1975) 106 Jeff Glas (2004) 105 Brandon Hellevang (2007) 103 Ryan Chappell (2007) 102 Weston Dressler (2006) 102
1. 2. 3. 4. 5. 6. 7.	Mike Deutsch (1972) 168 Jeff Glas (2005) 138 Cameron Peterka (2001) 121 Pete Porinsh (1966) 120 Dale Kasowski (1975) 106 Jeff Glas (2004) 105 Brandon Hellevang (2007) 103 Ryan Chappell (2007) 102
1. 2. 3. 4. 5. 6. 7. 8.	Mike Deutsch (1972) 168 Jeff Glas (2005) 138 Cameron Peterka (2001) 121 Pete Porinsh (1966) 120 Dale Kasowski (1975) 106 Jeff Glas (2004) 105 Brandon Hellevang (2007) 103 Ryan Chappell (2007) 102 Weston Dressler (2006) 102
1. 2. 3. 4. 5. 6. 7. 8.	Mike Deutsch (1972)
1. 2. 3. 4. 5. 6. 7. 8.	Mike Deutsch (1972)
1. 2. 3. 4. 5. 6. 7. 8. 10. SIN 1.	Mike Deutsch (1972)
1. 2. 3. 4. 5. 6. 7. 8. 10. SIN 1. 2.	Mike Deutsch (1972)
1. 2. 3. 4. 5. 6. 7. 8. 10. SIN 1. 2. 3.	Mike Deutsch (1972)
1. 2. 3. 4. 5. 6. 7. 8. 10. SIN 1. 2. 3. 4.	Mike Deutsch (1972)
1. 2. 3. 4. 5. 6. 7. 8. 10. SIN 1. 2. 3. 4. 5.	Mike Deutsch (1972)
1. 2. 3. 4. 5. 6. 7. 8. 10. SIN 1. 2. 3. 4. 5. 6.	Mike Deutsch (1972)
1. 2. 3. 4. 5. 6. 7. 8. 10. SIN 1. 2. 3. 4. 5. 6. 7.	Mike Deutsch (1972)
1. 2. 3. 4. 5. 6. 7. 8. 10. SIN 1. 2. 3. 4. 5. 6. 7. 8.	Mike Deutsch (1972)
1. 2. 3. 4. 5. 6. 7. 8. 10. SIN 1. 2. 3. 4. 5. 6. 7. 8. 9. 10.	Mike Deutsch (1972)
1. 2. 3. 4. 5. 6. 7. 8. 10. SIN 1. 2. 3. 4. 5. 6. 7. 8. 9. 10. All t	Mike Deutsch (1972)

Willis Stattelman (2003) 1,049

Jesse Smith (2002) 1,011



	OVERALL PROGRAM RECORL		
CARFER SOLO TACKLES	CAREER PASS BREAKUPS		

CA	REER SOLO TACKLES
(All	games since 1977)
1.	Digger Anderson (2002-05)
2.	Andy Dahlen (1977-80)
3.	Jason Hoffschneider (2003-06)
4.	Dean Witkowski (1987-90)
5.	Jordan Canady (2017-21)154
6.	Travis O'Neel (1998-2001)
7.	Tom Hedberg (1982-85)141
8.	Will Ratelle (2012-15)
9.	Dan Hendrickson (2008-11)
10.	Brad Wagner (1997-2000)
	DEED ACCICTED TACKIES
	REER ASSISTED TACKLES
(AII	games since 1977)
1.	Dean Witkowski (1987-90)
2.	Tim Tibesar (1993-96)
3.	Jason Mitchell (1994-97)
4.	Andy Dahlen (1977-80)
5.	Mark Callahan (1993-96) 214
6.	Tom Hedberg (1982-85)207

CA	DE	D T	OTAI	I TA	CKLES

7. 8.

CAF	REER TOTAL TACKLES
(All	games since 1977)
1.	Dean Witkowski (1987-90) 548
2.	Tim Tibesar (1993-96)
3.	Andy Dahlen (1977-80)
4.	Digger Anderson (2002-05) 366
5.	Tom Hedberg (1982-85)348
6.	Mark Callahan (1993-96) 319
7.	Jason Mitchell (1994-97) 315
8.	Jeff Zellmer (1985-88)
9.	Will Ratelle (2012-15)
10.	Brad Wagner (1997-2000) 260

Mike Mooney (1991-94)......172

Craig Koller (1989-92)......171



After three decades, Dean Witkowski (1987-90) has remained UND's overall leader in career assisted (384) and total tackles (548).

CAREER SACKS

(All g	games since 1977)
1.	Wes Atkinson (1996-99)23.5
2.	Jaxson Turner (2017-21)22.0
3.	Mason Bennett (2016-19)20.0
4.	Ross Brenneman (2009-12)18.5
	David Borowicz (1993-96)
6.	Zachariah Babington-Johnson (2003-06)16.5
	Eric Schmidt (1998-2001)16.5
8.	Mark Turgeon (1980-83)16.0
9.	Jason Peterson (2002-05)15.5
	Ben Dixon (1999-2002)15.5

CAR	FFR	PASS	RRF/	\KUPS

CAL	LELIT ASS DILEAROTS
(All	games since 1977)
1.	Brant Grimes (1996-99) 39
2.	Deion Harris (2014-18)
3.	Jason Hoffschneider (2003-06)
4.	Craig Riendeau (1998-2001) 36
5.	Evan Holm (2016-21)
6.	Donovan Alexander (2004-07)
7.	Dustin Thornburg (1999-2002)
8.	Kelly Howe (1996-99) 32
9.	Ryan Manke (2001-04)
10.	Jordan Canady (2017-21)

CAREER INTERCEPTIONS

(All	games since 1966)
1.	Kelly Howe (1996-99)
2.	Danny Gagner (2002-05)
	Daniel Martinsen (1969-71) 16
4.	Craig Riendeau (1998-2001)
	Michael Voelker (1976-79)
6.	John Woleske (1973-76)
	John Nyberg (1970-73)
8.	Jason Hoffschneider (2003-06)
	Thomas Tschider (1978-81)
10.	Dustin Thornburg (1999-2002)

SINGLE-SEASON SOLO TACKLES

ΆΙΙ <u>ς</u>	games since 1977)	
1.	Digger Anderson (2003)	95
2.	Will Ratelle (2015)	63
	Travis O'Neel (2001)	63
4.	Craig Riendeau (2001)	60
5.	Dan Hendrickson (2011)	60
5.	Jason Hoffschneider (2006)	57
7.	Dean Witkowski (1989)	55
3.	Donovan Alexander (2006)	54
	Digger Anderson (2005)	54
	Andy Dahlen (1979)	54
	Dan Hendrickson (2010)	54

SINGLE-SEASON ASSISTED TACKLES

(All games since 1977)

1.	Dean Witkowski (1990)
2.	Mike Mooney (1994)
3.	Dean Witkowski (1988) 91
	Tom Hedberg (1985) 91
5.	Tim Tibesar (1994)
5.	Tim Tibesar (1996)
7.	Craig Koller (1991) 81
3.	Matt Gulseth (1988) 80
9.	Tim Tibesar (1995)
10.	Donnell Rodgers (2019)

SIN	SINGLE-SEASON TOTAL TACKLES		
(All	games since 1977)		
1.	Dean Witkowski (1990)		
2.	Andy Dahlen (1979)140		
3.	Mike Mooney (1994)		
4.	Dean Witkowski (1988)134		
5.	Tom Hedberg (1985)127		
6.	Dean Witkowski (1989)126		
	Donnell Rodgers (2019)126		
8.	Digger Anderson (2003)124		
9.	Tim Tibesar (1994)		
10.	Dale Greenlees (1985)115		

SINGLE-SEASON SACKS

(All	games since 1977)
1.	Eric Schmidt (2001)
	Wes Atkinson (1999)
3.	Mason Bennett (2018)
4.	Jason Peterson (2005)8.5
	Wes Atkinson (1997) 8.5
	David Borowicz (1995)
	Ross Brenneman (2011) 8.5
8.	Bobby Stroup (2006)8.0
	Mark Turgeon (1981)8.0
10.	Jared Enger (2006)

SINGLE-SEASON PASS BREAKUPS

(All g	games since 1977)
1.	Dustin Thornburg (2001)
2.	James Cheatham (1994) 14
	Mike Compton (1977)
4.	Ryan Manke (2003)
	Craig Riendeau (2001)
	Brant Grimes (1999)
7.	Deion Harris (2015)
	Jason Hoffschneider (2006) 12
	Kelly Howe (1998)
9.	Donovan Alexander (2006)
	Brant Grimes (1998)



In 2001, Dustin Thornburg (1999-2002) took the single-season pass breakup title away from Mike Compton (1974-77) when he recorded 15 breakups during UND's national championship run.

SINGLE-SEASON INTERCEPTIONS

(AII	games since 1966)
1.	Dustin Thornburg (2001)9
	John Woleske (1973)
3.	Brent Johnson (1993)
4.	Craig Riendeau (2001)
	Kelly Howe (1999)7
	Douglas Johnson (1984)
7.	Danny Gagner (2005)
	Jason Hoffschneider (2003)6
	James Cheatham (1994)6
	Michael Voelker (1977)6
	James Rotunno (1972)
	Daniel Martinsen (1969)

All top 10 lists on this page include both regular season and postseason games.



	OVERALL PROGRAM RECORDS
CAREER PATS MADE	6. Jeff Glas (2003)

CAR	EER PATS MADE
	ames)
1. 3. 4. 5. 6. 7. 8. 9.	Brandon Hellevang (2006-09)
	EER FIELD GOALS MADE
1. 2. 3. 4. 5. 6. 7. 8. 9.	ames) Jeff Glas (2002-05) .82/122 Cameron Peterka (1998-2001) .65/94 Reid Taubenheim (2014-17) .60/82 Pat Beaty (1985-88) .52/82 Brandon Hellevang (2006-09) .49/78 Zeb Miller (2010-13) .45/62 Juan Gomez-Tagle (1993-96) .32/46 Cory Solberg (1988-90) .25/39 Franklin Gelling (1968-70) .20/49 Brady Leach (2018-20) .20/28
CAR	EER PUNTS
(All g 1. 2. 3. 4. 5. 6. 7.	ames) Tom Biolo (1977-80) 226 Cade Peterson (2018-22) 212 Brent Halfmann (2004-07) 202 James Gronowski (1971-74) 191 Brett Cameron (2009-12) 186 John Conrad (1965-67) 175 Glen Kucera (1981-84) 167
9.	Cory Solberg (1987-90) 160 Darcy Dahlem (1991-93) 153 Roger Bahl (1992-95) 132
CAR	EER PUNTING AVERAGE
•	70 att., all games)
2. 3. 4. 5. 6. 7. 8.	Mitch Meindel (2013-15) .43.5 Brandon Hellevang (2006-09) .41.9 Austin Dussold (2016-17) .41.1 Tom Biolo (1977-80) .40.6 Brett Cameron (2008-pres.) .40.6 John Conrad (1965-67) .40.5 Glen Kucera (1981-84) .39.2 Dan Hildebrandt (1999-2000) .38.8 Ken Conner (1969-70) .38.8 Cory Solberg (1987-90) .38.7
	ames)
2.	Brandon Hellevang (2007) 58 Brandon Hellevang (2006) 49 Jeff Glas (2003) 49 Cameron Peterka (2001) 49
5.	Jeff Glas (2005)
7. 8.	Cameron Peterka (2000) 43 Jeff Glas (2004) 42 James Gronowski (1972) 42 Zeb Miller (2012) 42
	GLE-SEASON FIELD GOALS MADE
1. 2.	ames) Jeff Glas (2005)

о.	Jen Glas (2003)
	Cameron Peterka (2000)
8.	Reid Taubenheim (2014)
	Reid Taubenheim (2016)
10.	Reid Taubenheim (2017)
	Zeb Miller (2011)
	Brandon Hellevang (2007)
	Juan Gomez-Tagle (1996)
SIN	GLE-SEASON PUNTS
(All	games)
1.	Connor Bolduc (2014) 82
2.	John Conrad (1967)
3.	Austin Dussold (2016)
4.	Tom Biolo (1977)
5.	Bret Bentow (2001) 70
6.	Roger Bahl (1994)
7.	Tom Biolo (1979)
8.	Ken Conner (1969)65
9.	Brett Cameron (2010)
10.	Brent Halfmann (2004)
	Darcy Dahlem (1993) 63
	Cory Solberg (1989)
SIN	GLE-SEASON PUNTING AVERAGE
	games)
1.	Mitch Meindel (2015)
2.	Tom Biolo (1978)

 (All games)

 1. Mitch Meindel (2015)
 .44.5

 2. Tom Biolo (1978)
 .43.7

 3. Glen Kucera (1983)
 .43.4

 4. Brandon Hellevang (2009)
 .42.6

 5. Tom Biolo (1980)
 .42.5

 6. Austin Dussold (2016)
 .42.1

 7. Mitch Meindel (2013)
 .41.7

 8. John Conrad (1967)
 .41.4


 9. Brandon Hellevang (2008)
 .41.1

 Tom Biolo (1979)
 .41.1

All top 10 lists on this page include both regular season and postseason games. All records date back to 1954 unless noted.



Brandon Hellevang (2006-09) ended his career at UND tied with Jeff Glas for UND's all-time PATs made record. While both men finished with 174, Hellevang took one fewer attempt throughout his career than Glas.



Tom Biolo (1977-80) is UND's leading overall punter with 226 attempts during his four-year career. His 43.7 yard punting average in 1978 is the second best single-season effort by a UND punter.

RUSHING: INDIVIDUAL SINGLE-GAME RECO	RDS
Best rush avg. (Min. 10 att.):	
PASSING: INDIVIDUAL SINGLE-GAME RECOR	RDS
Longest scoring pass:	87 yards, Reed Manke to Brady Trenbeath vs. Winona State (9/16/2006)
	89, Kurt Otto to Tracy Martin vs. South Dakota State (9/28/85)
	42, Braden Hanson vs. Montana (10/20/2012) rtland State (9/8/2012); Kelby Klosterman vs. Winona State, (NCAA Playoff 11/17/2001) and
Most interceptions thrown:	Corey Colehour vs. Morningside (11/12/66) st Kurt Otto vs. South Dakota State (10/31/87); Kurt Otto vs. Texas A&M-Kingsville (9/13/86)
RECEIVING: INDIVIDUAL SINGLE-GAME REC	ORDS
Most receiving yardage:	
	y at Northern Arizona (11/2/2013); Jesse Smith vs. Winona State (NCAA Playoff 11/17/2001)4, Kenny Golladay at Northern Arizona (11/2/2013)
Longest scoring reception:	
MISCELLANEOUS INDIVIDUAL SINGLE-SEAS	ON RECORDS
Most touchdowns scored:	
KICKING: INDIVIDUAL SINGLE-GAME RECOR	
Most PATs made:	
	Jeff Glas vs. Mesa State (9/14/02); Jamie Gronowski vs. Morningside (10/7/72)
Longest field goal made: 59 yards (2x), last Cameron Pe	sterka vs. Pittsburg State (NCAA Playoff 11/24/01); Cameron Peterka at St. Cloud State (11/4/00)
	8, Tony Shahbarat vs. Northern Iowa (10/30/71)
Most field goals made:	5 (3x), Pat Beaty vs. Morningside (9/24/1988);
	Cameron Peterka vs. UM-Crookston (9/8/2001);
Most points served.	Jeff Glas vs. UM-Crookston (8/29/2002)
DEFENSE: INDIVIDUAL SINGLE-GAME RECO	RDS
Most fumbles recovered:	
Most interceptions:	
	last Joel Schwenzfeier at Texas Tech (9/5/2009)
WIOST SACKS (FECORUS SINCE 1977)	Eric Schmidt vs. New Haven (9/21/2001);
	Mike Skadeland at South Dakota State (9/22/84);
	Mark Turgeon vs. Portland State (9/5/81)
MISCELLANEOUS INDIVIDUAL SINGLE-SEAS	
All-purpose yards (all games):	
Most yards rushing by FR or RFR (all games):	
Most yards rushing by FR or RFR (regular season):	
	v c
	- -
MISCELLANEOUS INDIVIDUAL CAREER MAR	
Total offense:	6,994, Tommy Schuster (2019-pres.)
Total offense:	
Total offense: Fumbles recovered: Most Consecutive Games, 100 Yards Rushing:	



TEAM SINGLE-GAME RECORDS	
Most first downs rushing:	23 vs. Morningside (9/28/74)
Most first downs passing:	
Most first downs penalty: 5 Most total first downs: 5	
Most offensive plays:	
Most rushing attempts:	70 vs. Montana State (9/13/75)
Most yards gained rushing:	512 vs. Morningside (9/28/74)
Most yards gained passing: Most total yards:	704 vs. Montana (10/20/2012)
Most passes attempted:	
Most passes completed:	42 vs. Montana (10/20/12)
Most passes intercepted: Most penalties:	6 by South Dakota State (10/31/87)
Most yards penalized:	153 vs. North Dakota State (10/21/78)
Most fumbles committed:	
Most fumbles lost:	
Most fumbles recovered: Most total points:	
Most touchdown passes:	tate (8/23/07): vs. Morningside (11/12/66)
Most touchdowns rushing:	ad State (1950); vs. Bemidji State (9/9/95)
Most touchdowns total:	14 vs. Fargo College (1904)
Most total offensive yardage, both teams, at UND: Most points allowed by UND at UND:	67 to Texas A&M-Kingsville (9/13/86)
Most points scored by both teams at UND:	111 vs. Texas A&M-Kingsville (9/13/86)
Most points scored by both teams on road:	. 105 at Western Washington (8/23/2007)
Fewest yards allowed rushing:	
Most yards allowed rushing:	
Most yards passing allowed:	464 at Minnesota State (10/06/2007)
Most sacks (records since '77):	
Most sacks by opponent (records since 1977): Most blocked kicks:	12 by Nebraska-Omaha (11/11/2000)
Fewest total points allowed:	
Most total points allowed:	
TEAM CINCLE CEACON DECORDO	
TEAM SINGLE-SEASON RECORDS	14 (2001)
Most wins: Longest winning streak:	
Longest home winning streak:	
Most first downs rushing:	154 (1975)
Most first downs passing:	
Most first downs by penalty:	Regular season–127 (2003) 23 (1986)
• •	Regular season-127 (2003) 23 (1986) All games-299 (2007)
Most first downs by penalty: Most total first downs:	Regular season—127 (2003)
Most first downs by penalty: Most total first downs: Most offensive plays:	Regular season–127 (2003)
Most first downs by penalty: Most total first downs:	Regular season–127 (2003)
Most first downs by penalty: Most total first downs: Most offensive plays: Most rushing attempts:	Regular season–127 (2003)
Most first downs by penalty: Most total first downs: Most offensive plays:	Regular season–127 (2003)
Most first downs by penalty: Most total first downs: Most offensive plays: Most rushing attempts:	Regular season-127 (2003)
Most first downs by penalty: Most total first downs: Most offensive plays: Most rushing attempts: Most yards rushing: Most passing yards:	Regular season-127 (2003)
Most first downs by penalty: Most total first downs: Most offensive plays: Most rushing attempts: Most yards rushing:	Regular season–127 (2003)
Most first downs by penalty: Most total first downs: Most offensive plays: Most rushing attempts: Most yards rushing: Most passing yards: Most total yards:	Regular season-127 (2003)
Most first downs by penalty: Most total first downs: Most offensive plays: Most rushing attempts: Most yards rushing: Most passing yards:	Regular season-127 (2003)
Most first downs by penalty: Most total first downs: Most offensive plays: Most rushing attempts: Most yards rushing: Most passing yards: Most total yards: Most passes attempted: Most passes completed:	Regular season-127 (2003)
Most first downs by penalty: Most total first downs: Most offensive plays: Most rushing attempts: Most yards rushing: Most passing yards: Most total yards: Most passes attempted: Most passes completed: Most interceptions thrown:	Regular season-127 (2003)
Most first downs by penalty: Most total first downs: Most offensive plays: Most rushing attempts: Most yards rushing: Most passing yards: Most total yards: Most total yards: Most passes attempted: Most passes completed: Most interceptions thrown: Most penalties:	Regular season-127 (2003)
Most first downs by penalty: Most total first downs: Most offensive plays: Most rushing attempts: Most yards rushing: Most passing yards: Most total yards: Most passes attempted: Most passes completed: Most interceptions thrown:	Regular season-127 (2003)
Most first downs by penalty: Most otal first downs: Most offensive plays: Most rushing attempts: Most yards rushing: Most passing yards: Most passes attempted: Most passes completed:	Regular season-127 (2003)
Most first downs by penalty: Most total first downs: Most offensive plays: Most rushing attempts: Most yards rushing: Most passing yards: Most total yards: Most total yards: Most passes attempted: Most passes completed: Most interceptions thrown: Most penalties: Most penalty yards: Most fumbles:	Regular season-127 (2003)
Most first downs by penalty: Most otal first downs: Most offensive plays: Most rushing attempts: Most yards rushing: Most passing yards: Most passes attempted: Most passes completed:	Regular season-127 (2003)
Most first downs by penalty: Most total first downs: Most offensive plays: Most rushing attempts: Most yards rushing: Most passing yards: Most total yards: Most total yards: Most passes attempted: Most passes completed: Most interceptions thrown: Most penalties: Most fumbles: Most fumbles: Most fumbles lost:	Regular season-127 (2003)
Most first downs by penalty: Most total first downs: Most offensive plays: Most rushing attempts: Most yards rushing: Most passing yards: Most total yards: Most passes attempted: Most passes completed: Most interceptions thrown: Most penalties: Most penalty yards: Most fumbles: Most fumbles lost: Most fumbles recovered: Most fumbles recovered: Most total points:	Regular season-127 (2003)
Most first downs by penalty: Most total first downs: Most offensive plays: Most rushing attempts: Most yards rushing: Most passing yards: Most total yards: Most total yards: Most passes attempted: Most passes completed: Most interceptions thrown: Most penalties: Most penalty yards: Most fumbles: Most fumbles lost: Most fumbles lost: Most fumbles recovered: Most total points: Most touchdown passes thrown:	Regular season-127 (2003)
Most first downs by penalty: Most total first downs: Most offensive plays: Most rushing attempts: Most passing yards: Most passing yards: Most total yards: Most passes attempted: Most passes completed: Most interceptions thrown: Most penalties: Most penalty yards: Most fumbles covered: Most fumbles recovered: Most fumbles recovered: Most total points: Most touchdown passes thrown: Most rushing touchdowns:	Regular season-127 (2003)
Most first downs by penalty: Most total first downs: Most offensive plays: Most rushing attempts: Most yards rushing: Most passing yards: Most total yards: Most total yards: Most passes attempted: Most passes completed: Most passes completed: Most interceptions thrown: Most penalties: Most penalty yards: Most fumbles lost: Most fumbles recovered: Most fumbles recovered: Most total points: Most touchdown passes thrown: Most rushing touchdowns: Most rushing touchdowns: Most rushing touchdowns: Most total touchdowns:	Regular season-127 (2003)
Most first downs by penalty: Most total first downs: Most offensive plays: Most rushing attempts: Most yards rushing: Most passing yards: Most total yards: Most passes attempted: Most passes completed: Most interceptions thrown: Most penalties: Most penalty yards: Most fumbles: Most fumbles recovered: Most fumbles recovered: Most total points: Most total points: Most touchdown passes thrown: Most trushing touchdowns: Most total touchdowns: Fewest yards rushing allowed:	Regular season-127 (2003)
Most first downs by penalty: Most total first downs: Most offensive plays: Most rushing attempts: Most yards rushing: Most passing yards: Most total yards: Most passes attempted: Most passes completed: Most interceptions thrown: Most penalties: Most penalties: Most fumbles iost: Most fumbles covered: Most fumbles recovered: Most total points: Most total points: Most total touchdown passes thrown: Most yards rushing allowed: Most yards passing allowed:	Regular season-127 (2003)
Most first downs by penalty: Most total first downs: Most offensive plays: Most rushing attempts: Most yards rushing: Most passing yards: Most total yards: Most passes attempted: Most passes completed: Most passes completed: Most interceptions thrown: Most penalties: Most penalty yards: Most fumbles: Most fumbles lost: Most fumbles recovered: Most fumbles recovered: Most total points: Most total points: Most touchdown passes thrown: Most rushing touchdowns: Most total touchdowns: Fewest yards rushing allowed: Most total polowed: Most total polowed: Most total polowed: Most total polowed:	Regular season-127 (2003)
Most first downs by penalty: Most total first downs: Most offensive plays: Most rushing attempts: Most yards rushing: Most passing yards: Most total yards: Most passes attempted: Most passes completed: Most interceptions thrown: Most penalties: Most penalty yards: Most fumbles: Most fumbles recovered: Most fumbles precovered: Most total points: Most total points: Most rushing touchdowns: Most rushing touchdowns: Most strushing allowed: Most yards rushing allowed: Most yards passing allowed: Fewest yards passing allowed: Fewest yards passing allowed: Most yards passing allowed: Most yards passing allowed: Most yards passing allowed:	Regular season-127 (2003)
Most first downs by penalty: Most total first downs: Most offensive plays: Most rushing attempts: Most yards rushing: Most passing yards: Most passes attempted: Most passes attempted: Most passes completed: Most passes completed: Most interceptions thrown: Most penalties: Most penalty yards: Most fumbles: Most fumbles recovered: Most fumbles recovered: Most total points: Most total points: Most total touchdowns: Fewest yards rushing allowed: Most yards rushing allowed: Most yards passing allowed:	Regular season-127 (2003)
Most first downs by penalty: Most total first downs: Most offensive plays: Most rushing attempts: Most yards rushing: Most passing yards: Most total yards: Most passes attempted: Most passes completed: Most interceptions thrown: Most penalties: Most penalty yards: Most fumbles: Most fumbles lost: Most fumbles recovered: Most total points: Most total points: Most total touchdowns: Most sushing touchdowns: Most yards rushing allowed: Fewest yards rushing allowed: Most yards passing allowed: Fewest passing allowed: Fewest passing allowed: Fewest passing allowed: Fewest passing allowed:	Regular season-127 (2003)



150-YARD RUSHING GAMES

DATE PLAYER CARRIES-YARDS OPPONENT (1707/98) Phillip Moore. 39-282 Augustana 1708/97 Phillip Moore. 37-276 Augustana 1708/97 Phillip Moore. 40^-274 MSU Mankato 1707/098 Phillip Moore. 40^-274 MSU Mankato 1707/098 Phillip Moore. 40^-274 MSU Mankato 1707/098 Dave Williamson. 40-257 Morningside 09/29/07 Ryan Chappell 26-254 Augustana 1708/75 Dale Kasowski 36-254 St. Cloud State 10/11/97 Phillip Moore. 37-242 Minn. State, Mankato 1717/197 Phillip Moore. 34-223 Minn. State, Mankato 1717/197 Phillip Moore. 34-223 Minn. State, Mankato 1708/797 Milson Jones 24-233 Morth Dakota State 10/31/15 John Santiago 30-230 Montana State (1702/74 Bill Deutsch 27-2233 Minn. State, Mankato 10/31/15 John Santiago 30-230 Montana State 10/25/97 Phillip Moore. 40-225 Augustana 10/25/97 Phillip Moore. 40-225 Augustana 10/25/97 Phillip Moore. 33-220 Sc. Cloud State 10/18/40 Bill Poutsch 24-219 Morningside 10/18/40 Bysh Murray 26-219 Western Washington 10/04/497 Phillip Moore. 34-216 Nebrask-Omaha 09/22/07 Ryan Chappell 24-214 Western Washington 10/04/497 Phillip Moore. 34-216 Nebrask-Omaha 09/22/07 Ryan Chappell 24-214 Western Washington 10/30/93 Shannon Burnell 32-213 North Dakota State 10/20/18 James Johannesson 111~213 Sacramento State 10/20/18 James Johannesson 111~213 Sacramento State 10/20/18 James Johannesson 111~213 Sacramento State 10/20/18 James Johannesson 114~213 Sacramento State 10/20/19 Spath Murray 23-204 South Dakota State 10/20/19 Spath Murray 23-204 South Dakota State 10/20/19 Spath Murray 23-204 South Dakota		RD RUSHING		
11/07/98				
11/08/97 Phillip Moore				
10/10/98				
11/01/69 . Dave Williamson.				
09/29/07 Ryan Chappell. 26-254 Augustana 1/08/75 Dale Kasowski. 36-254 St. Cloud State 09/14/91 Shannon Burnell 36-252 Moorhead State 10/11/97 Phillip Moore. 37-242 Minn. State, Mankato 10/11/97 Phillip Moore. 37-242 Minn. State, Mankato 10/14/80 Milson Jones 24-233 Norther Arizona 11/18/16 Bill Deutsch 27-233 Minn. State, Mankato 10/31/15 John Santiago. 30-230 Montana State 10/21/15 John Santiago. 30-230 Montana State 10/25/99 Phillip Moore. 40-225 Augustana 10/25/97 Phillip Moore. 32-219 Morningside 10/24/70 Mike Deutsch 24-219 Morningside 10/24/70 Mike Deutsch 24-219 Morningside 10/24/70 Millig Moore 34-216 Nebraska-Omaha 10/24/70 Millig Moore 32-213 North Dakota State 10/14/98 Phillig Moo				
11/08/75 Dale Kasowski 36-254 St. Cloud State 10/11/97 Phillip Moore 37-242 Minn. State, Mankato 11/15/14 Jer Garman 34-235 Northern Arizona 11/15/14 Jer Garman 34-235 Northern Arizona 34-1235 Winona State (P) 10/04/80 Milson Jones 24-233 Minn. State, Mankato 10/31/15 John Santiago 30-230 Montana State (O)/20/75 Bill Deutsch 27-233 Minn. State, Mankato 10/31/15 John Santiago 30-230 Montana State 09/20/75 Bill Deutsch 25-226 Augustana 10/25/97 Phillip Moore 40-225 Augustana 10/25/97 Phillip Moore 40-225 Augustana 10/25/97 Phillip Moore 33-220 St. Cloud State 10/24/70 Mike Deutsch 24-219 Morningside 10/18/08 Josh Murray 26-219 Western Washington 10/04/97 Phillip Moore 34-216 Nebraska-Omaha 09/20/07 Ryan Chappell 24-214 Western Washington 09/02/00 Jed Perkerewicz 35-214 Central Washington 10/30/93 Shannon Burnell 32-213 North Dakota State 10/20/18 James Johannesson 11/-213 Sacramento State 10/05/16 John Santiago 19-204 Northern Colorado 09/20/97 Phillip Moore 28-204 South Dakota State 11/05/16 John Santiago 19-204 Northern Colorado 09/20/97 Phillip Moore 27-204 St. Cloud State 09/14/96 Phillip Moore 27-204 St. Cloud State 09/14/96 Phillip Moore 27-204 St. Cloud State 09/14/96 Phillip Moore 27-204 South Dakota State 11/06/16 Dave Osborn 12-200 Minnesota-Duluth 10/21/00 Jed Perkerwicz 37-197 South Dakota State 09/14/96 Phillip Moore 19-197 Moorhead State 11/02/02 Singa Mahmoud 44-192 Minn. State Mankato 11/02/03 Shannon Burnell 32-191 Pittsburg State (P) 10/03/09 Mitch Sutton 29-190 South Dakota State 11/02/03 Shannon Burnell 32-189 Nebraska-Omaha 11/02/09 Shannon Burnell 32-189 Nebras				
09/14/91 Shannon Burnell 36-252 Moorhead State, Mankato 10/11/97 Phillip Moore 37-242 Minn. State, Mankato 11/18/06 Ryan Chappell. 16-235 Winona State (P) 10/04/80 Milson Jones 24-233 North Dakota State 11/02/74 Bill Deutsch 27-233 Minn. State, Mankato 09/20/75 Bill Deutsch 25-226 Augustana 09/28/96 Phillip Moore 40-225 Augustana 09/28/96 Phillip Moore 33-220 St. Cloud State 10/24/70 Mike Deutsch 25-226 Augustana 10/24/70 Mike Deutsch 24-219 Morningside 10/18/08 Josh Murray 26-219 Western Washington 09/22/07 Ryan Chappell 24-214 Western Washington 09/22/07 Ryan Chappell 24-214 Western Washington 10/30/93 Shannon Burnell 32-213 North Dakota State 10/27/18 James Johannesson 11/-213 Sacramento State 11//69/6 <td></td> <td></td> <td></td> <td></td>				
10/11/97				
11/15/14				
11/18/06. Ryan Chappell. 16-235				
10/04/80				
10/31/15. John Santiago. 30-230 Montana State 09/20/75. Bill Deutsch. 25-226 Augustana 09/28/96. Phillip Moore. 40-225 Augustana 10/25/97. Phillip Moore. 33-220 St. Cloud State 10/18/08. Josh Murray. 26-219 Mestern Washington 10/18/09. Josh Murray. 26-219 Western Washington 10/04/97. Phillip Moore. 34-216 Nebraska-Omaha 09/22/07. Ly All Western Washington 10/30/93 Shannon Burnell 32-213 North Dakota State 10/20/18. James Johannesson 11-213 Sacramento State 10/17/98. Phillip Moore. 35-205 North Dakota State 11/10/16. John Santiago. 19-204 North Dakota State 11/16/96. Phillip Moore. 28-204 South Dakota State 11/16/96. Phillip Moore. 27-204 St. Cloud State 09/14/63. Dave Osborn 12-200 Minnesota-Duluth 10/21/00. Jed Perkerewicz 37-				
09/20/75 Bill Deutsch 25-226 Augustana 10/25/97 Phillip Moore 40-225 Augustana 10/25/97 Phillip Moore 33-220 St. Cloud State 10/24/70 Mike Deutsch 24-219 Morningside 10/18/08 Josh Murray 26-219 Western Washington 10/04/97 Phillip Moore 34-216 Nebraska-Omaha 09/22/07 Phillip Moore 34-216 Nebraska-Omaha 09/22/07 Phillip Moore 34-214 Western Washington 09/02/00 Jed Perkerewicz 35-214 Central Washington 10/30/93 Shannon Burnell 32-213 North Dakota State 10/20/18 James Johannesson 11/~213 Sacramento State 10/17/98 Phillip Moore 35-205 North Dakota State 11/05/16 John Santiago 19-204 Northern Colorado 09/20/97 Phillip Moore 28-204 South Dakota State 11/16/96 Phillip Moore 27-204 Idaho State 09/14/63 Dave Osborn 12-200 Minnesota-Duluth 10/21/00 Jed Perkerewicz 37-197 South Dakota State 09/14/96 Phillip Moore 19-197 Moorhead State 09/14/96 Phillip Moore 19-197 Moorhead State 11/02/102 Riza Mahmoud 44-192 Minn. State, Mankato 10/31/98 Phillip Moore 30-192 South Dakota State 01/31/98 Phillip Moore 30-192 South Dakota 11/09/91 Shannon Burnell 32-191 Pittsburg State (P) 10/03/09 Mitch Sutton 29-190 South Dakota 11/09/91 Shannon Burnell 32-191 Pittsburg State (P) 10/03/09 Mitch Sutton 29-190 South Dakota 11/09/91 Shannon Burnell 32-189 Nebraska-Omaha 09/28/74 Bill Deutsch 19-189 Morningside 09/15/01 Jed Perkerewicz 30-186 Northern Colorado 09/13/01 Jed Perkerewicz 30-186 Northern Color	11/02/74	.Bill Deutsch	27-233	Minn. State, Mankato
69/28/96 Phillip Moore. 40-225 Augustana 10/25/97 Phillip Moore. 33-220 St. Cloud State 10/24/70 Mike Deutsch 24-219 Morningside 10/18/08 Josh Murray 26-219 Western Washington 09/22/07 Ryan Chappell. 24-214 Western Washington 09/02/00 Jed Perkerewicz 35-214 Central Washington 10/30/93 Shannon Burnell 32-213 North Dakota State 10/20/18 James Johannesson 11^-213 Sacramento State 10/17/98 Phillip Moore. 35-205 North Dakota State 11/05/16 John Santiago 19-204 Northern Colorado 09/20/97 Phillip Moore. 27-204 St. Cloud State 09/14/96 Phillip Moore. 27-204 St. Cloud State 09/14/96 Phillip Moore. 27-204 St. Cloud State 09/14/96 Phillip Moore. 37-197 South Dakota State 11/02/02 Riza Mahmoud 44-192 Minn. State, Mankato <td< td=""><td>10/31/15</td><td>.John Santiago</td><td> 30-230</td><td>Montana State</td></td<>	10/31/15	.John Santiago	30-230	Montana State
10/25/97 Phillip Moore. 33-220 St. Cloud State 10/24/70 Mike Deutsch 24-219 Morningside 10/18/08 Josh Murray 26-219 Western Washington 10/04/97 Phillip Moore. 34-216 Nebraska-Omaha 09/22/07 Ryan Chappell 24-214 Western Washington 10/30/93 Shannon Burnell 32-213 North Dakota State 10/20/18 James Johannesson 11^-213 Sacramento State 10/17/98 Phillip Moore. 35-205 North Dakota State 11/05/16 John Santiago 19-204 Northern Colorado 09/20/97 Phillip Moore. 28-204 South Dakota State 11/16/96 Phillip Moore. 27-204 St. Cloud State 09/14/63 Dave Osborn 12-200 Minnesota-Duluth 10/21/00 Jed Perkerewicz 37-197 South Dakota State 09/14/96 Phillip Moore 19-197 Moorhead State 11/02/02 Riza Mahmoud 44-192 Minn. State, Mankato <td< td=""><td></td><td></td><td></td><td></td></td<>				
10/24/70 Mike Deutsch 24-219 Morningside 10/18/08 Josh Murray 26-219 Western Washington 10/4/97 Phillip Moore 34-216 Nebraska-Omaha 09/02/07 Ryan Chappell 24-214 Western Washington 09/02/00 Jed Perkerewicz 35-214 Central Washington 10/30/93 Shannon Burnell 32-213 North Dakota State 10/20/18 James Johannesson 11^-213 Sacramento State 10/17/98 Phillip Moore 35-205 North Dakota State 11/05/16 John Santiago 19-204 North Dakota State 11/16/96 Phillip Moore 27-204 St. Cloud State 09/18/08 Josh Murray 23-204 South Dakota State 10/12/10 Jed Perkerewicz 37-197 South Dakota State 11/02/10 Jed Perkerewicz 37-197 South Dakota State 11/02/10 Jed Perkerewicz 37-197 South Dakota State 11/02/10 Jed Perkerewicz 37-197 Monta State	09/28/96	.Phillip Moore	40-225	Augustana
10/18/08 B. Josh Murray. 26-219 Western Washington 10/04/97 P. Phillip Moore. 34-216 Nebraska-Omaha 09/02/200 Jed Perkerewicz 35-214 Western Washington 10/30/93 Shannon Burnell 32-213 North Dakota State 10/20/18 James Johannesson 11/-213 Sacramento State 10/17/98 Phillip Moore. 35-205 North Dakota State 11/05/16 John Santiago 19-204 Northern Colorado 09/20/97 Phillip Moore. 28-204 South Dakota State 9/18/08 Josh Murray. 23-204 South Dakota State 09/14/63 Dave Osborn 12-200 Minnesota-Duluth 10/21/00 Jed Perkerewicz 37-197 South Dakota State 09/14/96 Phillip Moore. 19-197 Moorhead State 11/07/87 Tom DeMars 24-196 South Dakota 11/07/87 Tom DeMars 24-196 South Dakota 11/07/80 Phillip Moore. 30-192 South Dakota 11/07/80 Phillip Moore. 30-192 South Dakota 11/07/80 Phillip Moore. 30-192 South Dakota 11/07/80 Phillip Moore.	10/25/97	.Phillip Moore	33-220	St. Cloud State
10/04/97	10/24/70	.Mike Deutsch	24-219	Morningside
09/22/07. Ryan Chappell. 24-214 Western Washington 09/02/00. Jed Perkerewicz 35-214 Central Washington 09/02/01. James Johannesson 11^-213 Sacramento State 10/17/98. Phillip Moore. 35-205 North Dakota State 11/05/16. John Santiago. 19-204 Northern Colorado 09/20/97. Phillip Moore. 28-204 South Dakota State 11/16/96. Phillip Moore. 27-204 St. Cloud State 09/14/96. Phillip Moore. 27-204 St. Cloud State 09/14/96. Phillip Moore. 12-200 Minnesota-Duluth 10/21/00. Jed Perkerewicz 37-197 South Dakota State 11/07/87. Tom DeMars 24-196 South Dakota State				
09/02/00 Jed Perkerewicz 35-214 Central Washington 10/30/93 Shannon Burnell 32-213 North Dakota State 10/20/18 James Johannesson 11^2-213 Sacaramento State 10/17/98 Phillip Moore 35-205 North Dakota State 11/105/16 John Santiago 19-204 Northern Colorado 09/18/09 Phillip Moore 28-204 South Dakota State 11/16/96 Phillip Moore 27-204 St. Cloud State 09/14/83 Josh Murray 23-204 I.daho State 09/14/96 Phillip Moore 12-200 Minnesota-Duluth 10/21/00 Jed Perkerewicz 37-197 South Dakota State 11/02/18 Tom DeMars 24-196 South Dakota 11/02/18 Phillip Moore 30-192 South Dakota State 10/31/98 Phillip Moore 30-192 South Dakota State 11/02/193 Shannon Burnell 32-191 Pittsburg State (P) 10/33/198 Phillip More 30-192 South Dakota				
10/30/93 Shannon Burnell 32-213 North Dakota State 10/20/18 James Johannesson 11^2-213 Sacramento State 10/17/98 Phillip Moore 35-205 North Dakota State 11/05/16 John Santiago 19-204 Northern Colorado 09/20/97 Phillip Moore 28-204 South Dakota State 09/18/08 Josh Murray 23-204 I.daho State 09/14/63 Dave Osborn 12-200 Minnesota-Duluth 10/21/00 Jed Perkerewicz 37-197 South Dakota State 09/14/96 Phillip Moore 19-197 Moorhead State 11/02/02 Riza Mahmoud 44-192 Minn. State, Mankato 09/14/96 Phillip Moore 30-192 South Dakota 11/02/02 Riza Mahmoud 44-192 Minn. State, Mankato 10/31/98 Phillip Moore 30-192 South Dakota 11/20/93 Shannon Burnell 32-191 Pittsburg State (P) 10/03/09 Mitch Sutten 29-190 South Dakota 11/03/				
10/20/18 James Johannesson 11^213 .Sacramento State 10/17/98 Phillip Moore 35-205 North Dakota State 11/05/16 John Santiago 19-204 Northero Colorado 09/20/97 Phillip Moore 28-204 South Dakota State 09/18/08 Josh Murray 23-204 Idaho State 09/14/63 Dave Osborn 12-200 Minnesota-Duluth 10/21/00 Jed Perkerewicz 37-197 South Dakota State 09/14/96 Phillip Moore 19-197 Moorhead State 11/07/87 Tom DeMars 24-196 South Dakota 11/02/02 Riza Mahmoud 44-192 Minn. State, Mankato 10/31/98 Phillip Moore 30-192 South Dakota State 11/02/02 Riza Mahmoud 44-192 Minn. State, Mankato 10/31/98 Phillip Moore 30-192 South Dakota State 11/02/02 Sasa Manmon Burnell 32-191 Pittsburg State (P) 10/33/98 Mitch Sutton 29-190 South Dakota 11/				
10/17/98 Phillip Moore 35-205 North Dakota State 11/05/16 John Santiago 19-204 Northern Colorado 09/20/97 Phillip Moore 28-204 South Dakota State 11/16/96 Phillip Moore 27-204 St. Cloud State 09/18/63 Josh Murray 23-204 I.daho State 09/14/63 Dave Osborn 12-200 Minnesota-Duluth 10/21/00 Jed Perkerewicz 37-197 South Dakota State 11/07/87 Tom DeMars 24-196 South Dakota State 11/02/02 Riza Mahmoud 44-192 Minn. State, Mankato 10/31/98 Phillip Moore 30-192 South Dakota 10/10/64 Dave Osborn 17-192 South Dakota State 11/03/18 Shannon Burnell 32-191 Pittsburg State (P) 10/33/18 Brady Oliveira 28-190 South Dakota 11/09/91 Shannon Burnell 32-189 Nebraska-Omaha 09/28/74 Bill Deutsch 19-189 Morningside 09/27/97				
11/05/16 John Santiago. 19-204 Northern Colorado 09/20/97 Phillip Moore. 28-204 South Dakota State 11/16/96 Phillip Moore. 27-204 St. Cloud State 09/18/08 Josh Murray. 23-204 Idaho State 09/14/96 Phillip Moore. 19-197 South Dakota State 09/14/96 Phillip Moore. 19-197 Moorhead State 11/07/87 . Tom DeMars 24-196 . South Dakota 11/02/02 . Riza Mahmoud 44-192 Minn. State, Mankato 10/31/98 . Phillip Moore. 30-192 . South Dakota 11/02/093 . Shannon Burnell 32-191 . Pittsburg State (P) 10/03/09 . Mitch Sutton 29-190 . South Dakota 11/09/91 . Shannon Burnell 32-189 . Nebraska-Omaha 09/22/797 . Phillip Moore. 35-188 Morningside 09/27/97 . Phillip Moore. 35-188 Morningside 09/24/11 . Jade Kasowski. 34-182 South Dakota				
09/20/97 Phillip Moore 28-204 South Dakota State 11/16/96 Phillip Moore 27-204 St. Cloud State 09/18/08 Josh Murray 23-204 Idaho State 09/14/63 Dave Osborn 12-200 Minnesota-Duluth 10/21/00 Jed Perkerewicz 37-197 South Dakota State 09/14/96 Phillip Moore 19-197 Moorhead State 11/02/87 Tom DeMars 24-196 South Dakota 11/02/02 Riza Mahmoud 44-192 Minn. State, Mankato 10/31/98 Phillip Moore 30-192 South Dakota 10/10/64 Dave Osborn 17-192 South Dakota 11/20/93 Shannon Burnell 32-191 Pittsburg State (P) 10/03/09 Mitch Sutton 29-190 South Dakota 11/03/31/8 Brady Oliveira 28-190 Idaho 11/09/91 Shannon Burnell 32-189 Nebraska-Omaha 09/28/74 Bill Deutsch 19-189 Morningside 09/27/97 Phillip Moore	11/05/16	.John Santiago	19-204	Northern Colorado
09/18/08 Josh Murray 23-204 Idaho State 09/14/63 Dave Osborn 12-200 Minnesota-Duluth 10/21/00 Jed Perkerewicz 37-197 South Dakota State 09/14/96 Phillip Moore 19-197 Moorhead State 11/07/87 Tom DeMars 24-196 South Dakota 11/02/02 Riza Mahmoud 44-192 Minn. State, Mankato 10/31/98 Phillip Moore 30-192 South Dakota 10/10/64 Dave Osborn 17-192 South Dakota State 11/20/93 Shannon Burnell 32-191 Pittsburg State (P) 10/03/09 Mitch Sutton 29-190 South Dakota 11/03/18 Brady Oliveira 28-190 Idaho 11/03/18 Brady Oliveira 28-190 Mortaska-Omaha 09/28/74 Bill Deutsch 19-189 Morningside 09/27/97 Phillip Moore 35-188 Morningside 09/15/01 Jed Perkerewicz 30-186 Northern Colorado 11/03/73 Dale Kasowski				
09/14/63 Dave Osborn 12-200 Minnesota-Duluth 10/21/00 Jed Perkerewicz 37-197 South Dakota State 09/14/96 Phillip Moore 19-197 Moorhead State 11/07/87 Tom DeMars 24-196 South Dakota 11/02/02 Riza Mahmoud 44-192 Minn. State, Mankato 10/31/98 Phillip Moore 30-192 South Dakota 10/10/64 Dave Osborn 17-192 South Dakota State 11/20/93 Shannon Burnell 32-191 Pittsburg State (P) 10/03/09 Mitch Sutton 29-190 South Dakota 11/03/18 Brady Oliveira 28-190 Idaho 11/09/91 Shannon Burnell 32-189 Nebraska-Omaha 09/28/74 Bill Deutsch 19-189 Morningside 09/27/97 Phillip Moore 35-188 Morningside 09/15/01 Jed Perkerewicz 30-186 Northern Colorado 09/24/11 Jake Miller 22-181 Black Hills State 11/03/37 Dah Santiago </td <td></td> <td></td> <td></td> <td></td>				
10/21/00 Jed Perkerewicz 37-197 South Dakota State 19/14/96 Phillip Moore 19-197 Moorhead State 11/07/87 Tom DeMars 24-196 South Dakota 11/02/02 Riza Mahmoud 44-192 Minn. State, Mankato 10/10/64 Dave Osborn 17-192 South Dakota State 11/20/93 Shannon Burnell 32-191 Pittsburg State (P) 10/03/09 Mitch Sutton 29-190 South Dakota 11/03/18 Brady Oliveira 28-190 Idaho 11/03/18 Brady Oliveira 28-190 Morningside 09/28/74 Bill Deutsch 19-189 Morningside 09/22/79 Phillip Moore 35-188 Morningside 09/24/11 Jake Miller 22-188 Sout h Dakota 09/24/11 Jake Miller 22-18 Black Hills State 11/14/15 John Santiago 13-180 Northern Colorado 09/13/08 Josh Murray 23-180 Wisconsin-LaCrosse 10/24/15 John Santiago				
09/14/96 Phillip Moore. 19-197 Moorhead State 11/07/87 Tom DeMars 24-196 South Dakota 11/02/02 Riza Mahmoud 44-192 Minn. State, Mankato 10/31/98 Phillip Moore. 30-192 South Dakota 11/19/19 South Dakota State 11/20/93 Shannon Burnell 32-191 Pittsburg State (P) 10/03/09 Mitch Sutton 29-190 South Dakota 11/03/18 Brady Oliveira 28-190 Idaho 11/09/91 Shannon Burnell 32-189 Nebraska-Omaha 09/28/74 Bill Deutsch 19-189 Morningside 09/22/97 Phillip Moore 35-188 Morningside 09/15/01 Jed Perkerewicz 30-186 Northern Colorado 09/15/37 Dale Kasowski 34-182 South Dakota 11/03/73 Dale Kasowski 34-182 South Pakota 09/13/08 Josh Murray 23-180 Wisconsin-LaCrosse 10/24/15 John Santiago 22-178 Mo				
11/07/87 Tom DeMars 24-196 South Dakota 11/02/02 Riza Mahmoud 44-192 Minn. State, Mankato 10/31/98 Phillip Moore 30-192 South Dakota 10/10/64 Dave Osborn 17-192 South Dakota State 11/20/93 Shannon Burnell 32-191 Pittsburg State (P) 10/03/18 Brady Oliveira 28-190 Idaho 11/09/91 Shannon Burnell 32-189 Nebraska-Omaha 10/28/74 Bill Deutsch 19-189 Morningside 09/27/97 Phillip Moore 35-188 Morningside 09/27/97 Phillip Moore 35-188 Morningside 09/15/01 Jed Perkerewicz 30-186 Northern Colorado 11/03/73 Dale Kasowski 34-182 Sout h Dakota 09/24/11 Jake Miller 22-181 Black Hills State 11/4/15 John Santiago 13-180 Northern Colorado 09/24/15 John Santiago 22-178 Montan 10				
11/02/02 Riza Mahmoud 44-192 Minn. State, Mankato 10/31/98 Phillip Moore 30-192 South Dakota 10/10/64 Dave Osborn 17-192 South Dakota State 11/20/93 Shannon Burnell 32-191 Pittsburg State (P) 10/03/09 Mitch Sutton 29-190 South Dakota 11/03/18 Brady Oliveira 28-190 Idaho 11/03/18 Brady Oliveira 28-190 Idaho 11/03/18 Brady Oliveira 28-190 Idaho 11/03/19 Shannon Burnell 32-189 Nebraska-Omaha 09/28/74 Bill Deutsch 19-189 Morningside 09/27/97 Phillip Moore 35-188 Morningside 09/15/01 Jed Perkerewicz 30-186 Northern Colorado 11/03/73 Dale Kasowski 34-182 Sout h Dakota 09/15/01 Jake Miller 22-181 Black Hills State 11/14/15 John Santiago 13-180 Northern Colorado 09/13/08 Josh Murray				
10/31/98 Phillip Moore 30-192 South Dakota State 10/10/64 Dave Osborn 17-192 South Dakota State (P) 10/20/93 Shannon Burnell 32-191 Pittsburg State (P) 10/03/09 Mitch Sutton 29-190 South Dakota 11/03/18 Brady Oliveira 28-190 Idaho 11/09/91 Shannon Burnell 32-189 Nebraska-Omaha 09/28/74 Bill Deutsch 19-189 Morningside 09/22/797 Phillip Moore 35-188 Morningside 09/15/01 Jed Perkerewicz 30-186 Northern Colorado 09/15/01 Jed Perkerewicz 30-186 Northern Colorado 09/13/03 Jale Miller 22-181 Black Hills State 11/03/73 Dale Kasowski 34-182 South Dakota 10/24/15 John Santiago 13-180 Northern Colorado 09/13/08 Josh Murray 23-180 Wisconsin-LaCrosse 10/24/15 John Santiago 12-178 S.D. Mines 08/28/04 Adam				
10/10/64 Dave Osborn 17-192 South Dakota State 11/20/93 Shannon Burnell 32-191 Pittsburg State (P) 10/03/09 Mitch Sutton 29-190 South Dakota 11/03/18 Brady Oliveira 28-190 Idaho 11/09/91 Shannon Burnell 32-189 Nebraska-Omaha 09/28/74 Bill Deutsch 19-189 Morningside 09/27/97 Phillip Moore 35-188 Morningside 09/15/01 Jed Perkerewicz 30-186 Northern Colorado 11/03/73 Dale Kasowski 34-182 South Dakota 09/12/11 Jake Miller 22-181 Black Hills State 11/14/15 John Santiago 13-180 Northern Colorado 09/13/08 Josh Murray 23-180 Wisconsin-LaCrosse 10/24/15 John Santiago 22-178 Montana 08/30/12 Jake Miller 12-178 S.D. Mines 08/28/04 Adam Roland 30-178 Delta State 11/17/07 Ryan Chappell 19				
11/20/93 Shannon Burnell 32-191 Pittsburg State (P) 10/03/09 Mitch Sutton 29-190 South Dakota 11/03/18 Brady Oliveira 28-190 daho 11/09/91 Shannon Burnell 32-189 Nebraska-Omaha 09/28/74 Bill Deutsch 19-189 Morningside 09/27/97 Phillip Moore 35-188 Morningside 09/15/01 Jed Perkerewicz 30-186 Northern Colorado 11/03/73 Dale Kasowski 34-182 Sout h Dakota 09/24/11 Jake Miller 22-181 Black Hills State 11/14/15 John Santiago 13-180 Northern Colorado 09/13/08 Josh Murray 23-180 Wisconsin-LaCrosse 10/24/15 John Santiago 22-178 Montana 08/30/12 Jake Miller 12-178 S.D. Mines 08/28/04 Adam Roland 30-178 Delta State 11/17/07 Ryan Chappell 19-176 Winona State (P) 11/01/80 Milison Jones <td< td=""><td>10/31/98</td><td>.Phillip Moore</td><td> 30-192</td><td>South Dakota</td></td<>	10/31/98	.Phillip Moore	30-192	South Dakota
10/03/09 Mitch Sutton 29-190 South Dakota 11/03/18 Brady Oliveira 28-190 Idaho 01/09/91 Shannon Burnell 32-189 Nebraska-Omaha 09/28/74 Bill Deutsch 19-189 Morningside 09/27/97 Phillip Moore 35-188 Morningside 09/15/01 Jed Perkerewicz 30-186 Northern Colorado 11/03/73 Dale Kasowski 34-182 Sout h Dakota 09/24/11 Jake Miller 22-181 Black Hills State 11/14/15 John Santiago 13-180 Northern Colorado 09/13/08 Josh Murray 23-180 Wisconsin-LaCrosse 10/24/15 John Santiago 22-178 Montana 08/30/12 Jake Miller 12-178 S.D. Mines 08/28/04 Adam Roland 30-178 Delta State 11/12/17 Ryan Chappell 19-176 Winona State (P) 11/20/14 Jer Garman 34-175 Northerat Colorado 11/19/94 Ross Almlie 27-174 <td>10/10/64</td> <td>.Dave Osborn</td> <td>22 101</td> <td>Ditteburg State (D)</td>	10/10/64	.Dave Osborn	22 101	Ditteburg State (D)
11/03/18 Brady Oliveira 28-190 Idaho 11/09/91 Shannon Burnell 32-189 Nebraska-Omaha 09/28/74 Bill Deutsch 19-189 Morningside 09/27/97 Phillip Moore 35-188 Morningside 09/15/01 Jed Perkerewicz 30-186 Northern Colorado 11/03/73 Dale Kasowski 34-182 South Dakota 09/24/11 Jake Miller				
11/09/91 Shannon Burnell 32-189 Nebraska-Omaha 09/28/74 Bill Deutsch 19-189 Morningside 09/27/97 Phillip Moore 35-188 Morningside 09/15/01 Jed Perkerewicz 30-186 Northern Colorado 09/13/73 Dale Kasowski 34-182 Sout h Dakota 09/24/11 Jake Miller 22-181 Black Hills State 11/14/15 John Santiago 13-180 Northern Colorado 09/13/08 Josh Murray 23-180 Wisconsin-LaCrosse 10/24/15 John Santiago 22-178 Montana 08/30/12 Jake Miller 12-178 S.D. Mines 08/28/04 Adam Roland 30-178 Delta State 11/17/07 Ryan Chappell 19-176 Winona State (P) 11/01/80 Milson Jones 19-175 South Dakota State 11/22/14 Jer Garman 34-175 Northern Colorado 11/19/94 Ross Almlie 27-174 Northeast Missouri State	11/03/18	Brady Oliveira	28-190	Idaho
09/28/74 Bill Deutsch 19-189 Morningside 09/27/97 Phillip Moore 35-188 Morningside 09/15/01 Jed Perkerewicz 30-186 Northern Colorado 11/03/73 Dale Kasowski 34-182 Sout h Dakota 09/24/11 Jake Miller 22-181 Black Hills State 11/14/15 John Santiago 13-180 Northern Colorado 09/13/08 Josh Murray 23-180 Wisconsin-LaCrosse 10/24/15 John Santiago 22-178 Montana 08/30/12 Jake Miller 12-178 S.D. Mines 08/28/04 Adam Roland 30-178 Delta State 11/17/07 Ryan Chappell 19-176 Winona State (P) 11/10/180 Milson Jones 19-175 South Dakota State 11/22/14 Jer Garman 34-175 Northern Colorado 11/19/94 Ross Almlie 27-174 Northeast Missouri State 10/23/93 Shannon Burnell 31-174 Nebraska-Omaha 11/16/96 Tony DelDotto <td></td> <td></td> <td></td> <td></td>				
09/27/97 Phillip Moore. 35-188 Morningside 09/15/01 Jed Perkerewicz 30-186 Northern Colorado 11/03/73 Dale Kasowski 34-182 Sout h Dakota 09/24/11 Jake Miller 22-181 Black Hills State 11/14/15 John Santiago 13-180 Northern Colorado 09/13/08 Josh Murray 23-180 Wisconsin-LaCrosse 10/24/15 John Santiago 22-178 Montana 08/30/12 Jake Miller 12-178 S.D. Mines 08/28/04 Adam Roland 30-178 Delta State 11/17/07 Ryan Chappell 19-176 Winona State (P) 11/01/80 Milson Jones 19-175 South Dakota State 11/22/14 Jer Garman 34-175 Northern Colorado 11/19/94 Ross Almlie 27-174 Northeast Missouri State 10/23/93 Shannon Burnell 31-174 Nebraska-Omaha 11/16/96 Tony DelDotto 26-173 St. Cloud State 09/24/16 Brady Olive				
11/03/73 Dale Kasowski 34-182 Sout h Dakota 09/24/11 Jake Miller 22-181 Black Hills State 11/14/15 John Santiago 13-180 Northern Colorado 09/13/08 Josh Murray 23-180 Wisconsin-LaCrosse 10/24/15 John Santiago 22-178 Montana 08/30/12 Jake Miller 12-178 S.D. Mines 08/28/04 Adam Roland 30-178 Delta State 11/10/70 Ryan Chappell 19-176 Winona State (P) 11/01/80 Milson Jones 19-175 South Dakota State 11/22/14 Jer Garman 34-175 Northern Colorado 11/19/94 Ross Almlie 27-174 Northeast Missouri State 10/23/93 Shannon Burnell 31-174 Nebraska-Omaha 11/16/96 Tony DelDotto 26-173 St. Cloud State 09/24/16 Brady Oliveira 22-171 Montana State 09/30/17 John Santiago 12-170 UC-Davis 09/17/83 Pat Juhl	09/27/97	.Phillip Moore	35-188	Morningside
09/24/11 Jake Miller 22-181 Black Hills State 11/14/15 John Santiago 13-180 Northern Colorado 09/13/08 Josh Murray 23-180 Wisconsin-LaCrosse 10/24/15 John Santiago 22-178 Montana 08/30/12 Jake Miller 12-178 S.D. Mines 08/28/04 Adam Roland 30-178 Delta State 11/17/07 Ryan Chappell 19-176 Winona State (P) 11/01/80 Milson Jones 19-175 South Dakota State 11/22/14 Jer Garman 34-175 Northern Colorado 11/19/94 Ross Almlie 27-174 Northeast Missouri State 10/23/93 Shannon Burnell 31-174 Nebraska-Omaha 11/16/96 Tony DelDotto 26-173 St. Cloud State 09/24/16 Brady Oliveira 22-171 Montana State 09/30/17 John Santiago 12-170 UC-Davis 09/17/83 Pat Juhl 25-170 Augustana 10/26/96 Phillip Moore <t< td=""><td></td><td></td><td></td><td></td></t<>				
11/14/15 John Santiago 13-180 Northern Colorado 09/13/08 Josh Murray 23-180 Wisconsin-LaCrosse 10/24/15 John Santiago 22-178 Montana 08/30/12 Jake Miller 12-178 S.D. Mines 08/28/04 Adam Roland 30-178 Delta State 11/17/07 Ryan Chappell 19-176 Winona State (P) 11/01/80 Milson Jones 19-175 South Dakota State 11/22/14 Jer Garman 34-175 Northern Colorado 11/19/94 Ross Almlie 27-174 Northeast Missouri State 10/23/93 Shannon Burnell 31-174 Nebraska-Omaha 11/16/96 Tony DelDotto 26-173 St. Cloud State 09/24/16 Brady Oliveira 22-171 Montana State 09/30/17 John Santiago 12-170 UC-Davis 09/17/83 Pat Juhl 25-170 Augustana 10/26/96 Phillip Moore 43-168 South Dakota 09/21/91 Shannon Burnell <td< td=""><td></td><td></td><td></td><td></td></td<>				
09/13/08 Josh Murray 23-180 Wisconsin-LaCrosse 10/24/15 John Santiago 22-178 Montana 08/30/12 Jake Miller 12-178 S.D. Mines 08/28/04 Adam Roland 30-178 Delta State 11/17/07 Ryan Chappell 19-176 Winona State (P) 11/01/80 Milson Jones 19-175 South Dakota State 11/22/14 Jer Garman 34-175 Northern Colorado 11/19/94 Ross Almlie 27-174 Northeast Missouri State 10/23/93 Shannon Burnell 31-174 Nebraska-Omaha 11/16/96 Tony DelDotto 26-173 St. Cloud State 09/24/16 Brady Oliveira 22-171 Montana State 09/30/17 John Santiago 12-170 UC-Davis 09/17/83 Pat Juhl 25-170 Augustana 10/26/96 Phillip Moore 43-168 South Dakota 09/21/91 Shannon Burnell 26-168 South Dakota State 11/09/74 Bill Deutsch <td< td=""><td></td><td></td><td></td><td></td></td<>				
10/24/15 John Santiago 22-178 Montana 08/30/12 Jake Miller 12-178 S.D. Mines 08/28/04 Adam Roland 30-178 Delta State 11/17/07 Ryan Chappell 19-176 Winona State (P) 11/01/80 Milson Jones 19-175 South Dakota State 11/22/14 Jer Garman 34-175 Northern Colorado 11/19/94 Ross Almlie 27-174 Northeast Missouri State 10/23/93 Shannon Burnell 31-174 Nebraska-Omaha 11/16/96 Tony DelDotto 26-173 St. Cloud State 09/24/16 Brady Oliveira 22-171 Montana State 09/30/17 John Santiago 12-170 UC-Davis 09/17/83 Pat Juhl 25-170 Augustana 10/26/96 Phillip Moore 43-168 South Dakota 09/21/91 Shannon Burnell 26-168 South Dakota 09/27/03 Adam Roland 24-166 Augustana 11/09/74 Bill Deutsch 35-168				
08/30/12 Jake Miller 12-178 S.D. Mines 08/28/04 Adam Roland 30-178 Delta State 11/17/07 Ryan Chappell 19-176 Winona State (P) 11/01/80 Milson Jones 19-175 South Dakota State 11/22/14 Jer Garman 34-175 Northern Colorado 11/19/94 Ross Almlie 27-174 Northeast Missouri State 10/23/93 Shannon Burnell 31-174 Nebraska-Omaha 11/16/96 Tony DelDotto 26-173 St. Cloud State 09/24/16 Brady Oliveira 22-171 Montana State 09/30/17 John Santiago 12-170 UC-Davis 09/17/83 Pat Juhl 25-170 Augustana 10/26/96 Phillip Moore 43-168 South Dakota 09/21/91 Shannon Burnell 26-168 South Dakota State 11/09/74 Bill Deutsch 35-168 Augustana 09/26/70 Mike Deutsch 23-167 Minn. State, Mankato 09/27/03 Adam Roland		•		
08/28/04 Adam Roland 30-178 Delta State 11/17/07 Ryan Chappell 19-176 Winona State (P) 11/01/80 Milson Jones 19-175 South Dakota State 11/22/14 Jer Garman 34-175 Northern Colorado 11/19/94 Ross Almlie 27-174 Northeast Missouri State 10/23/93 Shannon Burnell 31-174 Nebraska-Omaha 11/16/96 Tony DelDotto 26-173 St. Cloud State 09/24/16 Brady Oliveira 22-171 Montana State 09/30/17 John Santiago 12-170 UC-Davis 09/17/83 Pat Juhl 25-170 Augustana 10/26/96 Phillip Moore 43-168 South Dakota 09/21/91 Shannon Burnell 26-168 South Dakota State 11/09/74 Bill Deutsch 35-168 Augustana 09/26/70 Mike Deutsch 23-167 Minn. State, Mankato 09/27/03 Adam Roland 24-166 Augustana 11/02/74 Dale Kasowski		•		
11/17/07 Ryan Chappell. 19-176 Winona State (P) 11/01/80 Milson Jones 19-175 South Dakota State 11/22/14 Jer Garman. 34-175 Northern Colorado 11/19/94 Ross Almlie. 27-174 Northeast Missouri State 10/23/93 Shannon Burnell 31-174 Nebraska-Omaha 11/16/96 Tony DelDotto. 26-173 St. Cloud State 09/24/16 Brady Oliveira 22-171 Montana State 09/30/17 John Santiago 12-170 UC-Davis 09/17/83 Pat Juhl 25-170 Augustana 10/26/96 Phillip Moore 43-168 South Dakota 09/21/91 Shannon Burnell 26-168 South Dakota State 11/09/74 Bill Deutsch 35-168 Augustana 09/26/70 Mike Deutsch 23-167 Minn. State, Mankato 09/27/03 Adam Roland 24-166 Augustana 11/02/74 Dale Kasowski 18-166 Minn. State, Mankato 11/13/76 Bill Deutsch 36-165 Morningside 09/10/17 Brady				
11/01/80 .Milson Jones 19-175 South Dakota State 11/22/14 .Jer Garman 34-175 .Northern Colorado 11/19/94 .Ross Almlie 27-174 .Northeast Missouri State 10/23/93 .Shannon Burnell 31-174 .Nebraska-Omaha 11/16/96 .Tony DelDotto 26-173 .St. Cloud State 09/24/16 .Brady Oliveira 22-171 .Montana State 09/30/17 .John Santiago 12-170 .UC-Davis 09/17/83 .Pat Juhl 25-170 .Augustana 10/26/96 .Phillip Moore 43-168 .South Dakota 09/21/91 .Shannon Burnell 26-168 .South Dakota State 11/09/74 .Bill Deutsch .35-168 .Augustana 09/26/70 .Mike Deutsch .23-167 Minn. State, Mankato 09/27/03 .Adam Roland .24-166 .Augustana 11/02/74 .Dale Kasowski .18-166 .Minn. State, Mankato 11/13/76 .Bill Deutsch .36-165 .Morningside 09/10/17 .Brady Oliveira .16-164 .Missouri State <t< td=""><td></td><td></td><td></td><td></td></t<>				
11/22/14 Jer Garman 34-175 Northern Colorado 11/19/94 Ross Almlie 27-174 Northeast Missouri State 10/23/93 Shannon Burnell 31-174 Nebraska-Omaha 11/16/96 Tony DelDotto 26-173 St. Cloud State 09/24/16 Brady Oliveira 22-171 Montana State 09/30/17 John Santiago 12-170 UC-Davis 09/17/83 Pat Juhl 25-170 Augustana 10/26/96 Phillip Moore 43-168 South Dakota 09/21/91 Shannon Burnell 26-168 South Dakota State 11/09/74 Bill Deutsch 35-168 Augustana 09/26/70 Mike Deutsch 23-167 Minn. State, Mankato 09/27/03 Adam Roland 24-166 Augustana 11/02/74 Dale Kasowski 18-166 Minn. State, Mankato 11/13/76 Bill Deutsch 36-165 Morningside 09/10/17 Brady Oliveira 16-164 Missouri State 11/22/03 Adam Roland 31-164 Pittsburg State (P) 03/04/21 Otis Weah<				
11/19/94 Ross Almlie 27-174 Northeast Missouri State 10/23/93 Shannon Burnell 31-174 Nebraska-Omaha 11/16/96 Tony DelDotto 26-173 St. Cloud State 09/24/16 Brady Oliveira 22-171 Montana State 09/30/17 John Santiago 12-170 UC-Davis 09/17/83 Pat Juhl 25-170 Augustana 10/26/96 Phillip Moore 43-168 South Dakota 09/21/91 Shannon Burnell 26-168 South Dakota State 11/09/74 Bill Deutsch 35-168 Augustana 09/26/70 Mike Deutsch 23-167 Minn. State, Mankato 09/27/03 Adam Roland 24-166 Augustana 11/02/74 Dale Kasowski 18-166 Minn. State, Mankato 11/13/76 Bill Deutsch 36-165 Morningside 09/10/17 Brady Oliveira 16-164 Missouri State 11/22/03 Adam Roland 31-164 Pittsburg State (P) 03/04/21 Otis Weah 16-163 South Dakota 09/12/80 Tim Hroza				
10/23/93 Shannon Burnell 31-174 Nebraska-Omaha 11/16/96 Tony DelDotto 26-173 St. Cloud State 09/24/16 Brady Oliveira 22-171 Montana State 09/30/17 John Santiago 12-170 UC-Davis 09/17/83 Pat Juhl 25-170 Augustana 10/26/96 Phillip Moore 43-168 South Dakota 09/21/91 Shannon Burnell 26-168 South Dakota State 11/09/74 Bill Deutsch 35-168 Augustana 09/26/70 Mike Deutsch 23-167 Minn. State, Mankato 09/27/03 Adam Roland 24-166 Augustana 11/02/74 Dale Kasowski 18-166 Minn. State, Mankato 11/13/76 Bill Deutsch 36-165 Morningside 09/10/17 Brady Oliveira 16-164 Missouri State 11/22/03 Adam Roland 31-164 Pittsburg State (P) 03/04/21 Otis Weah 16-163 South Dakota 09/12/80 Tim Hroza 20-163<				
09/24/16 Brady Oliveira 22-171 Montana State 09/30/17 John Santiago 12-170 UC-Davis 09/17/83 Pat Juhl 25-170 Augustana 10/26/96 Phillip Moore 43-168 South Dakota 09/21/91 Shannon Burnell 26-168 South Dakota State 11/09/74 Bill Deutsch 35-168 Augustana 09/26/70 Mike Deutsch 23-167 Minn. State, Mankato 09/27/03 Adam Roland 24-166 Augustana 11/02/74 Dale Kasowski 18-166 Minn. State, Mankato 09/27/03 Adam Roland 36-165 Morningside 09/10/17 Brady Oliveira 16-164 Missouri State 11/13/76 Bill Deutsch 36-165 Morningside 09/10/17 Brady Oliveira 16-164 Missouri State 11/22/03 Adam Roland 31-164 Pittsburg State (P) 03/04/21 Otis Weah 16-163 South Dakota 09/12/80 Tim Hroza 20-163				
09/30/17 John Santiago 12-170 UC-Davis 09/17/83 .Pat Juhl 25-170 Augustana 10/26/96 .Phillip Moore 43-168 South Dakota 09/21/91 .Shannon Burnell 26-168 South Dakota State 11/09/74 .Bill Deutsch 35-168 Augustana 09/26/70 .Mike Deutsch 23-167 Minn. State, Mankato 09/27/03 .Adam Roland 24-166 Augustana 11/02/74 .Dale Kasowski 18-166 Minn. State, Mankato 11/13/76 .Bill Deutsch 36-165 .Morningside 09/10/17 .Brady Oliveira 16-164 Missouri State 11/22/03 .Adam Roland 31-164 .Pittsburg State (P) 03/04/21 .Otis Weah 16-163 .South Dakota 09/12/80 .Tim Hroza 29-163 .Nevada-Reno 09/27/80 .Tim Hroza 20-163 .Augustana 3/4/21 .Otis Weah 16-163 .South Dakota	11/16/96	.Tony DelDotto	26-173	St. Cloud State
09/17/83 .Pat Juhl 25-170 .Augustana 10/26/96 .Phillip Moore 43-168 .South Dakota 09/21/91 .Shannon Burnell 26-168 .South Dakota State 11/09/74 .Bill Deutsch 35-168 .Augustana 09/26/70 .Mike Deutsch 23-167 Minn. State, Mankato 09/27/03 .Adam Roland 24-166 .Augustana 11/02/74 .Dale Kasowski 18-166 Minn. State, Mankato 09/10/17 .Brady Oliveira 16-164 Missouri State 11/22/03 .Adam Roland 31-164 .Pittsburg State (P) 03/04/21 .Otis Weah 16-163 .South Dakota 09/12/80 .Tim Hroza 29-163 .Nevada-Reno 09/27/80 .Tim Hroza 20-163 .Augustana 3/4/21 .Otis Weah 16-163 .South Dakota	09/24/16	.Brady Oliveira	22-171	Montana State
10/26/96 Phillip Moore 43-168 South Dakota 09/21/91 Shannon Burnell 26-168 South Dakota State 11/09/74 Bill Deutsch 35-168 Augustana 09/26/70 Mike Deutsch 23-167 Minn. State, Mankato 09/27/03 Adam Roland 24-166 Augustana 11/02/74 Dale Kasowski 18-166 Minn. State, Mankato 11/13/76 Bill Deutsch 36-165 Morningside 09/10/17 Brady Oliveira 16-164 Missouri State 11/22/03 Adam Roland 31-164 Pittsburg State (P) 03/04/21 Otis Weah 16-163 South Dakota 09/12/81 Milson Jones 29-163 Nevada-Reno 09/27/80 Tim Hroza 20-163 Augustana 3/4/21 Otis Weah 16-163 South Dakota	09/30/17	.John Santiago	12-170	UC-Davis
09/21/91 Shannon Burnell 26-168 South Dakota State 11/09/74 Bill Deutsch 35-168 Augustana 09/26/70 Mike Deutsch 23-167 Minn. State, Mankato 09/27/03 Adam Roland 24-166 Augustana 11/02/74 Dale Kasowski 18-166 Minn. State, Mankato 11/13/76 Bill Deutsch 36-165 Morningside 09/10/17 Brady Oliveira 16-164 Missouri State 11/22/03 Adam Roland 31-164 Pittsburg State (P) 03/04/21 Otis Weah 16-163 South Dakota 09/12/81 Milson Jones 29-163 Nevada-Reno 09/27/80 Tim Hroza 20-163 Augustana 3/4/21 Otis Weah 16-163 South Dakota				_
11/09/74 Bill Deutsch 35-168 Augustana 09/26/70 Mike Deutsch 23-167 Minn. State, Mankato 09/27/03 Adam Roland 24-166 Augustana 11/02/74 Dale Kasowski 18-166 Minn. State, Mankato 11/13/76 Bill Deutsch 36-165 Morningside 09/10/17 Brady Oliveira 16-164 Missouri State 11/22/03 Adam Roland 31-164 Pittsburg State (P) 03/04/21 Otis Weah 16-163 South Dakota 09/12/81 Milson Jones 29-163 Nevada-Reno 09/27/80 Tim Hroza 20-163 Augustana 3/4/21 Otis Weah 16-163 South Dakota				
09/26/70 Mike Deutsch 23-167 Minn. State, Mankato 09/27/03 Adam Roland 24-166 Augustana 11/02/74 Dale Kasowski 18-166 Minn. State, Mankato 11/13/76 Bill Deutsch 36-165 Morningside 09/10/17 Brady Oliveira 16-164 Missouri State 11/22/03 Adam Roland 31-164 Pittsburg State (P) 03/04/21 Otis Weah 16-163 South Dakota 09/12/81 Milson Jones 29-163 Nevada-Reno 09/27/80 Tim Hroza 20-163 Augustana 3/4/21 Otis Weah 16-163 South Dakota				
09/27/03 Adam Roland 24-166 Augustana 11/02/74 Dale Kasowski 18-166 Minn. State, Mankato 11/13/76 Bill Deutsch 36-165 Morningside 09/10/17 Brady Oliveira 16-164 Missouri State 11/22/03 Adam Roland 31-164 Pittsburg State (P) 03/04/21 Otis Weah 16-163 South Dakota 09/12/81 Milson Jones 29-163 Nevada-Reno 09/27/80 Tim Hroza 20-163 Augustana 3/4/21 Otis Weah 16-163 South Dakota				
11/02/74 Dale Kasowski 18-166 Minn. State, Mankato 11/13/76 Bill Deutsch 36-165 Morningside 09/10/17 Brady Oliveira 16-164 Missouri State 11/22/03 Adam Roland 31-164 Pittsburg State (P) 03/04/21 Otis Weah 16-163 South Dakota 09/12/81 Milson Jones 29-163 Nevada-Reno 09/27/80 Tim Hroza 20-163 Augustana 3/4/21 Otis Weah 16-163 South Dakota				
11/13/76 Bill Deutsch 36-165 Morningside 09/10/17 Brady Oliveira 16-164 Missouri State 11/22/03 Adam Roland 31-164 Pittsburg State (P) 03/04/21 Otis Weah 16-163 South Dakota 09/12/81 Milson Jones 29-163 Nevada-Reno 09/27/80 Tim Hroza 20-163 Augustana 3/4/21 Otis Weah 16-163 South Dakota				
09/10/17 Brady Oliveira 16-164 Missouri State 11/22/03 Adam Roland 31-164 Pittsburg State (P) 03/04/21 Otis Weah 16-163 South Dakota 09/12/81 Milson Jones 29-163 Nevada-Reno 09/27/80 Tim Hroza 20-163 Augustana 3/4/21 Otis Weah 16-163 South Dakota				
11/22/03 .Adam Roland 31-164 .Pittsburg State (P) 03/04/21 .Otis Weah 16-163 .South Dakota 09/12/81 .Milson Jones 29-163 .Nevada-Reno 09/27/80 .Tim Hroza 20-163 .Augustana 3/4/21 .Otis Weah 16-163 .South Dakota				
03/04/21 Otis Weah 16-163 South Dakota 09/12/81 Milson Jones 29-163 Nevada-Reno 09/27/80 Tim Hroza 20-163 Augustana 3/4/21 Otis Weah 16-163 South Dakota				
09/12/81 .Milson Jones 29-163 Nevada-Reno 09/27/80 .Tim Hroza 20-163 .Augustana 3/4/21 .Otis Weah 16-163 .South Dakota				3
09/27/80 .Tim Hroza 20-163 .Augustana 3/4/21 .Otis Weah 16-163 .South Dakota				
	09/27/80	.Tim Hroza	20-163	Augustana

09/22/12Mitch Sutton 23-162.	Sacramento State
10/01/11Jake Miller 32-161.	Southern Utah
11/13/99Jed Perkerewicz 25-161.	
10/15/05 Chris Beatty 36-158 .	Minnesota Duluth
09/28/91Shannon Burnell 37-158.	South Dakota
10/17/15 John Santiago 25-157 .	Weber State
09/16/72 Mike Deutsch 21-157 .	Montana
10/04/75 Dale Kasowski 31-156 .	Northern Iowa
10/30/21 Otis Weah 21-156 .	Missouri State
10/10/15 John Santiago 24-155 .	Idaho State
11/21/98Phillip Moore 25-155.	
10/15/94 Ross Almlie 24-155 .	
09/18/93Shannon Burnell 28-155 .	Morningside
$09/15/84\dots$ Anthony Mazzu \dots 24-154 .	Augustana
$09/16/78\dots$ Gary Pietruszewski \dots 13-153 .	Eastern Montana
$09/26/15\dots$ John Santiago \dots 19-152 .	UC Davis
10/08/11 Jake Miller 20-152 .	
10/11/75 Bill Deutsch 20-152 .	South Dakota State
10/13/90 Shannon Burnell 24-151 .	
$09/14/74\dots$ Bill Deutsch 23-151 .	
11/04/06 Ryan Chappell 23-150 .	
09/24/88 Omar Mickens 15-150 .	Morningside
$09/22/84\dots$ Anthony Mazzu \dots 25-150 .	
10/03/81 Milson Jones 18-150 .	
10/11/75 Dale Kasowski 15-150 .	South Dakota State

300-YARD PASSING GAMES

DATEPLAYERC		
10/20/12 Braden Hanson		
11/09/02 John Bowenkamp		
09/15/12 Marcus Hendrickson		
09/13/86 Kurt Otto		
11/06/04 Chris Belmore		
11/12/66 Corey Colehour		
11/17/12 Braden Hanson		
11/06/93 Clay Wagner	15-24-378	South Dakota
11/02/13 Ryan Bartels	39-59-367	Northern Arizona
10/13/07 Danny Freund		
10/19/02 John Bowenkamp		
10/12/19 Nate Ketteringham		
10/07/89 Todd Kovash		
10/14/89 Todd Kovash		
10/26/68 Dick Kampa		
10/06/07 Danny Freund	22-32-346	Minnesota State
9/10/21Tommy Schuster	29-43-345	Utah State
11/02/13 Ryan Bartels		
11/17/01 Kelby Klosterman		
11/05/05Reed Manke		
12/02/06 Reed Manke		
03/13/21 Tommy Schuster		
10/28/72 Jay Gustafson		
3/13/21Tommy Schuster		
11/05/66 Corey Colehour	26-48-324	Augustana
09/27/08Danny Freund	29-46-319	Southeastern Louisiana
09/22/07 Danny Freund		
11/13/99Tony Stein		
11/06/99Tony Stein		
10/29/88Todd Kovash		
11/01/08 Danny Freund		
10/07/95 Kevin Klancher		
11/07/92 Kory Wahl	14-22-307	Nebraska-Omana
11/06/65 Corey Colehour 11/9/19 Nate Ketteringham		
09/25/10Jake Landry		
09/25/10Jake Landry		Nortnwestern State



125-YARD RECEIVING GAMES

125-YARD F	RECEIVING	GAMES	
DATEPLAY	YER	.RECYARDS	OPPONENT
			Montana^
			Augustana
10/26/68 Pat Ki	enney	10-209	Augustana South Dakota State
			South Dakota State
			Nebraska Omaha
			Southeastern Louisiana
			Nebraska Omaha
			Portland State
11/01/86 Tracy	Martin	9-183	Northern Colorado
			South Dakota
			UC Davis
			South Dakota State Minn. State, Mankato
			Northwestern State
			South Dakota State
			Minnesota Duluth
09/15/07 Westo	on Dressler	8-173	Central Washington
09/09/10 Greg	$Hardin \ldots \ldots$	6-171	Northern Illinois
			Texas A&MKingsville
			North Dakota State
			Western Washington North Dakota State
			North Dakota State
			South Dakota
			MSU Mankato
			St. Cloud State
			Nebraska Omaha
			Minn. State, Mankato
			Minnesota State
			Montana
09/23/95 Jeff N	Action	8-152	Augustana
			Western IIIInois
			Augustana
			South Dakota
			South Dakota
			Morningside
			South Dakota State
			Northern Arizona
			Minnesota Augustana
			Northern Colorado
			St. Cloud State
			NebraskaOmaha
			South Dakota
10/08/66 Bill Pr	redovich	15-143	South Dakota
			San Diego State
			Western Illinois
11/21/15 Clive	Georges	5-141	Cal Poly
			Morningside
			South DakotaCentral Washington
			South Dakota
			Southwest Missouri State
			Weber State
09/24/05 Dan 0	Grossman	7-140	
11/01/97 Mike	Juhasz	11-138	South Dakota
			Montana State
			Cal Poly
			Augustana
			NebraskaOmaha Minnesota State
			Winnesota State
			North Dakota State
			Nevada-Las Vegas
			South Dakota State
10/06/73 Ron C	Gustafson	8-131	Morningside
			St. Cloud State
			Northern Iowa
			Augustana
10/14/00 Jesse	: Smith	3-129	Northern Colorado

11/02/92 Tim Gelinske	9-129	Pittsburg State
12/04/04 Caleb Johnson	10-129	Pittsburg State (P)
10/26/13 Greg Hardin	7-128	Portland State
09/08/01 Dan Graf	6-128	MinnesotaCrookston
11/09/02 Caleb Johnson	8-128	Augustana
10/29/88 Mark Poolman	6-127	South Dakota State
10/05/13 Greg Hardin	8-126	Idaho State
11/16/19 Noah Wanzek	9-125	Northern Colorado
10/12/13 Kenny Golladay	9-125	Eastern Washington
10/28/78 Pat Wacker	4-125	South Dakota
10/19/96 Kirby Garry	6-125	Minn. State, Mankato
11/25/06 Brady Trenbeath	7-125	NebraskaOmaha (P)
10/25/86 Tracy Martin	11-125	St. Cloud State
11/29/03 Willis Stattelman	12-125	Winona State (P)

^ Indicates school record (P) Indicates playoff game Records date back to 1963



Greg Hardin (2010-13) put together 10 games during his career with at least 125 receiving yards and his 333-yard receiving effort against Montana in 2013 is a UND and Big Sky Conference single-game record.



<u>1954</u>

106

336

1493

165.9

n-a

UND statistics. Bolded numbers represent single-season overall records, italicized are DI records

UND statistics. Bolded numbers represent single-season overall records, italicized are DI records.															
Divisio	on I Er	а					_		_						
	_				HING			PASSIN				AL OFFI		FUM	PENALTY
Year	G	FD	Att	Yds	Avg-G	TD	Att-Com-Int	Yds	Avg-G	TD	Plays	Yds	Avg-G	No-L	No-Yds
2022	12	256	406	1771	147.6	25	377-253-5	2738	228.2	20	783	4509	375.8	11-3	44-423
2021	11	91	370	1793	163.0	14	388-250-7	2641	240.1	19	758	4434	403.1	18-10	47-428
2020	7	141	250	1294	184.9	15	203-131-5	1472	184.9	15	453	2766	395.1	6-4	24-222
2019	12	252	348	1462	121.8	18	470-298 -13	3145	262.1	21	818	4607	383.9	17-10	65-538
2018	11	225	489	2502	227.5	20	293-159-11	1846	167.8	16	782	4368	395.3	7-5	68-618
2017	11	204	386	1895	172.3	17	327-184-13	2352	213.8	12	713	4247	386.1	11-10	68-578
2016	11	210	509	2388	217.1	21	267-151-3	1922	174.7	15	776	4310	391.8	16-9	68-612
2015	11	199	510	2645	240.5	23	217-123-5	1550	140.9	15	727	4195	381.4	24-12	63-550
2014	12	155	443	1397	116.4	10	290-142-13	1655	137.9	6	733	3052	254.3	16-8	71-604
2013	11	220	319	891	81.0	14	431-257-19	3125	284.1	15	750	4016	365.1	15-10	76-664
2012	11	233	349	1467	133.4	17	396-250-11	3268	297.1	30	745	4735	430.5	16-7	72-575
2011	11	201	430	1627	147.9	19	302-169-8	1790	162.7	12	732	3417	310.6	11-4	56-480
2010	11	187	386	1657	150.6	14	304-166-10	1897	172.5	13	690	3554	323.1	14-12	62-684
2009	11	175	354	1324	120.4	11	325-191-9	2098	190.7	15	679	3422	311.1	16-11	78-671
2008	10	216	347	1458	145.8	19	307-220-7	2456	245.6	24	654	3914	245.6	13-6	42-368
Divisio	on II Ei	ra													
				RUS	HING		F	PASSIN	G		TOT	AL OFFI	ENSE	FUM	PENALTY
Year	G	FD	Att	Yds	Avg-G	TD	Att-Com-Int	Yds	Avg-G	TD	Plays	Yds	Avg-G	No-L	No-Yds
2007	10	260	470	2544	254.4	25	280-188-6	2638	263.8	26	750	5182	518.2	11-8	43-425
2006	10	185	331	1464	146.4	17	277-184-6	2263	226.3	21	608	3727	372.7	9-6	58-540
2005	11	225	446	1683	153.0	18	313-203-11	2527	229.7	23	759	4210	382.7	26-10	88- 798
2004	10	197	403	1655	165.5	13	289-165-11	1938	193.8	21	693	3593	359.3	15-9	59-544
2003	10	212	361	1413	141.3	16	345-229-5	2741	274.1	24	706	4154	415.4	15-10	68-572
2002	11	205	419	1537	139.7	16	348-208-12	2350	213.6	12	767	3887	353.4	21-14	66-606
2001	11	197	434	1687	153.4	18	309-198-6	2299	209.0	23	743	3986	362.4	19-11	73-676
2000	11	192	473	1771	161.0	24	252-136-6	2091	190.1	21	725	3862	351.1	19-11	91-767
1999	10	173	345	1188	118.8	10	289-177-11	2245	224.5	19	634	3433	343.3	16-8	65-465
1998	10	180	423	2025	202.5	24	259-126-13	1908	190.8	13	682	3933	393.3	12-5	74-675
1997	10	184	453	2320	232.0	20	175-96- 4	1236	123.6	16	628	3556	355.6	12-10	48-429
1996	10	171	466	2048	204.8	13	207-111-6	1356	135.6	15	673	3404	340.4	11-7	48-426
1995	10	182	456	1643	164.3	20	221-132-9	1766	176.6	18	677	3409	340.9	18-8	49-384
1994	10	148	363	1182	118.2	9	260-147-7	1941	194.1	20	623	3123	312.3	16-8	52-452
1993	10	165	459	1829	182.9	21	227-111-8	1509	150.9	8	686	3338	333.8	18-6	42-380
1992	10	179	444	1578	157.8	17	254-148-9	1921	192.1	15	698	3499	349.9	14-5	52-453
1991	9	173	426	1995	221.7	20	181-102-8	1157	128.6	11	607	3152	350.2	4-2	49-410
1990	10	184	374	1605	160.5	19	266-149-6	1910	191.0	16	640	3515	351.5	12-9	58-526
1989	11	171	370	1135	303.2	10	364-193-15	2112	192.0	11	734	3247	295.2	17-9	51-433
1988	11	192	413	1642	149.3	19	324-188-13	2318	210.7	13	737	3960	360.0	21-9	72-548
1987	10	180	343	1182	118.2	15	340-188-12	1854	185.4	13	683	3036	303.6	18-10	48-442
1986	11	224	363	1270	115.5	12	433-221-16	2364	214.9	16	796	3634	330.4	31-20	56-508
1985	11	165	489	1876	170.5	11	215-86-12	1277	116.1	10	704	3153	286.6	27-17	71-622
1984	11	172	540	2471	224.6	25	164-67-14	902	82.0	12	704	3373	306.6	24-13	53-480
1983	11	182	526	2164	196.7	19	243-133-8	1649	149.9	16	769	3813	346.6	16-13	65-687
1982	10	149	406	1394	139.4	16	263-124-15	1547	154.7	9	669	2941	294.1	20-13	62-567
1981	10	162	465	1882	188.2	14	215-101-9	1099	109.9	7	680	2981	298.1	32-15	59-521
1980	10	159	542	2471	247.1	31	123-53-9	630	63.0	4	665	3101	310.1	26-13	50-533
1979	11	180	527	2232	202.9	24	212-84-10	1213	110.3	6	739	3445	313.2	24-10	55-604
1978	10	173	496	2373	237.3	23	200-74-15	1180	118.0	10	696	3553	355.3	21-14	68-684
1977	11	166	532	1793	163.0	10	236-94-11	1104	100.4	12	768	2897	263.4	32-16	49-454
1976	9	142	447	1415	157.2	9	196-73-16	1200	133.3	7	643	2615	290.6	40-21	48-491
1975	9	168	574	3100	344.4	33	87-30-6	722	80.2	6	661	3822	424.7	22-11	51-553
1974	10	212	620	2919	291.9	32	155-70-12	1121	112.1	8	775	4040	404.0	34-17	67-617
1973	10	204	503	1770	177.0	24	269-127-20	2051	205.1	16	772	3821	382.1	29-12	62-613
1972	10	208	575	2159	215.9	35	247-131-11	1869	186.9	17	822	4028	408.8	n-a-10	70-738
1971	10	166	558	1814	181.4	15	243-111-14	1398	139.8	12	801	3212	321.2	n-a-19	59-605
1970	9	146	492	1589	176.6	15	236-101-12	1335	148.3	6	728	2924	324.9	n-a-13	66-627
1969	9	141	371	1045	116.1	12	283-114-13	1557	173.0	11	654	2602	289.1	18-13	56-592
1968	8	130	320	769	96.1	12	238-128-13	1639	204.9	6	558	2408	301.0	24-13	53-543
1967	10	111	441	1171	117.1	8	186-74-8	851	85.1	5	627	2022	202.2	26-19	51-470
1966	9	172	343	952	105.8	13	310-164-11	2298	255.3	20	653	3250	361.1	21-11	40-371
1965		154													
1965	9 9	119	350 404	1123 1658	124.8 184.2	16 16	258-134-19 91-42-11	1892 834	210.2 92.7	10 10	608 495	3015 2492	335.0 276.9	20-14 21-8	43-413 34-340
1963	9	110	439	2035	226.1	17	82-27-10	383	42.6	6	521	2418	268.7	26-14	29-256
1962	9	117	436	1576	175.1	11	113-39-9	496	55.1	5	549	2072	230.2	24-15	37-337
1961	9	121	367	1478	164.2	17	120-55-6	836	92.9	11	487	2314	257.1	21-7	40-366
1960	8	120	387	1569	196.1	16	76-37-5	496	62.0	5	463	2065	258.1	23-13	39-344
1959	8	91	335	1024	128.0	12	106-43-8	672	84.0	4	441	1696	212.0	26-16	31-260
1958	8	119	359	1723	215.4	n-a	105-43-16	596	74.5	6	464	2319	289.9	19-9	38-370
1957	8	n-a	323	1416	177.0	n-a	178-74-16	1192	149.0	11	501	2608	326.0	n-a-n-a	n-a
1956	8	116	368	1619	202.4	10	96-39-9	572	71.5	6	464	2191	273.9	27-17	48-347
1955	9	109	410	2133	237.0	n-a	72-32-7	451	50.1	4	482	2584	287.1	25-17	51-401
1954	9	106	336	1493	165 9	n-a	166-80-n-a	1415	157 2	11	502	2908	323 1	n-a-n-a	n-a

1415

157.2

11

502

2908

323.1

n-a

n-a-n-a

166-80-n-a



1957

1956

8

8

n-a

121

n-a

407

n-a

1810

n-a

226.3

n-a

n-a

n-a

71-25-11

$Opp.\ statistics.\ Bolded\ numbers\ represent\ single-season\ overall\ records, it alicized\ are\ DI\ records.$

Opp. s	tatistic	.s. <i>B</i> 01a	ea num	bers repre	esent sing	jie-sea	ison overali rec	oras, ita	iicizea ai	re Di re	ecoras.				
Divisio	n I Era			RUSH	HING			PASSING	G		то	TAL OFF	ENSE	FUM	PENALTY
Year	G	FD	Att	Yds	Avg-G	TD	Att-Com-Int	Yds	Avg-G	TD	Plays	Yds	Avg-G	No-L	No-Yds
2022	12	243	397	2060	171.7	23	325-214-6	2723	226.9	24	722	4783	398.6	9-2	62-550
2021	11	197	386	1533	139.4	9	297-186-12	2171	197.4	18	683	3704	336.7	11-4	50-493
2020	7	129	250	962	137.4	11	219-128-8	1565	223.6	18	469	2527	361.0	8-7	32-271
2019	12	242	525	2605	192.7	21	344-200-12	2459	397.6	21	869	4771	397.6	11-3	78-660
2018	11	213	378	1494	135.8	14	382-218-8	2631	239.2	14	760	4125	375.0	13-11	62-558
2017	11	261	469	2067	187.9	27	342-227-10	2917	265.2	21	811	4984	453.1	10-6	63-615
2016	11	197	337	1007	91.5	6	430-238- <i>20</i>	2878	261.6	23	767	3885	353.2	13-9	71-622
2015	11	200	369	1101	100.1	9	349-218-6	2858	259.8	28	718	3959	359.9	22-10	56-518
2014	12	215	461	1230	102.5	12	357-227-7	3023	251.9	23	818	4253	354.4	22-15	71-645
2013	11	241	439	2069	188.1	26	336-206-5	2623	238.5	21	775	4692	426.5	12-4	68-653
2012	11	266	457	2588	235.3	22	342-217-8	2692	244.7	28	799	5280	480.0	12-7	75-720
2011	11	191	341	887	80.6	9	355-215-7	2707	246.1	20	696	3594	326.7	20-13	71-626
2010	11	217	428	1658	150.7	16	366-215-11	2638	239.8	19	794	4296	390.5	9-1	<i>92-837</i>
2009	11	222	367	1485	135.0	12	404-258-13	2987	271.5	27	771	4472	406.5	20-8	88-832
2008	10	193	315	1132	113.2	13	344-203-10	2675	267.5	21	659	3807	380.7	10-6	56-514
Divisio	n II Era			RUSH	IING			PASSING	2		то	TAL OFF	ENICE	FUM	PENALTY
Year	G	FD	Att	Yds	Avg-G	TD	Att-Com-Int	Yds	Avg-G	TD	Plays	Yds	Avg-G	No-L	No-Yds
2007	10	157	333	1378	137.8	18	298-158-7	1823	182.3	9	631	3201	320.1	17-10	61-558
2007	10	169	307	830	83.0	7	336-187-12	2308	230.8	11	643	3138	313.8	8-2	52-357
2005	11	164	317	752	68.4	2	395-204-21	2134	194.0	15	712	2886	262.4	24-11	91-692
2003	10	144	341	880	88.0	9	331-161-14	1626	162.6	4	672	2506	250.6	17-8	64-472
2004	10	193	345	888	88.8	9 7	280-164-8	2149	214.9	17	625	3037	303.7	10-7	51-455
2003	11	155	359	1013	92.1	14	304-163-10	2021	183.7	12	663	3037	275.8	18-7	63-557
2002	11	128	343	553	50.3	2	327-145- 25	1552	141.1	13	670	2105	191.4	22-12	68-549
2001	11	129	351	772	70.2	4	327-143- 25 323-148-16	1617	147.0	11	674	2389	217.2	25-12	71-532
1999	10	148	409	1321	132.1	6	271-125-10	1518	151.8	8	680	2839	283.9	21-11	54-448
1998	10	159	352	1003	100.3	9	330-166-8	2044	204.4	<u> </u>	682	3047	304.7	16-10	61-452
1997	10	165	403	1305	130.5	14	264-139-11	1526	152.6	10	667	2831	283.1	17-9	59-464
1996	10	136	355	1071	107.1	13	262-117-9	1474	147.4	10	617	2545	254.5	19-11	46-389
1995	10	144	371	1016	101.6	8	301-147-9	1639	163.9	13	672	2655	265.5	26-15	49-373
1994	10	152	402	1168	116.8	10	300-134-20	1512	151.2	4	702	2680	268.0	20-10	56-480
1993	10	148	385	1176	117.6	8	279-135-15	1599	159.9	7	664	2775	277.5	20-10	55-433
1992	10	147	392	1086	108.6	9	229-120-16	1753	175.3	8	621	2839	283.9	20-9	61-557
1991	9	146	349	1295	143.9	12	218-108-9	1264	140.4	6	567	2559	284.3	19-7	104-454
1990	10	194	484	1861	186.1	17	273-138-15	1733	173.3	9	757	3594	359.4	18-9	66-577
1989	11	201	531	2262	205.6	13	277-153-6	1918	174.4	16	808	4180	380.0	25-10	61-519
1988	11	228	502	1810	164.5	17	251-143-11	1730	157.3	14	753	3540	321.8	24-10	58-549
1987	10	169	501	1904	190.4	19	189-92-9	1147	114.7	7	690	3051	305.1	23-16	80-740
1986	11	253	580	3336	303.3	36	226-123-13	1600	145.5	14	806	4936	448.7	33-15	90-811
1985	11	230	549	2496	226.9	27	283-156-8	1980	180.0	13	832	4476	409.9	32-20	77-717
1984	11	180	471	1288	117.1	8	309-167-22	1958	178.0	7	780	3246	295.1	30-21	67-578
1983	11	192	434	1341	121.9	19	346-157-12	2093	190.3	9	780	3434	312.2	20-10	64-646
1982	10	156	400	1061	106.1	9	312-141-16	1646	164.6	7	712	2707	270.7	30-17	65-561
1981	10	156	431	1363	136.3	14	255-129-15	1494	149.4	3	686	2857	285.7	28-12	62-593
1980	10	138	477	1342	134.2	16	216-117-17	1525	152.5	6	693	2867	286.7	28-18	64-673
1979	11	165	513	1524	138.5	10	229-106-13	1298	118.0	4	742	2822	256.5	21-13	50-501
1978	10	169	521	1898	189.8	19	177-82-16	1143	114.3	7	698	3041	304.1	26-18	53-492
1977	11	208	552	2295	208.6	18	266-126-23	1611	146.5	7	818	3906	355.1	36 -17	74-624
1976	9	170	531	2438	270.9	26	144-65-11	835	92.8	5	675	3273	363.7	34-16	51-520
1975	9	158	431	1416	157.3	10	247-129-9	1608	178.7	12	678	3024	336.0	21-14	36-407
1974	10	186	495	2212	221.2	26	181-82-12	1486	148.6	15	676	3698	369.8	29-16	49-471
1973	10	175	573	1943	194.3	17	204-83-24	1205	120.5	8	777	3148	314.8	35-16	57-682
1972	10	123	435	1069	106.9	14	226-72-18	999	99.9	4	661	2068	206.8	n-a- 23	54-530
1971	10	91	435	922	92.2	9	194-58-16	866	86.6	5	629	1788	178.8	n-a-22	46-438
1970	9	109	389	942	104.7	n-a	218-73-20	1126	125.1	10	607	2068	229.8	n-a-16	47-447
<u> 1969</u>	9	172	491	1903	211.4	n-a	226-103-21	1509	167.7	9	717	3412	379.1	33-17	53-520
1968	8	134	421	1602	200.3	n-a	178-72-11	914	114.3	4	599	2516	314.5	22-10	47-482
1967	10	142	485	1716	171.6	15	206-85-13	995	99.5	6	691	2711	271.1	25-15	49-495
1966	9	120	390	1290	143.3	8	218-84-16	919	102.1	8	608	2209	245.4	27-16	37-323
1965	9	107	336	708	78.7	n-a	235-94-19	1116	124.0	4	571	1824	202.7	26-13	41-378
1964	9	132	421	1180	131.1	n-a	154-76-11	925	102.8	9	575	2105	233.9	30-22	26-250
1963	9	99	406	1187	131.9	n-a	129-61-13	687	76.3	3	535	1874	208.2	30-21	26-206
1962	9	105	422	1445	160.6	n-a	107-41-12	574	63.8	n-a	529	1798	199.8	35-18	36-270
1961	9	146	n-a	1529	169.9	n-a	144-78-14	972	108.0	n-a	n-a	2501	277.9	29-19	33-257
1960	8	123	n-a	1311	163.9	n-a	122-58-5	603	75.4	n-a	n-a	1914	239.2	30-14	40-300
1959	8	123	n-a	1628	203.5	n-a	86-46-6	781	97.6	n-a	n-a	2409	301.1	28-19	39-325
1958	8	103	n-a	1380	172.5	n-a	130-42-15	587	73.4	n-a	n-a	1967	245.9	20-11	33-289
1957	8	n-a	n-a	n-a	n-a	n-a	n-a	n-a	n-a	n-a	n-a	n-a	n-a	n-a	n-a

n-a

344

n-a

43.0

n-a

n-a

478

n-a

2154

n-a

269.3

n-a

20-10

n-a

29-291



I/F											
I KE	Y TO AE	BBRE	VIATIO	NS		1960 Don Kaczmarek, T	<u>АР</u> Н	SI	NYN	NEA	WIL 1
	cond Team		Third Tea		H Honorable	DOIT NACZITIATEK, T	П				'
AAC All-America Cla	ssic					1963	AP	SI	NYN	NEA	WIL
ADA Athletics Direct	ors Associa	ition				Neil Reuter, DT	1				
AFCA American Foot			iation								
AFQ American Footl		•				1964	AP	SI	NYN	NEA	WIL
AP Associated Pres		America	a			Jerry Jacobs, DT	2				
BSN Beyond Sports CMF C.M. Frank	Network					1965	AP	SI	NYN	NEA	WIL
COL Collier's Little A	II-America	(by Grai	ntland Ric	re)		Corey Colehour, QB	H	31	INTIN	NEA	VVIL
CSR CollegeSportsF			Titiana m	,		Dave (Butch) Lince, DE	1				
D2F D2Football.com						Buve (Buteri) Elifee, BE	•				
DAK Daktronics, Inc.						1966	AP	SI	NYN	NEA	WIL
FBG Don Hansen's F	ootball Gaz	zette				Corey Colehour, QB	Н				
FBN Football News						Roger Bonk, LB	1				
GNS Gannett News											
HSN Hero Sports Ne						1968	AP	SI	NYN	NEA	WIL
NEA Newspaper Ent NYN New York News		ociaton				Bill Predovich, E	Н				
P-M Pepsi-Mizlou	•					1969	AP	SI	NYN	NEA	WIL
SI Sports Illustrate	-d					Bruce Smith, OL	H	<u> </u>	14114	NEA	VVIL
STAT The Sports Net		S Inc.				Jace Sinitil, OL					
UP United Press						1970	AP	SI	NYN	NEA	WIL
USA USA Football (S	ophomore	All-Am	erica Tear	m)		Dan Martinsen, DB	Н				
WC Walter Camp						Don McLean, LB	2				
WIL Williamson						Greg Schneider, DB	Н				
1020	AP	UP	NIVAL	NEA		Jerry Skogmo, DE	Н				
1930 Glenn Jarrett, HB	H	<u> ОР</u> Н	<u>NYN</u> 1	NEA H		1071	4.0	4564	NIVAL	NIEA	14/11
dienin Janett, Hb			'			1971 Jim LeClair, LB	AP 1	AFCA 1	NYN	NEA	WIL
1931	AP	UP	NYN	NEA		Dan Martinsen, DB	2	1			
Fred Felber, E	3					Dan Martinsen, DB	2	'			
						1972	AP	AFCA	NYN	NEA	WIL
1933	AP	UP	NYN	NEA	COL	Mike Deutsch, RB	1	1			
Ted Meinhover, T					Н						
Ralph Pierce, HB					Н	1973	AP	AFCA	NYN	NEA	WIL
1024	AP	ш	NIVAL	NEA		Ron Gustafson, FL	Н				
1934 Jack Charbonneau, QB	H	UP	NYN	NEA		1074	4.0	4564	NIVAL	NIEA	14/11
Jack Charbonneau, Qb	11					1974 Ron Gustafson, FL	AP 1	AFCA	NYN	NEA	WIL
1937	AP	UP	NYN	NEA	COL	NOTI Gustaisoff, FL	'				
Chuck Gainor, E					2	1975	AP	AFCA	NYN	NEA	WIL
						Bill Deutsch, FB	1				
1938	AP	UP	NYN	NEA	COL	Bryan Klipfel, OL	3				
Fritz Pollard, HB					1						
4000			A13/A1		501	1979	AP	AFCA	P-M	NEA	WIL
1939 Evan Lips, QB	AP	UP	NYN	NEA	H H	Joe Friederichs, DE	Н				
Evan Lips, QB					п	Dale Markham, DT	1		1		
1952	AP	UP	NYN	NEA	WIL	Paul Muckenhirn, TE Mike Voelker, FS	1 1				
Richard Ryan, E		<u> </u>			2	WIRE VOEIKEI, F3	ı				
<i>y</i> • • •						1980	AP	AFCA	P-M	NEA	WIL
1953	AP	UP	NYN	NEA	WIL	Andy Dahlen, LB	<u> Н</u>				
Richard Ryan, E					1	Milson Jones, RB	H				
	_					Todd Thomas, OT	1				
1954	AP	UP	NYN	NEA	WIL						
Ron Kubesh, G/LB					1	1981	AP	AFCA	P-M	NEA	WIL
1955	AP	UP	NYN	NEA	WIL	Milson Jones, RB	1				
Ronald Kavadas, OL	H	Ur	14114	HEM	AAIL	1984	AP	AFCA	D 84	FBN	WIL
Donald Miller, HB	н					Randy Harles, NG	AP	AFCA	P-M	1	VVIL
Steve Myhra, T	1				1	Tom Hedberg, LB				1	
• •											
1956	AP	SI	NYN	NEA	WIL	1988	AP	AFCA	P-M	FBN	WIL
Steve Myhra, T		1			1	Pat Beaty, K				1	
4050		٠.	BD 72.								
1958	AP	SI	NYN	NEA	WIL	1989	AP	AFCA	P-M	FBN	WIL
Jim Jarrett, HB	Н					Cory Solberg, K				1	
1959	AP	SI	NYN	NEA	WIL	1000	4.5	A F.C.A		FDN	14/11
1 4 4 4		J1	14114	HLM	**************************************	1990 Dean Witkowski, LB	AP	AFCA	AAC	FBN	WIL
Jim Jarrett, HB	Н										



1991	AP	AFCA	AAC	FBN	FBG	
Jason Childs, OL					Н	
Tim Gelinske, WR Bill Riviere, OL					H 3	
Monte Shaide, NG					Н	
1992	AP	AFCA	CMF	FBN	FBG	
Shannon Burnell, RB				2	3	
Tim Gelinske, WR Monte Shaide, NG			1 3	2	2	
Kory Wahl, QB			3		Н	
1993	AP	AFCA	CMF	cos	FBG	
Shannon Burnell, RB		1	1	2	1	
Brent Johnson, CB Mike Kuntz, LB					3 H	
Mike Mooney, LB					п 3	
Kevin Robson, OL					1	
1994	AP	AFCA	CMF	cos	FBG	
Ross Almlie, RB	_			2	Н	
Mark Callahan, NG	2			3	3 3	
James Cheatham, DB Jeff McElroy, WR					H	
Mike Mooney, LB			2	1	3	
1995	AP	AFCA	AFQ	cos	FBG	
Mark Callahan, NG	_		1	3	2	
David Hillesheim, DL Jeff McElroy, WR	2		1	1 2	2 2	
Tim Tibesar, LB				2	3	
1996	AP	AFCA	AFQ	cos	FBG	
David Borowicz, LB					Н	
Mark Callahan, NG	1			1	1	
James Cheatham, DB Juan Gomez-Tagle, K	2			1 1	2 1	
Jim Kleinsasser, TE	_			•	H	
Phillip Moore, RB					Н	
Tim Prinsen, OL				2	3	
Tim Tibesar, LB	1	1		1	1	
1997	AP	AFCA	AFQ	DAK	FBG	
Jim Kleinsasser, TE Marcus McKenzie, OL				1	1 H	
Jason Mitchell, LB					H	
Phillip Moore, RB		1	1	2	1	
1998	AP	AFCA	GNS	DAK	FBG	
Kelly Howe, FS			1	1	3 1	
Jim Kleinsasser, TE Greg Lotysz, OL			ı	ı	2	
Mike Mannausau, LB					H	
Marcus McKenzie, OL					Н	
Phillip Moore, RB	2			2	1	
1999 Kelly Howe, DB	AP	AFCA 1	GNS	DAK	FBG	<u>USA</u>
Mike Juhasz, WR	3	1		2	2	
Glen Matthews, DL	-			-	1	
Travis O'Neel, LB						2
Cameron Peterka, K						2
2000 Ryan Goven, LB	AP	AFCA	D2F	DAK 2	FBG 2	
Cameron Peterka, K	1		1	1	1	
Scott Schultz, DL	3		2	•	-	
Brad Wagner, DB					Н	
2001	AP	AFCA	D2F	DAK	FBG	
Ben Dixon, DL Dan Graf, WR/Util.	3		H H	1 1	H 1	
Kelby Klosterman, QB			"	'	H	
Travis O'Neel, LB	2		1	1	1	
Camaran Datarka K	1	1	1	1	1	
Cameron Peterka, K	•	•				
Craig Riendeau, DB Eric Schmidt, LB	·	•	2 2	1	3	

2003	AP	AFCA	D2F	DAK	FBG	CSR
Digger Anderson, LB	3		1	1	2	Н
Jeff Glas, K Travis Lueck, Ret.			Н		Н	1
Ben Olson, OL	1	1	1	1	2	2
2004	AP	AFCA	D2F	DAK	FBG	CSR
Digger Anderson, LB	3	1	1		3	1
Josh Brandsted, DB Weston Dressler, Ret.			Н		Н	Н
Danny Gagner, DB	2		2		Н	1
Jeff Glas, K					3	
Chris Kuper, OL	2		1		2	2
2005	AP	AFCA	D2F	DAK	FBG	CSR
Digger Anderson, LB	1	1	1	1	1	2
Weston Dressler, WR Danny Gagner, DB			H 2	2	1 H	2
Jeff Glas, K	1		1	1	1	2
Dan Grossman, WR					Н	
Chris Kuper, OL	1		1	2	2	1
2006	AP	AFCA	D2F	DAK	FBG	CSR
Mitch Braegelmann, OL					Н	
Steve Brennan, LB					2	
Ryan Chappell, RB Weston Dressler, WR	1	1	1	1	H 1	1
Adam Wolff, DL	2	'	2	2	1	2
,,						
2007	AP	AFCA	D2F	DAK	FBG	CSR
Mitch Braegelmann, OL Ryan Chappell, RB			2	1	2	
Weston Dressler, WR	1	1	1	1	3	1
Brandon Hellevang, K	·	•	·	2		·
2012	TSN					
2012 Greg Hardin, WR	TSN 3					
	_	TSN	BSN			
Greg Hardin, WR 2013 Greg Hardin, AP	3	TSN 3				
Greg Hardin, WR 2013	3 AP		BSN 2			
Greg Hardin, WR 2013 Greg Hardin, AP Greg Hardin, WR 2015	3 AP					
Greg Hardin, WR 2013 Greg Hardin, AP Greg Hardin, WR 2015 John Santiago, AP	3 AP 3	3 AFCA	2			
Greg Hardin, WR 2013 Greg Hardin, AP Greg Hardin, WR 2015	3 AP 3	3	2 STAT			
Greg Hardin, WR 2013 Greg Hardin, AP Greg Hardin, WR 2015 John Santiago, AP Sean Meehan, OL 2016	3 AP 3	3 AFCA	2 STAT 2 AFCA	HSN	STAT	wc
Greg Hardin, WR 2013 Greg Hardin, AP Greg Hardin, WR 2015 John Santiago, AP Sean Meehan, OL 2016 Michael Coe, OL	3 AP 3	3 AFCA 1 AP	2 STAT 2 AFCA 2		STAT	<u>wc</u>
Greg Hardin, WR 2013 Greg Hardin, AP Greg Hardin, WR 2015 John Santiago, AP Sean Meehan, OL 2016 Michael Coe, OL Deion Harris, DB	3 AP 3	3 AFCA	2 STAT 2 AFCA	3		<u>wc</u>
Greg Hardin, WR 2013 Greg Hardin, AP Greg Hardin, WR 2015 John Santiago, AP Sean Meehan, OL 2016 Michael Coe, OL	3 AP 3	3 AFCA 1 AP	2 STAT 2 AFCA 2		STAT 2 1	WC
Greg Hardin, WR 2013 Greg Hardin, AP Greg Hardin, WR 2015 John Santiago, AP Sean Meehan, OL 2016 Michael Coe, OL Deion Harris, DB John Santiago, RS Cole Reyes, DB	3 AP 3 AP 2 ADA	3 AFCA 1 AP 2 1	2 STAT 2 AFCA 2 2	3 2 2	2 1	1
Greg Hardin, WR 2013 Greg Hardin, AP Greg Hardin, WR 2015 John Santiago, AP Sean Meehan, OL 2016 Michael Coe, OL Deion Harris, DB John Santiago, RS	3 AP 3 AP 2 ADA	3 AFCA 1 AP 2	2 STAT 2 AFCA 2 2	3 2	2	
Greg Hardin, WR 2013 Greg Hardin, AP Greg Hardin, WR 2015 John Santiago, AP Sean Meehan, OL 2016 Michael Coe, OL Deion Harris, DB John Santiago, RS Cole Reyes, DB 2017 John Santiago, AP	3 AP 3 AP 2 ADA 1 ADA	3 AFCA 1 AP 2 1 AP 1	2 STAT 2 AFCA 2 2 2 AFCA	3 2 2 HSN	2 1 STAT 3	1 WC
Greg Hardin, WR 2013 Greg Hardin, AP Greg Hardin, WR 2015 John Santiago, AP Sean Meehan, OL 2016 Michael Coe, OL Deion Harris, DB John Santiago, RS Cole Reyes, DB	3 AP 3 AP 2 ADA	3 AFCA 1 AP 2 1 AP	2 STAT 2 AFCA 2 2	3 2 2	2 1 STAT	1 WC
Greg Hardin, WR 2013 Greg Hardin, AP Greg Hardin, WR 2015 John Santiago, AP Sean Meehan, OL 2016 Michael Coe, OL Deion Harris, DB John Santiago, RS Cole Reyes, DB 2017 John Santiago, AP 2019 Donnell Rodgers, LB Mason Bennett, DE	3 AP 3 AP 2 ADA 1 ADA	3 AFCA 1 AP 2 1 AP 1	2 STAT 2 AFCA 2 2 2 AFCA	3 2 2 HSN	2 1 STAT 3 STAT	1 WC
Greg Hardin, WR 2013 Greg Hardin, AP Greg Hardin, WR 2015 John Santiago, AP Sean Meehan, OL 2016 Michael Coe, OL Deion Harris, DB John Santiago, RS Cole Reyes, DB 2017 John Santiago, AP 2019 Donnell Rodgers, LB	3 AP 3 AP 2 ADA 1 ADA	3 AFCA 1 AP 2 1 AP 1 AP	2 STAT 2 AFCA 2 2 2 AFCA	3 2 2 HSN	2 1 STAT 3 STAT	1 WC
Greg Hardin, WR 2013 Greg Hardin, AP Greg Hardin, WR 2015 John Santiago, AP Sean Meehan, OL 2016 Michael Coe, OL Deion Harris, DB John Santiago, RS Cole Reyes, DB 2017 John Santiago, AP 2019 Donnell Rodgers, LB Mason Bennett, DE	3 AP 3 AP 2 ADA 1 ADA	3 AFCA 1 AP 2 1 AP 1 AP 3	2 STAT 2 AFCA 2 2 2 AFCA	3 2 2 HSN	2 1 STAT 3 STAT 2	1 <u>WC</u> <u>WC</u>
Greg Hardin, WR 2013 Greg Hardin, AP Greg Hardin, WR 2015 John Santiago, AP Sean Meehan, OL 2016 Michael Coe, OL Deion Harris, DB John Santiago, RS Cole Reyes, DB 2017 John Santiago, AP 2019 Donnell Rodgers, LB Mason Bennett, DE C.J. Siegel, DB 2020 Otis Weah, RB	3 AP 3 AP 2 ADA 1 ADA ADA	3 AFCA 1 AP 2 1 AP 1 AP 3 H AP 1	2 STAT 2 AFCA 2 2 AFCA AFCA	3 2 2 HSN 3	2 1 STAT 3 STAT 2 H	1 <u>WC</u> <u>WC</u>
Greg Hardin, WR 2013 Greg Hardin, AP Greg Hardin, WR 2015 John Santiago, AP Sean Meehan, OL 2016 Michael Coe, OL Deion Harris, DB John Santiago, RS Cole Reyes, DB 2017 John Santiago, AP 2019 Donnell Rodgers, LB Mason Bennett, DE C.J. Siegel, DB 2020 Otis Weah, RB Nathan Nguon, OL	3 AP 3 AP 2 ADA 1 ADA ADA	3 AFCA 1 AP 2 1 AP 1 AP 1 AP AP 3 H AP	2 STAT 2 AFCA 2 2 AFCA AFCA	3 2 2 HSN HSN 3	2 1 STAT 3 STAT 2 H	1 WC WC
Greg Hardin, WR 2013 Greg Hardin, AP Greg Hardin, WR 2015 John Santiago, AP Sean Meehan, OL 2016 Michael Coe, OL Deion Harris, DB John Santiago, RS Cole Reyes, DB 2017 John Santiago, AP 2019 Donnell Rodgers, LB Mason Bennett, DE C.J. Siegel, DB 2020 Otis Weah, RB Nathan Nguon, OL Bo Belquist, WR	AP 3 AP 2 ADA 1 ADA ADA ADA	3 AFCA 1 AP 2 1 AP 1 AP 3 H AP 1 2	2 STAT 2 AFCA 2 2 AFCA AFCA AFCA	3 2 2 HSN 3 HSN 1	2 1 STAT 3 STAT 2 H STAT 1	1 WC WC 1
Greg Hardin, WR 2013 Greg Hardin, AP Greg Hardin, WR 2015 John Santiago, AP Sean Meehan, OL 2016 Michael Coe, OL Deion Harris, DB John Santiago, RS Cole Reyes, DB 2017 John Santiago, AP 2019 Donnell Rodgers, LB Mason Bennett, DE C.J. Siegel, DB 2020 Otis Weah, RB Nathan Nguon, OL Bo Belquist, WR	3 AP 3 AP 2 ADA 1 ADA ADA	3 AFCA 1 AP 2 1 AP 1 AP 3 H AP 1 2 AP	2 STAT 2 AFCA 2 2 AFCA AFCA AFCA AFCA	3 2 2 HSN 3 HSN 1 F	2 1 STAT 3 STAT 2 H STAT 1	1 WC WC 1
Greg Hardin, WR 2013 Greg Hardin, AP Greg Hardin, WR 2015 John Santiago, AP Sean Meehan, OL 2016 Michael Coe, OL Deion Harris, DB John Santiago, RS Cole Reyes, DB 2017 John Santiago, AP 2019 Donnell Rodgers, LB Mason Bennett, DE C.J. Siegel, DB 2020 Otis Weah, RB Nathan Nguon, OL Bo Belquist, WR	AP 3 AP 2 ADA 1 ADA ADA ADA	3 AFCA 1 AP 2 1 AP 1 AP 3 H AP 1 2	2 STAT 2 AFCA 2 2 AFCA AFCA AFCA	3 2 2 HSN 3 HSN 1	2 1 STAT 3 STAT 2 H STAT 1	1 WC WC 1





ALL-CONFERENCE

FIRST-TEAM SELECTIONS ONLY

- 1922 Walter (Baldy) Burkman, HB
- 1923 Alfred (Gummy) Thorwaldson, E
- 1925 Mike Geston, E
- 1926 Ernest Gustafson, T
- 1928 Stuart MacMillan, C Willis Shepard, E Eddie Showers, T
- 1929 Orrion Berg, E Glenn (Red) Jarrett, HB Stuart MacMillan, C William Mjogdalen, G Austin Smith. T
- 1930 John Burma, FB Gordon Dablow, G Fred (Nip) Felber, E Glen (Red) Jarrett, HB William Mjogdalen, G Curtis Schave, QB Austin Smith, T Claude Urevig, T
- 1931 Joseph Bourne, C John Burma, FB Gordon Dablow, G Fred (Nip) Felber, E Darrell Long, T Arthur Malo, G Ralph Pierce, HB
- 1932 Gordon Dablow, E Larry Knauf, HB Arthur Malo, G Ted Meinhover, T Ralph Pierce, HB

Lloyde Richmond, HB

- 1933 Jack Charbonneau, QB Maurice Gehrke, G Ted Meinhover, G Ralph Pierce, HB
- 1934 Jack Charbonneau, QB Fritz Falgren, E Maurice Gehrke, G
- 1935 Fritz Falgren, E Martin Gainor, T Jack Charbonneau, QB
- 1936 Lloyd Amick, G Robert Campbell, HB Charles Gainor, E Martin Gainor, T Marvin Jacobson, T Jack Mackenroth, G Frederick (Fritz) Pollard, HB
- 1937 Lloyd Amrick, G John Devich, QB Charles Gainor, E Evan Lips, QB Jack Mackenroth, T Frederick (Fritz) Pollard, HB Jack West, Jr., C


- 1938 Michael Brenkus, HB Charles Gainor, E Evan Lips, QB Frederick (Fritz) Pollard, HB Jack West, Jr., C
- 1939 Michael Brenkus, HB Norman Leafe, E Evan Lips, QB William Richards, T
- 1940 William Brown, T Walter Dobler, HB Norman Leafe, E Edward Rossmiller, G
- 1941 Rob Ballinger, HB
 Walt Dobler, HB
 Gene Freeze, G
 Jack Whillans, T
 Wallace Olson, HB
 Al Simpson, E
- 1942 Don Loepp, C Tom Nelson, T Wallace Olson, HB
- 1946 Raymond Bostrom, T Dennis (Red) Huntley, HB
- 1947 Raymond Bostrom, T Donald Loepp, C
- 1948 Mark Foss, E DeWayne (Dewey) King, C
- 1949 Herbert LeMoine, HB Ralph Neinas, G Alton Thogersen, E
- 1950 Cyril DuCharme, HB Mark Foss, E Thomas Gilman, T Lloyd (Boom) Hallada, FB Ralph Neinas, G
- 1951 Francis Breidenbach, G Loren (Larry) Devine, T Lloyd (Boom) Hallada, FB Richard (Rocket) Ryan, HB Larry Stone, T
- 1952 Richard Koppenhaver, QB Richard (Rocket) Ryan, E
- 1953 Michael Bothum, E

Ronald Kubesh, G Richard (Rocket) Ryan, HB 1954 Ronald Kavadas, C Ronald Kubesh, G Richard (Rocket) Ryan, E

Calvin Hallada, AB

- 1955 Ronald Kavadas, C Richard McBride, HB Donald Miller, HB Steve Myhra, T
- 1956 Steve Myhra, T Gerald Ryan, E
- 1957 Robert Herrick, E Steven Piasecki, QB Donald Stueve, FB
- 1958 Robert Falos, QB John Hennen, G Robert Herrick, E James Jarrett, HB Donald Stueve, FB
- 1959 James Jarrett, HB Daniel Schafer, C
- 1960 L.C. Hester, HB Donald Kaczmarek, T
- 1961 Eugene Tetrault, E
- 1962 Robert Enebak, G Maurice Paulsen, T
- 1963 Donald Gulseth, G Neil Reuter, T
- 1964 Thomas Felix, G Donald Gulseth, T David Osborn, HB
- 1965 Roger Bonk, LB Corey Colehour, QB David (Butch) Lince, E John McNally, HB Ralph Soltis, C David (Stan) Wright, HB
- 1966 Roger Bonk, LB Corey Colehour, QB Michael Gerlach, G Peter Porinsh, HB David Sagness, C Robert Toftey, HB

- Wayne Welter, T
 1967 Charles Bosch, T
 Thomas Langseth, E
 Robert LaVoie, G
 William Predovich, E
 Robert Toftey, DB
 Raymond Tomberlin, C
- 1968 Charles Bosch, T
 Peter Gilbert, DB
 Thomas Langseth, E
 William Predovich, E
 Spencer (Coy) Tatum, G
- 1969 Daniel Martinsen, DB Gregory Schneider, E Bruce Smith, C
- 1970 Gary Fredrickson, E Jim LeClair, LB Daniel Martinsen, DB Donald McLean, LB Gregory Schneider, T Jerry Skogmo, E
- 1971 Bill Blake, C John Gist, G Terry Kremeier, T Frank Landy, T James LeClair, LB Daniel Martinsen, DB Doug Schindler, MG Jerry Skogmo, E
- 1972 Bill Blake, OC Randy Bottelson, DB Bill Cook, OG Mike Deutsch, RB Jay Gustafson, QB Sheldon Joppru, SE Frank Landy, DT John Miklesh, DE
- 1973 Ron Gustafson, Flk
 Jay Gustafson, QB
 Lawrie Skolrood, TE
 Brad Katzung, OT
 Bill Cook, OG
 Dave Fennell, DT
- 1974 Brian Klipfel, OC Bill Deutsch, RB Dale Kasowski, RB Ron Gustafson, Flk
- 1975 Bill Deutsch, FB Bryan Klipfel, OC Dale Kasowski, RB Scott Lovell, OT Marty LeClair, LB John Woleske, DB Tom Klabo, DE
- 1976 Bill Deutsch, FB Scott Martin, OG Mick Lucia, DE
- 1977 Pat Wacker, WR Mike Voelker, DB
- 1978 Steve Sybeldon, OT Joe Friederichs, DE Mike Voelker, DB 1979 Tom Biolo, P



Frederick "Fritz" Pollard is one of a select few three-time all-conference selections.

2023 MEDIA GUIDE



Andy Dahlen, LB Joe Friederichs, DE Doug Moen, OC Paul Muckenhirn, TE Mark Soderquist, OG Todd Thomas, OT Mike Voel

1980 Tom Biolo, P Jeff Compton, DB Andy Dahlen, LB Milson Jones, RB Doug Moen, OC Todd Thomas, OT

1981 Jeff Compton, DB Jay Hilbert, OT Milson Jones, RB

1982 Pat Juhl, RB Bruce Larson, DB Jerry Olson, OT Mark Turgeon, DE

1983 Glen Kucera, TE Mark Turgeon, DE Randy Harles, NG

1984 Tony Mazzu, FB Randy Harles, NG Doug Johnson, SS Tom Hedberg, LB

1986 Tracy Martin, WR

1987 Tom Demars, TB Kurt Otto, QB Monte Smith, OG Jon Wrzesinski, WR

1988 Monte Smith, OL Rusty Ekness, TE Mark Poolman, WR Matt Gulseth, DB Pat Beaty, PK

1989 Cory Solberg, PK-P 1990 Todd Kovash, QB Dean Witkowski, LB Bill Riviere, OC Mike Schmaltz, WR Omar Mickens, RB Cory Solberg, PK-P

1991 Shannon Burnell, RB Jason Childs, OL Tim Gelinske, WR Bill Riviere, OL Monte Shaide, DL

1992 Shannon Burnell, RB Tim Gelinske, WR Blaine O'Gorman, DB John Schumacher, TE Monte Shaide, DL Jeff Tatur, LB Kory Wahl, QB

1993 Shannon Burnell, RB Kevin Robson, OL Brent Johnson, DB Mike Mooney, LB Mike Kuntz, LB

1994 Ross Almlie, RB Mark Callahan, NG James Cheatham, FS David Hillesheim, DE Brent Johnson, CB Jeff McElroy, WR Mike Mooney, LB

1995 Jeff McElroy, WR
Tim Prinsen, OL
Mark Callahan, DL
David Hillesheim, DL
Tim Tibesar, LB
David Borowicz, LB
Chad Emond, DB
James Cheatham, DB

1996 David Borowicz, LB Mark Callahan, DL James Cheatham, DB Dwayne Ell, DL Juan Gomez-Tagle, PK Jim Kleinsasser, TE Phillip Moore, RB Tim Prinsen, OL Tim Tibesar, LB

1997 Kelly Howe, FS Jim Kleinsasser, TE Marcus McKenzie, OL Jason Mitchell, LB Phillip Moore, RB

1998 Kelly Howe, FS
Jim Kleinsasser, TE
Greg Lotysz, OL
Mike Mannausau, LB
Marcus McKenzie, OL
Phillip Moore, RB

1999 Wes Atkinson, LB Kelly Howe, FS Mike Juhasz, WR Glen Matthews, DL Travis O'Neel, LB Scott Schultz, DL

2000 Mike Bryant, OL Ryan Goven, OLB Dan Graf, WR & Ret. Travis O'Neel, LB Jed Perkerewicz, RB Cameron Peterka, K Craig Riendeau, DB Scott Schultz, DL

2001 Mike Bryant, OL
Dave Butler, OL
Kelby Klosterman, QB
Ben Dixon, DL
Craig Riendeau, DB
Travis O'Neel, LB
Eric Schmidt, LB
Cameron Peterka, K
Dan Graf WR & KR

2002 Ben Olson, OL Jesse Smith, WR Dustin Thornburg, DB Ethan Marguis, LB

2003 Digger Anderson, LB
Tyler Dahlen, LB
Danny Gagner, DB
Jeff Glas, K
Travis Lueck, Util.
Jeff Momerak, DL
Ben Olson, OL

2004 Digger Anderson, LB Weston Dressler, Util. Danny Gagner, DB Jeff Glas, K Tony Hermes, LB Chris Kuper, OL Ryan Manke, DB

2005 Digger Anderson, LB
Josh Brandsted, DB
Ross Brennan, DL
Tyler Dahlen, LB
Weston Dressler, KR/PR
Danny Gagner, DB
Jeff Glas, K
Dan Grossman, WR
Brent Halfmann, P
Chris Kuper, OL
Jason Peterson, DL

2006 Mitch Braegelmann, OL Steve Brennan, OLB Ryan Chappell, RB Weston Dressler, WR & Ret. Jared Enger, DL Jason Hoffschneider, DB Dan Ullsperger, ILB Adam Wolff, DL

2007 Donovan Alexander, DB
Mitch Braegelmann, OL
Alex Cadwell, DL
Ryan Chappell, RB
Weston Dressler, WR/Ret/Util
Brent Halfmann, P
Robbie Meek, ILB



FIRST-TEAM SELECTIONS ONLY

2008 Blair Grover, TE Josh Murray, RB Brian Troen, OL

2009 Ryan Kasowski, LB Mitch Sutton, RB

2010 Ryan Kasowksi, LB (Coaches) Joel Schwenzfeier, DB (Media)

2011 Greg Hardin, WR (Coaches and Media) Jake Miller, RB (Coaches and Media) Dan Hendrickson, LB (Coaches)



2012 Greg Hardin, WR 2013 Greg Hardin, WR

2014 Alex Tillman, PR

2015 Sean Meehan, OL Will Ratelle, LB John Santiago, RB

2016 Michael Coe, OL Deion Harris, DB Cole Reyes, DB John Santiago, RB/RS

2017 John Santiago, RB



FIRST-TEAM SELECTIONS ONLY

2020 Otis Weah, RBNate Nguon, OL2021 Matt Waletzko, OL




All-Time UND

Football Captains

- 1894 F.R. Bechdolt 1895 Clarence Fairchild 1896 Benjamin Wright Benjamin Wright 1897 J. Ellsworth Davis 1898 1899 Lynn J. Frazier
- 1900 Lynn J. Frazier 1901 Lynn J. Frazier
- William Lemke 1902 Victor Wardrope
- 1903 Victor Wardrope
- 1904 Victor Wardrope 1905 John E. Williams
- Olger B. Burtness 1906
- **Anthony Bell** 1907
- **Edward Conmy** 1908 1909 Clarence Bonzer
- **Paul Barnes** 1910
- Oscar Gullickson 1911
- 1912 John McKnight 1913 John Harris
- 1914 Walter H. Schlosser
- 1915 Ralph Lynch
- George Fingarson 1916
- 1917 Lyle Helmkay
- 1918 No Team (WWI, Influenza)
- 1919 Melvin Johnson
- 1920 John T. Hanson
- Edgar T. Houser 1921
- Cameron McKay 1922
- 1923 Walter Burkman
- **Noves Currie**
- 1924 **Edmund Boe** 1925
- 1926 **Ernest Gustafson**
- not available 1927
- Willis Shepard 1928
- 1929 Stuart MacMillan
- 1930 Glenn L. "Red" Jarrett



L. "Red" Jarrett (1928-30) captained the UND football team in 1930.



The d Jerome Fox (1957-58).

The 195	8 football team was captained	l by Steve Pias	ecki (1956-58) and Jero
1931	John Burma	1960	James Webb
1932	Gordon Dablow		Daniel Schafer
1933	Ralph Pierce	1961	Bill Leifur
1934	Leonard Sauer		Gene Tetrault
1935	Fritz Falgren	1962	Robert Enebak
1936	Martin Gainor		Eugene Murphy
	Bob Campbell		Maurice Paulsen
1937	Jack Mackenroth		Gary Sukut
	Lloyd Amick	1963	Daniel Neppel
1938	Jack West, Jr.		George Jaderston
	Charles Gainor	1964	Bill Wernecke
1939	Evan Lips		Dale Neppel
1940	Norman Leafe	1965	Stan Wright
	Albert Raschick		Ralph Soltis
1941	Walter Dobler		Ron Green
	Gordon Caldis	1966	Roger Bonk
1942	Thomas Nelson		Corey Colehour
1943	No Team (WWII)		Peter Porinsh
1944	No Team (WWII)	1967	Robert Toftey
1945	Donald Hiney		Rick Ouradnik
1946	Wallace Olson	1968	Bill Predovich
	Dewey King		Tom Langseth
1947	Donald Loepp	1969	Dick Kampa
1948	Vernon Huber		Pete Gilbert
1949	Donald Juelke	1970	Greg Schneider
	Kenneth Von Ruden		Doug Drexler
1950	Herb Claffy	1971	Dan Martinsen
	Alton Thorgersen		Terry Kremeier
1951	Cyril Ducharme	1972	Bill Blake
	Lloyd Hallada		Frank Landy
1952	Richard Koppenhaver		Doug Schindler
	Jim Norton	1973	Mike Nyberg

Michael Bothun

Richard Widseth

Richard Ryan

Calvin Hallada

William Bolonchuk

Ronald Kavadas

Garvin Stevens

Rudy Hausauer

Steve Piasecki

Jerome Fox

James Jarrett

John Hennen

Richard McBride

Howard Grumbo

1953

1954


1956

1957

1958

1959

Terry Kadrmas Dale Markham Paul Muckenhirn Andy Dahlen 1980 Terry Kadrmas Doug Moen 1981 Paul Franzmeier Jay Hilbert Milson Jones Tom Tschider 1982 John McGurran Kirk Swenson Stephen Doody 1983 Larry Kullas Dale Lennon Mark Turgeon



Former head coach of the Fighting Sioux from 1999-2007, Dale Lennon (1980, 1982-83) was named captain his final season.

1984 Glen Kuchera Wayne Pratt 1985 Thomas Hedberg Steve Johnson 1986 Kurt Otto Martin Rosol

Lawrie Skolrood

Ron Gustafson

Brian Grover

Bryan Klipfel

1976 Tom Petrik

Martin LeClair

John Woleske

Steve Sybeldon

Tim Scully

Fred Slone

Rod Ulland

Dave Jensen

Dale Lian

Chet Stevenson

1974

1975

1977

1978



- 1987 Kurt Otto Jeff Zellmer Chuck Clairmont
- 1988 Rusty Ekness Matt Gulseth Jeff Zellmer
- 1989 Todd Kovash Mark Poolman
- 1990 Todd Kovash Dean Witkowski
- 1991 Jason Childs Paul Moe Bill Riviere
- 1992 Tim Gelinske Craig Koller Monte Shaide Kory Wahl
- 1993 Brent Hanson Kevin Robson Jay Wandler Shannon Burnell
- 1994 Ross Almlie Mike Mooney Shane Sedin Clay Wagner
- 1995 Aaron Drummond Tim Tibesar David Hillesheim Jeff McElroy
- 1996 Kirby Garry Tim Prinsen Tim Tibesar
- 1997 Donovan Dawson Kevin Klancher Jason Mitchell Grant Schlosser Chris Schrantz
- 1998 Mike George Jim Kleinsasser Mike Mannausau Phillip Moore
- 1999 Wes Atkinson Kelly Howe Mike Juhasz Tony Stein
- 2000 David Butler
 Mike George
 Ryan Goven
 Robbie Holmquist
 Scott Schultz
- 2001 Dan Graf Kelby Klosterman Eric Schmidt Travis O'Neel
- 2002 Kelby Klosterman Ethan Marquis Mac Schneider Dustin Thornburg
- 2003 John Bowenkamp Tom Irvin Adam Stratton David Wisthoff
- 2004 Digger Anderson Danny Gagner Ryan Manke David Wisthoff




Hunter Pinke was named team captain for the 2020 season after a skiing accident in 2019 left him paralyzed from the chest-down.

- 2005 Digger Anderson Danny Gagner Jeff Glas Chris Kuper Jason Peterson
- 2006 Trent Christensen Weston Dressler Reed Manke Dan Ullsperger Adam Wolff
- 2007 Mitch Braegelmann Weston Dressler Danny Freund Robbie Meek
- 2008 Mitch Braegelmann Danny Freund Rory Manke Brady Trenbeath
- 2009 Andrew Miller Marcus Tibesar Jake Landry Ryan Kasowski
- 2010 Dan Hendrickson Jake Landry Ryan Kasowski Joel Schwenzfeier Catlin Solum
- 2011 Ross Brenneman Dan Hendrickson Ian McGurran Catlin Solum
- 2012 Ross Brenneman
 Garrison Goodman
 lan McGurran
 Blair Townsend
 2013 Garrison Goodman
- Blair Townsend
 2014 Brandon Anderson
 Dwayne Pecosky
 Will Ratelle
 Alex Tillman

- 2015 Zach Adler Brandon Anderson Dayo Idowu Will Ratelle
- 2016 Luke Mathewson Connor O'Brien Cole Reyes
- Keaton Studsrud 2017 Jake Disterhaupt Cole Reyes John Santiago
- Keaton Studsrud 2018 Austin Cieslak Tanner Palmborg John Santiago
- Adam Stiner
 Andrew Zimmerman
 2019 Mason Bennett
- Donnell Rodgers Noah Wanzek
- 2020 Jordan Canady Garett Maag Nate Nguon Hunter Pinke Jaxson Turner
- 2021 Jordan Canady Garett Maag Jaxson Turner Matt Waletzko
- 2022 Devon Krzanowski Garett Maag Ted Mullin C.J. Siegel Donny Ventrelli





Linebacker Roger Bonk (left), running back Pete Porinsh (center) and quarterback Corey Colehour led UND to a 37-20 Mineral Water Bowl win over Northern Illinois in 1965

A - *denotes team captain

Aakhus, Charles K., 1951-52 Abernethy, James R., 1978-80 Abernethy, Jeffrey S., 1980, 1982-83 Adams, Alan M., 1941, 1946-47 Adams, Raymond K., 1959 Adeoti, Israel, 2017-19 Adler, Zach, 2012-15 Agyekum, Richard, 2020-22 Ahlers, Jesse, 2001-03 Ahlstrom, Erik, 2003 Alexander, Donovan, 2004-07 Alkins, Jamel, 2002 Allen, James Matteson, 1938-39 Allen, James M., 1945 Allen, Shane, 1997 Alm, Logan, 2017-18 Almlie, Ross D., 1991-94* Amick, Loyd M., 1935-37* Anderson, Brandon, 2012-15** Anderson, Chris, 2009-11 Anderson, Jeff, 2000 Anderson, John Alfred, 1953-54 Anderson, John T., 1964-66 Anderson, Karl K., 1949 Anderson, Kirk C., 1977-79 Anderson, Reid (Digger), 2002-05* Anderson, Seth, 2022 Anderson, Wayne R., 1957-58 Andrews, Damon, 2010-12 Ankenbauer, Kris, 2007-10

Anderson, Wayne R., 1957-58
Andrews, Damon, 2010-12
Ankenbauer, Kris, 2007-10
Aplin, Grant, 2016-18
Arel, Connor 2021
Arnell, Zach, 2016
Arason, Lawrence G., 1949 (Mgr)
Aretz, Harold L., 1941
Arndt, Theodore A., 1924-25
Arnegard, Ole O., 1894
Askelson, Dennis L., 1954, 1956
Atkinson, Wes, 1996-99*
Augustin, Donald J., 1953-55
Autrey, Shawn, 1995-97
Avery, Marion D., 1920-21

B

Babiarz, Anthony, 1935 Babington-Johnson, Zachariah 2003-06 Bachmeier, Joseph D., 1960-61 Bacon, J. Myron, 1911 Bacon, Mark T., 1984-85 Baertsch, Robert J., 1951-52 Bahl, Roger, 1994-95

Bailey, Joe, 1996-98 Baker, George E., 1901-03 Bakke, Matthew, 2009 Bakker, Dylan 2015-16 Bakkum, Julius, 1896 Ball, Ethan, 2020-22 Ballinger, Robert O., 1941 Bamba, Ismael., 2008-09 Baptie, John L., 1897 Baretz, Jack, 2022 Barnes, Paul M., 1907-10* Bartels, Ryan, 2013-16 Barton, Devin, 2012-14 Bates, David P., 1903 Battcher, Fred W., 1928 Batten, Jay C., 1912 Battle, Steven, 2008-09 Bauer, Brett, 2004-07 Baufield, Emil F., 1953 Baukol, Kay M., 1945 Bauman, Stephen A., 1965 (Mgr) Baumgarn, Kevin J., 1992-93 Beach, Elijah, 2019-22 Beatty, Bill B., 1947-48 Beatty, Chris, 2002, 2005-06 Beaty, Patrick K., 1985-88 Bechdolt, Fred R., 1894* Becher, Liam, 2022 Beck, Danny L., 1969-70 Beck, Leroy, 1895 Behl, John W., 1953-54 Belmore, Chris, 2004-06 Belotti, Justin, 2009-10 Bell, Anthony J., 1905-07* Bell, Dan, 2015-17 Bell, E. Forrest, 1966 Bellmore, Broc, 2008-11 Bellmore, Mark A., 1969-72 Belquist, Bo, 2020-22 Bengston, Neil M., 1962 Bennett, Mason, 2016-19* Benneweis, Jonathan, 1994 Benser, Earl W., 1925-27 Bentow, Bret, 2001-03 Bentz, Arthur, 1933 Benjamin, Devin, 2009-12 Bennett, Dominique, 2010-13 Berg, Orrion, 1928-30 Bergh, Ronald F., 1964-66 Bertagnoli, James E., 1970 Berthiaume, Robb, 1993-94 Bickel, Spencer, 2011

Bickford, E. Merle, 1896


Bickford G. Luther, 1894-97 Binek, Gary F., 1968 Biolo, Tom J., 1977-80 Bishop, Clayton, 2021-22 Bjorklund, Delbert L., 1925, 1927 Bjorklund, Leonard T., 1935-36 Bjorklund, Richard, 1942 Bjornaraa, Bjorngulv (Bud), 1960 Blackmon, Domo, 2014 Blair, Bryce, 2016-18 Blake, Thomas J., 1975 Blake, William R., 1971-72* Blanchard, Frank L. (Norty), 1972-73 Blanchette, Ben J., 1934-36 Blaske, Mark D., 1971-75 Blikre, Clair T., 1946 (Mgr.) Bliss, Jay W., 1906-07 Blubaugh, Hayden, 2017-19 Blue, Casey, 2000-02 Bluiett, Antonio, 2022 Boas, Colton, 2014-15 Bodine, Dale P., 1962-63 Bodine, Rob J., 1987 Bodoh, Matthew, 2005-08 Boe, Edmund W., 1924-25*-26 Boecker, Dylan, 2020-22 Boehland, Melvin G., 1962-64 Boehm, Frank, 1970 (Mgr.) Bohnenkamp, Ken, 2020-21 Bokovoy, Sam A., 1924-26 Bollant, Garrett, 2016-17 Bolduc, Connor, 2014 Boleen, Keith M., 1966-67 Bolonchuk, William W., 1952-55* Bolstad, Ole, 1895 Boltmann, Brock, 2018-21 Bondy, Kyle, 2007-09 Bonk, Roger F., 1964-66* Bonvino, Christopher J., 1985 Bonzer, Clarence A., 1907-09* Booty, John L., 1924-26 Borowicz, David J., 1993-96 Borowicz, Dennis M., 1987-88 Borowicz, Rodney A., 1987-90 Bostrom, Raymond A., 1942, 46-47

Borud, Cade, 2022 Bosch, Charles, 1966-68 Bosch, Donald, 1984-85*-86 Bosch, Louis N., 1961-62 Bosh, Thayne, 2001 Bothum, Myron E., 1952-53* Bottelson, Randal A., 1970-72 Bourne, Joseph L., 1930-31 Bowenkamp, John, 2002-04* Boyce, William L., 1913-16 Boyd, Joseph, 1916, 1919 Boyd, Paul B., 1926-28 Boyer, John R., 1971 Boyle, Ty, 2008-10 Bradley, Joey, 2011 Brady, Brandon, 2007-08 Braegelmann, Mitch, 2004, 2006-08 Brandner, Eugene, 1954-55 (Mgr.) Brandsted, Josh, 2002-05 Brannon, J. Marshall, 1902-07 Braverman, Arnold, 1933-35 Breidenbach, Francis A., 1950-51 Breitling, Bruce R., 1959-61 Breitling, Duane R., 1960-62 Breitling, Eric D., 1981-84 Brenkus, Michael J., 1937-39 Brennan, George A., 1894 Brennan, James J., 1910-11 Brennan, Ross, 2002, 2005 Brennan, Steve, 2003-06 Brenneman, Ross, 2009-12 Brewer, Brian R., 1965-67 Brewer, Paul G., 1958-59

Bridgeford, Charles L., 1973-74

Bridges, Romon, 2012-13 Bridston, Don R., 1946-47 Briggs, Jeffrey A., 1986-87 Brodie, Al Leo, 1921-24 Bronson, John, 2006 Brown, Chris, 2012-14 Brown, Daryl, 2011-13 Brown, Lee A.C., 1956 (Mgr.) Brown, Mark, 1989 Brown, William Gust, 1940 Bruegger, Orville H., 1917 Brunner, Paul, 1990 Bruzzini, Mike J., 1992 Bryant, Brayden, 2022 Bryant, Michael, 1999-2001 Bucholz, Haley, 2019-20 Buck, Edgar H., 1952 Buckner, Malachi, 2022 Buckwalter, Jeff K., 1977-79 Budge, Ernest J., 1910-11 Budge, William E., 1908-11 Bugge, Charles W., 1964-66 Buisker, Matt 2004-05 Bungum, Leif, 2018 Burdick, Frank J., 1991 Burian, Tyler, 2018-22 Burkman, Walter B., 1920-23* Burnell, Shannon W., 1990-93* Burma, John J., 1929-31 Burnham, Brian K., 1978-79 Burns, Arthur G., 1908 Burr, Stephen R., 1965, 1967 Burtness, Olger B., 1903-06* Busby, Douglas R., 1966-67 Busdicker, Arthur E., 1920-23 Busdicker, Harold, 1921 Busse, James A., 1975-76 Butler, David, 1999, 2001 Butler, Javen, 2012-15 Bye, Gordon J., 1938

Cadreau, Dana W., 1967-69
Cadwell, Alex, 2004-07
Calder, William L.A., 1898
Caldis, Gordon J., 1939-41*
Callahan, Mark, 1993-96*
Cameron, Brett, 2010-12
Cameron, John A., 1961
Campbell, Donald William, 1938-40
Campbell, Guy E., 1939
Campbell, John B. (Soup), 1954-55
Campbell, John D., 1916



Nose guard Mark Callahan earned first team Football Gazette and A.P. Little All-America honors in 1996.



Campbell, Robert J., 1934-36* Campbell, Thomas D., 1903 Camrud, Theodore M., 1955-56 Canady, Jordan, 2017-21* Carlson, Dennis D., 1973-76 Carlson, Karl J., 1993-94 Carlson, Ronald D., 1964 Carney, Shad, 2005 Carpenter, Charles P., 1898-1900 Carr, Baylee, 2011-14 Carr, Stetson, 2016-17 Carroll, Danny, 2021-22 Carrothers, Alec, 2013-16 Carter, Chris, 2014-15 Carter, Tyus, 2015, 2017-18 Cassell, James T., 1915-16, 1919-20 Caufield, John Joseph (Jay), 1982-85 Caufield, Jake, 2005-08 Cedros, Henry J., 1950, 1952 Cerriteno, Miguel, 2014 Chappell, Ryan, 2006-07 Charboneau, Jack, 1933-35 Charles, Demetrius, 2002-05 Chatfield, Robert C., 1937 Cheatom, Marcus, 2014 Cheatham, James A., 1993-96 Childs, Jason J., 1988-91 Chipman, Mark J.C., 1982 Christian, Ben, 2018-22 Christensen, Trent, 2004-06 Christofferson, Josh, 2000-02 Chumich, Louis H., 1934-35 Cieslak, Austin, 2015-18* Claffy, Herbert G., 1946, 1948-50* Clairmont, Charles P., 1985-88* Clark, Alan D., 1980-83 Clemetson, Austin, 2020-21 Clift, Milton L., 1951-52 Cloyd, Alex, 2016-19 Cochran, Chrysten, 2019-21 Cochran, Ross, 2008-10 Coe, Michael, 2016 Coghlan, K.J., 1994-95 Colehour, Corey A., 1964-66* Coley, Jayson, 2019-22 Compton, Jeffrey J., 1978-81 Compton, Michael T., 1974-77 Conmy, Edward T., 1906-08* Conmy, James F.X., 1919-23 Conmy, John P. (Chick) 1903, 05-06 Conner, Kenneth M., 1967, 1969 Conrad, John C., 1965-67 Cook, Kevin P., 1981-84 Cook, Walter J., 1978-80 Cook, William O., 1971-73 Cooper, Aaron, 2022 Cope, Gerald A., 1932-33 Copple, Josh, 2002 Coulter, James A., 1900 Councilman, John D., 1958-60 Cox, Mat, 2015-17 Coyle, Devin, 2013 Coyne, Tyler, 2018 Craver, Clarence (J.R.), 1997 Craig, Russell R., 1903-04 Crewe, Percy S., 1899-1900 Crouse, Michael, 1999-2001 Croze, Deland J., 1936-37 Cummings, Burtland, 1986, 1988 Cummings, Spencer, 2011-14 Currie, Noyes A. (Nig), 1922-24* Currier, Charles E., 1899

D

Dablow, Darral G., 1964
Dablow, Gordon F. (Boomer), 1930-32*
Dablow, Richard H. (Rip), 1931-33
Daggett, Drew, 2008-11
Dahl, Hans J., 1903


Dahl, Thorvals I., 1911 Dahlem, Darcy J., 1991-93 Dahlen, Andy O., 1977-80* Dahlen, Tyler, 2002-05 Daily, Eugene F., (Firpo), 1922-23 Daniels, Jr., Johnnie, 2010-11 Danko, Gerald A., 1966 Danner, Ronald J., 1966-67 Danovic, Stephen T., 1965-66 Darling, Ronald J., 1937 Daucsavage, Bruce L., 1973-74 Davidson, Tom M., 1988 Davis, Cole, 2021-22 Davis, Forest M., 1904-06 Davis, Jarrel, 2009-10 Davis, J. Ellsworth, 1895-98* Davis, Paul W., 1976-77 Dawson, Donovan, 1996-97 Day, Michael J., 1981-83 Dean, Alfred, 1904-08 DeCamp, Frank H., 1894 Dehnicke, Adam, 1998-01 DelDotto, Tony, 1995-96 Demars, Thomas W., 1985-87 DeMontagnac, Nate, 2021-22 DeMontigny, Ward, 2007-08 Dempsey, Mark R., 1982-84 Dempsey, Paul L., 1974-75 DeNeui, Darren, 2010-13 Dennis, Caden, 2022 Dennis, Christopher B., 1974-75 Denoma, Brent M., 1991-92 Derkos, Isadore P., 1960 DeSautel, Thomas, 2003, 2005-06 DeVore, Graham, 2018-20 Deutsch, Michael J., 1970-72 Deutsch, William J., 1973-76 Devich, John J., 1936-37 Devine, Loren H., 1949-51 Deyak, Gregory M., 1989-91 Dew, James R., 1971-72 DeWeese, Raymond J., 1905 Dickson, Mark D., 1976-78 Dietsch, Steven W., 1974, 1976-78 Dietz, Robert O., 1946 Disterhaupt, Jake, 2014-17* Dixon, Ben, 1999-02 Dixon, Jamal, 2022 Dobler, Walter, 1939-41* Dockter, Steven, 1994-95 Doeden, Caleb, 2020 Doell, Logan, 2022 Dokken, Brian, 2002-03 Dolejs, Michael J., 1988 Dombrovski, Noah, 2006-09 Dominique, Jer, 2019 Donahue, Gerald D., 1950-51 Doody, Stephen W., 1981-83* Dornack, Duane C., 1963-64 Dorso, Anthony M., 1983-86 Downey, John Edward, 1949-50 Downs, Kyle, 2019-20 Doyle, Michael E., 1939-40 Dragge, Allen O., 1938-40 Dranka, Brandon, 2014-17 Draxton, Dudley D. (Dude), 1947 Dressen, Brad T., 1982-85 Dressler, Ryan, 2009-10 Dressler, Weston, 2004-07 Drew, Joseph M., 1924-26 Drexler, Douglas E., 1968-70* Drozda, William W., 1958-60 Drummond, Aaron, 1993-95* Dublanko, Curtis, 2007-10 Ducharme, Cyril L., 1948-51*

Duchscher, Shane, 2003-05

Dulin, Tim, 2016

Dungy, Branden, 2008

Duggan, Frank J., 1919-20, 1922



Running back Mike Deutsch earned first team A.P. All-America Honors in 1972 and later signed a free agent contract with the Chicago Bears. He still ranks among UND's all-time rushing leaders.

Dunnell, Irwin R., 1927 Durfey, Robert O., 1963 Durnin, William G., 1928-29 Dussold, Austin, 2016-17 Duty, James H., 1899

Ε

Ebanks, Michael, 2007-08 Eckholm, Einar K., 1933 Edgar, Earl W., 1963-64 Edick, Robert, 1935 Edmonds, Oscar W., 1908-09 Edmunds, Maverick, 2014 Edwards, Mike, 2013 Effertz, Alan F., 1977-78 Egizzi, Silvio F., 1929-31 Eide, James R., 1938, 1940-41 Ekness, Rustin (Rusty) J., 1985-88* Ell, Dwayne D., 1993-96 Ellingson, Minor E., 1917 Ellis, Ray S., 1906 Ellison, William P., 1914-15 Elrichs, C.J., 2022 Emanuel, Roger G., 1939-40 Emond, Chad W., 1993-95

Enebak, Robert H., 1960-62* Eneback, Rex R., 1979 Engebretson, Carl A., 94 Engel, Wesley A., 1950 Engen, Joel C., 1970-72 Enger, Jared, 2004-06 Engwall, Carl, 2017-18 Erbes, Easton, 2018 Erickson, Jeff, 1992-95 Erson, Mark E., 1989-91 Espinoza, Humberto, 2014 Estes, Doug W., 1993-95 Evenson, Gerlas L., 1963-65 Everett, Grant, 1997-99 Everett, Tim L., 1989-91 Ewen, Mark D., 1989-92

F

Fabel, Gary L., 1960-61 Fairchild, Clarence A., 1894-95*-96

Falgren, Fritz O., 1933-35* Falos, Robert D., 1957-58 Farnham, Albert T., 1909 Farnsworth, (Lt) Charles S., 1894 Farstveet, Nick, 2007, 2009 Faruolo, John, 1945 Fast, Wilbur, 1951 Faul, Chad, 1997-00 Faul, Scott, 1998-99 Fawcett, Roscoe, 1904 Feavel, Chris M., 1992-94 Fech, William N., 1940 Feeney, Stephen P., 1987-88, 1990 Felber, Fred N. (Nip), 1929-31 Felix, Thomas P., 1962-64 Fellows, Don L., 1950 Feeney, Stephen P., 1987-90 Feeney, Trey, 2021-22 Feltheim, Jeffrey R., 1989-92 Fenelon, Sean, 2020-22 Fennell, David A., 1971-73 Fenton, Andrew, 2020-21 Ferden, Jagger, 2020-21 Feterl, Jaden, 2021-22 Fettig, Ludwig F., 1967-68 Fielder, Luke, 2015-18 Fingarson, George E., 1913-16* Fink, John, 1989 Fink, Richard D., 1968 Finke, Brett, 2018-20 Finley, Cordero, 2010-13 Fischer, Ronald D., 1985 Fisher, Peyton, 2020-22 Fitzmaurice, Edward S., 1897 Fitzmaurice, George K, 1897-1902 Flanagan, Joseph, 1895-1901 Flasted, Martin W., 1908 Fleck, Preston, 1996-98 Flesch, Dietrich, 1996-98 Flett, Charles M., 1910 Flint, Howard R., 1912-15 Flowers, Chuck, 2016-17 Fogarty, Tim J., 1977-79 Fogelson, Daniel J., 1980 Foix, Beau, 2018-20






UND wide receiver Ron Green caught 10 passes for a team-best 270 yards in 1964 and then grabbed 23 passes for 345 yards in 1965. He later spent parts of four seasons (1966-69) with three different NFL teams.

Forster, Joseph H., 1911-14 Foss, Mark B., 1948-50 Fort, Sammy, 2019-22 Foughty, Francis E., 1941-42, 1946 Fox, Jerome P., 1957-58* Francis, Jacob, 2015 Franklin, Earl, 1916-17 Franklin, Jamaal, 2002, 2004 Franzmeier, Paul R., 1978-81* Frazier, Lynn J., 1898-99*-1900*-01* Fredrickson, Gary E., 1969-70 Frederickson, John O., 1923-25 Freese, Bernard G., 1939-41 Frendberg, Ira, 1908-09 Freund, Daniel, 2006-08* Friedrichs, Joe D., 1976-79 Frykman, Adam, 1998-00

G

Gador, Bradley J., 1975-77 Gagner, Dan, 2002-05* Gahlberg, Harold O., 1925-26 Gainor, Charles E., 1936-38* Gainor, Martin (Butch), 1934-36* Gallagher, Bruce J., 1972 (Mgr.) Gallogly, Thomas A., 1974-76 Galvin, Havden, 2018-21 Gardner, Lawrence A., 1972-74 Garman, Jer, 2011-14 Garry, Kirby, 1994-96* Gee, Dalton, 2019-20 Gehrke, Maurice R., 1932-34 Gehrke, Reed, 1998 Gehrke, Wilbur J., 1937-39 Geier, Jake, 2018-19 Geiger, Glenn G., 1941-42 Gelinske, Timothy G., 1989-92* Gelling, Franklin, 1968-70 George, Mike, 1996-98*, 00* Georges, Clive, 2015 Gerdes, Lyle H., 1963 Gerlach, Michael J., 1965-66 German, Paul. 2008-10 Gerrits, Brad, 1994 Geston, Magnus (Mike), 1925-27* Ghadaksaz, Babak, 2021 Gibson, Jay D., 1978-79 Giesbrecht, Wayne J., 1968-69 Giesinger, Brian, 1997



Jim Hester played three seasons of basketball and one year of football with the Sioux (1966) and then played five seasons as an NFL tight end with the New Orleans Saints and Chicago Bears.

Gilbert, Peter A., 1967-69* Giles, Tyson, 2007-08 Gill, William, 1905 Gillson, Caleb, 2011-12 Gilson, Ray W., 1929, 1931 Gilman, Thomas A., 1947-50 Gilsdorf, Robert B., 1955-56 Girard, Dennis M., 1985-88 Giske, Alvin Phillip, 1951 (Mgr.) Gist, John E., 1970-71 Glas, Jeff, 2002-05 Glas, Robert E., 1961-63 Goard, Derrick, 2012-13 Goertz, Mitch, 2010 Goethal, William A., 1933-34 Golladay, Kenny, 2012-13 Gomez-Tagle, Juan, 1994-96 Goodman, Garrison, 2011-13* Goodman, Spencer, 2010 Gordon, Austin, 2016, 2018-19 Goska, Brent, 2009-11 Gottbeheat, Link, 2007-09 Goven, Ryan, 1997-2000* Grabow, Robert J., 1969 Grady, Elijah, 2015 Graf, Dan, 1997, 1999-2001* Graham, Jayce L., 1971 (Mgr.) Graham, John D., (Doc), 1948-49 Grant, Ryan, 2002-03 Grant, Taylor, 2011-12 Gravos, Jason, 2000 Greely, Drew, 2014-17 Greene, Alexander W., 1991-93 Green, Ronald M., 1963-65* Greengo, Richard H., 1952-53 Greenlees, Dale B., 1983-85 Greenstein, Victor S., 1965-66 Greenwaldt, Sean, 1995-98 Greenwood, Michael, 2003-05 Greer, Steve, 2015-18 Gresko, William E., 1966-68 Griebel, Mikey, 2018-20 Griess, Raymond J., 1945 Griffin, Howard H., 1906 Griffin, Richard, 1917, 1921 Grimes, Brant, 1996-99 Groeschl, Lee, 2003-06 Gronowski, James S., 1971-74 Gronvold, Martin N., 1924 Grossell, Stephen H., 1974-75 Grossman, Dan, 2003-05

Grover, Blair, 2005-08 Grover, Brian Jeffrey, 1973-75* Grover, Jeffrey B., 1978-80 Grover, Noah, 2019 Gruchalla, Michael, 2003-04 Grumbo, Howard O., 1954-57* Guida, Travis, 1998-99 Gullickson, Arthur E., 1916 Gullickson, Oscar S., 1908-11* Gulseth, Donald M., 1962-64 Gulseth, Matthew, J., 1985, 1987-88* Gunderson, Erik, 1995-98 Gunderson Greg G., 1976-77 Gunderson, Jurt P., 1986 Gunderson, Max, 2020-22 Gunderson, Scott D., 1988, 1990-92 Gustafson, Arthur E., 1932 Gustafson, Ernest W., 1924-26* Gustafson, Glen A., 1964-66 Gustafson, James W., Jr., 1947 Gustafson, Jay S., 1971-73 Gustafson, Ronald R., 1971-74*

Н

Haake, Philip H., 1942 Haas, Ray, 2017, 2019-21 Haberkorn, William J., 1959-61 Hackel, Colton, 2022 Hagen, Sam, 2021-22 Hagert, Tom J., 1990-93 Haggerty, Frank, 1902 Hahn, Maurice G., 1946 Halfmann, Brent, 2004-07 Hall, Chris, 2010-13 Hallada, Calvin J., 1953-54* Hallada, Lloyd D. (Boom), 1948-51* Hallen, James O., 1937-38 Hallowell, James R., 1978-80 Halpin, Arthur B., 1951-52* Halpin, Fred P., 1942, 1947 Halpin, Nace E., 1948-49 Halsted, Charles F., 1950-51 Halstenson, Eric, 2003-05 Halvorsen, Theodore M., 1925-27 Halverson, Eric, 1999-2002 Halvorson, Walter L., 1934-36 Hambrecht, Todd, 1997-2000 Hamlin, Brian B., 1992-94 Hamlin, David W., 1987-88 Hancock, John M., 1900-01 Haneward. Walter C., 1941-42 Hanley, Philip D., 1955, 1957 Hansen, Edward G., 1905 Hanson, Braden, 2012 Hanson, Brent L., 1991-93* Hanson, Jake, 2016 Hanson, John T., 1916-20* Hanson, Shawn R., 1989-92 Hardaway, Logan M., 1913 Hardin, Greg, 2009-13 Harles, Randolph J., 1981-84 Harmston, Dylan, 2015 Haroldson, Edward, 1901 Harris, Deion, 2014-18 Harris Earl J. (Doc), 1920-24 Harris, John G., 1910-13* Harris, Rumeal, 2012-13 Harris, Tank, 2015-18 Hart, Alexander, 1903 Harvey, Hunter, 2021 Hatterman, James L., 1982, 83, 84 Hausauer, Allen, 1942 Hausauer, Joseph A., 1975-76 Hausauer, Leroy M. (Roy), 1939-41 Hausauer, Ron C., 1977 Hausauer, Rudolph J., 1956-58 Hawkins, Dominique, 2008-11 Hawkins, Jeffry D., 1974 Hawley, Brian G., 1961 (Mgr.)

Hawthorne, Warren C., 1894 Haymaker, Gerald, 1940 Headlee, Jason W., 1991 Headley, Travis, 1999-00 Haynes, Frank F., Jr., 1978 (Mgr.) Hebert, Gerald J., 1965, 1967 Hebert, Vernon E., 1960-62 Hedberg, Thomas G., 1982-85* Heder, J.A., 1907 Hedger, Robert W., 1958 Heidlebaugh, Brad, 2016-2018 Heimler, Jon, 2012 Heinzen, Lloyd P., 1939 Heiser, Tyson, 2007, 2009 Heising, Ralph A., 1948-50 Helgren, Bennett, 2018-20 Hellevang, Brandon, 2006-09 Hellman, Percy P., 1968-70 (Mgr.) Helman, Robert G., 1970-72 Helmaniak, Mark J., 1987 Helmer, Mark, 1981-82 (Mgr.) Helmkay, Lyle R., 1914-17 Hembry, Devin, 2022 Hemp, Albert B., 1911 Hempstead, John E., 1894 Hendrickson, Andrew, 2003-04 Hendrickson, Dan, 2008-11 Hendrickson, Marcus, 2010, 2012 Henneberg, Mike, 1995-97 Hennemuth, John H., 1917 Hennen, John A., 1957-59* Hennessey, John C. (Bud), 1945 Henson, Ben, 2011-14 Hergel, Kyle, 2019-20 Hermes, Tony, 2002-04 Herrick, Robert J., 1957-58 Herstrom, Mark W., 1984-85 Hester, James C., 1966 Hester, L.C., 1958-60 Hewitt, Scott A., 1972-74 Heynes, George H., 1917 Hickel, Alex, 2012-14 Hickel, Todd L., 1980-82 Hietpas, Kyle, 2018-19 Hilbert, Jay T., 1979-81* Hildebrandt, Daniel, 1999-2000 Hillesheim, David, 1992-95* Hinders, Ross, 2018-21 Hines, Emery J., 1967 Hiney, Donald E., 1945* Hinojosa, Jordan, 2014 Hirschey, Curtis J., 1959 Hjalmerson, Magnus, 1916-17 Hocking, Samuel, 1898 Hoefs, Mike, 1997-98 Hoehn, Gary P., 1967 Hoerchner, Jacob, 2012-13 Hoff, Calvin G., 1949-50 Hoffelt, Andy, 2004, 2006-07 Hoffelt, Gregory G., 1969 Hoffelt, Harold D., 1960-62 Hoffer, Dennis D., 1969-71 Hoffman, Brian D., 1985-88 Hoffschneider, Jason, 2003-06 Hogan, Robert J., 1980-81 Holder, Chad D., 1989-92 Holinka, Brett, 2006-08 Holly, Duane E., 1945 Holm Evan, 2016-21 Holmen, Jacob, 2014-17 Holmquist, Paul A., 1982-85 Holmquist, Robert, 1998-2000* Holodnick, John A., 1939 Hoosman, Tyler, 2022 Hoplin, Jeff P., 1974-77 Hough, Dennis W., 1966-68 (Mgr.) House, Carmen, W., 1927-29 Houska, Charles H., 1904 Houser, Edgar T. (Dutch), 1919-21*

2023 MEDIA GUIDE



Howe, Kelly, 1996-99* Howe, Merton W., 1940-42 Hoy, Hugh J., 1941-42 Hrkal, John W., 1958-59 Hroza, Timothy A., 1979-81 Hubbard, Donald V., 1959 Huber, Steven, 1994 Huber, Vernon R., 1946-48*-49 Huddleson, Clyde R., 1933 Hudson, Favian, 2021 Huffman, Gordon A., 1946, 47, 48 Hunt, Cameron, 2018-19 Hunt, Torrey, 2016-17 Huntley, Dennis F., (Red), 1940, 1946 Hustad, Mark A., 1976, 1978 Hutchinson, William H., 1903 Hyndman, Paul J., 1963-64

Idowu, Dayo, 2012-15 Ihrv, Jack, 2020, 22 Ingram, Scott J., 1993-95 Irvin, Tom, 2001-02* Irvin-Sills, Jahmere, 2015 Isaksen, John M., 1964 (Mgr.) Isaman, Richard A., 1968 Ismir, Troy A., 1985 Iverson, Dustin, 2013-14

Ivery, Tyrhe, 2011-14

Jablonski, Myles, 2011-12 Jackson, Jameer, 2012-13 Jacobs, Jerome D., 1962-64 Jacobson, Ben M., 1928 Jacobson, Donald H., 1938-39 Jacobson, James S., 1929 Jacobson, Jeffrey A., 1972-75 Jacobson, Marvin W., 1935-36 Jacox, Willis F., 1983-86 Jaderston, George H., 1962-63* James, Herbert H., 1913-15 James, William, 2013-15 Jarrett, Glenn L. (Red), 1928-30* Jarrett, James E., 1957-59* Jarrett, John R., 1958 Jauch, Jeffrey E., 1980, 1982 Jeffryes, Curtis C., 1971-73 Jelacic, Mark J., 1982 Jennings, George J., 1899-1902 Jennings, Kenneth A., 1946, 1949 Jennings, Ronald A., 1984 Jennison, John C., 1913-15 Jensen, Byron J., 1971-73 Jensen, David J., 1976-79* Jeraczek, Nick R., 1906 Jewell, Thomas, 1896, 1901 Johannesson, James, 2017-19 Johansen, Kenneth M., 1945 Johanson, Donald F., 1982-83 Johannson, Kenneth J., 1952 Johnson, Albert E., 1933, 1935 Johnson, Albert N., 1952-53 Johnson, Brent D, 1992-94 Johnson, Caleb, 2001-04 Johnson, David Michael, 1987-88 Johnson, Douglas B., 1982-84 Johnson, Freeman L., 1945 Johnson, George M., 1912, 1915-16 Johnson, Horace W., (Hoss), 1936-38 Johnson, James A., 1959-60 Johnson, Jawon, 2015-16 Johnson, Jaelen, 2018-22 Johnson, John C., 1896-97 Johnson, Kenneth L., 1935-36 Johnson, Leslie G., 1938, 1940 Johnson, Melvin B., 1915, 1919*-20 Johnson, Mike J., 1977-79

Johnson, Nils I., 1895

Johnson, Noah, 2015-16 Johnson, Phil Q., 1977 Johnson, Preston, 2021 Johnson, Richard O., 1939-40 Johnson, Ronald P., 1989-91 Johnson, Steven R., 1983-85* Johnson, Thomas G., 1907-08 Johnson, Tykeise, 2018-19 Johnson, William S., 1968-70 Johnston, Nathan, 2007 Jones, Conrad N., 1954-55 Jones, Keith, 1989-90 Jones, Marshall D., 1915 Jones, Milson M., 1979-81* Joppru, Sheldon D., 1970-72 Jordan, Brandon., 2008 Jordan, Henry W., Jr., 1977-80 Juckel, Daniel P., 1985 Juelke, Conrad, 1942 Juelke, Donald M., 1947-49*

Juhasz, Michael, 1997-99* Juhl, Patrick J., 1980-83 Kaastad, Morris, 1942 Kabanuck, Rylan., 2008 Kaczmarek, Donald L., 1958-60 Kadrmas, Terry L., 1978-80* Kahl, Cyrus P., 1928-29 Kahl, Mel K., 1936-37 Kaiser, Donny M., 1993-96 Kampa, Richard J., 1967-69* Kankel, Charles E., 1959-61 Kankel, Otto W., 1894 Karras, Joseph J., 1969-70 Kasowski, Dale J., 1972-75 Kasowski, Ryan, 2007-10 Kassis, John N., 1942, 1946-47 Katzung, Bradley T., 1971-73 Kauppinen, Kadon, 2019-22 Kavadas, Ronald G., 1952-55* Kawczynski, Edward A., 1975 Keech, Steven, 2019-22 Kelderman, Darren S., 1987 Keller, Leroy (Chuck), 1962 (Mgr.) Keller, Walter F. (Wally), 1983-84 Keller, Zach, 2008-09 Kelley, Kason, 2020-22 Kelly, Aloysius E., 1919 Kelzenberg, Brett, 2022 Kennedy, Clordion, 2012 Kenney, Patrick B., 1968-69 Ketteringham, Nate, 2018-19 Keyes, Josh, 1997-98 King, DeWayne (Dewey), 1945-46*-48 Kilty, Easton, 2020-22 Kimball, Tommy, 2020-22 Kirkness, Arnold G., 1927 Klabo, Thomas W., 1973-75 Klancher, Kevin, 1995-97* Kleason, Joe, 2010-11, 13 Klein, David William, 1984 Klein, Elijah, 2020-22 Kleinsasser, Jim, 1995-98* Klipfel, Bryan R., 1973-75* Klipstein, Elmer W., 1931 Klosterman, Kelby, 2000-02* Klughertz, Louis J., 1950 (Mgr.) Knauf, Lawrence W., 1930-32 Knauf, Sylvester M., 1927 Kneeshaw, R. Stanley, 1910 Knudson, Clarence, 1915 Knutson, Creighton R., 1945 Knutson, James E., 1976-77 Knutson, Matt, 1999-2001 Koelln, David, 2009 Koller, Craig R., 1990-92*

Konrath, Ryan, 2008-09

Koppenhaver, Richard G., 1950-52*

Koshiol, Matt, 2020-22 Kotchian, Ernest H., 1926-28 Kotelnicki, Joshua, 1998-99, 2001 Kouchy, John D., 1915-16 Kovash, Todd M., 1987-89*-90* Krahn, Gary R., 1974-76 Krause, Leonard F., 1950-51 Kremeier, Terry L., 1970-71* Krouss, Joseph J., 1986-88 Kruse, Connor, 2018-20 Krzanowski, Devon, 2020-22* Kubesh, Ronald J., 1952-54 Kucera, Glen A., 1981-84* Kudrna, Mitch, 2009, 2011 Kueber, Joseph P., 1926-27 Kuentzel, Raymond C., 1953 Kuklenski, John M., 1975-78 Kuksa, Cam. 2013 Kullas, Larry F., 1980-83* Kuntz, Jack, 2020-22 Kuntz, Mike R., 1991, 1993 Kupcinet, Irving, 1933-34 Kuper, Chris, 2002-05

Kupfer, Nick, 2021-22 Kuras, Perry K., 1970 Kusler, Will, 2003-06 Kuzma, Donald A., 1950

Kyvig, John, 1998-01


LaBat, Brian, 2014-16 LaBine, Lee E., 1986-89 LaBree, Gordon W., 1923 Lage, Bryan, 1997-98 Lamp, Kurt A., 1985-88 Landrus, John, 1998-00 Landry, Jake, 2009-10 Landry, William F., 1974-75 Landsiedel, Thomas A., 1988-91 Landy, Francis P. (Frank) 1970-72* Lang, Ralph E., 1947-48 Lange, George S., 1972-74 Langer, Thomas, 1993-96 Langseth, Thomas M., 1967-68* Langstaff, EJ, 2020-21 Lanser, John T., 1977-78 Lanser, Michael A., 1974-77

Larson, Blaise, 2000-01 Larson, Brandon, 2013 Larson, Bruce Jon, 1980, 81, 82 Larson, Chad, 1996 Larson, Lowell D., 1953 Larson, Noah, 2018-21 Larson, Scott D., 1987-90 Larson, Wilbert E., 1948 Lasiter, Carl W., 1954-55 Laszewski, Tony J., 1986 Lauder, Douglas S., 1945, 1948 Lavell, Colin, 2020-22 LaVoie, Robert L., 1965, 1967 Lawrence, Jade, 2016-19 Lawson, Danny, 1997, 2000 Leach, Brady, 2018-20 Leach, Brian R., 1984, 1986-87 Leach, Jack D., 1955-57 Leafe, Norman E., 1938-40* LeClair, James M., 1970-71 LeClair, Martin J., 1972-75* Ledbetter, Kendis, 2022 Lee, Lewis (Lewy), 1926-28 Lehman, Brady, 2022 Leidholdt, William E. (Dutch), 1932-36 Leifur, Conrad William Jr., 1960-61*

Leifur, Tom, 1996 Leingang, Brad, 1995-96 Leingang, Ryan L., 1992-94 Leith, Clayton, 2008-09 Lemke, William F., 1899-1902* LeMoine, Herbert G., 1948-50 Lempe, Myron O., 1954 Lenaburg, Dean E., 1952, 1955-56 Lenarz, Bradley E., 1980-82 Lennon, Dale C., 1980, 1982-83* Lennon, Luke, 2020-22 Lerom, Daniel R., 1980-81 Leupp, Kellen., 2008-09 Levitte, L. Zeno, 1933 Lewis, Lamarr A., 1990-91 Lewis, Will, 2012-13

Lickfeldt, Griffin, 2019-21 Liddy, Vince X., 1968 Lies, James L., 1964-65 Lince, David L. (Butch), 1963-65

Lian, Dale D., 1976-78



Linebacker Jim LeClair earned first team AFCA and A.P. All-America honors at UND in 1971. LeClair went on to play 12 years with the Cincinnati Bengals and was inducted into the College Football Hall of Fame in 1999.




Lindell, Orville J., 1928 Lindemann, Jacob, 2020 Lindgren, Gilbert O., 1922-23 Link, Clint, 1997-98 Link, Simon F., 1940 Lipp, Robert G., 1941 Lips, Evan E., 1937-39* Lipsiea, James P., 1978 Lium, James E., 1949-51 Loegering, Thomas, 2005-06 Loepp, Donald A., 1942, 1946-47* Loerch, Roger C., 1957 (Mgr.) Long, Darrel L., 1931 Long, Donald J, 1979-80 Long, Nick, 2010 Longe, Anthony, 2005 Lord, Jason, 1994 Lorentzen, James R., 1981-82 Lotysz, Greg, 1995-98 Lotysz, Peyton, 2020-22 Lovell, Mark L., 1902 Lovell, Scott A., 1974-75 Lowe, Robert A., 1912-15 Lowe, William A., 1929, 30, 31 Lucia, Michael M., 1974-76 Lubarski, Nathan, 1995-97 Ludwig, Joseph L. (Lafe), 1928 Lueck, Travis, 2003 Lutgen, Charles H.K., 1947-48 Lux, Herbert (Bud), 1927-29 Lycan, Wilbur S., 1914 Lykken, Henry G., 1905 Lynch, Brian, 2004 Lynch, Emmett, 2009-12 Lynch, Jack R., 1938 Lynch, Ralph, 1912-15 Lynn, Bernard, 1940 Lynn, Harry C., 1908-09 Lysaker, Herschel A. (Pepper), 1960-61

M

Maag, Garett, 2018-22*
Mack, Noah, 2021
Mackenroth, Jack W., 1936-37*
Mackey, Chavon, 2010-13
MacMillan, Lincoln W., 1934
MacMillan, Stuart, 1927-29*
Madsen, Richard G., 1958-59
Magstadt, Ethan, 2010-12
Mahmoud, Riza, 2002
Mahon, Paul M., 1980
Mahowald, Ralph E., 1931-32
Maier, Brook, 2002-05
Mainz, George, 1945

Malner, Derek, 2006-08 Malo, Arthur F., Sr., 1930-32 Malo, Arthur F., Jr., 1957-59 Maloney, Charles F., 1894-95 Manke, Reed, 2005-06 Manke, Rory, 2005-08* Manke, Ryan, 2001-04* Mann, Errol D., 1965-66 Mann, Fred P., 1915-16 Mannausau, Michael, 1995-98* Marek, Dennis L., 1967 Markham, Dale J., 1976-79* Marmon, L. Morgan, 1914-15 Marquis, Ethan, 1999, 2001-02 Marsh, Brennan, 2001 Marron, John E., 1961-62 Martin, Irvin (Dick), 1945 Martin, Michael L., 1982-83 Martin, Scott P., 1974-76 Martin, Tracy A., 1984-86 Martineau, Joseph L., 1907 Martinez, James A., 1993-94 Martinsen, Daniel J., 1969-71* Mathewson, Luke, 2013-16* Matteson, Del, 1999-2000 Matthews, Glen, 1998-99 Matovu, Tibyasa (Henry), 1995-97 Maus, Tom, 2000 Mayer, Dennis M., 1946-47 Mayer, William J. (Jud), 1921-24 Mazzu, Anthony J., 1982-84 McBride, Richard R., 1951, 1954-56* McCaffery, Joseph D., 1903 McCardle, Bruce A., 1975-77 McCarthy, Donald J., 1916 McCasin, Lorne A., 1987-89 McClintock, George D., 1912, 1915 McCord, Archibald T., 1969-70 McDonald, Dennis F., 1957 McDonald, Harry L., 1902-05 McDonald, John T., 1959-60 (Mgr.) McDonald, Leslie J., 1923 McElroy, Jeff, 1994-95* McFarren, Robert D., 1949-50 McGee, Norman, 1984, 1986-88 McGill, R.J., 2010-12, 14 McGraw, William F., 1908 McGurran, lan, 2010-12 McGurran, John J., 1980-82* McHolland, James H., 1909 McIntyre, John A., 1899 McKay, Douglas C., 1913-16 McKay, Eion C. (Cam), 1919-22* McKay, Guy R., 1908 McKay, Richard C., 1971-72



Running back Phillip Moore (1995-98) is UND's all-time leading rusher with 5,467 yards and is third all-time with 320 points scored.

McKenney, Ethan, 2021 McKenzie, Marcus, 1995-98 McKinney, Cameron, 2018-19 McKnight, John H., 1909-12 McLaren, James Dean, 1986 McLaren, Russel A., 1978 McLaurin, Hamish L., 1902 McLean, Donald Wayne, 1968-70 McLean, James A., 1971 McLean, John A., 1903 McLennan, Duncan J., 1902 McMahon, Harvey E., 1985-87 McMorrow, Michael J., 1971-73 McNaboe, Ben, 2021-22 McNally, John R, 1964-66 McNeal, Malachi, 2021-22 Meehan, Sean, 2013-15 Meek, Robbie, 2004-07 Meeks, Will, 1992-94 Mehus, Richard J., 1967, 1969 Mehus, Roger J., 1967-69 Meindel, Mitch, 2013, 2015 Meinhover, Ted R., 1931-33 Melland, Bernhard H., 1920 Melland, Brian, 1987-90 Mellonig, David J., 1971, 1973 Merback, William J., 1931 Mercer, De'mun, 2016-17 Mercier, Jerome V., 1988 Mersereau, Erik, 2009-12 Messner, Marvin F., 1972-74 Messner, Vernon G., 1945-46 Metzger, Ivan V., 1912 Mevers, Jack D., 1948 Micheletti, James E., 1970 Mickelson, Bernard O., 1966 Mickens, Omar K., 1988-90 Mielke, Trevor, 2003-05 Mikawos, Stan J., 1979-81 Miklesh, John D., 1970-73 Miles, James V., 1940-42 Miller, Andrew, 2006-09 Miller, Brandon, 2014, 2016 Miller, Donald Dale, 1954-55 Miller, Donald H., 1979-82 Miller, Frank J., 1954, 1956 Miller, Jake, 2010-13 Miller, Jim, 2000-03 Miller, Mike, 2000 Miller, Robert H., 1946-49 Miller, Zeb, 2010-13 Mills, Richard A., 1958 (Mgr.) Milner, Raymond G., 1948-51 Miner, Todd D., 1990 Mitchell, Creighton, 2020-22 Mitchell, Jason, 1994-97* Mittelstadt, Scott D., 1988, 1990-91 Mjogdalen, William (Whitey), 1928-30 Moe, Erik, 2006-08 Moe, Michael T., 1981-82 Moe, Paul E., 1986-87, 1989-90 Moe-Tucker, Anthony, 2022 Moen, Doug L., 1977-80* Mollberg, Joe, 2013-16 Momerak, Jeff, 2000-03 Monico, Albert L., 1937-38 Monnes, Bernard J., 1939 Monroe, Arthur L. (Archie), 1948 (Mgr.) Monson, Gary W., 1962 Monsrud, Clifford K., 1935-36 Montague, Josiah, 2014 Montgomery, Frederick R., 1945 Montgomery, William F., 1939-40 Mooney, Mike J., 1991-94* Moore, Clarence, 1945 Moore, Ernest F., 1940 Moore, George A., 1955 Moore, Gordon R., 1925-26

McKendry, Connor, 2010-11

Moore, Issac, 2019-20 Moore, Phillip, 1995-98* Moran, William J., 1899, 1901 Morrison, Jalen, 2018-22 Morrow, Tyler, 2006 Mortel, Noah, 2017-19 Morton, Josh, 1995 Mossong, Richard H., 1980-81 Movius, Charles E., 1920-21 Muckenhirn, David J., 1980-81 Muckenhirn, Paul J., 1976-79* Muir, Jonathan W., 1913-15 Muir, Vyrn, 1995-96 Mullin, Ted, 2018-22* Muro, Josh, 2001, 2003 Murph, Derek, 2019 Murphy, Ben, 2001-03 Murphy, Edward J., 1899 Murphy, Eugene V., 1960-62* Murphy, Greg W., 1990 Murphy, Henry R. (Ceasar), 1913-14 Murray, Dijon, 2018 Murray, Joshua, 2007-08 Murray, Raymond, 1913-14 Murray, Taylor, 2006 Murray, William J., 1929, 1932 Murtha, John (Pat), 1989-92 Muscha, Justin, 2006-07 Mustard, Chad, 2000-01 Myzunoski, Max J., 1976 Myhra, Steven M., 1955-56 MyKlethun, Milton V., 1939

N

Naastad, Tanner, 2012

Naidl, David J., 1969-71 Navratil, Josh, 2020-22 Nechiporenko, Rick J., 1976-79 Nelson, Alex, 2014 Nelson, Caleb. 2019-21 Nelson, Grant N. (Bub), 1923-24 Nelson, Jay, 2010-12 Nelson IV, Leonard, 2018-19 Nelson, Lloyd Carl, 1930-31 Nelson, Matt, 2003 Nelson, Noris H., 1903-05 Nelson, Richard J., 1960-61 Nelson, Thomas Michael, 1984-86 Nelson, Thomas W., 1940-42* Nemec, Donald A., 1924-6 Neppel, Dale M., 1962-64* Neppel, Daniel J., 1961-63* Ness, Brent R., 1988 Ness, Philip L., 1953-54 Netcher, Arthur L., 1906-07 Netcher, Thomas G., 1936-37 Neu, Steven M., 1973 Neuberger, David, 2022 Neumann, Virgil L., 1963 (Mgr.) Neuenschwander, Duane H., 1933 Neustel, Adam, 2021-22 Nevermann, Oscar, 2017 Newhouse, Troy, 2001-04 Newton, Vernon F. (Perry), 1939 Nguon, Nate, 2017-20* Nibbe, Roger K., 1965 Nichols, Seth, 2011-12 Nicolas, Alex, 2007-08 Nieland, Lee, 1994 Nielsen, Robert E., 1985, 1988 Nienas, Ralph D., 1948-50 Nilles, Herbert G., 1912-14 Ninnemann, Steve D., 1979-82 Noble, Jerry H., 1959 Nolte, Nick, 2007, 2009 Norberg, Kyle, 2014-16 Norby, Jaden, 2021-22 Nordby, Tucker, 2014 Nordick, Jacob, 2001-04




Nomland, Ruben, 1921 Norton, James G., 1951-52 Norton, Michael J., 1968 Norton, Patrick D., 1895-96 Nuessle, William L., 1895-99 Nunnink, Stephen, 1966-68 Nyberg, John M., 1970-73*

Obie, Gordon S., 1947-49 O'Brien, Connor, 2014-16* O'Brien, Jeffrey J., 1983 Ocansey, Edmund, 2021-22 O'Connor, Edward J., 1932 Odom, Jacob, 2018-21 Odom, Robert J., 1978 O'Gorman, Blaine D., 1990-92 Ogbu, Bartholomew, 2022 Ogwal, Chris O., 1987-89 O'Hara, James, 1894 O'Keefe, Henry (Doc), 1906-07 O'Keefe, William J., 1941 O'Neel, Travis, 1998-99 O'Neil, Michael, 1998-99 Oliphant, Jake, 2022 Oliveira, Brady, 2015-18 Oliver, Fred A., 1906 Ollrich, Gene A., 1987-90 Olson, Ben, 2001-03 Olson, Caleb, 2022 Olson, Dennis D., 1963-64 Olson, Dennis J., 1964-65 Olson, Dillon, 2014-15 Olson, Jerry Allen, 1980-82

Olson, Donald J., 1933 Olson, Michael, 1998-99 Olson, Paul M., 1992-93 Olson, Randy James, 1980 (Mgr.) Olson, Russell T. (Rusty), 1965-67 Olson, Steve R., 1977-78 Olson, Wallace D., 1941-42, 1946* Olson, Winston L., 1935 O'Malley, Kevin J., 1941 O'Neel, Travis, 1998-01* O'Neil, Mike, 1998-01 Opheim, Alan I., 1945 Ordway, William O. (Bull), 1936-38 Orlando, Craig, 2020-22

Osborn, David V., 1963-64 Ostby, Josh, 1993-95 Ostrander, Elda, E., 1919 Ott, Troy, 2005-07 Ott, Zeke, 2018 Otto, Brian, 2012-13



Tight end Lawrie Skolrood, a first team All-NCC choice in 1973, played 12 years in the CFL.

Otto, Drake, 2005-08* Otto, Kurt T., 1985-86*-87* Ouradnik, Richard L., 1965-67* Overby, Hayden, 2019-21

Paffrath, Jeff L., 1968 Page, Walter S., 1921 Palmborg, Tanner, 2015-18* Parker, Frank C., 1894

Parks, Paine, 2022

Partington, Matt J., 1983 Patton, Robert L., 1968-69 Paul, Joe L., 1975-78 Paul, LaVerne P., 1939-41 Paulsen, Maurice R., 1961-62* Paulson, Derek, 2018-20 Payne, Donovan A., 1913-14 Pease, Harold T., 1901 Pease, James W., 1903 Pecosky, Dwayne, 2013-14 Pederson, Orrin N., 1942

Pedigo, Wyatt, 2020-22

Perkerewicz, Jedidiah, 1998-2001 Perkins, Jeffrey J., 1990-92 Perrin, Richard T., 1961-62 Perrone, Vito J., 1976 Persellin, Scott T., 1972-73 Pertile, Joseph N., 1972-73 Peskey, Robert R., 1941-42, 1946 Peterka, Cameron, 1998-2001 Peters, Ben, 2011-14 Peterson, Cade, 2018-22 Peterson, Harry S., 1905 Peterson, Jason, 2002-05 Petterson, Melvin L., 1917

Petrik, Tom E., 1973-76* Pfeffer, Teagan, 2022 Piasecki, Steven R., 1956-58* Pierce, Ralph L., 1931-33* Pietruszewski, Gary M., 1978-81 Pfier, Jack, 2018 Pierre, Chandon, 2019-21 Pinke, Hunter, 2017-20* Pinkham, Sherman P., 1912-13 Ploen, Douglas A., 1980-84 Pollard, Frederick D. Jr (Fritz), 1936-38 Pollman, Trasen, 2022 Pollow, Ryan, 2007-09 Poncius, Erik, 1996 Poolman, Mark A., 1987-89* Poppler, Philip E., 1937-38 Porinsh, Peter V., 1963-64, 1966* Porter, James B., 1958 Postler, Ethan, 2020-21 Postovet, Alfred R., 1935-36 Powers, Martin G., 1971 Pratt, Wayne E., 1981-84* Praus, Vern G., 1967-69* Predovich, William L., 1966-68* Preiser, John E., 1964 Prendergast, Edward J., 1900 Preston, DeVere G., 1948 Preston, Marcus, 2020-22 Prinsen, Timothy, 1993-96* Proctor, Joseph M., 1968-70

Quall, Richard C., 1950-51 Quaderer, Jerry J., 1965-67 Queoff, Keith, 2008-10 Quesenberry, Brandon, 2009-11 Quigley, Walter E., 1910-11

Przybylski, Thomas R., 1975-76

Putchat, Nathan, 1936-37

Rabe, Albert H., 1925-26



Running back Dave Osborn led UND in rushing in 1963 and 1964 and then went on to play in the NFL for 12 years, 11 with the Minnesota Vikings.

Radcliffe, Samuel J., 1894 Ramey, Jeffrey S., 1982, 1984 Ranney, Myron N., 1945 Ranstrom, Bruce L., 1968 Rasch, Clifton G., 1962-63 Raschick, Albert W., 1938-40* Rasmuson, Wayne G., 1966-67 Rastas, Jake, 2017-20 Ratelle, Will, 2012-15** Ray, Robert H., 1894-96 Reed, Alex, 2016 Regan, Richard P., 1953-54 Reichart, Roger I., 1933 Reim, Thomas P., 1974-76 Reineke, Garret, 2012-14 Rendz, Len A., 1953 Repesh, Vincent J., 1970-71 Reuter, Gerald F. 1939 Reuter, Neil E., 1961-63 Revell, Eugene A., 1930-32 Reyes, Cole, 2014-16** Reynolds, Hayden, 2018-20 Rich, Taj, 2013-16 Richards, Frank, 1917, 1919-20 Richards, William H., 1937-39 Richardson, John R. (Ross), 1967-68 Richmond, Lloyd W. Sr. (Boots), 1929-31 Richter, Jake, 2020-21 Richter, Jeff, 2006-08 Rickbiel, Rogert C., 1941 Ridgeway, Morse L., 1923 Riedberger, Richard A., 1962-63 Riendeau, Craig, 1998-2001 Riesland, C. Benjamin, 1897 Rigelhof, Dick M., 1977-80 Riviere, Billy, 2019-21 Riviere, William H., 1988-91 Roaldson, Jon M., 1990-92 Robertson, Arthur D., 1919-22 Robertson, Sam, 2020-21 Robinson, Thomas F., 1912-13 Robson, Craig, 1985-87 Robson, Kevin J., 1990-93* Robson, Paul F., 1960, 1962-63 Robson, Scott A., 1984-85 Roche, John D., 1957-58 Roche, John P. 1982-84 Roddy, Emmett, 1908 Rodgers, Donnell, 2016-19* Rohwedder, John R., 1913-15 Roland, Adam, 2002-04 Roles, Mark, 1994-97

Rolfe, Clair E., 1951 Romfo, Grant, 2022 Romfo, Simon, 2021-22 Rooney, Patric, 2016-19 Rorem, Daivd A., 1974, 1976 Rorvig, Edward C., 1935 Roseborough, Barry W., 1954-55 Rosol, Martin H., 1984-86* Rossmiller, Edward G., 1939-40 Roteliuk, Robert D., 1984 Rothfusz, Tobias G., 1976-78 Rotunno, James A., 1972-74 Rounesville, Guv K., 1895 Roush, Jeremy (Todd), 1998, 2000 Rupp, Edwin J., Jr., 1938 Russell, Roy W., 1911-12 Russo, Sean, 2018-19 Rutledge, Robert M., 1963-65 Ryan, Gerald E., 1955-56 Ryan, Richard R., 1951-54* Rysavy, Dallas J., 1992-93

Sachau, Gregory K., 1989-91

Sagness, David G., 1964-66 Samuelson, Harlow N., 1924-25 Sand, Chris, 1938-39 Sandager, John T., 1968-70 Sanders, Reid, 2019-20 Sandlie, Bernhart P., 1907-08 Sando, Wesley, 1946 Sannes, Ross, 1997-2000 Santiago, John, 2015-18** Saporu, Delano, 2007, 2009 Satovich, Sam, 1995 Sattler, Garrin, 2022 Sauer, Leonard A., 1932-34* Saum, Estle, 1950 Sax, Ronald D., 1951-52 Scarlett, Neville, 1989-91 Schafer, Daniel L., 1958-60* Schaffner, Noah, 2021-22 Schave, Curtis C., 1928, 1930 Scheele, Martin E., 1917 Schellenberg, Michael G., 1975, 1978 Schill, Dan, 2001 Schindler, Douglas A., 1970-72* Schleicher, John, 1977 (Mgr.) Schleusner, Luke, 1998-2001 Schlosser, Grant, 1994-97* Schlosser, Walter H., 1911-14* Schmaltz, Marc D., 1988-91 Schmaltz, Mike D., 1988-90 Schmaltz, Monte D., 1992-93 Schmid, Edward J., 1907-08, 1910 Schmidt, Bernard J., 1928-29 Schmidt, Eric, 1998-2001* Schmidt, Grover C., 1909 Schmidt, Pedro, 2018-19 Schmidt, Ronald S., 1967-69 Schmit, Craig R., 1967-69 (Mgr.) Schmitz, Nick, 2015-17 Schmitz, Rolf K., 1988-90 Schmitz, Samuel, 2004-006 Schneider, Gregory A., 1968-69* Scheider, Mac, 2000-02 Schoenfelder, Carl J., 1985 Schradenbach, Francis, 1903 Schramm, Aaron J., 1992-93 Schrantz, Chris, 1994-97* Schroyer, Creighton, 2008-10 Schuler, Marvin H., 1945 Schultz, Casey, 2021-22 Schultz, David W., 1951 Schultz, Harry L., 1915-16 Schultz, Scott, 1997-2000* Schumacher, Chad L., 1982-85 Schumacher, John A., 1989-92 Schuster, Tommy, 2019-22



Schwab, Jason, 1992-94 Schwartz, Patrick M., 1985-86 Schwartz, Sidney P., 1932-33 Schweigert, Lowell J., 1976-77 Schweigert, Lucas, 2022 Schwenzfeier, Aaron, 2001-03 Schwenzfeier, Joel, 2007-10 Schwerdtman, Roy T., 1940 Scully, Timothy S., 1974-77* Sdao, Amerdeo (Tony), 1981-82 Searight, Gerald J., 1935 Seaworth, Thomas M., 1972-73 Sebbo, Robert N., 1936-37 Sedin, Shane, 1992-94* Sedlacek, Steve, 1996-98 Seed, Lindon, 1915-17 Seibel, Josh, 2014-16 Segal, Signey, 1965-66 (Mgr.) Seguin, Quintin, 2018-21 Senechal, Leonard O., 1937-39 Servi, Charles L., 1975-77 Sessions, Donald P., 1968 Sestak, Joe G., 1951 Setterlund, Gordon G., 1938-40 Severson, Terrance E., 1963 Shabsin, Edward, 1939 Shaide, Monte S., 1989-92* Shahbarat, Tony G., 1971 Shanley, Thomas J., 1902 Shannon, Ty, 2017-21 Shaugabay, Adam, 2011-14 Shaver, Craig G., 1967 Shedivy, Greg D., 1985-86 Shepard. Thomas W., 1933 Shepard, Willis B., 1926-28* Sherva, Teddy, 2018-19 Shore, Don J., 1960-61 Shorma, Thomas D., 1978-79 Showers, Edward G., 1926-28 Siefken, Rickey J., 1978-81 Siegel, C.J., 2018-22* Silovich, Joe A., 1947-48 Silvernale, Luke, 2022 Simensen, Kenneth L., 1940 Simons, R. Hamilton, 1929-30 Simpson, Alford K., 1939-41* Sinclair, James Henry, 1920-21 Sinclair, James L., 1919-21 Sinner, Todd, 1998 Skadeland, Michael R., 1982-84

Skibinski, Clifford, 1972

Skokna, Luke, 2019-22

Skogmo, Jerome P., 1969-71 Skolrood, Lawrence E. (Lawrie), 1971-73* Skulason, Skuli G., 1898-19 Slone, Frederick T., 1974-77* Smart, Donovan, 1933-35 Smeltzer, Bryan D., 1984 Smit, Steven R., 1975-76 Smith, Austin R., 1928-29 Smith, Barrett J. (Barry), 2002-04 Smith, Bruce A., 1967-69 Smith, Daniel E., 1923-24 Smith, Dennis Edward, 1980-81, 1983-84 Smith, Frank J., 1929 Smith, Isaiah, 2020-22 Smith, Iwarri, 2015 Smith, James E., 1964-66

Smith, Jay P., 1968-70 Smith, Jesse, 1999-2002 Smith, Lee, 2000-03 Smith, Monte G., 1985-88 Smith, Vermon Q., 1927, 1929-30 Smith, Wilbur, 1957 Snyder, Chester L., 1937 Soderquist, Mark J., 1979-80 Solberg, Cory J., 1988-90 Solien, Robert W., 1947 Solow, Alex, 1926-27 Soltis, Ralph E., 1964-65* Solum, Catlin, 2008-11 Sorbo, Andrew, 2005-07 Sorenson, Otto B., 1909-10 Sorenson, Steve, 1995

Sorenson, Steve, 1995 Sorum, Darrell L., 1940 **South, Mason, 2022** Soutor, Dean M., 1963-64 Sowle, Al P., 1933-35 Spapperi, Joseph L., 1951 Sparks, P.J., 2013 Stablein, Don C., 1931 Stacey, Henry C., 1951 Stack, Charles F., 1909-11

Stage, Adam, 2020-21 Stanchik, Seth, 2011-13 Stanley, Luke, 2015-16, 2018 Starcevic, Alex, 1996-99 Stattelman, Willis, 2001-03

Stay, Haydn, 2022 Stead, George A., 1899 Stebleton, Roger V., 1964 Stec, Hayden, 2022 Stechman Rupert C. 1924

Stechman, Rupert C., 1924-25 Steckler, Trae, 2018-2022

Wide receiver Brady Trenbeath (2006-08) was a captain on the 2008 squad and named to the All-Alerus Center Team in 2010.

Stee, Clarence O., 1905-08, 1910 Stee, Reuben M., 1908-10 Steenerson, Halvor, 1922-25 Steiger, Andre, 2017-19 Stein, Tony, 1997-99* Stenmo, Albert, 1896 Stevens, Brady, 2019-22 Stevens, Eddie III, 1961-63 Stevens, Garvin L., 1954-56* Stevenson, Chester A., 1972-74* Stevning, Harold F., 1923-25 Stewart, Philip B., 1968 Stewart, Tamas, 2017 Stiles, Irwin T., 1939-40 Stiner, Adam, 2018* Stock, Neil H., 1982 Stockwell, A.J., 2014-17 Stokka, Gerald L., 1972 Stokke, Nathan V., 1984-86 Stone, Frederick, 1947-48, 1950 Stone, Lawrence J., 1950-52 Storhaug, Tyler, 2005 Storheim, Harold R., 1929-30 Strain, Richard G., 1967-68 Strandell, Sam, 2022 Stratton, Adam, 2000-03* Stromberg, Dana K., 1971-72 Stromme, Roger C., 1945 Stroup, Robert, 2006-07 Strouth, Brandon, 2003-04, 2006 Studsrud, Keaton, 2014-17* Stueve, Donald H., 1957-59 Sturdevant, Glen, 1942 Sturdevant, Paul J., 1982-83 Sukut, Garv R., 1960-62* Sullivan, Harold M (Snooks), 1935-36 Sullivan, M. Leo, 1908 Sussex, Thomas L., 1953-54 Sutton, Jett, 2022 Sutton, Mitch, 2009-12 Svidal, Brett, 2005 Swartwoudt, Gregg H., 1986 Swenseid, Anthony, 1905 Swenson, Bryden, 2018-20 Swenson, Erik P., 1992-93 Swenson, Kirk A., 1980-82* Swenson, Ralf E., 1973-76 (Mgr.) Swenson, Rodney A., 1978-79 Swenson, Sigurd E., 1937

Т

Tait, Harold R., 1932-34 Talbott, James S., 1915 Tanaka, Abraham K., 1950-51 Tatom, Martin, 2006 Tatum, Spencer M. (Coy), 1966-68 Tatur, Jeffrey W., 1989-92 Taubenheim, Reid, 2014-17 Taylor, Demon, 2016 Taylor, Jeff, 1996-97 Taylor, Joseph B., 1959-61 Taylor, Smith, 1915 Taylor, Warren, 2018 Teiken, Jack, 2022 Telle, Dale S., 1952-55 Tescher, Jeff, 2006-09 Tessler, Gene T., 1967 Tetrault, Gene R., 1959-61* Thacker, Fred R., 1923-24 Thaden, Trace, 2022 Thedinga, John F., 1972-73 Thogersen, Alton J., 1948-50* Thomas, Drew, 2004 Thomas, Rodger L., 1925-27 Thomas, Todd R., 1977-80 Thompson, Adolph, 1900, 1902 Thompson, Bernard J., 1946

Sybeldon, Steven J., 1974, 1976-78*

Syvertson, Tery D., 1965

Thompson, Clarence T., 1909-10 Thompson, Douglas N., 1964-66 (Mgr.) Thompson, Harold J., 1962-63 Thompson, Ronald C., 1951 Thompson, Ronald Jeffrey, 1982-84 Thompson, Shane L., 1986 Thoreson, Harold P. (Buck), 1928 Thorleifson, Thomas, 1929 Thornburg, Dustin 1999-2002 Thorsness, Tanner, 2019-22 Thorstenson, Shad H., 1992-95 Thorwaldson, Alfred S. (Gummy), 1921-23 Thralow, David B., 1958 Tibesar, Marcus, 2007-09 Tibesar, Timothy J., 1993-95*-96* Tillman, Alex, 2014 Tinius, Timothy P., 1980-83 Tobin, Ryan, 2017-20 Tofte, Edwin A., 1946-47 Toftey, Robert E., 1965-67* Toivonen, Travis, 2016-19 Tomberlin, Ray W., 1967 Topic, Lee A., 1982-85 Torgeson, Theodore A., 1907-08 Townsend, Blair, 2011-13* Trenbeath, Brady, 2006-08* Trevino, Xavier, 2020 Trnka, Lester J., 1960 Troen, Brian, 2005-08* Trotter, Jerry J., 1987-88 Tschider, Thomas B., 1978-81* Tupa, Mitchell O., 1987-88 Turgeon, Mark J., 1980-83* Turner, Jaxson, 2017-21* Tvedten, Halvor A., 1928-29 Tweet, Michael J., 1984



Ulland, Rodney R., 1975, 1977-78* Ullsperger, Dan, 2003-06 Ulmer, John E., 1982-84 Upton, Eric J., 1991 Urevig, Claude T., 1930 Urwiler, Quinton, 2020-21

V

Vanderpan, Matt, 2000, 2002-03 VanOverbeke, Kenneth A., 1983-86 Vanyo, Raymond J., 1957-59 Varberg, Bernard M., 1954 Varner, Kodee, 2013

Vaughn, Quincy, 2020-22
Vaughn-Jones, Marcus, 2018-22
Veigel, Lester P., 1925
Veith, Tony E., 1977
Veldman, Mark J., 1984-86
Veldman, Steve A., 1980-83
Venable, Thomas M., 1980
Ventrelli, Donny, 2019-22*
Versich, Collin L., 1964
Vidruk, Edward H., 1957, 1959
Vigness, Lester V., 1947
Voelker, Michael W., 1976-79
Von Rueden, John E., 1953-54

Von Rueden, Kenneth C., 1946-49*

Vorachek, Frank L., 1913 Vossler, John J., 1925 Vrede, Tyron, 2018-19

W

Wacker, Patrick R., 1975-78 Wagner, Brad, 1997-2000 Wagner, Clay W., 1991-94* Wagner, Jason, 1995-98 Wahl, Kory A., 1991-92* Waldren, Henry M., 1945 Waletzko, Matt, 2018-21* Walker, Brandon, 2014 Walker, David N., 1959-61

2023 MEDIA GUIDE

Walker, Mark A., 1969-72 Walker, Shea, 2011-13 Walthall, Blake, 2021 Walthall, Brady, 2021 Wandler, Jack P (Jay)., 1991-93 Wanzek, Noah, 2016-19* Ward, Innis N., 1899-1901 Wardrope, Victor, 1899-1902*-03*-04* Warner, Jason, 1993-94 Wasmuth, Bruce W., 1971-73 Watkins, Clayton N., 1925-26 Watkins, Kenny, 2008-10 Watson, Jerrod, 1990-91 Wayne, Nathan, 2006-08 Weah, Otis, 2018-21 Webb, James L., 1958-60* Webb, Rodney S., 1955-56 Weber, Bennett, 2020-22 Weber, Jeff, 2004 Wehe, Laureas J., 1896-98 Weigelt, Tyler, 2006-07 Welch, E.J., 2012-13 Welch, Howard C., 1969 Welder, Scott, 1989 Wells, Theodore B., 1904-05, 1907 Welsh, Myrle R. (Rabbit), 1946-48 Welter, Wayne R., 1965-66 Wenberg, Richard V., 1952-53, 1955 Wenzel, John, 1989 Wernecke, William R., 1963-64* Werre, James M., 1966-68 West, Jack N., 1936-38* Westerdahl, Harold N., 1927 Westergaard, Harold W., 1905-06 Wexler, Manuel R., 1929-31 Whillans, Jack, 1940-41 White, Andy, 2006 White, Bernard A., 1938-40 White, Caden, 2019-22 Whitney, Earl E., 1915 Whittier, Walter C., 1965 Wick, Milton L., 1931-32 Widmeyer, Robert, 1896

Williams, John E., 1902-05* Williamson, David J., 1968-69 Williams, Everett, 2018 Willman, Jon E., 1973-75 Wilson, Andrew, 1902 Wilson, Carter, 2016-17 Wilson, Joe, 2003 Wilson, John F., 1954-55

Widseth, Richard A., 1951-53* Wiedmann, James B., 1968-70 Wilcox, Lee L., 1899-1900 Wilde, Alex, 2019 Wilhelmi, Brian, 2002 Wilkening, Ronald L., 1963 Wilkie, Richard L., 1987 Wilkinson, William A., 1896-97

Wilson, Red, 2022 Wineman, Ansel C., 1908-09

Winkelman, Timothy J., 1979 Winslow, Harold C., 1932 Wirtz, Michael G., 1978-80 (Mgr.)

Wisner, Albert T., 1929

Wisthoff, David, 2001-04* Wisthoff, Seth, 2009-12

Witbeck, Eric L., 1988-89

Witkowski, Dean G., 1987-90*

Wittkoff, Elmer F., 1925-26

Wold, Albert, 1911

Wold, John F., 1968

Woleske, John E., 1973-76*

Wolfe, James W., 1957-58

Wolff, Adam, 2004-06

Wolsky, Kaden, 2019-20 Wood, Clyde H. (Ben), 1928

Woodcock, Martin W., 1981-84

Woodsmall, Kyle, 2013-15

Worl, Robert C., 1940-41 Worner, Clifford H., 1937 Wozney, Richard E., 1962-64 Wrzesinski, Jon W., 1986-87 Wrigley, Joseph H., 1951-52 Wright, Benjamin, 1894-96*-97* Wright, David S. (Stan), 1963-65*

Wright, Jack, 2020-22 Wutzke, Michael F., 1974-75 Wyatt, Eugene T., 1965

Υ

Yon, Josh, 2022

Yonke, Richard E., 1965-66 Young, Casey, 2012-13

Ζ

Zaun, Andy, 1998-99 Zavalney, Adam, 2019-22 Zelinaki, Dennis G., 1965-66 Zellmer, Jeffrey A., 1985-88*

Ziebarth, Gaven, 2021-22

Zuke, William R., 1940-41

Ziegler, Jason, 1995 Zimmerman, Andrew, 2017-19* Zipoy, Michael W., 1907, 1910, 1912 Zuidmulder, Kurt R., 1986-89



HONORED JERSEY



#14 Corey Colehour Quarterback

1964-66

Colehour helped lead UND to a 25-4 record and two North Central Conference championships during his three years as the Fighting Sioux starting quarterback. During Colehour's years, North Dakota played in its first two postseason games, winning both, and achieved a No. 10 UPI national ranking in 1965 and a No. 7 Associated Press national ranking in 1966.

The 1966 team averaged 34 points per game, a scoring average exceeded only one other time in UND history (38 points per game in 1972). Colehour still holds the NCC and UND record of six touchdown passes in a single game.

A team tri-captain in 1966, Colehour was All-NCC in both 1965 and 1966 and was the NCC and UND most valuable back those same years. In 1966, he was named most valuable back in the Pecan Bowl after North Dakota beat Parson 42-24.

Colehour still ranks in the top 10 of virtually every UND passing category, and is tied for most career 250-yard passing games (eight) and most touchdown passes in a single season (19).

Colehour became the first UND player to play in the postseason Senior Bowl all-star game (1967). He threw a touchdown pass in that game. Colehour was drafted by the Atlanta Falcons in the sixth round of the 1967 NFL draft and played with the Falcons in 1967 and 1968. He played with the Edmonton Eskimos of the Canadian Football League from 1968 through 1970.

Colehour is a native of Minneapolis, Minn., where he graduated from Southwest High School in 1963. He graduated from UND in 1968 with a degree in education. Colehour was inducted into the UND Hall of Fame in 1983 and was named to the UND All-Century team in 1993.

Said former UND Head Coach Marv "Whitey" Hellling about Colehour, "Corey was an exceptional quarterback on a very good team, and he was a master of taking advantage of his teammates' collective abilities."





#77 Dave Fennell Defensive Tackle 1971-73

A three-year starter for the Fighting Sioux, Fennell earned all-North Central Conference honors in 1973. After graduating from UND in 1974, Fennell played with the Edmonton Eskimos for 10 seasons.

He helped guide North Dakota to conference titles in 1971 and 1972. The Fighting Sioux went 10-1 in 1972 and defeated Cal Poly-San Luis Obispo 38-21 in the Camelia Bowl. During Fennell's three seasons at UND, North Dakota went 22-8-1.

A native of Edmonton, Alberta, Fennell was named the Outstanding Canadian Player as well as the Outstanding Defensive Player in the 1982 Grey Cup. He helped lead the Eskimos to five straight Grey Cup titles from 1978-1982.

Fennell was inducted into the CFL Hall of Fame in 1990 and was named one of the

CFL's Top 50 players of the modern era by TSN in 2006.

"The thing about David was that he wanted to excel," said Jerry Olson, UND's head coach from 1968-77. "He was big, strong, fast and very intelligent. He was a great player and a great competitor. I never saw him overmatched in any game we played."



'Red' Jarrett Running Back 1928-30

Glenn "Red" Jarrett enrolled at UND in 1927 after an illustrious athletic career at Grand Forks Central High School, While at UND, he excelled in football, basketball and track, earning three letters in each sport while wearing the Green & White.

Jarrett was selected as UND's first All-American football player in 1930, and was also named the "Back of the Year" in the same year by the New York Herald Tribune. He scored the only touchdown allowed by the great Army team of 1930, the eventual national championship team. Following that game, the New York press nicknamed Jarrett, the "Red Rabbit of the Prairie."

Following his eventful playing career at UND, Red served as UND's head football coach in 1942 and from 1946 to 1948. He also was the head basketball coach for UND in 1945-46 and from 1949-1951.

and served as the Athletic Director and head track coach from 1946 to 1958. As the Athletic Director, Red Jarrett was instrumental in UND's move to Division 1 collegiate hockey competition in 1947, leading to one of the finest programs in the NCAA.

Jarrett was inducted into the UND Athletic Hall of Fame in 1975. He died at the age of 53 on April 26, 1962.

HONORED JERSEY



#54 Jim **LeClair** Linebacker 1970-71

A first-team AFCA and AP All-America selection and the North Central Conference Most Valuable Player in 1971, Jim LeClair was one of the best linebackers ever to play at the University of North Dakota.

LeClair, who also earned All-NCC honors in 1970 and 1971, was drafted by the NFL's Cincinnati Bengals in the third round of the 1972 draft. He became a starting middle linebacker in 1974 and was named team captain in 1975, the same year he was named Bengals MVP. LeClair was named All-Pro in 1976 and also earned first alternate All-Pro states five other seasons. The Leclair-led Bengals played San Francisco in Super Bowl XVI, which is still considered one of the most exciting Super Bowls ever to be played.

The South St. Paul, Minn., native held the Bengals team captain moniker until 1983, when he began a two-year

stint with the USFL's N.J. Generals. He earned All-Pro honors in 1984 and retired from professional football in 1985.

Jerry Olson, UND head coach from 1968-77, said in 1971, "Jim is a very complete football player: one of the best I've ever coached. He is a very intelligent and dedicated athlete."





#14 Errol Mann Kicker 1965-66

A two-year letter winner at UND, Errol Mann went on to enjoy a 12-year career in the National Football League. Mann was named to the All-North Central Conference team in 1965 and 1966 and set a then-school record with 11 field goals during the 1966 North Central Conference Championship season, while scoring 70 points.

After graduating in 1967, Mann signed with Denver of the American Football League and had a part in history. His two field goals were the difference in a 13-7 win over the Detroit Lions, the first time an AFL team defeated an NFL squad.

However, a serious thigh injury suffered later that season put Mann's pro career in jeopardy. Told he would never be able to kick again, Mann was released by Denver, Cleveland and Green Bay. But he persevered and caught on with Detroit in 1969, setting franchise records for points by a kicker and field goals in the process.

Mann would spend eight seasons with Detroit and left the team in 1976 as its all-time leading scorer.

Mann signed on with the Oakland Raiders in 1976 and, in 1977, enjoyed the best season of his career. He led the NFL in scoring and became the only ex-Sioux football player to win a Super Bowl ring, as the Raiders beat Minnesota 32-14. Mann retired from football in 1979 ranked 16th on the NFL's all-time scoring list.

A native of Campbell, Minn., Errol Mann was inducted into the UND Athletic Hall of Fame in 1983, was named to UND Football's All Century team in 1994, and is a member of the 1966 team inducted into the Hall of Fame in 2002.




#77 Steve Myhra

Tackle, Linebacker, Kicker 1955-56 Known to be the only UND football player to ever grace the cover of *Life* Magazine, Steve Myhra was a consensus All-America selection as an offensive guard, linebacker and place kicker for the Fighting Sioux in 1955 and 1956.

A native of Wahpeton, N.D., Myhra led UND to wins over North Dakota State in '55 and '56 and was named the North Central Conference MVP following his

His greatest gridiron moment may have come when he kicked a field goal with just seven seconds left in regulation to send his Baltimore Colts team into overtime in the 1958 NFL championship game. The Colts went on to beat the N.Y. Giants in overtime to cap off what has been described as the best NFL game ever played. His game-tying kick was used as the cover photo of *Life* Magazine that month.

Possessed of great agility and strength, Myhra was a superb football player, widely respected by all who knew him. Following Myhra's death in 1994, his coach, Frank Zazula, said, "He was one of the greatest athletes I ever coached. He could play five or six different positions."



#41 Dave Osborn Halfback 1963-64

The only player in University of North Dakota football history to have his uniform number retired, Cando, N.D., native Dave Osborn lettered two years for the Fighting Sioux in 1963 and 1964, when he led UND to back-to-back wins over North Dakota State. He was a first-year All-North Central Conference selection in 1964.

Osborn scored four touchdowns in the first game he started for the Sioux and in the last game he played for UND. He set the Sioux record for best single-game rushing average at 16.8 yards per carry when he ran the ball 12 times for 202 yards vs. Minnesota-Duluth on Sept. 14, 1963

He scored 10 touchdowns in 1964 and led the Fighting Sioux to a share of the North Central Conference title before moving on to a stellar NFL career with the Minnesota Vikings.

While with the Vikings, Osborn set the franchise record with 972 rushing yards in 1967. He ranked sixth among active rushers in the NFC at the conclusion of the 1974 season.

Osborn concluded his illustrious professional career with a one-year stint with the Green Bay Packers in 1975.

UND FOOTBALL LEGENDS AWARD

The Football Legends Award is bestowed upon a football alumni who, throughout their lives, have represented service, achievement and loyalty.

Developed in 2010, the Football Legends Award is recognition and honor for an individual. It embodies the history and tradition of the University of North Dakota Football Program, who, in so many ways, make their lives count for the benefit of others.

Recipients of the Football Legends Award are chosen based upon the following criteria:

- 1) Unwavering commitment to the service of others
- 2) High levels of achievement throughout one's chosen career
- 3) Demonstrated leadership capability
- 4) Loyalty to one's football program through the generosity of time, talents and resources
- 2023 Jerry Jacob and Mark Chipman
- 2022 Dr. Bill Mann and Vern Lysford
- 2021 Roger Thomas and Jim Thompson
- 2020 Glen 'Gus' Gustafson and Chester 'Chet' Stevenson
- 2019 Terry Severson and Gary Sukut
- 2018 Charlie Bridgeford and Lowell Schweigert
- 2017 Dave Osborn
- 2016 Rob Bollinger
- **2015-** Dale Lian and Bruce Smith
- 2014 Richard "Dick" Koppenhaver
- 2013 Corey Colehour, Dan Martinsen and David Williamson
- 2012 Marv Helling and Gene Murphy
- 2011 Don Gulseth and Paul Robson
- 2010 Charlie Kankel





ALL-CENTURY FOOTBALL TEAM (1894-1994)

In 1994, more than 1,500 ballots were cast by North Dakota football fans for UND's All-Century football team, which was chosen in conjunction with UND's Football Centennial Celebration.

A total of 69 players were chosen for the team, which consisted of players who lettered for the Sioux from as early as 1928 to as recently as 1993. Following is a list of the 69 players voted to the team:

QUARTERBACKS

Jack Charboneau (1933-35) Corey Colehour (1964-66) Jay Gustafson (1971-73) Evan Lips (1937-39) Kory Wahl (1991-92)

RUNNING BACKS

Shannon Burnell (1990-93) Bill Deutsch (1973-76) Mike Deutsch (1970-72) Red Jarrett (1928-30) Dave Osborn (1963-64) Fritz Pollard (1936-38) Dick Ryan (1951-54)

RECEIVERS/ TIGHT ENDS

Rusty Ekness (1985-88)
Fritz Falgren (1933-35)
Nip Felber (1929-31)
Mark Foss (1948-50)
Charles Gainor (1936-38)
Tim Gelinske (1989-92)
Ron Gustafson (1971-74)
Tracy Martin (1984-86)
Paul Muckenhirn (1976-79)
Bill Predovich (1966-68)

OFFENSIVE LINEMEN

Ray Bostrom (1942, 1946-47)
Jason Childs (1988-91)
Gordon Dablow (1930-32)
Martin Gainor (1934-36)
Don Gulseth (1962-64)
Ron Kavadas (1952-55)
Bryan Klipfel (1973-75)
Don Loepp (1942, 1946-47)
Jack Mackenroth (1936-37)
Scott Martin (1974-76)
Ted Meinhover (1931-33)
Steve Myhra (1955-56)
Bill Riviere (1988-91)
Kevin Robson (1990-93)
Dave Sagness (1965-66)

Monte Smith (1985-88)

Todd Thomas (1977-80)

Jack West (1936-38)

DEFENSIVE LINEMEN

Charles Bosch (1966-68) Dave Fennell (1971-73) Joe Friederichs (1976-79) Randy Harles (1981-84) Frank Landy (1970-72) Dave Lince (1963-65) Neil Reuter (1961-63) Greg Schneider (1968-69) Monte Shaide (1989-92) Jerry Skogmo (1969-71) Wayne Welter (1965-66)

LINEBACKERS

Roger Bonk (1964-66) Andy Dahlen (1977-80) Ron Kubesh (1952-54) Jim LeClair (1970-71) Don McLean (1968-70) Dean Witkowski (1987-90)

DEFENSIVE BACKS

Jeff Compton (1978-81)
Matt Gulseth (1985, 1987-88)
Dan Martinsen (1969-71)
Blaine O'Gorman (1990-92)
Robert Toftey (1965-67)
Mike Voelker (1976-79)
John Woleske (1973-76)
Stan Wright (1963-65)

PUNTERS/KICKERS

Tom Biolo (1977-80) Pat Beaty (1985-88) Errol Mann (1965-66) Cory Solberg (1988-90)




Corey Colehour



Dean Witkowski



Tim Gelinske



Kicker

Jim LeClair

ALL-ALERUS CENTER TEAM (2001-2010)

On Nov. 7, 2010, the University of North Dakota finished 10 years of games in the Alerus Center. To celebrate the anniversary, FightingHawks.com asked fans to submit their favorite student-athletes that have played in the building.

More than 750 ballots were cast and the votes were tallied. Here are the results of the All-Alerus Center first and second teams:

Alerus Center fir	st and second teams:
Position	Name (Team)
Quarterback	Kelby Klosterman (1st)
	Reed Manke (2nd)
Running back	Jed Perkerewicz (1st)
	Adam Roland (2nd)
Fullback	David Wisthoff (1st)
T:l-4l	Marcus Tibesar (2nd)
Tight end	Chad Mustard (1st) Blair Grover (2nd)
Wide receiver	Weston Dressler (1st)
wide receiver	Brady Trenbeath (1st)
	Dan Graf (2nd)
	Luke Schleusner (2nd)
Offensive line	Mitch Braegelmann (1st)
	Matt Knutson (1st)
	Chris Kuper (1st)
	Ben Olson (1st)
	Mac Schneider (1st)
	Brett Bauer (2nd)
	Kyle Bondy (2nd)
	Andy Hoffelt (2nd)
	Ben Murphy (2nd)
	Brian Troen (2nd)
Defensive line	Ross Brennan] (1st)
	Jared Enger (1st)
	Adam Wolff (1st)
	Alex Caldwell (2nd)
	Shane Duchscher (2nd)
	Troy Newhouse (2nd)
Linebacker	Digger Anderson (1st)
	Steve Brennan (1st)
	Travis O'Neel (1st)
	Eric Schmidt (1st)
	Tony Hermes (2nd) Josh Kotelnicki (2nd)
	Robbie Meek (2nd) Dan Ullsperger (2nd)
Defensive back	Danny Gagner (1st)
Deletisive back	Jason Hoffschneider (1st)
	Rory Manke (1st)
	Ryan Manke (1st)
	Donovan Alexander (2nd)
	Michael Greenwood (2nd)
	Dominique Hawkins (2nd)
	Criag Riendeau (2nd)
Punter	Brent Halfmann (1st)
	Brandon Hellevang (2nd)
171	1 ((()

Jeff Glas (1st)

Cameron Peterka (2nd)





UND ATHLETIC HALL OF FAME

The University of North Dakota instituted an athletic Hall of Fame in 1975, with eight individuals being inducted that year. Over the past 35 years, 226 individuals and 29 teams have been inducted.

Following is a list of UND athletic hall of famers who played or coached football for the Sioux.

(* indicates deceased)

40771	6 ' 1000 1
1975 Inductees	Spring 1982 Inductees
*Edmund W. Boe	*William E. "Dutch" Leidholdt (FB 1932, 34, 36; H 1932-33; Tr 1935-37)
*Joseph J. Flanagan	Eugene A. "Gene" Revell(FB 1930-32)
*Glenn L. "Red" Jarrett	Fall 1002 in dustage
Frederick D. "Fritz" Pollard	Fall 1982 Inductees Francis A "Fran" Presidentees (FR 1050 51)
*Charles A. "Jack" West(AD; FB coach 1925-44)	Francis A. "Fran" Breidenbach
1976 Inductees	Box 1949)
Evan E. Lips(FB 1937-39)	Spring 1983 Inductees
*Henry R. "Caesar" Murphy (FB; BB 1913-17)	*Michael J. Brenkus
*Steven M. Myhra	J. Gordon Caldis
1977 Inductees	July 15, 1983 (Sioux Rendezvous Inductees)
Donald J. Augustin(FB; BB 1952-56)	Ralph L. Pierce (FB 1931-33; Tr 1932-34)
*Fred N. "Nip" Felber (FB; BB; Tr 1929-32)	*Frank A. Zazula(FB coach 1946-59;
*Arthur F. Malo Sr(FB 1930-32)	Tr & CC coach 1956-82)
*Theodore R. Meinhover (FB; BB; Tr 1930-33)	Fall 1983 Inductees
David V. Osborn(FB; Tr 1962-64)	Roger F. Bonk(FB 1964-66)
*W. Lloyde "Boots" Richmond (FB 1929-31)	Corey A. Colehour(FB 1964-66)
Richard R. Ryan (FB; BB; Tr 1951-54)	*Martin Gainor(FB 1934-36)
	*Irv Kupcinet(FB 1933-34)
Fall 1978 Inductees	*David L. "Butch" Lince(FB 1963-65; BB 1963-66;
*John J. Burma(FB; Tr 1929-31)	Tr 1964-66)
*Charles E. Gainor(FB; Box; Tr 1936-38)	Ronald C. Thompson (Tr 1952-53; FB 1951)
*Stuart MacMillan(FB 1927-29)	
*Grant N. "Bub" Nelson (FB; Tr 1922-24)	Summer 1984 Inductees
	David Fennell
Spring 1979 Inductees	James E. Jarrett(FB 1957-59)
*Walter Dobler(FB 1939-41; Tr 1940-42; BB 1941-42)	*Norman E. Leafe(FB, BB 1938-40)
Richard G. Koppenhaver(FB 1950-52; BB 1950-51)	*Wallace D. Olson (FB 1940-42, 46)
*Curt C. Schave(FB; BB 1928-31; Tr 1929-32)	Alford K. Simpson(FB 1939-41)
Fall 1070 Industria	Fall 1004 in dustage
Fall 1979 Inductees *Dudley D. "Dude" Draxton (BB 1942-43, 46-48; FB 1947;	Fall 1984 Inductees John A. Anderson (FB 1953-54; BB 1952-55)
•	
Tr 1942, 47) *Horace W. (Hoss) Johnson (FB 1936-38; BB; Tr 1936-39)	*Fritz O. Falgren(FB 1933-35)
Ronald J. Kubesh(FB 1950-38; BB; 11 1930-39)	1985 Inductees
KOHalu J. Kubesh(FD 1932-34)	James M. LeClair(FB 1970-71)
Spring 1980 Inductees	*Jack D. Mackenroth(FB, Wr 1936-37)
*Vern L. DuChene(FB 1929-31; BB 1929-32; Tr 1930)	Jack D. Mackethoth
vem 21.5 denene(15.1525.51, 55.1525.52)	1986 Inductees
Fall 1980 Inductees	Dan Martinsen(FB 1969-71)
*Loyd M. Amick(FB 1935-37)	
*Gordon F. "Boomer" Dablow (FB; BB 1930-33)	1987 Inductees
Mark B. Foss(FB 1948-50)	Frank Landy(FB 1970-72)
*Donald A. Loepp	*Nathan Putchat(FB, Wr student co 1936-37)
Spring 1981 Inductees	1988 Inductees
*William J. Mjogdalen(FB 1928-31)	Marvin "Whitey" Helling
Fall 1981 Inductees	342.4(1.0.1930-30)
*Raymond A. Bostrom(FB 1942; 1946-47; H 1946-47)	1989 Inductees
*Errol D. Mann(FB 1965-66)	Jay S. Gustafson(FB 1971-73)
Jerry D. Olson	Ron R. "Magic" Gustafson (FB 1971-74; Tr 1972)
*Harold R. Tait(FB; BB 1932-35)	Donald W. "Jug" Juelke(FB 1947-49)
*Halvor A. Tvedten(FB 1928-29)	J

2023 MEDIA GUIDE

1990 Inductees	2006 Inductees
Michael J. Deutsch(FB 1970-72)	Pat Beaty(FB 1985-88)
William J. Deutsch	1964 Football Team
*Maurice R. Gehrke(FB 1932-34; Box 1934)	130 TT OOLSGII TEUTI
Donald Gulseth(FB 1962-64)	2007 Inductees
*James C. Hester(BB 1965-67; FB 1966)	Andy Dahlen(FB 1977-80)
Neil E. Reuter(FB 1961-63)	1979 Football Team
1991 Inductees	2009 Inductees
DeWayne "Dewey" King(FB 1945-48)	Shannon Burnell
Peter V. Porinsh(FB, TR 1962-64, 66)	1993 Football Team
1992 Inductees	2011 Inductees
Donald D. Miller (FB 1954-55; Tr 1955-56; Base 1956; BB 1955)	2001 Football Team
1993 Inductees	2012 Inductees
Jerry Jacobs(FB 1962-64)	Jim Kleinsasser(FB, 1995-98)
Ron Kavadas	Jiii Nieilisassei(Fb, 1993-90)
NOTI Navauas(1 D 1932-33)	2014 Inductees
1994 Inductees	Roger Thomas
Bill Leifur (BB, FB, Tr 1959-62)	1965 Football Team
5 III ECHAI (55, 15, 11 1555 62)	1903 Football Feath
1995 Inductees	2016 Inductees
Don Stueve (FB, Base 1957-60)	Paul Robson (FB, 1960-63)
1996 Inductees	2017 Inductees
Milson Jones(FB 1979-81)	Tracy Martin (FB, 1984-86)
	,
1997 Inductees	2018 Inductees
Dale Kasowski	Phillip Moore(FB, 1995-98)
Bill Predovich(FB 1966-68)	2010 Industria
1998 Inductees	2019 Inductees Robert Toftey
Don McLean(FB 1968-70)	Nobelt lottey(LB, 1905-07)
Don McLean	2020 Inductees
1999 Inductees	Travis O'Neel(FB, 1998-2001)
Paul Muckenhirn(FB 1976-79)	, , , , , , , , , , , , , , , , , , , ,
*Gene Murphy(FB 1960-6	2021 Inductees
	Mike Mooney
2000 Inductees	
*Todd Thomas	2022 Inductees
David Williamson(FB 1968-69)	Tim Tibesar
2001 Inductees	2023 Inductees
Norm McGee(Tr 1985, 1987-89; FB 1984, 1986-88)	Dale Lennon
Lawrence "Lawrie" Skolrood(FB 1971-73)	2003 Football Team
2002 Inductees	
Ralph Nienas(FB/Tr 1948-51)	
1930 Football Team	
1966 Football Team	
2003 Inductees	
Bruce Smith	
1928 Football Team	
1972 Football Team	
2004 Inductees	
Dean Witkowski(FB 1987-90)	
1958 Football Team	
2005 Inductees	
Bryan Klipfel(FB 1974-75)	
1975 Football Team	

*Flanagan, Joseph J. ('75)......(FB; BB; Tr 1895-01)



1890s and 1900s

ALPHABETICAL-BY-DECADE LIST OF UND FOOTBALL HALL OF FAMERS

(Year inducted in parentheses)

*Murphy, Henry R. (Caesar) ('76)(FB; BB 1913-17)	
1020-	
1920s	
1928 Football Team ('03)	
*Boe, Edmund W. ('75)(BB; FB; Tr 1923-27)	
*Jarrett, Glenn L. "Red" ('75) (FB; BB; Tr 1927-30)	
*MacMillan, Stuart ('78) (FB 1927-29)	
*Nelson, Grant N. "Bub" ('78) (FB; Tr 1922-24)	
*Tvedten, Halvor A. ('81) (FB 1928-29)	The state of the s
1930s	
1930 Football Team ('02)	
*Amick, Loyd M. ('80) (FB 1935-37)	
*Brenkus, Michael J. ('83) (FB 1937-39; Tr 1939-40)	
*Burma, John J. ('78)(FB; Tr 1929-31)	David "Butch" Lince (1963-65), a tri-athlete (football,
*Dablow, Gordon F. "Boomer" ('80) (FB; BB 1930-33)	
*DuChene, Vern L. ('80) (FB 1929-31; BB 1929-32;	baseball, and track) was inducted into the UND Hall
Tr 1930)	of Fame in 1983.
*Falgren, Fritz O. ('84) (FB 1933-35)	*Dresites Dudley D "Dude" (770) (DD 1042-42-46-40)
*Felber, Fred N. "Nip" ('77) (FB; BB; Tr 1929-32)	*Draxton, Dudley D. "Dude" ('79) (BB 1942-43, 46-48;
*Gainor, Charles E. ('78)(FB; Box; Tr 1936-38)	FB 1947; Tr 1942, 47)
*Gainor, Martin ('83) (FB 1934-36)	Foss, Mark B. ('80) (FB 1948-50)
	Hallada, Lloyd D. "Boom" ('82)(FB 1948-51;
*Gehrke, Maurice R. ('90) (FB 1932-34; Box 1934)	Tr 1951-52; Box 1949)
*Johnson, Horace W. "Hoss" ('79) (FB 1936-38; BB;	Juelke, Donald W. "Jug" ('89) (FB 1947-49)
Tr 1936-39)	King, DeWayne "Dewey" ('91) (FB 1945-48)
*Kupcinet, Irv ('83) (FB 1933-34)	*Loepp, Donald A. ('80)(FB 1942; 46-47)
*Leafe, Norman E. ('84) (FB, BB 1938-40)	*Olson, Wallace D. ('84) (FB 1940-42, 46)
*Leidholdt, William E. "Dutch" ('82) (FB 1932, 34, 36;	Simpson, Alford K. ('84) (FB 1939-41)
H 1932-33; Tr 1935-37)	3111p3011,7111010 10 (04)(1 b 1232 41)
*Lips, Evan E. ('76) (FB 1937-39)	1950s
*Mackenroth, Jack D. ('85) (FB, Wr 1936-37)	
*Malo, Arthur F. Sr. ('77) (FB 1930-32)	1958 Football Team ('04)
*Meinhover, Theodore R. ('77) (FB; BB; Tr 1930-33)	Anderson, John A. ('84) (FB 1953-54; BB 1952-55)
	Augustin, Donald J. ('77)(FB; BB 1952-56)
*Mjogdalen, William J. ('81) (FB 1928-31)	Breidenbach, Francis A. "Fran" ('82) (FB 1950-51)
Pierce, Ralph L. ('83) (FB 1931-33; Tr 1932-34)	Jarrett, James E. ('84) (FB 1957-59)
*Pollard, Frederick D. "Fritz" ('75) (FB 1936-38)	Kavadas, Ron ('93) (FB 1952-55)
*Putchat, Nathan ('87)(FB, Wr student co 1936-37)	Koppenhaver, Richard G. ('79) (FB 1950-52;
*Revell, Eugene A. "Gene" ('82) (FB 1930-32)	BB 1950-51)
*Richmond, W. Lloyde "Boots" ('77) (FB 1929-31)	Kubesh, Ronald J. ('79) (FB 1952-54)
*Schave, Curt C. ('79) (FB; BB 1928-31; Tr 1929-32)	Miller, Donald D. ('92) (FB 1954-55; Tr 1955-56;
*Tait, Harold R. ('81) (FB; BB 1932-35)	Base 1956; BB 1955)
*West, Charles A. "Jack" ('75) (AD; FB coach 1925-44)	*Myhra, Steven M. ('76)(FB; Tr 1955-57)
*West, Jack W. ('88) (FB 1936-38)	Nienas, Ralph ('02) (Football/Track 1948-51)
1940s	Ryan, Richard R. ('77) (FB; BB; Tr 1951-54)
*Bostrom, Raymond A. ('81) (FB 1942; 1946-47;	Stueve, Don ('95)(FB, Base 1957-60)
H 1946-47)	Thompson, Ronald C. ('83) (Tr 1952-53; FB 1951)
•	*Zazula, Frank A. ('83) (FB coach 1946-59;
Caldis, J. Gordon ('83) (FB 1939-41; BB 1940;	Tr & CC coach 1956-82)
Tr 1941)	1960s
VD 11 W I: (/To)	1964 Football Team ('06)
*Dobler, Walter ('79) (FB 1939-41; Tr 1940-42;	1965 Football Team ('14)
BB 1941-42)	
MARKE SERVER HITTERS	PRESIDENT HOODER
The state of the s	orders of Morth Hakota Football Tram-White House, Heerington D.L.
	ATTULASED 5 1930.
V. C. V. V. C. V. V. C. V. V. C. V. C. V. V. C. V. V. C. V.	
	CVA BERLAND

House. The Sioux finished the season 9-1 and in 2002 were inducted into the UND Hall of Fame.

(Teal inducted in parentileses)
1966 Football Team ('02)
Bonk, Roger F. ('83) (FB 1964-66)
bolik, hogel F. (65) (FB 1904-00)
Colehour, Corey A. ('83) (FB 1964-66)
Gulseth, Donald ('90) (FB 1962-64)
Helling, Marvin "Whitey" ('88) (FB co 1957-67)
*Hester, James C. ('90) (BB 1965-67; FB 1966)
Jacobs, Jerry ('93) (FB 1962-64)
Leifur, Bill ('94) (BB, FB, Tr 1959-62)
*Lince, David L. "Butch" ('83) (FB 1963-65;
BB 1963-66; Tr 1964-66)
Mann, Errol D. ('81) (FB 1965-66)
McLean, Don ('98) (FB 1968-70)
Murphy, Gene ('99)(FB 1960-62;
FD h 1070 70
FB coach 1978-79)
Osborn, David V. ('77)(FB; Tr 1962-64)
Porinsh, Peter V. ('91) (FB, TR 1962-64, 66)
Predovich, Bill ('97) (FB 1966-68)
Robson, Paul ('16) (FB 1960-63)
Reuter, Neil E. ('90) (FB 1961-63)
Smith, Bruce ('03) (FB 1965-67, TR 1970)
Toftey, Robert ('19) (FB 1965-67)
Williamson, David ('00) (FB 1968-69)
1970s
1972 Football Team ('03)
1975 Football Team ('05)
1979 Football Team ('07)
Dahlen, Andy ('07) (FB 1977-80)
Deutsch, Michael J. ('90) (FB 1970-72)
Deutsch, William J. ('90) (FB 1973-76)
Fennell, David ('84) (FB 1971-73)
Gustafson, Jay S. ('89) (FB 1971-73)
Gustafson, Ron R. "Magic" ('89)(FB 1971-74;
Tr 1972)
Kasowski, Dale ('97) (FB 1972-75)
Klipfel , Bryan ('05) (FB 1974-75)
Landy, Frank ('87) (FB 1970-72)
LeClair, James M. ('85) (FB 1970-71)
Martinsen, Dan ('86) (FB 1969-71)
Muckenhirn, Paul ('99) (FB 1976-79)
Olson, Jerry D. ('81)(FB coach 1968-77)
Skolrood, Lawrence "Lawrie" ('01) (FB 1971-73)
*Thomas, Todd ('00) (FB 1977-80)
1980s
Beaty, Pat ('06) (FB 1985-88)
Jones, Milson ('96) (FB 1979-81)
Martin, Tracy ('17)(FB, 1984-86)
McGee, Norm ('01) (Tr 1985, 1987-89;
FB 1984, 1986-88)
Witkowski, Dean ('04) (FB 1987-90)
1990s
1993 Football Team ('09)
Burnell, Shannon ('09)(FB, 1990-93)
Kleinsasser, Jim ('12)(FB, 1995-98)
Mooney, Mike ('21) FB (1991-94)
Moore, Phillip ('18) (FB, 1995-98)
Tibesar, Tim ('22) (FB,1993-96)
Thomas, Roger ('14) (FB coach, 1986-98)
, , , , , , , , , , , , , , , , , , , ,
2000s
2001 Football Team ('11)
O'Neel, Travis ('20)
Lennon, Dale ('23) (FB coach, 1997-2007)
2003 Football Team ('23)

In November of 1930, the University of North Dakota football team met with President Hoover at the White

2023 MEDIA GUIDE



It is no secret that the student-athletes at the University of North Dakota put their blood, sweat, and tears into each and every contest, but what must not go unnoticed are the long hours that are put forth in order to build a foundation for personal and professional success.

In 1987, Kurt Otto became the first student-athlete named to the CoSIDA Academic All-American team. North Dakota football players have earned 15 national postgraduate scholarships, the first awarded to Paul Franzmeier in 1982. In addition, UND has received over 200 academic all-conference nods and five nationally recognized scholar-athlete awards.

At UND, administrators, faculty, and staff provide each student-athlete the means to succeed not only athletically, but academically as well.

1970s

In 1972, **Dale Lian** became the first at UND to be awarded the NCAA Walter Byers Postgraduate Scholarship. A Byers scholar is recognized as an individual who has combined the best elements of mind and body to achieve national distinction for his or her achievements, and who promises to be a future leader in his or her chosen field.

The student-athletes are chosen in recognition of outstanding academic achievement and potential for success in postgraduate study in his or her planned career.

Charlie Bridgeford, Brian Grover, and Marvin Messner were awarded North Dakota's first North Central Conference All-Academic honors in 1974. Over the next 10 years, 18 different players were awarded for their efforts in the classroom and Fred Slone became UND's first three-time NCC Academic All-Conference team selection.

1980s

In 1982, **Paul Franzmeier**, a two-time NCC Academic All-Conference selection, was awarded UND's first NCAA Postgraduate Scholarship. Three years later, three-time academic all-conference pick **Glen Kucera** joined Franzmeier on the prestigious list.

Kurt Otto made UND history in 1987 when he became the first Fighting Sioux to be named to the GTE Academic All-America first team, an award that is now known as the CoSIDA *ESPN The Magazine* Academic All-America team. A two-time academic all-conference selection, Otto also became the third UND football player to be awarded an NCAA Postgraduate Scholarship.

The following year, **Matt Gulseth** added to UND's academic success as he was awarded an NCAA Postgraduate Scholarship and was named to the CoSIDA *ESPN The Magazine* Academic All-America first team. He was joined on the first team by **Chuck Clairmont**, and **Rusty Ekness** received a second team nod. It was the first year that multiple players were named to the All-America list.

Through the decade UND received 33 NCC Academic All-Conference accolades, including 11 repeat selections.

1990s

In 1992, **Tim Gelinske** was a first-team academic All-American, received an NCAA Postgraduate Scholarship and was the school's initial National Football Foundation and College Hall of Fame National Scholar-Athlete. That same year, **Mark Ewen** was awarded UND's first Harry S. Truman Postgraduate Scholarship and was named a first-team academic All-American.

Three years later, **Tim Tibesar** pulled off Gelinske's trifecta and in addition, became the first member of the Fighting Sioux to be named a Burger King Scholar-Athlete.

Chris Schrantz was named the school's second Burger King Scholar-Athlete in 1997 in addition to twice being named to the All-NCC Academic team.

Brant Grimes capped his senior season by being named UND's third Burger King Scholar Athlete. He was also named a 1999 National Football Foundation Scholar Athlete and was chosen to the NCC All-Academic, CoSIDA Academic All-District and CoSIDA Academic All-America teams.

2000

Four players (**Ryan Goven**, **Dan Hildebrandt**, **Travis O'Neel**, **Jed Perkerewicz** and **Scott Schultz**) were named to the NCC Academic All-Conference team. With the addition of those four, UND had already received 94 academic all-conference nods.

2001

Following an NCAA Division II national championship, the Fighting Sioux landed a UND record 12 student-athletes on the NCC Academic All-Conference list, including **Mac Schneider** who was named to the CoSIDA Academic All-American first team and was UND's second recipient of the Harry S. Truman Postgraduate Scholarship.

2002

Schneider continued on the path to academic success as he was named to the academic All-America first team and won the prestigious NCAA Walter Byers Postgraduate Scholarship. Teammate **Kelby Klosterman** became UND's fourth NFF and College Hall of Fame National Scholar-Athlete.

2003

Klosterman, a standout quarterback for the Sioux, earned the NCAA Postgraduate Scholarship. Klosterman, an exercise science and physical education major, was an Academic All-NCC selection as a junior and senior. In addition to Klosterman's honors, wide receiver **Jesse Ahlers** was named to the CoSIDA Academic All-America second team.

2004

Digger Anderson, Danny Gagner, Jeff Glas, Ryan Manke, Troy Newhouse, Jake Nordick and David Wisthoff were named academic all-conference and offensive lineman Matt Buisker received a summer research fellowship from the NASA North Dakota Space Grant Consortium.

2005

Seniors **Digger Anderson**, **Danny Gagner** and **Jeff Glas** were named to the CoSIDA *ESPN The Magazine* Academic All-America football team. Glas earned first team honors while Anderson and Gagner were named to the second team. UND was one of three teams to have as many as three student-athletes named to the team.

UND placed a region-high five student-athletes on the 2005 ESPN the Magazine Academic All-District VII College Division team, including first teamers Anderson, Gagner and Glas. Junior fullback **Trent Christensen** and junior defensive back **Michael Greenwood** earned second team honors. UND also placed a league-high nine student-athletes on the Academic All-NCC squad and a league-high 25 student-athletes on the NCC Commissioner's

Gagner was also among the seven men's student-athletes named Honor Athletes for the 2005-06 academic year by the NCC. Each conference school selected its top student-athlete on the basis of academic performance, athletic ability and performance and leadership in campus and community activities.

Additionally, freshman receiver **Brady Trenbeath** was named the 2006 recipient of the University of North Dakota's prestigious Thomas J. Clifford Freshman Award as the student who, during his freshman year, best exemplifies the highest academic standards and demonstrates leadership through participation in university and extra-curricular activities and/or community service.

2006

Senior defensive back **Michael Greenwood**, a biology major, was named the NCC Male Scholar-Athlete of the Year and was named to the CoSIDA *ESPN the Magazine* Academic All-America first team, where he was joined by teammate **Weston Dressler**. UND was the only team in Division II with two student-athletes named to the first team.

The Sioux also placed an impressive 29 student-athletes on the 2006 NCC Commissioner's Academic Honor Roll and had five representatives on the Academic All-NCC team.



2007

UND placed a nation's-best three players – senior **Weston Dressler** and juniors **Mitch Braegelmann** and **Rory Manke** – on the *CoSIDA ESPN the Magazine* Academic All-America first team. Dressler and Braegelmann earned first team honors. Dressler was also named a national semifinalist for the prestigious Draddy Trophy, the highest academic honor in NCAA football.

 $Additionally, UND \ led \ the \ NCC \ in \ academic \ all-conference \ selections \ (eight) \ and \ NCC \ Commissioner's \ Academic \ Honor \ Roll \ selections \ (22).$

2008

A UND-record four student-athletes were named to the 2008 CoSIDA ESPN The Magazine Academic All-America football team. Seniors Mitch Braegelmann and Rory Manke, both repeat selections, were named to the first team while senior Brady Trenbeath and junior Andrew Miller were named to the second team.

In addition, Braeglemann was named one of five Laureates by Tau Beta Pi, the national engineering honor society and, along with fellow senior **Danny Freund**, was named to the 2008 Football Championship Subdivision (FCS) Academic All-Star Team.

Manke was one of 29 recipients of the 2008-09 NCAA Men's Fall Sport Postgraduate Scholarship.

A league-high 16 players received Great West Conference fall all-academic honors and seven seniors gained membership into the 2009 National Football Foundation (NFF) and College Hall of Fame Hampshire Honor Society.

2009

Seniors **Brandon Hellevang** and **Andrew Miller** were named to the Football Championship Subdivision Athletics Directors Association Academic (FCS ADA) All-Star team. Miller went on to receive one of two FCS ADA postgraduate scholarships and was also awarded the NCAA Postgraduate Scholarship. Miller's accomplishments were also recognized by the atheltics department staff and coaches as he was named UND's 2009-10 Male Scholar-Athlete of the Year. Hellevang was also named UND's 15th CoSIDA *ESPN The Magazine* Academic All-American first team member. Fellow senior **Nick Nolte** earned second team honors.

Hellevang, Miller, and Nolte were joined on the CoSIDA ESPN The Magazine Academic All-District first team by junior **Ty Boyle**. Seniors **Marcus Tibesar** and **Link Gottbeheat** were second team selections. Boyle also earned membership into UND's chapter of Phi Beta Kappa, one of the nation's oldest and most widely known academic honor societies. To close out the year, 12 players were named to the Great West Conference Fall All-Academic team and eight players were named to the National Football Foundation (NFF) and College Hall of Fame Hampshire Honor Society.

2010

Boyle continued his success in the classroom during his final season at UND, earning a spot on the FCS ADA Academic All-Star Team as well as election into the NFF and College Hall of Fame Hampshire Honor Society. He was joined in the latter by teammates **Ryan Dressler**, **Curtis Dublanko**, **Paul German** and **Ryan Kasowski**.

Boyle, Dublanko and German also earned All-Great West academic honors and were joined in that distinction with seven other teammates.

2011

Junior **Emmett Lynch** collected *CoSIDA Capital One* Academic All-District honors and senior **Catlin Solum** earned a spot on the NFF and College Hall of Fame Hampshire Honor Society. Solum and Lynch were also two of 11 football players to earn GWC All-Academic honors.

2012

Senior **Brett Cameron** earned an NCAA Postgraduate Scholarship for his excellence both on the field and in the classroom. Cameron was also one of four UND players to earn a spot on the NFF and College Hall of Fame Hampshire Honor Society, joining **Ross Brenneman, Emmett Lynch** and **Seth Wisthoff.** That quartet was also among the 14 UND players named to the Big Sky All-Academic team in the program's first season in the league.

2013

For the second straight year, North Dakota had four representatives named to the NFF and College Hall of Fame Hampshire Honor Society. That quartet was made up of offensive lineman **Jake Hoerchner**, running back **Jake Miller**, placekicker **Zeb Miller** and linebacker **Brian Otto**. Hoerchner, Otto and Zeb Miller were also among eight players named to the All-Big Sky Academic Team.

2014

The football team broke a Division I program record by having 16 players named to the All-Big Sky Academic Team. Seniors **Baylee Carr** and **Ben Henson** were among those honored and both were also named to the NFF and College Hall of Fame Hampshire Honor Society.

2015

For the second-straight year, the football program broke a DI record by having 18 players named to the All-Big Sky Academic team. Senior **Will Ratelle** also landed on the NFF and College Hall of Fame Hampshire Honor Society and FCS ADA Academic All-Star Team. Ratelle was joined in the society by teammates **William James** and **Kyle Woodsmall.** Junior **Brian Labat** was also named to the FCS ADA Academic All-Star Team.

2016

Head coach **Bubba Schweigert's** team won a Big Sky Championship on the field in 2016, but his squad also continued its success in the classroom. For the third-straight year, the football program broke a DI record by having 19 players named to the All-Big Sky Academic Team. Senior **Brian Labat** collected CoSIDA All-District 6 Team honors and was one of four senior named to the NFF and College Hall of Fame Hampshire Honor Society. He was joined by **Dylan Bakker, Luke Mathewson and Joe Mollberg.**

2017

Despite a tough season on the field, **Bubba Schweigert's** team was honored off the field with 18 players on the All-Big Sky Academic Team, just one shy of the mark in 2016. UND placed seven on the NFF and College Football Hall of Fame Hampshire Honor Society.

2018

Entering its first of two seasons playing as an FCS Independent, North Dakota saw one player earn NFF and College Football Hall of Fame Hampshire Honor Society selection, **Tanner Palmborg.**

2019

Once again not eligible for all-conference awards, UND placed three student-athletes on the NFF and College Football Hall of Fame Hampshire Honor Society. **Noah Wanzek, Nate Ketteringham** and **Donnell Rodgers** made it 11 straight years with a representive from North Dakota on the team.

2020

UND moved to the Missouri Valley Football Conference and immediately made an impact on the field and in the classroom. The Fighting Hawks placed six on the MVFC All-Academic Team in 2020 while also earning the MVFC All-Academic Award for the highest GPA in the league with a record 3.383 GPA. Jake Rastas was UND's lone honoree on the NFF and College Football Hall of Fame Hampshire Honor Society, with many seniors choosing to return for an extra year of eligibility due to COVID-19.

2021

North Dakota placed eight student-athletes on the MVFC All-Academic team in 2021 while earning the MVFC All-Academic Award for the highest GPA in the conference with a 3.222 GPA. It was the second straight year the Fighting Hawks took home the team academic award. Four Hawks were named to the MVFC President's Council Academic Excellence Team, while **Brock Boltmann, Jordan Canady, Babak Ghadaksaz, Evan Holm** and **Matt Waletzko** all earned NFF and College Football Hall of Fame Hampshire Honor Society recognition.

2022

The Fighting Hawks led the league with 10 student-athletes on the MVFC All-Academic Team. UND also won the MVFC All-Academic Award for the third straight season with the highest team GPA in the conference with a mark of 3.459, which was good for the best GPA in the history of the award. Seven Hawks gained spots on the MVFC President's Council Academic Excellence Team. Twelve Fighting Hawks also earned NFF and College Football Hall of Fame Hampshire Honor Society honors.



COSIDA ACADEMIC ALL-AMERICANS

Kurt Otto, QB (1st Team) 1987 1988 Matt Gulseth, DB (1st Team) Chuck Clairmont, OL (1st Team) Rusty Ekness, TE (2nd Team) Mark Ewen, LB (1st Team) 1992 Tim Gelinske, WR (1st Team) Tim Tibesar, LB (1st Team) 1996 Marcus McKenzie, OL (2nd Team) 1999 Brant Grimes, DB (2nd Team) Mac Schneider, OL (2nd Team) 2001 2002 Mac Schneider, OL (1st Team) Jesse Ahlers, WR (2nd Team) 2003 Jeff Glas, K (1st Team) 2005 Digger Anderson, LB (2nd Team) Danny Gagner, DB (2nd Team) Weston Dressler, WR (1st Team) 2006 Michael Greenwood, DB (1st Team) 2007 Mitch Braegelmann, OL (1st Team) Weston Dressler, WR (1st Team) Rory Manke, DB (2nd Team) 2008 Mitch Braegelmann, OL (1st Team) Rory Manke, S (1st Team) Andrew Miller, ILB (2nd Team) Brady Trenbeath, WR (2nd Team) 2009 Brandon Hellevang, K (1st Team) Nick Nolte, DE (2nd Team)

NCAA POSTGRADUATE SCHOLARSHIPS

1981 Paul Franzmeier, LB Glen Kucera, TE 1984 1987 Kurt Otto, QB Matt Gulseth, DB 1988 1992 Tim Gelinske, WR Tim Tibesar, LB 1996 1996 Tom Langer, RB Kelby Klosterman, QB 2003 2007 Michael Greenwood, DB Rory Manke, S 2008 2009 Andrew Miller, LB Brett Cameron, P 2012 Tyron Vrede, LB 2021

WOODY HAYES NATIONAL SCHOLAR-ATHLETE AWARD

1992 Tim Gelinske

HARRY S. TRUMAN POSTGRADUATE SCHOLARSHIP AWARD

1992 Mark Ewen2001 Mac Schneider

NCAA WALTER BYERS POSTGRADUATE SCHOLARSHIP

1979 Dale Lian2002 Mac Schneider

NCC

MALE SCHOLAR ATHLETE OF THE YEAR
1992-93 Tim Gelinske
1995-96 Tim Tibesar
2002-03 Kelby Klosterman

Michael Greenwood

GREAT WEST MALE SCHOLAR ATHLETE OF THE YEAR

2010 Brandon Hellevang, PK

GREAT WEST STUDENT-ATHLETE ADVISORY COMMITTEE SPORTSMANSHIP AWARD

2011 Nick Long, TE

2006-07

MISSOURI VALLEY FOOTBALL CONFERENCE PRESIDENT'S COUNCIL ACADEMIC EXCELLENCE AWARD

Mikey Griebel, WR
Adam Stage, K
2021 Tyler Burian, WR
Kadon Kauppinen, DB
Josh Navratil, LB
Matt Waletzko, OL
2022 Ben Christian, OL
Steven Keech, DL
Creighton Mitchell, RB
Cade Peterson, P
Tommy Schuster, QB
Caden White, LB
Adam Zavalney, TE

2020 Graham DeVore, DE

AFCA ALL-STATE GOOD WORKS TEAM

2011 Justin Bellotti, DB2015 Dayo Idowu, LB

FCS ADA POSTGRADUATE SCHOLARSHIP

2009 Andrew Miller, LB

FCS ADA ACADEMIC ALL-STAR TEAM

2008 Mitch Braegelmann, OL Danny Freund, QB
 2009 Brandon Hellevang, K/P Andrew Miller, LB
 2010 Ty Boyle, DL
 2015 Brian Labat, LB
 Will Ratelle, LB

NATIONAL FOOTBALL FOUNDATION AND COLLEGE HALL OF FAME NATIONAL SCHOLAR-ATHLETE

1992 Tim Gelinske 1996 Tim Tibesar 1999 Brant Grimes 2002 Kelby Klosterman

NATIONAL FOOTBALL FOUNDATION AND COLLEGE HALL OF FAME HAMPSHIRE HONOR SOCIETY

2008 Mitch Braegelmann, OL Danny Freund, QB Rory Manke, S Erik Moe, OL Drake Otto, CB Brady Trenbeath, WR Brian Troen, OL Link Gottbeheat, DL 2009 Tyson Heiser, DB Brandon Hellevang, K/P Clayton Leith, LB Andrew Miller, LB Nick Nolte, DL Jeff Tescher, LB

Marcus Tibesar, FB
2010 Ty Boyle, DL
Ryan Dressler, WR
Curtis Dublanko, LB
Paul German, LB
Ryan Kasowski, LB

2011 Catlin Solum, FB
2012 Ross Brenneman, DL
Brett Cameron, P
Emmett Lynch, OL
Seth Wisthoff, TE
2013 Jake Hoerchner, OL
Jake Miller, RB
Zeb Miller, PK

Brian Otto, LB 2014 Baylee Carr, DB Ben Henson, OL

2015 William James, DB
 Will Ratelle, LB
 Kyle Woodsmall, DL
 2016 Dylan Bakker, LB

Brian Labat, LB
Luke Mathewson, TE
Joe Mollberg, TE
2017 Stetson Carr, WR
Mathew Cox, OL
Jake Disterhaupt, LB
Austin Dussold, P
Chuck Flowers, DB
Jacob Holmen, LS

Reid Taubenheim, PK 2018 Tanner Palmborg, LB 2019 Nate Ketteringham, QB Donnell Rodgers, LB Noah Wanzek, WR

2020 Jake Rastas, LB 2021 Brock Boltmann, WR Jordan Canady, DB Babak Ghadaksaz, OL Evan Holm, DB Matt Waletzko, OL

2022 Ben Christian, OL
Tyler Hoosman, RB
Kadon Kauppinen, DB
Garett Maag, WR
Josh Navratil, LB
Bartholomew Ogbu, DL
Cade Peterson, P
Tommy Schuster, QB
Trae Steckler, TE
Brady Stevens, K
Caden White, LB

Adam Zavalney, TE





ACADEMIC ALL-CONFERENCE 1974 Charlie Bridgeford, DL Brian Grover, RB Marvin Messner, DL 1975 Brian Grover, RB Bryan Klipfel, OL Fred Slone, DB 1976 Dale Lian, DL Lowell Schweigert, QB Fred Slone, DB Steve Smit, DB 1977 Paul Davis, OL Brad Gador, DB Tom Gallogly, DB Fred Slone, DB Pat Wacker, WR Paul Franzmeier, DL Jim Gibson, RB Mike Johnson, LB Doug Moen, OL Gary Pietroszewski, RB Todd Thomas, OL Andy Dahlen, LB 1980 Paul Franzmeier, DL Doug Moen, OL Todd Thomas, OL Paul Franzmeier, DL 1981 John McGurran, OL Glen Kucera, WR 1982 John McGurran, OL 1983 Jim Hatterman, OL Glen Kucera, WR Tony Mazzu, RB Tim Tinius, DL Mark Turgeon, DL 1984 Dale Greenlees, LB Doug Johnson, DB Glen Kucera, WR Jim Hatterman, OL Paul Holmquist, DL John Ulmer, DL 1985 Dale Greenlees, LB Paul Holmquist, DL Doug Johnson, DB Kurt Otto, QB Scott Robson, OL Lee Topic, DL 1986 Rusty Ekness, WR Chuck Clairmont, OL 1987 Tom DeMars, RB Rusty Ekness, WR Kurt Otto, QB Chuck Clairmont, OL 1988 Rusty Ekness, WR 1989 Lee Labine, DB 1990 Rod Borowicz, DL Mark Ewen, LB Tim Gelinske, WR

Bill Riviere, C Cory Solberg, K Mark Ewen, LB Tim Gelinske, WR 1991 Bill Riviere, C 1992 Brent Denoma, OL Mark Ewen, LB Tim Gelinske, WR Pat Murtha, LB 1993 Darcey Dahlem, K Brian Hamlin, LB Aaron Schramm, OL

Erik Swenson, OL Tim Tibesar, LB 1994 Tim Tibesar, LB 1995 Tim Tibesar, LB 1996 Vyrn Muir, DB Tim Prinsen, OL Chris Schrantz, DB Tim Tibesar, LB Brant Grimes, DB 1997 Kevin Klancher, QB

Marcus McKenzie, OL

Chris Schrantz, DB 1998 Wes Atkinson, LB Brant Grimes, DB Greg Lotysz, OL Marcus McKenzie, OL 1999 Wes Atkinson, LB Brant Grimes, DB Glen Matthews, DL

Tony Stein, QB 2000 Ryan Goven, LB Dan Hildebrandt, P Travis O'Neel, LB Jed Perkerewicz, RB Scott Schultz, DL 2001 Mike Bryant, OL Dave Butler, OL Adam Dehnicke, LB Eric Halverson, DL Kelby Klosterman, QB Josh Kotelnicki, LB Travis O'Neel, LB Mike O'Neil, DB

Mac Schneider, OL Dustin Thornburg, DB Jesse Ahlers, WR Eric Halverson, DL 2002 Tom Irvin, LB Kelby Klosterman, QB Mac Schneider, OL Dustin Thorburg, DL 2003 Jesse Ahlers, WR

Jed Perkerewicz, RB

Luke Schleusner, WR

Digger Anderson, LB Ryan Grant, OL Jeff Momerak, DL Digger Anderson, LB 2004 Danny Gagner, DB Jeff Glas, K Ryan Manke, DB Troy Newhouse, DL Jaké Nordick, LB David Wisthoff, FB

2005 Digger Anderson, LB Chris Belmore, QB Matt Buisker, OL Tyler Dahlen, LB Weston Dressler, WR Danny Gagner, DB Jeff Gĺas, K Will Kusler, OL Tyler Storhaug, OL 2006 Mitch Braegelmann, OL

Michael Greenwood, DB Reed Manke, QB 2007 Donovan Alexander, DB Mitch Braegelmann, OL Weston Dressler, WR Danny Freund, QB Rory Manke, DB Andrew Miller, LB Jeff Tescher, LB

Trent Christensen, FB

Weston Dressler, WR

* Through the 2007 season, North Dakota was a member of the North Central Conference. Prior to the 2008 season, UND transitioned to the Division I level and joined the Great West Conference. After four seasons in the GWC, the Fighting Hawks joined the Big Sky Conference from 2012-2017 before playing as an FCS Independent in 2018-19. ÚNĎ joined the Missouri Valley Football Conference in 2020.

Brady Trenbeath, WR



2008 Ty Boyle, DL Mitch Braegelmann, OL Curtis Dublanko, FB Danny Freund, QB Paul German, ILB Tyson Giles, OLB Link Gottbeheat, DL Brandon Hellevang, K/P Rory Manke, S Andrew Miller, ILB Erik Moe, OL Drake Otto, CB Jeff Tescher, OLB Marcus Tibesar, FB Brady Trenbeath, WR Brian Troen, OL Ty Boyle, DL Curtis Dublanko, LB 2009

Paul German, LB Link Gottbeheat, DL Tyson Heiser, DB Brandon Hellevang, P/K Clayton Leith, LB Andrew Miller, LB Nick Nolte, DL Catlin Solum, RB Jeff Tescher, LB Marcus Tibesar, RB 2010 Spencer Bickel, RB Ty Boyle, DL Ross Brenneman, DL Brett Cameron, P Curtis Dublanko, LB Paul German, LB

Emmett Lynch, OL

Catlin Solum, RB

Seth Wisthoff, TE

2011

Ethan Magstadt, RB

Spencer Bickel, RB Ross Brenneman, DL Brett Cameron, P Spencer Cummings, DL Taylor Grant, TE Emmett Lynch, OL Ethan Magstadt, FB Jake Miller, RB Brian Otto, LB Catlin Solum, FB Seth Wisthoff, TE



2012 Ross Brenneman, DL Brett Cameron, F Baylee Carr, DB Spencer Cummings, DL Taylor Grant, LS Jon Heimler, WR Jake Hoerchner, OL Emmett Lynch, OL Ethan Magstadt, OL Jake Miller, RB Brian Otto, LB Will Ratelle, LB Seth Wisthoff, TE Casey Young, WR

2013 Baylee Carr, DB Devin Coyle, DB Jake Hoerchner, OL William James, DB Luke Mathewson, TE Zeb Miller, PK Joe Mollberg, QB Brian Otto, LB Connor Bolduc, P Baylee Carr, DB 2014 Alec Carrothers, DL Mat Cox, OL Brandon Dranka, DL Ben Henson, OL Jacob Holmen, LS William James, DB Brian Labat, LB Luke Mathewson, TE Joe Mollberg, QB Kyle Norberg, RB Connor O'Brien, LB Dillon Olson, DB Brandon Walker, WR Kyle Woodsmall, DL Dylan Bakker, LB 2015 Alec Carrothers, DL Mat Cox, OL Luke Fielder, TE Jacob Francis, TE

Jacob Holmen, LS

William James, DB

Luke Mathewson, TE

Kyle Norberg, RB Connor O'Brien, LB

Dillon Olson, DB

Brian Labat, LB

Tanner Palmborg, DB Will Ratelle, LB Luke Stanley, WR Keaton Studsrud, QB Reid Taubenheim, PK Kyle Woodsmall, DL Dylan Bakker, LB 2016 Stetson Carr, WR Alec Carrothers, DL Jake Disterhaupt, LB Austin Dussold, P Luke Fielder, TE Evan Holm, DB Jacob Holmen, LS Brian Labat, LB Luke Mathewson, TE Joe Mollberg, TE Kyle Norberg, FB Connor O'Brien, LB Tanner Palmborg, DB Donnell Rodgers, LB Luke Stanley, WR Keaton Studsrud, QB

Reid Taubenheim, PK

Noah Wanzek, WR



2017 Logan Alm, TE Jordan Canady, DB Stetson Carr, WR Mat Cox, OL Jake Disterhaupt, LB Austin Dussold, P Luke Fielder, TE Chuck Flowers, DB Jacob Holmen, LS Noah Mortel, ÓL Oscar Nevermann, LB Tanner Palmborg, LB Hunter Pinke, TE Jake Rastas, LB Andre Steiger, LB Reid Taubenheim, PK Travis Toivonen, WR Noah Wanzek, WR



Tyler Burian, WR Evan Holm, DB 2020 Cade Peterson, P Luke Skokna, RB Matt Waletzko, OL Caden White, LB 2021 Ben Christian, OL Cade Peterson, P Chandon Pierre, DL Tommy Schuster, QB Luke Skokna, RB Matt Waletzko, OL Caden White, LB Adam Zavalney, TE Ethan Ball, DB 2022 Ben Christian, OL Tyler Hoosman, RB Ben McNaboe, DL Craig Orlando, DL Cade Peterson, P Tommy Schuster, QB Brady Stevens, K Caden White, LB Adam Zavalney, TE



THREE-PEAT! Fighting Hawks Repeat as MVFC All-Academic Award Winners



ST. LOUIS, Mo. – For the third year in a row, the University of North Dakota has earned the Missouri Valley Football Conference All-Academic Award, the league offices announced on July 14. North Dakota has won the award each year since joining the conference.

"It is incredibly impressive the pride that our team takes in what they do in the classroom," said Athletic Director Bill Chaves. "We want everyone to play as long as they can here and after UND, but also have an eye on what their life's work will be after football concludes. These types of awards give us an indication that there will be many leaders in all facets of life graduating from this program."

In 2005, the MVFC introduced an All-Academic Award to recognize team academic achievement. This award is based on the average student-athlete grade-point average for the previous academic year. GPA calculations include all student-athletes who compete, practice or receive academic aid during the academic year.


The Fighting Hawks paced the MVFC with a 3.459 grade point average, followed by Indiana State (3.304) and Youngstown State (3.207). UND's grade point average of 3.459 is a new conference record, beating the previous best of 3.383 set by the Hawks in 2020-21. North Dakota has three of the top five team GPA's all-time in the conference.

Top-Five MVFC Team GPA's All-Time

1	North Dakota	3.459 (2022-23)
2	North Dakota	3.383 (2020-21)
3	Southern Illinois	3.310 (2020-21)
4	Indiana State	3.304 (2022-23)
5	North Dakota	3.222 (2021-22)

"It was great to receive the news from the MVFC that UND football has earned the All-Academic Award for the third consecutive year," Coach Bubba Schweigert said. "Our players have put forth great effort to perform at a high academic level and take great pride in all aspects of their responsibilities. The guidance and support from our academic support staff, Kelsey Wattenhofer and Andres Freeman, is second to none!"

The UND football program had 41 Fighting Hawks record a grade point average this past term of 3.5 or higher, with seven recording a perfect 4.0. This spring semester marked the 30th consecutive semester with an overall department GPA of 3.0 or better. The football team had 17 players on the UND President's Honor Roll, while 25 players also represented the squad on the UND Dean's List. Ten North Dakota student-athletes were named to the 2022 MVFC All-Academic Teams.







Football came to UND in 1892 under the leadership of Adolph Bechdolt, professor of English and Education, who had seen the game played at Lafayette. The team played only intra-squad games.

- The first "dedicated" football field was set up in 1899 with the assistance of UND benefactor William Budge. The University Athletic Association secured the plot by paying \$150 in back taxes. Football players supplied their own uniforms. Half purchased green stockings, and the other half bought red ones. Each player wore one red and one green stocking in games.
- Harry C. (Babe) Loomis became the University's first paid coach when he was hired at a salary of \$200 for six weeks in 1899. His football team won all six of its games, outscoring opponents by a total of 179-5.
- The success of the 1899 team on the field was just a hint of things to come. Captain and center Lynn Frazier became the first UND alumnus to be elected governor of North Dakota. Other members included William Nuessle, who became the chief justice of the North Dakota Supreme Court; William Lemke, who became North Dakota's attorney general and then served in Congress; and Victor Wardrope, who was to be the first alumnus appointed a University trustee.
- Football at the turn of the century was a brutal affair. Passing was illegal, so the ball was advanced through the efforts of human "battering rams." To protect the runner, offensive linemen would lock arms and attempt to mow down anyone in the way.
- Following a mediocre football season in 1907, students complained that the official colors of pink and green failed to elicit respect from UND's opponents. Before 1917, there had been some efforts to change the University's colors to black and gold, but influential alumni voiced their opposition. Green and white uniforms were worn in the 1920s. These became the official athletic colors in 1947.

1953 North Dakota football team

- The Flickertail Club was organized in 1924 to raise funds for the construction of new athletic facilities. Enough was raised to begin construction in 1926. At the homecoming celebration on Oct. 8, 1927, a handsome brick stadium seating 8,000 was dedicated in honor of the University's war dead. Before the opening of Memorial Stadium, the largest crowd ever assembled for a North Dakota football game was fewer than 1,500.
- Elmer Hanson, announcer for KFJM, made the first radio broadcast from Memorial Stadium on Oct. 29, 1927, as UND beat the North Dakota Agricultural College 13-0. The first radio broadcasts of UND athletic events were of basketball games from the UND Armory in 1926-27, also by KFJM and Elmer Hanson.
- Lights were installed at Memorial Stadium in 1929, and night games were played there until Oct. 5, 1963. The lights were removed in 1966.
- Glenn "Red" Jarrett was named in 1930 to the New York Herald-Tribune All American team at halfback, the first UND player to be so honored. The three-sport star played at UND from 1928 to 1931 and later served as coach and athletic director.
- Frederick "Fritz" Pollard, who played halfback and was named to Collier's Little All-American First Team in 1938, won a bronze medal in the high hurdles at the 1936 Olympic Games in Berlin, despite a serious leg injury.
- Cyrus Kahl, who lettered in 1928-29, was the first UND player to sign a professional football contract, with the Portsmouth (Ohio) Spartans in 1930 and 1931. Among several UND alumni who played professionally in the 1930s was Irv Kupcinet, who achieved national fame as a columnist and radio personality after playing for the Philadelphia Eagles.

This material was extracted primarily from the chapter, "Athletes," written by the late Lee Bohnet, longtime UND sports information director, for the University's centennial history, A Century on the Northern Plains.



MEMORIAL STADIUM

The 10,000-seat UND Memorial Stadium served as the home for UND football from 1927 to 2000. The stadium boasts a rich and colorful history.

UND posted a 247-88-9 record (.731) in 72 seasons at Memorial Stadium but lost the first and last games it played there. In the first game at the stadium (Oct. 8, 1927), UND lost, 7-0, to Creighton, and in the last game there (Oct. 28, 2000), the Sioux lost, 35-23, to Augustana.

The stadium served as a locker facility and offices for the coaching staff until 2019. Built in 1927 as a memorial to members of the University of North Dakota community who died during World War I, the facility was one of the first examples of the Late Gothic Revival architectural design on campus. "Turrets" at the ends of the grandstands and the solid massing give it the appearance of a fortress.

In 1985, the stadium underwent renovations to install an artificial turf playing surface and an all-weather, eight-lane running track. Renovations of office space have also taken place. A new artificial turf was installed prior to the 1998 season.

The stadium has served as the home for UND athletic events, the North Dakota Boys and Girls State Track Meet and the North Dakota Special Olympics Summer Games. In the summer of 1990 and 1996, Memorial Stadium also played host to the Prairie Rose State Games.

Memorial Stadium was removed in 2021.

MEMORIAL STADIUM RECORDS

Single Game, Individual

Rushing Attempts...... 46, Phillip Moore vs. MSU Mankato, 10-10-98 Passing Yards431, Kurt Otto vs. Texas A&I, 9-13-86 Pass Receiving Yards83, Tracy Martin vs. Northern Colorado, 11-1-86 Total Offensive Yards506, Kurt Otto vs. Texas A&I, 9-13-86 Pass Interceptions......3, Mike Mooney vs. Augustana, 10-15-94; & Tom Tschider vs. SDSU, 11-1-80 Points36, Mike Deutsch vs. Montana, 9-16-72 Longest Field Goal 58 yards, Cory Solberg vs. South Dakota, 9-22-90

Single Game, Team
First Downs
Passing Yards
Total Offense, Both Teams1,168, Texas A&I vs., 9-13-86
Points
Points, Both Teams
Offensive Plays104, vs. Morningside, 11-1-69
Touchdowns Rushing




HOMECOMING SCORES AT MEMORIAL STADIUM (1927-2000)

Year UND Opponent				Vaar	Year UND Opponent			
1916	20	South Dakota	0	1962	30	North Dakota State	7	
1910	6	South Dakota State	13	1962	6	South Dakota State	7	
1917	6	North Dakota State	13 7	1963	20	North Dakota State	13	
	-		-		14		7	
1920	28 21	Hamline	6 0	1965	14	South Dakota State	/ 18	
1921		South Dakota	•	1966		North Dakota State	7	
1922	47	South Dakota	0	1967	9	South Dakota State	•	
1923	6	South Dakota	13	1968	8	North Dakota State	14	
1924	0	South Dakota	6	1969	13	South Dakota State	19	
1925	3	South Dakota	0	1970	3	North Dakota State	20	
1926	0	South Dakota State	7	1971	35	South Dakota State	7	
1927	0	Creighton	7	1972	17	North Dakota State	22	
1928	7	South Dakota State	0	1973	29	South Dakota State	20	
1929	14	North Dakota State	0	1974	31	North Dakota State	20	
1930	0	Oregon	0	1975	35	South Dakota State	14	
1931	14	North Dakota State	0	1976	15	North Dakota State	22	
1932	39	Howard	7	1977	6	South Dakota State	6	
1933	7	North Dakota State	7	1978	24	North Dakota State	21	
1934	6	South Dakota State	0	1979	23	South Dakota	22	
1935	20	North Dakota State	20	1980	38	North Dakota State	20	
1936	13	St. Louis	6	1981	27	South Dakota	0	
1937	28	North Dakota State	0	1982	30	Nebraska-Omaha	8	
1938	7	Montana	0	1983	23	MSU Mankato	9	
1939	18	North Dakota State	0	1984	24	St. Cloud State	13	
1940	15	St. Mary's	7	1985	41	Augustana	18	
1941	20	North Dakota State	6	1986	10	MSU Mankato	43	
1942	19	South Dakota State	8	1987	16	St. Cloud State	13	
1945	16	North Dakota State	12	1988	52	Northern Colorado	40	
1946	0	North Dakota State	31	1989	18	St. Cloud State	31	
1947	14	Bradley	39	1990	15	Northern Colorado	17	
1948	13	South Dakota	7	1991	21	St. Cloud State	17	
1949	19	South Dakota State	0	1992	16	MSU Mankato	7	
1950	28	South Dakota	7	1993	14	Northern Colorado	10	
1951	12	South Dakota State	21	1994	21	Augustana	7	
1952	13	North Dakota State	14	1995	27	MSU Mankato	21	
1953	21	Morningside	20	1996	7	Nebraska-Omaha	26	
1954	27	South Dakota	21	1997	35	Nebraska-Omaha	24	
1955	6	Morningside	7	1998	27	MSU Mankato	17	
1956	14	North Dakota State	7	1999	24	Northern Colorado	16	
1957	21	South Dakota State	53	2000	54	Morningside	6	
1958	36	North Dakota State	0			J		
1959	0	South Dakota State	6	Reco	rd: 5	4-24-4		
			_					

1960 16 North Dakota State 1961 14 South Dakota State



UNIVERSITY OF NORTH DAKOTA TRADITIONS



STAND UP AND CHEER

Stand up and cheer
Stand up and cheer for North Dakota
Pledge your loyalty
For she's your Alma Mater true.

Our team is fighting

And we will help them see them thru

We've got the team

We've got the steam

So North Dakota here's to you

UND FIGHT SONG

UND, now all will see
We're thousands of strong and loyal souls
We know you'll win every game you're in
No matter how distant the goals

As we go, we'll show each foe that
We're the toughest team between the poles
We're rough and tough it's true
But we're sportsmen through and through
We're the Green and White from North Dakota U

UND ALMA MATER

Hail to thee, O Alma Mater!
Hail to thee with heart and tongue!
Pride we feel and love yet greater
While we raise our grateful song.

Home of lofty thought and learning
Beacon o'er our western land.
Shrine whence still the ever burning torch
Is passed from hand to hand.

IT'S FOR YOU, NORTH DAKOTA U

It's for you North Dakota U

That we sing, your sons and daughters true;

Cheering our comrades to Victory

Renewing allegiance to UND

Your honor we uphold in every contest,
As your children aye shall do;
And whenever you hear the cry of Odz! Odz! Dzi!
It's for you, North Dakota U. It's for U.





SITTING BULL TROPHY

From 1953 to 1999, UND and the University of South Dakota competed for the Sitting Bull trophy, a carved oaken bust of the famous Sioux Indian leader, awarded after a mild dispute between the states following removal of some of the late leader's remains from a grave near Fort Yates, N.D.


The trophy was first awarded by Sodak Sports, a defunct-sports weekly. UND won the trophy 28 times, compared to just 15 for USD.

NICKEL TROPHY

The Nickel Trophy, 250 times larger than a regular five-cent piece and weighing 75 pounds, was inaugurated in 1938 and was presented each fall to the winner of the North Dakota-North Dakota State football contest during the Division II series that ran through the 2003 season.

Two inches thick and 22 inches in diameter, it is an exact replica of the once-minted U.S. coin. It has been the object of many intercampus raids, recoveries and more thefts. The late Robert Kunkel, a UND alumnus and Chicago advertising executive, was the originator of the trophy. Blue Key, an honorary service fraternity on each campus, awarded the Nickel Trophy to the winning team.

UND owned a 35-30 record in the battle for the aluminum alloy "slug". In one stretch, the Green and White won it 12 straight times. In the all-time series against North Dakota State, UND leads 62-46-3. The Sioux won the last matchup involving the trophy in 2003, winning 28-21 in overtime at the Alerus Center.





In 2001, North Dakota defeated North Dakota State 19-7 to take back the Nickel Trophy.





POTATO BOWL USA

The Potato Bowl USA is a week-long festival teaming the University of North Dakota and the Red River Valley potato growing industry. It features a Hugo's Potato Bowl Pete Hidden Medallion Contest, a Hugo's 8K run, golf tournament, the world's largest french fry feed, pep rally, service club breakfast, parade, and tailgating party football game featuring the University of North Dakota. The week's activities are arranged by the Potato Bowl Committee, a group of Greater Grand Forks volunteers.

The Potato Bowl USA was created in 1965 by then UND Athletic Director Leonard R. "Len" Marti, head football Coach Marv "Whitey" Helling, assistant football coach Jerry Olson and sports information director Lee Bohnet. The first Potato Bowl USA was played in 1966, when North Dakota shut out Idaho State 41-0 in a battle for pride among potato growing regions.

North Dakota is 44-12 in Potato Bowl USA history.



YEAR-BY-YEAR POTATO BOWL SCORES

YEAR	OPPONENTSUNDOPP	YEAR	OPPONENTS	.UND OPP
1966	Idaho State 41 0	1995	Northern Colorado	3413
1967	Montana19	1996	Moorhead State	38 7
1968	Northern Iowa	1997	South Dakota State	28 7
1969	Montana	1998	Moorhead State	34 0
1970	Mankato State	1999	Northern Michigan	29 0
1971	Montana1427	2000	Minnesota-Crookston	49 3
1972	South Dakota	2001	Minnesota-Crookston	57 6
1973	Montana3110	2002	Central Washington	743
1974	Montana State	2003	Minnesota-Crookston	59 0
1975	Augustana3634	2004	Central Washington	34 0
1976	Montana State	2005	Western Washington	47 7
1977	St. Cloud State	2006	Winona State	
1978	Montana State	2007	Central Washington	3528
1979	Cal State-Sacramento	2008	Wisconsin-LaCrosse	
1980	Montana State	2009	Stony Brook	3421
1981	Portland State	2010	Northeastern State	. 5514
1982	Puget Sound	2011	Black Hills State	5319
1983	Montana State	2012	Portland State	. 4537
1984	Augustana	2013	South Dakota State	2835
1985	South Dakota	2014	Robert Morris	1613
1986	Texas A&M Kingsville	2015	Drake	2118
1987	Augustana	2016	South Dakota	47 44 (2ot)
1988	Morningside	2017	Missouri State	34 0
1989	South Dakota State 13 2	2018	Idaho State	2125
1990	South Dakota	2019	Sam Houston State	. 2723
1991	South Dakota State	2020	N/A (COVID-19)	
1992	South Dakota	2021	Drake	38 0
1993	Morningside	2022	Northern iowa	2927
1994	St. Cloud State			



For nearly three-quarters of a century, North Dakota football has developed numerous student-athletes who have gone on to enjoy distinguished careers in the professional ranks. As of July 2023, seven former UND standouts were playing professional football. Former UND running back Brady Oliveira is playing in his fourth season with the Winnipeg Blue Bombers, while teammate Evan Holm is in his first full season as a starter. UND defensive end Mason Bennett is entering his third season with the Hamilton Tiger-Cats and Tyron Vrede has carved out a role and is entering his third season with the

Ottawa REDBLACKS.







Photo provided by the Hamilton Tiger-Cats

Recent North Dakota offensive lineman Matt Waletzko will be entering his second season in the National Football League after being drafted by the Dallas Cowboys in the fifth round of the 2022 NFL Draft. This past April, Tyler Hoosman signed with the Los Angeles Chargers as a priority free agent at the conclusion of the 2023 NFL Draft, while recent wide receiver Garett Maag signed with the Minnesota Vikings as an undrafted free agent in June.







Photo provided by the Los Angeles Chargers

Photo provided by the Dallas Cowboys



THE CHAMPIONS


Former Fighting Sioux kickers Steve Myhra (pictured below) and Errol Mann won National Football League championships during their distinguished careers. Myhra won the NFL championship with the Baltimore Colts in 1958 and 1959, while Mann was a member of the 1977 Oakland Raiders team that captured Super Bowl XI.

UND IN THE SUPER BOWL

Player	Year	Opponent	Result			
Dave Osborn, Minnesota	1970 (IV)	Kansas City	L, 23-7			
	1974 (VIII)	Miami	L, 24-7			
	1975 (IX)	Pittsburgh	L, 16-6			
Errol Mann, Oakland	1977 (XI)	Minnesota	W, 32-14			
Jim LeClair, Cincinnati	1982 (XVI)	San Francisco	L, 26-21			
Monte Smith, Denver	1990 (XXIV)	San Francisco	L, 55-10			

UND'S GREY CUP CHAMPIONS (CFL)

OND 3 GRET COP CHAMPIONS (CFL)						
Player	Year	Opponent	Result			
Dave Fennell, Edmonton	1978	Montreal	W, 20-13			
Dave Fennell, Edmonton	1979	Montreal	W, 17-9			
Dave Fennell, Edmonton	1980	Hamilton	W, 48-10			
Dave Fennell, Edmonton	1981	Ottawa	W, 26-23			
Dave Fennell, Edmonton	1982	Toronto	W, 26-13			
Stan Mikawos, Winnipeg	1984	Hamilton	W, 47-17			
John Ulmer, British Columbia	1985	Hamilton	W, 37-24			
Milson Jones, Edmonton	1987	Toronto	W, 38-36			
Stan Mikawos, Winnipeg	1988	British Columbia	W, 22, 21			
Milson Jones, Saskatchewan	1989	Hamilton	W, 43-40			
Stan Mikawos, Winnipeg	1990	Edmonton	W, 50-11			
Tim Prinsen, Hamilton	1999	Calgary	W, 32-21			
Tim Prinsen, Edmonton	2003	Montreal	W, 34-22			
Scott Schultz, Saskatchewan	2007	Winnipeg	W, 23-19			
Brady Oliveira, Winnipeg	2019	Hamilton	W, 33-12			
Brady Oliveira, Winnipeg	2021	Hamilton	W, 33-25			
Coach						
Tim Tibesar (LBs), Montreal	2009	Saskatchewan	W, 28-27			
Tim Tibesar (DC), Montreal	2010	Saskatchewan	W, 21-18			



Steve Myhra's game-tying field goal for Baltimore in the 1958 NFL championship game landed him on the cover of Life Magazine.

Donovan Alexander (2004-07)

Winnipeg Blue Bombers, 2014 Edmonton Eskimos, 2011-13 Saskatchewan Roughriders, 2009-2010 Montreal Alouettes, 2008

 Drafted by Montreal in the 3rd round (23rd overall) of the 2006 CFL Draft

Pat Beaty (1985-88)

Minnesota Vikings, 1989

Mason Bennett (2015-20)

Hamilton Tigercats, 2020-present

 Drafted by Hamilton in the 1st round (8th overall) of the 2020 CFL Draft

Roger Bonk (1964-66)

Winnipeg Blue Bombers, 1967-68

Ray Bostrom (1942, 1947)

Baltimore Colts, 1948

John Bowenkamp (2001-04)

Minnesota Vikings, 2005

Ty Boyle (2011)

Pittsburgh Steelers, 2011

Jason Childs (1988-91)

San Francisco 49ers, 1993 Seattle Seahawks, 1993 Buffalo Bills, 1992

Corey Colehour (1964-66)

Edmonton Eskimos, 1968-70 Atlanta Falcons, 1967-68

Jeff Compton (1978-81)

Winnipeg Blue Bombers, 1982

Mike Connor (1967, 1969)

Buffalo Bills, 1972 Denver Broncos, 1971

John Conrad (1965-67)

San Francisco 49ers, 1968

Burt Cummings (1986, 1988)

Winnipeg Blue Bombers, 1989-91

Darcey Dahlem (1991-93)

Toronto Argonauts, 1996 Saskatchewan Roughriders, 1994

Bill Deutsch (1973-76)

Baltimore Colts, 1977

Mike Deutsch (1970-72)

Chicago Bears, 1977

Weston Dressler (2004-07)

Saskatchewan Roughriders, 2008-15
• 2008 CFL Most Oustanding Rookie Kansas City Chiefs, 2014
Winnipeg Blue Bombers, 2016-2018

Curtis DuBlanko (2007-10)

Edmonton Eskimos, 2014 Montreal Allouettes, 2011-13

 Drafted by Montreal in the 2nd round (15th overall) of the 2010 CFL Draft

Dwayne Ell (1993-96)

Winnipeg Blue Bombers, 1998 Saskatchewan Roughriders, 1997

Grant Everett (1997-99)

Winnipeg Blue Bombers, 2000

Fred (Nip) Felber (1929-31)

Philadelphia Eagles, 1933-34

Dave Fennell (1971-73)

Edmonton Eskimos, 1974-82

- Inducted into the CFL Hall of Fame in 1990
- Five-time CFL all-star
- Named CFL's Most Outstanding Defensive Player in 1978
- Named CFL's Most Outstanding Canadian in 1979
- Member of six Grey Cup championship teams

Gary Fredrickson (1969-70)

Winnipeg Blue Bombers, 1972 Dallas Cowboys, 1971

Martin Gainor (1934-36)

Winnipeg Blue Bombers, 1937-39

Frank Gelling (1968-70)

Saskatchewan Roughriders, 1970

Wayne Giesbrecht (1969-70)

Winnipeg Blue Bombers, 1971 Saskatchewan Roughriders, 1970

Kenny Golladay (2012-13)

Detroit Lions, 2017-2020

 Led the NFL in receiving touchdowns in 2019

New York Giants, 2021-2022

Ryan Goven (1997-2000)

Jacksonville Jaguars, 2001

Ron Green (1963-65)

Minnesota Vikings, 1969 Cleveland Browns, 1967-68 Minnesota Vikings, 1966

Brian Grover (1973-75)

Pittsburgh Steelers, 1976

Don Gulseth (1962-64)

Denver Broncos, 1965 Chicago Bears, 1964

Jay Gustafson (1971-73)

British Columbia Lions, 1974

Ron Gustafson (1971-74)

Los Angeles Rams, 1977 Atlanta Falcons, 1976 New Orleans Saints, 1975

Greg Hardin (2009-13)

Denver Broncos, 2014 Saskatchewan Roughriders, 2014

Scott Hewitt (1972-74)

Dallas Cowboys, 1975

Bob Helman (1970-72)

British Columbia Lions, 1974

Jim Hester (1966)

Chicago Bears, 1970


New Orleans Saints, 1967-69

 Tight end caught 29 career passes for 408 yards and 3 TDs



NORTH DAKOTA IN THE NFL DRAFT

Year	Rd	No.	Player	Pos.	Team
1939	18	164	Charley Gainor	DE	Philadelphia Eagles
1956	12	139	Steve Myhra	OG	Baltimore Colts
1960	16	182	Don Kaczmarek	OT	Los Angeles Rams
1965	13	176	Dave Osborn	RB	Minnesota Vikings
1966	7	99	David Lince	OT	Philadelphia Eagles
1966	9	134	Ron Green	WR	Minnesota Vikings
1967	7	162	Corey Colehour	QB	Atlanta Falcons
1967	14	342	Jim Hester	TE	New Orleans Saints
1972	3	54	Jim LeClair	LB	Cincinnati Bengals
1973	9	216	Mike Deutsch	RB	Chicago Bears
1974	17	438	Lawrie Skolrood	OT	Dallas Cowboys
1975	12	294	Ron Gustafson	WR	New Orleans Saints
1976	13	357	Dale Kasowski	RB	Chicago Bears
1977	12	323	Scott Martin	OG	San Francisco 49ers
1977	12	331	Bill Deutsch	RB	Baltimore Colts
1979	10	262	Steve Sybeldon	OT	New York Jets
1980	11	287	Dale Markham	DT	Kansas City Chiefs
1981	5	124	Todd Thomas	OL	Kansas City Chiefs
1987	6	161	Tracy Martin	WR	New York Jets
1989	9	236	Monte Smith	OL	Denver Broncos
1989	11	307	Norm McGee	WR	San Francisco 49ers
1991	9	229	Dean Witkowski	LB	Green Bay Packers
1999	2	44	Jim Kleinsasser	TE	Minnesota Vikings
2006	5	161	Chris Kuper	OL	Denver Broncos
2017	3	96	Kenny Golladay	WR	Detroit Lions
2022	5	155	Matt Waletzko	OL	Dallas Cowboys



Jim Kleinsasser is the highest-drafted North Dakota player to be selected in the NFL draft (2nd round).



Clockwise, starting top left: Corey Colehour, Jim Hester, Errol Mann, Roger Bonk, Pete Porinsh. Five seniors from the 1966 team who were drafted or signed professional contracts.

Jay Hilbert (1979-81)

Seattle Seahawks, 1982 Baltimore Stars, 1983

Evan Holm (2016-21)

Winnipeg Blue Bombers, 2022-present
Signed with the Blue Bombers on

May 23, 2022

Willis Jacox (1983-86)

Saskatchewan Roughriders, 1987, 1991

Milson Jones (1979-81)

Saskatchewan Roughriders, 1989-91 Edmonton Eskimos, 1983-89 Winnipeg Blue Bombers, 1982

- Named Most Outstanding Canadian in the 1987 Grey Cup
- Won two Grey Cups
- Once scored 4 rushing TDs in a game, tied for second-most in CFL history

Mike Juhasz (1997-99)

Calgary Stampeders, 2003-05 Edmonton Eskimos, 2002 Hamilton Tiger-Cats, 2000-01

 Drafted by Hamilton in the 2nd rd (14th) of the 2000 CFL Draft

Don Kaczmarek (1958-60)

Los Angeles Rams, 1960

Dale Kasowski (1972-75)

Chicago Bears, 1976

Ron Kavadas (1952-55)

Montreal Alouettes

Jim Kleinsasser (1995-98)

Minnesota Vikings, 1999-2011

Matt Knutson (1999-2001)

New England Patriots, 2003-04 New York Jets, 2002

Gary Krahn (1974-76)

Winnipeg Blue Bombers, 1977

Irv Kupcinet (1933-34)

Philadelphia Eagles, 1935-36

Chris Kuper (2002-05)

Denver Broncos, 2006-2013

 Named to the Broncos' All-Time Top 100 Team in 2019

Minnesota Vikings, 2022-present

OL coach

Frank Landy (1970-72)

Saskatchewan Roughriders, 1973-76 British Columbia Lions, 1977-82

Jim LeClair (1970-71)

Cincinnati Bengals, 1972-83 New Jersey Generals, 1984-85

- Named to 1976 Pro Bowl
- Led Bengals in tackles four times
- 1984 USFL All-Star
- Member of the College Football Hall of Fame

Marty LeClair (1972-75)

Winnipeg Blue Bombers (1976)

Dave (Butch) Lince (1963-65)

Edmonton Eskimos, 1969 Philadelphia Eagles, 1966-68

Greg Lotysz (1995-98)

New York Jets, 1998-2000

Jack Mackenroth (1936-37)

Detroit Lions, 1938

Errol Mann (1965-66)

Oakland Raiders, 1976-79 Detroit Lions, 1969-76 Green Bay Packers, 1968 Cleveland Browns, 1968 Denver Broncos, 1967

- Played in 137 career games
- Led NFL in scoring in 1977
- Ranks on Detroit's career scoring list

Dale Markham (1976-79)

New York Giants, 1980-81 Kansas City Chiefs, 1980

Scott Martin (1974-76)

Dallas Cowboys, 1978 San Francisco 49ers, 1977

Tracy Martin (1984-86)

Green Bay Packers, 1991 New York Jets, 1987-88

Glen Matthews (1998-99)

San Diego Chargers, 2000

Archie McCord (1969-70)

Saskatchewan Roughriders, 1971-74

Norm McGee (1984, 1986-88)

San Francisco 49ers, 1989

Rich McKay (1971-72)

Winnipeg Blue Bombers, 1974 Edmonton Eskimos, 1973

Stan Mikawos (1979-81)

Winnipeg Blue Bombers, 1982-91

- Played in 220 CFL games, tied for 29th all-time
- 1993 West Division All-Star

Don Miller (1979-82)

New York Jets, 1984 Cleveland Browns, 1983 Seattle Seahawks, 1983

Bill Mjogdalen (1928-30)

Regina Roughriders, 1933-34

Phillip Moore (1995-98)

British Columbia Lions, 2000 Cincinnati Bengals, 1998

Chad Mustard (2000-01)

Denver Broncos, 2006-08 Cleveland Browns, 2003-04

Steve Myhra (1955-56)


Baltimore Colts, 1958-63

- · Played in 62 NFL games
- Won 1958, 1959 NFL Championships

Steve Ninnemann (1979-82)

Seattle Seahawks, 1983





Running back Dave Osborn enjoyed a 12-year career in the NFL that included a 1970 Pro Bowl selection with Minnesota.



Offensive lineman Tim Prinsen played in 115 career games, including four Grey Cups, before retiring after the 2004 season. Prinsen is now coaching in the CFL for the Edmonton franchise. He serves as the Eskimos' running backs coach.

Brady Oliveira (2015-2018)

Winnipeg Blue Bombers, 2019-present

- Drafted by Winnipeg in the 2nd round (14th overall) of the 2019 CFL Draft
- Two-time Grey Cup Champion (2019, 2021)

Ben Olson (2001-02)

Seattle Seahawks, 2003

William (Bull) Ordway (1936-38)

Philadelphia Eagles, 1939

Dave Osborn (1963-64)

Green Bay Packers, 1976 Minnesota Vikings, 1965-75

- Ran for 4,336 career yards
- Scored 36 career touchdowns
- Named to 1970 Pro Bowl
- Second in the NFL in rushing in 1967 (972 yards)

Ralph Pierce (1931-33)

Regina Roughriders, 1934-38

Doug Ploen (1980-84)

Winnipeg Blue Bombers, 1985-86

Pete Porinsh (1963-64, 1966)

Pittsburgh Steelers, 1967

Tim Prinsen (1993-96)

Edmonton Eskimos, 2000-04 Hamilton Tiger-Cats, 1997-1999

- 4th overall pick by Hamilton in the 1997 CFL draft
- Played in 115 career CFL games and appeared in four Grey Cup games

Will Ratelle (2011-15)

Atlanta Falcons, 2016 Kansas City Chiefs, 2017 Saskatchewan Roughriders, 2017-2018

Ross Richardson (1967-68)

Winnipeg Blue Bombers, 1969-71

Kevin Robson (1990-93)

Winnipeg Blue Bombers, 1994-95

Paul Robson (1960, 1962-63)

Winnipeg Blue Bombers, 1964-72

- Played nine years in CFL
- Later served as general manager in Winnipeg and Ottawa
- Winnipeg Blue Bombers Hall of Fame Inductee (1991)

Barry Roseborough (1955-55)

Winnipeg Blue Bombers, 1956-58

Dallas Rysavy (1992-93)

Saskatchewan Roughriders, 1994-95

John Santiago (2015-2018)

Winnipeg Blue Bombers, 2019

Curt Schave (1928, 1930)

Regina Roughriders, 1933-34

Believed to be team's first "import

Scott Schultz (1997-2000)

Saskatchewan Roughriders, 2001-09 Pittsburgh Steelers, 2002 San Diego Chargers, 2001

- No. 1 overall pick in the 2001 CFL Draft
- · 2005 CFL All-Star
- 2007 Grey Cup Champion

Monte Shaide (1989-92)

Toronto Argonauts, 1993

Lawrie Skolrood (1971-73)

Saskatchewan Roughriders, 1979-87 Hamilton Tigercats, 1975-79 Saskatchwan Roughriders, 1974

Played in 215 CFL games

Monte Smith (1985-88)

Denver Broncos, 1989-91

Mark Soderquist (1979-80)

Green Bay Packers, 1984 Dallas Cowboys, 1981

Steve Sybeldon (1974, 1976-78)

Cleveland Browns, 1981 British Columbia Lions, 1980 Kansas City Chiefs, 1980 New York Jets, 1979

Ray Tomberlin (1967)

Denver Broncos, 1968

Todd Thomas (1977-80)

Philadelphia Eagles, 1984 Pittsburgh Maulers, 1984 Arizona Wranglers, 1984 New Jersey Generals, 1982-83 Kansas City Chiefs, 1981

Travis Toivonen (2016-19)

New York Giants, 2021-2022 Seattle Seahawks, 2021

John Ulmer (1982-84)

British Columbia Lions, 1985-88

Claude Urevig (1930)

Philadelphia Eagles, 1935-36

Mark Veldman (1984-86)

Miami Dolphins, 1987

Collin Versich (1964)

Dallas Cowboys, 1965

Tyron Vrede (2018-19)

Ottawa REDBLACKS, 2021-present

 10th overall pick by Ottawa REDBLACKS in the 2021 CFL Draft

Pat Wacker (1975-78)

Chicago Bears, 1979

Matt Waletzko (2018-21)

Dallas Cowboys, 2022-present

 Drafted by the Dallas Cowboys in the fifth round (155th overall) of the 2022 NFL Draft

Dean Witkowski (1987-90)

Green Bay Packers, 1991

Dick Wozney (1962-64)

Winnipeg Blue Bombers, 1966-69



COACH (ALMA MATER)	YEARS AT U	JND	W	L	T
Adolph F. Bechdolt (Franklin & Marshall)	1	(1894)	2	2	0
Charles S. Farnsworth (Army)	2	(1895-96)	3	1	0
Melvin A. Brannan (Wabash)	2	(1897-98)	3	3	0
Harry C. Loomis (Minnesota)	2	(1899, 1902)	9	2	2
Victor L. Littig (Iowa)	1	(1900)	5	2	1
William Nuessle (North Dakota)	1	(1901)	3	4	0
Rex B. Kennedy (Chicago)	1	(1903)	7	0	0
John C. Sweetland (Union)	4	(1904-07)	15	7	1
David Dunlap (Lenox)	4	(1908-11)	14	7	2
John Vehmeier (Illinois)	1	(1912)	1	4	0
Fred V. Archer (Hanover)	1	(1913)	2	4	0
Thomas A. "Andy" Gill (Indiana)	4	(1914-17)	12	13	3
Paul J. Davis (Dickinson)	7	(1919-25)	25	29	2
Ferdinand "Tod" Rockwell (Michigan)	2	(1926-27)	8	8	0
Charles A. "Jack" West (Coe)	15	(1928-41, 45)	89	35	6
Glenn L. "Red" Jarrett (North Dakota)	4	(1942, 46-48)	15	17	0
Richard Miller (Nevada)	1	(1949)	4	3	1
Frank A. Zazula (Akron)	7	(1950-56)	28	27	3
Marvin C. "Whitey" Helling (Macalester)	11	(1957-67)	60	35	3
Jerrold "Jerry" Olson (Valley City State)	10	(1968-77)	54	39	4
Gene Murphy (North Dakota)	2	(1978-79)	15	7	0
Pat Behrns (Dakota State)	6	(1980-85)	36	27	0
Roger Thomas (Augustana, III.)	13	(1986-98)	90	49	2
Dale Lennon (North Dakota)	8	(1999-2007)	90	24	0
Chris Mussman (Iowa State)	6	(2008-13)	31	34	0
Bubba Schweigert (Jamestown)	9	(2014-pres.)	54	45	0
27 Coaches at UND	128		675	428	31







Roger Thomas 90 wins



Jack West 89 wins



Whitey Helling 60 wins



Jerry Olson 54 wins



Bubba Schweigert 54 wins



Pictured are five of the most successful North Dakota head football coaches in school history. From left, Jerry Olson (1968-77), Gene Murphy (1978-79), Frank Zazula (1950-56), Roger Thomas (1986-98) and Marv "Whitey" Helling (1957-67).



UND'S POSTSEASON NUMBERS	ALL-T	IME UND DIVISION I PLAYOFF RESULTS
Division II Postseason Appearances:	2022	NCAA I Playoffs, Advanced to 1st Round
Division II NCAA Postseason Appearances: 13 (last in 2006)		Loss to Weber State, 38-31 (Ogden, Utah)
Division I NCAA Postseason Appearances: 3 (last in 2022)	2021	NCAA I Playoffs, Advanced to Quarterfinals
Bowl Game Appearances:		Defeated Missouri State, 44-10 (Grand Forks, N.D.) Loss to James Madison, 34-21 (Harrisonburg, Va.)
Overall Postseason Record:		3
Division II Postseason Record:	2019	NCAA I Playoffs, Advanced to 1st Round Loss to Nicholls State, 24-6 (Thibodaux, La.)
Division I Postseason Record:1-4		
NCAA Overall Playoff Record:	2016	NCAA I Playoffs, No. 7 overall seed, bye into 2nd Round Loss to Richmond, 27-24 (Grand Forks, N.D.)
NCAA Division II Playoff Record:		
NCAA Division I Playoff Record:1-4	ALL-TIN 2007	ME UND DIVISION II PLAYOFF RESULTS NCAA II Playoffs, Advanced to 2nd Round
NCAA Overall Home Playoff Record:	2007	Defeated Winona State, 44-2 (Grand Forks, N.D.)
NCAA Division II Home Playoff Record:		Lost to Grand Valley State, 21-14 (Allendale, Mich.)
NCAA Division I Home Playoff Record:	2006	NCAA II Playoffs, Advanced to Quarterfinals
Memorial Stadium Postseason Record:		Defeated Winona State, 42-0 (Grand Forks, N.D.) Defeated Nebraska-Omaha, 38-35 (Omaha, Neb.)
Alerus Center Overall Postseason Record:		Lost to Grand Valley State, 30-20 (Allendale, Mich.)
Alerus Center Division II Postseason Record:	2005	NCAA II Playeffe Advanged to 2nd Pound
Alerus Center Division I Postseason Record:1-1	2005	NCAA II Playoffs, Advanced to 2nd Round Defeated Minnesota Duluth, 23-12 (Grand Forks, N.D.)
NCAA Division II Road Playoff Record:3-9		Lost to Grand Valley State, 17-3 (Allendale, Mich.)
NCAA Divsion I Road Playoff Record0-3	2004	NCAA II Playoffs, Advanced to Semifinals
NCAA Division II Neutral Site Playoff Record:		Defeated St. Cloud State, 20-17 (2OT) (St. Cloud, Minn.)
Overall Neutral Site Playoff Record:		Defeated Michigan Tech, 20-3 (Houghton, Mich.) Defeated Grand Valley State, 19-15 (Grand Forks, N.D.)
Longest Postseason Losing Streak:		Lost to Pittsburg State, 31-19 (Pittsburg, Kan.)
NCAA Division II Championship Game Appearances:	2003	NCAA II Playoffs, Advanced to National Championship
NCAA Division II Semifinal Appearances: (2 wins, 3 losses)	2005	Defeated Pittsburg State, 24-14 (Grand Forks, N.D.)
NCAA Division II Quarterfinal Appearances: 6 (5 wins, 1 loss)		Defeated Winona State, 36-29 (Grand Forks, N.D.) Defeated North Alabama, 29-22 (Grand Forks, N.D.)
NCAA Division II Second Round Appearances:3 (2 wins, 1 loss)		Lost to Grand Valley State, 10-3 (Florence, Ala.)
NCAA Division I Quarterfinal Appearances:	2001	NCAA II Diovesta NATIONAL CHAMDIONS
NCAA Division I Second Round Appearances:	2001	NCAA II Playoffs, NATIONAL CHAMPIONS Defeated Winona State, 42-28 (Grand Forks, N.D.)
NCAA First Round Appearances:		Defeated Pittsburg State, 38-0 (Grand Forks, N.D.)
		Defeated UC Davis, 14-2 (Grand Forks, N.D.) Defeated Grand Valley State, 17-14 (Florence, Ala.)
POSTSEASON RECORDS VS. OPPONENTS	1000	
Cal Poly-San Luis Obispo1-0	1999	NCAA II Playoffs, Advanced to 1st Round Lost to NW Missouri State, 20-13 (ot) (Maryville, Mo.)
Grand Valley State2-3	4000	·
Indiana, Pa	1998	NCAA II Playoffs, Advanced to 1st Round Lost to Northern Colorado, 52-24 (Greeley, Colo.)
James Madison (DI)		·
Livingston	1995	NCAA II Playoffs, Advanced to 1st Round Lost to North Dakota State, 41-10 (Grand Forks, N.D.)
Michigan Tech1-0		
Minnesota Duluth	1994	NCAA II Playoffs, Advanced to Semifinals Defeated Northeast Missouri, 18-6 (Grand Forks, N.D.)
Minnesota State, Mankato1-0		Defeated North Dakota State, 14-7 (Grand Forks, N.D.)
Mississippi College		Lost to North Alabama, 35-7 (Florence, Ala.)
Missouri State (DI) .1-0 Nebraska-Omaha .1-0	1993	NCAA II Playoffs, Advanced to Semifinals
Nicholls State (DI)		Defeated Pittsburg State, 17-14 (Grand Forks, N.D.) Defeated Mankato State, 54-21 (Grand Forks, N.D.)
North Alabama		Lost to Indiana, Pa., 21-6 (Indiana, Pa.)
North Dakota State	1992	NCAA II Playoffs, Advanced to 1st Round
Northern Colorado	1772	Lost to Pittsburg State, 26-21 (Pittsburg, Kan.)
Northern Illinois	1979	NCAA II Playoffs, Advanced to 1st Round
Northwest Missouri State	1979	Lost to Mississippi College, 35-15 (Jackson, Miss.)
Parsons	1975	NCAA II Playeffe Advanged to 1st Paying
Pittsburg State	1975	NCAA II Playoffs, Advanced to 1st Round Lost to Livingston, 34-14 (Grand Forks, N.D.)
Richmond (DI)	1072	Compilie Poud
St. Cloud State	1972	Camellia Bowl Defeated Cal Poly-San Luis Obispo, 38-21 (Sacramento, Calif.)
Truman State (then Northeast Missouri State)	1066	·
UC Davis	1966	Pecan Bowl Defeated Parsons, 42-24 (Abilene, Texas)
Weber State0-1	1065	
Winona State	1965	Mineral Water Bowl Defeated Northern Illinois, 37-20 (Excelsior Springs, Mo.)
		2 (2.0013101 3ptilligs) into.)



November 27, 1965 • Roosevelt Field • Excelsior Springs, Mo.

MINERAL WATER BOWL

EXCELSIOR SPRINGS, Mo. – UND forced eight Northern Illinois turnovers while committing none enroute to beating the Huskies, 37-20, in the 17th annual Mineral Water Bowl.

The Huskies gave away three fumbles and had five passes intercepted in finishing its season with a 9-1 record. UND also wound up the year with a 9-1 mark.

UND scored on its first possession on a 1-yard run by junior quarterback Corey Colehour and were never seriously threatened by the sixth-ranked Huskies.

Sioux cornerback Stan Wright got things started when he returned the opening kickoff 65 yards to the Northern Illinois 30-yard line. Four plays later Colehour punched it in and Errol Mann's extra point made it 7-0 just 3:06 into the game.

Northern Illinois successfully executed a 90-yard halfback option pass on its second play from scrimmage that went for a touchdown by Gerry Sandberg. The Huskies' extra point attempt was wide, however, and UND led 7-6.

The teams traded two more touchdowns in the first half, and UND led 21-20 at halftime.


Northern Illinois would get no closer, though, as UND recorded a safety in the third quarter and two fourth quarter touchdowns.

The Sioux ran 92 offensive plays to just 41 for Northern Illinois. Of the Huskies' 323 total yards, three were on plays of 90, 63 and 42 yards.

Starting Huskies' quarterback Ron Christian sustained a knee injury in the second quarter and missed much of the game until returning in the fourth quarter.

Sioux junior halfback Ron Bergh was named the game's outstanding back after he rushed for two touchdowns and 74 yards on 17 carries. UND sophomore Jerry Quaderer led all ballcarriers with 83 yards in 19 attempts.

NOTES: Sioux end Dave Lince was honored as the top lineman. Northern Illinois linebacker Terry Henigan was given the top tackler award ... Sioux cornerback Stan Wright had two interceptions and Colehour passed for 201 yards ... It was Northern Illinois' third trip to the Mineral Water Bowl, while the Sioux were making their first appearance in the game ... It was UND's first postseason action since 1930, when the Sioux defeated the Los Angeles Firemen, a major college all-star team, by a score of 14-9 on Christmas day on the west coast.



BOX SCORE

Score NI	1	2 14	3	4 0	T 20
UND	14	7	2	14	37

SCORING SUMMARY ATTENDANCE: 5,000 UND Colehour 1 run (Mann kick)

Vesely 90 pass to Sandberg
(kick failed)

NI Vesely 90 pass to Sandberg
(kick failed)

Bergh 4 run (Mann kick)

NI Christian 63 pass to Vesely
(Christian pass to Stark)

UND Colehour 21 pass to Bergh
(Mann kick)

NI Griesman 2 run (pass failed)

UND Safety, Griesman tackled in end zone by Chuck Bugge
UND Quaderer 9 run (Mann kick)
UND Colehour 4 pass to Lince

(Mann kick)

TEAM STATISTICS	NI	UND
First Downs	14	24
Rushes-Yards	10-11	58-209
Passing Yards	323	201
Plays-Total Off.	41-334	92-410
Passing (C-A-I)	16-31-5	17-34-0
Passes Intercepted by	0	5
Fumbles Lost	3	0
Yards Penalized	58	107
Punts-Average	3-31	3-41

INDIVIDUAL STATISTICS

Rushing: UND Quaderer 19-83, Bergh 17-74, Greenstein 8-22, Evenson 4-20, Wyatt 4-7, Danovic 1-7, Lies 1-7, Colehour 4-(-11). NI Christian 2-1, Vesely 2-20, Gilbert 2-7, Wendler 3-1. Griesman 1-(-18).

Passing: UND Colehour 17-34-0 for 201 and 2 TD.

NI Christian 8-20-4 for 130 yards, Griesman 8-11-1 for 193 yards.

Receiving: UND Olson 5-46, Green 4-66, Lince 4-39, Greenstein 2-19, Bergh 1-21, Wright 1-10. NI Sandberg 5-138, Stark 4-48, Vesely 2-65, Frost 2-48, Gilbert 2-20.

December 10, 1966 • P.E. Shotwell Stadium • Albilene, Texas

PECAN BOWL

ABILENE, Texas – Football-loving Texans applauded. The Fighting Sioux and all of the North Central Conference commended the University of North Dakota for its 42-24 Pecan Bowl triumph over Parsons College of Fairfield, Iowa, in the third annual Pecan Bowl.

The free-wheeling Sioux, showing their usual splendid passing game that had smashed seven foes and led to a conference title tie, simply had too many horses for the heavier Parsons outfit in this game that brought UND its first NCAA College Division Midwest football title.

There were many Sioux heroes in this wild, fan-pleasing game that produced 19 NCAA bowl records, 17 of the marks by UND coach Marv "Whitey" Helling's team as it unleashed a furious offense in windy, 30-degree weather at P.E. Shotwell Stadium in this West Texas city of 120 000

The game was also carried into millions of Midwest homes through national television as part of the NCAA game of the week.

UND scored first. After a nine-play drive, Sioux quarterback Corey Colehour drove to the enemy 18, where a field goal attempt by Errol Mann went awry. Mann's short kick was caught by Parsons, but UND forced a fumble and Mann recovered. On the next play, Colehour threw a 13-yard pass to John Conrad with 6:36 left in the first quarter and Mann kicked the extra point for a 7-0 UND lead.

The Sioux made it 14-0 after a fake field goal attempt from the Parsons 14-yard line. UND back Pete Porinsh took the snap from center and gained 10 yards to the 4, and on the next play Porinsh ran it in.

The Sioux extended their lead on a 43-yard touchdown pass from Colehour to Jim Hester to finish off a six-play 80-yard drive.


Parsons had cut the lead to 21-10 in the third quarter, but UND capped off a 72-yard drive with a 3-yard touchdown run by Porinsh with 15 seconds remaining in the third quarter.

The Sioux made it 35-10 with 6:46 left in the game on Colehour's second 43-yard TD pass of the afternoon, this time to Porinsh.

Parsons made a valiant effort to come back in the game's final minutes, narrowing the score to 35-24 with 3:10 to play, but UND put the game out of reach when Colehour hit sophomore split end Billy Predovich in the end zone with a 30-yard pass on a third-and-13 play with 51 seconds left in the game. Mann's extra point made it 42-24

Colehour was named the game's most valuable back and UND's Roger Bonk was named the most valuable lineman.

After watching Colehour throw for 274 yards, Parsons coach Marcelino Huerta, Jr., said after the game that Colehour "was the best quarterback I've seen this year. He's a pro prospect, you can bet on that."



BOX SCORE 14 SCORING SUMMARY ATTENDANCE: 7,500 UND Colehour 13 pass to Conrad (Mann kick) Porinsh 4 run (Mann kick) UND Colehour 43 pass to Hester (Mann kick) Prince 1 run (O'Dell kick) O'Dell 30 field goal Porinsh 3 run (Mann kick) Colehour 43 pass to Porinsh UND (Mann kick) Prince 14 pass to Coleman (O'Dell kick) Prince 4 pass to Marcellin PAR

TEAM STATISTICS First Downs Rushes-Yards Passing Yards Plays-Total Off. Passing (C-A-I) Fumbles-Lost Penalties-Yds	UND 25 44-164 274 81-438 22-37-2 2-2 4-40	PAR 17 34-93 214 65-307 17-31-0 2-1 5-64
Punts-Average	3-30	4-25

Colehour 30 pass to Predovich

INDIVIDUAL STATISTICS

(O'Dell kick)

(Mann kick)

UND

Rushing: UND Porinsh 23-90, Quaderer 17-64, Colehour 3-8, Bergh 1-2. PAR Moore 9-58 (other Parsons individual totals not available).

Passing: UND Colehour 22-37-2 for 274 and 4 TD.

PAR Prince 17-31-0 for 214 and 2 TD.

Receiving: UND Predovich 7-87, Porinsh 6-44, Bergh 4-41, Hester 3-74, Conrad 2-28. PAR Coleman 6-96 (other Parsons individual totals not available).

Note: This summary was excerpted from a game story written by former UND sports information director Lee Bohnet.



December 9, 1972 • Hughes Stadium • Sacremento, Calif.

CAMILLIA BOWL

SACRAMENTO, Calif. – More than 17,000 fans were on hand to see North Dakota defeat Cal Poly-San Luis Obispo, 38-21, in the 12th annual Camellia Bowl in a game that decided the NCAA West College Football championship.

The win was the 10th of the season for the Sioux, setting a school record. UND finished the year with a 10-1 mark, while Cal Poly finished 8-1-1.

UND shut down a Cal Poly running game that was averaging 227 yards per game, limiting the Mustangs to just 63 rushing yards on 33 attempts.

Meanwhile the Sioux ran for 266 yards on 70 attempts, led by senior Mike Deutsch's 119 yards on 41 carries.

North Dakota took a 3-0 lead 4:30 into the game on a 36-yard field goal by Jim Gronowski and made it 10-0 when Jay Gustafson connected with tight end Lawrie Skolrood on a 13-yard touchdown pass with 2:40 left in the first quarter.


UND was leading 17-0 in the second quarter when Cal Poly defensive tackle Dave Quirk intercepted a pass and returned it 60 yards for a touchdown. That made it 17-7 at halftime.

UND upped its lead to 24-7 with 2:18 to play in the third quarter on a 2-yard run by Deutsch. The touchdown capped a 17-play, 81-yard drive that took over seven minutes.

The Sioux eventually opened up a 31-7 lead before Cal Poly managed two touchdowns in the game's final four minutes.

UND was just trying to run out the clock, but freshman running back Dale Kasowski scored on a 49-yard run up the middle with just three seconds to play.

NOTES: The crowd of 17,194 was the highest of all four 1972 NCAA regional bowls ... Deutsch was named the game's most valuable offensive player and Cal Poly linebacker Gregg Lee received the game's most valuable defensive player honors – the team's respective schools received \$1,000 scholarships in the names of the two players ... The game was televised by ABC to a regional audience, with Lee Grosscup and Lynn Sanners handling the announcing chores ... The contest was seen on KTHI-TV, Ch. 11, in Grand Forks ... Game time temperature was 34 degrees.



BOX SCORE

Т

10	/	/	14	38
0	7	0	14	21
	D1/			c= 1710
SUMMA	KY	AIII	ENDAN	CE: 17,19
ironowsk	i 36 f	ield a	oal	
				hood
			to skon	oou
Gronows	ki kicl	<)		
	SUMMA Gronowsk Gustafso	0 7 SUMMARY Gronowski 36 f . Gustafson 13	0 7 0 SUMMARY ATTI Gronowski 36 field g	0 7 0 14 SUMMARY ATTENDAN Gronowski 36 field goal Gustafson 13 pass to Skoli

Score

(Gronowski kick)

UND J. Gustafson 6 pass to R. Gustafson
(Gronowski kick)

CP Quirk 60 pass interception
(Guerra kick)

UND Deutsch 2 run (Gronowski kick)

UND J. Gustafson 5 run (Gronowski kick)

UND J. Gustafson 5 run (Gronowski kick)
CP Pettas 29 pass to Mead (run failed)
CP Thomas 1 run (Thomas run)
UND Kasowski 49 run (Gronowski kick)

TEAM STATISTICS First Downs Rushes-Yards Passing Yards Plays-Total Off. Passing (C-A-I) Fumbles-Lost Penalties-Yds	UND 26 70-266 136 96-402 11-26-3 2-0 5-50	7 33-63 111 50-174 7-17-1 3-1 10-119
Penalties-Yds Punts-Average	5-50 5-34	7-36

INDIVIDUAL STATISTICS

Rushing: UND Deutsch 41-119, Kasowski 1-49, Helman 10-38, J. Gustafson 8-22, Belmore 7-22, Walker 3-16.

CP Thomas 13-29, Pettas 11-13, Gliniak 5-11, Hubbard 3-6, Robbins 1-4.

Passing: UND J. Gustafson 11-26-3 for 136 and 2 TD.

CP Pettas 7-16-1 for 111 and 1 TD, Robbins 0-1-0 for 0 and 0 TD.

Receiving: UND Stromberg 4-37, R. Gustafson 3-38, Skolrood 2-38, Deutsch 2-23. **CP** Mead 3-62, Caccavo 2-18, Nafziger 1-22, Thomas

November 29, 1975 • Memorial Stadium • Grand Forks, N.D.

NCAA DII REGIONAL PLAYOFFS

GRAND FORKS, N.D. – Unranked Livingston (Ala.) scored three second-half touchdowns to break a 14-14 halftime tie and upset No. 1-ranked North Dakota in a first round NCAA playoff game at Memorial Stadium.

Livingston raised its record to 10-2 and advanced to the NCAA Division II semifinals in Wichita Falls, Texas, where it lost to Northern Michigan in the Pioneer Bowl. Northern Michigan went on to the Camellia Bowl in Sacramento, Calif., where it won the national championship.

The loss to Livingston was the first of the season for UND, which finished 9-1.

After Livingston took a 14-0 first quarter lead, the Sioux came back with a strong second quarter, scoring touchdowns on a seven-yard run by quarterback Brian Grover and an eight-yard run by running back Dale Kasowski.

Kasowski led all runners with 146 yards rushing on 25 carries.

The game was fairly even, statistically, but Livingston made big plays, while North Dakota was victimized by mistakes and an inability to make plays at key times.

The Sioux drove to Livingston's 10-yard line on their opening possession, but were stopped on a fourth-and-one from there.

With the score tied 14-14 in the third quarter, a pass reception by UND's Tom Petrik moved the ball to the Livingston four-yard line, but a clipping penalty negated the gain, and UND failed to score.

Livingston, which used a wishbone formation and no-huddle offense with alternating quarterbacks throughout, scored what was the eventual game-winning touchdown on an eight-yard run by quarterback Ricky Seale with 1:33 left in the third quarter.

The Tigers made it 28-14 on a 63-yard touchdown run by quarterback Willie Slater with 11:48 left in the game.

Livingston running back Alvin Edwards took a counter handoff 49 yards for a touchdown with 5:51 to finish the scoring.

NOTES: UND came into the game ranked first nationally in three polls – the UPI, AP and NCAA polls, while Livingston was unranked ... The temperature was 28 degrees at game time but was not considered a factor in the outcome, according to UND coach Jerry Olson ... There was a 10-to 15-mile per hour wind out of the northwest that grew stronger as the game went on ... The game was not televised ... Livingston linebacker Paul Davis made eight solo tackles, assisted on five others and forced two fumbles.



BOX SCORE

Score	1	2	3	4	T
Livingston	14	0	7	13	34
UND	0	14	0	0	14

SCORING SUMMARY ATTENDANCE: 5,212 LU Johnson 3 run (Mullinax kick)

LU Johnson 3 run (Mullinax kick)
LU Rawlinson 1 run (Mullinax kick)
UND Grover 7 run (Przbylski kick)
UND Kasowski 8 run (Przbylski kick)
LU Seale 8 run (Mullinax kick)
LU Slater 63 run (Mullinax kick)
LU Edwards 49 run (kick blocked)

TEAM STATISTICS	LU	UND
First Downs	15	19
Rushes-Yards	65-373	55-301
Passing Yards	41	103
Plays-Total Off.	70-414	73-404
Passing (C-A-I)	1-5-0	8-18-1
Fumbles-Lost	2-1	3-2
Penalties-Yds	8-51	6-70
Punts-Average	5-28	3-31

INDIVIDUAL STATISTICS

Rushing: LU Slater 11-99, Edwards 5-82, Rawlinson 14-68, Johnson 13-56, Seale 13-35, O'Neal 6-27, Burnette 3-6. UND Kasowski 25-146, Grover 13-82, Deutsch

B : 1115 | 1.4.06 44 | 10.TD

Passing: LU Seale 1-4-0 for 41 and 0 TD. UND Grover 8-18-1 for 103 and 0 TD.

Receiving: LU Woods 1-41. UND Petrik 6-89, Wacker 2-14.



(5) MISSISSIPPI COLLEGE35
(3) NORTH DAKOTA15

November 24, 1979 • Mississippi Memorial Stadium • Jackson, Miss.

FIRST ROUND, NCAA DII PLAYOFFS

JACKSON, Miss. - UND took a 7-6 lead into the locker room at halftime, but Mississippi College scored 15 points in the first nine minutes of the third quarter and went on to win, 35-15, in the opening round of the NCAA Division II playoffs.

It was the second time in five years that a UND playoff appearance was spoiled by a Gulf South Conference team, with both losses coming by 20 points. In 1975, Livingston (Ala.) beat the Sioux 34-14 after the game was tied 14-14 at the half.

Mississippi College raised its record to 10-2 and advanced to the NCAA Division II semifinals, where it lost to eventual national champion

UND finished its season with a 10-2 record.

The Choctaws led 6-0 in the second guarter, but UND went 68 yards in 12 plays, scoring on a oneyard touchdown run by Gary Pietruszewski with 6:21 to play before the half.

The Sioux received the second-half kickoff, but on UND's fourth play of the third quarter, Mississippi College recovered a Sioux fumble on the UND 36-vard line, and the Choctaws scored seven plays later on a one-vard run by Wayne Pharis to take the lead with 10:34 to play in the third. A two-point conversion made the score

On North Dakota's next play from scrimmage, Mississippi College linebacker Ralph Ashley intercepted a pass at the Sioux 38, and the Choctaws scored on a 20-yard run by Bruce Hulitt with 6:43 left in the third.

Mississippi College extended its lead to 28-7 just 30 seconds into the fourth quarter on a five-yard run by Daryl Posey.

Pietruszewski scored his second touchdown of the game with 2:48 to play and UND's Tom Shorma ran in the two-point conversion attempt to make the score 28-15, but an on-side kick attempt by the Sioux failed.

Mississippi College's Major Everett then scored on a 41-vard run up the middle with 1:09 to play for the final score of the game.

NOTES: UND left end Joe Friederichs led all players with 17 total tackles, with four of those for lost yardage ... The game was the first-ever postseason game for Mississippi College ... UND held Choctaws tailback Calvin Howard to just 56 yards rushing; Howard came into the game as the No. 2 rusher in Division II with 1,401 yards ... The field was soaked by four inches of rain on the two days prior to the game \dots Game time was 7:30 p.m. to accommodate an afternoon game between Mississippi and Mississippi State on the same field.



BOX SCORE

UND	0	7	0	8	15
MC	3	3	15	14	35
SCORIN	G SUMMA	RY	ATT	ENDA	NCE: 5,070
MC	MacNealy	22 fi	eld go	al	
MC	MacNealy	32 fi	eld an	al	

Pietruszewski 1 run (Cook kick) UND MC Pharis 1 run (Hulitt run) Hulitt 20 run (MacNealy kick) Posey 5 run (MacNealy kick) MC MC Pietruszewski 1 run (Shorma run) Everett 41 run (MacNealy kick) UND

TEAM STATISTICS	UND	MC
First Downs	11	20
Rushes-Yards	31-90	76-366
Passing Yards	179	15
Plays-Total Off.	65-269	82-381
Passing (C-A-I)	13-34-3	1-6-2
Fumbles-Lost	2-2	3-0
Penalties-Yds	5-56	7-41
Punts-Average	5-39	4-33

INDIVIDUAL STATISTICS

Rushing: UND Biolo 8-31, Hroza 11-23, Jones 5-20, Muckenhirn 1-13, Pietruszewski 3-5, Jensen 2-(-1), Gibson 1-(-1). MC Everett 12-128, Hulitt 18-95, Howard 15-56. Posey 11-54, Wright 1-20, Pharis 10-8, Hughes 7-3, Kincaid 1-1, Jones 1-1.

Passing: UND Biolo 13-34-3 for 179 and 0 TD **MC** Pharis 1-3-1 for 15 and 0 TD, Hughes 0-2-1 for 0 and 0 TD, Posey 0-1-0 for 0 and 0 TD.

Receiving: UND Muckenhirn 3-66, Gibson 3-47, Shorma 3-43, Jordan 3-16, Anderson 1-7 MC Posey 1-15.

November 21, 1992 • Brandenburg, Field/Carnie Smith Stadium • Pittsburg, Kan.

FIRST ROUND, NCAA DII PLAYOFFS

PITTSBURG, Kan. - Pitt State running back Ronald Moore ran for 100 yards on 29 carries and scored three touchdowns - two in the second half - to lead the No. 1-ranked Gorillas to a 26-21 comeback win over 13th-ranked North Dakota in the first round of the NCAA Division II playoffs.

It was the third consecutive playoff defeat for North Dakota, which finished the 1992 season with a 6-4-1 overall record.

It was the 23rd consecutive win for Pitt State, the defending national champion. The Gorillas raised their record to 12-0 with the win and went on to win two more playoff games before losing, 17-13, to Jacksonville State in the NCAA Division II championship game in Florence, Ala.

Moore gave the Gorillas a 6-0 lead and the extra point by Jeff Wood made it 7-0 with 9:46 to play in the first quarter after an eight-play, 48-yard

UND cut the score to 7-6 with 2:06 to play in the first quarter when running back Shannon Burnell scored on a two-yard run to cap a 14-play, 60yard drive. UND kicker Darcy Dahlem's extrapoint attempt was blocked.

Pitt State scored on its next possession on a 13yard touchdown scramble by quarterback Brian Hutchins. The extra-point snap was fumbled, and Wood did not get a kick off, making the score 13-6 with 24 seconds left in the first.

UND took the lead on Burnell's second touchdown of the day, a two-yard run with 6:32 to play in the second quarter. Sioux quarterback threw to tight end John Schumacher for the two-point conversion, making the score 14-13 in favor of UND.

That was the score at halftime, but Pitt State scored on its first drive of the third quarter after UND turned the ball over by fumbling the second half's opening kickoff.

After recovering on the UND 33-yard line, Pitt State scored on its eighth play, a one-yard run by Moore with 11:09 to play in the third. A twopoint conversion pass was incomplete, making the score 19-14.

The Gorillas extended their lead early in the fourth quarter. Late in the third quarter, Pitt State's Joel Thornton intercepted a Wahl pass at the Gorillas' 31-yard line and returned it nine NOTES: Moore went on to win the Harlon Hill vards to the Pitt State 40.

After seven plays ended the third quarter, Moore finished the drive on the first play of the fourth quarter on a three-yard touchdown run. Wood's kick made it 26-14.

UND cut the lead to 26-21 with 3:34 to play in the game on a 40-yard touchdown pass from Wahl to Tim Gelinske and extra point by Dahlem.

The Sioux had one final possession, getting the ball on their own 31-yard line with 2:01 to play. Three straight Wahl completions moved the ball to the Pitt State 48-vard line, but the Sioux turned it over on possessions, and the Gorillas ran out the clock.



ROY	SCO	P

Score	1	2	3	4	т
UND	6	8	0	7	21
PSU	13	0	6	7	26

SCORING SUMMARY ATTENDANCE: 5 212

PSU	Moore 1 run (Wood kick)
UND	Burnell 2 run (kick failed)
PSU	Hutchins 13 run (run failed)
UND	Burnell 2 run (Wahl pass to Schum

acher) **PSU** Moore 1 run (pass failed) Moore 3 run (Wood kick) Wahl 40 pass to Gelinski UND (Dahlem kick)

TEAM STATISTICS	UND	PSU
First Downs	20	15
Rushes-Yards	53-115	53-215
Passing Yards	218	77
Plays-Total Off.	80-333	61-292
Passing (C-A-I)	16-27-1	4-8-0
Fumbles-Lost	4-2	5-2
Penalties-Yds	2-15	7-45
Punts-Average	3-27	6-26

INDIVIDUAL STATISTICS

Rushing: UND Burnell 37-127, Almlie 4-5, Wahl **PSU** Moore 29-100, Tobin 9-77, Hutchins 9-25,

Hafner 5-3, Jordan 1-2.

Passing: UND Wahl 16-27-1 for 218 and 1 TD. **PSU** Hutchins 3-7-0 for 53 and 0 TD, Hafner 1-1-0 for 24 and 0 TD.

Receiving: UND Gelinske 9-129, Schumacher 3-37, Leingang 2-28, Almlie 1-13, Schramm

PSU Sparkman 2-63, Klinge 1-7, Moore 1-7,

award in 1992 and later played in the NFL ... The game time temperature was 43 degrees with the wind measured at 10-15 miles per hour from the northeast.



(9) NORTH DAKOTA 17 (17) PITTSBURG STATE14

November 20, 1993 • Memorial Stadium • Grand Forks, N.D.

FIRST ROUND, NCAA DII PLAYOFFS

GRAND FORKS, N.D. - UND's Darcy Dahlem kicked a 31-yard field goal with 6:36 to play to lift the Fighting Sioux to a 17-14 win over Pittsburg State in the first round of the NCAA Division II playoffs.

The win sent UND (9-2) into the second round of the playoffs against North Central Conference co-champion Mankato State (10-2), which defeated Missouri Southern, 34-13, in the first round. Pittsburg State ended its season with an 8-3 overall record.

The game was a rematch of the 1992 NCAA Division II playoff game that saw Pittsburg State defeat UND, 26-21, in Pittsburg, Kan.

Dahlem's kick was the 11th play in a 57-yard drive. On the winning drive, UND running back Shannon Burnell ran three times for 21 yards, but the biggest play was a 12-yard sideline pass from Sioux quarterback K.J. Coghlan to Aaron Schramm on which UND was given an additional five vards because of a Pitt State facemask penalty. That gave UND a first down on the Gorillas' 23-yard line. After the drive stalled at the PSU 13-yard line, Dahlem made his gamewinning kick.

Pitt State took the ensuing kickoff and moved to the UND 28-yard line, but on second-andnine, Sioux safety Monte Schmaltz stopped a Gorillas' option play for a four-yard loss, and on third-and-13, UND cornerback Dallas Rysavy stopped an attempted reverse for a 14-yard loss. On fourth down and 27, the Sioux stopped Pitt State quarterback Brian Hutchins to take over on downs with 1:17 to play. Five plays later UND ran out the clock to end the game.

UND tied the score 14-14 with 1:52 to play in the third quarter on a 27-vard touchdown pass from Clay Wagner to Aaron Schramm.

Pittsburg State held a 7-0 halftime lead after scoring on a 10-yard pass from Brian Hutchins to Paul Sparkman with 11 seconds to play in the first quarter.

The Sioux tied it, 7-7, with 11:05 to play in the third quarter when Wagner connected with Tom Hagert on a 41-yard TD pass.


The Gorillas took a 14-7 lead with 4:29 to play in the third guarter on a two-vard run by Hutchins.

The game took just 2:27 to play, as both teams relied heavily on their rushing prowess to keep the clock moving. UND rushed 46 times for 230 yards, while Pitt State ran 51 times for 259 yards.

The Sioux attempted just 23 passes on the afternoon, and the Gorillas threw just six times.

Burnell had 191 rushing yards on 32 carries for UND, while Pitt State's Joey Tobin had 125 rushing yards on 21 carries.

NOTES: UND snapped a three-game postseason losing streak ... The game was played on a sunny day with a game-time temperature of 41 degrees and a south wind gusting between 10 and 20 miles per hour ... The last time UND played host to a playoff game was in 1975 against Livingston.



BOX SCORE						
Score PSU UND	1 7	2 0	3 7 14	-	T 14 17	

ATTENDANCE: 3,759 SCORING SUMMARY

Hutchins 10 pass to Sparkman (Wood kick) UND Wagner 41 pass to Hagert (Dahlem kick) Hutchins 2 run (Wood kick) Wagner 27 pass to Schramm PSU (Dahlem kick) Dahlem 31 field goal

TEAM STATISTICS	PSU	UND
First Downs	17	21
Rushes-Yards	51-235	46-210
Passing Yards	34	180
Plays-Total Off.	57-269	69-390
Passing (C-A-I)	3-6-1	14-23-0
Fumbles-Lost	0-0	3-0
Penalties-Yds	3-14	4-45
Punts-Average	4-41	2-41

INDIVIDUAL STATISTICS

Rushing: PSU Tobin 21-125, Fairchild 6-60, Hutchins 17-47, Gaines 6-17, Klinge 1-(-14). UND Burnell 32-191, Almlie 2-15, Wagner 10-3,

Passing: PSU Hutchins 3-6-1 for 34 and 1 TD. **UND** Wagner 11-18-0 for 151 and 2 TD, Coghlan 3-5-0 for 29 and 0 TD.

Receiving: PSU Sparkman 2-15, Ropp 1-19. **UND** Hagert 5-72, Schramm 4-55, Schwab 2-28, Burnell 2-17, Leingang 1-8.

(9) NORTH DAKOTA 54 (12) MANKATO STATE.....21

November 27, 1993 • Memorial Stadium • Grand Forks, N.D.

QUARTERFINALS, NCAA DII PLAYOFFS

GRAND FORKS, N.D. - UND guarterback Clay Wagner threw for 294 yards and a school playoffrecord five touchdown passes (broken in 2001) to lead the Fighting Sioux to a 54-21 quarterfinal playoff win over Mankato State at Memorial

It was a cold day in Grand Forks, with the gametime temperature just 15 degrees, but both teams' offenses were hot. The Sioux racked up 481 total offensive yards, while the Mavericks tallied 373 yards of their own in total offense.

Another factor in the game was turnovers, with Mankato State committing seven to just one by

The win advanced North Dakota (10-2) to the NCAA semifinals against Indiana (Pa.) (12-0).

The Sioux jumped out to a 21-0 lead on Mankato State and led 41-7 after three quarters to all but clinch the victory. Both teams scored two touchdowns in the fourth quarter.

UND started fast, scoring on its opening drive on a 29-yard screen pass from Wagner to running back Shannon Burnell.

The Mavericks, meanwhile, threw interceptions on their first two possessions, but the Sioux did not capitalize on those turnovers.

With UND leading 14-0 in the second quarter, the Mavericks fumbled the ball away on their own 33-yard line, and this time UND took advantage of the miscue, with Wagner throwing a 29-yard pass to Tom Hagert for a touchdown.

It was one of three touchdown catches on the day for Hagert, who on the afternoon totaled 156 yards on eight receptions.

After Mankato State scored on an impressive 15-play drive to make it 21-7. UND took just two plays to make it 28-7 when Wagner found Hagert in the end zone for a 40-yard touchdown

A 29-yard field goal by Sioux kicker Darcy Dahlem made it 31-7 with 14:05 to play in the third quarter, and then Wagner and Hagert combined for their third touchdown, this time a 41-yarder with 7:32 to play.


Dahlem's second field goal of the day, a 32-yarder, made it 41-7 after three.

Among the game's defensive standouts were Sioux cornerbacks Brent Johnson and Dallas Rysavy. Johnson had two interceptions and eight total tackles, and Rysavy had nine total tackles and one pass breakup.

Burnell had 126 rushing yards on 24 carries. It was Burnell's third consecutive 100-yard rushing game in the playoffs.

Mavericks' quarterback Jamie Pass, a Harlon Hill Award finalist, threw for 215 yards and was also Mankato State's leading rusher, with 90 yards on 14 carries

NOTES: UND held the ball for 34:32 to 25:28 for



BOX SCORE					
Score MSU UND	1 0 7	2 7 21	3 0 13	4 14 13	T 21 54
SCORING SUMMARY			AT1	TENDA	NCE: 3.047

UND Wagner 29 pass to Burnell (Dahlem kick) UND Burnell 6 run (Dahlem kick) Wagner 29 pass to Hagert UND (Dahlem kick) MSU Pass 22 pass to Nelson (Navitsky kick) Wagner 40 pass to Hagert

UND (Dahlem kick) Dahlem 29 field goal Wagner 41 pass to Hagert (Dahlem kick)
Dahlem 32 field goal UND

MSU Pass 5 pass to Erickson (Navitsky kick) Erickson 3 run (Navitsky kick) Wagner 4 pass to Leingang (Dahlem kick)

Sorenson 2 run (kick UND

blocked) TEAM STATISTICS MSU UND First Downs Rushes-Yards 28-135 45-178 Passing Yards Plays-Total Off. Passing (C-A-I) 238 303 86-373 76-481 18-31-0 28-58-5 Fumbles-Lost 1-1 3-22 2-2 8-50 Penalties-Yds Punts-Average

INDIVIDUAL STATISTICS
Rushing: MSU Pass 14-90, Erickson 10-44, Skow 3-9, Hebgen 1-(-8). **UND** Burnell 24-126, Mayer 9-19, Almlie 3-16, Sorenson 4-11, Thorstenson 2-7, Langer 1-2,

Passing: MSU Pass 25-52-5 for 215 and 2 TD, Hebgen 3-6-0 for 23 and 0 TD. UND Wagner 17-30-0 for 294 and 5 TD, Coghlan 1-1-0 for 9 and 0 TD.

Receiving: MSU Erickson 8-41, Davis 7-55, Spikner 6-61, Nelson 3-41, Kelly 2-21, Kayser 1-14, Merritt 1-5.

1-14, Merritt 1-5. **UND** Hagert 8-156, Leingang 4-55, Burnell 2-31, Schwab 1-41, Borchardt 1-9, Almlie 1-7, Schramm 1-4



December 4, 1993 • George P. Miller • Indiana, Pa.

SEMIFINALS, NCAA DII PLAYOFFS

INDIANA, Pa. – UND's 1993 playoff run came to an end on a muddy field in Indiana, Pa., as fourth-ranked IUP opened up a 21-0 lead and did not allow the Sioux to get on the scoreboard until there were just 24 seconds remaining in the game.

Like the Sioux did a week earlier against Mankato State, IUP dominated the time of possession, holding the ball for 36:46 to UND's 23:14. The Indians ran 72 offensive plays to just 52 for the Sioux

IUP raised its record to 13-0 and advanced to the national championship game the following week in Florence, Ala., where the Indians lost to North Alabama. UND ended its season with a 10-3 record.

IUP got all the points it needed on the opening drive of the game, when running back Michael Mann, a Harlon Hill Award finalist, scored on a four-yard run to cap a 12-play drive. Mann carried seven times for 28 yards on the drive. Indians' kicker Michael Geary kicked the extra point to make it 7-0 with 9:27 to play in the guarter.

UND came right back with an impressive possession of its own, but its 17-play drive ended with no points when Sioux kicker Darcy Dahlem missed a 22-yard field goal. The drive took 8:03.

UND then forced IUP to punt, but the Sioux fumbled on the return, and the Indians capitalized on the turnover by scoring on a 10-yard pass from quarterback Scott Woods to Derrick Smith, making it 14-0 with 12:20 to play in the half.


The Sioux managed just one first down and 25 yards in their next two possessions, and IUP upped its lead to 21-0 on an eight-yard pass from Woods to Scott McLellan with 54 seconds left in the half

The only scoring in the second half came on UND's final drive of the game. Trailing 21-0 with 3:15 to play, North Dakota moved 83 yards in nine plays, with Sioux quarterback Clay Wagner completing a 24-yard touchdown pass to wide receiver Josh Ostby with 27 seconds left. Dahlem's extra point attempt was blocked.

UND attempted an onside kick, but IUP recovered and kneeled down on the game's final play to run out the clock.

Mann was held to just 58 yards on 17 carries, but IUP's Willie Dodson ran for a game-high 83 yards on 19 carries. Woods completed 19 of 27 passes for 171 yards.

For UND, Shannon Burnell's streak of rushing for 100 yards in three consecutive playoff games came to an end, as Burnell was limited to 48 yards on 10 carries.



BOX SCORE						
Score	1	2	3	4	T	
UND	0	0	0	6	6	
IUP	7	14	0	0	21	

SCORING SUMMARY ATTENDANCE: 3,759

IUP Mann 4 run (Geary kick)
IUP Woods 10 pass to Smith
(Geary kick)
IUP Woods 8 pass to McClellan
(Geary kick)
UND Wagner 24 pass to Ostby
(kick blocked)

TEAM STATISTICS	UND	IUP
First Downs	12	20
Rushes-Yards	23-53	45-154
Passing Yards	149	171
Plays-Total Off.	52-202	72-325
Passing (C-A-I)	15-29-1	19-27-0
Fumbles-Lost	1-1	0-0
Penalties-Yds	1-15	4-45
Punts-Average	5-35	4-38

INDIVIDUAL STATISTICS

Rushing: UND Burnell 10-48, Mayer 1-12, Almlie 2-8, Sorenson 5-3, Wagner 5-(-18). IUP Dodson 19-83, Mann 17-58, Glass 3-6, Woods 5-5, Campolo 1-2.

Passing: UND Wagner 15-29-1 for 149 and 1 TD. **IUP** Woods 19-27-0 for 171 and 2 TD.

Receiving: UND Leingang 4-23, Schramm 3-44, Hagert 3-29, Mayer 2-21, Ostby 1-24, Burnell 1-13, Sorenson 1-(-5). IUP McClellan 4-48, J. Smith 4-38, Turner 3-21,

IUP McClellan 4-48, J. Smith 4-38, Turner 3-21, Mann 2-20, D. Smith 2-18, Glass 2-13, Campolo 1-11, Dodson 1-2.

November 19, 1994 • Memorial Stadium • Grand Forks, N.D.

FIRST ROUND, NCAA DII PLAYOFFS

GRAND FORKS, N.D. – UND quarterback Clay Wagner threw three touchdown passes and Sioux running back Ross Almlie ran for 174 yards to lead North Dakota to an 18-6 win over Northeast Missouri in the first round of the 1994 NCAA Division II playoffs at Memorial Stadium.

The win was the seventh in a row for the Sioux and their 13th home win in their past 14 home games.

UND (9-2) advanced to play North Dakota State in the Division II quarterfinals, while Northeast Missouri finished its season with an 8-3 mark.

The Sioux opened the scoring when Wagner threw a 14-yard touchdown pass to receiver Josh Ostby with 12:11 to play in the first quarter. It was the seventh consecutive game in which Ostby caught a touchdown pass. UND kicker Juan Gomez-Tagle's extra-point attempt was blocked.

Still leading 6-0, the Sioux got on the board again early in the second quarter. UND cornerback Brent Johnson intercepted a pass by Bulldogs' quarterback Mike Vaughn at Northeast Missouri's 38-yard line and returned it 11 yards to the 27-yard line.

UND scored on its third play after the turnover when Wagner threw a 24-yard scoring pass to sophomore running back Tom Langer It was Langer's first career touchdown. A two-point conversion pass attempt failed, and UND led 12-0 with 12:58 to play in the half.

The Bulldogs narrowed the score to 12-6 on a three-yard run by tailback Jarrett Anderson on Northeast Missouri's first drive of the second half. Kicker Scott Rudel's extra point attempt was no good.

UND regained its 12-point lead on its next drive. A short kickoff was brought back by Sioux return man James Cheatham to UND's 41, and UND moved downfield in just six plays. Langer ran up the middle for 20 yards to the Northeast Missouri 36, and then Wagner connected with junior wide receiver Jeff McElroy on a 16-yard touchdown pass with 10:39 to play in the third. Once again, a two-point conversion pass attempt failed, and the 18-6 score held up for the remainder of the game.

The Bulldogs moved into UND territory three times, but could get no closer than the Sioux 26, and each time the UND defense held.

UND noseguard Mark Callahan had 14 total tackles (five solo), including one quarterback sack, and linebacker Tim Tibesar had 11 total tackles (four solo).

Anderson, a Harlon Hill Award finalist, had 147 yards rushing on 36 carries and Northeast Missouri tight end led all receivers with six catches for 63 yards.



			A Company of the Comp			
		Е	ox s	CORE		
Score NE Miss UND	souri	1 0 6	2 0 6	3 6 6	4 0 0	T 6 18
SCORING SUMMARY ATTENDANCE: 3,52 UND Wagner 14 pass to Ostby (kick blocked)						
UND	Wagi (pass	ner 2 faile	4 pass d)	s to La	anger (failed)	

Wagner 16 pass to McElroy (pass failed)

TEAM STATISTICS First Downs	NEM 20	UND 18
Rushes-Yards	49-172 115	41-240 80
Passing Yards Plays-Total Off.	82-287	59-320
Passing (C-A-I) Fumbles-Lost	13-33-1 1-1	8-18-1 4-2
Penalties-Yds Punts-Average	3-15 3-25	1-5 3-24

INDIVIDUAL STATISTICS

Rushing: NEM Anderson 36-147, Cross 10-28, 2-(-1), Scott 1-(-2). UND Almile 27-174, Langer 3-30, Thorstenson 3-20, Erickson 3-16, Wagner 5-0.

Passing: NEM Thompson 11-29-0 for 105 and 0 TD, Vaughn 2-4-1 for 10 and 0 TD. UND Wagner 8-18-1 for 80 and 3 TD.

Receiving: NEM Copeland 6-63, Koltz 2-16, Anderson 2-15, Bray 2-10, Bramon 1-11. UND McElroy 3-20, Ostby 2-21, Langer 1-24, Schwab 1-9, Leingang 1-6.



(12) NORTH DAKOTA 14 NORTH DAKOTA STATE......7

November 26, 1994 • Memorial Stadium • Grand Forks, N.D.

SECOND ROUND, NCAA DII PLAYOFFS

GRAND FORKS, N.D. - It took 100 years of football for both North Dakota and North Dakota State to meet in the postseason, but the first contest lived up to the hype. The No. 12 Fighting Sioux struck for a pair of scores in the second quarter to defeat North Dakota State, 14-7, in the second round of the 1994 NCAA Division II playoffs at Memorial Stadium.

The victory extended a number of streaks for the Sioux, notching the third straight victory over their I-29 rivals and collecting the eighth consecutive overall victory.

UND (10-2) will advance to Florence, Ala. to battle North Alabama in the semifinals, as the Sioux look to play for the national championship for the first time in program history.

Running back Ross Almlie was the spark for the offense on a cold day at Memorial Stadium, rushing 32 times for 128 yards and a score to help lead the Sioux to victory. Battling harsh winds, quarterback Clay Wagner completed only nine of his 20 passes, but found the endzone from a yard out for the game-winning score.

The UND defense stood tall against the vaunted rushing attack for the Bison, allowing only one score and forcing four turnovers in the win.

After a pair of punts to open the day, NDSU opened the scoring with an 11-play, 66-yard drive that was capped off by a Robert Hyland touchdown plunge from a vard out to put the Bison in front, 7-0, after one quarter.


Early in the second quarter, UND finally pieced a drive together. A couple of Wagner completions put the ball into NDSU territory before the QB found Jeff McElroy for 13 yards to put the Sioux inside the red zone. Almlie capped off the drive by bouncing a run outside and into the endzone from 4-yards out to knot the game at seven.

Tied at seven, the Sioux defense came up with a big turnover late in the second quarter. David Hillesheim hopped on a loose ball and put the Sioux in scoring position at the NDSU 14. From there, it took only four plays for Wagner to find Ryan Leingang with a touchdown pass to put UND in front, 14-7, at the end of the first half.

The Sioux buckeled down on defense again early in the second half, forcing a pair of turnovers to hault two promising drives for the Bison. With NDSU on the UND 24, Jason Warner came up with a big stop on 4th-and-2 before James Cheatham intercepted a Hyland pass at the UND 22 a drive later to keep the Bison off the give the Bison only 1:24 of game to work with. scoreboard.

On the opening drive of the fourth quarter, NDSU marched into the red zone again looking to tie the game. After a holding penalty pushed the Bison back to the 35, Hyland was picked off for the second time, this one by Robb Berthiaume, at the UND 5 to swing the momentum back towards the Sioux.

Moments later, Wagner couldn't handle the snap and gave the ball right back to the Bison; however, Warner came up with another huge stop on fourth down to end the Bison drive just outside the red zone.



BOX SCORE						
Score	1	2	3	4	т	
NDSU	7	0	0	0	7	
UND	0	14	0	0	14	

SCORING SUMMARY ATTENDANCE: 10,060 NDSU Hyland 1 run (Millfors kick) Almlie 4 run (Gomez-Tagle kick)

Leingang 1 pass from Wagner (Gomez-Tagle kick)

TEAM STATISTICS First Downs Rushes-Yards Passing Yards Plays-Total Off. Passing (C-A-I) Fumbles-Lost Penalties-Yds	NDSU 12 55-172 55 69-227 4-14-2 1-1 4-28	UND 15 41-137 102 61-239 9-20-1 2-2 1-2
Punts-Average	3-112	4-124

INDIVIDUAL STATISTICS

Rushing: NDSU Hyland 24-86, Roller 12-40, Miller 12-28, Wilson 6-15, Toth 1-3. UND Almlie 32-128, Langer 2-4, Wagner 4-(-3), Thorstensen 2-6, Sorenson 1-2,

Passing: NDSU Hyland 4-14-2 for 55 and 0 TD. UND Wagner 9-20-1 for 102 and 1 TD.

Receiving: NDSU Holm 2-31, Swanson 1-9,

UND Leingang 3-43, McElroy 3-31, Langer 1-12, Garry 1-11, Schwab 1-5.

UND couldn't tack onto its lead, with Juan Gomez-Tagle missing from 38-yards, but the Sioux drained nearly six minutes off the clock to

NDSU couldn't muster a first down and Wagner knelt down to run off the clock and give the Sioux the victory.

(3) NORTH ALABAMA......35 (12) NORTH DAKOTA7

December 3, 1994 • Braly Municipal Stadium • Florence, Ala.

SEMIFINALS, NCAA DII PLAYOFFS

FLORENCE, Ala. - No. 3 North Alabama scored the game's first 35 points and held No. 12 North Dakota off the scoreboard until the final 1:39 of the contest to defeat the Sioux, 35-7, in the semifinals of the NCAA Division II playoffs.

The Lions moved to 12-1 and will advance to the NCAA DII National Championship game while the Sioux's season comes to an end with a 10-3 record

Saturday marked the second straight season that UND has advanced to the semifinals, but once again ran into a muddy field and a stout defense.

UNA dominated on all three phases of the game, holding the ball for 40:19 of the contest compared to just 19:41 for the Sioux. The Lions also racked up 443 yards of offense on 79 plays while holding UND to just 182 on 50 snaps.

After a rough day through the air for Clay Wagner, backup quarterback Kevin Klanchar had a strong day off the bench by throwing for 89 yards and a touchdown on 7-of-12 passing.


Michael Edwards torched the Sioux in multiple ways in the win for UNA, striking for a pair of touchdowns. He opened the game with an 88yard kick return for a score before hauling in a 31-yard strike in the third quarter to cap off the scoring for the home squad. For the game, Edwards finished with over 200 all-purpose vards.

North Alabama scored on three of its first four drives of the game, capitalizing on a pair of Wagner interceptions to jump out to a 13-0 lead early in the second quarter.

The Lions added another pair of touchdowns in the second quarter to carry a 28-0 lead into the halftime break.

After another UNA score to extend the advantage to 35 heading the fourth, Klanchar engineered the best drive of the afternoon for the Sioux late in the contest. UND marched 87 yards on just seven plays, capped off by a 17yard pass to Jeff Erickson to put the Sioux on the board late in the contest.

North Dakota's season ends with a 10-3 record and a second straight trip to the semifinals for the first time in school history.



BOX SCORE

Score	1	2	3	4	т
JND	0	0	0	7	7
JNA	10	18	7	0	35

SCORING SUMMARY ATTENDANCE: 5,694 Edwards 88 kick return (Stoddard kick) UNA Stoddard 37 field goal UNA UNA Stoddard 21 field goal UNA Jones 6 run (Edwards run) Brooks 1 run (Stoddard kick) UNA Edwards 31 pass from Manley (Stoddard kick) UNA

Erickson 17 pass from Klanchar (Gomez-Tagle kick) UND

TEAM STATISTICS	UND	UNA
First Downs	8	22
Rushes-Yards	20-53	59-249
Passing Yards	129	194
Plays-Total Off.	50-182	79-443
Passing (C-A-I)	12-30-2	12-20-0
Fumbles-Lost	2-2	2-0
Penalties-Yds	5-38	9-76
Punts-Average	7-282	4-135

INDIVIDUAL STATISTICS

Rushing: UND Almlie 14-43, Klanchar 3-8, Wagner 2-2, Erickson 1-0. UNA Jones 15-54, Lamar 5-53, Manley 6-43, Brooks 11-33, Storey 9-31, Groom 3-13, Gross

Passing: UND Klanchar 7-12-0 for 89 and 1 TD, Wagner 5-18-2 for 40 and 0 TD. **UNA** Gross 7-14-0 for 126 and 0 TD, Manley 5-6-0 for 68 and 1 TD.

Receiving: UND Langer 1-44, Leingang 4-35, Erickson 1-17, Garry 2-13, Almlie 2-10. **UNA** Edwards 5-119, Groom 2-36, Malone 3-27, Hayes 1-7, Jones 1-5.



November 18, 1995 • Memorial Stadium • Grand Forks, N.D.

FIRST ROUND, NCAA DII PLAYOFFS

GRAND FORKS, N.D. - UND opened up a 10-0 lead after the first quarter, but North Dakota State scored 41 unanwered points and went on to defeat the Sioux 41-10 in the first round of the playoffs.

UND finished its season with a 9-2 record, while NDSU raised its mark to 10-2 and went on to lose to Pitt State in the playoff quarterfinals.

For the Bison, the win avenged a 21-7 loss to the Sioux two weeks earlier at Memorial Stadium.

NDSU's offense rolled up 297 rushing yards on 55 carries and added 116 yards through the air for 413 total yards, more than double UND's 200 net offensive yards.

A pair of freshmen - quarterback Kevin Feeney and running back Reggie Scott – did most of the damage for the Bison. Feeney had 27 carries for 135 yards and completed 10 of 11 passes for 116 yards. Scott had 155 rushing yards on 27 carries and also caught four passes for 21 yards.


UND scored first after a 14-play, 62-yard drive with a 20-yard field goal by Juan Gomez-Tagle with 5:52 to play in the first quarter, UND freshman running back Phillip Moore carried nine times for 54 yards on the drive.

The Sioux then forced the Bison to punt after just three plays, and on first-and-10 from the UND 38, Sioux quarterback Kevin Klancher hit wide receiver Josh Ostby on a 53-yard pass and an NDSU personal foul put the ball on the fouryard line. Moore scored on the next play on a four-yard run up the middle, and Gomez-Tagle kicked the extra point to make it 10-0 with 3:17 remaining in the first quarter.

UND managed just 84 yards after that, however, while NDSU got four touchdown runs from Feeney and two from Scott.

The leading tackler in the game for North Dakota was left end David Hillesheim, who had 11 tackles (all solo). Sioux linebackers Tim Tibesar and Jason Mitchell each had nine tackles.

NOTES: This was UND's fourth straight season to appear in the NCAA playoffs. The game was played under sunny skies and a 35-degree temperature with a SE win blowing from 10-20 miles per hour.



BOX SCORE

Score	1	2	3	4	Т
NDSU	0	14	14	13	41
UND	10	0	0	0	10

SCORING SUMMARY ATTENDANCE: 5,595

UND	Gomez-Tagle 20 field goal
UND	Moore 4 run (Gomez-Tagle kick)
NDSU	Feeney 2 run (Marma kick)
NDSU	Scott 22 run (Marma kick)
NDSU	Feeney 3 run (Marma kick)
NDSU	Scott 25 run (Marma kick)
NDSU	Feeney 1 run (kick failed)
NDSU	Feeney 5 run (Marma kick)

TEAM STATISTICS First Downs Rushes-Yards Passing Yards Plays-Total Off. Passing (C-A-I) Fumbles-Lost Penalties-Yds	NDSU 23 55-297 116 66-413 10-11-0 0-0 3-15	8 25-85 115 44-200 9-19-0 0-0 2-10
Punts-Average	2-32	5-27

INDIVIDUAL STATISTICS

Rushing: UND Moore 16-75, DelDotto 3-5, Klancher 5-1, McElvoy 1-4. NDSU Feeney 27-135, Scott 23-155, Roller 5-7.

Passing: UND Klancher 9-19-0 for 115 and 0 TD. NDSU Feeney 10-11-0 for 116 and 0 TD.

Receiving: UND Ostby 3-72, McElroy 3-15, Kleinsasser 1-16, Moore 1-8, Langer 1-4. NDSU Scott 4-21, Swanson 2-35, Gidley 2-13, Artz 1-27, Heismeyer 1-20.

(6) NORTHERN COLORADO 52 (7) NORTH DAKOTA 24

November 21, 1998 • Nottingham Field • Greeley, Colo.

FIRST ROUND, NCAA DII PLAYOFFS

GREELEY, Colo. - North Dakota's fifth NCAA playoff appearance of the decade started with a first-half shootout and ended in a defensive struaale.

In the end, UND did not have enough weapons as Northern Colorado came away with the firstround victory in a game that saw each team rack up more than 500 yards of total offense (UND 507. UNC 520)

North Dakota's season came to an end with the Sioux posting an 8-3 overall record. Northern Colorado, bidding for its third consecutive national title, upped its record to 11-1, but were defeated the next week in the quarterfinals by eventual national champion Northwest Missouri

Most of the scoring took place in the first quarter, with Northern Colorado leading 28-14 after one. The Bears got two touchdowns in the game's first 5:25, but UND cut the score to 14-7 when Sioux quarterback Sean Greenwaldt hit wide receiver Mike Juhasz on a 40-yard touchdown pass with 7:44 to play in the first quarter.

Northern Colorado scored on its third consecutive drive, though, when quarterback Corte McGuffey ran it in from 14 yards with 5:31 to play in the first.

UND was forced to punt on its next possession and Bears return man Keith Grable returned the punt 60 yards to the Sioux seven-yard line. McGuffey hit Dillan Micus for a touchdown pass on the next play and the extra point made it 28-7 with 2:47 left in the first quarter.

The Sioux then came back with an impressive drive that ended with a 31-yard touchdown pass from Greenwaldt to Phillip Moore. The extra point made the score 28-14, and that's how the quarter ended.

UNC continued its offensive onslaught in the second guarter, outscoring the Sioux 14-10 to take a 42-24 halftime lead


In all, Northern Colorado scored touchdowns on its first five possessions and on six out of seven possessions in the first half.

The Bears added a field goal and touchdown in the second half to conclude the scoring.

Greenwaldt threw for 229 yards and three touchdowns, two to Juhasz, who caught four passes for 119 yards.

UND running back Phillip Moore rushed 25 times for 155 yards in his final game, the 25th time in his career he topped the century mark.

NOTES: UND posted a 22-3 record when Moore ran for 100 or more yards in a game.



BOX SCORE

Score	1	2	3	4	T
UND	14	10	0	0	24
UNC	28	14	3	7	52

SCORING SUMMARY ATTENDANCE: 7 312

McGuffey 23 pass to Zuniga (Schauer kick) Brown 34 run (Schauer kick) UND Greenwaldt 40 pass to Juhasz (Peterka kick)

UNC McGuffey 14 run (Schauer kick) McGuffey 7 pass to Micus (Schauer kick) UNC UND Greenwaldt 31 pass to Moore (Peterka kick)

McGuffey 20 pass to Micus (Schauer kick) UND Greenwaldt 19 pass to Juhasz (Peterka kick) UND Peterka 24 field goal McGuffey 3 pass to Zuniga

(Schauer kick) HINC Schauer 22 field goal UNC McGuffey 3 pass to Micus (Schaue

UNC

KICK)		
TEAM STATISTICS	UND	UNC
First Downs	24	28
Rushes-Yards	43-219	34-243
Passing Yards	288	277
Plays-Total Off.	90-507	74-520
Passing (C-A-I)	18-47-2	22-40-1
Fumbles-Lost	4-1	0-0
Penalties-Yds	5-57	4-47
Punts-Average	3-42	5-45

INDIVIDUAL STATISTICS

Rushing: UND Moore 25-155, Kleinsasser 4-34, Zaun 4-15, Stein 2-7, Faul 1-7, Greenwaldt 7-1. UNC Wyeth 7-57, McGuffey 11-57, Brown 7-55, Chicarelli 6-44, Micus 1-26, Pepper 2-4.

Passing: UND Greenwaldt 14-34-2 for 229 and 3 TD. Stein 4-13-0 for 59 and 0 TD. **UNC** McGuffey 22-39-1 for 277 and 5 TD, Brinkerhoff 0-1-0 for 0 and 0 TD.

Receiving: UND Schleusner 5-60, Juhasz 4-119, Moore 2-33, Kleinsasser 2-32, Zaun 2-16, Perkerewicz 1-16, Thielges 1-11, Sedlacek 1-1. UNC Micus 7-76, Zuniga 3-54, Moody 3-36, Richards 3-23, Lonergan 2-17, Wyeth 1-23, Grable 1-19, Chicarelli 1-18, Casco 1-11.



November 20, 1999 • Rickenbrode Stadium • Marvville, Mo.

FIRST ROUND, NCAA DII PLAYOFFS

MARYVILLE, Mo. - North Dakota's sixth NCAA playoff appearance of the 90s decade looked promising as the Fighting Sioux took a 13-0 halftime lead to the locker room.

Northwest Missouri State mounted a comeback, however, scoring 13 points in the second half and sending the game to overtime tied at 13.

UND's season ended when David Jansen scored on a 1-yard plunge and the Sioux were unable to answer

North Dakota's season ended with a 9-2 overall record, while Northwest Missouri raised its record to 11-1 and went on to win the national

UND got the scoring started when cornerback Brant Grimes returned a blocked field goal 66 yards for a touchdown with 3:56 to play in the first quarter. Cameron Peterka kicked the extra point to make it 7-0 and then added two second quarter field goals to give the Sioux a 13-0 halftime lead.

The Bearcats narrowed the margin to 13-7 on a big special teams play of their own when Tony Miles scored on a 64-yard punt return with 12:34 to play in the third quarter.

UND was still leading 13-7 late in the third quarter, but Northwest Missouri put together a nine-play, 51-yard drive that ended with a 46vard field goal by David Purnell That made it 13-10 with 2:14 to play in the third quarter.

The Bearcats tied it with 10:19 to play in the game on another field goal by Purnell, this time from 36 vards out.


Neither team managed any solid scoring chances the remainder of regulation time, and that sent the game to overtime, marking the first time UND was involved in a playoff game that

The Bearcats got the ball first, starting at the UND 25-yard line per NCAA rules. Faced with a third down and 11 to go, the Bearcats called a timeout. After conferring on the sidelines, quarterback Travis Miles hit Tony Miles on a 10-yard pass and on fourth and one, Tucker Woolsey ran for two yards and a first down on the UND 14-yard line.

Jansen then rushed for 11 yards to the threevard line and on third and goal from the one. Jansen ran it in, and Purnell's extra point made it 20-13.

UND got the ball next, but on a fourth and eight play from the Northwest Missouri State 23-yard line, Sioux quarterback Tony Stein's pass to Mike Juhasz was incomplete, ending UND's season.

NOTES: UND sophomore Jed Perkerewicz ran for 141 yards on 30 carries, and Jansen ran for 115 yards on 24 carries for Northwest Missouri



BOX SCORE

Score	1	2	3	4	OT	Т
UND	7	6	0	0	0	13
NWMSU	0	0	10	3	7	20

SCORING SUMMARY ATTENDANCE: 5,595

UND Grimes 66 missed FG return (Peterka kick) UND Peterka 23 field goal UND Peterka 27 field goal Miles 64 punt return (Purnell kick) NWM Purnell 46 field goal Purnell 36 field goal Jansen 1 run (Purnell kick)

TEAM STATISTICS NWMSU	UND	
First Downs	14	19
Rushes-Yards	47-185	37-130
Passing Yards	109	221
Plays-Total Off.	71-294	80-351
Passing (C-A-I)	9-24-2	20-43-3
Fumbles-Lost	2-1	3-2
Penalties-Yds	4-42	6-43
Punts-Average	9-29	5-33

INDIVIDUAL STATISTICS

Rushing: UND Perkerewicz 30-141, Stein 4-18, Zaun 6-16, Faul 7-10. NWMSU Jansen 24-115, Tony Miles 2-24

Woolsey 2-5, Team 1- (-4), Travis Miles 8- (-10).

Passing: UND Stein 9-24-2 for 109 and 0 TD. NWMSU Travis Miles 20-42-3 for 221 and 0 TD, LeBlanc 0-1-0 for 0 and 0 TD.

Receiving: UND Juhasz 4-50, Schleusner 3-33, Headley 2-26. **NWMSU** Tony Miles 11-147, Holmes 3-28,

Jansen 3-25, George 1-9, Comer 1-7, Maus 1-5.

(4) NORTH DAKOTA 42 (13) WINONA STATE.....28

November 17, 2001 • Alerus Center • Grand Forks, N.D.

FIRST ROUND, NCAA DII PLAYOFFS

GRAND FORKS, N.D. – UND quarterback Kelby Klosterman tied an NCAA Division II playoff record by throwing six touchdown passes-four to Sioux wide receiver Jesse Smith-to lead North Dakota to a 42-28 win over Winona State in the first round of the NCAA Division II Football Championship playoffs.

The Sioux (11-1) advanced to the NCAA quarterfinals and will play host to Pittsburg (Kan.) State (11-1). Winona State finished its season with a 10-2 record

Klosterman's six TD passes tied the NCAA Division II single-game playoff record set by Portland State's Darren Del'Andrae in a threeovertime game in 1989 and equaled by UC Davis's J.T. O'Sullivan in 2000.

Smith, who caught six passes for 133 yards, tied an NCAA Division II single-game playoff record with his four touchdown receptions. That mark has been achieved three times previously. It was first reached by Lehigh's Steve Kreider in 1977, and later accomplished by West Chester's Scott Asman in a three-overtime game in 1989 and West Chester's Brian Penacale in 1994.

UND took the opening kickoff and drove for a touchdown with a 12-play, 77-yard drive. The drive was capped by a 10-yard Klosterman touchdown pass to tight end John Kyvig. Klosterman then threw a 2-vard TD pass to Kyvig that made it 14-0 with 3:22 to play in the guarter.


Winona State scored its first touchdown on a one-yard run by quarterback Bruce Carpenter, but a 19-yard touchdown pass from Klosterman to Smith upped UND's lead to 21-7 with 3:26 to play in the half.

Winona State responded with a nine-play, 74yard drive capped by a five-yard touchdown pass from Carpenter to Adam Lilla with 21 seconds to play in the half, making it 21-14 at

UND extended its lead to 28-14 with 5:35 to play in the third when Klosterman threw a 16-yard touchdown to Smith, but the Warriors narrowed the score to 28-21 when Carpenter hit Lilla on a 64-yard touchdown pass with 4:17 left in the third

Less than two minutes later. Klosterman threw a 39-yard touchdown pass to Smith with 2:49 to play in the quarter, making it 35-21, and the duo connected one more time to conclude UND's scoring. Winona State closed the scoring on a 2-vard touchdown pass from Carpenter to Lilla with 26 seconds to play.

NOTES: UND gained a season-high 508 yards of total offense in the game ... Winona State linebacker Jake Tietje led all players with 13 tackles (12 solo). UND's Eric Schmidt had seven solo tackles and five pass breakups ... UND's 42 points was the highest total ever recorded by the Sioux in 16 playoff games ... Perkerewicz's 100yard game was the 12th of his career (second in the playoffs) ... Klosterman's 27 completions was a career high ... Klosterman's six touchdown passes is a UND playoff record and matched the Sioux regular season single-game mark that was set by Corey Colehour in 1966 ... Kyvig's twotouchdown game was the first of his career.



BOX SCORE

core	1	2	3	4	Т
NSU	0	14	7	7	28
JND	14	7	14	7	42

SCORING SUMMARY ATTENDANCE: 6,700 UND Klosterman 10 pass to Kyvig (Peterka kick)

Klosterman 2 pass to Kyvig (Peterka kick) Carpenter 1 run (Opgenorth kick) WSU Klosterman 19 pass to Smith (Peterka kick) UND

WSU Carpenter 5 pass to Lilla (Opgenorth kick) UND Klosterman 16 pass to Smith (Peterka kick)

Carpenter 64 pass to Lilla (Opgenorth kick) WSU UND Klosterman 39 pass to Smith (Peterka kick) UND Klosterman 32 pass to Smith

(Peterka kick) WSU Wrobel 2 pass to Lilla

(Opgenorth

UND

TEAM STATISTICS wsu UND First Downs Rushes-Yards 35-140 40-167 Passing Yards 64-339 72-508 Plays-Total Off. Passing (C-A-I) 15-29-0 27-32-1 Fumbles-Lost 1-0 5-54 11-82 Penalties-Yds Punts-Average 5-46 2-43

INDIVIDUAL STATISTICS

Rushing: WSU Jepsen 8-43, Wrobel 3-32, Curtin 7-25, Williams 3-17, Walch 7-14, Carpenter 7-9. UND Perkerewicz 26-143, Klosterman 6-49, Larson 4-12, Graf 1-(-2), Schwenzfeier 1-(-5).

Passing: WSU Carpenter 13-25-0 for 177 and 2 TD Wrobel 2-4-0 for 22 and 1 TD UND Klosterman 27-32-1 for 341 and 6 TD.

Receiving: WSU Lilla 7-119, Samp 5-74, Curtin 1-3, Hynes 1-3, Hartung 1-0. UND Schleusner 7-62, Smith 6-133, Graf 5-35, Ahlers 3-62, Kyvig 3-15, Perkerewicz 2-12,



(4) NORTH DAKOTA38 (6) PITTSBURG STATE

November 24, 2001 • Alerus Center • Grand Forks, N.D.

QUARTERFINALS, NCAA DII PLAYOFFS

GRAND FORKS, N.D. - The UND defense held Pittsburg (Kan.) State to -19 rushing yards and 134 yards of total offense and defeated the Gorillas, 38-0, to advance to the NCAA semifinals against UC Davis.

It will be the third NCAA semifinal appearance for North Dakota (12-1), which also made it to the semifinals in 1993 and 1994.

Pittsburg State finished its season 11-2 overall after being shut out for the first time in 217 games dating back to Nov. 6, 1982, when the Gorillas lost, 13-0, at Nebraska-Kearney. It was Pitt State's worst loss since Sept. 14, 1984, when the Gorillas lost, 62-14, at Missouri-Rolla.

It was UND's first shutout of the season and first-ever postseason shutout in 17 postseason games, and it was the largest-ever margin of victory for the Sioux in the postseason, surpassing UND's 33-point win over MSU, Mankato in 1993.

UND got its first score with 21 seconds to play in the first quarter when Kelby Klosterman connected with wide receiver Dan Graf on a 16yard fade pass in the end zone to cap off a sevenplay, 85-yard drive.

The Sioux extended their lead to 13-0 with 6:44 to play in the half on a 47-yard touchdown pass from Klosterman to wide receiver Jesse Smith on a deep post route.

UND's next touchdown came on one of the most memorable plays of the season. Facing a 1stand-15 from the UND 38-yard line, Klosterman found tight end Chad Mustard open on a sideline pass designed to gain about 15 yards. Mustard. however, broke several tackles while managing to stay in bounds, and he took it all the way to the end zone for a 62-vard touchdown play with 1:56 to play in the half.

Moments later, UND had a 4th-and-5 at Pitt State's 42-yard line. North Dakota Head Coach Dale Lennon sent kicker Cameron Peterka in for a field goal attempt, and with 28 seconds to play in the half Peterka made a 59-yard field goal that is an NCAA playoff record for any division (I-AA, II or III). It was Peterka's 11th career field goal of 50 or more yards and seventh in 2001.

The previous long field goal in an NCAA Division II playoff game was 50 yards by Troy State's Ted Clem against North Dakota State on Dec. 8, 1984. The previous long field goal in any playoff game was 56 yards by Nevada's Tony Zendejas against Idaho State on Nov. 26, 1983. The field goal tied Peterka's career long, as he also kicked a 59-varder at St. Cloud State on Nov. 4, 2000.

In the third quarter, UND extended its lead to 26-0 on a 25-yard field goal by Peterka with 8:55 to play. Later in the third quarter, a snap on a punt attempt went over Lutz's head into the end zone, and Lutz recovered but ran out of the end zone for a safety that made it 28-0 with 58 seconds remaining in the third quarter.

Peterka kicked a 33-yard field goal with 14:49 to play in the fourth quarter and UND running back Aaron Schwenzfeier closed out the scoring with a four-yard run with 8:13 to play.



BOX SCORE

Score	1	2	3	4	т
PSU	0	0	0	0	0
UND	7	16	5	10	38
UND	/	10	5	10	30

SCORING SUMMARY ATTENDANCE: 5,595

Klosterman 16 pass to Graf (Peterka kick) Klosterman 47 pass to Smith (Peterka kick failed) Klosterman 62 pass to Mustard UND UND (Peterka kick) Peterka 59 field goal UND Peterka 25 field goal Team safety Peterka 33 field goal Schwenzfeier 4 run UND (Peterka kick)

TEAM STATISTICS First Downs Rushes-Yards Passing Yards Plays-Total Off. Passing (C-A-I) Fumbles-Lost Penalties-Yds	PSU 10 32-(-19) 153 60-134 12-28-2 1-0 3-30	18 38-141 265 67-406 15-29-0 2-1 7-55
Punts-Average	8-30	4-44

INDIVIDUAL STATISTICS

Rushing: PSU Gates 2-18, Owen 6-8, Hankins 3-5, Philpot 19-(-16). **UND** Perkerewicz 20-84, Larson 5-21, Schwenzfeier 4-18, Klosterman 6-16, Wilson 1-5.

Passing: PSU Philpot 11-27-2 for 151, Nowack

UND Klosterman 14-27-0 for 252 and 3 TD, Wilson 1-2-0 for 13.

Receiving: PSU McNally 4-35, McCoy 3-52, Middleton 2-26, Bell 1-30, Owen 1-8, Gates 1-2. **UND** Smith 4-98, Schleusner 3-39, Mustard 2-68, Stattelman 2-23, Graf 2-17, Ahlers 1-11, Larson 1-9.

Defensively, UND was led by inside linebacker Travis O'Neel,who had a game-high 10 tackles (seven solo), including four for losses of 17 yards.

(4) NORTH DAKOTA 14

December 1, 2001 • Alerus Center • Grand Forks, N.D.

SEMIFINALS, NCAA DII PLAYOFFS

GRAND FORKS, N.D. - UND quarterback Kelby Klosterman threw two touchdown passes to Dan Graf, and Sioux running back Jed Perkerewicz rushed for 101 yards on 20 carries to lead North Dakota to a 14-2 win over UC Davis in the NCAA

Perkerewicz's 100-yard game was his second of this year's playoffs, and third 100-yard rushing game in four career playoff games.

The win earned UND (13-1) a berth in the NCAA Division II national championship against Grand Valley (Mich.) State (13-0), Grand Valley State advanced to the title game by beating Catawba 34-16. UC Davis finished its season with a 10-3 record

The keys for UND in beating UC Davis were a ball-control offense, a defense that came up with big plays at crucial times and a vocal hometown crowd of 11,696. UC Davis was penalized 12 times for 84 yards, including seven illegal procedure penalties.

The only score of the first half came when Klosterman found Graf open on a 25-yard touchdown pass with 3:39 to play in the second quarter. The Klosterman-Graf duo connected again on a 12-yard scoring pass with 10:26 to play in the third quarter to make it 14-0, UND.

UC Davis got its only points on a safety with 30 seconds to play in the game. The Sioux were facing 4th-and-12 from their own 3-yard line, and UND head coach Dale Lennon decided to have Klosterman down the ball in the end zone. conceding two points to the Aggies. After the free kick, UC Davis drove to the Sioux 30-vard line, but UND defensive end Eric Halverson sacked UC Davis quarterback J.T. O'Sullivan to end the game.


Although the Aggies had more total offense (376 yards) than the Sioux (308 yards)-UC Davis was the first team to outgain UND in total offense in a game this season—North Dakota controlled the clock for 31:59, while UC Davis was on offense for 28:01.

UC Davis showed why it had the nation's fourthranked offense in the regular season. The Aggies gained 376 total yards (327 passing, 49 rushing) against the Sioux defense, which finished the regular season ranked third nationally in total defense. It was the most yardage gained all season against UND, surpassing the previous opponent high of 339 by Winona State on Nov. 17 in the first round of the playoffs.

UC Davis advanced past midfield seven times in 11 offensive possessions, and got to UND's 10- had a game-high 10 tackles (nine solo), while yard line or closer on four possessions. On each linebacker Eric Schmidt had eight tackles (seven occasion, however, the Sioux defense came up solo). with a big play.

In the first half, on a 3rd-and-goal from the UND 7, O'Sullivan's pass was intercepted by UND cornerback Dustin Thornburg in the end zone. It was one of two interceptions by Thornburg, who also broke up two other passes. At the end of the half, UC Davis advanced to the UND 10-yard line, but missed a field goal attempt from there.

UC Davis's best scoring chance of the second half came on its opening drive of the fourth



BOX SCORE

Score	1	2	3	4	т
UCD	0	0	0	2	2
UND	0	7	7	0	14

SCORING SUMMARY ATTENDANCE: 11,696 UND

Klosterman 25 pass to Graf (Peterka kick) Klosterman 13 pass to Graf UND (Peterka kick) UCD

TEAM STATISTICS	UCD	UND
First Downs	21	19
Rushes-Yards	26-49	39-167
Passing Yards	327	141
Plays-Total Off.	71-376	61-308
Passing (C-A-I)	26-45-2	13-22-1
Fumbles-Lost	1-0	1-0
Penalties-Yds	12-84	5-29
Punts-Average	2-37	3-28

INDIVIDUAL STATISTICS

Rushing: UCD Holleman 17-40, Massari 3-9, O'Sullivan 6-0. UND Perkerewicz 20-101, Larson 9-46, Klosterman 9-22.

Passing: UCD O'Sullivan 26-45-2 for 327. UND Klosterman 13-22-1 for 141 and 2 TD.

Receiving: UCD Oliva 8-82, Adriatico 7-82, Eaglin 4-70, Holleman 3-45, Bandel 3-31, Massari 1-17.

UND Graf 4-48 Smith 4-32 Schleusner 3-14 Perkerewicz 1-30, Larson 1-17.

quarter. The Aggies advanced to the Sioux 3-vard line, but were stopped four times from there, allowing UND to take over on downs with 10:35 to play in the game. Late in the game, UC Davis reached the Sioux 5-yard line but O'Sullivan's pass on 4th-and-2 from there fell incomplete with 1:54 remaining.

Defensively, UND cornerback Craig Riendeau



(4) NORTH DAKOTA17 (2) GRAND VALLEY STATE 14

December 8, 2001 • Braly Municipal Stadium • Florence, Ala.

NCAA DIVISION II CHAMPIONSHIP







d	
d	
h y.	3 ()4 =
y -	
	NCAA
e	
d	"THE BHOALB"
0	
D	TRACTURATION OF THE PROPERTY O
ıt	4
al	2001 DIVISION II CHAMPIONSHIB
	WINDS SET ON COMPANIES CONCERNS STREET OF NORTH ALEMAN HELDS WINDSCHOOL STREET, WHICH CONCERNS, 1981
r	DOY COOPE

Strong safety Mike O'Neil intercepted two passes against Grand Valley State.

FLORENCE, Ala. - UND running back Jed Perkerewicz's one-yard touchdown run with 29 seconds remaining lifted North Dakota a 17-14 win over Grand Valley (Mich.) State in the NCAA Division II title game, giving UND its first-ever national championship in 105 years of football.

Perkerewicz's winning touchdown run capped a nine-play, 80-yard drive during which UND converted two fourth downs. The biggest of those was a 58-yard pass from Kelby Klosterman to Luke Schleusner on 4th-and-4 from the UND 41-yard line.

On the play Schleusner ran what UND coaches call a "stick route," running six yards downfield before cutting to the middle of the field. The play was designed to simply get enough yards for the first down, but Schleusner broke a tackle, got a key downfield block from Jesse Smith and cut to the far sideline before being brought down by the Lakers' Dustin Cole at the one-yard line.

Perkerewicz scored on the next play to give UND the lead.

The Sioux's game-winning drive began from UND's 20-yard line after Grand Valley State had taken a 14-10 lead with 2:46 to play on a 12-yard touchdown run by quarterback Ryan Brady.

Klosterman's first two passes were incomplete, and then he scrambled for eight yards, making it 4th-and-2 at the UND 28-yard line. Klosterman converted the fourth down with a quarterback sweep around left end for seven yards. Next was a six-yard pass to Perkerewicz to make it 2nd-and-4

Klosterman threw an incompletion on second down, and on third down was nearly sacked but got back to the line of scrimmage, setting up the fourth-down pass to Schleusner.

Grand Valley State led 7-3 after one quarter and the second and third quarters were scoreless. UND held off the Lakers on one third quarter drive when Sioux cornerback Craig Riendeau blocked a 20-yard Kevin Sonntag field goal attempt with 8:50 to play in the third quarter.

UND grabbed a 10-7 lead early in the fourth quarter when Klosterman scored on a nine-yard bootleg run around the left side after a fake handoff and fake reverse.

Grand Valley regained the lead, 14-10, on Brady's run with 2:46 to play.

The game was played in 63-degree temperatures, light rain and southwest wind blowing at 9 miles per hour.

UND won the coin toss and elected to receive the opening kickoff. The Sioux capitalized on their game-opening drive with a 36-yard field goal by Cameron Peterka. The field goal capped a 10-play, 56-yard drive highlighted by a 27-yard pass from Klosterman to Graf on UND's second play from scrimmage.

The Sioux forced Grand Valley State to punt on its first possession, and had a chance to extend its lead, but Peterka was wide left on a 47-yard

The Lakers followed that with a 10-play, 70-yard drive that concluded with a two-yard touchdown run by Grand Valley State quarterback Ryan Brady. It was only the fourth rushing touchdown allowed by UND all season.

The Sioux were forced to punt on their next possession, but got the ball back when UND strong safety Mike O'Neil intercepted a Todd

Wojciechowski pass and returned it to the Grand Valley State 33-yard line. UND advanced to the Lakers' 10-yard line, but on fourth down Peterka's 38-yard field goal came up short.

The UND defense came up with another big play in the second quarter when O'Neil intercepted a Wojciechowski pass at the Sioux 12-yard line and returned it 44 yards to the UND 49-yard line. The Sioux moved to the 11-yard line, but the Grand Valley State defense stiffened, and Peterka's 36-yard field goal was wide left.

Grand Valley State outgained UND 169-157 in the first half, but the Sioux had an edge in time of possession, controlling the ball for 17:50, while the Lakers had it for 12:10.

For the game, UND had a 326 to 299 edge in total yards and held the ball for 35:22 to 24:38 for Grand Valley State. The Sioux gained 187 yards rushing and 139 passing.

Perkerewicz had 96 vards on 26 carries for North Dakota, while Klosterman rushed 18 times for 61 yards. Klosterman completed eight of 27 passes for 139 yards. Schleusner caught three passes for 76 yards and Graf caught three balls for 41 vards.

Grand Valley State's Ryan Brady had 83 yards rushing and two touchdowns on 15 carries, while the Lakers' Reggie Spearmon had 52 yards on seven carries. Todd Wojciechowski completed 11 of 22 passes for 128 yards and two interceptions.

Riendeau, linebacker Josh Kotelnicki and defensive end Ben Dixon each had six tackles for UND.

DOV	SCORE
DUA	SCORE

ATTENDANCE: 6,113

Score	1	2	3	4	Т
GVS	7	0	0	7	14
UND	3	0	0	14	17

Peterka 36 field goal UND Brady 2 run (Sonntag kick) GVS UND Klosterman 9 run (Peterka kick) Brady 12 run (Sonntag kick) UND Perkerewicz 1 run (Peterka kick)

SCORING SUMMARY

TEAM STATISTICS	GVS	UND
First Downs	16	19
Rushes-Yards	34-161	50-187
Passing Yards	138	139
Plays-Total Off.	61-299	77-326
Passing (C-A-I)	13-27-2	8-27-0
Fumbles-Lost	5-1	0-0
Penalties-Yds	10-85	8-50
Prints-Average	6-36	5-33

INDIVIDUAL STATISTICS

Rushing: GVS Brady 15-83, Spearmon 7-52, Lesniak 7-35, Banks 1-4, Wojciechowski 4-(-13). UND Perkerewicz 26-96, Klosterman 18-61,

Passing: GVS Wojciechowski 11-22-2 for 128, Brady 2-5-0 for 10. UND Klosterman 8-27-0 for 139.

Receiving: GVS Kircus 4-58, Banks 3-33, Lesniak **UND** Schleusner 3-76, Graf 3-41, Ahlers 1-16, Perkerewicz 1-6.



Jed Perkerewicz heads around left end on his game-winning touchdown run in the NCAA championship game.

"THE DRIVE" by Chuck Johnson

Prospects hardly could have been dimmer for the University of North Dakota football team.

The lights at Braly Municipal Stadium had been on since before noon, the rain varied between a mist and a drizzle, and the Sioux were on their own 20-yard line with 2 minutes 42 seconds to go. Grand Valley State University of Michigan had just scored a touchdown to take a 14-10 lead.

The national championship of Division II football in the National Collegiate Athletic Association seemed beyond UND's grasp. The Sioux offense was not noted for the quick strike. Rather, it was grind it out and hang your hat on the defense

As the sand in the hourglass trickled through, ever filling the lower portion, UND tried to put together a drive.

It was not easy, and it was not pretty.

From the 20 after a touchback on the kickoff, UND quarterback Kelby Klosterman threw two passes that fell incomplete, one intended for wide receiver Dan Graf, the other for wide receiver Jesse Smith. On third and 10, Klosterman could not find a receiver, so he ran for eight yards.

Timeout: 2 minutes 10 seconds left. Fourth and two.

Chris Mussman, the UND offensive coordinator, up in the press box, called Klosterman's number again. Seven yards around left end. First down on the 35. Clock stopped momentarily (first down).

Next, Klosterman passed to tailback Jed Perkerewicz for six yards, then threw incomplete to wide receiver Luke Schleusner, stopping the clock. Again, Klosterman found his receivers covered, and he ran for no gain.

Timeout: 1 minute to go. Sioux still in Dakota Territory, on own 41, fourth and four.

In the press box, Mike Mannausau, graduate assistant working with the defensive line, implored Mussman to call the "stick route" pass play, part of the West Coast Offense. With earphones on, Mussman did not hear the advice, but called "stick route" anyway.

"We hadn't used the play for two weeks," Mussman recalled later. "We hadn't even run it in practice."

With Grand Valley sending everyone but the kitchen sink on a blitz to pressure the quarterback, Klosterman received excellent protection from his five down linemen and Perkerewicz and had time to pass to Schleusner over the middle.

The play was designed to gain five yards, enough for the first down, but Schleusner broke free from a tackle and headed outside, toward the right sideline. Smith, with a broken nose suffered earlier in the game, crossed toward the middle and leveled a Grand Valley defender with a textbook open-field block.

"All I could see was grass," Schleusner recalled. "I'm not the fastest guy in the world, but I ran as fast as I could. When I got near the 10, it felt like I was carrying a plow, and someone caught me a yard short of the goal."

With the first down, the clock stopped with 36 seconds remaining.

As UND lined up for the next play, it started again, but the Sioux took immediate charge. Perkerewicz followed his blockers over left tackle, and when Grand Valley's defenders packed the middle, Perkerewicz bounced to the outside and scored untouched.

Cameron Peterka kicked the extra point, and UND led, 17-14, with 29 seconds to go.

The suspense was not over. Brent Lesniak of Grand Valley returned Peterka's



UND wide receiver Luke Schleusner (center with trophy) scored on a 58-yard pass reception with less than one minute to play in the national title game.

kickoff into UND territory. Peterka met him with a crushing tackle, but it did not matter, because Grand Valley was called for an illegal block and set back to its 20.

The Lakers could proceed no farther, and on the last play, Sioux linebacker Eric Schmidt barely missed sacking the quarterback, then got back on his feet and tackled the receiver at the Grand Valley 34.

All the scoring occurred in the first and last quarters. Peterka opened with a 36-yard field goal.

The teams then traded quarterback rushes for scores. Ryan Brady went two yards for Grand Valley, then Klosterman nine yards for UND and Brady again for 12 yards.

On the play before Brady's second touchdown to put Grand Valley ahead with 2 minutes 46 seconds left, UND cornerback Dustin Thornburg stripped the ball from receiver David Kircus, but Kircus recovered his own fumble on the UND 12-yard line.

"They scored on the next play, so that was a big swing for them," Sioux Coach Dale Lennon said later. "That put our backs to the wall, but we came through. It was a team victory — offense, defense, special teams. We're all a part of it.

"And we went about our business very calmly, very professionally. There was no panic, no chaos."

The late Chuck Johnson was the editor of Sioux Sports, a quarterly publication of the UND Alumni office, Letterwinner's Club, and athletic department. A 1948 UND graduate from Williston, N.D., Johnson was a longtime sports editor at the Milaukee Journal.



The celebrations continued off-field as the North Dakota won the NCAA Division II national championship trophy after defeating Grand Valley State 17-14 on Dec. 8 in Florence, Ala. UND nabbed the win after Jed Perkerewicz took in a one-yard touchdown run with just 29 seconds left on the clock. It was the first football national championship in 105 years of North Dakota football.





November 22, 2003 • Alerus Center • Grand Forks, N.D.

FIRST ROUND, NCAA DII PLAYOFFS

GRAND FORKS, N.D - Behind an opportunistic defense which took the ball away seven times, the Fighting Sioux beat Pittsburg State, 24-14, in the opening round of the NCAA Division playoffs. Sophomore defensive back Josh Brandsted had an interception and a 14-yard fumble return for a touchdown that gave UND a lead that it would not relinquish.

Adam Roland got the Sioux on the board first after a 10-yard rush down to the one-inch line, where he would punch it in one play later, putting UND up, 7-0. That's where the score would stay heading into halftime as four PSU drives would be snuffed out by turnovers in the first half, three by interceptions. At the break, Gorilla quarterback Neal Philpot was 2-for-15 with three interceptions.

On their first possession of the second half, the Gorillas would mount thier most successful drive, going 80 yards in ten plays, keeping the ball for just over five minutes. The drive would be capped by Philpot's one-yard run to knot the score at 7-7.

The Sioux had a long drive of its own on the ensuing possession, but came up short as Jeff Glas' field goal attempt from 36 yards was wide left. Two plays later, Brandsted scooped up a Philpot fumble and raced 14 yards for a score and a 14-7 UND lead.

Philpot would fumble again on the next Gorilla drive, leading to a 37-yard field goal by Glas to put UND up 17-7. Philpot, an All-MIAA quarterback, was not the force that led the Gorillas all season as he netted just 269 yards of total offense with four interceptions and one lost fumble.

Philpot did, however, lead the Gorillas on another 80-yard drive ending in a 9-yard strike to Tim Austin to close the gap to 17-14.

But the Sioux backfield keyed a 78-yard drive on the next possession, ending in a 11-yard touchdown pass from Joe Wilson to Dan Grossman to put UND back up by ten, 24-14.

Pittsburg State would use completions of 12, 11 and 21 yards to get back in Sioux territory but a fumble by Austin thwarted that opportunity as the Sioux took over at their own 30-yardline. PSU was able to force a three-and-out on the Sioux drive, giving one last opportunity for the Gorillas to inch closer.

end zone with under a minute on the clock p.m at the Alerus Center. to closeout the game. The Sioux defense had easily its best day in terms of takeaways, jumping on three fumbles and picking off four passes. The previous high for takeaways in a game this season was three (two INTs, one fumble recovery) in the season opener against Minnesota-Crookston

Roland finished the game with the secondbest effort of his career, logging 164 net yards rushing on 31 carries. He had a 166-yard game against Augustana earlier this season. Willis Stattelman led the Sioux receivers with six catches for 57 yards.

The Sioux will face Winona State in the NCAA



BOX SCORE						
Score PSU UND	1 0 7	2 0 0	3 7 7	4 7 10	T 14 24	
SCORING SUMMARY ATTENDANCE: 5,595 UND Roland 1 yd run (Glas kick) PSU Philpot 1 yd run (Alleman kick) UND Brandsted 14 yd fumble recovery (Glas kick)						
UND Glas 37 yd field goal PSU Austin 9 yd pass from Philpot (Alleman kick)						
UND	Grossman 11 yd pass from Wilson					

TEAM STATISTICS	PSU	UND
First Downs	25	18
Rushes-Yards	43-244	42-147
Passing Yards	193	178
Plays-Total Off.	84-437	72-325
Passing (C-A-I)	13-41-4	17-30-0
Fumbles-Lost	4-3	1-0
Penalties-Yds	5-25	2-10
Punts-Average	4-28.8	7-43.7

INDIVIDUAL STATISTICS

Rushing: PSU Taylor 10-93, Philpot 20-76, Race 11-69, Majors 2-6.

UND Roland 31-164, Lueck 1-12, Strouth 3-2, Joe Wilson 3-(-11), Bowenkamp 2-(-17).

Passing: PSU Philpot 13-38-4-193, Majors UND Bowenkamp 12-22-0-104, Wilson 5-8-0-74.

Receiving: PSU T. Austin 5-63, Bell 2-40, Butler 2-23, Majors 1-25, E. Austin 1-16, Ward 1-14, Hellwig 1-12. UND Stattelman 6-57, Johnson 3-42, Nielke

2-30, Lueck 2-6, Wisthoff 1-24, Grossman 1-11,

Danny Gagner intercepted Philpot in the Division II quarterfinals on Sat., Nov. 29 at 1:00



November 29, 2003 • Alerus Center • Grand Forks, N.D.

QUARTERFINALS, NCAA DII PLAYOFFS

GRAND FORKS, N.D. – Caleb Johnson's 69 yard reception with just over a minute left set up Adam Roland's one-yard touchdown plunge as top-seeded North Dakota erased a late fourth quarter deficit to down visiting Winona State 36-29 in the NCAA Division II quarterfinal round Saturday at Alerus Center.

Johnson, who had a nine-yard touchdown catch early in the second quarter, pulled in a 15-yard slant from John Bowenkamp and raced down the sidelines to the Warriors' five. Three plays later Roland gave UND the lead with 24 seconds left with his second touchdown of the day.

The Sioux clinched the second round triumph when Jason Peterson recovered a Brian Wrobel fumble at the UND 45-yard line as time expired. It was the fifth turnover UND's defense forced in Saturday's contest and possibly the biggest.

The furious last minute rally moves the Fighting Sioux (11-1) into the Division II semifinals, where they will meet North Alabama next Saturday. Times and site will be determined later this


After taking a 28-7 into the half, UND watched Winona State put together a second half rally to take a one-point lead with 1:52 remaining in the fourth quarter. Warrior tailback Bounthavy Khamratthanome hit Chris Samp with a 19-yard touchdown on a halfback pass play to give the Warriors their first lead of the game.

Winona State outgained the Sioux 406-365, but fell victim to five turnovers – three fumbles and two interceptions – and a slow start.

The Fighting Sioux scored on four consecutive possessions in the second quarter, including a 73-yard punt return for a touchdown by Travis Lueck, to build a 21-point lead before the half. It was the most points the Sioux have scored in a quarter this year since dropping 42 on Minnesota-Crookston in the second quarter of the season's opening game.

Johnson and Willis Stattleman caught touchdowns of nine and 19 yards, respectively from Joe Wilson in the 28-point period.

The Sioux will host South Region champion North Alabama next Saturday in the NCAA Division II Semifinals. Kickoff is slated for 1 p.m. at the Alerus Center.



BOX SCORE

Score	1	2	3	4	т
Winona State UND	0	7 28	10 0	12	29 36
UND	U	20	U	0	30

SCORING SUMMARY ATTENDANCE: 9,744

UND Johnson 9 yd pass from Wilson (Glas kick) UND Lueck 73 yd punt return (Glas kick) WSU Jepsen 1 yd run (Opgenorth kick) UND Roland 8 yd run (Glas kick) UND Stattelman 19 yd pass from

Bowenkamp
(Glas kick)

WSU
Wrobel 2 yd run (Opgenorth kick)
Opgenorth 40 yd field goal
Hartung 11 yd pass from Wrobel
(Wrobel pass failed)

WSU
Samp 19 yd pass from

Khamratthanome (Cruz rush failed)
UND Roland 1 yd run (Stattelman

TEAM STATISTICS	WSU	UND
First Downs	23	18
Rushes-Yards	32-84	34-97
Passing Yards	322	268
Plays-Total Off.	70-406	65-365
Passing (C-A-I)	25-38-2	20-31-2
Fumbles-Lost	4-3	3-1
Penalties-Yds	5-41	8-70
Punts-Average	5-454	6-37.8

INDIVIDUAL STATISTICS

Rushing: WSU Cruz 8-44, Curtin 1-16, Wrobel 9-13, Hynes 1-7, Jepsen 8-4. UND Roland 24-64, Strouth 4-54, Bowenkamp 2-(-7), Wilson 4-(-14).

Passing: WSU Wrobel 24-37-2-303, Khamratthanome. UND Wilson 17-26-1-184, Bowenkamp 3-5-1-84.

Receiving: WSU Samp 11-140, Hynes 6-95, Hartung 4-47, Jepsen 3-29, Cruz 1-11. **UND** Stattelman 12-125, Ahlers 3-32, Johnson 2-78, Lueck 2-14, Mielke 1-19.

December 6, 2003 • Alerus Center Grand Forks, N.D.

SEMIFINALS, NCAA DII PLAYOFFS

GRAND FORKS, N.D. – Adam Roland rushed for 107 yards, while quarterback John Bowenkamp threw three touchdown passes as the University of North Dakota advanced to its second Division II title game in three years with a 29-22 triumph over North Alabama Saturday at the Alerus Center.

The Fighting Sioux (12-1) will meet last year's national champion, Grand Valley State, in a rematch of the 2001 championship game in Florence, Ala. next Saturday.

There was no fourth quarter rally this week. Instead senior wide receiver/kick returner Travis Lueck made sure Saturday's semifinal game would start with a bang.

Lueck returned a punt for 48 yards and then caught a 30-yard touchdown on UND's first offensive play from scrimmage to give the Sioux an early 6-0 lead. It was the East Grand Forks native's eighth touchdown reception of the year, tying him for the team lead with Willis Stattelman.

Another long punt return by Lueck helped set up a 27-yard field goal by Jeff Glas to put the Sioux up 9-0 midway through the first quarter.


Following a Lions' field goal, Bowenkamp threw his second touchdown pass of the day on a five-yard pattern to David Wisthoff as the Sioux built a 19-3 edge heading into the fourth quarter.

The defense held North Alabama to just eight yards rushing, the Lion's worst total this season, and intercepted Harlon Hill candidate Will Hall twice in the second half.

Ryan Manke's fourth quarter pick helped the Sioux put the game away early in the final period.

The junior corner back's interception set up Bowenkamp's third TD of the game, a 15-yarder to Matt Vanderpan on a fake field goal play with 7:49 remaining. It was the senior tight end's second catch of the season and the second touchdown of his career.

Bowenkamp has now thrown three touchdowns or more six times in his career.



BOX SCORE

Score	1	2	3	4	т
UNA	3	0	0	19	22
UND	9	10	0	10	29

SCORING SUMMARY ATTENDANCE: 9,652
UND Lueck 30 yd pass from Bowenkamp

UND Glas 27 yd field goal UNA Johnston 21 yd field goal UND Wisthoff 5 yd pass from Bowenkamp (Glas kirk)

(Glas kick failed)

UND Glas 45 yd field goal
UNA Hall 1 yd run (Hall rush failed)
UND Vanderpan 15 yd pass from
Bowenkamp

UNA Birt 46 yd pass from Hall (Johnston kick)
UND Glas 32 yd field goal
UNA Lewis 9 yd pass from Hall
(Hall pass failed)

TEAM STATISTICS UNA UND First Downs 18 16 Rushes-Yards 41-175 Passing Yards 360 125 Plays-Total Off. 68-368 65-300 Passing (C-A-I) 31-44-2 14-24-0 Fumbles-Lost 1-0 3-15 6-40 Penalties-Yds 5-41.0 Punts-Average 7-44.4

INDIVIDUAL STATISTICS

Strouth 1-15, Ahlers 1-6,

Rushing: UNA Vickers 7-20, Blount 5-11, Hall 12-(-23).

UND Roland 27-106, Strouth 7-48, Stattelman 1-17, Wisthoff 1-3, Grossman 1-2, Schwenzfeier 2-2, Bowenkamp 2-(-3).

Passing: UNA Hall 30-42-2-337, Long 1-2-0-23. **UND** Bowenkamp 14-24-0-125.

Receiving: UNA Bester 7-88, Blount 6-25, Birt 5-79, Lewis 5-44, Long 4-49, Rayam 3-62, Huggins 1-13. UND Stattelman 3-18, Vanderpan 2-22, Wisthoff 2-17, Johnson 2-13, Grossman 2-4, Lueck 1-30,



December 13, 2003 • Braly Municipal Stadium • Florence, Ala.

CHAMPIONSHIP GAME, NCAA DII PLAYOFFS

FLORENCE, Ala. -- Despite outgaining Grand Valley State by 125 yards in the second half, North Dakota fell to the Lakers 10-3 Saturday in the Division II national championship game.

Quarterback John Bowenkamp led the Sioux on two 60 yard drives late in the game, but UND could only come away with three points on a 43yard Jeff Glas field goal. The junior quarterback completed 28-of-41 passes for 281 yards, while receivers Willis Stattleman and Caleb Johnson collected eight and seven catches respectively.

There was no last second victory for the Sioux this week as Bowenkamp was intercepted by Mike Hoad deep in Laker territory to seal the win. Prior to the pick, UND had driven 58 yards on 12 plays in search of the tying score.

The game was a battle of the defenses as the teams mustered just a combined 257 total yards and three total points in the first half. Grand Valley got on the board first with a 7:28 drive on the game's opening possession, driving to the one-yard line, capped by David Hendrix's 19-yard field goal. UND followed with a threeand-out possesion, but were able to get the ball back two plays later as Tyler Dahlen scooped up a Mario Locricchi fumble giving UND good field position. A 3rd-and-19 conversion on that drive would advance the ball to the Laker 37, but the drive stalled as Jeff Glas' 47-yard field goal try missed wide left.

The teams traded punts before UND snuffedout consecutive fourth-down tries by GVSU to end two scoring threats late in the first half. The Sioux mustered just 60 yards of total offense in the opening half, including minus-two yards on the ground. Grand Valley held over a nineminute advantage in time of possession in the first half and had 14 first downs to UND's two.

UND had its most impressive drive to open the second half, marching effectively until a fumbled snap turned into a 59-yard fumble return by Lucious Harris to set up Grand Valley State's only touchdown.

Johnson led all receivers with 101 yards through the air. Adam Roland finished with 43 yards on the ground and Willis Stattelman picked up 57 receiving yards to put both over the 1,000-yard mark on the season. It marks the first time that UND has had a 1,000-yard rusher and receiver in the same season.

Truly one of the most memorable seasons of UND football, the team will gather one last time for a celebration at the Alerus Center on Tuesday at 6 p.m. Head coach Dale Lennon and select players will speak and will feature a highlight video of the team's success.



BOX SCORE

Score	1	2	3	4	т
UND	0	0	0	3	3
GVSU	3	0	7	0	10

SCORING SUMMARY ATTENDANCE: 7.236 Hendrix 19 yd field goal Tennessee 1 yd run (Hendrix kick) Glas 35 yd field

goal		
TEAM STATISTICS	UND	GVSU
First Downs	17	19
Rushes-Yards	23-22	34-128
Passing Yards	281	149
Plays-Total Off.	65-303	63-277
Passing (C-A-I)	28-42-1	19-29-0
Fumbles-Lost	3-1	1-1
Penalties-Yds	7-64	3-30
Punts-Average	3-38.3	2-32.5

INDIVIDUAL STATISTICS

Rushing: GVSU Finnerty 19-78, Tennessee 12-38, Langston 2-14.

UND Roland 12-43, Strouth 4-9, Wisthoff 1-2, Bowenkamp 5-(-25).

Passing: GVSU Finnerty 19-29-0-149. UND Bowenkamp 28-41-1-281.

Receiving: GVSU Staley 4-45, Locricchio 4-44 Tennessee 4-24, Langston 3-17, Holloway 2-12, Catlin 2-7.

UND Stattelman 8-57, Johnson 7-101, Strouth 4-38, Ahlers 4-35, Grossman 2-23, Wisthoff 2-10, Vanderpan 1-17.

November 13, 2004 • Husky Stadium • St. Cloud, Minn.

FIRST ROUND, NCAA DII PLAYOFFS

GRAND FORKS, N.D. — University of North Dakota junior place kicker Jeff Glas booted a 32-yard field goal in the second overtime to give UND a 20-17 win over St. Cloud State University in a first round game of the NCAA Division II football playoffs Saturday afternoon at Husky

St. Cloud State fought back in the fourth quarter to overcome a 10-0 UND lead. North Dakota, ranked 14th this week, took their opening drive of the first quarter 70 yards in 14 plays culminating with a one-yard Adam Roland run at 6:37. UND led at the half 7-0.

On North Dakota's second drive of the second half, Jeff Glas kicked a 38-yard field goal to put UND ahead 10-0 with 6:16 left in the third

The fourth quarter belonged to the Huskies. After getting good field position following a North Dakota punt, the Huskies took the ball 48 yards on nine plays to get SCSU on the board. Junior quarterback Dan Kaczor found the open man in the end zone junior receiver Ryan Koch with a seven yard pass and UND led 10-7. On the ensuing kick-off the Huskies downed the ball on the UND 16.

After several big SCSU defensive plays, SCSU sophomore safety Mitch Denne intercepted the ball and SCSU took over on the 33. Seven plays later, SCSU junior Shawn Braunagel tied the game with a 36-yard field goal at 10:45.


Glas missed a 52 yard field goal at 6:18. St. Cloud started to drive the ball but a fumble by junior running back Matt Birkel returned the ball to UND with 4:28 left. SCSU and UND exchanged punts on the next four drives and UND took over on the SCSU 49 with :38 seconds left in the game

UND drove the ball to the Husky 21-yard line and with 11 seconds left in the game set up for a 38-yard field goal attempt. After three SCSU timeouts, Glas attempted his fourth field goal of the day and missed wide left and the game went

North Dakota got the ball in the first possession of the overtime and senior tailback Adam Roland scored on a three-yard run and UND led 17-10. On St. Cloud State's possession, Kaczor found Ryan Koch on a 14-yard pass play sending St. Cloud State's Matt Birkel, a Harlon Hill the game into the second overtime at 17-17.

St. Cloud State had the first possession of the second overtime and the UND defense held caught five passes for 52 yards and both TDs. as Matt Birkel was dropped for a five yard loss, followed by an incomplete pass, and a Kaczor Braunagel's 41 yard field goal attempt missed wide left.

On North Dakota's possession, sophomore 8-3 overall record. quarterback Chris Belmore completed a seven yard pass to David Wisthoff to the SCSU 16. UND set up once again for a field goal and this time, after only one SCSU timeout, Glas kicked a 32yard field goal and UND won 20-17 in double overtime.



BOX SCORE

Score	1	2	3	4	OT	Т
UND	7	0	3	0	13	20
SCSU	0	0	0	10	7	19

SCORING SUMMARY ATTENDANCE: 2.240 UND

Roland 1 yd run (Glas kick) Glas 38 yd field goal SCSU Koch 7 yd pass from Kaczoi (Braunagel) Braunagel 36 yd field goal Roland 3 yd run (Glas kick) SCSU

UND SCSU Koch 14 yd pass from Kaczor (Braunagel) Glas 32 yd field goal UND

TEAM STATISTICS UND scsu 44-99 35-107 Rushes-Yards Passing Yards 222 158 92-321 73-265 Plays-Total Off. Passing (C-A-I) Fumbles-Lost 31-48-1 16-38-2 2-0 Penalties-Yds 4-36 4-51 7-30.7 Punts-Average 9-30.1

INDIVIDUAL STATISTICS

Rushing: UND Strouth 18-76, Roland 20-44, Belmore 5-(-)6, Halfmann 1-(-)15. SCSU Birkel 33-101, Kaczor 2-6.

Passing: UND Belmore 31-48-222, 0TD, 1 INT. SCSU Kaczor 16-38-158, 2 TD, 1 INT.

Receiving: UND Johnson 13-90, Grossman 10-77, Wisthoff 2-19, Groeschl 2-15, Dressler 2-13, Kusler 1-7, Strouth 1-1. SCSU Koch 5-52, DeShazer 4-48, Birkel 3-16,

Ploeckelm 2-23, Grundahl 1-13, Koch 1-6.

Candidate, finished the game with 33 carries for 101 yards. Kaczor completed 16 of 38 passes for 158 yards and two touchdowns and Ryan Koch

North Dakota, the number five seed in the six-yard run to the UND 24. SCSU kicker Shawn Northwest Region, improves to 9-2 overall. UND will play at number one seed Michigan Tech on November 20. St. Cloud State, the number four seed in the Region finishes the season with an



November 20, 2004 • Sherman Field • Houghton, Mich.

SECOND ROUND, NCAA DII PLAYOFFS

HOUGHTON, Mich. — Senior quarterback John Bowenkamp came off the bench and threw two touchdown passes - including one on a fake field goal - to lead UND to a 20-3 victory over Michigan Tech in the second round of the NCAA playoffs this afternoon at Sherman Field.

Bowenkamp, who has missed much of the season due to injury, relieves starter Chris Belmore in the second quarter and engineered a touchdown drive on just his second series.

After a 30-yard punt return by Weston Dressler gave UND the ball inside Husky territory, Bowenkamp led the Sioux 32 yards in just four plays, finding receiver Dan Grossman on a 19-yard strike. Grossman's TD came on play after he had dropped what appeared to be a sure touchdown pass. The toss was also Bowenkamp's first passing TD since the season opener against Delta State.

That scoring drive gave UND a 10-0 halftime lead and all of the offense the Sioux would need on this day.

Michigan Tech would open the second half with its most impressive drive. Featuring a heavy dose of running back and Harlon Hill finalist Lee Marana, the Huskies chewed up five and a half minutes of clock, but the drive stalled at UND's 16-yard line when Brook Maier sacked MTU quarterback Chad Alger. Grant Botz booted a 33-yard field goal, but it would prove to be the only points for MTU against the nation's top scorina defense.

UND's defense stiffened after that initial drive. Jason Hoffschneider picked off Alger on MTU's next series and the Sioux forced another turnover to start the fourth quarter when the Huskies failed to convert on a fourth down gamble on their own 40.


UND forced a third straight turnover when MTU punter Billy Koenig couldn't handle a high snap and Dan Ullsperger recovered for UND at the Husky 34. But despite taking over inside MTU's half of the field on those three consecutive possessions, the UND offense was unable to put any points on the board.

That is until kicker Jeff Glas lined up to kick what appeared to be a 35-yard field goal attempt. In a play eerily reminiscent to last year's NCAA semifinal against North Alabama, holder Bowenkamp faked and threw a touchdown pass to a tight end. Last year it was Matt Vanderpan, this year it was Will Kusler with 3:53 remaining.

Bowenkamp, making just his third appearance at quarterback this season, was 12-of-19 for 123 yards and the two scores. He replaced Belmore, who had completed 6-of-8 passes for 80 yards and a three-yard touchdown toss to tight end Trevor Mielke.

MTU quarterback Chad Alger was not nearly as efficient. The freshman, an injury replacement game, but defeated GVSU two years ago to claim for GLIAC Player of the Year Dan Mettlach, was the 2001 NCAA championship. picked off four times and sacked five times. Hoffschneider had two of the interceptions and Rvan Manke and Danny Gagner had one each.

UND's Caleb Johnson led all receivers with nine catches for 99 yards. Brandon Strouth (18



BOX SCORE

Score	1	2	3	4	т
UND	7	7	0	6	20
MTU	0	0	3	0	3

SCORING SUMMARY ATTENDANCE: 1812

Mielke 3 yd pass from Belmore (Glas kick) Grossman 19 yd pass from

Bowenkamp (Glas kick) Botz 33 yd field goal

UND

Kusler 18 yd pass from Bowenkamp (Glas kick

failed)		
TEAM STATISTICS	UND	MTU
First Downs	18	14
Rushes-Yards	40-129	42-132
Passing Yards	203	92
Plays-Total Off.	67-332	73-224
Passing (C-A-I)	18-27-1	9-31-4
Fumbles-Lost	0-0	1-1
Penalties-Yds	8-64	4-35
Punts-Average	7-34.1	6-38.0

INDIVIDUAL STATISTICS
Rushing: UND Strouth 18-72-0, Roland 14-52, Dressler 1-8, Grossman 1-7, Wisthoff 1-0, Bowenkamp 2-(-)5, Belmore 2-(-)5. MTU Graham 23-73, Marana 9-36, Williams 1-14, Alger 8-11, Koenig 1-(-)2.

Passing: UND Bowenkamp 12-19-123, 2 TD, 1 INT; Belmore 6-8-80, 1 TD, 0 INT. **MTU** Alger 9-31-92, 0 TD, 4 INT.

Receiving: UND Johnson 9-99-0, Grossman 3-35, Wisthoff, 2-39, Strouth 2-9, Kusler 1-18,

MTU Williams 3-40, Janeshek 3-21, Graham 1-18, Stewart 1-7, Smith 1-6.

carries for 72 yards) and Adam Roland (14 for 52) combined for 124 yards along the ground.

The Sioux held the explosive Marana to just 36 yards on nine carries, while fellow All-GLIAC runner Daryl Graham was limited to 73 yards on

The Fighting Sioux now advance to the NCAA quarterfinal against two-time defending NCAA champion Grand Valley State. The Sioux fell to the Lakers in last year's national championship

(15) GRAND VALLEY STATE...... 15 (14) NORTH DAKOTA19

November 27, 2004 • Alerus Center • Grand Forks, N.D.

QUARTERFINALS, NCAA DII PLAYOFFS

GRAND FORKS, N.D. - Chris Belmore's twoyard run with just under five minutes remaining powered the University of North Dakota past Grand Valley State, 19-15 in the NCAA Division Il quarterfinals Saturday afternoon at Alerus Center.

Belmore, who entered the game in the third quarter in place of John Bowenkamp, led the Fighting Sioux on two touchdown drives in the fourth quarter as UND overcame a 15-6 deficit in the final 11:29.

After Brandon Langston gave the Lakers a ninepoint lead with a 76-yard touchdown reception, Belmore led the Sioux on a four-play, 68-yard touchdown drive to bring the Sioux to within 15-12.

Sophomore tailback Brandon Strouth capped the quick drive with a 24-yard run. The 5-foot-8 back finished the day with 64 yards on nine

The teams traded possessions before UND's Dan Ullsperger sacked GVSU quarterback Cullen Finnerty forcing a fumble on third down. Sophomore defensive tackle Adm Wolff recovered at the Lakers' 29.


Four plays later, Belmore trotted into the end zone with the winning score on a bootleg to the right side. It was the quarterback's second rushing touchdown of the season.

The Sioux defense forced a punt on the Lakers' ensuing possession and clinched the game when Belmore hit senior wide out Caleb Johnson on a third down-and-eight with 52 seconds to go. Johnson led UND's receiving corps with nine catches for 96 yards, while Belmore completed nine of 18 passes for 89 yards in the second half.

UND (11-2), which fell to Grand Valley State in the 2003 Division II national championship game, becomes the first team to beat the Lakers in the postseason since it defeated GVSU in the 2001 national championship game.

The Lakers (10-3) were looking for their third consecutive NCAA title.

The Fighting Sioux will take on Pittsburg State (Kan.) in the Division II semifinals on Dec. 4 likely in Pittsburg, Kan. The NCAA will make a formal announcement by Sunday afternoon.



BOX SCORE

Score	1	2	3	4	T
GVSU	0	7	2	6	15
UND	3	0	0	16	19

SCORING SUMMARY ATTENDANCE: 8 222

Glas 28 yd field goal
Collins 31 yd pass from Finnerty **GVSU** (Greene kick)

GVSU Adams safety UND Glas 37 yd field goal Langston 76 vd pass from Finnerty GVSU

(Greene kick failed) Strouth 24 yd run UND Belmore 2 yd run (Glas kick)

TEAM STATISTICS	GVSU	UND
First Downs	14	18
Rushes-Yards	43-104	35-154
Passing Yards	225	168
Plays-Total Off.	69-329	71-322
Passing (C-A-I)	13-26-0	14-36-2
Fumbles-Lost	2-2	2-1
Penalties-Yds	13-81	5-44
Punts-Average	8-46.0	4-37.8

INDIVIDUAL STATISTICS

Rushing: GVSU Langston 13-75-0, Tennessee 10-21, Hukill 5-15, Catlin 2-8, Finnerty 13-(-)15. UND Strouth 9-64, Roland 14-59, Grossman 1-19, Dressler 1-18, Bowenkamp 1-0, Belmore

Passing: GVSU Finnerty 13-26-225, 2 TD, 0 INT. **UND** Belmore 9-18-86, 0 TD, 2 INT; Bowenkamp 5-18-82, 0 TD, 0 INT.

Receiving: GVSU Collins 5-87-1, Langston 3-92, Catlin 3-30, Cochrane 1-9, Trent 1-7. **UND** Johnson 9-96, Strouth 2-18, Weber 1-49, Roland 1-5, Grossman 1-0.



December 4, 2004 • Carnie Smith Stadium • Pittsburg, Kan.

SEMIFINALS, NCAA DII PLAYOFFS

PITTSBURG, Kan. — Top-ranked Pittsburg State scored 17 unanswered points in the second half to break open a 14-13 game and secure a 31-19 victory over 14th-ranked University of North Dakota before a sellout crowd of 9,983 fans at Brandenburg Field/Carnie Smith Stadium Saturday in the NCAA Division II national

The Gorillas (14-0) advance to the 2004 NCAA Division II National Championship game in Florence, Ala., on Dec. 11 to meet third-ranked Valdosta State University. Pitt State returns to the championship game for the first time since 1995 and the fourth time in school history (1991-92, '95).

Senior quarterback Neal Philpot rushed for 122 yards and tossed three touchdown passes in the game, including a 12-yard scoring pass to junior tight end Brandon Twito that essentially sealed the win with 2:31 to play in the game.

Philpot's clinching pass came on 4th-and-2 at the UND 12 and the Gorillas leading 24-13. The play capped a nine-play, 63-yard drive that consumed five minutes and seven seconds of precious time off the scoreboard.

The Fighting Sioux (11-3) mustered a 12-play scoring drive to make it 31-19 on Adam Roland's 1-yard run with 43 seconds remaining, but Pitt State recovered the ensuing onside kick attempt and ran out the clock.

Pitt State, which has shattered NCAA all-division records for scoring (806 points) and total offense (8,605 yards) in its magical run this season, took some time to get itself untracked against a North Dakota defensive unit that entered the game leading Division II in point allowed (10.8


UND got on the board first when Roland capped a short drive with a 12-yard run with 5:40 to play in the first quarter. Pitt State countered to knot the score with 4 seconds to play in the initial period when Philpot tossed an 8-yard TD pass to Jermaine Carpenter.

The Fighting Sioux rebounded to take a 10-7 lead of Jeff Glas' 30-yard field goal at the 9:17 mark of the second quarter, but Philpot and sophomore running back Germaine Race promptly led the Gorillas down the field, moving back in front, 14-10, on Race's 3-yard run with 6:38 remaining in the half.

Race finished the game with a game-high 19 carries for 158 yards for Pitt State, which compiled 304 total rushing yards in the game on 46 carries. The Fighting Sioux scored again on their opening possession of the second half, trimming PSU's lead to 14-13 on a 32-yard field goal by Glas.

Philpot put the Gorillas in front for good with 45 seconds left in the third period when he tossed a 19-yard TD pass to Carpenter, who had four catches for 46 yards in the game.

Nathan Alleman added a 28-yard field goal with 9:32 to play in the game to make it a 24-13 margin. Alleman originally misfired on a 32-yard field goal attempt on the drive, but UND was flagged for a personal foul, leaping,



		, о х з		•	
Score	1	2	3	4	т
UND	7	3	3	6	19
PSU	7	7	7	10	31

SCORING SUMMARY ATTENDANCE: 9.983 Roland 12 yd run (Glas kick) Carpenter 8 yd pass from Philpot PSU (Alleman kick) Glas 30 yd field goal UND Race 3 yd run (Alleman kick) Glas 32 yd field goal PSU

Carpenter 19 yd pass from Philpot (Alleman kick) Alleman 28 yd field goal Twito 12 yd pass from Philpot PSU PSU (Alleman

UND Roland 1 vd run (Belmore pass

runcu)		
TEAM STATISTICS	UND	PSU
First Downs	21	20
Rushes-Yards	34-105	46-304
Passing Yards	264	118
Plays-Total Off.	65-369	65-422
Passing (C-A-I)	19-31-0	11-19-0
Fumbles-Lost	2-1	0-0
Penalties-Yds	6-53	7-55
Punts-Average	4-46.0	4-36.5

INDIVIDUAL STATISTICS
Rushing: UND Roland 18-71, Strouth 8-37, Belmore 8-(-)3. **PSU** Race 19-158, Philpot 18-122, Taylor 6-24,

Passing: UND Belmore 19-31-264, 0 TD, 0 INT. **PSU** Philpot 9-19-99, 3 TD, 0 INT; Majors 2-3-19, 0 TD, 0 INT.

Receiving: UND Johnson 10-129, Grossman 5-97, Strouth 1-18, Wisthoff 1-14, Mielke 1-9, Groeschl 1-(-)3.

PSU Carpenter 4-46, Austin 3-35, Twito 2-23, Justin 1-9, Taylor 1-5.

penalty on the kick to extend the Gorillas' offensive series. Following Alleman's kick, the UND offense was forced into a three-and-out series, and the Fighting Sioux punted the ball away with 7:38 to play in the game, giving Philpot time to engineer Pitt State's gameclinching scoring drive.

Sophomore quarterback Chris Belmore completed 19 of 31 passes for 264 yards in the game for the Fighting Sioux, and Roland had a team-high 71 yards rushing with two scores.

■ MINNESOTA DULUTH................. 12 (16) NORTH DAKOTA23

November 12, 2005 • Alerus Cetner • Grand Forks, N.D.

FIRST ROUND, NCAA DII PLAYOFFS

GRAND FORKS, N.D.—Quarterback Reed Manke and running back Chris Beatty each ran for a touchdown, Jeff Glas added three field goals and UND held Minnesota Duluth to 282 vards in total offense in a 23-12 win over the Bulldogs in the first round of the NCAA playoffs. The Fighting Sioux now advance to the second round and will travel to top-ranked Grand Valley State next Saturday.

UND used a ball-control offense to amass 229 rushing yards and counter the prolific Minnesota Duluth passing attack. UMD quarterback Ted Schlafke passed 64 times to tie an NCAA Division II postseason record, completing 34 of them, but was only able to find the end zone once, that being a 26-yard pass to Ross Schumacher early in the second quarter that turned a 10-0 UND lead into a 10-6 game.

The Sioux defense yielded just a pair of Britt Baumann field goals the rest of the way - a 35-yarder midway through the third quarter and a 20-yarder with 10:32 left in regulation.

UND's rushing attack was led by Beatty, who carried 31 times for 113 yards, and whose threeyard touchdown run on the first play of the second quarter staked the Sioux to a 10-0 lead.

Schlafke-to-Schumacher touchdown connection capped a 13-play, 80-yard drive on the ensuing possession. But the Sioux were able to counter with an 11-play, 59-yard scoring drive of their own on the next series. A sevenyard run by receiver Weston Dressler gave UND the ball at the two-yard line and Manke finished off the drive on the next play with a two-yard TD plunge, giving the Sioux a 17-6 going into

UND's offense sputtered to start the second half with its first three drives ending with a punt and two fumbles, but the Sioux defense held, allowing just a Baumann field goal with 7:51 left in the quarter.


The Sioux added to their lead early in the fourth guarter, when Glas nailed a 37-yarder with 14:07 left on the clock to give UND a 20-9.

Glas and Baumann traded field goals in the game's final 10:32 and UND senior strong safety Danny Gagner sealed the win with his second interception of the game with 1:07 left on the

Manke was an efficient 15-of-24 for 121 yards and was not intercepted. Chris Belmore started the game and went 2-for-4 for 12 yards.

Senior receiver Dan Grossman was the top target for UND, catching 10 passes for 73 yards. Dressler caught four passes for 45 yards and ran three times for 72 yards, including a 57-yard scamper on UND's first possession of the game.

The win improves UND's overall record to 10-2 and sets up a fourth postseason matchup with Grand Valley State in the past five seasons. The two teams split a pair of appearances in the NCAA title game, with UND winning in 2001 and GVSU coming out on top in 2003. The Sioux defeated the Lakers 19-15 in Grand Forks during last year's quarterfinal round.



		sco	RE		вох
Score UMD UND	1 0 3	2 6 14	3 3 9	4 3 6	T 12 23
UND UND UMD	Glas 39 yo Beatty 3 y Schumaci (Schalfke	l field d run her 26 rush f	goal (Glas yd pa ailed)	kick) ass fron	NCE: 5,223
UND UMD UND UMD UND	Manke 2 y Baumann Glas 37 yo Baumann Glas 24 yo	35 yd I field 20 yd	field goal I field	goal	

TEAM STATISTICS	UND	UMD
First Downs	19	18
Rushes-Yards	15-(-)13	43-229
Passing Yards	295	133
Plays-Total Off.	79-282	71-362
Passing (C-A-I)	34-64-2	17-28-0
Fumbles-Lost	2-1	3-3
Penalties-Yds	6-64	10-89
Punts-Average	5-32.4	5-35.0

INDIVIDUAL STATISTICS
Rushing: UMD Schlafke 14-(-)12. **UND** Beatty 31-113, Dressler 3-72, Manke 5-39, Belmore 2-5.

Passing: UMD Schlafke 34-64-295, 1 TD, 2 INT. **UND** Manke 15-24-121, 0 TD, 0 INT, Belmore 2-4-12, 0 TD, 0 INT.

Receiving: UMD Flury 9-88, Doherty 9-84, Schumacher 6-52, Aker 4-44, Foss 4-13, Hoyord 1-14, Bullock 1-0. UND Grossman 10-73, Dressler 4-45,

Christensen 2-6, Beatty 1-9

Notes: Glas' third field goal of the game gave him 135 points this season, setting a new Division II single-season record for points by a kicker. It is the fifth different Division II record Glas has set this season ... Grossman moved into second place on UND's all-time receptions list with 147, surpassing Tim Gelinske (138), Willis Stattelman (140) and Ron Gustafson (144). With 147 career receptions, Grossman is 10 away from breaking Dan Graf's school record of 156 ... Gagner's two interceptions gave him 16 for his career, tying him with Dan Martinsen (1969-71) for second place on UND's all-time list. He trails only Kelly Howe, who had 17 picks from 1996-99 ... Beatty eclipsed the 1,000-rushing-yard plateau for the first time in his career ... The game was played in front of 5.223 fans, the smallest UND football crowd in Alerus Center history ... The Fighting Sioux are now 8-0 in postseason games at the Alerus.



November 19, 2005 • Lubbers Stadium • Allendale, Mich.

SECOND ROUND, NCAA DII PLAYOFFS

ALLENDALE, Mich.—Quarterback Cullen Finnerty threw a pair of second-quarter touchdown passes to lead Grand Valley State to a 17-3 win over the Fighting Sioux in the second round of the NCAA playoffs this afternoon at Lubbers Stadium.

The loss ends UND's season at 10-3, while the Lakers now advance to next week's Northwest Region final against Saginaw Valley State.

Finnerty's two touchdown passes came fourand-a-half minutes apart and provided the difference in a struggle between two of the top defensive teams in Division II football. It wasn't until nearly five minutes had elapsed in the second quarter when the Lakers finally broke a scoreless deadlock on a broken play.

Finnerty escaped the grasp of UND linebacker Zachariah Babington-Johnson and found tight end Jeremy Cochrane wide open at the Sioux 10 and Cochrane took it to the end zone untouched, giving the Lakers a 7-0 lead 4:22 into the second quarter.

GVSU hit paydirt again on their next possession, as Finnerty connected with wide receiver Antione Trent for a 26-yard touchdown and a 14-0 lead with 6:08 remaining in the half.

The Sioux responded with their best drive of the half, marching to the GVSU 38. But running back Brandon Brady was hit at the 35 by linebacker Anthony Adams and the ball popped right into the arms of Laker defensive end Michael McFadden and GVSU took over at midfield. The turnover helped the Lakers preserve their 14-point lead heading into halftime.


The Lakers had an opportunity to add to the lead on their first possession of the second half, but Greene missed a 48-yard field goal attempt wide left. Greene redeemed himself on the following possession, however, nailing a 50-yarder despite another low snap to give the Lakers a 17-0 lead with 5:01 left in the third quarter.

UND finally broke the shutout when Jeff Glas capped a 15-play, 70-yard scoring drive with a 29-yard field goal, making it 17-3 with 10:05 left in the fourth quarter.

Needing a defensive stop, the Sioux defense held on the next drive and the offense quickly put together what appeared to be another scoring drive with under five minutes remaining, but Reed Manke was sacked and lost the ball, and GVSU's Dan Skuta recovered at his own 38 with 4:13 showing in the clock.

But the Sioux defense would not budge and held once again, giving UND a final attempt to pull to within seven. Manke marched the Sioux to the four-yard line, but was forced from the game after an incompletion on second down. Chris Belmore came on in relief, but a sack and an incompletion later another Sioux drive was snuffed out with just under two minutes left in the game.

Manke finished 26-of-41 for 268 yards, connecting with senior receiver Dan Grossman 12 times for 117 yards. Those 12 catches allowed Grossman to surpass Dan Graf as the team's all-time receptions leader with 159. Brady



Score	1	2	3	4	Т
UND	0	0	0	3	3
GVSU	0	14	3	0	17

SCORING SUMMARY ATTENDANCE: 5 429 Cochrane 26 yd pass from Finnerty

(Greene kick) Trent 26 yd pass from Finnerty GVSU (Green kick)

Greene 50 yd field goal Glas 27 yd field GVSU UND

3		
TEAM STATISTICS	GVSU	UND
First Downs	23	15
Rushes-Yards	33-64	37-41
Passing Yards	268	245
Plays-Total Off.	77-332	64-286
Passing (C-A-I)	26-44-0	14-27-0
Fumbles-Lost	3-3	1-0
Penalties-Yds	7-85	9-61
Punts-Average	7-36.7	7-42.4

INDIVIDUAL STATISTICS

Rushing: UND Brady 11-47, Manke 17-36, Beatty 4-4, Belmore 1-(-)6. GVSU Martin 16-27, Finnerty 13-12, Hukill 2-5, Garris 2-5, Langston 2-(-)6.

Passing: UND Manke 26-41-268, 0 TD, 0 INT, Belmore 0-3-0, 0 TD, 0 INT. **GVSU** Finnerty 14-26-245, 2 TD, 0 INT, Dock

Receiving: UND Grossman 12-117, Dressler 7-60, Caufield 2-37, Groeschl 2-29, Mielke 2-12, Loegering 1-13. **GVSU** Langston 6-79, Fowler 5-75, Garris 1-39,

Trent 1-26, Cochrane 1-26.

finished as the game's top rusher with 47 yards on 11 carries.

The Sioux held the Lakers, who had been averaging 225 rushing yards per game, to just 41 yards on 37 carries.

NOTES: Anderson made four solo tackles (14 total), giving him 229 in his career, the fourthmost in Division II history ... Glas' field goal gave him 420 career points, the second-highest total by a kicker in college football history (all divisions). Glas set five Division II and 12 UND records this season ... Sophomore receiver Weston Dressler set a UND single-season record with 1,915 all-purpose yards. Former running back Shannon Burnell previously held the mark of 1,861 yards, which he set in 1993.

November 18, 2006 • Alerus Center • Grand Forks, N.D.

FIRST ROUND, NCAA DII PLAYOFFS

GRAND FORKS - Today's day was Ryan Chappell's. The freshman running back, playing in his first career NCAA playoff game, ran for 235 vards and five touchdowns, averaging 14.7 yards per attempt. In the process he broke a number of UND records.

Today's game was also about the offensive line. who not only opened up a number of holes that got Chappell started, but controlled the tempo of UND's 42-0 victory over Winona State in the first round of the NCAA Division II playoffs. The Sioux ended with 404 rushing yards and 595 total yards, the best offensive production all

Chappell got the Sioux rolling on UND's first possession of the game. After a Mike Salerno punt backed the Sioux to the 21-vard line. Chappell had a big hole and ran for 56 yards on UND's first play. One play later Chappell rounded the left side of the offensive line and ran 23 yards for a touchdown

Stopped by a Reed Manke interception and a Lee Groeschl fumble, UND stalled on the next two drives. But Chappell got things going for Sioux again early in the second guarter.

On a second-and-fourth from the Winona 24-yard line, Chappell rushed for 16 yards. Manke connected with Chappell for a one-yard reception on the next play, but a facemask penalty was called, giving the Sioux a first down from the three. Chappell scored his second touchdown on the next play, giving the Sioux a 14-0 lead with 13:18 remaining the second

The Sioux defense held Winona scoreless on its next possession, an 11-play, 45-yard effort, which led to Chappell's next touchdown. Chappell ran for 3, 16, 7 and 21 yards. The final effort went for the score.

Chappell's fourth touchdown was probably the prettiest. Chappell was surrounded at the line of scrimmage, but broke through and weaved his way through a number of defenders for the score. That touchdown gave the Sioux a 28-0 with 1:18 remaining in the second guarter.


The Sioux led 28-0 at half, but Chappell quickly added to UND's total. Once again on the second play of the half, Chappell found the end zone. This time Chappell went for 64 yards. He broke the line of scrimmage and outran the defense.

Winona State quarterback Aaron Boettcher was injured on the second play of the game and the Warriors never really got into a rhythm. Credit much of that to the Sioux defense, who had one 2.03 yards per play.

Senior running back Chris Beatty got into the action in the fourth quarter. Beatty rushed for a 19-yard score. He ended with 79 yards on six attempts and the touchdown.

playoffs and will face second-seeded Nebraska-Omaha next Saturday afternoon in Omaha.

Chappell's 235 rushing yards are the most by a now 9-0 in postseason games at the AC.



ROY	sco	DE

icore	1	2	3	4	T
VSU	0	0	0	0	0
JND	7	21	7	7	42
CODING SII	NA NA /	۱DV	AT1	ENDA	NCE: 5 073

Ryan Chappell 23 yd run UND (B. Hellevang kick) Ryan Chappell 3 yd run UND (B. Hellevang kick) Ryan Chappell 21 yd run (B. Hellevang kick) UND Ryan Chappell 8 yd run (B. Hellevang kick) UND

Ryan Chappell 64 yd run (B. Hellevang kick) UND UND Chris Beatty 19 yd run (B. Hellevang

TEAM STATISTICS	WSU	UND	
First Downs	9	29	
Rushes-Yards	27-15	42-404	
Passing Yards	107	191	
Plays-Total Off.	60-122	71-595	
Passing (C-A-I)	12-33-0	19-29-1	
Fumbles-Lost	1-0	2-2	
Penalties-Yds	6-45	11-105	
Punts-Average	8-37.9	2-31.0	
Sacks By	1	4	
Time of Possession	30:38	29:22	

INDIVIDUAL STATISTICS Rushing (Att-Yds-TD) WSU Darren Davis 7-37-0. **UND** Chappell 16-235-5, Beatty 6-79-1.

Passing (Comp-Att-Yds-TD-Int) WSU Trotter 11-31-0-102. UND Manke 15-18-1-130.

Receiving (Rec-Yds-TD) WSU Ellestad 3-56-0. UND Tatom 4-55-0, Trenbeath 3-32-0.

Tackles (UA-A-Total)

WSU Tackmann 10-0-10, Perkette 3-2-5. UND Meek 4-1-5, Alexander 4-1-5, Manke 4-1-5.

interception, one sack and held Winona State to player since Phillip Moore ran 39 yards for 282 against Augustana (11/7/98). It also sets a UND single-game playoff record, a mark previously held by Shannon Burnell. Burnell had 191 yards on Nov. 20, 1993 against Pittsburg State. .. Chappell's 15 rushing touchdowns are tied with Moore for third-most in school history. It is also the most touchdowns by a freshman. ... UND advances to the second round of the NCAA Chappell also became the first freshman to rush for over 1,000 yards in a season. He currently has 1,074 yards. ... This was UND's first playoff shutout since the Sioux defeated Pittsburg State NOTES: Attendance at the Alerus was 5,073 ... 38-0 on 11/24/01 at the Alerus Center. ... UND is



November 25, 2006 • Al Caniglia Field • Omaha, neb.

SECOND ROUND, NCAA DII PLAYOFFS

OMAHA, Neb.—Freshman kicker Brandon Hellevang booted a 26-yard field goal with 2:45 remaining and the Sioux defense held Nebraska-Omaha to -8 yards on its final offensive possession as the Fighting Sioux defeated the Mayericks 38-35 this afternoon in NCAA second round action.

UND's defensive stand that set up Hellevang's game-winning kick came after UNO's offense scored touchdowns on five of its six full possessions through three guarters. The Mavericks were driving again midway through the fourth quarter until Sioux defenisve back Rory Manke (So., Detroit Lakes, Minn.) intercepted a Zach Miller pass at the UND 32.

That put the ball in the hands of the elder Manke, Sioux senior quarterback Reed Manke, who cooly marched the Sioux 42 yards, chipping five and a half minutes off the clock, to put Hellevang in position. The Sioux defense held on UNO's final possession, giving UND its only two defensive stops when it mattered most.

Those defensive stands were a stark contrast from the first three quarters of the game, when the two offenses punched and counter-punched throughout. Even the first play of the game was symbollic of the offensive fireworks that were to come.

UND won the coin toss and elected to receive, and junior Weston Dressler (Bismarck, N.D.) dashed his way 66 yards into Maverick territory. UND capped off the opening drive with a Manke-to-Blair Grover (So., Mequon, Wis.) two-yard touchdown.

But as the would throughout the day, Nebraska-Omaha came right back with an answer to UND's points. Miller scored his first of four rushing touchdowns on the day, running off tackle right for a one-yad touchdown on the very next series. UND's Will Kusler (Sr., Kulm, N.D.) blocked the extra point attempt and the Sioux held a 7-6 lead.

On UND's second offensive series, Manke engineered a seven-play, 54-yard drive that ended with a six-yard rushing touchdown by Dressler, the first of his career along the ground.

Trailing 14-6. Miller and the Mayerick offense went to work and the junior QB made it 14-13 game with a dazzling 14-yard scoring scamper on a broken play. The Mavericks grabbed their first - and only lead of the game early in the second quarter, when UNO running back Nate Wurth busted a tackle and raced up the sideline for a 54-yard scoring run to make it 20-14 Mays

This time the Sioux were forced to answer and they did. UND moved the ball 80 yards on nine plays, the last 39 of which were covered by a Manke-to-Brady Trenbeath (Jr., Cavalier, N.D.) pass and run over the middle and UND regained the lead at 21-20.

UNO looked poised to take the lead late in the first half, but Andrew McCawley's 39-yard field goal attempt was blocked by Steve Brennan (Sr., West Fargo, N.D.). Ten plays and 78 yards later, it was Manke to Dressler for a 19-yard scoring strike with 50.3 seconds left in the half and UND took a 28-20 lead into the locker room.

Miller scored on a two-vard plunge on UNO's first series of the second half, but UND countered with a one-yard run by Brandon Brady (So., Bloomington, Minn.) to take back the seven-



BOX SCORE 1 2 3 4

UND	14	14	7	3	38
UNO	13	7	8	7	35
SCORI	NG SUMMA	RY	ATT	ENDA	NCE: 5,429
UND	Grover 2 y			n Mank	e
	(Hellevan				
UNO	Miller 1 yo	d run (McCa	awley ki	ick
blocke	d)				
UND	Dressler 6	yd ru	n (He	llevano	kick)
UNO	Miller 14 y				
UNO	Wurth 54	yd rui	n (Mc	Cawley	kick)
LIND	Tranhaath	30 1/	Inace	from	Aanka

(Hellevang kick) UND Dressler 19 vd pass from Manke (Hellevang kick)
Miller 2 yd run (Kasperbauer rush) Brady 1 yd run (Hellevang kick) Miller 5 yd run (McCawley kick) UND Hellevang 26 yd field goal

TEAM STATISTICS	UND	UNO
First Downs	20	20
Rushes-Yards	35-119	42-319
Passing Yards	260	94
Plays-Total Off.	33-379	57-413
Passing (C-A-I)	31-22-1	15-7-1
Fumbles-Lost	1-0	2-0
Penalties-Yds	6-48	6-49
Punts-Average	1-42.0	0-0.0
Sacks By	0	1
Time of Possession	30:31	29:29

Rushing (Att-Yds-TD) UND Chappell 25-109-0, Dressler 2-18-1

UNO Miller 21-152-4, Kasperbauer 16-113-0.

Passing (Comp-Att-Yds-TD-Int) UND Manke 22-31-1-260. UNO Miller 7-15-1-94.

Receiving (Rec-Yds-TD) **UND** Dressler 9-78-1, Trenbeath 7-125-1. **UNO** Herold 3-70-0, T. Kush 2-21-0.

Tackles (UA-A-Total)

UND DeSautel 7-2-9, Hoffschneider 3-4-7. UNO Woods 5-4-9, Onatolu 5-3-8, R. Kush 5-3-8.

point lead heading into the fourth quarter. Miller scored his fourth TD of the game on a five-yard effort with 13:08 left on the clock, but that would be the last points for UNO.Manke completed his first 10 passes, eerily similar to UND's regular season game at UNO in October when he completed his first 15. He finished 22-of-31 for 260 yards and three

NOTES: Dressler's touchdown catch was the 24th of his career, tying Dan Graf's school record ... UND's win was its first in Omaha since 1995, snapping a five-game losing streak at Caniglia Field.

(8) NORTH DAKOTA20 (1) GRAND VALLEY STATE30

December 2, 2006 • Lubbers Stadium • Allendale, Mich.

QUARTERFINALS, NCAA DII PLAYOFFS

ALLENDALE, Mich.—For the second straight season, North Dakota's bid for an NCAA Division II football championship has ended with a loss at Grand Valley State. The top-ranked Lakers used 27 first-quarter points to upend the eighthranked Sioux 30-20 this afternoon at Lubbers Stadium in the NCAA quarterfinal.

Grand Valley's first-quarter explosion proved to be too big a hole for the Sioux to climb out of, although UND made a spirited push by scoring 20 of the game's final 23 points.

When GVSU senior quarterback and Harlon Hill Trophy finalist Cullen Finnerty hit Terry Mitchell in the end zone from 20 yards on the Lakers' third offensive play, it kick-started a scoring run that had the Sioux trailing 27-0 late in the first aurter.

On the Lakers' second possession, Finnerty found receiver Eric Fowler in the back corner of the end zone and GVSU led 14-0 midway through the opening quarter.

The Lakers struck again, this time on UND's next possession, when linebacker Anthony Adams stripped Sioux quarterback Reed Manke of the ball, and picked up and scampered untouched for a 28-yard touchdown.

Then less than four minutes later Finnerty again connected with Fowler, who made a spectacular, one-handed diving catch in the end zone for a four-yard score. The extra point missed, but the Lakers owned a commanding 27-0 lead with 1:40 remaining in the quarter.

UND's offense did begin to click in the second guarter, and the Sioux finally got on the board five minutes in when Manke hit freshman receiver Brady Trenbeath over the middle, and Trenbeath broke several tackles on his way to a 46-vard touchdown.

The Sioux appeared to be on the verge of making it a two-score game late in the first half, driving deep into Laker territory. But freshman running back Ryan Chappell coughed up the ball at the GVSU five-yard line, allowing the Lakers to hold on to their 27-7 lead going into the locker room.

UND did eventually make it a 27-14 game when Brandon Brady hit paydirt on a one-yard scoring plunge with seven seconds left in the third quarter. Grand Valley kicker Todd Carter connected on a 28-yard field goal four minutes into the fourth quarter, making it 30-14 with 11:18 remaining.

The Sioux would not go guietly, however, With just over five minutes remaining, Manke hit Weston Dressler on a swing pass, and Dressler weaved his way into the end zone from 17-vards out for his school-record 25th-career touchdown reception. UND lined up to go for the two-point conversion, but Manke slipped dropping back to pass and the Sioux deficit stood at 10.

The UND defense forced a pair of turnovers in the dying minutes, but the Sioux were able to turn either of them into points.

NOTES Dressler had 10 catches for 122 yards and surpassed Dan Grossman as the team's all-time leader in career receptions (167). Dressler also



BOX SCORE

Score	1	2	3	4	T
UND	0	7	7	6	20
GVSH	27	Λ	Λ	3	30

SCORING SUMMARY ATTENDANCE: 5.184

Mitchell 20 yd pass from Finnerty (Carter kick) GVSU

Fowler 10 yd pass from Finnerty (Carter kick) GVSU Adams 28 vd fumble recovery

GVSU Fowler 4 yd pass from Finnerty (Carter kick failed) UND Trenbeath 46 vd pass from Manke

(Hellevang kick) Brady 1 yd run (Hellevang kick) UND Carter 28 yd field goal Dressler 17 yd pass from Manke GVSU UND (Manke rush failed)

TEAM STATISTICS UND GVSU 27-68 33-159 Rushes-Yards Passing Yards 328 62-407 78-396 Plays-Total Off. Passing (C-A-I) 51-29-2 29-15-1 Fumbles-Lost 0-0 1-28 Penalties-Yds 5-36 7-29.4 7-55 5-33.2 Punts-Average Sacks By Time of Possession

30:33

-29:27

Rushing (Att-Yds-TD) **UND** Chappell 15-70-0, Dressler 3-16-0. GVSU Finnerty 16-85-0, Martin 11-76-0.

Passing (Comp-Att-Yds-TD-Int) UND Manke 29-51-328-2-2. GVSU Finnerty 15-29-248-3-1.

Receiving (Rec-Yds-TD) **UND** Dressler 10-122-1, Trenbeath 10-119-1. **GVSU** Fowler 12-174-2, Mitchell 3-74-1.

Tackles (UA-A-Total)

UND Stroup 5-4-9, Alexander 5-3-8, Brennan

GVSU Skuta 7-2-9. McGuckin 6-2-8.

finished the season with a school-record 1,215 receiving yards to break Ron Gustafson's 33yard old record, and he became just the second player in school history to catch 90 passes in a single season, joining Willis Stattelman, who had 97 in 2003 ... Dressler also broke his own school record for single-season all-purpose yards, finishing the year with 2,027 yards. He previously set the record last year with 1,915 . UND's senior class of 2006 graduates as the winningest senior group in school history with a 44-11 record



November 17, 2007 • Alerus Center • Grand Forks, N.D.

FIRST ROUND, NCAA DII PLAYOFFS

GRAND FORKS, N.D.-For the fifth consecutive season - and sixth time in seven years - the Fighting Sioux football team has a postseason date with two-time defending national champion Grand Valley State.

UND got rushing touchdowns from four different players while the Sioux defense held Winona State's high-powered offense off of the scoreboard in a 44-2 win over the Warriors this afternoon in the first round of the NCAA postseason.

The third-seeded Sioux will now travel to Allendale, Mich., to face No. 2 seed and top-ranked Grand Valley State next Saturday, marking the third straight year UND will face the Lakers at Lubbers Stadium. The year's Sioux squad advanced to the second round with a potent ground game and a stingy defense. UND racked up 298 yards rushing, while limiting the Warriors to 28 yards on the ground and just 236 yards of total offense.

Sioux sophomore running back Ryan Chappell (Grand Forks), who ran for a UND playoff record 265 yards and five touchdowns against WSU a year ago in the playoffs, followed a similar script today. Chappell carried 19 times for 176 yards and two touchdowns, with both touchdowns coming in the first half when he rattled off 143 yards on 14 carries.

Chappell's first score - an eight yard scamper on UND's opening possession – capped off an efficient 65-yard drive in which all five Sioux plays resulted


UND appeared to have stretched the lead to 14-0 on their next possession, but penalties resulted in the Sioux having a touchdown called back twice in the span of three plays. First, Chappell had a 25yard scoring run nullified by an illegal shift penalty on the Sioux, then freshman Josh Murray (Pepin, Wis.) had a 20-yard touchdown run wiped out by a holding call. The Sioux eventually settled for a 41yard Brandon Hellevang (So., Fargo, N.D.) field goal to lead 1-0 after the first quarter.

Hellevang added a 19-yard boot four minutes into the second quarter, then Chappell found the end zone for the second time on UND's next possession. rattling off a 17-yard touchdown to make it 20-0 Sioux with 6:46 remaining.

The Warriors finally got on the scoreboard late in the half, albeit in a rather unconventional manner. Facing 3rd-and-long from his own 1-yard line, Sioux quarterback Danny Freund (Kenosha, Wis.) inadvertently threw a pass at one of his offensive lineman while escaping pressure, resulting in an intentional grounding penalty and a safety for the Warriors. Those would be the only points on the day for the Warriors, who came into the game averaging 480 yards of total offense per game.

Senior receiver Weston Dressler (Bismarck, N.D.), Freund and freshman Steven Battle (Amesbury, Mass.) each found the end zone along the ground in the second half, and Hellevang added his third field goal from 24 yards. After Chappell's standout first half, it was the freshman Battle who took a bow in the game's final 30 minutes, finishing the day with 80 yards on 19 carries, including the first touchdown of his career.

NOTES: UND is now 10-0 all-time in playoff games at the Alerus Center ... The victory was the 90th at UND for head coach Dale Lennon, tying him with



BOX SCORE

Score	1	2	3	4	т
WSU	0	2	0	0	2
UND	10	10	7	17	44

SCORING SUMMARY ATTENDANCE: 5 370

Chappell 8 yd run (Hellevang kick) Hellevang 41 yd field goal Hellevang 19 yd field goal UND UND UND Chappell 17 yd run (Hellevang kick) WSU Team safety
Dressler 4 yd run (Hellevang kick) Hellevang 24 yd field goal Freund 5 yd run (Hellevang kick) UND Battle 1 yd run (Hellevang kick)

TEAM STATISTICS First Downs Rushes-Yards Passing Yards Plays-Total Off. Passing (C-A-I) Fumbles-Lost Penalties-Yds Punts-Average	WSU 15 22-28 208 63-236 19-41-1 2-0 5-38 7-31.3	UND 30 49-298 232 77-530 19-28-1 2-0 7-70 1-52.0
Punts-Average	7-31.3	1-52.0
Sacks By	1	0
Time of Possession	24:09	35:51

INDIVIDUAL STATISTICS Rushing (Att-Yds-TD) WSU Wiese 13-17-0.

UND Chappell 19-176-2, Battle 19-80-1, Freund

Passing (Comp-Att-Yds-TD-Int) WSU Aber 19-41-208-0-1

UND Freund 18-26-221-0-1.

Receiving (Rec-Yds-TD) WSU Peters 7-64-0, Burks 5-74-0, Sherman

UND Trenbeath 6-98-0, Dressler 4-36-0, Chappell 3-45-0.

Tackles (UA-A-Total)

WSU Drummer 7-1-8, Perkette 4-4-8, Martindale

UND Manke 5-0-5, Akenbauer 4-0-4, Dombrovski 3-0-3. Kosowski 3-0-3. Wavne 3-0-3. Heiser 3-0-3.

predecessor and current NCC commissioner Roger Thomas as the winningest coach in Sioux history ... Chappell has set a UND single-season record with 2,172 yards, breaking the record that was set in each of the last two seasons by teammate Dressler ... Chappell's 1,632 rushing yards this season are the third-most in UND single-season history, topped only by Phillip Moore (1,771 in 1997 and 1,722 in 1998) ... In two career games against Winona State, Chappell has rushed 35 times for 441 yards and seven touchdowns, averaging 12.6 yards per carry ... The Sioux were 8-for-8 in the red zone while the Warriors were held scoreless in two trips.

(7) NORTH DAKOTA14 (1) GRAND VALLEY STATE 21

November 24, 2007 • Lubbers Stadium • Allendale, Mich.

SECOND ROUND, NCAA DII PLAYOFFS

ALLENDALE, Mich.--The Fighting Sioux have played their final NCAA Division II football game.

UND's storied run at the Division II level, one that spanned more than a century of football, came to an end this afternoon with a 21-14 NCAA second round playoff loss at top-ranked and two-time defending national champion Grand Valley State.

The win was the 39th row for the Lakers, who have won four of the last five Division II titles. It did not come without a fight from the seventh-ranked Sioux, who were hit hard by injuries to key players, both prior to and during the game.

The Lakers built a 14-0 halftime lead while limiting UND's high powered offense to just 83 yards and five first downs in the first half. Then, in the third quarter, UND senior punter Brent Halfmann (Stephen, Minn.) was unable to corral a low snap and had his punt attempt blocked, giving the Lakers the ball at the Sioux 22-yard line. One player later, GVSU quarterback Brad Iciek lobbed a pass over the middle to Jonn Mathews and the junior tight end made a diving catch just inside the Sioux goal line to push the lead to 20-0.

GVSU kicker Todd Carter missed the extra point attempt. but a personal foul call against the Sioux gave Carter another chance, and he made good on the second try to make it a 21-0 Laker lead. But then the Sioux began to rally against long odds for the second straight year at Lubbers Stadium.

After a poor Grand Valley punt gave UND the ball at the Laker 39-yard line, the Sioux began benefitting from some breaks. On the first play of the drive, freshman quarterback Jake Landry (Grand Forks), playing in relief of injured starter Danny Freund (Jr., Kenosha, Wis.), fired a rocket over the middle that bounced off of the hands of Laker free safety Jacob McGuckin at his own 15-vard line. The ball ricocheted in the air behind McGuckin, were UND senior receiver Weston Dressler (Bismarck, N.D.) calmly hauled it in at the 10 and raced the rest of the way to the end zone.


Sophomore kicker Brandon Hellevang (Fargo, N.D.) had his extra point attempt blocked - his first miss in 106 attempts - but the Sioux were on the board at 21-6 with 7:27 left in the third quarter.

With Grand Valley State going for it on 4th-and-1 from the Sioux 41, sophomore linebacker Bobby Stroup (Fargo, N.D.) burst through the line and stopped Lakers' running back Blake Smolen for a loss of two, turning the ball over to the Sioux offense at their own 43 late in the

Four players later freshman running back Josh Murray (Pepin, Wis.) found the end zone from three vards out. and then added a two-point conversion to cut the deficit to 21-14 with 1:08 left in the third quarter.

But that same 21-14 count would still be on the stadium clock 15 minutes later, despite a handful opportunities for the Sioux to tie the game. UND's best chance to pull even came after a James Berezik fumble inside Laker territory that was recovered by Stroup. But the Sioux, hindered by a holding penalty, were unable to move the ball and were forced to punt.

The Lakers then strung together a 14-play, seven-minute drive that ran off all but the game's final two minutes. GVSU converted on two key third downs and a fourth down to keep the drive alive, then gambled on a 4thand-3 on UND's 15 that was thwarted by a Donovan Alexander (Sr., Winnipeg, Manitoba) pass breakup.



BOX SCORE

Score	1	2	3	4	T
UND	0	0	14	0	14
GVSU	7	7	7	0	21

SCORING SUMMARY ATTENDANCE: 4 862 Smolen 17 yd run (Tod Carter kick) Horn 7 yd pass from Iciek (Carter kick) Mathews 22 yd pass from Iciek

(Carter kick) Dressler 39 yd pass from Landry (Hellevang kick blocked) UND UND Murray 3 yd run (Murray rush)

TEAM STATISTICS	UND	GVSU
First Downs	9	27
Rushes-Yards	26-36	56-280
Passing Yards	176	153
Plays-Total Off.	55-212	80-433
Passing (C-A-I)	17-29-0	10-24-0
Fumbles-Lost	0-0	3-2
Penalties-Yds	5-37	9-63
Punts-Average	11-33.4	6-26.0
Sacks By	0	5
Time of Possession	24:33	35:27

INDIVIDUAL STATISTICS

Rushing (Att-Yds-TD)
UND Murray 8-39-1, Dressler 4-9-0.
GVSU Smolen 27-139-1, Berezik 18-116-0.

Passing (Comp-Att-Yds-TD-Int) UND Freund 9-17-66-0-0. GVSU Finnerty 15-29-248-3-1.

Receiving (Rec-Yds-TD) **UND** Dressler 10-122-1, Trenbeath 10-119-1. **GVSU** Fowler 12-174-2, Mitchell 3-74-1.

Tackles (UA-A-Total)

UND Stroup 5-4-9, Alexander 5-3-8, Brennan GVSU Skuta 7-2-9, McGuckin 6-2-8.

Landry finished the game 8-for-12 for 110 yards and the touchdown to Dressler, who finished with five catches for 94 yards. Freund completed 9-of-17 passes for 66 yards before leaving the game.

NOTES: Dressler, a Harlon Hill Trophy finalist, finished as UND's all-time leader in virtually every receiving category possible. His 243 career receptions rank 15th in Division Il history and his 38 career touchdown catches are tied for 17th all-time Dressler also finished the 2007 season with 1,272 receiving yards, breaking the UND single-season record he initially set in 2006 ... Freund's 2,860 passing yards this season are the second-most in UND history. Freund also completed 209 passes this season, third-best in program history ... Sophomore running back Ryan Chappell (Grand Forks) finished the second with 1,640 rushing yards, a number topped only by Phillip Moore in Sioux history ... Today's game was the final for UND's 12 seniors, who went 41-10 and made the NCAA postseason all four seasons.



December 3, 2016 • Alerus Center • Grand Forks, N.D.

SECOND ROUND, NCAA FCS PLAYOFFS

GRAND FORKS, N.D. -- Richmond spoiled seventhseeded North Dakota's first Division I playoff game thanks to an 18-yard field goal by Griffin Trau as the clock expired, handing the Spiders a 27-24 victory Saturday at the Alerus Center.

Trau's second field goal of the game capped a 20-0 run for Richmond in just over the final 15 minutes of the game as the Spiders (10-3) advanced to face second-seeded Eastern Washington in next weekend's quarterfinal-round of the Football Championship Subdivision playoffs.

The Fighting Hawks (9-3) saw their nine-game winning streak come to an end after building a 24-7 lead with a touchdown on the opening drive of the second half. The 11-yard scoring pass from Keaton Studsrud to Demun Mercer put the momentum squarely on the home team's sideline, but the Spiders would start to chip away at the deficit

UR sophomore Kevin Johnson ran for a 9-yard to make it a 24-14 contest entering the fourth quarter. His rushing score came on a drive that was extended by a running into the punter penalty on the Fighting Hawks.

After a 37-yard field goal by Trau that was set up by a blocked punt, the Richmond defense would force yet another three-and-out. The Spiders ran that punt back for an apparent game-tying touchdown, but that score was negated by a block in the back.

That did not deter Johnson and company, however, as he capped a 54-yard drive with a scoring toss to Garrett Hudson that tied the game at 24-24 with 5:24 remaining.

UND managed a first down on the ensuing possession with a 19-yard completion to Luke Fiedler, but the Spiders' defense would once again hold and leave its offense with three minutes to work with.

Facing a 3rd-and-14, Johnson eluded the rush and stepped up into the pocket to complete a 54-yard reception to a diving Tyler Wilkins. The acrobatic catch put Richmond on the UND 20-yard line and after four runs play. Trau drilled the game-winning field goal.

The Fighting Hawks, who lost at home for the first time this season, controlled the first half and took a 17-7 lead into the break. Sophomore Brady Oliveira opened the scoring for UND with a 4-yard scamper in the first quarter, but that touchdown was quickly matched two plays later when Johnson found Brian Brown on a 79-yard scoring strike to even things up at 7-7.


After the homerun play by the Spiders, the teams would trade a pair of punts before UND connected on its own big passing play. Studsrud handed off to Oliveira, who then tossed it back to the junior captain and he found Mercer wide open on a flea flicker that resulted in a 69vard touchdown pass.

Mercer would finish with five catches for 122 yards and the first multiple-touchdown game of his career.

passing and two scores, while Oliveira added 60 yards rushing and classmate John Santiago added 59.

Redshirt freshman Deontez Thompson led all rushers with 68 yards, but earned those on 21 carries, Johnson, went 15-for-22 for 289 yards and two scores, while leading the Spiders to a pair of playoff wins in his first two career starts. Brown finished with seven catches for a game-high 189 receiving yards.

GAME NOTES: Captains for the program's first Division I playoff game were senior Luke Mathewson and juniors Connor O'Brien, Cole Reyes and Keaton Studsrud ... The loss snapped UND's nine-game winning streak, which was the program's longest since the 2005 season ... The nine wins were a DI program record ... It was also UND's first



BOX SCORE

Score	1	2	3	4	Т
Richmond	7	0	7	13	27
UND	7	10	7	0	24

SCORING SUMMARY ATTENDANCE: 9 837 Oliveira 4 yd run (Taubenheim kick)

Brown 79 yd pass from Johnson (Trau kick) Mercer 69 yd pass from Studsrud (Taubenheim kick) Taubenheim 43 yd field goal UND UND Mercer 16 yd pass from Studsrud (Taubenheim kick) UND Johnson 9 yd run (Trau kick) Trau 37 yd field goal UR UR Hudson 8 yd pass from Johnson (Trau kick) UR Trau 18 vd field goal

TEAM STATISTICS	UR	UND
First Downs	17	13
Rushes-Yards	35-89	37-113
Passing Yards	289	211
Plays-Total Off.	57-378	53-324
Passing (C-A-I)	15-22-0	13-26-0
Fumbles-Lost	1-1	0-0
Penalties-Yds	5-42	2-12
Punts-Average	7-35.7	6-32.3
Sacks By	2	4
Time of Possession	31:14	28:46

INDIVIDUAL STATISTICS

Rushing (Att-Yds-TD)
UND Oliveira 12-60-1, Santiago 18-59-0.
UR Thompson 21-68-0, Johnson 12-22-1.

Passing (Comp-Att-Yds-TD-Int) UND Studsrud 13-26-211-2-0. UR Johnson 15-22-289-2-0.

Receiving (Rec-Yds-TD)

UND Mercer 5-122-2, Fiedler 2-29-0. **UR** Brown 7-187-1, Hudson 2-16-1.

Tackles (UA-A-Total) **UND** Bakker 11-2-13, Reyes 5-7-12. **UR** Coniker 4-6-10, Mack 3-5-8, Howard 2-6-8.

Studsrud finished the game 16-of-29 for 182 yards playoff loss in the Alerus Center after the team had won all 10 of its DII postseason games in the building ... Junior De'mun Mercer became the first Fighting Hawk to post back-to-back, 100-yard receiving games since Greg Hardin accomplished that feat as a senior in 2013 ... Mercer finished with five catches for 122 yards and the first multiple-touchdown game of his career ... Senior Dylan Bakker logged 13 tackles, including a career-high 11 solo stops, while Cole Reyes added a career-high 12 tackles ... Sophomore Brady Oliveira scored his teamleading 10th rushing touchdown of the season ... UND's three losses this season were by a combined total of eight points ... The Fighitng Hawks finished the season 1-1 against ranked opponents ... The 12th-ranked Spiders were the higest-ranked team UND faced in 2016.

NORTH DAKOTA 6 NICHOLLS STATE 24

November 30, 2020 • John L. Guidry Stadium • Thibodaux, La.

FIRST ROUND, NCAA FCS PLAYOFFS

THIBODAUX, La. - It just wasn't meant to be. No. 19 Nicholls pieced together a strong defense and elusive rushing attack to defeat No. 24 North Dakota, 24-6, in the first round of the FCS playoffs from Thibodaux, La.

UND (7-5) was unable to slow down Julien Gums on the ground, as the sophomore rushed 16 times for 172 yards to help boost Nicholls (9-4) into the second round in back-to-back seasons.

The Colonels rushed for 316 yards on the evening while holding the Fighting Hawks to just 44 yards on 14 attempts. Overall, Nicholls amassed nearly 500 yards of total offense on 66 plays and held North Dakota to just 316 yards on 62 plays.

Dual-threat quarterback Chase Fourcade threw for 165 yards and a touchdown on 14-of-16 through the air, adding 46 yards rushing and a score. Eight of those 14 completions went to his big wide receiver, Dai'Jean Dixon, who hauled in 122 yards and a 45-yard touchdown.

North Dakota marched to midfield on its opening drive, but Ketteringham's rushing attempt was stuffed on third and short to give the Colonels good field possession. Nicholls was able enter the red zone, but the UND defense held to a field goal near the midway portion of the first quarter.

The defense came up clutch again after Nicholls moved into the red zone on its second possession. Bennett came up with a sack on third down before a fourth down attempt fell short of the sticks to give the ball back to the Hawks trailing 3-0 at the beginning of the second quarter.

UND held strong once again in the red zone following another missed opportunity on the offensive end. Brady Leach couldn't connect from 47 on a field goal before Nicholls took the ball down to the one. There, the defense held strong with back-to-back stops at the goal line, capped off by a Bennett stuff, to keep the deficit at just three.

Momentum seemed to be shifting towards the visitors after the defensive stand, but Ketteringham was stripped and the Colonels recovered at the one before punching it in a play later to build a 10-0 advantage with just under two minutes remaining in the first half.

Brock Boltmann started the ensuing possession with a 24-yard kick return to give the Hawks good field possession at the 38, where Ketteringham immediately connected with Toivonen for 28 yards down to quickly move into Nicholls territory. UND was able to march it into the red zone for the first time in the game, with Leach ending the half with a 34-yard field goal to pull the visitors within a touchdown, 10-3, heading into the half.

UND's defense continued to bend but not break on the opening drive on the second half, allowing Nicholls to once again march into visiting territory before Bennett came up with a huge sack and third down to force a punt. The offense turned the stop into points, with Leach connecting on a 42-yard field goal to pull within four, 10-6, at the midway point of the third

Nicholls finally broke through on the big play they were looking for throughout the game on the ensuing possession, when Forcade found Dixon for 45-yards and the touchdown to take a 17-6 lead with just over four minutes to go in the third period.



BOX SCORE						
Score	1	2	3	4	T	
UND	0	3	3	0	6	
NICH	3	7	7	7	24	

ATTENDANCE: 7,569

Lasseigne 27 yd field goal Fourcade 1 yd run (Lasseigne kick) Leach 34 yd field goal Leach 42 yd field goal UND Dixon 45 yd pass from Fourcade NICH (Lasseigne kick) NICH Taylor 2 yd run (Lasseigne kick)

SCORING SUMMARY

TEAM STATISTICS NICH UND First Downs Rushes-Yards 21 14-44 23 50-316 Passing Yards 272 62-316 165 66-481 Plays-Total Off. Passing (C-A-I) Fumbles-Lost 28-48-1 14-16-0 1-1 Penalties-Yds 4-35 8-65 Punts-Average 4-30.0 2-33.5 Sacks By Time of Possession 25:02 34:07

INDIVIDUAL STATISTICS Rushing (Att-Yds-TD) UND Ketteringham 7-20-0, Skokna 4-19-0 NICH Gums 16-172-0, Taylor 17-95-1

Passing (Comp-Att-Yds-TD-Int) **UND** Ketteringham 27-47-269-0-1. **NICH** Fourcade 14-16-165-1-0

Receiving (Rec-Yds-TD) **UND** Toivonen 10-121-0, Wanzek 7-61-0 **NICH** Dixon 8-122-1, Smith 2-12

ckles (UA-A-Total) UND Canady 7-2-9, Bennett 6-2-8 NICH Monroe 7-0-7, Moore 6-1-7

Despite the defense holding the Colonels out of the end zone, UND couldn't turn anything into points down the stretch. The Hawks were driving near the red zone before Ketteringham was intercepted off a double deflection and gave the ball back to Nicholls with just nine minutes

Nicholls punched in a final touchdown to put the game on ice and send the hosts to the second round at No. 1 North Dakota State.



MISSOURI STATE.....10 NORTH DAKOTA..... 44

April 24, 2021 • Alerus Center • Grand Forks, N.D.

FIRST ROUND, NCAA FCS PLAYOFFS

GRAND FORKS, N.D. - No. 7 North Dakota controlled nearly every facet in the game en route to a 44-10 victory over No. 12 Missouri State in the first round of the Football Championship Subdivision (FCS) playoffs from the Alerus Center in Grand Forks.

The Fighting Hawks (5-1) scored on its first four possessions of the game while surrendering just 185 total yards to capture their first victory in the FCS playoffs in three tries and move to 11-1 inside the Alerus Center during postseason play.

It was another balanced attack on offense, with UND accumulating 223 yards through the air and 141 on the ground. Tommy Schuster did most of his work in the first half, finishing the day 13-of-18 for 223 yards and two scores. The redshirt freshman moves to 6-1 in his career at the helm, spreading the ball out to seven-different receivers.

True freshman Bo Belquist had his best day as a Fighting Hawk in the win, leading the team with four catches for 88 yards and a score. Garett Maag also found pay dirt with a 50-yard touchdown catch on the game's opening drive to finish with three catches for 63 yards.

Otis Weah was held to a season-low 64 yards on 13 carries, but the redshirt sophomore found the end zone for the sixth straight game with his eighth rushing score of the year. Dalton Gee took nine carries for 29 yards in a reserve role while Creighton Mitchell ended the game with five carries for 37 yards and his first career touchdown.


The UND defense came to play on Saturday, forcing a pair of turnovers and a program DI record eight sacks in the win. Noah Larson led the way with 10 tackles, including a sack and a pair of TFLs. The junior's biggest play came on a 4th and 1 stop that led to a touchdown in the second quarter.

After the Fighting Hawks forced a three-and-out to open the game, UND jumped out to a 7-0 lead when Schuster found Maag on a play action pass from midfield less than four minutes into the contest. The Hawks kept rolling after a sack from Larson halted the ensuing Bears' drive, a flea flicker from Schuster to Belguist from 48 yards out to double the lead, 14-0, with eight minutes to play in the opening quarter.

Each team picked up a field goal on their next drives to make it 17-3, when Larson once again made a big play on defense. The junior shot through the gap on a 4th and 1 play to stop the Bears short and give the ball back to the hosts in prime field position. It took the Hawks just five plays to extend the lead, with Weah capping off the drive with a six-yard scamper to send the green and white to the locker room with a 24-3 halftime lead.

Special teams and defense took over in the third quarter for the Hawks, each striking for a score to extend the lead. With the Bears pinned back to its own nine, Jayson Coley busted through the wedge and came up with a block that popped into the arms of Havden Revnolds who ran it back 15 vards for the score to grow the lead to 31-3.

Missouri State started to piece a drive together at the midway point of the third stanza, but the UND defense made a play again and turned it into six points itself. Matt Struck, who defeated UND as a member of Idaho State last season, had his



BOX SCORE

Score	1	2	3	4	т
MSU	3	0	0	7	10
UND	14	10	13	7	44

SCORING SUMMARY ATTENDANCE: 3 074 Maag 50 yd pass from Schuster (Stage kick)

Belquist 48 yd pass from Schuster UND (Stage kick) Pizano 28 yd field goal Stage 31 yd field goal MSU UND Weah 6 yd run (Stage kick) Reynolds 15 yd blocked punt return UND

(Stage kick) UND Galvin 90 yd interception return (Stage

kick missed)
Johnson 8 yd run (Pizano kick) Mitchell 19 yd run (Stage kick)

TEAM STATISTICS	MSU	UND
First Downs	11	17
Rushes-Yards	35-88	38-141
Passing Yards	97	223
Plays-Total Off.	66-185	56-364
Passing (C-A-I)	12-31-1	13-18-0
Fumbles-Lost	2-1	1-1
Penalties-Yds	4-41	6-74
Punts-Average	8-43.4	6-38.0
Sacks By	0	8
Time of Possession	29:05	30:55

INDIVIDUAL STATISTICS Rushing (Att-Yds-TD) MSU Little 11-50-0 UND Weah 13-65-1, Mitchell 5-37-1

Passing (Comp-Att-Yds-TD-Int) **MSU** Johnson 4-16-26-0-0, Struck 8-15-71-0-1 **UND** Schuster 13-18-223-2-0

Receiving (Rec-Yds-TD) MSU Vick 5-52, Thomas 4-37 UND Belquist 4-88-1, Maag 3-63-1

Tackles (UA-A-Total) MSU Jacobs 7-0-7, Lovelace 5-2-7 UND Larson 4-6-10, Navratil 3-4-7, Krzanowski

pass picked off by Hayden Galvin who returned it nearly untouched 90 yards for the score and a 38-3 advantage.

UND salted away the clock in the fourth quarter and capped off the contest in style, when Mitchell busted through for a 19-yard touchdown for the first score of his career to seal the 44-10 victory.

NORTH DAKOTA21 (1) JAMES MADISON...... 34

May 2, 2021 • Bridgeforth Stadium • Harrisonburg, Va.

QUARTERFINALS, NCAA FCS PLAYOFFS

HARRISONBURG, Va. – Top-ranked James Madison jumped out to a 10-0 lead in the first guarter and never relinquished it, defeating No. 7 North Dakota, 34-21, in the quarterfinals of the FCS playoffs of Sunday evening from Bridgeforth Stadium in Harrisonburg, Va.

UND (5-2) trimmed the lead down to three late in the second quarter, but it was as close as the Fighting Hawks would get in their inaugural appearance in the quarterfinals

James Madison (7-0) used a balanced attack in the win, amassing a season-high 468 yards of offense allowed by UND this season. Percy Agyei-Obese spearheaded a three-rush attack for the Dukes with 27 carries for 128 vards and two scores.

Otis Weah continued to find the end zone for the Hawks, scoring his 10th-career rushing touchdown to go alongside his 96 yards on 13 carries. The redshirt sophomore has now scored in every game that he has received a carry in his career.

Tommy Schuster finished 16-of-26 for 213 yards, but was held without a touchdown pass and threw a pair of interceptions for the first time in his career. Without the team's leader in catches, Bo Belquist, due to injury, Garett Maag grabbed six balls for 87 yards while true freshman Marcus Preston had three catches for 32

On defense, UND was led by Devon Krzanowski and his career-high 14 tackles. The junior also came up with 2.5 tackles for loss and a sack. Kadon Kauppinen had 10 tackles for the Hawks while Noah Larson finished with nine and a sack.

Momentum seemed to the be on the side of James Madison in the early going, as Schuster's pass was deflected and intercepted on the game's opening drive to put the Dukes in scoring position. The UND defense rose up the occasion, with Larson coming up with a huge sack on third down to hold JMU to a field goal and a 3-0 lead.

UND seemed to flip the field on the ensuing possession after a Cade Peterson punt hit off a JMU player and was recovered by Ty Shannon to put the Hawks at the JMU 39. The Hawks couldn't produce any points and the Dukes answered with a 13-play, 80-yard touchdown drive to take a 10-0 lead after one quarter.


The Hawks got it going as the quarter turned. Facing a 3rd and 1, Weah busted for 45 yards before Quincy Vaughn punched it in from 5-yards out to cap off the scoring drive and cut the deficit to 10-7 with 13:12 to play in the first half. JMU answered right back, however, scoring its second rushing touchdown of the day to move back in front by two scores, 17-7, with around six minutes remaining in the stanza.

North Dakota closed the half strong, with Weah scoring his ninth rushing touchdown of the year on a 10-play, 91-yard drive that included a fourth down conversion from inside its own 30 to cut the lead back to three, 17-14, but JMU ended the frame with a 32-yard field goal to take a 20-14 advantage into the halftime break.

After a punt from both sides to begin the second half, James Madison extended its lead back to two scores on a 15-yard touchdown pass to take a 27-14 lead with just over two minutes remaining in the third quarter.

UND looked to get the stop it needed on defense, but an offside call on 4th and short gave the Dukes a new set of downs. JMU did not waste the opportunity, striking for a 63-yard touchdown to take a 34-14 lead with 10:06 remaining in the game.

North Dakota closed the gap with a quick scoring drive of its own, capped off by a Luke Skokna scamper from 5-yards out, to trim the lead back to 13; however, the Dukes salted away the remainder of the game to claim the 34-21 victory.



BOX SCORE

Score	1	2	3	4	Т
UND	0	14	0	7	21
JMU	10	10	7	7	34

SCORING SUMMARY ATTENDANCE: 5 854 Ratke 43-yd field goal

Agyei-Obese 3-yd run (Ratke kick) Vaughn 5-yd run (Stage kick) JMU UND Agyei-Obese 6-yd run (Ratke kick) Weah 10-yd run (Stage kick) Ratke 32-yd field goal JMU UND JMU Wells 19-yd pass from Johnson (Ratke

IMU Wells 63-yd pass from Johnson (Ratke kick)

UND Skokna 4-yd run (Stage kick)

TEAM STATISTICS	UND	JMU
First Downs	18	22
Rushes-Yards	26-121	53-217
Passing Yards	213	251
Plays-Total Off.	52-334	72-468
Passing (C-A-I)	16-26-2	14-19-0
Fumbles-Lost	2-0	1-1
Penalties-Yds	4-29	3-23
Punts-Average	4-36.5	2-36.5
Sacks By	2	1
Time of Possession	21.38	36.52

INDIVIDUAL STATISTICS

Rushing (Att-Yds-TD) UND Weah 13-96-1, Skokna 4-9-1 JMU Agyei-Obese 27-128-2, Palmer 14-40

Passing (Comp-Att-Yds-TD-Int) UND Schuster 16-26-213-0-2
JMU Johnson 14-17-251-2-0

Receiving (Rec-Yds-TD)

UND Maag 6-87, Preston 3-32 JMU Wells 7-143-2, Thornton 4-78

Tackles (UA-A-Total) UND Krzanowski 6-8-14, Kauppinen 3-7-10 JMU Hampton 4-6-10, Azanama 3-6-9

NOTES: Otis Weah has now scored a touchdown in all 10 games that he has received a carry in his career ... UND registered multiple sacks for the six time in seven games this season ... The Hawks did not score in the third quarter for the first time all season UND falls to 0-6 in its postseason history when taking on the No. 1 team in the polls ... Tyler Burian hauled in his first pass of the season for a first down ... The Hawks finished 4-of-10 on third down while JMU went 8-of-16 ... The 468 yards allowed were the most by UND this season.



November 26, 2022 • Steward Stadium • Ogden, Utah

FIRST ROUND, NCAA FCS PLAYOFFS

OGDEN, Utah - No. 20/24 North Dakota fell 38-31 to No. 9/10 Weber State in the opening round of the FCS Playoffs. Despite trailing 24-0 late in the first half, the Fighting Hawks clawed their way back within seven late but were not able to overcome the early deficit.

UND trailed 31-14 at intermission and opened the second half with a 60-yard kickoff return from Red Wilson. The Fighting Hawks marched all the way down to the WSU 6 before settling for a 23-yard field goal from the leg of Brady Stevens to trim the deficit to 31-17 early in the third quarter.

Weber State responded less than four minutes later, when Josh Davis scored his second rushing touchdown of the afternoon, this time from two vards out, North Dakota responded with an 80-vard touchdown drive, capped by a Tommy Schuster seven-yard pass to Adam Zavalney to make it 38-24 in the early moments of the final stanza.

On its next possession, North Dakota would go 11 plays and 74 yards over 3:19, finishing the drive with a four-yard touchdown pass from Schuster to Jack Wright to cut the deficit to 38-31 with 3:04 remaining.

North Dakota's defense held tough and got the offense the ball back at their own 16 yard-line with 1:49 left in the game for a chance to tie it. Schuster connected with Garett Maag for a 13-yard completion on the first play of the drive to get the ball to the UND 29. A sack on the following play and three straight incompletions allowed Weber State to escape with the 38-31 victory.

Schuster finished the game 23-for-43 for 183 yards and three touchdowns. He was only sacked once in the contest.

Tyler Hoosman put an exclamation mark on his UND career, rushing 14 times for 138 yards, including a 72-vard scamper that led to a touchdown before halftime. With the 138 yards on the afternoon, Hoosman went over 1,000 yards rushing this season and finished with 1,023 yards on the ground as a Fighting Hawk.

Maag was Schuster's favorite target, hauling in five grabs for 63 yards. Zavalney was next with three catches for 26 yards, including the late touchdown

Sixteen different Hawks had at least one tackle, led by Kason Kelley with 15 takedowns and a sack. Devon Krzanowski was the next most productive Fighting Hawk defensively with 11 tackles.

In the game, North Dakota had 338 yards of offense, with 204 on the ground and 184 through the air. Comparatively, Weber State finished with 440 yards total, rushing for 330 of them and passing for the

Weber State held a 7-0 edge on the scoreboard at the end of the first quarter. The Wildcats scored on their second possession, which started at their own six yard-line. WSU went nine plays and 94 yards over the next 4:11, scoring on a two-yard scamper from running back Dontae McMillan to lead 7-0 with 5:01 left in the quarter. The touchdown was setup by a 46-yard pass from Bronson Barron to Jon touchdown to trim the deficit to 24-7. Christensen.

On the first play of the second quarter, Kyle their lead to 24-0 with 4:50 left before halftime, scoring on a 30-yard run from Josh Davis and later finding the end zone again this time with a 39-yard rush from Damon Bankston.



BOX SCORE

Score	1	2	3	4	т
UND	0	14	3	14	31
WSU	7	24	7	0	38

SCORING SUMMARY ATTENDANCE: 4 495

WSU	McMillan 2 yd run (Thompson kick)
WSU	Thompson 40 yd field goal
WSU	Davis 30 yd run (Thompson kick)
WSU	Bankston 39 yd run (Thompson kick)
UND	Smith 63 yd run (Stevens kick)
WSU	Meacham 25 yd pass from Barron
	(Thompson kick)
UND	Norby 5 yd pass from Schuster
	(Stevens kick)

Stevens 23 yd field goal Davis 2 yd run (Thompson kick) Zavalney 7 yd pass from Schuster WSU (Stevens kick)

UND Wright 4 yd pass from Schuster (Stevens kick)

TEAM STATISTICS	UND	WSU
First Downs	20	23
Rushes-Yards	25-204	59-330
Passing Yards	184	110
Plays-Total Off.	69-388	70-440
Passing (C-A-I)	23-44-0	5-11-0
Fumbles-Lost	2-0	2-0
Penalties-Yds	6-65	7-50
Punts-Average	4-41.5	3-30.7
Sacks By	2	2
Time of Possession	28:53	31:07

INDIVIDUAL STATISTICS

Rushing (Att-Yds-TD) UND Hoosman 14-138-0, Smith1-64-1 **WSU** Davis 21-129-2, Bankston 15-122-1

Passing (Comp-Att-Yds-TD-Int) UND Schuster 23-43-184-3-0 WSU Barron 5-11-110-1-0

Receiving (Rec-Yds-TD)

UND Maag 5-63-0, Zavalney 3-26-1 **WSU** Chistensen 2-58-0, Meacham 2-28-1

ckles (UA-A-Total)

UND Kelley 8-7-15, Krzanowski 4-7-11 **WSU** Heckard 5-5-10, Reid 5-4-9

North Dakota found the end zone for the first time of the afternoon with 3:52 left in the half, when a Schuster pass was ruled a fumble and Isaiah Smith picked it up and sprinted 63-yards for the

The Fighting Hawks held the Wildcats to fourth down with less than a minute to go before Thompson increased Weber State's lead to 10-0 intermission, but on fourth down, Barron with a 40-yard field goal. The Wildcats would push connected with Hayden Meacham for the 25yard score to bring the tally to 31-7. Hoosman jumpstarted the next UND drive, finding a hole and scampering 72-yards down to the WSU 5. On the next play, NoDak scored on a five-yard pass from Schuster to Jaden Norby and the Hawks went into the break trailing 31-14.

123

164

1967

4

6



YEAR	W	L	Т	PF	PA	COACH	YEAR	W	L	T	PF	PA
1894	2	2	0	76	30	Prof. Adolph F. Bechdolt	1968	3 4	5	0	148	179
1895 1896	1 2	1 0	0	46 110	12 12	Lt. Charles F. Farnsworth Lt. Charles F. Farnsworth	1969 1970	5	5 3	1	205 202	25 ² 138
1897	2	1	0	59	20	Prof. Melvin A. Brannan	1971	6	3	1	245	142
1898	1	2	0	39	32	Prof. Melvin A. Brannan	1972	10	1	0	423	161
1899	6	0	0	179	5	Harry C. Loomis	1973	6	4	0	291	218
1900	5	2	1	78	56	Victor L. Littig	1974	6	4	0	295	296
1901	3	4	0	46	60	William Nuessle	1975	9	1	0	320	197
1902 1903	3 7	2 0	2 0	65 274	69 11	Harry C. Loomis Rex B. Kennedy	1976 1977	1 4	7 6	1 1	117 165	233 195
1903	6	1	0	182	41	Dr. John G. Sweetland	1978	5	5	0	245	201
1905	6	1	1	196	72	Dr. John G. Sweetland	1979	10	2	0	261	142
1906	1	3	0	37	47	Dr. John G. Sweetland	1980	6	4	0	263	164
1907	2	2	0	49	47	Dr. John G. Sweetland	1981	6	4	0	181	147
1908	5	2	0	75	30	Dr. David L. Dunlap	1982	7	3	0	213	131
1909 1910	4 3	0 3	1 0	104 59	3 28	Dr. David L. Dunlap Dr. David L. Dunlap	1983 1984	6 8	5 3	0	275 299	180 111
1910	2	2	1	45	28	Dr. David L. Dunlap	1985	3	8	0	182	315
1912	1	4	0	9	110	John Vehmeier	1986	2	9	0	233	396
1913	2	4	0	29	125	Fred V. Archer	1987	6	4	0	243	209
1914	3	5	0	131	99	Thomas A. (Andy) Gill	1988	7	4	0	292	228
1915	2	2	3	58	58	Thomas A. (Andy) Gill	1989	3	7	1	204	262
1916	5	2	0	116	68	Thomas A. (Andy) Gill	1990	7	3	0	276	215
1917	2	4	0 bodul	64 Capcollor	80 d Duo to W	Thomas A. (Andy) Gill ar, Influenza)	1991 1992	7 6	2 4	0 1	228 274	131
1918 1919	2	4	nedule 1	40	74	Paul J. Davis	1992	10	3	0	313	165 180
1920	4	3	1	113	94	Paul J. Davis	1994	10	3	0	302	166
1921	4	4	0	180	70	Paul J. Davis	1995	9	2	0	308	166
1922	4	3	0	53	46	Paul J. Davis	1996	7	3	0	262	150
1923	5	3	0	157	92	Paul J. Davis	1997	8	2	0	277	185
1924	2	8	0	32	167	Paul J. Davis	1998	8	3 2	0	308	201
1925 1926	4 4	4 4	0	165 63	77 121	Paul J. Davis Ferdinand (Tod) Rockwell	1999 2000	9 8	3	0	272 404	131 146
1927	4	4	0	88	103	Ferdinand (Tod) Rockwell	2001	14	1	0	475	183
1928	6	1	1	210	37	Charles A. (Jack) West	2002	5	6	0	295	211
1929	9	1	0	194	40	Charles A. (Jack) West	2003	12	2	0	428	268
1930	9	1	0	202	55	Charles A. (Jack) West	2004	11	3	0	384	171
1931	8	1	2	278	60	Charles A. (Jack) West	2005	10	3	0	450	172
1932 1933	7 3	1 5	0 1	153 103	26 127	Charles A. (Jack) West Charles A. (Jack) West	2006 2007	11 10	2	0	411 465	24 ⁴ 220
1933	7	1	0	88	10	Charles A. (Jack) West	*2008	6	4	0	321	263
1935	6	2	2	165	78	Charles A. (Jack) West	2009	6	5	0	250	307
1936	9	2	0	184	69	Charles A. (Jack) West	2010	3	8	0	244	275
1937	4	4	0	97	79	Charles A. (Jack) West	2011	8	3	0	286	224
1938	6	2	0	151	86	Charles A. (Jack) West	2012	5	6	0	369	380
1939 1940	5 5	3 4	0	124 102	78 110	Charles A. (Jack) West Charles A. (Jack) West	2013	3 5	8 7	0	262 191	371
1940	4	5	0	110	145	Charles A. (Jack) West	2014	7	4	0	309	314 283
1942	3	3	0	53	92	Glenn L. (Red) Jarrett	2016	9	3	0	355	264
1943		(Sc	hedule	e Cancelle		orld War II)	2017	3	8	0	277	381
1944						orld War II)	2018	6	5	0	293	249
1945	1	2	0	43	59	Charles A. (Jack) West	2019	7	5	0	319	342
1946	5 4	3 4	0	137	110	Glenn L (Red) Jarrett	2020	5 5	2 6	0	209	147
1947 1948	3	7	0	128 123	126 179	Glenn L (Red) Jarrett Glenn L (Red) Jarrett	2021 2022	5 7	5	0	269 364	223 370
1949	4	3	1	72	121	Richard Miller	Totals	675	428	31	24,543	18,3
1950	5	2	2	222	170	Frank A. Zazula					,-	
1951	2	4	0	105	162	Frank A. Zazula	*Divisio	n I era	begins			
1952	3	6	0	131	224	Frank A. Zazula	With its	2020	Misso	uri Va	lley Footk	oall Ch
1953	6	1	1	154	107	Frank A. Zazula					w won 27	
1954 1955	4 6	5 3	0	200	182	Frank A. Zazula Frank A. Zazula	incepti					
1955	2	6	0	183 110	86 158	Frank A. Zazula Frank A. Zazula						
1957	3	4	1	159	198	Marvin C. Helling	Divisio	n II				
1958	5	3	0	157	85	Marvin C. Helling			al Con	ferei	nce: 1928	, 1929
1959	2	5	1	112	166	Marvin C. Helling					, 1971, 1	
1960	4	3	1	145	112	Marvin C. Helling					2005, 200	
1961	6	3	0	189	134	Marvin C. Helling		•	•	•	•	
1962 1963	5 6	4 3	0	120 162	84 61	Marvin C. Helling Marvin C. Helling	Divisio	n I				
1964	8	1	0	199	110	Marvin C. Helling	Great \		Confe	ence	: 2011	
1965	9	1	0	248	85	Marvin C. Helling	Big Sk	y Conf	ferenc	:e: 20	16	
1966	8	2	0	338	154	Marvin C. Helling					II Confer	ence:
1967	4	6	0	123	164	Marvin C Helling	1		*			

Α COACH 79 Jerroll (Jerry) Olson 54 Jerroll (Jerry) Olson Jerroll (Jerry) Olson 38 42 Jerroll (Jerry) Olson 61 Jerroll (Jerry) Olson 18 Jerroll (Jerry) Olson 96 Jerroll (Jerry) Olson Jerroll (Jerry) Olson 97 33 Jerroll (Jerry) Olson 95 Jerroll (Jerry) Olson 01 Gene Murphy 42 Gene Murphy 64 Pat Behrns 47 Pat Behrns 31 Pat Behrns 80 Pat Behrns 11 Pat Behrns 15 Pat Behrns 96 Roger Thomas 09 Roger Thomas 28 **Roger Thomas** 62 $Roger\,Thomas$ 15 **Roger Thomas** 31 Roger Thomas 65 Roger Thomas 80 **Roger Thomas** 66 Roger Thomas Roger Thomas 66 50 Roger Thomas 85 **Roger Thomas** 01 **Roger Thomas** 31 Dale Lennon 46 Dale Lennon 83 Dale Lennon 11 Dale Lennon 58 Dale Lennon 71 Dale Lennon 72 Dale Lennon 44 Dale Lennon 20 Dale Lennon 63 Chris Mussman 07 Chris Mussman 75 Chris Mussman 24 Chris Mussman 80 Chris Mussman 71 Chris Mussman 14 **Bubba Schweigert Bubba Schweigert** 83 64 **Bubba Schweigert** 81 **Bubba Schweigert** 49 **Bubba Schweigert** 42 **Bubba Schweigert** 47 **Bubba Schweigert** 23 **Bubba Schweigert** 70 **Bubba Schweigert** 313

(26 Coaches/128 Seasons)

Championship, the North Dakota ference championships since its

9, 1930, 1931, 1934, 1936, 1937, 1974, 1975, 1979, 1993, 1994,

Missouri Valley Football Conference: 2020

Marvin C. Helling



ABILENE CHRIS	STIAN		9/28/1996	W	27-14 (H)	11/1/1909	T	3-3 (A)
UND leads 1-0			11/7/1997	W	42-14 (H)	10/15/1910	L	5-6 (H)
Home: 1-0, Awa	ay: 0-0		11/7/1998	W	35-18 (A)	10/15/1911	L	0-9 (A)
10/29/2022	W	34-31 (H)	10/30/1999	W	27-0 (A)	10/20/1912	L	0-35 (H)
			10/28/2000	L	23-35 (H)	10/18/1913	L	0-61 (A)
ARIZONA STAT	Έ		11/3/2001	W	37-14 (H)	11/17/1923	W	10-3 (A)
UND trails 0-1			11/9/2002	L	31-38 (A)	11/5/1927	L	0-27 (A)
Home: 0-1, Awa	ay: 0-0		9/27/2003	W	13-3 (H)	10/6/1928	Т	0-0 (H)
11/23/1940	Ĺ	12-30 (H)	9/25/2004	W	13-7 (A)			. ,
, ==,		. = ()	9/24/2005	W	52-3 (H)	CENTRAL ARK	ANSAS	
ARKANSAS STA	ATE		9/30/2006	W	24-21 OT (A)	UND leads 1-0		
UND trails 0-1			9/29/2007	W	37-0 (H)	Home: 0-0, Aw		
Home: 0-0, Awa	av: 0-1		3/23/2007	**	37 0 (11)	11/28/2009	W	17-16 (A)
11/7/1970	.,	18-23 (A)	BELOIT COLLE	GF		11/20/2003	**	17 10 (1)
11///15/0	-	10 23 (11)	UND trails 0-2	-		CENTRAL WAS	SHINGTON	
ARMY			Home: 0-1, Awa	av: 0-1. Neut	tral: 0-0	UND leads 6-1		
UND trails 0-1			10/20/1951	L L	7-27 (H)	Home: 3-1, Aw		
Home: 0-0, Awa	av• 0-1		11/15/1952	Ĺ	0-20 (A)	9/2/2000	W	52-7 (H)
11/1/1930	ay. 0-1	6-33 (A)	11/13/1752	_	0 20 (A)	9/1/2001	W	17-14 (A)
11/1/1930	L	0-33 (M)	BEMIDJI STATE	=		9/7/2001	L	7-43 (H)
AUGUSTANA (S	sD)		UND leads 11-1			9/11/2004	W	34-0 (H)
UND leads 45-1	-		Home: 6-0, Awa			8/27/2005	W	44-20 (A)
Home: 27-4-1,			11/6/1942	ay. 5-1 ₩	13-7 (A)	9/1/2006	W	28-14 (A)
•	•	0.10(A)					W	
10/30/1942 10/4/1946	L W	0-19 (A) 20-6 (H)	9/13/1946 10/6/1950	W W	25-0 (A) 26-6 (H)	9/15/2007	VV	35-28 (H)
	W					CDEICHTON		
10/4/1947		13-7 (A)	9/20/1952	W	31-0 (A)	CREIGHTON		
11/6/1948	L	13-14 (A)	9/19/1953	W	21-13 (A)	UND trails 2-3		
10/8/1949	W	21-0 (H)	9/18/1954	W	27-12 (H)	Home: 1-1, Aw	•	10 7 (4)
11/4/1950	W	27-7 (A)	9/14/1957	W	34-19 (H)	11/10/1917	W	12-7 (A)
11/1/1952	W	33-21 (A)	9/13/1958	L	6-13 (A)	11/8/1924	L	0-34 (A)
9/26/1953	W	35-0 (H)	9/19/1964	W	10-0 (A)	11/14/1925	L	7-20 (A)
9/25/1954	W	39-0 (A)	9/11/1965	W	20-6 (H)	10/8/1927	L	0-7 (H)
9/24/1955	W	32-19 (H)	9/10/1994	W	42-6 (H)	11/16/1929	W	54-0 (H)
11/3/1956	L	14-26 (A)	9/9/1995	W	63-0 (H)			
9/21/1957	W	21-6 (H)				CROOKSTON		
11/1/1958	L	10-23 (A)	BLACK HILLS S	TATE		UND leads 1-0		
9/19/1959	T	22-22 (H)	UND leads 1-0			Home: 0-0, Aw	•	
10/29/1960	L	18-28 (A)	Home: 1-0, Awa	•		9/23/1905	W	16-0 (A)
11/11/1961	L	13-22 (H)	9/24/2011	W	53-19 (H)			
9/29/1962	L	0-7 (A)				DAKOTA WESI		
9/21/1963	W	7-6 (H)	BOWLING GRE	EN		UND leads 3-1		
11/7/1964	W	48-0 (A)	UND trails 0-1			Home: 2-1-1, <i>F</i>	•	
9/18/1965	W	22-13 (H)	Home: 0-0, Awa	ay: 0-1		11/30/1899	W	41-0 (H)
11/5/1966	W	30-20 (A)	9/10/2016	L	26-27 (A)	11/28/1901	L	9-27 (H)
11/4/1967	W	35-7 (H)				10/27/1902	Т	0-0 (H)
10/26/1968	W	39-20 (A)	BRADLEY			11/9/1908	W	6-4 (A)
10/25/1969	W	33-13 (H)	UND trails 0-4			9/29/1926	W	7-0 (H)
10/3/1970	W	18-7 (A)	Home: 0-2, Awa	ay: 0-2				
10/2/1971	W	26-10 (H)	11/16/1940	L	6-32 (H)	DAVIS & ELKI	NS	
9/30/1972	W	28-16 (A)	11/1/1941	L	7-19 (H)	UND leads 1-0		
9/29/1973	W	38-34 (H)	11/9/1946	L	7-14 (A)	Home: 1-0, Aw	ay: 0-0	
11/9/1974	W	37-36 (A)	10/25/1947	L	15-39 (A)	10/3/1930	W	16-0 (H)
9/20/1975	W	36-34 (H)						
11/6/1976	W	14-10 (A)	CAL POLY			DAYTON		
11/5/1977	W	24-13 (H)	UND leads 5-3			UND trails 0-1		
10/14/1978	L	14-42 (H)	Home: 2-3, Awa	ay: 2-0, Neut	tral: 1-0	Home: 0-0, Aw	ay: 0-1	
10/6/1979	W	30-24 (A)	12/9/1972	W	38-21 (N)	11/13/1941	L	0-40 (A)
9/27/1980	W	34-7 (H)	10/21/2009	W	31-17 (H)			
9/19/1981	W	34-16 (A)	10/23/2010	L	21-22 (H)	DELAWARE		
10/30/1982	W	49-7 (H)	10/22/2011	L	19-23 (H)	UND trails 0-1		
9/17/1983	L	24-26 (A)	9/29/2012	L	17-35 (H)	Home: 0-0, Aw	ay: 0-1	
9/15/1984	W	35-10 (H)	11/21/2015	W	45-21 (A)	9/25/1976	L	17-59 (A)
10/12/1985	W	41-18 (H)	10/1/2016	W	31-24 (H)			
10/11/1986	L	10-19 (A)	10/19/2019	W	30-26 (A)	DELTA STATE		
9/19/1987	W	49-3 (H)				UND leads 1-0		
9/17/1988	L	9-35 (A)	CARLETON CO	LLEGE		Home: 1-0, Aw	ay: 0-0, Neutral: 0-0	
10/7/1989	L	39-49 (A)	UND trails 3-8-			8/28/2004	W	28-19 (H)
	W	35-27 (H)	Home: 1-5-1, A					. ,
10/6/1990				Ĺ	0-20 (H)	DEPAUL		
10/6/1990 10/12/1991	W	20-15 (H)	11/15/1897	_	0-20 (H)	DEFAUL		
		20-15 (H) 20-24 (H)	11/15/189/ 10/29/1900	W	6-0 (A)	UND leads 3-2		
10/12/1991	W							
10/12/1991 10/10/1992	W L	20-24 (H) 7-20 (A)	10/29/1900	W	6-0 (A)	UND leads 3-2		41-7 (H)
10/12/1991 10/10/1992 10/16/1993	W L L	20-24 (H)	10/29/1900 10/20/1902	W L	6-0 (A) 0-11 (H)	UND leads 3-2 Home: 2-1, Aw	ay: 1-1	41-7 (H) 13-6 (A)

11/7/1936	L	6-19 (A)	FERRIS STATE			10/11/1913	L	3-14 (H)
10/15/1937	L	0-6 (H)	UND leads 2-0			10/10/1914	W	10-3 (A)
10/14/1938	W	32-12 (H)	Home: 2-0, Aw	ay: 0-0		10/23/1920	W	28-6 (H)
			10/9/2004	W	45-0 (H)	11/19/1921	L	0-14 (A)
DES MOINES			10/8/2005	W	44-7 (H)	9/17/1955	W	27-0 (H)
UND leads 1-0				_				
Home: 1-0, Awa	•	22.0 (11)	FRESNO STAT	E		HASKELL INST	ITUTE	
11/6/1926	W	33-0 (H)	UND trails 0-1	0. 1		UND trails 0-1		
DETROIT			Home: 0-0, Aw	/ay: u- i	22.27 (4)	Home: 0-1, Awa	ay: ∪-∪ 	C 12 (LI)
DETROIT UND trails 1-2			9/17/2011	L	22-27 (A)	10/4/1929	L	6-13 (H)
Home: 0-0, Awa	av: 1-2		G.F. AMERICA	NIEGION		HENLEY ATHLE	TIC	
11/21/1936	w W	14-13 (A)	UND leads 2-0			UND leads 1-0		
11/13/1937	Ľ	0-40 (A)	Home: 2-0, Aw			Home: 1-0, Awa	ev: 0-0	
11/5/1938	Ē	7-38 (A)	9/30/1922	W	30-6 (H)	10/30/1899	W	18-0 (H)
		. ,	9/20/1924	W	6-0 (H)			
DIXIE REBELS						HOWARD COLI	.EGE	
UND leads 1-0			GEORGE WAS	HINGTON		UND leads 1-0		
Home: 0-0, Awa	ay: 1-0		UND trails 1-2	-1		Home: 1-0, Awa	ay: 0-0	
11/15/1933	W	13-12 (A)	Home: 0-1, Aw	ay: 1-1-1		10/15/1932	W	39-7 (H)
			11/26/1931	Т	6-6 (A)			
DRAKE			10/6/1933	L	6-27 (H)	HUMBOLDT ST	ATE	
UND leads 4-0			11/23/1934	W	7-0 (A)	UND leads 1-0		
Home: 4-0, Awa	•	46.0710	11/28/1935	L	0-13 (A)	Home: 1-0, Awa	•	EO 0 (1)
9/1/2011	W	16-0 (H)	CDAND FORK	C CITY		8/23/2007	W	59-0 (H)
9/12/2015 8/31/2019	W W	21-18 (H)	GRAND FORK			IDAHO		
9/18/2021	W	47-7(H) 38-0 (H)	UND leads 2-0 Home: 2-0, Aw			UND trails 0-4		
9/10/2021	VV	30-0 (11)	10/22/1894	W	54-6 (H)	Home: 0-0, Awa	av: 0-4	
DUQUESNE			11/8/1894	W	18-4 (H)	11/13/1954	L	0-45 (A)
Series tied 1-1			, 6, . 65 .			9/2/2010	Ĺ	0-45 (A)
Home: 0-0, Awa	ay: 1-1		GRAND FORK	S HIGH		9/10/2011	Ĺ	14-44 (A)
11/7/1930	W	14-6 (A)	UND leads 10-	0-1		11/3/2018	L	27-31 (L)
11/21/1931	L	7-13 (A)	Home: 10-0-1,	Away: 0-0				
			9/24/1904	W	24-0 (H)	IDAHO STATE		
EAST STROUDS	SBURG		10/3/1904	W	22-0 (H)	UND leads 6-3		
UND leads 1-0			9/27/1905	W	28-0 (H)	Home: 1-2, Awa	•	
Home: 1-0, Awa	•		10/6/1906	W	29-0 (H)	11/6/1965	W	27-0 (A)
9/14/1985	W	38-7 (H)	10/5/1907	W	19-0 (H)	9/24/1966	W	41-0 (H)
FACTERN MON	TANA		10/3/1908	W	33-0 (H)	9/18/2008	W	38-35 (A)
EASTERN MON	IIANA		10/2/1909	W W	18-0 (H)	10/5/2013	W L	28-25 (A)
UND leads 1-0 Home: 0-0, Awa	av: 1-0		10/1/1910 9/30/1911	T	16-0 (H) 5-5 (H)	10/10/2015 10/22/2016	W	31-37 (H) 28-21 (A)
09/16/1978	. W	55-0 (A)	9/27/1913	W	6-0 (H)	9/22/2018	L	21-25 (H)
03/10/13/0	**	33 0 (11)	9/26/1914	W	20-7 (H)	10/12/2019	Ĺ	20-55 (A)
EASTERN WAS	HINGTON		-,,		(,	9/4/2021	W	35-14 (A)
UND trails 0-5			GRAND VALLE	Y STATE				, ,
Home: 0-2, Awa	ay: 0-3		UND trails 2-4			ILLINOIS STATI	E	
10/6/2012	L	17-55 (A)	Home: 1-0, Aw	ay: 0-3, Neutral: 1-1	l	UND leads 2-0		
10/12/2013	L	14-35 (H)	12/8/2001	W	17-14 (N)	Home: 2-0, Awa	ay: 0-0	
11/1/2014	L	3-54 (A)	12/13/2003	L	3-10 (N)	9/29/1979	W	20-0 (H)
11/11/2017	L	21-14 (H)	11/27/2004	W	19-15 (H)	11/13/2021	W	14-7 (H)
9/28/2019	L	20-35 (A)	11/19/2005	L	3-17 (A)	INDIANG (Sc.)		
EADCO COLLEG	CE.		12/2/2006	L	20-30 (A)	INDIANA (PA.)		
FARGO COLLEC			11/24/2007	L	14-21 (A)	UND trails 0-2	0. 2	
UND leads 9-1- Home: 5-1, Awa			GUSTAVUS A	ארו פעווכ		Home: 0-0, Awa 9/12/1992	ay: 0-2 L	13-31 (A)
10/16/1901	ay. 4-0-1 L	5-6 (H)	UND leads 1-0			12/4/1993	L	6-21 (A)
11/1/1902	T	6-6 (A)	Home: 1-0, Aw			12/4/1993	_	0 21 (/1)
10/12/1903	W	41-0 (H)	9/18/1931	W	46-0 (H)	INDIANA STAT	E	
11/11/1903	W	50-0 (A)			,	UND leads 1-0		
10/26/1904	W	86-0 (H)	HAMLINE			Home: 0-0, Awa	ay: 1-0	
10/16/1915	W	28-0 (H)	UND leads 7-6	-1		11/5/2022	W	42-7 (A)
9/30/1916	W	49-0 (A)	Home: 6-2-1, <i>I</i>	lway: 1-4				
10/20/1917	W	39-0 (H)	11/5/1900	T	0-0 (H)	IOWA		
10/25/1919	W	7-6 (A)	10/14/1901	W	6-0 (H)	UND trails 0-1		
10/4/1920	W	55-0 (H)	10/13/1902	W	6-0 (H)	Home: 0-0, Awa	•	
10/15/1921	W	40-0 (A)	9/30/1905	W	14-0 (H)	10/9/1926	L	7-40 (A)
EEDCUS FALLS	LIC O DAD	K BEGION COLLECT	10/9/1908	L	4-5 (A)	IAMEC MARIS	NA.	
	n.s. & PARI	K REGION COLLEGE	10/16/1909	W	19-0 (H)	JAMES MADISO	714	
UND leads 1-0 Home: 1-0, Awa	av· n-n		10/22/1910 10/21/1911	L L	3-17 (A) 0-11 (H)	UND trails 0-1 Home: 0-0, Awa	av• 0-1	
9/29/1900	w	11-6 (H)	10/21/1911	L	0-11 (n) 0-12 (A)	5/2/2021	ly: 0-1	21-34 (A)
J, Z J 1 J U U	* *	110(11)	10,12,1712	_	J 12 (A)	J, L, LUL I	-	2 i 37 (A)

JAMESTOWN C	OLLEGE		MANITOBA			9/9/1989	W	17-14 (H)
UND leads 5-0			UND leads 4-0			10/16/2004	W	26-0 (H)
Home: 5-0, Awa	ay: 0-0		Home: 2-0, Aw	ay: 2-0		10/15/2005	W	33-10 (A)
10/17/1914	W	77-0 (H)	9/24/1927	W	33-0 (A)	11/12/2005	W	23-12 (H)
10/8/1921	W	64-0 (H)	9/22/1928	W	63-4 (H)	10/28/2006	W	38-14 (H)
10/6/1923	W	89-7 (H)	10/5/1929	W	27-1 (A)	10/27/2007	W	31-14 (A)
10/10/1925	W	58-0 (H)	10/11/1947	W	47-0 (H)			
9/29/1928	W	80-0 (H)				MINNESOTA ST	ΓATE	
			MARQUETTE			UND leads 23-7	'-1	
JOHN CARROL	L		UND trails 1-8			Home: 12-3-0,	Away: 11-4-1	
UND trails 0-1			Home: 0-1, Aw	ay: 1-7		9/26/1970	W	35-19 (H)
Home: 0-0, Awa	ay: 0-1		11/17/1917	Ĺ	0-21 (A)	9/25/1971	L	10-13 (A)
11/27/1924	Ĺ	0-28 (A)	11/15/1919	L	0-6 (A)	11/4/1972	W	48-14 (H)
			11/21/1920	L	0-10 (H)	9/8/1973	L	14-17 (A)
KENTUCKY			11/12/1921	L	3-7 (A)	11/2/1974	W	35-27 (H)
UND trails 0-1			11/11/1922	L	0-6 (A)	11/1/1975	W	28-16 (A)
Home: 0-0, Awa	av: 0-1		11/10/1923	L	0-27 (A)	10/8/1983	W	23-9 (H)
11/19/1950	L	0-83 (A)	11/15/1924	L	0-26 (A)	10/6/1984	W	7-3 (A)
		` ,	11/21/1925	L	0-13 (A)	10/5/1985	L	6-28 (A)
LOS ANGELES	FIREMEN		11/20/1926	W	9-6 (A)	10/4/1986	Ĺ	10-43 (H)
UND leads 1-0					,	10/10/1987	W	35-24 (A)
Home: 0-0, Awa	av: 1-0		MESA STATE			10/8/1988	Ĺ	18-21 (H)
12/25/1930	W	14-9 (A)	UND leads 2-1			11/4/1989	T	14-14 (A)
		,	Home: 2-0, Aw	av: 0-1		11/3/1990	W	17-13 (H)
LAMAR			9/14/2002	W	66-7 (H)	10/26/1991	Ĺ	18-21 (A)
UND leads 1-0			9/13/2003	L	24-31 OT (A)	10/24/1992	W	16-7 (H)
Home: 1-0, Awa	av: 0-0		9/4/2004	W	65-7 (H)	10/9/1993	W	20-9 (H)
10/30/2010	W	31-6 (H)	37 17200 1	••	03 / ()	10/8/1994	W	17-16 (A)
.0,00,20.0	••	3. 3 ()	MICHIGAN TEC	-н		10/14/1995	W	27-21 (H)
LITCHFIELD H.	S.		UND leads 3-0			10/19/1996	W	49-10 (A)
UND leads 1-0			Home: 2-0, Aw	av: 1-0. Neut	ral: 0-0	10/10/1997	W	21-7 (A)
Home: 0-0, Awa	av: 1-0		9/3/1983 W 55-			10/10/1998	W	27-17 (H)
12/1/1899	W	11-0 (A)	9/1/1984 W 42-	` '		9/25/1999	W	35-28 (H)
			11/20/2004 20-			9/23/2000	W	28-0 (A)
LIVINGSTON (A	ALA.)		,20,200.20	,		10/27/2001	W	28-14 (A)
UND trails 0-1			MINNESOTA			11/2/2002	Ĺ	35-36 (H)
Home: 0-1, Awa	av: 0-0		UND trails 0-20)		10/25/2003	W	41-25 (A)
11/29/1975	L	14-34 (H)	Home: 0-0, Aw			10/23/2004	W	20-3 (H)
, _ , , , , , ,	-	()	11/5/1898	L	0-15 (A)	10/22/2005	W	26-7 (A)
LOYOLA OF TH	E SOUTH		10/27/1900	Ĺ	0-34 (A)	10/7/2006	W	24-3 (H)
Series tied 1-1			11/9/1901	Ĺ	0-10 (A)	10/6/2007	W	38-34 (A)
Home: 0-0, Awa	av: 1-1		10/8/1904	Ĺ	0-35 (A)	. 0, 0, 200,	••	30 3 . (, ,)
11/24/1932	W	18-6 (A)	10/7/1905	Ĺ	0-45 (A)	MISSISSIPPI CO	DLLEGE	
11/19/1933	L	7-26 (A)	10/25/1913	L	0-30 (A)	UND trails 0-1		
, ,	_	(. 4	10/3/1914	Ĺ	6-28 (A)	Home: 0-0, Awa	av: 0-1	
LOYOLA CHICA	\GO		10/2/1915	Ĺ	0-41 (A)	11/24/1979		15-35 (A)
UND leads 1-0			10/14/1916	Ĺ	7-47 (A)			
Home: 1-0, Awa	av: 0-0		10/4/1919	L		MUCCOLIDICTA	TE	
11/30/1929	W				U-39 (A)	MISSOURISIA		
		7-0 (H)	10/2/1920	L	0-39 (A) 3-41 (A)	MISSOURI STA' UND leads 3-2	-	
		7-0 (H)	10/2/1920 10/1/1921	L L	3-41 (A)	UND leads 3-2		
LUTHER COLLE	EGE .	7-0 (H)	10/1/1921	L L L		UND leads 3-2 Home: 3-0, Awa		0-38 (A)
LUTHER COLLE UND leads 6-0	:GE	7-0 (H)		L	3-41 (A) 0-19 (A) 0-22 (A)	UND leads 3-2 Home: 3-0, Awa 9/6/2014	ay: 0-2 L	0-38 (A) 34-0 (H)
UND leads 6-0		7-0 (H)	10/1/1921 10/7/1922 10/20/1923	L L	3-41 (A) 0-19 (A) 0-22 (A) 0-27 (A)	UND leads 3-2 Home: 3-0, Awa 9/6/2014 9/9/2017	ay: 0-2	34-0 (H)
UND leads 6-0 Home: 6-0, Awa			10/1/1921 10/7/1922 10/20/1923 10/4/1924	L L L	3-41 (A) 0-19 (A) 0-22 (A) 0-27 (A) 0-14 (A)	UND leads 3-2 Home: 3-0, Awa 9/6/2014 9/9/2017 4/24/2021	ay: 0-2 L W	34-0 (H) 44-10 (H)
UND leads 6-0	ay: 0-0	45-0 (H)	10/1/1921 10/7/1922 10/20/1923 10/4/1924 10/3/1925	L L L	3-41 (A) 0-19 (A) 0-22 (A) 0-27 (A) 0-14 (A) 6-25 (A)	UND leads 3-2 Home: 3-0, Awa 9/6/2014 9/9/2017 4/24/2021 10/30/2021	ay: 0-2 L W W	34-0 (H) 44-10 (H) 28-32 (A)
UND leads 6-0 Home: 6-0, Awa 9/27/1935 9/25/1936	a y: 0-0 W		10/1/1921 10/7/1922 10/20/1923 10/4/1924 10/3/1925 10/2/1926	L L L L	3-41 (A) 0-19 (A) 0-22 (A) 0-27 (A) 0-14 (A) 6-25 (A) 0-51 (A)	UND leads 3-2 Home: 3-0, Awa 9/6/2014 9/9/2017 4/24/2021	ay: 0-2 L W W L	34-0 (H) 44-10 (H)
UND leads 6-0 Home: 6-0, Awa 9/27/1935 9/25/1936 9/29/1939	w W W W	45-0 (H) 19-6 (H) 19-0 (H)	10/1/1921 10/7/1922 10/20/1923 10/4/1924 10/3/1925 10/2/1926 10/1/1927	L L L L L	3-41 (A) 0-19 (A) 0-22 (A) 0-27 (A) 0-14 (A) 6-25 (A) 0-51 (A) 10-57 (A)	UND leads 3-2 Home: 3-0, Awa 9/6/2014 9/9/2017 4/24/2021 10/30/2021 10/1/2022	ay: 0-2 L W W L	34-0 (H) 44-10 (H) 28-32 (A)
UND leads 6-0 Home: 6-0, Awa 9/27/1935 9/25/1936 9/29/1939 9/26/1941	a y: 0-0 W W	45-0 (H) 19-6 (H) 19-0 (H) 20-7 (H)	10/1/1921 10/7/1922 10/20/1923 10/4/1924 10/3/1925 10/2/1926 10/1/1927 9/22/1973	L L L L	3-41 (A) 0-19 (A) 0-22 (A) 0-27 (A) 0-14 (A) 6-25 (A) 0-51 (A) 10-57 (A) 14-41 (A)	UND leads 3-2 Home: 3-0, Awa 9/6/2014 9/9/2017 4/24/2021 10/30/2021 10/1/2022 MONTANA	ay: 0-2 L W W L W	34-0 (H) 44-10 (H) 28-32 (A)
UND leads 6-0 Home: 6-0, Awa 9/27/1935 9/25/1936 9/29/1939	w W W W W	45-0 (H) 19-6 (H) 19-0 (H)	10/1/1921 10/7/1922 10/20/1923 10/4/1924 10/3/1925 10/2/1926 10/1/1927		3-41 (A) 0-19 (A) 0-22 (A) 0-27 (A) 0-14 (A) 6-25 (A) 0-51 (A) 10-57 (A)	UND leads 3-2 Home: 3-0, Awa 9/6/2014 9/9/2017 4/24/2021 10/30/2021 10/1/2022	ay: 0-2 L W W L W	34-0 (H) 44-10 (H) 28-32 (A) 48-31 (H)
UND leads 6-0 Home: 6-0, Awa 9/27/1935 9/25/1936 9/29/1939 9/26/1941 9/20/1946	ay: 0-0 W W W W	45-0 (H) 19-6 (H) 19-0 (H) 20-7 (H) 12-6 (H)	10/1/1921 10/7/1922 10/20/1923 10/4/1924 10/3/1925 10/2/1926 10/1/1927 9/22/1973		3-41 (A) 0-19 (A) 0-22 (A) 0-27 (A) 0-14 (A) 6-25 (A) 0-51 (A) 10-57 (A) 14-41 (A)	UND leads 3-2 Home: 3-0, Awa 9/6/2014 9/9/2017 4/24/2021 10/30/2021 10/1/2022 MONTANA UND trails 9-15 Home: 5-6-1, A	ay: 0-2 L W W L W	34-0 (H) 44-10 (H) 28-32 (A) 48-31 (H)
UND leads 6-0 Home: 6-0, Awa 9/27/1935 9/25/1936 9/29/1939 9/26/1941 9/20/1946	ay: 0-0 W W W W	45-0 (H) 19-6 (H) 19-0 (H) 20-7 (H) 12-6 (H)	10/1/1921 10/7/1922 10/20/1923 10/4/1924 10/3/1925 10/2/1926 10/1/1927 9/22/1973 9/21/1974		3-41 (A) 0-19 (A) 0-22 (A) 0-27 (A) 0-14 (A) 6-25 (A) 0-51 (A) 10-57 (A) 14-41 (A)	UND leads 3-2 Home: 3-0, Awa 9/6/2014 9/9/2017 4/24/2021 10/30/2021 10/1/2022 MONTANA UND trails 9-15 Home: 5-6-1, A'	ay: 0-2 L W W L W	34-0 (H) 44-10 (H) 28-32 (A) 48-31 (H) utral: 2-2 10-10 (H)
UND leads 6-0 Home: 6-0, Awa 9/27/1935 9/25/1936 9/29/1939 9/26/1941 9/20/1946 9/14/1947	ay: 0-0 W W W W	45-0 (H) 19-6 (H) 19-0 (H) 20-7 (H) 12-6 (H)	10/1/1921 10/7/1922 10/20/1923 10/4/1924 10/3/1925 10/2/1926 10/1/1927 9/22/1973 9/21/1974 MINNESOTA C UND leads 5-0	L L L L L L L	3-41 (A) 0-19 (A) 0-22 (A) 0-27 (A) 0-14 (A) 6-25 (A) 0-51 (A) 10-57 (A) 14-41 (A)	UND leads 3-2 Home: 3-0, Awa 9/6/2014 9/9/2017 4/24/2021 10/30/2021 10/1/2022 MONTANA UND trails 9-15 Home: 5-6-1, A 10/11/1915 11/29/1936	ay: 0-2 L W W L W -1 way: 2-7-0, Ne	34-0 (H) 44-10 (H) 28-32 (A) 48-31 (H) utral: 2-2 10-10 (H) 6-13 (A)
UND leads 6-0 Home: 6-0, Awa 9/27/1935 9/25/1936 9/29/1939 9/26/1941 9/20/1946 9/14/1947 MACALESTER	ay: 0-0 W W W W W	45-0 (H) 19-6 (H) 19-0 (H) 20-7 (H) 12-6 (H)	10/1/1921 10/7/1922 10/20/1923 10/4/1924 10/3/1925 10/2/1926 10/1/1927 9/22/1973 9/21/1974	L L L L L L L	3-41 (A) 0-19 (A) 0-22 (A) 0-27 (A) 0-14 (A) 6-25 (A) 0-51 (A) 10-57 (A) 14-41 (A)	UND leads 3-2 Home: 3-0, Awa 9/6/2014 9/9/2017 4/24/2021 10/30/2021 10/1/2022 MONTANA UND trails 9-15 Home: 5-6-1, A'	ay: 0-2 L W W L W -1 way: 2-7-0, Ne	34-0 (H) 44-10 (H) 28-32 (A) 48-31 (H) utral: 2-2 10-10 (H)
UND leads 6-0 Home: 6-0, Awa 9/27/1935 9/25/1936 9/29/1939 9/26/1941 9/20/1946 9/14/1947 MACALESTER UND leads 3-1	ay: 0-0 W W W W W	45-0 (H) 19-6 (H) 19-0 (H) 20-7 (H) 12-6 (H)	10/1/1921 10/7/1922 10/20/1923 10/4/1924 10/3/1925 10/2/1926 10/1/1927 9/22/1973 9/21/1974 MINNESOTA C UND leads 5-0 Home: 5-0, Aw.	L L L L L L ROOKSTON	3-41 (A) 0-19 (A) 0-22 (A) 0-27 (A) 0-14 (A) 6-25 (A) 0-51 (A) 10-57 (A) 14-41 (A) 30-42 (A)	UND leads 3-2 Home: 3-0, Awa 9/6/2014 9/9/2017 4/24/2021 10/30/2021 10/1/2022 MONTANA UND trails 9-15 Home: 5-6-1, A 10/11/1915 11/29/1936 11/25/1937	ay: 0-2 L W W L W -1 way: 2-7-0, Ne T L L	34-0 (H) 44-10 (H) 28-32 (A) 48-31 (H) utral: 2-2 10-10 (H) 6-13 (A) 3-14 (A)
UND leads 6-0 Home: 6-0, Awa 9/27/1935 9/25/1936 9/29/1939 9/26/1941 9/20/1946 9/14/1947 MACALESTER UND leads 3-1 Home: 3-0, Awa	ay: 0-0 W W W W W W	45-0 (H) 19-6 (H) 19-0 (H) 20-7 (H) 12-6 (H) 14-0 (H)	10/1/1921 10/7/1922 10/20/1923 10/4/1924 10/3/1925 10/2/1926 10/1/1927 9/22/1973 9/21/1974 MINNESOTA C UND leads 5-0 Home: 5-0, Aw.	L L L L L L EROOKSTON	3-41 (A) 0-19 (A) 0-22 (A) 0-27 (A) 0-14 (A) 6-25 (A) 0-51 (A) 10-57 (A) 14-41 (A) 30-42 (A)	UND leads 3-2 Home: 3-0, Awa 9/6/2014 9/9/2017 4/24/2021 10/30/2021 10/1/2022 MONTANA UND trails 9-15 Home: 5-6-1, A 10/11/1915 11/29/1936 11/25/1937 10/22/1938	ay: 0-2 L W W L W -1 way: 2-7-0, Ne T L L	34-0 (H) 44-10 (H) 28-32 (A) 48-31 (H) utral: 2-2 10-10 (H) 6-13 (A) 3-14 (A) 7-0 (H)
UND leads 6-0 Home: 6-0, Awa 9/27/1935 9/25/1936 9/29/1939 9/26/1941 9/20/1946 9/14/1947 MACALESTER UND leads 3-1 Home: 3-0, Awa 11/3/1899	ay: 0-0 W W W W W W	45-0 (H) 19-6 (H) 19-0 (H) 20-7 (H) 12-6 (H) 14-0 (H)	10/1/1921 10/7/1922 10/20/1923 10/4/1924 10/3/1925 10/2/1926 10/1/1927 9/22/1973 9/21/1974 MINNESOTA C UND leads 5-0 Home: 5-0, Aw. 10/17/1896 9/9/2000	L L L L L L EROOKSTON W W	3-41 (A) 0-19 (A) 0-22 (A) 0-27 (A) 0-14 (A) 6-25 (A) 0-51 (A) 10-57 (A) 14-41 (A) 30-42 (A)	UND leads 3-2 Home: 3-0, Awa 9/6/2014 9/9/2017 4/24/2021 10/30/2021 10/1/2022 MONTANA UND trails 9-15 Home: 5-6-1, At 10/11/1915 11/29/1936 11/25/1937 10/22/1938 11/8/1941	ay: 0-2 L W W L W -1 way: 2-7-0, Ne T L L W	34-0 (H) 44-10 (H) 28-32 (A) 48-31 (H) utral: 2-2 10-10 (H) 6-13 (A) 3-14 (A) 7-0 (H) 6-13 (A)
UND leads 6-0 Home: 6-0, Awa 9/27/1935 9/25/1936 9/29/1939 9/26/1941 9/20/1946 9/14/1947 MACALESTER UND leads 3-1 Home: 3-0, Awa 11/3/1899 10/28/1911	ay: 0-0 W W W W W W	45-0 (H) 19-6 (H) 19-0 (H) 20-7 (H) 12-6 (H) 14-0 (H)	10/1/1921 10/7/1922 10/20/1923 10/4/1924 10/3/1925 10/2/1926 10/1/1927 9/22/1973 9/21/1974 MINNESOTA C UND leads 5-0 Home: 5-0, Aw. 10/17/1896 9/9/2000 9/8/2001	L L L L L L EROOKSTON W W W	3-41 (A) 0-19 (A) 0-22 (A) 0-27 (A) 0-14 (A) 6-25 (A) 0-51 (A) 10-57 (A) 14-41 (A) 30-42 (A) 52-0 (H) 49-3 (H) 57-6 (H)	UND leads 3-2 Home: 3-0, Awa 9/6/2014 9/9/2017 4/24/2021 10/30/2021 10/1/2022 MONTANA UND trails 9-15 Home: 5-6-1, At 10/11/1915 11/29/1936 11/25/1937 10/22/1938 11/8/1941 11/20/1948	ay: 0-2 L W W L W -1 way: 2-7-0, Ne T L L W	34-0 (H) 44-10 (H) 28-32 (A) 48-31 (H) utral: 2-2 10-10 (H) 6-13 (A) 3-14 (A) 7-0 (H) 6-13 (A) 7-47 (A)
UND leads 6-0 Home: 6-0, Awa 9/27/1935 9/25/1936 9/29/1939 9/26/1941 9/20/1946 9/14/1947 MACALESTER UND leads 3-1 Home: 3-0, Awa 11/3/1899 10/28/1911 10/26/1912	ay: 0-0 W W W W W W way: 0-1 W W	45-0 (H) 19-6 (H) 19-0 (H) 20-7 (H) 12-6 (H) 14-0 (H) 6-5 (H) 32-3 (H) 6-19 (A)	10/1/1921 10/7/1922 10/20/1923 10/4/1924 10/3/1925 10/2/1926 10/1/1927 9/22/1973 9/21/1974 MINNESOTA C UND leads 5-0 Home: 5-0, Aw. 10/17/1896 9/9/2000 9/8/2001 8/29/2002	L L L L L L EROOKSTON W W W W	3-41 (A) 0-19 (A) 0-22 (A) 0-27 (A) 0-14 (A) 6-25 (A) 0-51 (A) 10-57 (A) 14-41 (A) 30-42 (A) 52-0 (H) 49-3 (H) 57-6 (H) 57-0 (H)	UND leads 3-2 Home: 3-0, Awa 9/6/2014 9/9/2017 4/24/2021 10/30/2021 10/1/2022 MONTANA UND trails 9-15 Home: 5-6-1, At 10/11/1915 11/29/1936 11/25/1937 10/22/1938 11/8/1941 11/20/1948 9/12/1959	ay: 0-2 L W W L W -1 way: 2-7-0, Ne T L L W L W	34-0 (H) 44-10 (H) 28-32 (A) 48-31 (H) utral: 2-2 10-10 (H) 6-13 (A) 3-14 (A) 7-0 (H) 6-13 (A) 7-47 (A) 27-19 (A)
UND leads 6-0 Home: 6-0, Awa 9/27/1935 9/25/1936 9/29/1939 9/26/1941 9/20/1946 9/14/1947 MACALESTER UND leads 3-1 Home: 3-0, Awa 11/3/1899 10/28/1911 10/26/1912	ay: 0-0 W W W W W W way: 0-1 W W	45-0 (H) 19-6 (H) 19-0 (H) 20-7 (H) 12-6 (H) 14-0 (H) 6-5 (H) 32-3 (H) 6-19 (A)	10/1/1921 10/7/1922 10/20/1923 10/4/1924 10/3/1925 10/2/1926 10/1/1927 9/22/1973 9/21/1974 MINNESOTA C UND leads 5-0 Home: 5-0, Aw. 10/17/1896 9/9/2000 9/8/2001 8/29/2002	L L L L L L ROOKSTON W W W W W	3-41 (A) 0-19 (A) 0-22 (A) 0-27 (A) 0-14 (A) 6-25 (A) 0-51 (A) 10-57 (A) 14-41 (A) 30-42 (A) 52-0 (H) 49-3 (H) 57-6 (H) 57-0 (H)	UND leads 3-2 Home: 3-0, Awa 9/6/2014 9/9/2017 4/24/2021 10/30/2021 10/1/2022 MONTANA UND trails 9-15 Home: 5-6-1, A' 10/11/1915 11/29/1936 11/25/1937 10/22/1938 11/8/1941 11/20/1948 9/12/1959 9/10/1960	ay: 0-2 L W W L W -1 way: 2-7-0, Ne T L L W L W L	34-0 (H) 44-10 (H) 28-32 (A) 48-31 (H) utral: 2-2 10-10 (H) 6-13 (A) 7-0 (H) 6-13 (A) 7-47 (A) 27-19 (A) 14-21 (H)
UND leads 6-0 Home: 6-0, Awa 9/27/1935 9/25/1936 9/29/1939 9/26/1941 9/20/1946 9/14/1947 MACALESTER UND leads 3-1 Home: 3-0, Awa 11/3/1899 10/28/1911 10/26/1912	ay: 0-0 W W W W W W way: 0-1 W W	45-0 (H) 19-6 (H) 19-0 (H) 20-7 (H) 12-6 (H) 14-0 (H) 6-5 (H) 32-3 (H) 6-19 (A)	10/1/1921 10/7/1922 10/20/1923 10/4/1924 10/3/1925 10/2/1926 10/1/1927 9/22/1973 9/21/1974 MINNESOTA C UND leads 5-0 Home: 5-0, Aw. 10/17/1896 9/9/2000 9/8/2001 8/29/2002 9/6/2003	L L L L L L ROOKSTON W W W W W	3-41 (A) 0-19 (A) 0-22 (A) 0-27 (A) 0-14 (A) 6-25 (A) 0-51 (A) 10-57 (A) 14-41 (A) 30-42 (A) 52-0 (H) 49-3 (H) 57-6 (H) 57-0 (H)	UND leads 3-2 Home: 3-0, Awa 9/6/2014 9/9/2017 4/24/2021 10/30/2021 10/1/2022 MONTANA UND trails 9-15 Home: 5-6-1, A 10/11/1915 11/29/1936 11/25/1937 10/22/1938 11/8/1941 11/20/1948 9/12/1959 9/10/1960 9/22/1962	ay: 0-2 L W W L W -1 way: 2-7-0, Ne T L L W L W L W	34-0 (H) 44-10 (H) 28-32 (A) 48-31 (H) utral: 2-2 10-10 (H) 6-13 (A) 3-14 (A) 7-0 (H) 6-13 (A) 27-19 (A) 14-21 (H) 14-8 (H)
UND leads 6-0 Home: 6-0, Awa 9/27/1935 9/25/1936 9/29/1939 9/26/1941 9/20/1946 9/14/1947 MACALESTER UND leads 3-1 Home: 3-0, Awa 11/3/1899 10/28/1911 10/26/1912	ay: 0-0 W W W W W W way: 0-1 W W	45-0 (H) 19-6 (H) 19-0 (H) 20-7 (H) 12-6 (H) 14-0 (H) 6-5 (H) 32-3 (H) 6-19 (A)	10/1/1921 10/7/1922 10/20/1923 10/4/1924 10/3/1925 10/2/1926 10/1/1927 9/22/1973 9/21/1974 MINNESOTA C UND leads 5-0 Home: 5-0, Aw. 10/17/1896 9/9/2000 9/8/2001 8/29/2002 9/6/2003	L L L L L L W OOKSTON ay: 0-0 W W W W W W W W	3-41 (A) 0-19 (A) 0-22 (A) 0-27 (A) 0-14 (A) 6-25 (A) 0-51 (A) 10-57 (A) 14-41 (A) 30-42 (A) 52-0 (H) 49-3 (H) 57-6 (H) 57-0 (H)	UND leads 3-2 Home: 3-0, Awa 9/6/2014 9/9/2017 4/24/2021 10/30/2021 10/1/2022 MONTANA UND trails 9-15 Home: 5-6-1, A 10/11/1915 11/29/1936 11/25/1937 10/22/1938 11/8/1941 11/20/1948 9/12/1959 9/10/1960 9/22/1962 9/28/1963	ay: 0-2 L W W L W -1 way: 2-7-0, Ne T L L W L W L W L W W	34-0 (H) 44-10 (H) 28-32 (A) 48-31 (H) utral: 2-2 10-10 (H) 6-13 (A) 7-0 (H) 6-13 (A) 7-47 (A) 27-19 (A) 14-21 (H) 14-8 (H) 19-13 (A)
UND leads 6-0 Home: 6-0, Awa 9/27/1935 9/25/1936 9/29/1939 9/26/1941 9/20/1946 9/14/1947 MACALESTER UND leads 3-1 Home: 3-0, Awa 11/3/1899 10/28/1911 10/26/1912	ay: 0-0 W W W W W W way: 0-1 W W	45-0 (H) 19-6 (H) 19-0 (H) 20-7 (H) 12-6 (H) 14-0 (H) 6-5 (H) 32-3 (H) 6-19 (A)	10/1/1921 10/7/1922 10/20/1923 10/4/1924 10/3/1925 10/2/1926 10/1/1927 9/22/1973 9/21/1974 MINNESOTA C UND leads 5-0 Home: 5-0, Aw. 10/17/1896 9/9/2000 9/8/2001 8/29/2002 9/6/2003 MINNESOTA D UND leads 8-0	L L L L L L W OOKSTON ay: 0-0 W W W W W W W W	3-41 (A) 0-19 (A) 0-22 (A) 0-27 (A) 0-14 (A) 6-25 (A) 0-51 (A) 10-57 (A) 14-41 (A) 30-42 (A) 52-0 (H) 49-3 (H) 57-6 (H) 57-0 (H)	UND leads 3-2 Home: 3-0, Awa 9/6/2014 9/9/2017 4/24/2021 10/30/2021 10/1/2022 MONTANA UND trails 9-15 Home: 5-6-1, A 10/11/1915 11/29/1936 11/25/1937 10/22/1938 11/8/1941 11/20/1948 9/12/1959 9/10/1960 9/22/1962 9/28/1963 9/17/1966	ay: 0-2 L W W L W -1 way: 2-7-0, Ne T L L W L W L W L W W W W	34-0 (H) 44-10 (H) 28-32 (A) 48-31 (H) utral: 2-2 10-10 (H) 6-13 (A) 7-0 (H) 6-13 (A) 7-47 (A) 27-19 (A) 14-21 (H) 14-8 (H) 19-13 (A) 30-6 (N)
UND leads 6-0 Home: 6-0, Awa 9/27/1935 9/25/1936 9/29/1939 9/26/1941 9/20/1946 9/14/1947 MACALESTER UND leads 3-1 Home: 3-0, Awa 11/3/1899 10/28/1911 10/26/1912	ay: 0-0 W W W W W W way: 0-1 W W	45-0 (H) 19-6 (H) 19-0 (H) 20-7 (H) 12-6 (H) 14-0 (H) 6-5 (H) 32-3 (H) 6-19 (A)	10/1/1921 10/7/1922 10/20/1923 10/4/1924 10/3/1925 10/2/1926 10/1/1927 9/22/1973 9/21/1974 MINNESOTA C UND leads 5-0 Home: 5-0, Aw. 10/17/1896 9/9/2000 9/8/2001 8/29/2002 9/6/2003 MINNESOTA D UND leads 8-0 Home: 5-0, Aw.	L L L L L L L SROOKSTON W W W W W W W	3-41 (A) 0-19 (A) 0-22 (A) 0-27 (A) 0-14 (A) 6-25 (A) 0-51 (A) 10-57 (A) 14-41 (A) 30-42 (A) 52-0 (H) 49-3 (H) 57-6 (H) 57-0 (H)	UND leads 3-2 Home: 3-0, Awa 9/6/2014 9/9/2017 4/24/2021 10/30/2021 10/1/2022 MONTANA UND trails 9-15 Home: 5-6-1, A 10/11/1915 11/29/1936 11/25/1937 10/22/1938 11/8/1941 11/20/1948 9/12/1959 9/10/1960 9/22/1962 9/28/1963 9/17/1966 9/16/1967	ay: 0-2 L W W L W -1 way: 2-7-0, Ne T L L W L L W L W L W U W U	34-0 (H) 44-10 (H) 28-32 (A) 48-31 (H) utral: 2-2 10-10 (H) 6-13 (A) 3-14 (A) 7-0 (H) 6-13 (A) 27-19 (A) 14-21 (H) 14-8 (H) 19-13 (A) 30-6 (N) 14-19 (H)

9/12/1970	L	7-28 (N)	10/22/1955	W	39-0 (H)	10/5/1991	W	35-0 (H)
9/18/1971	Ĺ	14-27 (H)	9/3/1977	W	21-18 (H)	10/3/1992	T	24-24 (A)
9/16/1972	W	42-14 (N)	9/2/1978	W	13-3 (H)	9/18/1993	w	52-21 (H)
9/15/1973	W	31-10 (H)	9/1/1979	W	17-0 (H)	9/17/1994	W	34-0 (A)
11/13/2010	L	17-27 (A)	9/14/1991	W	21-14 (H)	10/28/1995	W	44-21 (A)
10/20/2012	W	40-34 (H)	9/14/1996	W	38-7 (H)	11/2/1996	W	23-13 (H)
9/14/2013	L	55-17 (H)	9/12/1997	W	45-14 (A)	9/26/1997	W	28-14 (A)
10/4/2014	L	15-18 (H)	9/12/1998	W	34-0 (H)	9/26/1998	W	46-7 (H)
10/24/2015	L	16-42 (A)				10/9/1999	W	31-6 (A)
10/14/2017	Ĺ	17-41 (A)	MISSISSIPPI V	ΔΙΙΕΥ STATE		10/7/2000	W	54-6 (H)
10/13/2017	W	44-14 (H)	UND leads 1-0			10/1/2000	**	34 0 (11)
10/13/2016	VV	44 -14 (П)				MT CT CHARL	EC (MONT)	
			Home: 1-0, Aw	•	25.7(1)	MT. ST. CHARL	ES (MON I.)	
MONTANA STA			8/30/2018	W	35-7 (H)	UND trails 0-1		
UND trails 16-1						Home: 0-1, Aw	•	
Home: 9-8-1, A	•		MORNINGSID			11/17/1928	L	12-20 (H)
10/9/1948	L	6-12 (A)	UND leads 52-	12-2				
10/24/1953	W	14-7 (H)	Home: 30-5, A	way: 22-7-2		NE LOUISIANA	1	
11/6/1954	L	13-21 (A)	10/24/1925	W	27-0 (H)	UND trails 0-1		
9/22/1956	L	13-33 (H)	10/13/1928	W	25-13 (H)	Home: 0-0, Aw	av: 0-1	
11/2/1957	Ĺ	7-18 (A)	10/19/1929	W	26-0 (A)	11/16/1974	L	15-39 (A)
9/20/1958	Ĺ	8-15 (H)	10/10/1930	W	32-0 (H)	11/10/15/1	_	13 35 (11)
						NEDDACKA		
10/31/1959	L	14-35 (A)	11/14/1931	W	14-4 (A)	NEBRASKA		
9/17/1960	Т	6-6 (H)	11/5/1932	W	12-0 (H)	UND trails 0-2		
9/16/1961	W	46-0 (H)	11/4/1933	L	0-6 (A)	Home: 0-0, Aw	ay: 0-2	
11/3/1962	L	3-16 (A)	10/12/1934	W	25-0 (H)	9/23/1961	L	0-33 (A)
11/2/1963	L	0-19 (A)	11/2/1935	W	28-7 (A)	9/3/2022	L	17-38 (A)
10/31/1964	W	9-7 (H)	9/30/1938	W	27-12 (H)			
10/30/1965	W	21-12 (A)	11/18/1939	W	28-7 (H)	NEBRASKA WE	SLEYAN	
10/29/1966	L	21-59 (H)	10/2/1942	W	7-6 (H)	UND leads 1-0		
10/28/1967	Ĺ	16-20 (A)	11/2/1946	Ĺ	39-41 (A)	Home: 1-0, Aw	av: 0-0	
11/9/1968	Ĺ	7-41 (H)	9/17/1948	W	20-7 (H)	10/25/1924	W	13-7 (H)
9/20/1969	L		9/16/1949	L		10/23/1924	VV	13-7 (11)
	W	16-36 (A)			0-12 (H)	NEDDACKA OL	44114	
9/11/1971		17-15 (A)	9/30/1950	L	13-33 (A)	NEBRASKA-OI		
9/9/1972	W	42-28 (H)	9/29/1951	W	21-16 (H)	UND leads 19-		
11/10/1973	W	41-30 (A)	11/8/1952	W	20-6 (A)	Home: 13-6-0,	•	
9/14/1974	W	34-14 (H)	10/10/1953	W	21-20 (H)	9/28/1934	W	14-0 (H)
9/13/1975	W	34-10 (A)	10/2/1954	L	21-28 (A)	11/16/1935	W	14-6 (A)
9/11/1976	L	14-18 (H)	10/8/1955	L	7-13 (H)	11/11/1938	W	7-0 (H)
9/10/1977	L	7-21 (A)	9/29/1956	L	3-7 (A)	9/22/1939	W	13-0 (H)
9/9/1978	L	13-21 (H)	9/28/1957	L	20-48 (H)	10/29/1977	L	14-17 (A)
9/8/1979	W	20-16 (A)	9/27/1958	W	25-8 (A)	9/23/1978	W	35-22 (H)
9/13/1980	W	14-6 (H)	9/26/1959	Ľ	6-24 (H)	11/3/1979	Ľ	13-24 (A)
	W		9/24/1960	W		10/25/1980	W	
9/11/1982		28-27 (A)			34-13 (A)			31-14 (H)
9/10/1983	W	21-3 (H)	9/30/1961	W	49-15 (H)	10/17/1981	L	19-21 (A)
10/27/2012	L	10-55 (A)	10/6/1962	W	14-0 (A)	10/9/1982	W	30-8 (H)
9/28/2013	L	20-63 (H)	10/5/1963	W	21-0 (H)	10/22/1983	W	24-19 (H)
9/27/2014	L	18-29 (A)	9/26/1964	W	26-8 (A)	10/20/1984	L	3-28 (A)
10/31/2015	W	44-38 (H)	9/25/1965	W	37-14 (H)	11/9/1985	L	7-19 (H)
9/24/2016	W	17-15 (A)	11/12/1966	W	62-0 (A)	11/8/1986	L	14-17 (A)
9/23/2017	L	21-49 (H)	9/23/1967	W	14-0 (H)	10/24/1987	L	20-34 (H)
10/26/2019	W	16-12 (H)	11/2/1968	W	37-20 (A)	10/22/1988	L	7-10 (A)
, ,			11/1/1969	W	48-19 (H)	10/14/1989	W	33-23 (H)
MONTANA WE	STERN		10/24/1970	W	30-18 (A)	10/13/1990	W	35-23 (11) 35-10 (A)
	JILINIA			W			W	
UND leads 1-0	0. 0		10/23/1971		59-7 (H)	11/9/1991		28-13 (A)
Home: 1-0, Awa	•	4.0	10/7/1972	W	69-0 (A)	11/7/1992	W	52-0 (H)
10/8/2011	W	42-9 (H)	10/6/1973	W	43-7 (H)	10/23/1993	W	17-8 (A)
			9/28/1974	W	41-0 (A)	10/22/1994	W	40-11 (H)
MINNESOTA S	TATE		9/27/1975	W	49-7 (H)	10/7/1995	W	31-16 (A)
MOORHEAD			11/13/1976	T	13-13 (A)	10/12/1996	L	7-26 (H)
UND leads 20-0)		9/24/1977	L	12-14 (H)	10/3/1997	W	35-24 (H)
Home: 19-0, Av	vay: 1-0		11/4/1978	W	48-3 (A)	10/3/1998	L	10-20 (A)
10/22/1899	W	57-0 (H)	10/27/1979	W	37-7 (H)	11/13/1999	W	31-13 (H)
11/12/1900	W	33-0 (H)	10/18/1980	W	33-7 (A)	11/11/2000	Ĺ	25-27 (A)
10/9/1901	W	10-0 (H)	10/10/1981	W	27-0 (H)	10/20/2001	Ĺ	24-27 OT (H)
10/4/1902	W	43-0 (H)	10/2/1982	W	29-6 (A)	10/26/2002	L	17-20 (A)
9/28/1903	W	49-0 (H)	11/12/1983	W	20-7 (H)	11/1/2003	W	38-35 (H)
9/29/1923	W	30-6 (H)	11/11/1984	W	30-0 (A)	10/30/2004	L	17-27 (A)
9/26/1925	W	54-0 (H)	10/19/1985	L	7-48 (A)	10/29/2005	L	19-20 (H)
9/23/1932	W	25-0 (H)	10/18/1986	W	24-21 (H)	10/14/2006	L	20-21 (A)
9/20/1935	W	13-7 (H)	9/26/1987	L	15-16 (A)	11/25/2006	W	38-35 (A)
10/2/1936	W	33-6 (H)	9/24/1988	W	50-21 (H)	10/13/2007	L	17-28 (H)
9/23/1949	W	6-0 (H)	9/30/1989	W	17-12 (H)	-		- 、 /
9/16/1950	W	53-0 (H)	9/29/1990	W	25-22 (A)			
2, . 3, 1230		33 0 (11)	-,, 1, 2, 20	••	(/1)			



NEVADA-LAS V	'EGAS (UNLV)		10/28/1933	Т	7-7 (H)	9/7/2019	L	7-38 (A)
Series tied 1-1-			10/27/1934	L	0-7 (A)	3/20/2021	L	13-34 (A)
Home: 0-0, Awa	ay: 1-1-1		10/26/1935	Т	20-20 (H)	10/2/2021	L	10-16 (H)
11/13/1971	T	17-17 (A)	10/31/1936	W	14-0 (A)	11/19/2022	L	21-42 (A)
11/11/1972	W	17-13 (A)	10/30/1937	W	27-0 (H)	, ,		
11/12/1977	L	14-38 (A)	10/29/1938	L	13-17 (A)	NORTH TEXAS	STATE	
,, .,,	-	55 ()	10/28/1939	W	18-0 (H)	UND trails 0-1		
NEVADA			10/26/1940	W	24-0 (A)	Home: 0-0, Awa	av: 0-1	
UND leads 1-0			10/25/1941	W	20-6 (H)	9/27/1952	L	0-55 (A)
Home: 0-0, Awa	av· 1-0		10/24/1942	L	14-26 (A)	3/2//1332	-	0 33 (71)
9/12/1981	W	17-11 (A)	10/20/1945	W	20-12 (H)	NORTHERN AR	IZONA	
2/12/1201	VV	17 11 (//)	10/20/1945	L	7-26 (A)	UND trails 3-5	IIZONA	
NEWBERRY			10/19/1946	L	0-31 (H)	Home: 2-1, Awa	ov: 1_/	
UND leads 1-0			10/18/1947	W	25-20 (A)	9/9/1967	L	10-39 (A)
Home: 1-0, Awa	av. 0-0		10/30/1948	L	7-19 (H)	9/7/1985	Ĺ	0-41 (A)
9/20/2003	W	42-23 (H)	10/29/1949	W			L	38-45 (H)
9/20/2003	VV	42-23 (H)		W	13-6 (A)	10/13/2012	L	
NEW HAVEN			10/28/1950	W	33-0 (H)	11/2/2013	W	27-48 (A)
NEW HAVEN			10/27/1951		33-14 (A)	11/15/2014		30-28 (H)
UND leads 1-0	0 0		10/25/1952	L	13-14 (H)	11/12/2016	W	38-31 (H)
Home: 1-0, Awa	•	42.10 (11)	10/31/1953	W	26-6 (A)	11/17/2018	L	16-31 (A)
9/22/2001	W	42-10 (H)	10/30/1954	W	40-7 (H)	9/17/2022	W	27-24 (A)
NICHOLI C CTA			10/29/1955	W	21-0 (A)	NODELLEDN CO		
NICHOLLS STAT	TE		10/20/1956	W	14-7 (H)	NORTHERN CO		
UND trails 0-1			10/19/1957	W	9-0 (A)	UND leads 19-12		
Home: 0-0, Awa	•		10/18/1958	W	36-0 (H)	Home: 11-3, Aw	•	
11/30/2019	L	6-24 (A)	10/17/1959	W	20-15 (A)	9/20/1980	L	22-27 (A)
			10/15/1960	W	16-7 (H)	10/31/1981	W	6-0 (H)
NORTH ALABA	MA		10/21/1961	W	26-6 (A)	10/23/1982	W	18-17 (A)
Series tied 1-1			10/20/1962	W	30-7 (H)	10/1/1983	L	24-26 (A)
Home: 1-0, Awa	ay: 0-1		10/19/1963	W	21-7 (A)	9/29/1984	W	33-7 (H)
12/3/1994	L	7-35 (A)	10/17/1964	W	20-13 (H)	11/2/1985	L	27-28 (A)
12/6/2003	W	29-22 (H)	10/16/1965	L	3-6 (A)	11/1/1986	L	33-36 (H)
			10/22/1966	L	15-18 (H)	10/17/1987	W	22-17 (A)
NORTH DAKOT	TA STATE		10/21/1967	L	10-34 (A)	10/15/1988	W	52-40 (H)
UND leads 62-4	19-3		10/19/1968	L	8-14 (H)	10/21/1989	L	17-34 (A)
Home: 34-22-2	, Away: 28-27-1		10/18/1969	L	14-64 (A)	10/20/1990	L	15-17 (H)
11/3/1894	L	4-20 (H)	10/17/1970	L	3-20 (H)	10/31/1992	W	21-14 (A)
11/4/1895	W	42-0 (H)	10/16/1971	W	23-7 (A)	10/2/1993	W	14-10 (H)
11/9/1895	L	4-12 (A)	10/21/1972	L	17-22 (H)	10/1/1994	L	6-21 (A)
10/28/1896	W	58-12 (H)	10/20/1973	L	14-21 (A)	9/16/1995	W	34-13 (H)
10/30/1897	W	39-0 (A)	10/19/1974	W	31-20 (H)	9/21/1996	L	6-21 (A)
11/15/1897	W	20-0 (H)	10/18/1975	W	34-17 (A)	11/14/1997	L	7-34 (A)
11/8/1898	W	39-6 (A)	10/23/1976	L	15-22 (H)	11/14/1998	L	9-14 (H)
11/11/1899	W	46-0 (H)	10/22/1977	L	20-45 (A)	11/21/1998	L	24-52 (A)
11/19/1900	L	0-16 (A)	10/21/1978	W	24-21 (H)	10/16/1999	W	24-16 (H)
11/2/1901	L	11-17 (H)	10/13/1979	W	14-7 (A)	10/14/2000	W	38-24 (A)
11/8/1902	L	0-47 (A)	10/4/1980	W	38-20 (H)	9/15/2001	W	13-7 (H)
11/5/1904	W	22-0 (A)	9/26/1981	L	7-31 (A)	9/21/2002	L	12-28 (A)*
11/7/1904	W	17-0 (H)	9/18/1982	L	3-10 (H)	10/29/2011	W	27-25 (A)
10/21/1905	W	23-5 (H)	10/29/1983	Ĺ	6-23 (A)	11/17/2012	L	27-28 (A)
11/18/1905	T	11-11 (A)	10/27/1984	Ĺ	3-14 (H)	11/9/2013	W	24-21 (H)
10/27/1906	Ĺ	4-32 (A)	11/16/1985	L	0-49 (A)	11/22/2014	W	33-14 (A)
11/5/1910	W	18-0 (H)	11/15/1986	Ĺ	13-62 (H)	11/14/2015	W	45-14 (H)
11/6/1912	W	3-0 (H)	11/14/1987	Ĺ	10-42 (A)	11/5/2016	W	23-13 (A)
11/1/1913	W	20-14 (A)	11/12/1988	Ĺ	27-34 (H)	10/7/2017	W	48-38 (H)
11/7/1914	Ľ	6-7 (H)	11/11/1989	Ĺ	0-20 (A)	9/29/2018	W	38-13 (A)
11/6/1915	W	20-0 (A)	11/10/1990	Ĺ	14-42 (H)	11/16/2019	W	45-38 (H)
11/4/1916	W	10-0 (H)	11/16/1991	Ĺ	28-35 (A)		by NCAA sanctions	TJ JO (11)
11/3/1917	Ľ	7-20 (A)	11/14/1992	Ĺ	19-20 (H)	Will Stripped i	by items sufficients	
11/1/1919	Ĺ	6-7 (H)	10/30/1993	W	22-21 (H)	NORTHERN ILL	INOIS	
	W	14-7 (A)	10/30/1993	W		Series tied 1-1	INOIS	
10/30/1920	W	38-3 (H)	11/26/1994	W	34-13 (A) 14-7 (H)		ay: 0-1, Neutral: 1-0	
10/29/1921 11/4/1922	W	7-0 (A)	11/26/1994	W	21-7 (H)	11/27/1965	W	37-20 (N)
11/4/1922								
10/27/1923	W	10-3 (H)	11/18/1995	L	10-41 (H)	9/11/2010	L	17-23 (A)
11/1/1924	L	7-20 (A)	11/9/1996	W	33-19 (A)	NORTHERNIC	14/4	
10/31/1925	L	10-19 (H)	10/17/1997	L	10-31 (H)	NORTHERN IO		
11/13/1926	W	7-6 (A)	10/17/1998	W	39-25 (A)	UND trails 14-2		
10/29/1927	W	13-0 (H)	10/2/1999	W	13-10 (H)	Home: 9-10, Av	•	40.000
10/27/1928	W	18-0 (A)	9/30/2000	L	13-16 (A)	10/9/1936	W	19-0 (H)
10/26/1929	W	14-0 (H)	10/6/2001	W	19-7 (H)	10/9/1937	W	21-0 (A)
10/25/1930	W	14-7 (A)	10/12/2002	W	12-6 (A)	10/6/1939	W	19-6 (H)
10/31/1931	W	20-12 (H)	10/18/2003	W	28-21 OT (H)	10/4/1940	L	0-15 (H)
10/22/1932	L	6-7 (A)	9/19/2015	L	9-34 (A)	10/4/1941	L	10-32 (A)



9/27/1947	L	0-20 (A)	OREGON			ST. CLOUD STA		
10/22/1948	L	14-26 (H)	Series tied 0-0-1			UND leads 26-4		
10/15/1949	L L	0-49 (A)	Home: 0-0-1, Aw 10/24/1931	/ay: 0-0 ⊤	0-0 (H)	Home: 15-3, Av 10/8/1900	vay: 11-1 W	16 O (U)
9/22/1950 9/22/1951	L	21-33 (H) 19-49 (A)	10/24/1931	ı	0-0 (n)	9/6/1969	W	16-0 (H) 26-13 (H)
10/11/1952	Ĺ	14-27 (H)	PARK RIVER H.S.			9/17/1977	W	21-14 (H)
10/17/1953	Ĺ	6-34 (A)	UND leads 1-0	•		10/15/1983	W	35-6 (A)
10/16/1954	Ĺ	13-14 (H)	Home: 1-0, Away	v: 0-0		10/13/1984	W	24-13 (H)
10/15/1955	Ĺ	7-13 (A)	10/25/1901	W	5-0 (H)	10/26/1985	W	30-3 (H)
10/27/1956	W	20-19 (H)			()	10/25/1986	W	24-13 (A)
10/26/1957	L	20-27 (A)	PARSONS COLLE	EGE		10/3/1987	W	16-13 (H)
10/25/1958	W	14-0 (H)	UND leads 1-0			10/1/1988	W	33-10 (A)
10/24/1959	L	9-14 (A)	Home: 0-0, Away	y: 0-0, Neutra	l: 1-0	10/28/1989	L	18-31 (H)
10/22/1960	L	3-7 (H)	12/10/1966	W	42-24 (N)	10/27/1990	W	42-25 (A)
10/28/1961	L	0-25 (A)				10/19/1991	W	21-17 (H)
10/27/1962	L	8-13 (H)	PITTSBURG STA	TE		10/17/1992	W	22-13 (A)
10/26/1963	L	0-9 (A)	UND leads 3-2			9/25/1993	W	10-0 (A)
10/3/1964	L	0-34 (H)	Home: 3-0, Away			9/24/1994	L	17-18 (H)
10/2/1965	W	34-0 (A)	11/21/1992	L	21-26 (A)	11/11/1995	W	35-21 (H)
10/1/1966	W	23-10 (H)	11/20/1993	W	17-14 (H)	11/16/1996	W	27-6 (A)
9/30/1967	L	0-7 (A)	11/24/2001	W	38-0 (H)	10/24/1997	W	41-21 (H)
9/21/1968	L	10-14 (H)	11/22/2003	W	24-14 (H)	10/24/1998	W	31-28 OT (H)
11/8/1969	L	10-40 (A)	12/4/2004	L	19-31 (A)	11/6/1999	W	45-7 (H)
10/31/1970	W	41-6 (H)				11/4/2000	W	38-14 (A)
10/30/1971	W	23-10 (A)	PORTLAND STAT	TE		10/13/2001	W	35-28 (A)
10/28/1972	W	38-9 (H)	UND leads 6-2			10/19/2002	L	17-20 (H)
10/27/1973	L	14-17 (A)	Home: 4-0, Away		14 20 (4)	10/4/2003	W	29-28 (H)
10/5/1974	W	42-26 (H)	9/6/1980	L	14-28 (A)	10/2/2004	L	17-21 (A)
10/4/1975	W	21-20 (A)	9/5/1981	W W	17-10 (H)	11/13/2004	W W	20-17 OT (A)
10/2/1976 10/1/1977	L L	22-24 (H)	9/8/2012 10/26/2013	L VV	45-37 (H)	10/1/2005 11/4/2006	W	37-14 (H)
10/7/1977	L	6-9 (A) 17-35 (A)	10/20/2013	W	10-14 (A) 24-16 (H)	11/4/2000	W	34-27 OT (A) 59-14 (H)
9/9/2006	W	35-31 (A)	10/11/2014	W	19-17 (A)	9/6/2008	W	39-14 (H) 31-17 (H)
9/10/2022	W	29-27 (H)	10/3/2013	W	48-21 (A)	3/0/2000	• •	31 17 (11)
	V V	27 27 (11)						
3/ 10/ 2022			11/10/2018			ST. JOHN'S (MI	NN.)	
	CHIGAN		11/10/2018	W	17-10 (H)	ST. JOHN'S (MI UND trails 0-1	NN.)	
NORTHERN MI	CHIGAN					UND trails 0-1	•	
NORTHERN MI UND trails 2-4			PUGET SOUND			UND trails 0-1 Home: 0-1, Awa	ay: 0-0	0-14 (H)
NORTHERN MI		6-25 (H)	PUGET SOUND Series tied 1-1	W		UND trails 0-1	•	0-14 (H)
NORTHERN MI UND trails 2-4 Home: 2-2, Awa	ay: 0-2	6-25 (H) 11-30 (H)	PUGET SOUND	W		UND trails 0-1 Home: 0-1, Awa	ay: 0-0	0-14 (H)
NORTHERN MI UND trails 2-4 Home: 2-2, Awa 11/11/1967	ay: 0-2 L		PUGET SOUND Series tied 1-1 Home: 1-0, Away	W y: 0-1	17-10 (H)	UND trails 0-1 Home: 0-1, Awa 9/24/1948	ay: 0-0	0-14 (H)
NORTHERN MI UND trails 2-4 Home: 2-2, Awa 11/11/1967 11/7/1981	a y: 0-2 L L	11-30 (H)	PUGET SOUND Series tied 1-1 Home: 1-0, Away 11/8/1980	W /: 0-1 L	17-10 (H) 6-10 (A)	UND trails 0-1 Home: 0-1, Awa 9/24/1948 SAINT LOUIS	ay: 0-0 L	0-14 (H)
NORTHERN MI UND trails 2-4 Home: 2-2, Awa 11/11/1967 11/7/1981 11/6/1982	a y: 0-2 L L L	11-30 (H) 6-30 (A)	PUGET SOUND Series tied 1-1 Home: 1-0, Away 11/8/1980	W y: 0-1 L W	17-10 (H) 6-10 (A) 7-3 (H)	UND trails 0-1 Home: 0-1, Awa 9/24/1948 SAINT LOUIS UND leads 2-0	ay: 0-0 L	0-14 (H) 7-6 (A)
NORTHERN MI UND trails 2-4 Home: 2-2, Awa 11/11/1967 11/7/1981 11/6/1982 9/3/1988	a y: 0-2 L L L W	11-30 (H) 6-30 (A) 9-0 (H)	PUGET SOUND Series tied 1-1 Home: 1-0, Away 11/8/1980 9/4/1982	W y: 0-1 L W	17-10 (H) 6-10 (A) 7-3 (H)	UND trails 0-1 Home: 0-1, Awa 9/24/1948 SAINT LOUIS UND leads 2-0 Home: 1-0, Awa	ay: 0-0 L ay: 1-0	
NORTHERN MI UND trails 2-4 Home: 2-2, Awa 11/11/1967 11/7/1981 11/6/1982 9/3/1988 9/2/1989 9/11/1999	a y: 0-2 L L L W L W	11-30 (H) 6-30 (A) 9-0 (H) 22-24 (A)	PUGET SOUND Series tied 1-1 Home: 1-0, Away 11/8/1980 9/4/1982 RED RIVER VA	W y: 0-1 L W LLEY UNIVE	17-10 (H) 6-10 (A) 7-3 (H)	UND trails 0-1 Home: 0-1, Awa 9/24/1948 SAINT LOUIS UND leads 2-0 Home: 1-0, Awa 11/8/1935	ay: 0-0 L ay: 1-0 W	7-6 (A)
NORTHERN MI UND trails 2-4 Home: 2-2, Awa 11/11/1967 11/7/1981 11/6/1982 9/3/1988 9/2/1989	a y: 0-2 L L L W L W	11-30 (H) 6-30 (A) 9-0 (H) 22-24 (A)	PUGET SOUND Series tied 1-1 Home: 1-0, Away 11/8/1980 9/4/1982 RED RIVER VAI UND leads 1-0	W y: 0-1	17-10 (H) 6-10 (A) 7-3 (H)	UND trails 0-1 Home: 0-1, Awa 9/24/1948 SAINT LOUIS UND leads 2-0 Home: 1-0, Awa 11/8/1935	ay: 0-0 L ay: 1-0 W W	7-6 (A)
NORTHERN MI UND trails 2-4 Home: 2-2, Awa 11/11/1967 11/7/1981 11/6/1982 9/3/1988 9/2/1989 9/11/1999 NORTHEASTER UND leads 1-0	ay: 0-2 L L L W L W	11-30 (H) 6-30 (A) 9-0 (H) 22-24 (A)	PUGET SOUND Series tied 1-1 Home: 1-0, Away 11/8/1980 9/4/1982 RED RIVER VAI UND leads 1-0 Home: 0-0, Away 10/19/1903	W y: 0-1	17-10 (H) 6-10 (A) 7-3 (H)	UND trails 0-1 Home: 0-1, Awa 9/24/1948 SAINT LOUIS UND leads 2-0 Home: 1-0, Awa 11/8/1935 10/17/1936 ST. MARY'S (M UND leads 2-0	ay: 0-0 L ay: 1-0 W W	7-6 (A)
NORTHERN MI UND trails 2-4 Home: 2-2, Awa 11/11/1967 11/7/1981 11/6/1982 9/3/1988 9/2/1989 9/11/1999 NORTHEASTER UND leads 1-0 Home: 1-0, Awa	ay: 0-2 L L L W L W	11-30 (H) 6-30 (A) 9-0 (H) 22-24 (A) 29-0 (H)	PUGET SOUND Series tied 1-1 Home: 1-0, Away 11/8/1980 9/4/1982 RED RIVER VAI UND leads 1-0 Home: 0-0, Away 10/19/1903 RICHMOND	W y: 0-1	17-10 (H) 6-10 (A) 7-3 (H)	UND trails 0-1 Home: 0-1, Awa 9/24/1948 SAINT LOUIS UND leads 2-0 Home: 1-0, Awa 11/8/1935 10/17/1936 ST. MARY'S (M UND leads 2-0 Home: 2-0, Awa	ay: 0-0 L ay: 1-0 W W INN.)	7-6 (A) 13-6 (H)
NORTHERN MI UND trails 2-4 Home: 2-2, Awa 11/11/1967 11/7/1981 11/6/1982 9/3/1988 9/2/1989 9/11/1999 NORTHEASTER UND leads 1-0	ay: 0-2 L L L W L W	11-30 (H) 6-30 (A) 9-0 (H) 22-24 (A)	PUGET SOUND Series tied 1-1 Home: 1-0, Away 11/8/1980 9/4/1982 RED RIVER VAI UND leads 1-0 Home: 0-0, Away 10/19/1903 RICHMOND UND trails 0-1	W y: 0-1 L W LLEY UNIVE y: 1-0 W	17-10 (H) 6-10 (A) 7-3 (H)	UND trails 0-1 Home: 0-1, Awa 9/24/1948 SAINT LOUIS UND leads 2-0 Home: 1-0, Awa 11/8/1935 10/17/1936 ST. MARY'S (M UND leads 2-0 Home: 2-0, Awa 9/20/1929	ay: 0-0 L ay: 1-0 W W INN.)	7-6 (A) 13-6 (H) 14-7 (H)
NORTHERN MI UND trails 2-4 Home: 2-2, Awa 11/11/1967 11/7/1981 11/6/1982 9/3/1988 9/2/1989 9/11/1999 NORTHEASTEF UND leads 1-0 Home: 1-0, Awa 9/18/2010	ay: 0-2 L L W L W RN STATE ay: 0-0	11-30 (H) 6-30 (A) 9-0 (H) 22-24 (A) 29-0 (H)	PUGET SOUND Series tied 1-1 Home: 1-0, Away 11/8/1980 9/4/1982 RED RIVER VAI UND leads 1-0 Home: 0-0, Away 10/19/1903 RICHMOND UND trails 0-1 Home: 0-1, Away	W y: 0-1 L W LLEY UNIVE y: 1-0 W	17-10 (H) 6-10 (A) 7-3 (H) ERSITY 56-0 (A)	UND trails 0-1 Home: 0-1, Awa 9/24/1948 SAINT LOUIS UND leads 2-0 Home: 1-0, Awa 11/8/1935 10/17/1936 ST. MARY'S (M UND leads 2-0 Home: 2-0, Awa	ay: 0-0 L ay: 1-0 W W INN.)	7-6 (A) 13-6 (H)
NORTHERN MI UND trails 2-4 Home: 2-2, Awa 11/11/1967 11/7/1981 11/6/1982 9/3/1988 9/2/1989 9/11/1999 NORTHEASTEF UND leads 1-0 Home: 1-0, Awa 9/18/2010	ay: 0-2 L L W L W RN STATE ay: 0-0	11-30 (H) 6-30 (A) 9-0 (H) 22-24 (A) 29-0 (H)	PUGET SOUND Series tied 1-1 Home: 1-0, Away 11/8/1980 9/4/1982 RED RIVER VAI UND leads 1-0 Home: 0-0, Away 10/19/1903 RICHMOND UND trails 0-1	W y: 0-1 L W LLEY UNIVE y: 1-0 W	17-10 (H) 6-10 (A) 7-3 (H)	UND trails 0-1 Home: 0-1, Awa 9/24/1948 SAINT LOUIS UND leads 2-0 Home: 1-0, Awa 11/8/1935 10/17/1936 ST. MARY'S (M UND leads 2-0 Home: 2-0, Awa 9/20/1929 9/19/1930	ay: 0-0 L ay: 1-0 W W INN.)	7-6 (A) 13-6 (H) 14-7 (H)
NORTHERN MI UND trails 2-4 Home: 2-2, Awa 11/11/1967 11/7/1981 11/6/1982 9/3/1988 9/2/1989 9/11/1999 NORTHEASTER UND leads 1-0 Home: 1-0, Awa 9/18/2010 NW MISSOURI UND trails 1-2	ay: 0-2 L L W L W RN STATE ay: 0-0 W	11-30 (H) 6-30 (A) 9-0 (H) 22-24 (A) 29-0 (H)	PUGET SOUND Series tied 1-1 Home: 1-0, Away 11/8/1980 9/4/1982 RED RIVER VAI UND leads 1-0 Home: 0-0, Away 10/19/1903 RICHMOND UND trails 0-1 Home: 0-1, Away 12/3/2016	W y: 0-1 L W LLEY UNIVE y: 1-0 W y: 0-0 L	17-10 (H) 6-10 (A) 7-3 (H) ERSITY 56-0 (A)	UND trails 0-1 Home: 0-1, Awa 9/24/1948 SAINT LOUIS UND leads 2-0 Home: 1-0, Awa 11/8/1935 10/17/1936 ST. MARY'S (M UND leads 2-0 Home: 2-0, Awa 9/20/1929 9/19/1930 ST. MARY'S (TE	ay: 0-0 L ay: 1-0 W W INN.)	7-6 (A) 13-6 (H) 14-7 (H)
NORTHERN MI UND trails 2-4 Home: 2-2, Awa 11/11/1967 11/7/1981 11/6/1982 9/3/1988 9/2/1989 9/11/1999 NORTHEASTER UND leads 1-0 Home: 1-0, Awa 9/18/2010 NW MISSOURI UND trails 1-2 Home: 1-0, Awa	ay: 0-2 L L W L W RN STATE ay: 0-0 W STATE	11-30 (H) 6-30 (A) 9-0 (H) 22-24 (A) 29-0 (H)	PUGET SOUND Series tied 1-1 Home: 1-0, Away 11/8/1980 9/4/1982 RED RIVER VAI UND leads 1-0 Home: 0-0, Away 10/19/1903 RICHMOND UND trails 0-1 Home: 0-1, Away 12/3/2016	W y: 0-1 L W LLEY UNIVE y: 1-0 W y: 0-0 L	17-10 (H) 6-10 (A) 7-3 (H) ERSITY 56-0 (A)	UND trails 0-1 Home: 0-1, Awa 9/24/1948 SAINT LOUIS UND leads 2-0 Home: 1-0, Awa 11/8/1935 10/17/1936 ST. MARY'S (M UND leads 2-0 Home: 2-0, Awa 9/20/1929 9/19/1930 ST. MARY'S (TE UND leads 1-0	ay: 0-0 L ay: 1-0 W W INN.) ay: 0-0 W W	7-6 (A) 13-6 (H) 14-7 (H)
NORTHERN MI UND trails 2-4 Home: 2-2, Awa 11/11/1967 11/7/1981 11/6/1982 9/3/1988 9/2/1989 9/11/1999 NORTHEASTER UND leads 1-0 Home: 1-0, Awa 9/18/2010 NW MISSOURI UND trails 1-2 Home: 1-0, Awa 9/6/1986	ay: 0-2 L L W L W RN STATE ay: 0-0 W STATE ay: 0-2 L	11-30 (H) 6-30 (A) 9-0 (H) 22-24 (A) 29-0 (H) 55-14 (H)	PUGET SOUND Series tied 1-1 Home: 1-0, Away 11/8/1980 9/4/1982 RED RIVER VAI UND leads 1-0 Home: 0-0, Away 10/19/1903 RICHMOND UND trails 0-1 Home: 0-1, Away 12/3/2016 ROBERT MORRIS UND leads 1-0	W y: 0-1 L W LLEY UNIVE y: 1-0 W y: 0-0 L	17-10 (H) 6-10 (A) 7-3 (H) ERSITY 56-0 (A)	UND trails 0-1 Home: 0-1, Awa 9/24/1948 SAINT LOUIS UND leads 2-0 Home: 1-0, Awa 11/8/1935 10/17/1936 ST. MARY'S (M UND leads 2-0 Home: 2-0, Awa 9/20/1929 9/19/1930 ST. MARY'S (TE UND leads 1-0 Home: 1-0, Awa	ay: 0-0 L ay: 1-0 W W INN.) ay: 0-0 W W	7-6 (A) 13-6 (H) 14-7 (H) 25-0 (H)
NORTHERN MI UND trails 2-4 Home: 2-2, Awa 11/11/1967 11/7/1981 11/6/1982 9/3/1988 9/2/1989 9/11/1999 NORTHEASTEF UND leads 1-0 Home: 1-0, Awa 9/18/2010 NW MISSOURI UND trails 1-2 Home: 1-0, Awa 9/6/1986 9/12/1987	ay: 0-2 L L W L W RN STATE ay: 0-0 W STATE ay: 0-2 L W	11-30 (H) 6-30 (A) 9-0 (H) 22-24 (A) 29-0 (H) 55-14 (H)	PUGET SOUND Series tied 1-1 Home: 1-0, Away 11/8/1980 9/4/1982 RED RIVER VAI UND leads 1-0 Home: 0-0, Away 10/19/1903 RICHMOND UND trails 0-1 Home: 0-1, Away 12/3/2016 ROBERT MORRIS UND leads 1-0 Home: 1-0, Away	W y: 0-1 L W LLEY UNIVE y: 1-0 W y: 0-0 L S	17-10 (H) 6-10 (A) 7-3 (H) ERSITY 56-0 (A)	UND trails 0-1 Home: 0-1, Awa 9/24/1948 SAINT LOUIS UND leads 2-0 Home: 1-0, Awa 11/8/1935 10/17/1936 ST. MARY'S (M UND leads 2-0 Home: 2-0, Awa 9/20/1929 9/19/1930 ST. MARY'S (TE UND leads 1-0	ay: 0-0 L ay: 1-0 W W INN.) ay: 0-0 W W	7-6 (A) 13-6 (H) 14-7 (H)
NORTHERN MI UND trails 2-4 Home: 2-2, Awa 11/11/1967 11/7/1981 11/6/1982 9/3/1988 9/2/1989 9/11/1999 NORTHEASTER UND leads 1-0 Home: 1-0, Awa 9/18/2010 NW MISSOURI UND trails 1-2 Home: 1-0, Awa 9/6/1986	ay: 0-2 L L W L W RN STATE ay: 0-0 W STATE ay: 0-2 L	11-30 (H) 6-30 (A) 9-0 (H) 22-24 (A) 29-0 (H) 55-14 (H)	PUGET SOUND Series tied 1-1 Home: 1-0, Away 11/8/1980 9/4/1982 RED RIVER VAI UND leads 1-0 Home: 0-0, Away 10/19/1903 RICHMOND UND trails 0-1 Home: 0-1, Away 12/3/2016 ROBERT MORRIS UND leads 1-0	W y: 0-1 L W LLEY UNIVE y: 1-0 W y: 0-0 L	17-10 (H) 6-10 (A) 7-3 (H) ERSITY 56-0 (A)	UND trails 0-1 Home: 0-1, Awa 9/24/1948 SAINT LOUIS UND leads 2-0 Home: 1-0, Awa 11/8/1935 10/17/1936 ST. MARY'S (M UND leads 2-0 Home: 2-0, Awa 9/20/1929 9/19/1930 ST. MARY'S (TE UND leads 1-0 Home: 1-0, Awa 10/12/1940	ay: 0-0 L ay: 1-0 W W INN.) ay: 0-0 W W	7-6 (A) 13-6 (H) 14-7 (H) 25-0 (H)
NORTHERN MI UND trails 2-4 Home: 2-2, Awa 11/11/1967 11/7/1981 11/6/1982 9/3/1988 9/2/1989 9/11/1999 NORTHEASTEF UND leads 1-0 Home: 1-0, Awa 9/18/2010 NW MISSOURI UND trails 1-2 Home: 1-0, Awa 9/6/1986 9/12/1987 11/20/1999	ay: 0-2 L L W L W RN STATE ay: 0-0 W STATE ay: 0-2 L W L	11-30 (H) 6-30 (A) 9-0 (H) 22-24 (A) 29-0 (H) 55-14 (H)	PUGET SOUND Series tied 1-1 Home: 1-0, Away 11/8/1980 9/4/1982 RED RIVER VAI UND leads 1-0 Home: 0-0, Away 10/19/1903 RICHMOND UND trails 0-1 Home: 0-1, Away 12/3/2016 ROBERT MORRIS UND leads 1-0 Home: 1-0, Away 9/6/2014	W y: 0-1 L W LLEY UNIVE y: 1-0 W y: 0-0 L S y: 0-0 W	17-10 (H) 6-10 (A) 7-3 (H) ERSITY 56-0 (A)	UND trails 0-1 Home: 0-1, Awa 9/24/1948 SAINT LOUIS UND leads 2-0 Home: 1-0, Awa 11/8/1935 10/17/1936 ST. MARY'S (M UND leads 2-0 Home: 2-0, Awa 9/20/1929 9/19/1930 ST. MARY'S (TE UND leads 1-0 Home: 1-0, Awa 10/12/1940 ST. OLAF	ay: 0-0 L ay: 1-0 W W INN.) ay: 0-0 W W	7-6 (A) 13-6 (H) 14-7 (H) 25-0 (H)
NORTHERN MI UND trails 2-4 Home: 2-2, Awa 11/11/1967 11/7/1981 11/6/1982 9/3/1988 9/2/1989 9/11/1999 NORTHEASTEF UND leads 1-0 Home: 1-0, Awa 9/18/2010 NW MISSOURI UND trails 1-2 Home: 1-0, Awa 9/6/1986 9/12/1987 11/20/1999	ay: 0-2 L L W L W RN STATE ay: 0-0 W STATE ay: 0-2 L W L	11-30 (H) 6-30 (A) 9-0 (H) 22-24 (A) 29-0 (H) 55-14 (H)	PUGET SOUND Series tied 1-1 Home: 1-0, Away 11/8/1980 9/4/1982 RED RIVER VAI UND leads 1-0 Home: 0-0, Away 10/19/1903 RICHMOND UND trails 0-1 Home: 0-1, Away 12/3/2016 ROBERT MORRIS UND leads 1-0 Home: 1-0, Away 9/6/2014 SACRAMENTO S	W y: 0-1 L W LLEY UNIVE y: 1-0 W y: 0-0 L S y: 0-0 W	17-10 (H) 6-10 (A) 7-3 (H) ERSITY 56-0 (A)	UND trails 0-1 Home: 0-1, Awa 9/24/1948 SAINT LOUIS UND leads 2-0 Home: 1-0, Awa 11/8/1935 10/17/1936 ST. MARY'S (M UND leads 2-0 Home: 2-0, Awa 9/20/1929 9/19/1930 ST. MARY'S (TE UND leads 1-0 Home: 1-0, Awa 10/12/1940 ST. OLAF UND leads 1-0	ay: 0-0 L ay: 1-0 W W INN.) ay: 0-0 W W	7-6 (A) 13-6 (H) 14-7 (H) 25-0 (H)
NORTHERN MI UND trails 2-4 Home: 2-2, Awa 11/11/1967 11/7/1981 11/6/1982 9/3/1988 9/2/1989 9/11/1999 NORTHEASTEF UND leads 1-0 Home: 1-0, Awa 9/18/2010 NW MISSOURI UND trails 1-2 Home: 1-0, Awa 9/6/1986 9/12/1987 11/20/1999 NORTHWESTE UND leads 2-0	ay: 0-2 L W L W RN STATE ay: 0-0 W STATE ay: 0-2 L W L RN STATE	11-30 (H) 6-30 (A) 9-0 (H) 22-24 (A) 29-0 (H) 55-14 (H)	PUGET SOUND Series tied 1-1 Home: 1-0, Away 11/8/1980 9/4/1982 RED RIVER VAI UND leads 1-0 Home: 0-0, Away 10/19/1903 RICHMOND UND trails 0-1 Home: 0-1, Away 12/3/2016 ROBERT MORRIS UND leads 1-0 Home: 1-0, Away 9/6/2014 SACRAMENTO S UND leads 4-2	W y: 0-1 L W LLEY UNIVE y: 1-0 W y: 0-0 L S y: 0-0 W	17-10 (H) 6-10 (A) 7-3 (H) ERSITY 56-0 (A)	UND trails 0-1 Home: 0-1, Awa 9/24/1948 SAINT LOUIS UND leads 2-0 Home: 1-0, Awa 11/8/1935 10/17/1936 ST. MARY'S (M UND leads 2-0 Home: 2-0, Awa 9/20/1929 9/19/1930 ST. MARY'S (TE UND leads 1-0 Home: 1-0, Awa 10/12/1940 ST. OLAF UND leads 1-0 Home: 1-0, Awa	ay: 0-0 L ay: 1-0 W W INN.) ay: 0-0 W EXAS)	7-6 (A) 13-6 (H) 14-7 (H) 25-0 (H)
NORTHERN MI UND trails 2-4 Home: 2-2, Awa 11/11/1967 11/7/1981 11/6/1982 9/3/1988 9/2/1989 9/11/1999 NORTHEASTEF UND leads 1-0 Home: 1-0, Awa 9/18/2010 NW MISSOURI UND trails 1-2 Home: 1-0, Awa 9/6/1986 9/12/1987 11/20/1999 NORTHWESTE UND leads 2-0 Home: 1-0, Awa	ay: 0-2 L W L W RN STATE ay: 0-0 W STATE ay: 0-2 L W L RN STATE	11-30 (H) 6-30 (A) 9-0 (H) 22-24 (A) 29-0 (H) 55-14 (H) 28-38 (A) 37-7 (H) 13-20 OT (A)	PUGET SOUND Series tied 1-1 Home: 1-0, Away 11/8/1980 9/4/1982 RED RIVER VAI UND leads 1-0 Home: 0-0, Away 10/19/1903 RICHMOND UND trails 0-1 Home: 0-1, Away 12/3/2016 ROBERT MORRIS UND leads 1-0 Home: 1-0, Away 9/6/2014 SACRAMENTO S UND leads 4-2 Home: 1-2, Away	W y: 0-1 L W LLEY UNIVE y: 1-0 W y: 0-0 L S y: 0-0 W STATE	17-10 (H) 6-10 (A) 7-3 (H) ERSITY 56-0 (A) 24-27 (H)	UND trails 0-1 Home: 0-1, Awa 9/24/1948 SAINT LOUIS UND leads 2-0 Home: 1-0, Awa 11/8/1935 10/17/1936 ST. MARY'S (M UND leads 2-0 Home: 2-0, Awa 9/20/1929 9/19/1930 ST. MARY'S (TE UND leads 1-0 Home: 1-0, Awa 10/12/1940 ST. OLAF UND leads 1-0	ay: 0-0 L ay: 1-0 W W INN.) ay: 0-0 W W	7-6 (A) 13-6 (H) 14-7 (H) 25-0 (H)
NORTHERN MI UND trails 2-4 Home: 2-2, Awa 11/11/1967 11/7/1981 11/6/1982 9/3/1988 9/2/1989 9/11/1999 NORTHEASTEF UND leads 1-0 Home: 1-0, Awa 9/18/2010 NW MISSOURI UND trails 1-2 Home: 1-0, Awa 9/6/1986 9/12/1987 11/20/1999 NORTHWESTE UND leads 2-0 Home: 1-0, Awa 9/19/2009	ay: 0-2 L W L W RN STATE ay: 0-0 W STATE ay: 0-2 L W L RN STATE ay: 1-0 W	11-30 (H) 6-30 (A) 9-0 (H) 22-24 (A) 29-0 (H) 55-14 (H) 28-38 (A) 37-7 (H) 13-20 OT (A)	PUGET SOUND Series tied 1-1 Home: 1-0, Away 11/8/1980 9/4/1982 RED RIVER VAI UND leads 1-0 Home: 0-0, Away 10/19/1903 RICHMOND UND trails 0-1 Home: 0-1, Away 12/3/2016 ROBERT MORRIS UND leads 1-0 Home: 1-0, Away 9/6/2014 SACRAMENTO S UND leads 4-2 Home: 1-2, Away 9/15/1979	W V: 0-1 L W LLEY UNIVE V: 1-0 W V: 0-0 L S V: 0-0 W STATE V: 3-0 W	17-10 (H) 6-10 (A) 7-3 (H) ERSITY 56-0 (A) 24-27 (H) 16-13 (H)	UND trails 0-1 Home: 0-1, Awa 9/24/1948 SAINT LOUIS UND leads 2-0 Home: 1-0, Awa 11/8/1935 10/17/1936 ST. MARY'S (M UND leads 2-0 Home: 2-0, Awa 9/20/1929 9/19/1930 ST. MARY'S (TE UND leads 1-0 Home: 1-0, Awa 10/12/1940 ST. OLAF UND leads 1-0 Home: 1-0, Awa 9/25/1931	ay: 0-0 L ay: 1-0 W W INN.) ay: 0-0 W EXAS) ay: 0-0 W	7-6 (A) 13-6 (H) 14-7 (H) 25-0 (H)
NORTHERN MI UND trails 2-4 Home: 2-2, Awa 11/11/1967 11/7/1981 11/6/1982 9/3/1988 9/2/1989 9/11/1999 NORTHEASTEF UND leads 1-0 Home: 1-0, Awa 9/18/2010 NW MISSOURI UND trails 1-2 Home: 1-0, Awa 9/6/1986 9/12/1987 11/20/1999 NORTHWESTE UND leads 2-0 Home: 1-0, Awa	ay: 0-2 L W L W RN STATE ay: 0-0 W STATE ay: 0-2 L W L RN STATE	11-30 (H) 6-30 (A) 9-0 (H) 22-24 (A) 29-0 (H) 55-14 (H) 28-38 (A) 37-7 (H) 13-20 OT (A)	PUGET SOUND Series tied 1-1 Home: 1-0, Away 11/8/1980 9/4/1982 RED RIVER VAI UND leads 1-0 Home: 0-0, Away 10/19/1903 RICHMOND UND trails 0-1 Home: 0-1, Away 12/3/2016 ROBERT MORRIS UND leads 1-0 Home: 1-0, Away 9/6/2014 SACRAMENTO S UND leads 4-2 Home: 1-2, Away 9/15/1979 9/22/2012	W V: 0-1 W LLEY UNIVE V: 1-0 W V: 0-0 L S V: 0-0 W STATE V: 3-0 W W	17-10 (H) 6-10 (A) 7-3 (H) ERSITY 56-0 (A) 24-27 (H) 16-13 (H) 31-0 (H) 35-13 (A)	UND trails 0-1 Home: 0-1, Awa 9/24/1948 SAINT LOUIS UND leads 2-0 Home: 1-0, Awa 11/8/1935 10/17/1936 ST. MARY'S (M UND leads 2-0 Home: 2-0, Awa 9/20/1929 9/19/1930 ST. MARY'S (TE UND leads 1-0 Home: 1-0, Awa 10/12/1940 ST. OLAF UND leads 1-0 Home: 1-0, Awa 10/12/1941 ST. OLAF UND leads 1-0 Home: 1-0, Awa 10/12/1931	ay: 0-0 L ay: 1-0 W W INN.) ay: 0-0 W EXAS) ay: 0-0 W	7-6 (A) 13-6 (H) 14-7 (H) 25-0 (H)
NORTHERN MI UND trails 2-4 Home: 2-2, Awa 11/11/1967 11/7/1981 11/6/1982 9/3/1988 9/2/1989 9/11/1999 NORTHEASTEF UND leads 1-0 Home: 1-0, Awa 9/18/2010 NW MISSOURI UND trails 1-2 Home: 1-0, Awa 9/6/1986 9/12/1987 11/20/1999 NORTHWESTE UND leads 2-0 Home: 1-0, Awa 9/19/2009 9/25/2010	ay: 0-2 L W L W RN STATE ay: 0-0 W STATE ay: 0-2 L W L RN STATE ay: 1-0 W W	11-30 (H) 6-30 (A) 9-0 (H) 22-24 (A) 29-0 (H) 55-14 (H) 28-38 (A) 37-7 (H) 13-20 OT (A)	PUGET SOUND Series tied 1-1 Home: 1-0, Away 11/8/1980 9/4/1982 RED RIVER VAI UND leads 1-0 Home: 0-0, Away 10/19/1903 RICHMOND UND trails 0-1 Home: 0-1, Away 12/3/2016 ROBERT MORRIS UND leads 1-0 Home: 1-0, Away 9/6/2014 SACRAMENTO S UND leads 4-2 Home: 1-2, Away 9/15/1979 9/22/2012 10/19/2013	W V: 0-1 L W LLEY UNIVE V: 1-0 W V: 0-0 L S V: 0-0 W STATE V: 3-0 W L	17-10 (H) 6-10 (A) 7-3 (H) ERSITY 56-0 (A) 24-27 (H) 16-13 (H) 31-0 (H) 35-13 (A) 7-31 (H)	UND trails 0-1 Home: 0-1, Awa 9/24/1948 SAINT LOUIS UND leads 2-0 Home: 1-0, Awa 11/8/1935 10/17/1936 ST. MARY'S (M UND leads 2-0 Home: 2-0, Awa 9/20/1929 9/19/1930 ST. MARY'S (TE UND leads 1-0 Home: 1-0, Awa 10/12/1940 ST. OLAF UND leads 1-0 Home: 1-0, Awa 9/25/1931 ST. PAUL CENT UND leads 1-0	ay: 0-0 L ay: 1-0 W W INN.) ay: 0-0 W W EXAS) ay: 0-0 W	7-6 (A) 13-6 (H) 14-7 (H) 25-0 (H)
NORTHERN MI UND trails 2-4 Home: 2-2, Awa 11/11/1967 11/7/1981 11/6/1982 9/3/1988 9/2/1989 9/11/1999 NORTHEASTEF UND leads 1-0 Home: 1-0, Awa 9/18/2010 NW MISSOURI UND trails 1-2 Home: 1-0, Awa 9/6/1986 9/12/1987 11/20/1999 NORTHWESTE UND leads 2-0 Home: 1-0, Awa 9/19/2009 9/25/2010 OKLAHOMA CI	ay: 0-2 L W L W RN STATE ay: 0-0 W STATE ay: 0-2 L W L RN STATE ay: 1-0 W W	11-30 (H) 6-30 (A) 9-0 (H) 22-24 (A) 29-0 (H) 55-14 (H) 28-38 (A) 37-7 (H) 13-20 OT (A)	PUGET SOUND Series tied 1-1 Home: 1-0, Away 11/8/1980 9/4/1982 RED RIVER VAI UND leads 1-0 Home: 0-0, Away 10/19/1903 RICHMOND UND trails 0-1 Home: 0-1, Away 12/3/2016 ROBERT MORRIS UND leads 1-0 Home: 1-0, Away 9/6/2014 SACRAMENTO S UND leads 4-2 Home: 1-2, Away 9/15/1979 9/22/2012 10/19/2013 10/8/2016	W V: 0-1 L W LLEY UNIVE V: 1-0 W V: 0-0 L S V: 0-0 W STATE V: 3-0 W U W L W	17-10 (H) 6-10 (A) 7-3 (H) ERSITY 56-0 (A) 24-27 (H) 16-13 (H) 31-0 (H) 35-13 (A) 7-31 (H) 40-7 (A)	UND trails 0-1 Home: 0-1, Awa 9/24/1948 SAINT LOUIS UND leads 2-0 Home: 1-0, Awa 11/8/1935 10/17/1936 ST. MARY'S (M UND leads 2-0 Home: 2-0, Awa 9/20/1929 9/19/1930 ST. MARY'S (TE UND leads 1-0 Home: 1-0, Awa 10/12/1940 ST. OLAF UND leads 1-0 Home: 1-0, Awa 9/25/1931 ST. PAUL CENT UND leads 1-0 Home: 1-0, Awa	ay: 0-0 L ay: 1-0 W W INN.) ay: 0-0 W Ay: 0-0 W RAL H.S. ay: 0-0	7-6 (A) 13-6 (H) 14-7 (H) 25-0 (H) 15-7 (H)
NORTHERN MI UND trails 2-4 Home: 2-2, Awa 11/11/1967 11/7/1981 11/6/1982 9/3/1988 9/2/1989 9/11/1999 NORTHEASTER UND leads 1-0, Awa 9/18/2010 NW MISSOURI UND trails 1-2 Home: 1-0, Awa 9/6/1986 9/12/1987 11/20/1999 NORTHWESTE UND leads 2-0 Home: 1-0, Awa 9/19/2009 9/25/2010 OKLAHOMA CO	ay: 0-2 L W L W RN STATE ay: 0-0 W STATE ay: 0-2 L W L W L W L W I W I W I W I W I W I W I W W	11-30 (H) 6-30 (A) 9-0 (H) 22-24 (A) 29-0 (H) 55-14 (H) 28-38 (A) 37-7 (H) 13-20 OT (A)	PUGET SOUND Series tied 1-1 Home: 1-0, Away 11/8/1980 9/4/1982 RED RIVER VAI UND leads 1-0 Home: 0-0, Away 10/19/1903 RICHMOND UND trails 0-1 Home: 0-1, Away 12/3/2016 ROBERT MORRIS UND leads 1-0 Home: 1-0, Away 9/6/2014 SACRAMENTO S UND leads 4-2 Home: 1-2, Away 9/15/1979 9/22/2012 10/19/2013 10/8/2016 10/21/2017	W V: 0-1 L W LLEY UNIVE V: 1-0 W V: 0-0 L S V: 0-0 W STATE V: 3-0 W L	17-10 (H) 6-10 (A) 7-3 (H) ERSITY 56-0 (A) 24-27 (H) 16-13 (H) 31-0 (H) 35-13 (A) 7-31 (H) 40-7 (A) 27-34 (H)	UND trails 0-1 Home: 0-1, Awa 9/24/1948 SAINT LOUIS UND leads 2-0 Home: 1-0, Awa 11/8/1935 10/17/1936 ST. MARY'S (M UND leads 2-0 Home: 2-0, Awa 9/20/1929 9/19/1930 ST. MARY'S (TE UND leads 1-0 Home: 1-0, Awa 10/12/1940 ST. OLAF UND leads 1-0 Home: 1-0, Awa 9/25/1931 ST. PAUL CENT UND leads 1-0	ay: 0-0 L ay: 1-0 W W INN.) ay: 0-0 W W EXAS) ay: 0-0 W	7-6 (A) 13-6 (H) 14-7 (H) 25-0 (H)
NORTHERN MI UND trails 2-4 Home: 2-2, Awa 11/11/1967 11/7/1981 11/6/1982 9/3/1988 9/2/1989 9/11/1999 NORTHEASTEF UND leads 1-0 Home: 1-0, Awa 9/18/2010 NW MISSOURI UND trails 1-2 Home: 1-0, Awa 9/6/1986 9/12/1987 11/20/1999 NORTHWESTE UND leads 2-0 Home: 1-0, Awa 9/19/2009 9/25/2010 OKLAHOMA CI	ay: 0-2 L W L W RN STATE ay: 0-0 W STATE ay: 0-2 L W L W L W L W I W I W I W I W I W I W I W W	11-30 (H) 6-30 (A) 9-0 (H) 22-24 (A) 29-0 (H) 55-14 (H) 28-38 (A) 37-7 (H) 13-20 OT (A)	PUGET SOUND Series tied 1-1 Home: 1-0, Away 11/8/1980 9/4/1982 RED RIVER VAI UND leads 1-0 Home: 0-0, Away 10/19/1903 RICHMOND UND trails 0-1 Home: 0-1, Away 12/3/2016 ROBERT MORRIS UND leads 1-0 Home: 1-0, Away 9/6/2014 SACRAMENTO S UND leads 4-2 Home: 1-2, Away 9/15/1979 9/22/2012 10/19/2013 10/8/2016	W V: 0-1 L W LLEY UNIVE V: 1-0 W V: 0-0 L S V: 0-0 W STATE V: 3-0 W L W L	17-10 (H) 6-10 (A) 7-3 (H) ERSITY 56-0 (A) 24-27 (H) 16-13 (H) 31-0 (H) 35-13 (A) 7-31 (H) 40-7 (A)	UND trails 0-1 Home: 0-1, Awa 9/24/1948 SAINT LOUIS UND leads 2-0 Home: 1-0, Awa 11/8/1935 10/17/1936 ST. MARY'S (M UND leads 2-0 Home: 2-0, Awa 9/20/1929 9/19/1930 ST. MARY'S (TE UND leads 1-0 Home: 1-0, Awa 10/12/1940 ST. OLAF UND leads 1-0 Home: 1-0, Awa 9/25/1931 ST. PAUL CENT UND leads 1-0 Home: 1-0, Awa	ay: 0-0 L ay: 1-0 W W INN.) ay: 0-0 W Ay: 0-0 W RAL H.S. ay: 0-0	7-6 (A) 13-6 (H) 14-7 (H) 25-0 (H) 15-7 (H)
NORTHERN MI UND trails 2-4 Home: 2-2, Awa 11/11/1967 11/7/1981 11/6/1982 9/3/1988 9/2/1989 9/11/1999 NORTHEASTER UND leads 1-0 Home: 1-0, Awa 9/18/2010 NW MISSOURI UND trails 1-2 Home: 1-0, Awa 9/6/1986 9/12/1987 11/20/1999 NORTHWESTE UND leads 2-0 Home: 1-0, Awa 9/19/2009 9/25/2010 OKLAHOMA CI UND trails 0-2 Home: 0-1, Awa	ay: 0-2 L L W L W RN STATE ay: 0-0 W STATE ay: 0-2 L W L W L W ITY	11-30 (H) 6-30 (A) 9-0 (H) 22-24 (A) 29-0 (H) 55-14 (H) 28-38 (A) 37-7 (H) 13-20 OT (A) 27-20 (A) 49-24 (H)	PUGET SOUND Series tied 1-1 Home: 1-0, Away 11/8/1980 9/4/1982 RED RIVER VAI UND leads 1-0 Home: 0-0, Away 10/19/1903 RICHMOND UND trails 0-1 Home: 0-1, Away 12/3/2016 ROBERT MORRIS UND leads 1-0 Home: 1-0, Away 9/6/2014 SACRAMENTO S UND leads 4-2 Home: 1-2, Away 9/15/1979 9/22/2012 10/19/2013 10/8/2016 10/21/2017	W V: 0-1 L W LLEY UNIVE V: 1-0 W V: 0-0 L S V: 0-0 W STATE V: 3-0 W L W L	17-10 (H) 6-10 (A) 7-3 (H) ERSITY 56-0 (A) 24-27 (H) 16-13 (H) 31-0 (H) 35-13 (A) 7-31 (H) 40-7 (A) 27-34 (H)	UND trails 0-1 Home: 0-1, Awa 9/24/1948 SAINT LOUIS UND leads 2-0 Home: 1-0, Awa 11/8/1935 10/17/1936 ST. MARY'S (M UND leads 2-0 Home: 2-0, Awa 9/20/1929 9/19/1930 ST. MARY'S (TE UND leads 1-0 Home: 1-0, Awa 10/12/1940 ST. OLAF UND leads 1-0 Home: 1-0, Awa 9/25/1931 ST. PAUL CENT UND leads 1-0 Home: 1-0, Awa	ay: 0-0 L ay: 1-0 W W INN.) ay: 0-0 W Ay: 0-0 W RAL H.S. ay: 0-0	7-6 (A) 13-6 (H) 14-7 (H) 25-0 (H) 15-7 (H)



			44.40.4000	14/	5.0(1)	44404000		24.07(4)
ST. THOMAS (MI			11/10/1928	W	6-0 (A)	11/10/2007	W	31-27 (A)
UND leads 11-6- Home: 9-3-1, Aw			10/11/1929 11/15/1930	W W	13-7 (H) 21-0 (A)	11/22/2008 10/3/2009	W W	34-31 OT (A) 27-12 (H)
11/6/1905	w W	17-11 (H)	10/10/1931	W	52-6 (H)	10/2/2010	L	17-27 (A)
11/3/1908	W	15-11 (H)	10/13/1933	W	41-0 (H)	11/19/2011	W	38-37 (H)
10/15/1913	L	0-6 (H)	10/6/1934	W	21-0 (A)	9/17/2016	W	47-44 (2ot) (H)
10/28/1914	L	6-7 (A)	10/11/1935	W	25-0 (H)	9/16/2017	L	7-45 (A)
10/23/1915	L	0-7 (H)	11/13/1936	W	6-0 (A)	3/4/2021	W	21-10 (H)
10/7/1916	W	16-7 (A)	10/1/1937	W	13-7 (H)	10/9/2021	L	13-20 (A)
10/11/1919	T	7-7 (H)	11/9/1940	W	13-0 (H)	11/12/2022	W	28-19 (H)
10/28/1922	L	0-6 (H)	10/11/1941	W	14-7 (H)	COLUMN DAYO		25 MINIES
10/22/1927	W W	13-6 (H)	11/13/1942	L W	0-26 (A)	SOUTH DAKOT	A SCHOOL	OF MINES
11/7/1931 10/7/1932	W	36- 6 (A) 27-0 (H)	10/11/1946 11/1/1947	L VV	21-6 (H) 7-20 (A)	UND leads 1-0 Home: 1-0, Aw	av. 0-0	
9/18/1936	W	27-0 (H) 21-0 (H)	10/16/1948	W	13-7 (H)	8/30/2012	w	66-0 (H)
9/24/1937	W	25-2 (H)	10/1/1949	T	7-7 (A)	0,30,2012	**	00 0 (11)
11/11/1939	Ĺ	7-25 (A)	10/14/1950	W	28-7 (H)			
9/20/1940	W	20-6 (H)	11/10/1951	L	13-35 (A)	SOUTH DAKO	TA STATE	
9/19/1941	L	0-6 (A)	10/4/1952	L	14-21 (H)	UND leads 47-3	36-5	
9/27/1946	W	13-6 (H)	11/14/1953	W	18-14 (A)	Home: 28-18-3	, Away: 19-1	8-2
9/12/1964	W	30-6 (H)	10/9/1954	W	27-21 (H)	11/2/1906	L	4-5 (A)
	,		11/12/1955	W	18-14 (A)	11/1/1907	W	24-6 (H)
ST. THOMAS (PA	.)		10/6/1956	L	14-32 (H)	11/14/1914	L	3-14 (H)
UND leads 1-0	1.0		10/5/1957	T	27-27 (A)	10/30/1915	T	0-0 (H)
Home: 0-0, Away		2.0(4)	10/4/1958	W	28-14 (H)	11/11/1916	L	7-14 (H)
11/18/1934	W	2-0 (A)	10/3/1959	L	14-31 (A)	10/27/1917	L L	6-13 (H)
SAM HOUSTON	CTATE		10/1/1960 10/7/1961	W W	27-7 (A) 21-7 (A)	11/7/1919 10/16/1920	W	7-9 (A) 6-3 (H)
UND leads 2-0	SIAIE		11/10/1962	W	31-0 (H)	11/5/1921	L	14-27 (A)
Home: 1-0, Away	· 1-0		11/9/1963	W	55-0 (A)	10/20/1922	W	16-6 (H)
9/15/2018	. 1-0 W	24-23 (A)	10/24/1964	W	21-14 (H)	11/3/1923	W	12-6 (A)
9/14/2019	W	27-23 (H)	10/23/1965	W	33-7 (A)	10/18/1924	Ĺ	6-7 (H)
2, 1.1, 20.12		27 23 (1.1)	10/8/1966	W	31-17 (H)	10/23/1926	Ĺ	0-6 (H)
SAN DIEGO STAT	ΓE		10/7/1967	W	9-6 (A)	10/20/1928	W	6-0 (H)
UND trails 0-1			9/28/1968	L	16-17 (H)	11/2/1929	W	7-6 (A)
Home: 0-0, Away	: 0-1		9/27/1969	W	35-26 (A)	10/18/1930	W	21-0 (H)
9/15/2012	L	41-49 (A)	9/19/1970	Т	14-14 (H)	10/17/1931	W	34-6 (A)
			11/6/1971	L	21-29 (A)	10/28/1932	W	13-0 (H)
SAN JOSE STATE			9/23/1972	W	33-3 (H)	10/21/1933	L	2-18 (H)
UND trails 0-1			11/3/1973	W	54-21 (A)	10/23/1934	W	6-0 (H)
Home: 0-0, Away			10/26/1974	L	24-37 (H)	10/19/1935	T	6-6 (A)
8/28/2014	L	10-42 (A)	10/25/1975	W	27-17 (A)	10/23/1936	W	33-6 (H)
CIOUN EVITE			10/9/1976	L W	7-14 (H)	9/23/1938	W	37-0 (H)
SIOUX FALLS Series tied 1-1			10/8/1977 10/28/1978	VV L	20-0 (A) 7-24 (A)	10/21/1939 10/18/1940	L W	13-14 (A) 6-0 (H)
Home: 1-1, Away	·· 0-0		10/20/1979	W	23-22 (H)	10/18/1941	W	33-15 (A)
10/17/2009	. U-U	13-28 (H)	10/11/1980	L	24-32 (A)	10/17/1942	W	19-8 (H)
11/5/2011	W	15-13 (H)	10/3/1981	W	27-0 (H)	10/2/1948	W	31-6 (A)
, 5, 20		.5 .5 (,	9/25/1982	L	9-10 (A)	10/22/1949	W	19-0 (H)
SOUTHERN CON	NECTICUT STATE		11/5/1983	L	16-26 (A)	10/21/1950	T	21-21 (A)
UND leads 1-0			11/3/1984	L	14-16 (H)	10/13/1951	L	12-21 (H)
Home: 1-0, Away	: 0-0		9/21/1985	L	3-45 (H)	10/18/1952	L	6-60 (A)
9/11/1993	W	52-0 (H)	9/20/1986	L	12-28 (A)	10/3/1953	T	13-13 (H)
			11/7/1987	W	30-29 (H)	10/23/1954	L	20-34 (A)
SOUTH DAKOTA			11/5/1988	W	24-9 (A)	10/1/1955	L	6-14 (H)
UND leads 63-31			9/23/1989	L	14-17 (A)	10/13/1956	L	13-14 (A)
Home: 38-10-2, A	•		9/22/1990	W	46-12 (H)	10/12/1957	L	21-53 (H)
11/7/1903	W	6-0 (H)	9/28/1991	W	21-6 (A)	10/11/1958	W	30-12 (A)
11/11/1908	L	4-10 (A)	9/26/1992	W	52-3 (H)	10/10/1959	L	0-6 (H)
11/10/1912	L	0-44 (A)	11/6/1993	W	42-7 (H)	10/8/1960	W	27-23 (A)
10/31/1914	L	3-33 (H)	11/5/1994	W	23-20 (A)	10/14/1961	W	14-13 (H)
11/13/1915 10/28/1916	T W	0-0 (H) 20-0 (H)	10/21/1995 10/26/1996	L W	0-35 (A) 29-6 (H)	10/13/1962 10/12/1963	L L	0-26 (A) 6-7 (H)
10/13/1917	L	0-19 (A)	10/31/1997	W	20-19 (A)	10/12/1963	W	35-28 (A)
10/13/1917	W	13-0 (H)	10/31/1998	W	33-14 (H)	10/9/1965	W	14-7 (H)
11/6/1920	T	7-7 (A)	9/18/1999	W	17-10 (A)	10/15/1966	W	43-0 (A)
10/22/1921	W	21-0 (H)	9/16/2000	W	42-14 (H)	10/14/1967	W	9-7 (H)
10/14/1922	W	7-0 (A)	11/10/2001	W	48-7 (A)	10/12/1968	W	21-16 (A)
10/13/1923	Ĺ	6-13 (H)	11/16/2002	W	20-0 (H)	10/11/1969	Ĺ	13-19 (H)
10/11/1924	L	0-6 (A)	11/8/2003	W	37-3 (A)	10/10/1970	W	36-3 (A)
10/17/1925	W	3-0 (H)	11/6/2004	W	41-21 (H)	10/9/1971	W	35-7 (H)
10/16/1926	L	0-12 (A)	11/5/2005	L	30-42 (A)	10/14/1972	W	51-21 (A)
10/15/1927	L	0-6 (H)	11/11/2006	W	33-26 (H)	10/13/1973	W	28-20 (H)



10/12/1974	L	6-55 (A)	STONY BROOK			UTAH STATE		
10/11/1975	W	35-14 (H)	UND leads 2-1			UND trails 0-1		
10/16/1976	L	6-28 (A)	Home: 2-0, Away: 0	-1		Home: 0-0, Awa	y: 0-1	
10/15/1977	T	6-6 (H)		W	31-24 (H)	9/10/2021	L	24-48 (A)
9/30/1978	L	19-30 (H)		W	13-3 (H)			
9/22/1979	W	13-0 (A)	9/1/2016	L	9-13 (A)	VALLEY CITY ST	TATE	
11/1/1980	W	47-13 (H)		_		UND leads 5-0		
10/24/1981	L	16-28 (A)	SUPERIOR COLLEG	E		Home: 5-0, Awa	•	40 = (11)
10/16/1982	W	34-13 (H)	UND leads 1-0	•		10/18/1902	W	10-5 (H)
9/24/1983	L W	27-28 (H)	Home: 1-0, Away: 0		11 ((11)	10/27/1903	W	16-11 (H)
9/22/1984		46-7 (A)	10/19/1904	W	11-6 (H)	10/30/1905	W	87-0 (H) 58-0 (H)
9/28/1985 9/27/1986	L L	23-29 (A) 21-52 (H)	TEXAS A&M KINGS	VILLE		10/23/1909 9/27/1927	W W	19-0 (H)
10/31/1987	L	9-24 (A)	UND trails 1-2	VILLE		9/2//192/	VV	19-0 (П)
10/29/1988	W	35-34 (H)	Home: 1-1, Away: 0	-1		VALPARAISO		
9/16/1989	L	13-23 (H)	9/13/1986	Ė	44-67 (H)	Series tied 1-1		
9/15/1990	W	24-21 (A)	9/8/1990	L	23-26 (A)	Home: 1-0, Awa	v: 0-1	
9/21/1991	W	36-10 (H)		W	40-14 (H)	11/25/1920	L	10-20 (A)
9/19/1992	W	14-3 (A)	0, 20, 2000			8/29/2013	W	69-10 (H)
11/13/1993	Ĺ	0-28 (A)	TEXAS CHRISTIAN			0,25,20.0	••	05 .0 (,
11/12/1994	W	32-6 (H)	UND trails 0-1			WASHINGTON		
9/30/1995	W	14-3 (H)	Home: 0-0, Away: 0	-1		UND trails 0-1		
10/5/1996	L	23-28 (A)	11/11/1933	L	7-19 (A)	Home: 0-0, Awa	y: 0-1	
9/19/1997	W	28-7 (H)				9/8/2018	L	3-45 (A)
9/19/1998	W	20-6 (A)	TOLEDO					
10/23/1999	L	7-21 (A)	UND trails 0-2			WEBER STATE		
10/21/2000	W	42-0 (H)	Home: 0-0, Away: 0	-2		UND trails 1-5		
9/29/2001	W	44-9 (H)	10/14/1939	L	7-26 (A)	Home: 1-2, Awa	y: 0-3	
10/5/2002	W	21-13 (A)	11/12/1949	L	6-56 (A)	11/8/2014	L	24-12 (H)
10/11/2003	W	25-24 (A)				10/17/2015	L	24-25 (A)
11/20/2010	L	0-21 (A)	TEXAS TECH			10/29/2016	W	27-19 (H)
9/7/2013	L	28-35 (H)	UND trails 0-1			10/27/2018	L	30-35 (H)
2/27/2021	W	28-17 (H)	Home: 0-0, Away: 0			11/9/2019	L	27-30 (A)
11/20/2021	L	21-24 (A)	9/5/2009	L	13-38 (A)	11/26/2022	L	31-38 (A)
10/22/2022	L	35-49 (H)	LITER			WEST SUESTED		
			UTEP					
COLITILEACTERNIA	SUUCIANIA					WEST CHESTER	i	
SOUTHEASTERN LO	OUISIANA		UND trails 0-1	1		UND leads 1-0		
UND trails 0-1			UND trails 0-1 Home: 0-0, Away: 0		6 20 (4)	UND leads 1-0 Home: 1-0, Awa	y: 0-0	41 7 (U)
UND trails 0-1 Home: 0-0, Away:	0-1	35-38 (A)	UND trails 0-1	-1 L	6-20 (A)	UND leads 1-0		41-7 (H)
UND trails 0-1		35-38 (A)	UND trails 0-1 Home: 0-0, Away: 0 9/28/1940		6-20 (A)	UND leads 1-0 Home: 1-0, Awa 9/3/2005	y: 0-0 W	41-7 (H)
UND trails 0-1 Home: 0-0, Away: 9/27/2008	0-1 L	35-38 (A)	UND trails 0-1 Home: 0-0, Away: 0 9/28/1940 TRUMAN STATE		6-20 (A)	UND leads 1-0 Home: 1-0, Awa 9/3/2005 WEST SUPERIO	y: 0-0 W	41-7 (H)
UND trails 0-1 Home: 0-0, Away: 9/27/2008 SOUTHERN ILLING	0-1 L	35-38 (A)	UND trails 0-1 Home: 0-0, Away: 0 9/28/1940 TRUMAN STATE UND leads 1-0	L	6-20 (A)	UND leads 1-0 Home: 1-0, Awa 9/3/2005 WEST SUPERIO UND trails 0-1	y: 0-0 W R (WIS.)	41-7 (H)
UND trails 0-1 Home: 0-0, Away: 9/27/2008 SOUTHERN ILLING Series tied 1-3	0-1 L	35-38 (A)	UND trails 0-1 Home: 0-0, Away: 0 9/28/1940 TRUMAN STATE UND leads 1-0 Home: 1-0, Away: 0	L		UND leads 1-0 Home: 1-0, Awa 9/3/2005 WEST SUPERIO UND trails 0-1 Home: 0-1, Awa	y: 0-0 W R (WIS.)	
UND trails 0-1 Home: 0-0, Away: 9/27/2008 SOUTHERN ILLING	0-1 L	35-38 (A) 21-40 (A)	UND trails 0-1 Home: 0-0, Away: 0 9/28/1940 TRUMAN STATE UND leads 1-0 Home: 1-0, Away: 0	- 0	6-20 (A) 18-6 (H)	UND leads 1-0 Home: 1-0, Awa 9/3/2005 WEST SUPERIO UND trails 0-1	y: 0-0 W R (WIS.) y: 0-0	41-7 (H) 0-11 (H)
UND trails 0-1 Home: 0-0, Away: 9/27/2008 SOUTHERN ILLING Series tied 1-3 Home: 1-0, Away:	0-1 L OIS	21-40 (A)	UND trails 0-1 Home: 0-0, Away: 0 9/28/1940 TRUMAN STATE UND leads 1-0 Home: 1-0, Away: 0	- 0		UND leads 1-0 Home: 1-0, Awa 9/3/2005 WEST SUPERIO UND trails 0-1 Home: 0-1, Awa	y: 0-0 W R (WIS.) y: 0-0 L	
UND trails 0-1 Home: 0-0, Away: 9/27/2008 SOUTHERN ILLING Series tied 1-3 Home: 1-0, Away: 11/1/2008	0-1 L OIS 0-3 L		UND trails 0-1 Home: 0-0, Away: 0-9/28/1940 TRUMAN STATE UND leads 1-0 Home: 1-0, Away: 0-11/19/1994	- 0		UND leads 1-0 Home: 1-0, Awa 9/3/2005 WEST SUPERIO UND trails 0-1 Home: 0-1, Awa 10/22/1898	y: 0-0 W R (WIS.) y: 0-0 L	
UND trails 0-1 Home: 0-0, Away: 9/27/2008 SOUTHERN ILLING Series tied 1-3 Home: 1-0, Away: 11/1/2008 2/20/2021	0-1 L OIS 0-3 L W	21-40 (A) 44-21 (H)	UND trails 0-1 Home: 0-0, Away: 0-9/28/1940 TRUMAN STATE UND leads 1-0 Home: 1-0, Away: 0-11/19/1994 UC DAVIS	- 0 W		UND leads 1-0 Home: 1-0, Awa 9/3/2005 WEST SUPERIO UND trails 0-1 Home: 0-1, Awa 10/22/1898	y: 0-0 W R (WIS.) y: 0-0 L	
UND trails 0-1 Home: 0-0, Away: 9/27/2008 SOUTHERN ILLING Series tied 1-3 Home: 1-0, Away: 11/1/2008 2/20/2021 10/16/2021	0-1 L OIS 0-3 L W L	21-40 (A) 44-21 (H) 28-31 (A)	UND trails 0-1 Home: 0-0, Away: 0-9/28/1940 TRUMAN STATE UND leads 1-0 Home: 1-0, Away: 0- 11/19/1994 UC DAVIS UND trails 4-5 Home: 3-1, Away: 1-	- 0 W		UND leads 1-0 Home: 1-0, Awa 9/3/2005 WEST SUPERIO UND trails 0-1 Home: 0-1, Awa 10/22/1898 WESTERN ILLIN UND leads 3-0	y: 0-0 W R (WIS.) y: 0-0 L	0-11 (H) 28-7 (A)
UND trails 0-1 Home: 0-0, Away: 9/27/2008 SOUTHERN ILLING Series tied 1-3 Home: 1-0, Away: 11/1/2008 2/20/2021 10/16/2021 9/24/2022 SOUTHERN OREG	0-1 L OIS 0-3 L W L	21-40 (A) 44-21 (H) 28-31 (A)	UND trails 0-1 Home: 0-0, Away: 0-9/28/1940 TRUMAN STATE UND leads 1-0 Home: 1-0, Away: 0-11/19/1994 UC DAVIS UND trails 4-5 Home: 3-1, Away: 1-12/1/2001 10/25/2008	-0 W	18-6 (H)	UND leads 1-0 Home: 1-0, Awa 9/3/2005 WEST SUPERIO UND trails 0-1 Home: 0-1, Awa 10/22/1898 WESTERN ILLIN UND leads 3-0 Home: 1-0, Awa	y: 0-0 W R (WIS.) y: 0-0 L IOIS y: 2-0 W W	0-11 (H) 28-7 (A) 38-21 (A)
UND trails 0-1 Home: 0-0, Away: 9/27/2008 SOUTHERN ILLING Series tied 1-3 Home: 1-0, Away: 11/1/2008 2/20/2021 10/16/2021 9/24/2022 SOUTHERN OREG UND leads 1-0	0-1 L OIS 0-3 L W L L	21-40 (A) 44-21 (H) 28-31 (A)	UND trails 0-1 Home: 0-0, Away: 0-9/28/1940 TRUMAN STATE UND leads 1-0 Home: 1-0, Away: 0-11/19/1994 UC DAVIS UND trails 4-5 Home: 3-1, Away: 1-12/1/2001 10/25/2008 11/14/2009	-0 W -4 W L	18-6 (H) 14-2 (H) 21-34 (A) 20-28 (A)	UND leads 1-0 Home: 1-0, Awa 9/3/2005 WEST SUPERIO UND trails 0-1 Home: 0-1, Awa 10/22/1898 WESTERN ILLIN UND leads 3-0 Home: 1-0, Awa 11/10/1979	y: 0-0 W R (WIS.) y: 0-0 L IOIS y: 2-0 W	0-11 (H) 28-7 (A)
UND trails 0-1 Home: 0-0, Away: 9/27/2008 SOUTHERN ILLING Series tied 1-3 Home: 1-0, Away: 11/1/2008 2/20/2021 10/16/2021 9/24/2022 SOUTHERN OREG UND leads 1-0 Home: 1-0, Away:	0-1 L OIS 0-3 L W L L	21-40 (A) 44-21 (H) 28-31 (A) 17-34 (A)	UND trails 0-1 Home: 0-0, Away: 0-9/28/1940 TRUMAN STATE UND leads 1-0 Home: 1-0, Away: 0- 11/19/1994 UC DAVIS UND trails 4-5 Home: 3-1, Away: 1- 12/1/2001 10/25/2008 11/14/2009 11/6/2010	-0 W -4 W L L	18-6 (H) 14-2 (H) 21-34 (A) 20-28 (A) 16-35 (H)	UND leads 1-0 Home: 1-0, Awa 9/3/2005 WEST SUPERIO UND trails 0-1 Home: 0-1, Awa 10/22/1898 WESTERN ILLIN UND leads 3-0 Home: 1-0, Awa 11/10/1979 3/13/2021 10/23/2021	y: 0-0 W R (WIS.) y: 0-0 L IOIS y: 2-0 W W W	0-11 (H) 28-7 (A) 38-21 (A)
UND trails 0-1 Home: 0-0, Away: 9/27/2008 SOUTHERN ILLING Series tied 1-3 Home: 1-0, Away: 11/1/2008 2/20/2021 10/16/2021 9/24/2022 SOUTHERN OREG UND leads 1-0	0-1 L OIS 0-3 L W L L	21-40 (A) 44-21 (H) 28-31 (A)	UND trails 0-1 Home: 0-0, Away: 0-9/28/1940 TRUMAN STATE UND leads 1-0 Home: 1-0, Away: 0- 11/19/1994 UC DAVIS UND trails 4-5 Home: 3-1, Away: 1- 12/1/2001 10/25/2008 11/14/2009 11/6/2010 11/12/2011	- 0 W - 4 W L L L	18-6 (H) 14-2 (H) 21-34 (A) 20-28 (A) 16-35 (H) 14-7 (A)	UND leads 1-0 Home: 1-0, Awa 9/3/2005 WEST SUPERIO UND trails 0-1 Home: 0-1, Awa 10/22/1898 WESTERN ILLIN UND leads 3-0 Home: 1-0, Awa 11/10/1979 3/13/2021 10/23/2021	y: 0-0 W R (WIS.) y: 0-0 L IOIS y: 2-0 W W W	0-11 (H) 28-7 (A) 38-21 (A)
UND trails 0-1 Home: 0-0, Away: 9/27/2008 SOUTHERN ILLING Series tied 1-3 Home: 1-0, Away: 11/1/2008 2/20/2021 10/16/2021 9/24/2022 SOUTHERN OREG UND leads 1-0 Home: 1-0, Away: 11/7/2009	0-1 L OIS 0-3 L W L L ON	21-40 (A) 44-21 (H) 28-31 (A) 17-34 (A)	UND trails 0-1 Home: 0-0, Away: 0-9/28/1940 TRUMAN STATE UND leads 1-0 Home: 1-0, Away: 0- 11/19/1994 UC DAVIS UND trails 4-5 Home: 3-1, Away: 1- 12/1/2001 10/25/2008 11/14/2009 11/6/2010 11/12/2011 11/16/2013	-0 W -4 W L L L W	18-6 (H) 14-2 (H) 21-34 (A) 20-28 (A) 16-35 (H) 14-7 (A) 18-34 (A)	UND leads 1-0 Home: 1-0, Awa 9/3/2005 WEST SUPERIO UND trails 0-1 Home: 0-1, Awa 10/22/1898 WESTERN ILLIN UND leads 3-0 Home: 1-0, Awa 11/10/1979 3/13/2021 10/23/2021 WESTERN MAR' UND trails 0-1	y: 0-0 W R (WIS.) y: 0-0 L IOIS y: 2-0 W W W YLAND	0-11 (H) 28-7 (A) 38-21 (A)
UND trails 0-1 Home: 0-0, Away: 9/27/2008 SOUTHERN ILLING Series tied 1-3 Home: 1-0, Away: 11/1/2008 2/20/2021 10/16/2021 9/24/2022 SOUTHERN OREG UND leads 1-0 Home: 1-0, Away: 11/7/2009 SOUTHERN UTAH	0-1 L OIS 0-3 L W L L ON	21-40 (A) 44-21 (H) 28-31 (A) 17-34 (A)	UND trails 0-1 Home: 0-0, Away: 0-9/28/1940 TRUMAN STATE UND leads 1-0 Home: 1-0, Away: 0- 11/19/1994 UC DAVIS UND trails 4-5 Home: 3-1, Away: 1- 12/1/2001 10/25/2008 11/14/2009 11/6/2010 11/12/2011 11/16/2013 9/26/2014	-0 W -4 W L L L W	18-6 (H) 14-2 (H) 21-34 (A) 20-28 (A) 16-35 (H) 14-7 (A) 18-34 (A) 31-24 (H)	UND leads 1-0 Home: 1-0, Awa 9/3/2005 WEST SUPERIO UND trails 0-1 Home: 0-1, Awa 10/22/1898 WESTERN ILLIN UND leads 3-0 Home: 1-0, Awa 11/10/1979 3/13/2021 10/23/2021 WESTERN MAR' UND trails 0-1 Home: 0-0, Awa	y: 0-0 W R (WIS.) y: 0-0 L IOIS y: 2-0 W W W YLAND y: 0-1	0-11 (H) 28-7 (A) 38-21 (A) 34-10 (H)
UND trails 0-1 Home: 0-0, Away: 9/27/2008 SOUTHERN ILLING Series tied 1-3 Home: 1-0, Away: 11/1/2008 2/20/2021 10/16/2021 9/24/2022 SOUTHERN OREG UND leads 1-0 Home: 1-0, Away: 11/7/2009 SOUTHERN UTAH Series tied 5-5	0-1 L OIS 0-3 L W L L ON	21-40 (A) 44-21 (H) 28-31 (A) 17-34 (A)	UND trails 0-1 Home: 0-0, Away: 0 9/28/1940 TRUMAN STATE UND leads 1-0 Home: 1-0, Away: 0 11/19/1994 UC DAVIS UND trails 4-5 Home: 3-1, Away: 1 12/1/2001 10/25/2008 11/14/2009 11/6/2010 11/12/2011 11/16/2013 9/26/2014 9/30/2017	-0 W -4 W L L L W L	18-6 (H) 14-2 (H) 21-34 (A) 20-28 (A) 16-35 (H) 14-7 (A) 18-34 (A) 31-24 (H) 24-48 (A)	UND leads 1-0 Home: 1-0, Awa 9/3/2005 WEST SUPERIO UND trails 0-1 Home: 0-1, Awa 10/22/1898 WESTERN ILLIN UND leads 3-0 Home: 1-0, Awa 11/10/1979 3/13/2021 10/23/2021 WESTERN MAR' UND trails 0-1	y: 0-0 W R (WIS.) y: 0-0 L IOIS y: 2-0 W W W YLAND	0-11 (H) 28-7 (A) 38-21 (A)
UND trails 0-1 Home: 0-0, Away: 9/27/2008 SOUTHERN ILLING Series tied 1-3 Home: 1-0, Away: 11/1/2008 2/20/2021 10/16/2021 9/24/2022 SOUTHERN OREG UND leads 1-0 Home: 1-0, Away: 11/7/2009 SOUTHERN UTAH Series tied 5-5 Home: 3-2, Away:	0-1 L OIS 0-3 L W L L ON 0-0 W	21-40 (A) 44-21 (H) 28-31 (A) 17-34 (A) 30-24 (H)	UND trails 0-1 Home: 0-0, Away: 0 9/28/1940 TRUMAN STATE UND leads 1-0 Home: 1-0, Away: 0 11/19/1994 UC DAVIS UND trails 4-5 Home: 3-1, Away: 1 12/1/2001 10/25/2008 11/14/2009 11/6/2010 11/12/2011 11/16/2013 9/26/2014 9/30/2017	-0 W -4 W L L L W	18-6 (H) 14-2 (H) 21-34 (A) 20-28 (A) 16-35 (H) 14-7 (A) 18-34 (A) 31-24 (H)	UND leads 1-0 Home: 1-0, Awa 9/3/2005 WEST SUPERIO UND trails 0-1 Home: 0-1, Awa 10/22/1898 WESTERN ILLIN UND leads 3-0 Home: 1-0, Awa 11/10/1979 3/13/2021 10/23/2021 WESTERN MAR' UND trails 0-1 Home: 0-0, Awa 11/23/1935	y: 0-0 W R (WIS.) y: 0-0 L IOIS y: 2-0 W W YLAND y: 0-1 L	0-11 (H) 28-7 (A) 38-21 (A) 34-10 (H)
UND trails 0-1 Home: 0-0, Away: 9/27/2008 SOUTHERN ILLING Series tied 1-3 Home: 1-0, Away: 11/1/2008 2/20/2021 10/16/2021 9/24/2022 SOUTHERN OREG UND leads 1-0 Home: 1-0, Away: 11/7/2009 SOUTHERN UTAH Series tied 5-5 Home: 3-2, Away: 9/8/2007	0-1 L OIS 0-3 L W L L ON 0-0 W	21-40 (A) 44-21 (H) 28-31 (A) 17-34 (A) 30-24 (H)	UND trails 0-1 Home: 0-0, Away: 0-9/28/1940 TRUMAN STATE UND leads 1-0 Home: 1-0, Away: 0-11/19/1994 UC DAVIS UND trails 4-5 Home: 3-1, Away: 1-12/1/2001 10/25/2008 11/14/2009 11/6/2010 11/12/2011 11/16/2013 9/26/2014 9/30/2017 10/5/2019	-0 W -4 W L L L W L	18-6 (H) 14-2 (H) 21-34 (A) 20-28 (A) 16-35 (H) 14-7 (A) 18-34 (A) 31-24 (H) 24-48 (A)	UND leads 1-0 Home: 1-0, Awa 9/3/2005 WEST SUPERIO UND trails 0-1 Home: 0-1, Awa 10/22/1898 WESTERN ILLIN UND leads 3-0 Home: 1-0, Awa 11/10/1979 3/13/2021 10/23/2021 WESTERN MAR' UND trails 0-1 Home: 0-0, Awa 11/23/1935	y: 0-0 W R (WIS.) y: 0-0 L IOIS y: 2-0 W W YLAND y: 0-1 L	0-11 (H) 28-7 (A) 38-21 (A) 34-10 (H)
UND trails 0-1 Home: 0-0, Away: 9/27/2008 SOUTHERN ILLING Series tied 1-3 Home: 1-0, Away: 11/1/2008 2/20/2021 10/16/2021 9/24/2022 SOUTHERN OREG UND leads 1-0 Home: 1-0, Away: 11/7/2009 SOUTHERN UTAH Series tied 5-5 Home: 3-2, Away: 9/8/2007 11/8/2008	0-1 L DIS 0-3 L W L L ON 0-0 W	21-40 (A) 44-21 (H) 28-31 (A) 17-34 (A) 30-24 (H) 37-10 (A) 14-15 (H)	UND trails 0-1 Home: 0-0, Away: 0 9/28/1940 TRUMAN STATE UND leads 1-0 Home: 1-0, Away: 0 11/19/1994 UC DAVIS UND trails 4-5 Home: 3-1, Away: 1 12/1/2001 10/25/2008 11/14/2009 11/6/2010 11/12/2011 11/16/2013 9/26/2014 9/30/2017 10/5/2019 UND ALUMNI	-0 W -4 W L L L W L	18-6 (H) 14-2 (H) 21-34 (A) 20-28 (A) 16-35 (H) 14-7 (A) 18-34 (A) 31-24 (H) 24-48 (A)	UND leads 1-0 Home: 1-0, Awa 9/3/2005 WEST SUPERIO UND trails 0-1 Home: 0-1, Awa 10/22/1898 WESTERN ILLIN UND leads 3-0 Home: 1-0, Awa 11/10/1979 3/13/2021 10/23/2021 WESTERN MAR UND trails 0-1 Home: 0-0, Awa 11/23/1935 WESTERN WASI UND leads 4-0	y: 0-0 W R (WIS.) y: 0-0 L IOIS y: 2-0 W W W YLAND y: 0-1 L HINGTON	0-11 (H) 28-7 (A) 38-21 (A) 34-10 (H)
UND trails 0-1 Home: 0-0, Away: 9/27/2008 SOUTHERN ILLING Series tied 1-3 Home: 1-0, Away: 11/1/2008 2/20/2021 10/16/2021 9/24/2022 SOUTHERN OREG UND leads 1-0 Home: 1-0, Away: 11/7/2009 SOUTHERN UTAH Series tied 5-5 Home: 3-2, Away: 9/8/2007 11/8/2008 10/24/2009	0-1 L DIS 0-3 L W L L ON 0-0 W	21-40 (A) 44-21 (H) 28-31 (A) 17-34 (A) 30-24 (H) 37-10 (A) 14-15 (H) 10-35 (A)	UND trails 0-1 Home: 0-0, Away: 0 9/28/1940 TRUMAN STATE UND leads 1-0 Home: 1-0, Away: 0 11/19/1994 UC DAVIS UND trails 4-5 Home: 3-1, Away: 1 12/1/2001 10/25/2008 11/14/2009 11/6/2010 11/12/2011 11/16/2013 9/26/2014 9/30/2017 10/5/2019 UND ALUMNI UND leads 4-1	-0 W -4 W L L L W L W	18-6 (H) 14-2 (H) 21-34 (A) 20-28 (A) 16-35 (H) 14-7 (A) 18-34 (A) 31-24 (H) 24-48 (A)	UND leads 1-0 Home: 1-0, Awa 9/3/2005 WEST SUPERIO UND trails 0-1 Home: 0-1, Awa 10/22/1898 WESTERN ILLIN UND leads 3-0 Home: 1-0, Awa 11/10/1979 3/13/2021 10/23/2021 WESTERN MAR UND trails 0-1 Home: 0-0, Awa 11/23/1935 WESTERN WASI UND leads 4-0 Home: 3-0, Awa	y: 0-0 W R (WIS.) y: 0-0 L HOIS y: 2-0 W W YLAND y: 0-1 L HINGTON y: 1-0	0-11 (H) 28-7 (A) 38-21 (A) 34-10 (H)
UND trails 0-1 Home: 0-0, Away: 9/27/2008 SOUTHERN ILLING Series tied 1-3 Home: 1-0, Away: 11/1/2008 2/20/2021 10/16/2021 9/24/2022 SOUTHERN OREG UND leads 1-0 Home: 1-0, Away: 11/7/2009 SOUTHERN UTAH Series tied 5-5 Home: 3-2, Away: 9/8/2007 11/8/2008 10/24/2009 10/9/2010	0-1 L DIS 0-3 L W L L ON 0-0 W	21-40 (A) 44-21 (H) 28-31 (A) 17-34 (A) 30-24 (H) 37-10 (A) 14-15 (H) 10-35 (A) 21-31 (H)	UND trails 0-1 Home: 0-0, Away: 0-9/28/1940 TRUMAN STATE UND leads 1-0 Home: 1-0, Away: 0-11/19/1994 UC DAVIS UND trails 4-5 Home: 3-1, Away: 1-12/1/2001 10/25/2008 11/14/2009 11/6/2010 11/12/2011 11/16/2013 9/26/2014 9/30/2017 10/5/2019 UND ALUMNI UND leads 4-1 Home: 0-0, Away: 0-19/28/1940	L -0 W -4 W L L W L W L W W L W W L W W L W W L W W L W W L W W M M M M	18-6 (H) 14-2 (H) 21-34 (A) 20-28 (A) 16-35 (H) 14-7 (A) 18-34 (A) 31-24 (H) 24-48 (A) 38-36 (H)	UND leads 1-0 Home: 1-0, Awa 9/3/2005 WEST SUPERIO UND trails 0-1 Home: 0-1, Awa 10/22/1898 WESTERN ILLIN UND leads 3-0 Home: 1-0, Awa 11/10/1979 3/13/2021 10/23/2021 WESTERN MAR' UND trails 0-1 Home: 0-0, Awa 11/23/1935 WESTERN WASI UND leads 4-0 Home: 3-0, Awa 9/17/2005	y: 0-0 W R (WIS.) y: 0-0 L IOIS y: 2-0 W W YLAND y: 0-1 L HINGTON y: 1-0 W	0-11 (H) 28-7 (A) 38-21 (A) 34-10 (H) 7-13 (A)
UND trails 0-1 Home: 0-0, Away: 9/27/2008 SOUTHERN ILLING Series tied 1-3 Home: 1-0, Away: 11/1/2008 2/20/2021 10/16/2021 9/24/2022 SOUTHERN OREG UND leads 1-0 Home: 1-0, Away: 11/7/2009 SOUTHERN UTAH Series tied 5-5 Home: 3-2, Away: 9/8/2007 11/8/2008 10/24/2009 10/9/2010 10/1/2011	0-1 L DIS 0-3 L W L L ON 0-0 W	21-40 (A) 44-21 (H) 28-31 (A) 17-34 (A) 30-24 (H) 37-10 (A) 14-15 (H) 10-35 (A) 21-31 (H) 26-20 (A)	UND trails 0-1 Home: 0-0, Away: 0-9/28/1940 TRUMAN STATE UND leads 1-0 Home: 1-0, Away: 0-11/19/1994 UC DAVIS UND trails 4-5 Home: 3-1, Away: 1-12/1/2001 10/25/2008 11/14/2009 11/6/2010 11/12/2011 11/16/2013 9/26/2014 9/30/2017 10/5/2019 UND ALUMNI UND leads 4-1 Home: 0-0, Away: 0-10/12/1907	-0 W -4 W L L L W L W	18-6 (H) 14-2 (H) 21-34 (A) 20-28 (A) 16-35 (H) 14-7 (A) 18-34 (A) 31-24 (H) 24-48 (A) 38-36 (H)	UND leads 1-0 Home: 1-0, Awa 9/3/2005 WEST SUPERIO UND trails 0-1 Home: 0-1, Awa 10/22/1898 WESTERN ILLIN UND leads 3-0 Home: 1-0, Awa 11/10/1979 3/13/2021 10/23/2021 WESTERN MAR' UND trails 0-1 Home: 0-0, Awa 11/23/1935 WESTERN WASI UND leads 4-0 Home: 3-0, Awa 9/17/2005 9/23/2006	y: 0-0 W R (WIS.) y: 0-0 L HOIS y: 2-0 W W YLAND y: 0-1 L HINGTON y: 1-0	0-11 (H) 28-7 (A) 38-21 (A) 34-10 (H) 7-13 (A)
UND trails 0-1 Home: 0-0, Away: 9/27/2008 SOUTHERN ILLING Series tied 1-3 Home: 1-0, Away: 11/1/2008 2/20/2021 10/16/2021 9/24/2022 SOUTHERN OREG UND leads 1-0 Home: 1-0, Away: 11/7/2009 SOUTHERN UTAH Series tied 5-5 Home: 3-2, Away: 9/8/2007 11/8/2008 10/24/2009 10/9/2010	0-1 L OIS 0-3 L W L L ON 0-0 W	21-40 (A) 44-21 (H) 28-31 (A) 17-34 (A) 30-24 (H) 37-10 (A) 14-15 (H) 10-35 (A) 21-31 (H)	UND trails 0-1 Home: 0-0, Away: 0-9/28/1940 TRUMAN STATE UND leads 1-0 Home: 1-0, Away: 0-11/19/1994 UC DAVIS UND trails 4-5 Home: 3-1, Away: 1-12/1/2001 10/25/2008 11/14/2009 11/6/2010 11/12/2011 11/16/2013 9/26/2014 9/30/2017 10/5/2019 UND ALUMNI UND leads 4-1 Home: 0-0, Away: 0-10/12/1907 10/25/1908	L -0 W -4 W L L W L W L W L W L W L W L W L W L	18-6 (H) 14-2 (H) 21-34 (A) 20-28 (A) 16-35 (H) 14-7 (A) 18-34 (A) 31-24 (H) 24-48 (A) 38-36 (H)	UND leads 1-0 Home: 1-0, Awa 9/3/2005 WEST SUPERIO UND trails 0-1 Home: 0-1, Awa 10/22/1898 WESTERN ILLIN UND leads 3-0 Home: 1-0, Awa 11/10/1979 3/13/2021 10/23/2021 WESTERN MAR' UND trails 0-1 Home: 0-0, Awa 11/23/1935 WESTERN WASI UND leads 4-0 Home: 3-0, Awa 9/17/2005	y: 0-0 W R (WIS.) y: 0-0 L HOIS y: 2-0 W W YLAND y: 0-1 L HINGTON y: 1-0 W W	0-11 (H) 28-7 (A) 38-21 (A) 34-10 (H) 7-13 (A)
UND trails 0-1 Home: 0-0, Away: 9/27/2008 SOUTHERN ILLING Series tied 1-3 Home: 1-0, Away: 11/1/2008 2/20/2021 10/16/2021 9/24/2022 SOUTHERN OREG UND leads 1-0 Home: 1-0, Away: 11/7/2009 SOUTHERN UTAH Series tied 5-5 Home: 3-2, Away: 9/8/2007 11/8/2008 10/24/2009 10/9/2010 10/1/2011 11/3/2012	0-1 L DIS 0-3 L W L L ON 0-0 W 2-3 W L L L W W W	21-40 (A) 44-21 (H) 28-31 (A) 17-34 (A) 30-24 (H) 37-10 (A) 14-15 (H) 10-35 (A) 21-31 (H) 26-20 (A) 33-29 (H)	UND trails 0-1 Home: 0-0, Away: 0-9/28/1940 TRUMAN STATE UND leads 1-0 Home: 1-0, Away: 0-11/19/1994 UC DAVIS UND trails 4-5 Home: 3-1, Away: 1-12/1/2001 10/25/2008 11/14/2009 11/6/2010 11/12/2011 11/16/2013 9/26/2014 9/30/2017 10/5/2019 UND ALUMNI UND leads 4-1 Home: 0-0, Away: 0-10/12/1907 10/25/1908 10/9/1909	L -0 W -4 W L L W L W L W V -0, Neutral: 4-1 L W	18-6 (H) 14-2 (H) 21-34 (A) 20-28 (A) 16-35 (H) 14-7 (A) 18-34 (A) 31-24 (H) 24-48 (A) 38-36 (H)	UND leads 1-0 Home: 1-0, Awa 9/3/2005 WEST SUPERIO UND trails 0-1 Home: 0-1, Awa 10/22/1898 WESTERN ILLIN UND leads 3-0 Home: 1-0, Awa 11/10/1979 3/13/2021 10/23/2021 WESTERN MAR' UND trails 0-1 Home: 0-0, Awa 11/23/1935 WESTERN WASI UND leads 4-0 Home: 3-0, Awa 9/17/2005 9/23/2006 9/22/2007	y: 0-0 W R (WIS.) y: 0-0 L IOIS y: 2-0 W W YLAND y: 0-1 L HINGTON y: 1-0 W W W	0-11 (H) 28-7 (A) 38-21 (A) 34-10 (H) 7-13 (A) 47-7 (H) 26-20 (H) 63-42 (A)
UND trails 0-1 Home: 0-0, Away: 9/27/2008 SOUTHERN ILLING Series tied 1-3 Home: 1-0, Away: 11/1/2008 2/20/2021 10/16/2021 9/24/2022 SOUTHERN OREG UND leads 1-0 Home: 1-0, Away: 11/7/2009 SOUTHERN UTAH Series tied 5-5 Home: 3-2, Away: 9/8/2007 11/8/2008 10/24/2009 10/9/2010 10/1/2011 11/3/2012 10/25/2014	0-1 L DIS 0-3 L W L L L ON 0-0 W	21-40 (A) 44-21 (H) 28-31 (A) 17-34 (A) 30-24 (H) 37-10 (A) 14-15 (H) 10-35 (A) 21-31 (H) 26-20 (A) 33-29 (H) 17-35 (A)	UND trails 0-1 Home: 0-0, Away: 0-9/28/1940 TRUMAN STATE UND leads 1-0 Home: 1-0, Away: 0-11/19/1994 UC DAVIS UND trails 4-5 Home: 3-1, Away: 1-12/1/2001 10/25/2008 11/14/2009 11/6/2010 11/12/2011 11/16/2013 9/26/2014 9/30/2017 10/5/2019 UND ALUMNI UND leads 4-1 Home: 0-0, Away: 0-10/12/1907 10/25/1908 10/9/1909 10/8/1910	L -0 W -4 W L L W W L W W -0, Neutral: 4-1 L W W	18-6 (H) 14-2 (H) 21-34 (A) 20-28 (A) 16-35 (H) 14-7 (A) 18-34 (A) 31-24 (H) 24-48 (A) 38-36 (H) 6-8 (N) 5-0 (N) 6-0 (N)	UND leads 1-0 Home: 1-0, Awa 9/3/2005 WEST SUPERIO UND trails 0-1 Home: 0-1, Awa 10/22/1898 WESTERN ILLIN UND leads 3-0 Home: 1-0, Awa 11/10/1979 3/13/2021 10/23/2021 WESTERN MAR' UND trails 0-1 Home: 0-0, Awa 11/23/1935 WESTERN WASI UND leads 4-0 Home: 3-0, Awa 9/17/2005 9/23/2006 9/22/2007	y: 0-0 W R (WIS.) y: 0-0 L IOIS y: 2-0 W W YLAND y: 0-1 L HINGTON y: 1-0 W W W W	0-11 (H) 28-7 (A) 38-21 (A) 34-10 (H) 7-13 (A) 47-7 (H) 26-20 (H) 63-42 (A)
UND trails 0-1 Home: 0-0, Away: 9/27/2008 SOUTHERN ILLING Series tied 1-3 Home: 1-0, Away: 11/1/2008 2/20/2021 10/16/2021 9/24/2022 SOUTHERN OREG UND leads 1-0 Home: 1-0, Away: 11/7/2009 SOUTHERN UTAH Series tied 5-5 Home: 3-2, Away: 9/8/2007 11/8/2008 10/24/2009 10/9/2010 10/1/2011 11/3/2012 10/25/2014 10/15/2016	0-1 L DIS 0-3 L W L L L ON 0-0 W	21-40 (A) 44-21 (H) 28-31 (A) 17-34 (A) 30-24 (H) 37-10 (A) 14-15 (H) 10-35 (A) 21-31 (H) 26-20 (A) 33-29 (H) 17-35 (A) 45-23 (H)	UND trails 0-1 Home: 0-0, Away: 0-9/28/1940 TRUMAN STATE UND leads 1-0 Home: 1-0, Away: 0-11/19/1994 UC DAVIS UND trails 4-5 Home: 3-1, Away: 1-12/1/2001 10/25/2008 11/14/2009 11/6/2010 11/12/2011 11/16/2013 9/26/2014 9/30/2017 10/5/2019 UND ALUMNI UND leads 4-1 Home: 0-0, Away: 0-10/12/1907 10/25/1908 10/9/1909 10/8/1910	L -0 W -4 W L L W L W L W L W W W W W W W W	18-6 (H) 14-2 (H) 21-34 (A) 20-28 (A) 16-35 (H) 14-7 (A) 18-34 (A) 31-24 (H) 24-48 (A) 38-36 (H) 6-8 (N) 5-0 (N) 6-0 (N) 17-0 (N)	UND leads 1-0 Home: 1-0, Awa 9/3/2005 WEST SUPERIO UND trails 0-1 Home: 0-1, Awa 10/22/1898 WESTERN ILLIN UND leads 3-0 Home: 1-0, Awa 11/10/1979 3/13/2021 10/23/2021 WESTERN MAR' UND trails 0-1 Home: 0-0, Awa 11/23/1935 WESTERN WASI UND leads 4-0 Home: 3-0, Awa 9/17/2005 9/23/2006 9/22/2007 10/18/2008	y: 0-0 W R (WIS.) y: 0-0 L IOIS y: 2-0 W W YLAND y: 0-1 L HINGTON y: 1-0 W W W W	0-11 (H) 28-7 (A) 38-21 (A) 34-10 (H) 7-13 (A) 47-7 (H) 26-20 (H) 63-42 (A)
UND trails 0-1 Home: 0-0, Away: 9/27/2008 SOUTHERN ILLING Series tied 1-3 Home: 1-0, Away: 11/1/2008 2/20/2021 10/16/2021 9/24/2022 SOUTHERN OREG UND leads 1-0 Home: 1-0, Away: 11/7/2009 SOUTHERN UTAH Series tied 5-5 Home: 3-2, Away: 9/8/2007 11/8/2008 10/24/2009 10/9/2010 10/1/2011 11/3/2012 10/25/2014 10/15/2016 11/4/2017	0-1 L DIS 0-3 L W L L CON 0-0 W 2-3 W L L L W W W L W W L	21-40 (A) 44-21 (H) 28-31 (A) 17-34 (A) 30-24 (H) 37-10 (A) 14-15 (H) 10-35 (A) 21-31 (H) 26-20 (A) 33-29 (H) 17-35 (A) 45-23 (H) 21-47 (A)	UND trails 0-1 Home: 0-0, Away: 0-9/28/1940 TRUMAN STATE UND leads 1-0 Home: 1-0, Away: 0-11/19/1994 UC DAVIS UND trails 4-5 Home: 3-1, Away: 1-12/1/2001 10/25/2008 11/14/2009 11/6/2010 11/12/2011 11/16/2013 9/26/2014 9/30/2017 10/5/2019 UND ALUMNI UND leads 4-1 Home: 0-0, Away: 0-10/12/1907 10/25/1908 10/9/1909 10/8/1910	L -0 W -4 W L L W L W L W L W W W W W W W W	18-6 (H) 14-2 (H) 21-34 (A) 20-28 (A) 16-35 (H) 14-7 (A) 18-34 (A) 31-24 (H) 24-48 (A) 38-36 (H) 6-8 (N) 5-0 (N) 6-0 (N) 17-0 (N)	UND leads 1-0 Home: 1-0, Awa 9/3/2005 WEST SUPERIO UND trails 0-1 Home: 0-1, Awa 10/22/1898 WESTERN ILLIN UND leads 3-0 Home: 1-0, Awa 11/10/1979 3/13/2021 10/23/2021 WESTERN MAR' UND trails 0-1 Home: 0-0, Awa 11/23/1935 WESTERN WASI UND leads 4-0 Home: 3-0, Awa 9/17/2005 9/23/2006 9/22/2007 10/18/2008	y: 0-0 W R (WIS.) y: 0-0 L IOIS y: 2-0 W W W YLAND y: 0-1 L HINGTON y: 1-0 W W W W W EBOMBERS	0-11 (H) 28-7 (A) 38-21 (A) 34-10 (H) 7-13 (A) 47-7 (H) 26-20 (H) 63-42 (A)
UND trails 0-1 Home: 0-0, Away: 9/27/2008 SOUTHERN ILLING Series tied 1-3 Home: 1-0, Away: 11/1/2008 2/20/2021 10/16/2021 9/24/2022 SOUTHERN OREG UND leads 1-0 Home: 1-0, Away: 11/7/2009 SOUTHERN UTAH Series tied 5-5 Home: 3-2, Away: 9/8/2007 11/8/2008 10/24/2009 10/9/2010 10/1/2011 11/3/2012 10/25/2014 10/15/2016 11/4/2017	0-1 L DIS 0-3 L W L L ON 0-0 W 2-3 W L L L W W L W W L W L W W L	21-40 (A) 44-21 (H) 28-31 (A) 17-34 (A) 30-24 (H) 37-10 (A) 14-15 (H) 10-35 (A) 21-31 (H) 26-20 (A) 33-29 (H) 17-35 (A) 45-23 (H) 21-47 (A)	UND trails 0-1 Home: 0-0, Away: 0-9/28/1940 TRUMAN STATE UND leads 1-0 Home: 1-0, Away: 0-11/19/1994 UC DAVIS UND trails 4-5 Home: 3-1, Away: 1-12/1/2001 10/25/2008 11/14/2009 11/6/2010 11/12/2011 11/16/2013 9/26/2014 9/30/2017 10/5/2019 UND ALUMNI UND leads 4-1 Home: 0-0, Away: 0-10/12/1907 10/25/1908 10/9/1909 10/8/1910 10/7/1911 UTAH UND trails 0-1	L -0 W -4 W L L W L W L W W W W W W W	18-6 (H) 14-2 (H) 21-34 (A) 20-28 (A) 16-35 (H) 14-7 (A) 18-34 (A) 31-24 (H) 24-48 (A) 38-36 (H) 6-8 (N) 5-0 (N) 6-0 (N) 17-0 (N)	UND leads 1-0 Home: 1-0, Awa 9/3/2005 WEST SUPERIO UND trails 0-1 Home: 0-1, Awa 10/22/1898 WESTERN ILLIN UND leads 3-0 Home: 1-0, Awa 11/10/1979 3/13/2021 10/23/2021 WESTERN MAR' UND trails 0-1 Home: 0-0, Awa 11/23/1935 WESTERN WASI UND leads 4-0 Home: 3-0, Awa 9/17/2005 9/23/2006 9/22/2007 10/18/2008 WINNIPEG BLUI UND trails 1-2	y: 0-0 W R (WIS.) y: 0-0 L IOIS y: 2-0 W W W YLAND y: 0-1 L HINGTON y: 1-0 W W W W W EBOMBERS	0-11 (H) 28-7 (A) 38-21 (A) 34-10 (H) 7-13 (A) 47-7 (H) 26-20 (H) 63-42 (A) 42-32 (H)
UND trails 0-1 Home: 0-0, Away: 9/27/2008 SOUTHERN ILLING Series tied 1-3 Home: 1-0, Away: 11/1/2008 2/20/2021 10/16/2021 9/24/2022 SOUTHERN OREG UND leads 1-0 Home: 1-0, Away: 11/7/2009 SOUTHERN UTAH Series tied 5-5 Home: 3-2, Away: 9/8/2007 11/8/2008 10/24/2009 10/9/2010 10/1/2011 11/3/2012 10/25/2014 10/15/2016 11/4/2017 11/23/2019 STEPHEN F. AUST UND trails 0-1	0-1 L OIS 0-3 L W L L ON 0-0 W 2-3 W L L W W R W W L W W R W R	21-40 (A) 44-21 (H) 28-31 (A) 17-34 (A) 30-24 (H) 37-10 (A) 14-15 (H) 10-35 (A) 21-31 (H) 26-20 (A) 33-29 (H) 17-35 (A) 45-23 (H) 21-47 (A)	UND trails 0-1 Home: 0-0, Away: 0-9/28/1940 TRUMAN STATE UND leads 1-0 Home: 1-0, Away: 0-11/19/1994 UC DAVIS UND trails 4-5 Home: 3-1, Away: 1-12/1/2001 10/25/2008 11/14/2009 11/6/2010 11/12/2011 11/16/2013 9/26/2014 9/30/2017 10/5/2019 UND ALUMNI UND leads 4-1 Home: 0-0, Away: 0-10/12/1907 10/25/1908 10/9/1909 10/8/1910 10/7/1911 UTAH UND trails 0-1 Home: 0-0, Away: 0-1	L -0 W -4 W L L W L W -0, Neutral: 4-1 L W W W W W	18-6 (H) 14-2 (H) 21-34 (A) 20-28 (A) 16-35 (H) 14-7 (A) 18-34 (A) 31-24 (H) 24-48 (A) 38-36 (H) 6-8 (N) 5-0 (N) 6-0 (N) 17-0 (N) 8-0 (N)	UND leads 1-0 Home: 1-0, Awa 9/3/2005 WEST SUPERIO UND trails 0-1 Home: 0-1, Awa 10/22/1898 WESTERN ILLIN UND leads 3-0 Home: 1-0, Awa 11/10/1979 3/13/2021 10/23/2021 WESTERN MAR' UND trails 0-1 Home: 0-0, Awa 11/23/1935 WESTERN WASI UND leads 4-0 Home: 3-0, Awa 9/17/2005 9/23/2006 9/22/2007 10/18/2008 WINNIPEG BLUI UND trails 1-2 Home: 0-1, Awa	y: 0-0 W R (WIS.) y: 0-0 L IOIS y: 2-0 W W W YLAND y: 0-1 L HINGTON y: 1-0 W W W W E BOMBERS y: 1-1 L W	0-11 (H) 28-7 (A) 38-21 (A) 34-10 (H) 7-13 (A) 47-7 (H) 26-20 (H) 63-42 (A) 42-32 (H) 8-10 (A) 21-7 (A)
UND trails 0-1 Home: 0-0, Away: 9/27/2008 SOUTHERN ILLING Series tied 1-3 Home: 1-0, Away: 11/1/2008 2/20/2021 10/16/2021 9/24/2022 SOUTHERN OREG UND leads 1-0 Home: 1-0, Away: 11/7/2009 SOUTHERN UTAH Series tied 5-5 Home: 3-2, Away: 9/8/2007 11/8/2008 10/24/2009 10/9/2010 10/1/2011 11/3/2012 10/25/2014 10/15/2016 11/4/2017 11/23/2019 STEPHEN F. AUST	0-1 L OIS 0-3 L W L L ON 0-0 W 2-3 W L L W W R W W L W W R W R	21-40 (A) 44-21 (H) 28-31 (A) 17-34 (A) 30-24 (H) 37-10 (A) 14-15 (H) 10-35 (A) 21-31 (H) 26-20 (A) 33-29 (H) 17-35 (A) 45-23 (H) 21-47 (A)	UND trails 0-1 Home: 0-0, Away: 0-9/28/1940 TRUMAN STATE UND leads 1-0 Home: 1-0, Away: 0-11/19/1994 UC DAVIS UND trails 4-5 Home: 3-1, Away: 1-12/1/2001 10/25/2008 11/14/2009 11/6/2010 11/12/2011 11/16/2013 9/26/2014 9/30/2017 10/5/2019 UND ALUMNI UND leads 4-1 Home: 0-0, Away: 0-10/12/1907 10/25/1908 10/9/1909 10/8/1910 10/7/1911 UTAH UND trails 0-1	L -0 W -4 W L L W L W L W W W W W W W	18-6 (H) 14-2 (H) 21-34 (A) 20-28 (A) 16-35 (H) 14-7 (A) 18-34 (A) 31-24 (H) 24-48 (A) 38-36 (H) 6-8 (N) 5-0 (N) 6-0 (N) 17-0 (N)	UND leads 1-0 Home: 1-0, Awa 9/3/2005 WEST SUPERIO UND trails 0-1 Home: 0-1, Awa 10/22/1898 WESTERN ILLIN UND leads 3-0 Home: 1-0, Awa 11/10/1979 3/13/2021 10/23/2021 WESTERN MAR' UND trails 0-1 Home: 0-0, Awa 11/23/1935 WESTERN WASI UND leads 4-0 Home: 3-0, Awa 9/17/2005 9/23/2006 9/22/2007 10/18/2008 WINNIPEG BLUI UND trails 1-2 Home: 0-1, Awa 10/23/1937	y: 0-0 W R (WIS.) y: 0-0 L IOIS y: 2-0 W W W YLAND y: 0-1 L HINGTON y: 1-0 W W W W E BOMBERS y: 1-1 L	0-11 (H) 28-7 (A) 38-21 (A) 34-10 (H) 7-13 (A) 47-7 (H) 26-20 (H) 63-42 (A) 42-32 (H)

2023 MEDIA GUIDE

WINNIPEG RUGBY UND leads 2-0 Home: 2-0, Away: 0-0

9/23/1933 W 20-12 (H) 9/21/1934 W 13-3 (H)

WINNIPEG SHAMROCKS UND leads 1-0

Home: 1-0, Away: 0-0

11/2/1903 W 56-0 (H)

WINONA STATE UND leads 6-0

Home: 5-0, Away: 1-0 11/17/2001 W 42-28 (H) 11/29/2003 W 36-29 (H) 9/10/2005 W 51-6 (A) 9/16/2006 W 49-2 (H) W 42-0 (H) 11/18/2006 44-2 (H) 11/17/2007 W

WISCONSIN UND trails 0-3

 Home: 0-0, Away: 0-3

 10/20/1906
 L
 0-10 (A)

 9/27/1924
 L
 0-25 (A)

 9/18/1976
 L
 9-45 (A)

WISCONSIN LACROSSE UND leads 1-0

Home: 1-0, Away: 0-0 9/13/2008 W 45-7 (H)

WISCONSIN SUPERIOR UND leads 4-1

Home: 1-1, Away: 3-0 9/28/1929 W 9/26/1930 W 11/4/1955 W

 11/4/1955
 W
 26-13 (A)

 9/15/1956
 L
 19-20 (H)

 9/8/1984
 W
 62-0 (H)

26-6 (A)

39-0 (A)

WYOMING UND leads 1-0 Home: 0-0, Away: 1-0

9/05/2015 W 24-13 (A)

YOUNGSTOWN STATE UND leads 4-0 Home: 2-0, Away: 2-0

 11/4/1961
 W
 20-13 (A)

 9/15/1962
 W
 20-7 (H)

 11/6/2021
 W
 24-21 (H)

 10/8/2022
 W
 35-30 (A)

ODDONENT	14/	,	Т	DCT	EIDOT	LACT	OBBONENT	14/	-	т	DCT	EIDOT	LACT
OPPONENT Abilene Christian	<u>W</u> 1	<u>L</u> 0	0	PCT. 1.000	FIRST 2022	<u>LAST</u> 2022	<u>OPPONENT</u> Nebraska	<u>W</u>	<u>L</u> 2	<u>T</u>	PCT. .000	<u>FIRST</u> 1961	<u>LAST</u> 2022
Arizona State	Ó	1	Ö	.000	1940	1940	Nebraska Wesleyan	1	0	Ö	1.000	1924	1924
Arkansas State	Õ	1	0	.000	1970	1970	Nebraska-Omaha	19	17	0	.528	1934	2007
Army	0	1	0	.000	1930	1930	Nevada-Las Vegas	1	1	1	.500	1971	1977
Augustana (S.D.)	45	16	1	.734	1942	2007	Nevada-Reno	1	0	0	1.000	1981	1981
Beloit College	0	2	0	.000	1951	1952	Newberry	1	0	0	1.000	2003	2003
Bemidji State Black Hills State	11 1	1 0	0	.917 1.000	1942 2011	1995 2011	New Haven Nicholls State	1 0	0 1	0	1.000 .000	2001 2019	2001 2019
Boise State	- 1	U	-	RST MEET		2011	North Alabama	1	1	0	.500	1994	2019
Bowling Green	0	1	0	.000	2016	2016	North Dakota State	62	49	3	.544	1894	2022
Bradley	ő	4	Õ	.000	1940	1947	North Texas State	0	1	Õ	.000	1952	1952
Cal Poly	5	3	0	.625	1972	2019	Northern Arizona	3	5	0	.375	1967	2022
Carleton College	3	8	2	.308	1897	1928	Northern Colorado	19	12	0	.613	1980	2019
Central Arkansas	1	0	0	1.000	2009	2009	Northern Illinois	1	1	0	.500	1965	2010
Central Washington	6	1	0	.857	2000	2007	Northern Iowa	14	25	0	.359	1936	2022
Creighton	2	3	0	.400	1917	1929	Northern Michigan	2	4	0	.333	1967	1999
Crookston H.S.	1 3	0 1	0 1	1.000	1906	1906	Northeastern State	1 1	0 2	0 0	1.000	2010	2010 1999
Dakota Wesleyan Davis & Elkins	3 1	0	0	.700 1.000	1899 1930	1926 1930	Northwest Missouri Northwestern State	2	0	0	.333 1.000	1986 2009	2010
Dayton	Ó	1	0	.000	1930	1930	Oklahoma City	0	2	0	.000	1947	1948
Delaware	ő	i	Ö	.000	1976	1976	Oregon	0	0	1	.500	1931	1931
Delta State	ĭ	Ö	Õ	1.000	2004	2004	Park River H.S.	1	Õ	Ö	1.000	1901	1901
DePaul	3	2	Ō	.600	1931	1938	Parsons	1	Ö	Ö	1.000	1966	1966
Des Moines	1	0	0	1.000	1926	1926	Pittsburg State	3	2	0	.600	1992	2004
Detroit	1	2	0	.333	1936	1938	Portland State	6	2	0	.750	1980	2018
Dixie	1	0	0	1.000	1933	1933	Puget Sound	1	1	0	.500	1980	1982
Drake	4	0	0	1.000	2011	2021	Red River Valley	1	0	0	1.000	1903	1903
Duquesne	1	1	0	.500	1930	1931	Richmond	0	1	0	.000	2016	2016
East Stroudsberg	1 1	0	0	1.000 1.000	1985 1978	1985 1978	Robert Morris	1 4	0	0	1.000	2014 1979	2014 2018
Eastern Montana Eastern Washington	0	5	0	.000	2012	2019	Sacramento State St. Cloud State	4 26	2 4	0	.667 .867	1979	2018
Fargo College	9	1	1	.863	1901	1921	St. John's	0	1	0	.000	1948	1948
Fergus Falls H.S.	í	Ö	Ö	1.000	1900	1900	St. Louis	2	Ö	Ö	1.000	1935	1936
Ferris State	2	Ō	Ö	1.000	2004	2005	St. Mary's (Minn.)	2	Ō	Ō	1.000	1929	1930
Fresno State	0	1	0	.000	2011	2011	St. Mary's (Texas)	1	0	0	1.000	1940	1940
G.F. American Legion	2	0	0	1.000	1922	1924	St. Olaf	1	0	0	1.000	1931	1931
George Washington	1	2	1	.375	1931	1935	St. Paul Central H.S.	1	0	0	1.000	1900	1900
Grand Forks City	2	0	0	1.000	1894	1894	St. Thomas (Minn.)	11	6	1	.639	1905	1964
Grand Forks High	10	0	1	.955	1904	1914	St. Thomas (Pa.)	1	0	0	1.000	1934	1934
Grand Valley State	2 1	4 0	0	.333 1.000	2001 1931	2007 1931	Sam Houston State	2	0 1	0 0	1.000 .000	2018 2012	2019 2012
Gustavus Adolphus Hamline	7	6	1	.535	1900	1951	San Diego State San Jose State	0	1	0	.000	2012	2012
Haskell Institute	0	1	0	.000	1900	1933	Sioux Falls	1	1	0	.500	2014	2014
Henley Athletic	1	Ó	Ö	1.000	1899	1899	So. Connecticut State	i	Ó	Ö	1.000	1993	1993
Howard College	i	Õ	Õ	1.000	1932	1932	South Dakota	63	31	5	.636	1903	2022
Humboldt State	1	Ö	Ö	1.000	2007	2007	S.D. School of Mines	1	0	Ō	1.000	2012	2012
Idaho	0	4	0	.000	1954	2018	South Dakota State	47	36	5	.534	1906	2022
Idaho State	6	3	0	.667	1965	2021	Southeastern Louisiana	0	1	0	.000	2008	2008
Illinois State	2	0	0	1.000	1979	2021	Southern Illinois	1	3	0	.250	2008	2022
Indiana (Pa.)	0	2	0	.000	1992	1993	Southern Oregon	1	0	0	1.00	2009	2009
Indiana State	1	0	0	1.000	2022	2022	Southern Utah	5	5	0	.500	2007	2019
lowa	0	1	0	.000	1926	1926	Stephen F. Austin	0	1	0	.000	2009	2009
James Madison Jamestown College	0 5	1 0	0	.000 1.000	2020 1914	2020 1928	Stony Brook Superior (Wis.) Olympic	2 1	0	0	.667 1.000	2009 1904	2016 1904
John Carroll	0	1	0	.000	1914	1926	Texas A&M-Kingsville	i	2	0	.333	1986	2008
Kentucky	0	i	0	.000	1950	1950	Texas Christian	Ó	1	0	.000	1933	1933
L.A. Firemen All-Stars	1	Ö	0	1.000	1930	1930	Toledo	Ő	2	Ö	.000	1939	1949
Lamar	i	Ö	Ö	1.000	2010	2010	Texas Tech	Ő	1	Ö	.000	2009	2009
Litchfield H.S.	1	0	0	1.000	1899	1899	Texas-El Paso	0	1	0	.000	1940	1940
Livingston (Ala.)	0	1	0	.000	1975	1975	Truman State	1	0	0	1.000	1994	1994
Loyola of the South	1	1	0	.500	1932	1933	UC Davis	4	5	0	.444	2001	2019
Loyola-Chicago	1	0	0	1.000	1929	1929	UND Alumni	4	1	0	.800	1907	1911
Luther College	6	0	0	1.000	1935	1947	Utah	0	1	0	.000	2017	2017
Macalester Manitoba	3 4	1 0	0	.750 1.000	1899 1927	1916 1947	Utah State Valley City State	0 5	1 0	0 0	.000 1.000	2021 1902	2021 1927
Marquette	1	8	0	.111	1927	1947	Valiey City State Valparaiso	ა 1	1	0	.500	1902	2013
Mesa State	2	1	0	.667	2002	2004	Washington	0	i	0	.000	2018	2013
Michigan Tech	3	Ó	0	1.000	1983	2004	Weber State	1	5	Ö	.167	2014	2022
Minnesota	0	20	Ö	.000	1898	1974	West Chester	1	Ö	Ö	1.000	2005	2005
Minnesota-Crookston	5	0	0	1.000	1896	2003	West Superior (Wis.)	0	1	0	.000	1898	1898
Minnesota-Duluth	8	0	0	1.000	1963	2007	Western Illinois	3	0	0	1.000	1979	2021
Minnesota State	23	7	1	.758	1970	2007	Western Maryland	0	1	0	.000	1935	1935
Mississippi College	0	1	0	.000	1979	1979	Western Washington	4	0	0	1.000	2005	2008
Mississippi Valley State	1	0	0	1.000	2018	2018	Winnipeg Blue Bombers	1	2	0	.333	1937	1945
Missouri State Montana	3 9	2 15	0 1	.600 .360	2014 1915	2022 2018	Winnipeg Rugby All-Stars Winnipeg Shamrocks	2 1	0	0 0	1.000 1.000	1933 1903	1934 1903
Montana State	16	19	1	.458	1913	2018	Winnipeg Sharmocks Winona State	6	0	0	1.000	2001	2007
Montana Western	10	0	Ó	1.000	2011	2019	Wisconsin	0	3	0	.000	1906	1976
Moorhead State	20	0	0	1.000	1899	1998	Wisconsin-LaCrosse	1	0	0	.000	2008	2008
Morningside	52	12	2	.815	1925	2000	Wisconsin-Superior	4	1	Ö	.800	1929	1984
Mt. St. Charles (Mont.)	0	1	0	.000	1928	1928	Wyoming	1	0	0	1.000	2015	2015
Murray State				RST MEET		4 ·	Youngstown State	4	0	0	1.000	1961	2022
NE Louisiana	0	1	0	.000	1974	1974							



NOTE: Current names of the institutions played over the years are being used in	1903 (7-0) Coach: Rex B. Kennedy	10/28 Macalester College 32 3 45 28	1921 (4-4) Coach: Paul J. Davis
this compilation.	9/28 Moorhead State 49 0	1912 (1-4)	10/1 at Minnesota 0 19
•	10/12 Fargo College 41 0	Coaches: John Vehmeier	10/8 Jamestown College 64 0
1894 (2-2)	10/19 at Red River Valley 56 0	& John Grogan	10/15 at Fargo College 40 0
Coach: Lt. Charles S. Farnsworth 10/22 Grand Forks City 54 6	10/27 Valley City State 16 11 11/2 Winnipeg Shamrocks 56 0	10/12 at Hamline 0 12 10/20 Carleton College 0 35	10/22 South Dakota# 21 0 10/29 North Dakota State 38 3
10/22 Grand Forks City 54 6 11/3 North Dakota State 24 6		10/20 Carleton College 0 35 10/26 at Macalester College 6 19	10/29 North Dakota State 38 3 11/5 at South Dakota State 14 27
11/8 Grand Forks City 18 4		11/6 North Dakota State 3 0	11/12 at Marquette 3 7
11/12 North Dakota State 4 20	274 11	11/10 at South Dakota 0 44	<u>11/19 at Hamline</u> 0 14
100 36		9 110	180 70
1905 (1.1)	1904 (6-1)	1913 (2-4)	1022 (4.2.2.1 NCC)
1895 (1-1) Coach: Lt. Charles S. Farnsworth	Coach: Dr. George J. Sweetland 9/24 Grand Forks High 24 0	Coach: Harry Wells 9/27 Grand Forks High 6 0	1922 (4-3, 3-1 NCC) Coach: Paul J. Davis
11/4 North Dakota State 42 0		10/11 Hamline 3 14	G.F. Am. Legion 30 6
11/9 at North Dakota State 4 12	10/8 at Minnesota 0 35	10/15 College of St. Thomas 0 6	10/7 at Minnesota 0 22
46 12	10/19 Superior, Wis. Olympics 11 6	10/18 at Carleton College 0 61	10/14 at South Dakota*# 7 0
4004 (0.0)	10/26 Fargo College 86 0	10/25 at Minnesota 0 30	10/20 South Dakota State* 16 6
1896 (2-0)	11/5 at North Dakota State 22 0 11/7 North Dakota State 17 0	11/1 at North Dakota State 20 14 29 125	10/28 College of St. Thomas* 0 6 11/4 at North Dakota State* 7 0
Coach: Lt. Charles S. Farnsworth 10/17 Crookston 52 0		29 125	11/4 at North Dakota State* 7 0 11/11 at Marquette 0 6
10/28 North Dakota State 58 12	102 41	1914 (3-5)	49 40
110 12	1905 (6-1-1)	Coach: Thomas Andrew "Andy" Gill	
4007 (0.4)	Coach: Dr. George J. Sweetland	9/26 Grand Forks High 20 7	1923 (5-3, 2-1 NCC)
1897 (2-1) Coach: Prof. Melvin A. Brannon	9/23 at Crookston High 16 0 9/27 Grand Forks High 28 0	10/3 at Minnesota 6 28 10/10 at Hamline University 10 3	Coach: Paul J. Davis 9/29 Moorhead State 30 6
10/30 at North Dakota State 39 0	9/30 Hamline 14 0	10/10 at Hamiline Onlyersity 10 3 1 10/17 Jamestown College 77 0	10/6 Jamestown College 89 7
11/6 Carleton College 0 20		10/28 at St.Thomas 6 7	10/13 South Dakota*# 6 13
11/15 North Dakota State 20 C	10/21 North Dakota State 23 5	10/31 South Dakota 3 33	10/20 at Minnesota 0 27
59 20	10/30 Valley City State 87 0	11/7 North Dakota State 6 7	10/27 North Dakota State* 10 3
1909 (1.2)	11/6 St. Thomas 17 11	11/14 South Dakota State 3 14 131 99	11/3 at South Dakota State * 12 6
1898 (1-2) Coach: Prof. Melvin A. Brannon	11/18 at North Dakota State 11 11 196 72	131 99	11/10 at Marquette 0 27 11/17 at Carleton College 10 3
10/22 West Superior, Wis. 0 11	150 72	1915 (2-2-3)	157 92
11/5 at Minnesota 0 15	1906 (1-3)	Coach: Thomas A. "Andy" Gill	
11/8 at North Dakota State 39 6	Coach: Dr. George J. Sweetland	10/2 at Minnesota 0 41	1924 (2-8, 1-4 NCC)
39 32	10/6 Grand Forks High 29 0 10/20 at Wisconsin 0 10	10/11 Montana	Coach: Paul J. Davis 9/20 Grand Forks Am.Legion 6 0
1899 (6-0)	10/27 at North Dakota State 4 32	10/23 College of St. Thomas 0 7	9/27 at Wisconsin 0 25
Coach: Harry C. (Babe) Loomis	11/2 at South Dakota State 4 5	10/30 South Dakota State 0 0	10/4 at Minnesota 0 14
10/22 Moorhead State 57 0		11/6 at North Dakota State 20 0	10/11 at South Dakota*# 0 6
10/30 Henley Athletic Assn. 18 (I	11/13 South Dakota 0 0	10/18 South Dakota State* 6 7
11/3 Macalester College 6 5 11/11 North Dakota State 46 0		58 58	10/25 Nebraska Wesleyan* 13 7 11/1 at North Dakota State* 7 20
11/30 Dakota Wesleyan 41 0		1916 (5-2)	11/8 at Creighton* 0 34
12/1 at Litchfield High 11 C		Coach: Thomas A. "Andy" Gill	11/15 at Marquette 0 26
179 5	10/19 Carleton College 0 33	9/30 at Fargo College 49 0	<u>11/27 at John Carroll</u> <u>0 28</u>
1900 (5-2-1)	11/1 South Dakota State 24 6 49 47	10/7 at College of St. Thomas 16 7 10/14 at Minnesota 7 47	32 167
Coach: Victor L. Littig	\ \ \ \ \ \ \ \ \ \ \ \ \ \ \ \ \ \ \	10/14 at Milliesota 7 47 10/21 Macalester College 7 0	1925 (4-4, 2-2, NCC)
Fergus Falls High	1908 (5-2)	10/28 South Dakota*# 20 0	Coach: Paul J. Davis
9/29 & Park Region Coll. 11 6		11/4 North Dakota State 10 0	9/26 Moorhead State 54 0
10/8 St. Cloud State 16 0 10/22 St. Paul Central High 12 0	10/3 Grand Forks High 33 0 10/9 at Hamline 4 5	11/11 South Dakota State 7 14 116 68	10/3 at Minnesota 6 25
		. IID DX	
10/27 at Minnesota 0 34	10/18 Carleton College 8 0		10/10 Jamestown College 58 0
	10/18 Carleton College 8 0 10/25 Alumni Team 5 0	* First Homecoming game	10/10 Jamestown College 58 0 10/17 South Dakota*# 3 0 10/24 Morningside* 27 0
10/29 at Carleton College 6 0 11/5 Hamline 0 0	10/25 Alumni Team 5 0 11/3 College of St. Thomas 15 11	* First Homecoming game 1917 (2-4)	10/10 Jamestown College 58 0 10/17 South Dakota*# 3 0 10/24 Morningside* 27 0 10/31 North Dakota State* 10 19
10/29 at Carleton College 6 0 11/5 Hamline 0 0 11/12 Moorhead State 33 0	10/25 Alumni Team 5 0 11/3 College of St. Thomas 15 11 11/9 at Dakota Wesleyan 6 4	* First Homecoming game 1917 (2-4) Coach: Thomas A. "Andy" Gill	10/10 Jamestown College 58 0 10/17 South Dakota*# 3 0 10/24 Morningside* 27 0 10/31 North Dakota State* 10 19 11/14 at Creighton* 7 20
10/29 at Carleton College 6 0 11/5 Hamline 0 0 11/12 Moorhead State 33 0 11/19 at North Dakota State 0 16	10/25 Alumni Team 5 0 11/3 College of St. Thomas 15 11 11/9 at Dakota Wesleyan 6 4 11/11 at South Dakota 4 10	* First Homecoming game 1917 (2-4) Coach: Thomas A. "Andy" Gill 10/13 at South Dakota 0 19	10/10 Jamestown College 58 0 10/17 South Dakota*# 3 0 10/24 Morningside* 27 0 10/31 North Dakota State* 10 19 11/14 at Creighton* 7 20 11/21 at Marquette 0 13
10/29 at Carleton College 6 0 11/5 Hamline 0 0 11/12 Moorhead State 33 0	10/25 Alumni Team 5 0 11/3 College of St. Thomas 15 11 11/9 at Dakota Wesleyan 6 4	* First Homecoming game 1917 (2-4) Coach: Thomas A. "Andy" Gill 10/13 at South Dakota 0 19 10/20 Fargo College 39 0	10/10 Jamestown College 58 0 10/17 South Dakota*# 3 0 10/24 Morningside* 27 0 10/31 North Dakota State* 10 19 11/14 at Creighton* 7 20
10/29 at Carleton College 6 0 11/5 Hamline 0 0 11/12 Moorhead State 33 0 11/19 at North Dakota State 0 16 78 56	10/25 Alumni Team 5 0 11/3 College of St. Thomas 15 11 11/9 at Dakota Wesleyan 6 4 11/11 at South Dakota 4 10 75 30	* First Homecoming game 1917 (2-4) Coach: Thomas A. "Andy" Gill 10/13 at South Dakota 0 19 10/20 Fargo College 39 0 10/27 South Dakota State# 6 13 11/3 at North Dakota State 7 20	10/10 Jamestown College 58 0 10/17 South Dakota*# 3 0 10/24 Morningside* 27 0 10/31 North Dakota State* 10 19 11/14 at Creighton* 7 20 11/21 at Marquette 0 13 1926 (4-4, 2-2 NCC)
10/29 at Carleton College 6 0 11/5 Hamline 0 0 11/12 Moorhead State 33 0 11/19 at North Dakota State 0 16 78 56 1901 (3-4) Coaches: William L. Nuessle,	10/25 Alumni Team 5 0 11/3 College of St. Thomas 15 11 11/9 at Dakota Wesleyan 6 4 11/11 at South Dakota 4 10 75 30 1909 (4-0-1) Coach: Dr. David L. Dunlap	* First Homecoming game 1917 (2-4) Coach: Thomas A. "Andy" Gill 10/13 at South Dakota 0 19 10/20 Fargo College 39 0 10/27 South Dakota State# 6 13 11/3 at North Dakota State 7 20 11/10 at Creighton 12 7	10/10 Jamestown College 58 0 10/17 South Dakota*# 3 0 10/24 Morningside* 27 0 10/31 North Dakota State* 10 19 11/14 at Creighton* 7 20 11/21 at Marquette 0 13 1926 (4-4, 2-2 NCC) Coach: Ferdinand A. "Tod" Rockwell
10/29 at Carleton College 6 0 11/5 Hamline 0 0 0 11/12 Moorhead State 33 0 11/19 at North Dakota State 0 16 78 56 1901 (3-4) Coaches: William L. Nuessle, Skuli G. Skulason & H.C. Tweet	10/25 Alumni Team 5 0 11/3 College of St. Thomas 15 11 11/9 at Dakota Wesleyan 6 4 11/11 at South Dakota 4 10 75 30 1909 (4-0-1) Coach: Dr. David L. Dunlap 10/2 Grand Forks High 18 0	* First Homecoming game 1917 (2-4) Coach: Thomas A. "Andy" Gill 10/13 at South Dakota 0 19 10/20 Fargo College 39 0 10/27 South Dakota State# 6 13 11/3 at North Dakota State 7 20 11/10 at Creighton 12 7 11/17 at Marquette 0 21	10/10 Jamestown College 58 0 10/17 South Dakota*# 3 0 10/24 Morningside* 27 0 10/31 North Dakota State* 10 19 11/14 at Creighton* 7 20 11/21 at Marquette 0 13 165 77 1926 (4-4, 2-2 NCC) Coach: Ferdinand A. "Tod" Rockwell 9/29 Dakota Wesleyan 7 0
10/29 at Carleton College 6 0 11/5 Hamline 0 0 11/12 Moorhead State 33 0 11/19 at North Dakota State 0 16 78 56 1901 (3-4) Coaches: William L. Nuessle, Skuli G. Skulason & H.C. Tweet 10/9 Moorhead State 10 0	10/25 Alumni Team 5 0 11/3 College of St. Thomas 15 11 11/9 at Dakota Wesleyan 6 4 11/11 at South Dakota 4 10 75 30 1909 (4-0-1) Coach: Dr. David L. Dunlap 10/2 Grand Forks High 18 0 10/9 Alumni Team 6 0	* First Homecoming game 1917 (2-4) Coach: Thomas A. "Andy" Gill 10/13 at South Dakota 0 19 10/20 Fargo College 39 0 10/27 South Dakota State# 6 13 11/3 at North Dakota State 7 20 11/10 at Creighton 12 7 11/17 at Marquette 0 21 64 80	10/10 Jamestown College 58 0 10/17 South Dakota*# 3 0 10/24 Morningside* 27 0 10/31 North Dakota State* 10 19 11/14 at Creighton* 7 20 11/21 at Marquette 0 13 165 77 1926 (4-4, 2-2 NCC) Coach: Ferdinand A. "Tod" Rockwell 9/29 Dakota Wesleyan 7 0 10/2 at Minnesota 0 51
10/29 at Carleton College 6 0 11/5 Hamline 0 0 11/12 Moorhead State 33 0 11/19 at North Dakota State 0 16 78 56 1901 (3-4) Coaches: William L. Nuessle, Skuli G. Skulason & H.C. Tweet 10/9 Moorhead State 10 0 10/14 Hamline 6 0	10/25 Alumni Team 5 0 11/3 College of St. Thomas 15 11 11/9 at Dakota Wesleyan 6 4 11/11 at South Dakota 4 10 75 30 1909 (4-0-1) Coach: Dr. David L. Dunlap 10/2 Grand Forks High 18 0 10/9 Alumni Team 6 0 10/16 Hamline 19 0	* First Homecoming game 1917 (2-4) Coach: Thomas A. "Andy" Gill 10/13 at South Dakota 0 19 10/20 Fargo College 39 0 10/27 South Dakota State# 6 13 11/3 at North Dakota State 7 20 11/10 at Creighton 12 7 11/17 at Marquette 0 21 64 80 1919 (2-4-1)	10/10 Jamestown College 58 0 10/17 South Dakota*# 3 0 10/24 Morningside* 27 0 10/31 North Dakota State* 10 19 11/14 at Creighton* 7 20 11/21 at Marquette 0 13 165 77 1926 (4-4, 2-2 NCC) Coach: Ferdinand A. "Tod" Rockwell 9/29 Dakota Wesleyan 7 0 10/2 at Minnesota 0 51 10/9 at lowa 7 40
10/29 at Carleton College 6 0 11/5 Hamline 0 0 11/12 Moorhead State 33 0 11/19 at North Dakota State 0 16 78 56 1901 (3-4) Coaches: William L. Nuessle, Skuli G. Skulason & H.C. Tweet 10/9 Moorhead State 1 0 10/14 Hamline 6 0 10/16 Fargo College 5 6	10/25 Alumni Team 5 0 11/3 College of St. Thomas 15 11 11/9 at Dakota Wesleyan 6 4 11/11 at South Dakota 4 10 75 30 1909 (4-0-1) Coach: Dr. David L. Dunlap 10/2 Grand Forks High 18 0 10/9 Alumni Team 6 0	* First Homecoming game 1917 (2-4) Coach: Thomas A. "Andy" Gill 10/13 at South Dakota 0 19 10/20 Fargo College 39 0 10/27 South Dakota State# 6 13 11/3 at North Dakota State 7 20 11/10 at Creighton 12 7 11/17 at Marquette 0 21 64 80	10/10 Jamestown College 58 0 10/17 South Dakota*# 3 0 10/24 Morningside* 27 0 10/31 North Dakota State* 10 19 11/14 at Creighton* 7 20 11/21 at Marquette 0 13 165 77 1926 (4-4, 2-2 NCC) Coach: Ferdinand A. "Tod" Rockwell 9/29 Dakota Wesleyan 7 0 10/2 at Minnesota 0 51
10/29 at Carleton College 6 0 11/5 Hamline 0 0 11/12 Moorhead State 33 0 11/19 at North Dakota State 0 16 78 56 1901 (3-4) Coaches: William L. Nuessle, Skuli G. Skulason & H.C. Tweet 10/9 Moorhead State 10 0 10/14 Hamline 6 0 10/16 Fargo College 5 6 10/25 Park River High 5 6 11/2 North Dakota State 11 17	10/25 Alumni Team 5 0 11/3 College of St. Thomas 15 11 11/9 at Dakota Wesleyan 6 4 11/11 at South Dakota 4 10 75 30 1909 (4-0-1) Coach: Dr. David L. Dunlap 10/2 Grand Forks High 18 0 10/9 Alumni Team 6 0 10/16 Hamline 19 0 10/23 Valley City State 58 0	* First Homecoming game 1917 (2-4) Coach: Thomas A. "Andy" Gill 10/13 at South Dakota 0 19 10/20 Fargo College 39 0 10/27 South Dakota State# 6 13 11/3 at North Dakota State 7 20 11/10 at Creighton 12 7 11/17 at Marquette 0 21 64 80 1919 (2-4-1) Coach: Paul J. Davis 10/1 College of St. Thomas 7 7	10/10 Jamestown College 58 0 10/17 South Dakota*# 3 0 0 10/24 Morningside* 27 0 10/31 North Dakota State* 10 19 11/14 at Creighton* 7 20 11/21 at Marquette 0 13 165 77
10/29 at Carleton College 6 C 11/5 Hamline 0 C 11/12 Moorhead State 33 C 11/19 at North Dakota State 0 16 78 56 1901 (3-4) Coaches: William L. Nuessle, Skuli G. Skulason & H.C. Tweet 10/9 Moorhead State 10 C 10/14 Hamline 6 C 10/14 Fargo College 5 6 10/16 Fargo College 5 6 10/25 Park River High 5 6 11/2 North Dakota State 11 17 11/9 at Minnesota 0 10	10/25 Alumni Team 5 0 11/3 College of St. Thomas 15 11 11/9 at Dakota Wesleyan 6 4 11/11 at South Dakota 4 10 75 30 1909 (4-0-1) Coach: Dr. David L. Dunlap 10/2 Grand Forks High 18 0 10/9 Alumni Team 6 0 10/16 Hamline 19 0 10/23 Valley City State 58 0 11/1 at Carleton College 3 3	* First Homecoming game 1917 (2-4) Coach: Thomas A. "Andy" Gill 10/13 at South Dakota 0 19 10/20 Fargo College 39 0 10/27 South Dakota State# 6 13 11/3 at North Dakota State 7 20 11/10 at Creighton 12 7 11/17 at Marquette 0 21 64 80 1919 (2-4-1) Coach: Paul J. Davis 10/4 at Minnesota 0 39 10/11 College of St. Thomas 7 7 10/18 South Dakota 13 0	10/10 Jamestown College 58 0 10/17 South Dakota*# 3 0 10/24 Morningside* 27 0 0 11/14 at Creighton* 7 20 11/21 at Marquette 0 13 165 77
10/29 at Carleton College 6 C 11/15 Hamline 0 C 11/12 Moorhead State 33 C 11/19 at North Dakota State 0 16 78 56 1901 (3-4) Coaches: William L. Nuessle, Skuli G. Skulason & H.C. Tweet 10/9 Moorhead State 10 C 10/14 Hamline 6 C 10/16 Fargo College 5 6 10/25 Park River High 5 C 11/2 North Dakota State 11 17 11/2 Dakota Wesleyan 9 27	10/25 Alumni Team 5 0 11/3 College of St. Thomas 15 11 11/9 at Dakota Wesleyan 6 4 11/11 at South Dakota 4 10 75 30 1909 (4-0-1) Coach: Dr. David L. Dunlap 10/2 Grand Forks High 18 0 10/9 Alumni Team 6 0 10/16 Hamline 19 0 10/23 Valley City State 58 0 11/1 at Carleton College 3 3 104 3	* First Homecoming game 1917 (2-4) Coach: Thomas A. "Andy" Gill 10/13 at South Dakota 0 19 10/20 Fargo College 39 0 10/27 South Dakota State# 6 13 11/3 at North Dakota State# 7 20 11/10 at Creighton 12 7 11/17 at Marquette 0 21 64 80 1919 (2-4-1) Coach: Paul J. Davis 10/4 at Minnesota 0 39 10/11 College of St. Thomas 7 7 10/18 South Dakota 13 0 10/25 at Fargo College 7 6	10/10 Jamestown College 58 0 10/17 South Dakota*# 3 0 10/24 Morningside* 27 0 10/31 North Dakota State* 10 19 11/14 at Creighton* 7 20 11/21 at Marquette 0 13 165 77
10/29 at Carleton College 6 C 11/5 Hamline 0 C 11/12 Moorhead State 33 C 11/19 at North Dakota State 0 16 78 56 1901 (3-4) Coaches: William L. Nuessle, Skuli G. Skulason & H.C. Tweet 10/9 Moorhead State 10 C 10/14 Hamline 6 C 10/14 Fargo College 5 6 10/16 Fargo College 5 6 10/25 Park River High 5 6 11/2 North Dakota State 11 17 11/9 at Minnesota 0 10	10/25 Alumni Team 5 0 11/3 College of St. Thomas 15 11 11/9 at Dakota Wesleyan 6 4 11/11 at South Dakota 4 10 75 30 1909 (4-0-1) Coach: Dr. David L. Dunlap 10/2 Grand Forks High 18 0 10/9 Alumni Team 6 0 10/16 Hamline 19 0 10/23 Valley City State 58 0 11/1 at Carleton College 3 3 104 3 1910 (3-3) Coach: Dr. David L. Dunlap	* First Homecoming game 1917 (2-4) Coach: Thomas A. "Andy" Gill 10/13 at South Dakota 0 19 10/20 Fargo College 39 0 10/27 South Dakota State# 6 13 11/3 at North Dakota State 7 20 11/10 at Creighton 12 7 11/17 at Marquette 0 21 64 80 1919 (2-4-1) Coach: Paul J. Davis 10/4 at Minnesota 0 39 10/11 College of St. Thomas 7 7 10/18 South Dakota 13 0 10/25 at Fargo College 7 6 11/1 North Dakota State# 6 7	10/10 Jamestown College 58 0 10/17 South Dakota*# 3 0 10/24 Morningside* 27 0 0 11/14 at Creighton* 7 20 11/21 at Marquette 0 13 165 77
10/29 at Carleton College 6 0 11/5 Hamline 0 0 11/12 Moorhead State 3 0 11/19 at North Dakota State 0 16 78 56 1901 (3-4) Coaches: William L. Nuessle, Skuli G. Skulason & H.C. Tweet 10/9 Moorhead State 1 0 0 10/14 Hamline 6 0 10/16 Fargo College 5 6 10/25 Park River High 5 0 11/2 North Dakota State 11 17 11/9 at Minnesota 0 10 11/28 Dakota Wesleyan 9 27 37 66	10/25 Alumni Team 5 0 11/3 College of St. Thomas 15 11 11/9 at Dakota Wesleyan 6 4 11/11 at South Dakota 4 10 75 30 1909 (4-0-1) Coach: Dr. David L. Dunlap 10/2 Grand Forks High 18 0 10/9 Alumni Team 6 0 10/16 Hamline 19 0 10/23 Valley City State 58 0 11/1 at Carleton College 3 3 104 3	* First Homecoming game 1917 (2-4) Coach: Thomas A. "Andy" Gill 10/13 at South Dakota 0 19 10/20 Fargo College 39 0 10/27 South Dakota State# 6 13 11/3 at North Dakota State# 7 20 11/10 at Creighton 12 7 11/17 at Marquette 0 21 64 80 1919 (2-4-1) Coach: Paul J. Davis 10/4 at Minnesota 0 39 10/11 College of St. Thomas 7 7 10/18 South Dakota 13 0 10/25 at Fargo College 7 6	10/10 Jamestown College 58 0 10/17 South Dakota*# 3 0 10/24 Morningside* 27 0 10/31 North Dakota State* 10 19 11/14 at Creighton* 7 20 11/21 at Marquette 0 13 165 77
10/29 at Carleton College 6 C 11/5 Hamline 0 C 11/12 Moorhead State 33 C 11/19 at North Dakota State 0 16 78 56 1901 (3-4) Coaches: William L. Nuessle, Skuli G. Skulason & H.C. Tweet 10/9 Moorhead State 10 C 10/14 Hamline 6 C 10/15 Fargo College 5 6 10/12 Park River High 5 C 11/2 North Dakota State 11 11 11/9 at Minnesota 0 10 11/28 Dakota Wesleyan 9 27 37 60 1902 (3-2-2) Coach: Harry C. (Babe) Loomis	10/25 Alumni Team 5 0 11/3 College of St. Thomas 15 11 11/9 at Dakota Wesleyan 6 4 11/11 at South Dakota 4 10 75 30 1909 (4-0-1) Coach: Dr. David L. Dunlap 10/2 Grand Forks High 18 0 10/9 Alumni Team 6 0 10/16 Hamline 19 0 10/23 Valley City State 58 0 11/1 at Carleton College 3 3 104 3 1910 (3-3) Coach: Dr. David L. Dunlap 10/1 Grand Forks High 16 0 10/8 Alumni Team 17 0 10/15 Carleton College 5 6	* First Homecoming game 1917 (2-4) Coach: Thomas A. "Andy" Gill 10/13 at South Dakota 0 19 10/20 Fargo College 39 0 10/27 South Dakota State# 6 13 11/3 at North Dakota State# 7 20 11/10 at Creighton 12 7 11/17 at Marquette 0 21 64 80 1919 (2-4-1) Coach: Paul J. Davis 10/4 at Minnesota 0 39 10/11 College of St. Thomas 7 7 10/18 South Dakota 13 0 10/25 at Fargo College 7 6 11/1 North Dakota State# 6 7 11/7 at South Dakota State# 6 7 11/7 at South Dakota State# 7 9 11/15 at Marquette 0 6 40 74	10/10 Jamestown College 58 0 10/17 South Dakota*# 3 0 10/24 Morningside* 27 0 10/31 North Dakota State* 10 19 11/14 at Creighton* 7 20 11/21 at Marquette 0 13 165 77
10/29 at Carleton College 6 C 11/5 Hamline 0 C 11/12 Moorhead State 33 C 11/19 at North Dakota State 0 16 78 56 1901 (3-4) Coaches: William L. Nuessle, Skuli G. Skulason & H.C. Tweet 10/9 Moorhead State 10 C 10/14 Hamline 6 C 10/16 Fargo College 5 C 10/12 Park River High 5 C 11/2 North Dakota State 11 17 11/28 Dakota Wesleyan 9 27 37 60 1902 (3-2-2) Coach: Harry C. (Babe) Loomis 10/4 Moorhead State 43 C	10/25 Alumni Team 5 0 11/3 College of St. Thomas 15 11 11/9 at Dakota Wesleyan 6 4 11/11 at South Dakota 4 10 75 30 1909 (4-0-1) Coach: Dr. David L. Dunlap 10/2 Grand Forks High 18 0 10/9 Alumni Team 6 0 10/16 Hamline 19 0 10/23 Valley City State 58 0 11/1 at Carleton College 3 3 104 3 1910 (3-3) Coach: Dr. David L. Dunlap 10/1 Grand Forks High 16 0 10/8 Alumni Team 17 0 10/15 Carleton College 5 6 10/22 at Hamline 3 17	* First Homecoming game 1917 (2-4) Coach: Thomas A. "Andy" Gill 10/13 at South Dakota 0 19 10/20 Fargo College 39 0 10/27 South Dakota State# 6 13 11/3 at North Dakota State# 7 20 11/10 at Creighton 12 7 11/17 at Marquette 0 21 64 80 1919 (2-4-1) Coach: Paul J. Davis 10/4 at Minnesota 0 39 10/11 College of St. Thomas 7 7 10/18 South Dakota 13 0 10/25 at Fargo College 7 6 11/1 North Dakota State# 6 7 11/7 at South Dakota State# 7 9 11/15 at Marquette 0 6 40 74 1920 (4-3-1)	10/10 Jamestown College 58 0 10/17 South Dakota*# 3 0 10/24 Morningside* 27 0 10/31 North Dakota State* 10 19 11/14 at Creighton* 7 20 11/21 at Marquette 0 13 165 77
10/29 at Carleton College 6 C 11/15 Hamline 0 C 11/12 Moorhead State 3 C 11/19 at North Dakota State 0 16 78 56 1901 (3-4) Coaches: William L. Nuessle, Skuli G. Skulason & H.C. Tweet 10/9 Moorhead State 10 C 10/14 Hamline 6 C 10/16 Fargo College 5 6 10/25 Park River High 5 C 11/2 North Dakota State 11 17 11/9 at Minnesota 0 10 11/28 Dakota Wesleyan 9 27 37 60 1902 (3-2-2) Coach: Harry C. (Babe) Loomis 10/4 Moorhead State 43 C 10/13 Hamline 6 C	10/25 Alumni Team 5 0 11/3 College of St. Thomas 15 11 11/9 at Dakota Wesleyan 6 4 11/11 at South Dakota 4 10 75 30 1909 (4-0-1) Coach: Dr. David L. Dunlap 10/2 Grand Forks High 18 0 10/9 Alumni Team 6 0 10/16 Hamline 19 0 10/23 Valley City State 58 0 11/1 at Carleton College 3 3 104 3 1910 (3-3) Coach: Dr. David L. Dunlap 10/1 Grand Forks High 16 0 10/8 Alumni Team 17 0 10/15 Carleton College 5 6 10/22 at Hamline 3 17 10/29 at Fargo College 0 5	* First Homecoming game 1917 (2-4) Coach: Thomas A. "Andy" Gill 10/13 at South Dakota 0 19 10/20 Fargo College 39 0 10/27 South Dakota State# 6 13 11/3 at North Dakota State 7 20 11/10 at Creighton 12 7 11/17 at Marquette 0 21 64 80 1919 (2-4-1) Coach: Paul J. Davis 10/4 at Minnesota 0 39 10/11 College of St. Thomas 7 7 10/18 South Dakota State# 6 7 10/25 at Fargo College 7 6 11/1 North Dakota State# 6 7 11/7 at South Dakota State# 6 7 11/7 at South Dakota State# 7 9 11/15 at Marquette 0 6 40 74 1920 (4-3-1) Coach: Paul J. Davis	10/10 Jamestown College 58 0 10/17 South Dakota*# 3 0 10/24 Morningside* 27 0 0 13 11/14 at Creighton* 7 20 11/21 at Marquette 0 13 165 77
10/29 at Carleton College 6 0 11/5 Hamline 0 0 0 11/12 Moorhead State 3 0 16 78 56 11/19 at North Dakota State 0 16 78 56 11/19 at North Dakota State 0 16 78 56 11/19 Moorhead State 10/9 Moorhead State 10/9 Moorhead State 10/14 Hamline 6 0 0 10/14 Hamline 6 0 0 10/15 Park River High 5 0 11/2 North Dakota State 11 17 11/19 at Minnesota 0 10/14/128 Dakota Wesleyan 9 27 37 60 11/12 Moorhead State 11 17 11/19 At Minnesota 0 10/14/128 Dakota Wesleyan 9 27 37 60 11/128 Dakota Wesleyan 4 2 10/14 Moorhead State 43 0 10/14 Moorhead State 43 0 10/14 Hamline 6 0 10/18 Valley City State 10 5 5	10/25 Alumni Team 5 0 11/3 College of St. Thomas 15 11 11/9 at Dakota Wesleyan 6 4 11/11 at South Dakota 4 10 75 30 1909 (4-0-1) Coach: Dr. David L. Dunlap 10/2 Grand Forks High 18 0 10/9 Alumni Team 6 0 10/16 Hamline 19 0 10/23 Valley City State 58 0 11/1 at Carleton College 3 3 104 3 1910 (3-3) Coach: Dr. David L. Dunlap 10/18 Alumni Team 17 0 10/18 Alumni Team 17 0 10/15 Carleton College 5 6 10/22 at Hamline 3 17 10/29 at Fargo College 0 5 11/5 North Dakota State 18	* First Homecoming game 1917 (2-4) Coach: Thomas A. "Andy" Gill 10/13 at South Dakota 0 19 10/20 Fargo College 39 0 10/27 South Dakota State# 6 13 11/3 at North Dakota State 7 20 11/10 at Creighton 12 7 11/17 at Marquette 0 21 64 80 1919 (2-4-1) Coach: Paul J. Davis 10/4 at Minnesota 0 39 10/11 College of St. Thomas 7 7 10/18 South Dakota 13 0 10/25 at Fargo College 7 6 6 11/1 North Dakota State# 6 7 11/7 at South Dakota State# 7 9 11/15 at Marquette 0 6 11/11 South Dakota State# 7 9 11/15 at Marquette 0 6 1920 (4-3-1) Coach: Paul J. Davis 10/2 at Minnesota 3 41	10/10 Jamestown College 58 0 10/17 South Dakota*# 3 0 10/24 Morningside* 27 0 10/31 North Dakota State* 10 19 11/14 at Creighton* 7 20 11/21 at Marquette 0 13 165 77
10/29 at Carleton College 6 C 11/15 Hamline 0 C 11/12 Moorhead State 3 C 11/19 at North Dakota State 0 16 78 56 1901 (3-4) Coaches: William L. Nuessle, Skuli G. Skulason & H.C. Tweet 10/9 Moorhead State 10 C 10/14 Hamline 6 C 10/16 Fargo College 5 6 10/25 Park River High 5 C 11/2 North Dakota State 11 17 11/2 Nat Minnesota 0 10 11/28 Dakota Wesleyan 9 27 37 60 1902 (3-2-2) Coach: Harry C. (Babe) Loomis 10/4 Moorhead State 43 C 10/13 Hamline 6 C	10/25 Alumni Team 5 0 11/3 College of St. Thomas 15 11 11/9 at Dakota Wesleyan 6 4 11/11 at South Dakota 4 10 75 30 1909 (4-0-1) Coach: Dr. David L. Dunlap 10/2 Grand Forks High 18 0 10/9 Alumni Team 6 0 10/16 Hamline 19 0 10/23 Valley City State 58 0 11/1 at Carleton College 3 3 104 3 1910 (3-3) Coach: Dr. David L. Dunlap 10/16 Grand Forks High 16 0 10/8 Alumni Team 17 0 10/15 Carleton College 5 6 10/22 at Hamline 3 17 10/29 at Fargo College 0 5 11/5 North Dakota State 18 0	* First Homecoming game 1917 (2-4) Coach: Thomas A. "Andy" Gill 10/13 at South Dakota 0 19 10/20 Fargo College 39 0 10/27 South Dakota State# 6 13 11/3 at North Dakota State# 7 20 11/10 at Creighton 12 7 11/17 at Marquette 0 21 64 80 1919 (2-4-1) Coach: Paul J. Davis 10/4 at Minnesota 0 39 10/11 College of St. Thomas 7 7 10/18 South Dakota 13 0 10/25 at Fargo College 7 6 11/1 North Dakota State# 6 7 11/7 at South Dakota State# 6 7 11/7 at South Dakota State# 7 9 11/15 at Marquette 0 6 40 74 1920 (4-3-1) Coach: Paul J. Davis 10/2 at Minnesota 3 41 10/4 Fargo College 55 0 10/16 South Dakota State 6 3	10/10 Jamestown College 58 0 10/17 South Dakota*# 3 0 10/24 Morningside* 27 0 0 13 11/14 at Creighton* 7 20 11/21 at Marquette 0 13 165 77
10/29 at Carleton College 6 C 11/15 Hamline 0 C 11/12 Moorhead State 0 16 78 56 1901 (3-4) Coaches: William L. Nuessle, Skuli G. Skulason & H.C. Tweet 10/9 Moorhead State 10 C 10/14 Hamline 6 C 10/16 Fargo College 5 C 10/16 Fargo College 5 C 10/12 North Dakota State 11 17 11/2 North Dakota State 11 17 11/28 Dakota Wesleyan 9 27 37 60 1902 (3-2-2) Coach: Harry C. (Babe) Loomis 10/13 Hamline 6 C 10/13 Hamline 6 C 10/13 Hamline 6 C 10/20 Carleton College 0 11 10/20 Carleton College 0 12 10/27 Dakota Wesleyan 0 C <	10/25 Alumni Team 5 0 11/3 College of St. Thomas 15 11 11/9 at Dakota Wesleyan 6 4 11/11 at South Dakota 4 10 75 30 1909 (4-0-1) Coach: Dr. David L. Dunlap 10/2 Grand Forks High 18 0 10/9 Alumni Team 6 0 10/16 Hamline 19 0 10/23 Valley City State 58 0 11/1 at Carleton College 3 3 104 3 1910 (3-3) Coach: Dr. David L. Dunlap 10/1 Grand Forks High 16 0 10/8 Alumni Team 17 0 10/15 Carleton College 5 6 10/22 at Hamline 3 17 10/29 at Fargo College 0 5 11/5 North Dakota State 18 0 1911 (2-2-1) Coach: Dr. David L. Dunlap	* First Homecoming game 1917 (2-4) Coach: Thomas A. "Andy" Gill 10/13 at South Dakota 0 19 10/20 Fargo College 39 0 10/27 South Dakota State# 6 13 11/3 at North Dakota State 7 20 11/10 at Creighton 12 7 11/17 at Marquette 0 21 64 80 1919 (2-4-1) Coach: Paul J. Davis 10/4 at Minnesota 0 39 10/11 College of St. Thomas 7 7 10/18 South Dakota State# 6 7 11/1 North Dakota State# 6 7 11/1 North Dakota State# 6 7 11/1 at South Dakota State# 7 9 11/17 at South Dakota State 7 9 11/15 at Marquette 0 6 40 74 1920 (4-3-1) Coach: Paul J. Davis 10/2 at Minnesota 3 41 10/4 Fargo College 55 0 10/16 South Dakota State 6 3 10/23 Hamline# 28 6	10/10 Jamestown College 58 0 10/17 South Dakota*# 3 0 10/24 Morningside* 27 0 10/31 North Dakota State* 10 19 11/14 at Creighton* 7 20 11/21 at Marquette 0 13 165 77
10/29 at Carleton College 6 0 11/15 Hamline 0 0 11/12 Moorhead State 3 0 11/19 at North Dakota State 0 16 78 56 1901 (3-4) Coaches: William L. Nuessle, Skuli G. Skulason & H.C. Tweet 10/9 Moorhead State 10 0 10/14 Hamline 6 0 10/16 Fargo College 5 6 10/16 Fargo College 5 6 10/12 Park River High 5 0 11/2 North Dakota State 11 17 11/2 North Dakota Wesleyan 9 27 37 60 1902 (3-2-2) Coach: Harry C. (Babe) Loomis 10/4 Moorhead State 43 0 10/13 Hamline 6 0 10/18 Valley City State 10 5 10/20 Carleton College 0 11 10/27	10/25 Alumni Team 5 0 11/3 College of St. Thomas 15 11 11/9 at Dakota Wesleyan 6 4 11/11 at South Dakota 4 10 75 30 1909 (4-0-1) Coach: Dr. David L. Dunlap 10/2 Grand Forks High 18 0 10/9 Alumni Team 6 0 10/16 Hamline 19 0 10/23 Valley City State 58 0 11/1 at Carleton College 3 3 104 3 1910 (3-3) Coach: Dr. David L. Dunlap 10/1 Grand Forks High 16 0 10/8 Alumni Team 17 0 10/15 Carleton College 5 6 10/22 at Hamline 3 17 10/29 at Fargo College 0 5 11/5 North Dakota State 18 0 1911 (2-2-1) Coach: Dr. David L. Dunlap 9/30 Grand Forks High 5 5	* First Homecoming game 1917 (2-4) Coach: Thomas A. "Andy" Gill 10/13 at South Dakota 0 19 10/20 Fargo College 39 0 10/27 South Dakota State# 6 13 11/3 at North Dakota State 7 20 11/10 at Creighton 12 7 11/17 at Marquette 0 21 Coach: Paul J. Davis 10/4 at Minnesota 0 39 10/11 College of St. Thomas 7 7 10/18 South Dakota State# 6 7 11/1 North Dakota State# 6 7 11/1 North Dakota State# 6 7 11/1 North Dakota State# 6 7 11/1 at South Dakota State# 7 9 11/15 at Marquette 0 6 11/1 North Dakota State# 7 9 11/15 at Marquette 0 6 10/20 at Minnesota 3 41 10/4 Fargo College 55 0 10/16 South Dakota State 6 3 10/23 Hamline# 28 6 10/30 at North Dakota State 14 7	10/10 Jamestown College 58 0 10/17 South Dakota*# 3 0 10/24 Morningside* 27 0 10/31 North Dakota State* 10 19 11/14 at Creighton* 7 20 11/21 at Marquette 0 13 165 77
10/29 at Carleton College 6 C 11/15 Hamline 0 C 11/12 Moorhead State 0 16 78 56 1901 (3-4) Coaches: William L. Nuessle, Skuli G. Skulason & H.C. Tweet 10/9 Moorhead State 10 C 10/14 Hamline 6 C 10/16 Fargo College 5 C 10/16 Fargo College 5 C 10/12 North Dakota State 11 17 11/2 North Dakota State 11 17 11/28 Dakota Wesleyan 9 27 37 60 1902 (3-2-2) Coach: Harry C. (Babe) Loomis 10/13 Hamline 6 C 10/13 Hamline 6 C 10/13 Hamline 6 C 10/20 Carleton College 0 11 10/20 Carleton College 0 12 10/27 Dakota Wesleyan 0 C <	10/25 Alumni Team 5 0 11/3 College of St. Thomas 15 11 11/9 at Dakota Wesleyan 6 4 11/11 at South Dakota 4 10 75 30 1909 (4-0-1) Coach: Dr. David L. Dunlap 10/2 Grand Forks High 18 0 10/9 Alumni Team 6 0 10/16 Hamline 19 0 10/23 Valley City State 58 0 11/1 at Carleton College 3 3 104 3 1910 (3-3) Coach: Dr. David L. Dunlap 10/1 Grand Forks High 16 0 10/8 Alumni Team 17 0 10/15 Carleton College 5 6 10/22 at Hamline 3 17 10/29 at Fargo College 0 5 11/5 North Dakota State 18 0 1911 (2-2-1) Coach: Dr. David L. Dunlap 9/30 Grand Forks High 5 5 10/7 Alumni Team 8	* First Homecoming game 1917 (2-4) Coach: Thomas A. "Andy" Gill 10/13 at South Dakota 0 19 10/20 Fargo College 39 0 10/27 South Dakota State# 6 13 11/3 at North Dakota State# 7 20 11/10 at Creighton 12 7 11/17 at Marquette 0 21 64 80 1919 (2-4-1) Coach: Paul J. Davis 10/4 at Minnesota 0 39 10/11 College of St. Thomas 7 7 10/18 South Dakota 13 0 10/25 at Fargo College 7 6 11/1 North Dakota State# 6 7 11/1 at South Dakota State# 6 7 11/1 at South Dakota State# 7 9 11/15 at Marquette 0 6 1920 (4-3-1) Coach: Paul J. Davis 10/2 at Minnesota 3 41 10/4 Fargo College 55 0 10/16 South Dakota State 6 3 10/23 Hamline# 28 6 10/30 at North Dakota State 14 7 11/6 at South Dakota State 7 7	10/10 Jamestown College 58 0 10/17 South Dakota*# 3 0 10/24 Morningside* 27 0 10/31 North Dakota State* 10 19 11/14 at Creighton* 7 20 11/21 at Marquette 0 13 165 77
10/29 at Carleton College 6 0 11/15 Hamline 0 0 11/12 Moorhead State 3 0 11/19 at North Dakota State 0 16 78 56 1901 (3-4) Coaches: William L. Nuessle, Skuli G. Skulason & H.C. Tweet 10/9 Moorhead State 10 0 10/14 Hamline 6 0 10/16 Fargo College 5 6 10/16 Fargo College 5 6 10/12 Park River High 5 0 11/2 North Dakota State 11 17 11/2 North Dakota Wesleyan 9 27 37 60 1902 (3-2-2) Coach: Harry C. (Babe) Loomis 10/4 Moorhead State 43 0 10/13 Hamline 6 0 10/18 Valley City State 10 5 10/20 Carleton College 0 11 10/27	10/25 Alumni Team 5 0 11/3 College of St. Thomas 15 11 11/9 at Dakota Wesleyan 6 4 11/11 at South Dakota 4 10 75 30 1909 (4-0-1) Coach: Dr. David L. Dunlap 10/2 Grand Forks High 18 0 10/9 Alumni Team 6 0 10/16 Hamline 19 0 10/23 Valley City State 58 0 11/1 at Carleton College 3 3 104 3 1910 (3-3) Coach: Dr. David L. Dunlap 10/1 Grand Forks High 16 0 10/8 Alumni Team 17 0 10/15 Carleton College 5 6 10/22 at Hamline 3 17 10/29 at Fargo College 0 5 11/5 North Dakota State 18 0 1911 (2-2-1) Coach: Dr. David L. Dunlap 9/30 Grand Forks High 5 5 10/7 Alumni Team 8 0 10/15 at Carleton College 0 9	* First Homecoming game 1917 (2-4) Coach: Thomas A. "Andy" Gill 10/13 at South Dakota 0 19 10/20 Fargo College 39 0 10/27 South Dakota State# 6 13 11/3 at North Dakota State# 7 20 11/10 at Creighton 12 7 11/17 at Marquette 0 21 64 80 1919 (2-4-1) Coach: Paul J. Davis 10/4 at Minnesota 0 39 10/11 College of St. Thomas 7 7 7 10/18 South Dakota 13 0 10/25 at Fargo College 7 6 11/1 North Dakota State# 6 7 11/7 at South Dakota State# 6 7 11/7 at South Dakota State# 7 9 11/15 at Marquette 0 6 40 74 1920 (4-3-1) Coach: Paul J. Davis 10/2 at Minnesota 3 41 10/4 Fargo College 55 0 10/16 South Dakota State 6 3 10/23 Hamline# 28 6 10/30 at North Dakota State 14 7 11/6 at South Dakota State 14 7 11/6 at South Dakota State 14 7 11/6 at South Dakota State 7 7 11/21 Marquette 0 10 11/25 at Valparaiso 10	10/10 Jamestown College 58 0 10/17 South Dakota*# 3 0 10/24 Morningside* 27 0 10/31 North Dakota State* 10 19 11/14 at Creighton* 7 20 11/21 at Marquette 0 13 165 77
10/29 at Carleton College 6 0 11/15 Hamline 0 0 11/12 Moorhead State 3 0 11/19 at North Dakota State 0 16 78 56 1901 (3-4) Coaches: William L. Nuessle, Skuli G. Skulason & H.C. Tweet 10/9 Moorhead State 10 0 10/14 Hamline 6 0 10/16 Fargo College 5 6 10/16 Fargo College 5 6 10/12 Park River High 5 0 11/2 North Dakota State 11 17 11/2 North Dakota Wesleyan 9 27 37 60 1902 (3-2-2) Coach: Harry C. (Babe) Loomis 10/4 Moorhead State 43 0 10/13 Hamline 6 0 10/18 Valley City State 10 5 10/20 Carleton College 0 11 10/27	10/25 Alumni Team 5 0 11/3 College of St. Thomas 15 11 11/9 at Dakota Wesleyan 6 4 11/11 at South Dakota 4 10 75 30 1909 (4-0-1) Coach: Dr. David L. Dunlap 10/2 Grand Forks High 18 0 10/9 Alumni Team 6 0 10/16 Hamline 19 0 10/23 Valley City State 58 0 11/1 at Carleton College 3 3 104 3 1910 (3-3) Coach: Dr. David L. Dunlap 10/1 Grand Forks High 16 0 10/8 Alumni Team 17 0 10/15 Carleton College 5 6 10/22 at Hamline 3 17 10/29 at Fargo College 0 5 11/5 North Dakota State 18 0 1911 (2-2-1) Coach: Dr. David L. Dunlap 9/30 Grand Forks High 5 5 10/7 Alumni Team 8 0 10/15 at Carleton College 0 9	* First Homecoming game 1917 (2-4) Coach: Thomas A. "Andy" Gill 10/13 at South Dakota 0 19 10/20 Fargo College 39 0 10/27 South Dakota State# 6 13 11/3 at North Dakota State# 7 20 11/10 at Creighton 12 7 11/17 at Marquette 0 21 64 80 1919 (2-4-1) Coach: Paul J. Davis 10/4 at Minnesota 0 39 10/11 College of St. Thomas 7 7 10/18 South Dakota 13 0 10/25 at Fargo College 7 6 11/1 North Dakota State# 6 7 11/7 at South Dakota State# 6 7 11/7 at South Dakota State# 7 9 11/15 at Marquette 0 6 40 74 1920 (4-3-1) Coach: Paul J. Davis 10/2 at Minnesota 3 41 10/4 Fargo College 55 0 10/16 South Dakota State 6 3 10/23 Hamline# 28 6 10/30 at North Dakota State 14 7 11/6 at South Dakota State 7 7 11/6 at South Dakota State 14 7 11/6 at South Dakota State 7 7 11/21 Marquette 0 10	10/10 Jamestown College 58 0 10/17 South Dakota*# 3 0 10/24 Morningside* 27 0 10/31 North Dakota State* 10 19 11/14 at Creighton* 7 20 11/21 at Marquette 0 13 165 77



1928 (6-1-1, 4-0 NCC)	11/19 at Loyola of the South 7 26	1940 (5-4, 4-1 NCC)	10/1 at South Dakota* 7 7 10/8 Augustana* 21 0
NCC CHAMPIONS Coach: Charles A. "Jack" West	103 127	Coach: C.A. "Jack" West 9/20 College of St. Thomas 20 6	10/8 Augustana* 21 0 10/15 at Northern Iowa* 0 40
9/22 Manitoba 63 4	1934 (7-1, 3-1 NCC)	9/28 at Texas at El Paso 6 20	10/22 South Dakota State*# 19 0
9/29 Jamestown College 80 0	NCC CHAMPIONS	10/4 Northern Iowa*^ 0 15	10/29 at North Dakota State* 13 6
10/6 Carleton College 0 0	Coach: C.A. "Jack" West	10/12 St. Mary's (Tex.) Coll.# 15 7	<u>11/12 at Toledo</u> 6 56
10/13 Morningside* 25 13	9/21 Winnipeg Rugby Club^ 13 3	10/18 South Dakota State* 6 0	72 121
10/20 South Dakota State*# 6 0	9/28 Neb-Omaha 14 0	10/26 at North Dakota State* 24 0	1050 (5.3.3.3.1 NCC)
10/27 at North Dakota State* 18 0 11/10 at South Dakota* 6 0	10/6 at South Dakota* 21 0 10/12 Morningside*^ 25 0	11/9 South Dakota* 13 0 11/16 Bradley 6 32	1950 (5-2-2, 3-2-1 NCC) Coach: Frank Zazula
11/17 Mt. St. Charles (Mont.) 12 20	10/23 South Dakota State*# 6 0	11/10 Bradiey 0 32 11/23 Arizona State^ 12 30	9/16 Moorhead State 53 0
210 37	10/27 at North Dakota State* 0 7	102 110	9/22 Northern Iowa* 21 33
	11/18 at St. Thomas (Penn.) 2 0		9/30 at Morningside* 13 13
1929 (9-1, 4-0 NCC)	11/23 at George Washington 7 0	1941 (4-5, 3-1 NCC)	10/6 Bemidji State 26 6
NCC CHAMPIONS	88 10	Coach: C.A. "Jack" West	10/14 South Dakota*# 28 7
Coach: C.A. "Jack" West	4007 (6 0 0 0 0 0 NGC)	9/19 at Coll. of St. Thomas ^ 0 6	10/21 at South Dakota State* 21 21
9/20 St. Mary's (Minn.)@^ 14 7 9/28 at Wisconsin-Superior 26 6	1935 (6-2-2, 3-0-2 NCC) Coach: C.A. (Jack) West	9/26 Luther College^ 20 7 10/4 at Northern Iowa* 10 32	10/28 North Dakota State* 33 0 11/4 at Augustana* 27 7
9/28 at Wisconsin-Superior 26 6 10/4 Haskell (Kan.) Institute 6 13	9/20 Moorhead State^ 13 7	10/4 at Northern Iowa* 10 32 10/11 South Dakota* 14 7	11/4 at Augustana* 27 7 11/19 at Kentucky 0 83
10/5 at Manitoba 27 1	9/27 Luther College^ 45 0	10/11 South Dakota St* 33 15	222 170
10/11 South Dakota*^ 13 7	10/11 South Dakota*^ 25 0	10/25 North Dakota State*# 20 6	222 170
10/19 at Morningside* 26 0	10/19 at South Dakota State* 6 6	11/1 Bradley^ 7 19	1951 (2-4-0, 2-2 NCC)
10/26 North Dakota State*# 14 0	10/26 North Dakota State*# 20 20	11/8 at Montana 6 13	Coach: Frank Zazula
11/2 at South Dakota State* 7 6	11/2 at Morningside* 28 7	11/13 at Dayton 0 40	9/22 at Northern lowa* 19 49
11/16 Creighton 54 0	11/8 at St. Louis^ 7 6	110 145	9/29 Morningside* 21 16
11/30 Loyola (Chicago) 7 0 194 40	11/16 at Nebraska-Omaha* 14 6 11/23 at Western Maryland 7 13	19/12 (2-2-2-3 NCC)	10/13 South Dakota State*# 12 21 10/20 Beloit College 7 27
@Inauguration of night football	11/23 at Western Maryland 7 13 11/28 at George Washington 0 13	1942 (3-3, 2-3 NCC) Coach: Glenn Jarrett	10/20
emauguration or might houtball	165 78	10/2 Morningside*^ 7 6	11/10 at South Dakota 13 35
1930 (9-1, 4-0 NCC)	105 78	10/17 South Dakota State* 19 8	105 162
NCC CHAMPIONS	1936 (9-2, 4-0 NCC)	10/24 at North Dakota State* 14 26	100 102
Coach: C.A. "Jack" West	NCC CHAMPIONS	10/30 at Augustana*^ 0 19	1952 (3-6-0, 2-4 NCC)
9/19 St. Mary's (Minn.) 25 0	Coach: C.A. "Jack" West	11/6 at Bemidji State^ 13 7	Coach: Frank Zazula
9/26 at Wisconsin-Superior 39 0	9/18 College of St. Thomas 21 0	11/13 at South Dakota*# 0 26	9/20 at Bemidji State 31 0
10/3 Davis & Elkins (W.V.)^ 16 0	9/25 Luther College^ 19 6	53 92	9/27 at North Texas St. 0 55
10/10 Morningside*^ 32 0	10/2 Moorhead State^ 33 6	1045 (1.2.0.1.1 NGC)	10/4 South Dakota* 14 21
10/18 South Dakota State* 21 0 10/25 at North Dakota State*# 14 7	10/9 Northern lowa*^ 19 0 10/17 St. Louis# 13 6	1945 (1-2-0, 1-1 NCC) Coach: C.A. "Jack" West	10/11 Northern lowa* 14 27 10/18 at South Dakota State* 6 60
11/1 at US Military Academy 6 33	10/17 St. Louis# 13 0	10/13 Wpg. Blue Bombers 16 21	10/16 at 30tt 11 Dakota State*
11/7 at Duquesne 14 6	10/31 at North Dakota State* 14 0	10/20 North Dakota State* 20 12	11/1 at Augustana* 33 21
11/15 at South Dakota* 21 0	11/7 at DePaul 6 19	10/27 at North Dakota State*# 7 26	11/8 at Morningside* 20 6
12/25 at LA Athletic Club Firemen@ 14 9	11/13 at South Dakota* 6 0	43 59	11/15 at Beloit College 0 20
202 55	11/21 at Detroit 14 13		131 224
@West Coast Major College All-Star	<u>11/29 at Montana</u> 6 13	1946 (5-3-0, 2-2 NCC)	
		Coach: Glenn "Red" Jarrett	1953 (6-1-1, 3-1-1 NCC)
@West Coast Major College All-Star Team	11/29 at Montana 6 13 184 69	Coach: Glenn "Red" Jarrett 9/13 at Bemidji State 25 0	1953 (6-1-1, 3-1-1 NCC) Coach: Frank Zazula
@West Coast Major College All-Star Team 1931 (8-1-2, 4-0 NCC)	11/29 at Montana 6 13 184 69 1937 (4-4, 3-0 NCC)	Coach: Glenn "Red" Jarrett9/13at Bemidji State2509/20Luther College126	1953 (6-1-1, 3-1-1 NCC) <u>Coach: Frank Zazula</u> 9/19 at Bemidji State 21 13
@West Coast Major College All-Star Team 1931 (8-1-2, 4-0 NCC) NCC CHAMPIONS	11/29 at Montana 6 13 184 69 1937 (4-4, 3-0 NCC) NCC CHAMPIONS	Coach: Glenn "Red" Jarrett 9/13 at Bemidji State 25 0 9/20 Luther College 12 6 9/27 St. Thomas 13 6	1953 (6-1-1, 3-1-1 NCC) Coach: Frank Zazula 9/19 at Bemidji State 21 13 9/26 Augustana* 35 0
@West Coast Major College All-Star Team 1931 (8-1-2, 4-0 NCC) NCC CHAMPIONS Coach: C.A. "Jack" West	11/29 at Montana 6 13 184 69 1937 (4-4, 3-0 NCC)	Coach: Glenn "Red" Jarrett9/13at Bemidji State2509/20Luther College126	1953 (6-1-1, 3-1-1 NCC) <u>Coach: Frank Zazula</u> 9/19 at Bemidji State 21 13
@West Coast Major College All-Star Team 1931 (8-1-2, 4-0 NCC) NCC CHAMPIONS Coach: C.A. "Jack" West 9/18 Gustavus Adolphus^ 46 0	11/29 at Montana 6 13 184 69 1937 (4-4, 3-0 NCC) NCC CHAMPIONS Coach: C.A. "Jack" West	Coach: Glenn "Red" Jarrett 9/13 at Bemidji State 25 0 9/20 Luther College 12 6 9/27 St. Thomas 13 6 10/4 Augustana* 20 6	1953 (6-1-1, 3-1-1 NCC) Coach: Frank Zazula 9/19 at Bemidji State 21 13 9/26 Augustana* 35 0 10/3 South Dakota State* 13 13
@West Coast Major College All-Star Team 1931 (8-1-2, 4-0 NCC) NCC CHAMPIONS Coach: C.A. "Jack" West 9/18 Gustavus Adolphus^ 46 0 9/25 St. Olaf College^ 22 0 10/2 DePaul^ 41 7	11/29 at Montana 6 13 184 69 1937 (4-4, 3-0 NCC) NCC CHAMPIONS Coach: C.A. "Jack" West 9/24 St. Thomas^ 25 2 10/1 South Dakota *^ 13 7 10/9 at Northern lowa* 21 0	Coach: Glenn "Red" Jarrett 9/13 at Bemidji State 25 0 9/20 Luther College 12 6 9/27 St. Thomas 13 6 10/4 Augustana* 20 6 10/11 South Dakota* 21 6 10/19 North Dakota State*# 0 31 11/2 at Morningside* 39 41	1953 (6-1-1, 3-1-1 NCC) Coach: Frank Zazula 9/19 at Bemidji State 21 13 9/26 Augustana* 35 0 10/3 South Dakota State* 13 13 10/10 Morningside*# 21 20 10/17 at Northern lowa* 6 34 10/24 Montana State 14 7
@West Coast Major College All-Star Team 1931 (8-1-2, 4-0 NCC) NCC CHAMPIONS Coach: C.A. "Jack" West 9/18 Gustavus Adolphus^ 46 0 9/25 St. Olaf College^ 22 0 10/2 DePaul^ 41 7 10/10 South Dakota* 52 6	11/29 at Montana 6 13 184 69 1937 (4-4, 3-0 NCC) NCC CHAMPIONS Coach: C.A. "Jack" West 9/24 St. Thomas^ 25 2 10/1 South Dakota *^ 13 7 10/9 at Northern lowa* 21 0 10/15 DePaul 0 6	Coach: Glenn "Red" Jarrett 9/13 at Bemidji State 25 0 9/20 Luther College 12 6 9/27 St. Thomas 13 6 10/4 Augustana* 20 6 10/11 South Dakota* 21 6 10/19 North Dakota State*# 0 31 11/2 at Morningside* 39 41 11/9 at Bradley 7 14	1953 (6-1-1, 3-1-1 NCC) Coach: Frank Zazula 9/19 at Bemidji State 21 13 9/26 Augustana* 35 0 10/3 South Dakota State* 13 13 10/10 Morningside*# 21 20 10/17 at Northern lowa* 6 34 10/24 Montana State 14 7 10/31 at North Dakota State* 26 6
@West Coast Major College All-Star Team 1931 (8-1-2, 4-0 NCC) NCC CHAMPIONS Coach: C.A. "Jack" West 9/18 Gustavus Adolphus^ 46 0 9/25 St. Olaf College^ 22 0 10/2 DePaul^ 41 7 10/10 South Dakota* 52 6 10/17 at South Dakota State* 34 6	11/29 at Montana 6 13 184 69 1937 (4-4, 3-0 NCC) NCC CHAMPIONS Coach: C.A. "Jack" West 9/24 St. Thomas^ 25 2 10/1 South Dakota *^ 13 7 10/9 at Northern lowa* 21 0 10/15 DePaul 0 6 10/23 at Wpg. Blue Bombers 8 10	Coach: Glenn "Red" Jarrett 9/13 at Bemidji State 25 0 9/20 Luther College 12 6 9/27 St. Thomas 13 6 10/4 Augustana* 20 6 10/11 South Dakota* 21 6 10/19 North Dakota State*# 0 31 11/2 at Morningside* 39 41	1953 (6-1-1, 3-1-1 NCC) Coach: Frank Zazula 9/19 at Bemidji State 21 13 9/26 Augustana* 35 0 10/3 South Dakota State* 13 13 10/10 Morningside*# 21 20 10/17 at Northern lowa* 6 34 10/24 Montana State 14 7 10/31 at North Dakota State* 26 6 11/14 at South Dakota* 18 14
@West Coast Major College All-Star Team 1931 (8-1-2, 4-0 NCC) NCC CHAMPIONS Coach: C.A. "Jack" West 9/18 Gustavus Adolphus^ 46 0 9/25 St. Olaf College^ 22 0 10/2 DePaul^ 41 7 10/10 South Dakota* 52 6 10/17 at South Dakota State* 34 6 10/24 Oregon# 0 0	11/29 at Montana 6 13 184 69 1937 (4-4, 3-0 NCC) NCC CHAMPIONS Coach: C.A. "Jack" West 9/24 St. Thomas^ 25 2 10/1 South Dakota *^ 13 7 10/9 at Northern lowa* 21 0 10/15 DePaul 0 6 10/23 at Wpg. Blue Bombers 8 10 10/30 North Dakota State*# 27 0	Coach: Glenn "Red" Jarrett 9/13 at Bemidji State 25 0 9/20 Luther College 12 6 9/27 St. Thomas 13 6 10/4 Augustana* 20 6 10/11 South Dakota* 21 6 10/19 North Dakota State*# 0 31 11/2 at Morningside* 39 41 11/9 at Bradley 7 14 137 110	1953 (6-1-1, 3-1-1 NCC) Coach: Frank Zazula 9/19 at Bemidji State 21 13 9/26 Augustana* 35 0 10/3 South Dakota State* 13 13 10/10 Morningside*# 21 20 10/17 at Northern lowa* 6 34 10/24 Montana State 14 7 10/31 at North Dakota State* 26 6
@West Coast Major College All-Star Team 1931 (8-1-2, 4-0 NCC) NCC CHAMPIONS Coach: C.A. "Jack" West 9/18 Gustavus Adolphus^ 46 0 9/25 St. Olaf College^ 22 0 10/2 DePaul^ 41 7 10/10 South Dakota* 52 6 10/17 at South Dakota State* 34 6 10/24 Oregon# 0 0 10/31 North Dakota State* 20 12	11/29 at Montana 6 13 184 69 1937 (4-4, 3-0 NCC) NCC CHAMPIONS Coach: C.A. "Jack" West 9/24 St. Thomas^ 25 2 10/1 South Dakota *^ 13 7 10/9 at Northern lowa* 21 0 10/15 DePaul 0 6 10/23 at Wpg. Blue Bombers 8 10 10/30 North Dakota State*# 27 0 11/13 at Detroit 0 40	Coach: Glenn "Red" Jarrett 9/13 at Bemidji State 25 0 9/20 Luther College 12 6 9/27 St. Thomas 13 6 10/4 Augustana* 20 6 10/11 South Dakota* 21 6 10/19 North Dakota State*# 0 31 11/2 at Morningside* 39 41 11/9 at Bradley 7 14 1947 (4-4-0, 2-2 NCC)	1953 (6-1-1, 3-1-1 NCC) Coach: Frank Zazula 9/19 at Bemidji State 21 13 9/26 Augustana* 35 0 10/3 South Dakota State* 13 13 10/10 Morningside*# 21 20 10/17 at Northern lowa* 6 34 10/24 Montana State 14 7 10/31 at North Dakota State* 26 6 11/14 at South Dakota* 18 14 154 107
@West Coast Major College All-Star Team 1931 (8-1-2, 4-0 NCC) NCC CHAMPIONS Coach: C.A. "Jack" West 9/18 Gustavus Adolphus^ 46 0 9/25 St. Olaf College^ 22 0 10/2 DePaul^ 41 7 10/10 South Dakota* 52 6 10/17 at South Dakota State* 34 6 10/24 Oregon# 0 0 10/31 North Dakota State* 20 12 11/7 at College of St. Thomas 36 6	11/29 at Montana 6 13 184 69 1937 (4-4, 3-0 NCC) NCC CHAMPIONS Coach: C.A. "Jack" West 9/24 St. Thomas^ 25 2 10/1 South Dakota *^ 13 7 10/9 at Northern lowa* 21 0 10/15 DePaul 0 6 10/23 at Wpg. Blue Bombers 8 10 10/30 North Dakota State*# 27 0 11/13 at Detroit 0 40 11/25 at Montana 3 14	Coach: Glenn "Red" Jarrett 9/13 at Bemidji State 25 0 9/20 Luther College 12 6 9/27 St. Thomas 13 6 10/4 Augustana* 20 6 10/19 South Dakota* 21 6 10/19 North Dakota State*# 0 31 11/2 at Morningside* 39 41 11/9 at Bradley 7 14 1947 (4-4-0, 2-2 NCC) Coach: Glenn "Red" Jarrett	1953 (6-1-1, 3-1-1 NCC) Coach: Frank Zazula 9/19 at Bemidji State 21 13 9/26 Augustana* 35 0 10/3 South Dakota State* 13 13 10/10 Morningside*# 21 20 10/17 at Northern lowa* 6 34 10/24 Montana State 14 7 10/31 at North Dakota State* 26 6 11/14 at South Dakota* 18 14 154 107
@West Coast Major College All-Star Team 1931 (8-1-2, 4-0 NCC) NCC CHAMPIONS Coach: C.A. "Jack" West 9/18 Gustavus Adolphus^ 46 0 9/25 St. Olaf College^ 22 0 10/2 DePaul^ 41 7 10/10 South Dakota* 52 6 10/17 at South Dakota State* 34 6 10/24 Oregon# 0 0 10/31 North Dakota State* 20 12 11/7 at College of St. Thomas 36 6 11/14 at Morningside* 14	11/29 at Montana 6 13 184 69 1937 (4-4, 3-0 NCC) NCC CHAMPIONS Coach: C.A. "Jack" West 9/24 St. Thomas^ 25 2 10/1 South Dakota *^ 13 7 10/9 at Northern lowa* 21 0 10/15 DePaul 0 6 10/23 at Wpg. Blue Bombers 8 10 10/30 North Dakota State*# 27 0 11/13 at Detroit 0 40	Coach: Glenn "Red" Jarrett 9/13 at Bemidji State 25 0 9/20 Luther College 12 6 9/27 St. Thomas 13 6 10/4 Augustana* 20 6 10/19 North Dakota* 21 6 10/19 North Dakota State*# 0 31 11/2 at Morningside* 39 41 11/9 at Bradley 7 14 1947 (4-4-0, 2-2 NCC) Coach: Glenn "Red" Jarrett 9/12 at Oklahoma City 7 20	1953 (6-1-1, 3-1-1 NCC) Coach: Frank Zazula 9/19 at Bemidji State 21 13 9/26 Augustana* 35 0 10/3 South Dakota State* 13 13 10/10 Morningside*# 21 20 10/17 at Northern lowa* 6 34 10/24 Montana State 14 7 10/31 at North Dakota State* 26 6 11/14 at South Dakota* 18 14 154 107 1954 (4-5-0, 3-3 NCC) Coach: Frank Zazula
@West Coast Major College All-Star Team 1931 (8-1-2, 4-0 NCC) NCC CHAMPIONS Coach: C.A. "Jack" West 9/18 Gustavus Adolphus^ 46 0 9/25 St. Olaf College^ 22 0 10/2 DePaul^ 41 7 10/10 South Dakota* 52 6 10/17 at South Dakota State* 34 6 10/24 Oregon# 0 0 10/31 North Dakota State* 34 6 10/24 at College of St. Thomas 36 6 11/17 at College of St. Thomas 36 6 11/14 at Morningside* 14 4 11/21 at Duquesne 7 13	11/29 at Montana 6 13 184 69 1937 (4-4, 3-0 NCC) NCC CHAMPIONS Coach: C.A. "Jack" West 9/24 St. Thomas^ 25 2 10/1 South Dakota *^ 13 7 10/9 at Northern lowa* 21 0 10/15 DePaul 0 6 10/23 at Wpg. Blue Bombers 8 10 10/30 North Dakota State*# 27 0 11/13 at Detroit 0 40 11/25 at Montana 3 14	Coach: Glenn "Red" Jarrett 9/13 at Bemidji State 25 0 9/20 Luther College 12 6 9/27 St. Thomas 13 6 10/4 Augustana* 20 6 10/19 South Dakota* 21 6 10/19 North Dakota State*# 0 31 11/2 at Morningside* 39 41 11/9 at Bradley 7 14 1947 (4-4-0, 2-2 NCC) Coach: Glenn "Red" Jarrett 9/12 at Oklahoma City 7 20	1953 (6-1-1, 3-1-1 NCC) Coach: Frank Zazula 9/19 at Bemidji State 21 13 9/26 Augustana* 35 0 10/3 South Dakota State* 13 13 10/10 Morningside*# 21 20 10/17 at Northern Iowa* 6 34 10/24 Montana State 14 7 10/31 at North Dakota State* 26 6 11/14 at South Dakota* 18 14 154 107 1954 (4-5-0, 3-3 NCC) Coach: Frank Zazula
@West Coast Major College All-Star Team 1931 (8-1-2, 4-0 NCC) NCC CHAMPIONS Coach: C.A. "Jack" West 9/18 Gustavus Adolphus^ 46 0 9/25 St. Olaf College^ 22 0 10/2 DePaul^ 41 7 10/10 South Dakota* 52 6 10/17 at South Dakota State* 34 6 10/24 Oregon# 0 0 10/31 North Dakota State* 34 6 10/24 at College of St. Thomas 36 6 11/17 at College of St. Thomas 36 6 11/14 at Morningside* 14 4 11/21 at Duquesne 7 13	11/29 at Montana 6 13 184 69 1937 (4-4, 3-0 NCC) NCC CHAMPIONS Coach: C.A. "Jack" West 9/24 St. Thomas^ 25 2 10/1 South Dakota *^ 13 7 10/9 at Northern lowa* 21 0 10/15 DePaul 0 6 10/23 at Wpg. Blue Bombers 8 10 10/30 North Dakota State*# 27 0 11/13 at Detroit 0 40 11/25 at Montana 3 14 97 79 1938 (6-2, 2-1 NCC) Coach: C.A. "Jack" West	Coach: Glenn "Red" Jarrett 9/13 at Bemidji State 25 0 9/20 Luther College 12 6 9/27 St. Thomas 13 6 10/4 Augustana* 20 6 10/11 South Dakota* 21 6 10/19 North Dakota State*# 0 31 11/2 at Morningside* 39 41 11/9 at Bradley 7 14 1947 (4-4-0, 2-2 NCC) Coach: Glenn "Red" Jarrett 9/12 at Oklahoma City 7 20 9/14 Luther College 14 0 9/27 at Northern lowa* 0 20 10/4 at Augustana* 13 7	1953 (6-1-1, 3-1-1 NCC) Coach: Frank Zazula 9/19 at Bemidji State 21 13 9/26 Augustana* 35 0 10/3 South Dakota State* 13 13 10/10 Morningside*# 21 20 10/17 at Northern Iowa* 6 34 10/24 Montana State 14 7 10/31 at North Dakota State* 26 6 11/14 at South Dakota* 18 14 154 107 1954 (4-5-0, 3-3 NCC) Coach: Frank Zazula 9/18 Bemidji State 27 12 9/25 at Augustana* 39 0 10/2 at Morningside* 21 28
@West Coast Major College All-Star Team 1931 (8-1-2, 4-0 NCC) NCC CHAMPIONS Coach: C.A. "Jack" West 9/18 Gustavus Adolphus^ 46 0 9/25 St. Olaf College^ 22 0 10/2 DePaul^ 41 7 10/10 South Dakota* 52 6 10/17 at South Dakota State* 34 6 10/24 Oregon# 0 0 10/31 North Dakota State* 20 12 11/7 at College of St. Thomas 36 6 11/14 at Morningside* 14 4 11/21 at Duquesne 7 13 11/26 at George Washington 6 6	11/29 at Montana 6 13 184 69 1937 (4-4, 3-0 NCC) NCC CHAMPIONS Coach: C.A. "Jack" West 9/24 St. Thomas^ 25 2 10/1 South Dakota *^ 13 7 10/9 at Northern lowa* 21 0 10/15 DePaul 0 6 10/23 at Wpg. Blue Bombers 8 10 10/30 North Dakota State*# 27 0 11/13 at Detroit 0 40 11/25 at Montana 3 14 97 79 1938 (6-2, 2-1 NCC) Coach: C.A. "Jack" West 9/18 at Wpg. Blue Bombers^ 21 7	Coach: Glenn "Red" Jarrett 9/13 at Bemidji State 25 0 9/20 Luther College 12 6 9/27 St. Thomas 13 6 10/4 Augustana* 20 6 10/19 North Dakota* 21 6 10/19 North Dakota State*# 0 31 11/2 at Morningside* 39 41 11/9 at Bradley 7 14 1947 (4-4-0, 2-2 NCC) Coach: Glenn "Red" Jarrett 9/12 at Oklahoma City 7 20 9/14 Luther College 14 0 9/27 at Northern Iowa* 0 20 10/4 at Augustana* 13 7 10/11 Manitoba 47 0	1953 (6-1-1, 3-1-1 NCC) Coach: Frank Zazula 9/19 at Bemidji State 21 13 9/26 Augustana* 35 0 10/3 South Dakota State* 13 13 10/10 Morningside*# 21 20 10/17 at Northern Iowa* 6 34 10/24 Montana State 14 7 10/31 at North Dakota State* 26 6 11/14 at South Dakota* 18 14 154 107 1954 (4-5-0, 3-3 NCC) Coach: Frank Zazula 9/18 Bemidji State 27 12 9/25 at Augustana* 39 0 10/2 at Morningside* 21 28 10/9 South Dakota*# 27 21
@West Coast Major College All-Star Team 1931 (8-1-2, 4-0 NCC) NCC CHAMPIONS Coach: C.A. "Jack" West 9/18 Gustavus Adolphus^ 46 0 9/25 St. Olaf College^ 22 0 10/2 DePaul^ 41 7 10/10 South Dakota* 52 6 10/17 at South Dakota State* 34 6 10/24 Oregon# 0 0 10/31 North Dakota State* 20 12 11/7 at College of St. Thomas 36 6 11/14 at Morningside* 14 4 11/21 at Duquesne 7 13 11/26 at George Washington 6 6 278 60	11/29 at Montana 6 13 184 69 1937 (4-4, 3-0 NCC) NCC CHAMPIONS Coach: C.A. "Jack" West 9/24 St. Thomas^ 25 2 10/1 South Dakota *^ 13 7 10/9 at Northern lowa* 21 0 10/15 DePaul 0 6 10/23 at Wpg. Blue Bombers 8 10 10/30 North Dakota State*# 27 0 11/13 at Detroit 0 40 11/25 at Montana 3 14 97 79 1938 (6-2, 2-1 NCC) Coach: C.A. "Jack" West 9/18 at Wpg. Blue Bombers^ 21 7 9/23 South Dakota State*^ 37 0	Coach: Glenn "Red" Jarrett 9/13 at Bemidji State 25 0 9/20 Luther College 12 6 9/27 St. Thomas 13 6 10/4 Augustana* 20 6 10/19 North Dakota 21 6 10/19 North Dakota State*# 0 31 11/2 at Morningside* 39 41 11/9 at Bradley 7 14 1947 (4-4-0, 2-2 NCC) Coach: Glenn "Red" Jarrett 9/12 at Oklahoma City 7 20 9/14 Luther College 14 0 9/27 at Northern Iowa* 0 20 10/4 at Augustana* 13 7 10/11 Manitoba 47 0 10/18 at North Dakota State* 25 20	1953 (6-1-1, 3-1-1 NCC) Coach: Frank Zazula 9/19 at Bemidji State 21 13 9/26 Augustana* 35 0 10/3 South Dakota State* 13 13 10/10 Morningside*# 21 20 10/17 at Northern lowa* 6 34 10/24 Montana State 14 7 10/31 at North Dakota State* 26 6 11/14 at South Dakota* 18 14 154 107 1954 (4-5-0, 3-3 NCC) Coach: Frank Zazula 9/18 Bemidji State 27 12 9/25 at Augustana* 39 0 10/2 at Morningside* 21 28 10/9 South Dakota*# 27 21 10/16 Northern lowa* 13 14
@West Coast Major College All-Star Team 1931 (8-1-2, 4-0 NCC) NCC CHAMPIONS Coach: C.A. "Jack" West 9/18 Gustavus Adolphus^ 46 0 9/25 St. Olaf College^ 22 0 10/2 DePaul^ 41 7 10/10 South Dakota* 52 6 10/17 at South Dakota State* 34 6 10/24 Oregon# 0 0 10/31 North Dakota State* 20 12 11/7 at College of St. Thomas 36 6 11/14 at Morningside* 14 4 11/21 at Duquesne 7 13 11/26 at George Washington 6 6 278 60 1932 (7-1, 2-1 NCC) Coach: C.A. "Jack" West	11/29 at Montana 6 13 184 69 1937 (4-4, 3-0 NCC) NCC CHAMPIONS Coach: C.A. "Jack" West 9/24 St. Thomas^ 25 2 10/1 South Dakota *^ 13 7 10/9 at Northern lowa* 21 0 10/15 DePaul 0 6 10/23 at Wpg. Blue Bombers 8 10 10/30 North Dakota State*# 27 0 11/13 at Detroit 0 40 11/25 at Montana 3 14 97 79 1938 (6-2, 2-1 NCC) Coach: C.A. "Jack" West 9/18 at Wpg. Blue Bombers^ 21 7 9/23 South Dakota State*^ 37 0 9/30 Morningside College*^ 27 12	Coach: Glenn "Red" Jarrett 9/13 at Bemidji State 25 0 9/20 Luther College 12 6 10/4 Augustana* 20 6 10/11 South Dakota* 21 6 10/19 North Dakota State*# 0 31 11/2 at Morningside* 39 41 11/9 at Bradley 7 14 1947 (4-4-0, 2-2 NCC) Coach: Glenn "Red" Jarrett 9/12 at Oklahoma City 7 20 9/14 Luther College 14 0 9/27 at Northern Iowa* 0 20 10/4 at Augustana* 13 7 10/11 Manitoba 47 0 10/18 at North Dakota State* 25 20 10/25 Bradley# 15 39	1953 (6-1-1, 3-1-1 NCC) Coach: Frank Zazula 9/19 at Bemidji State 21 13 19/26 Augustana* 35 0 10/3 South Dakota State* 13 13 10/10 Morningside*# 21 20 10/17 at Northern lowa* 6 34 10/24 Montana State 14 7 10/31 at North Dakota State* 26 6 11/14 at South Dakota* 18 14 154 107 1954 (4-5-0, 3-3 NCC) Coach: Frank Zazula 9/18 Bemidji State 27 12 9/25 at Augustana* 39 0 10/2 at Morningside* 21 28 10/9 South Dakota*# 27 21 10/16 Northern lowa* 13 14 10/23 at South Dakota St* 20 34
@West Coast Major College All-Star Team 1931 (8-1-2, 4-0 NCC) NCC CHAMPIONS Coach: C.A. "Jack" West 9/18 Gustavus Adolphus^ 46 0 9/25 St. Olaf College^ 22 0 10/20 DePaul^ 41 7 10/10 South Dakota* 52 6 10/17 at South Dakota State* 34 6 10/24 Oregon# 0 0 10/31 North Dakota State* 20 12 11/7 at College of St. Thomas 36 6 11/14 at Morningside* 14 4 11/21 at Duquesne 7 13 11/26 at George Washington 6 6 1932 (7-1, 2-1 NCC) Coach: C.A. "Jack" West 9/23 Moorhead State^ 25 0	11/29 at Montana 6 13 184 69 1937 (4-4, 3-0 NCC) NCC CHAMPIONS Coach: C.A. "Jack" West 9/24 St. Thomas^ 25 2 10/1 South Dakota *^ 13 7 10/9 at Northern lowa* 21 0 10/15 DePaul 0 6 10/23 at Wpg. Blue Bombers 8 10 10/30 North Dakota State*# 27 0 11/13 at Detroit 0 40 11/25 at Montana 3 14 97 79 1938 (6-2, 2-1 NCC) Coach: C.A. "Jack" West 9/18 at Wpg. Blue Bombers^ 21 7 9/23 South Dakota State*^ 37 0 9/30 Morningside College*^ 27 12 10/14 DePaul 32 12	Coach: Glenn "Red" Jarrett 9/13 at Bemidji State 25 0 9/20 Luther College 12 6 9/27 St. Thomas 13 6 10/4 Augustana* 20 6 10/19 North Dakota* 21 6 10/19 North Dakota State*# 0 31 11/2 at Morningside* 39 41 11/9 at Bradley 7 14 Table Transport 19/4 (4-4-0, 2-2 NCC) Coach: Glenn "Red" Jarrett 9/12 at Oklahoma City 7 20 9/12 at Oklahoma City 7 20 9/27 at Northern lowa* 0 20 10/4 at Augustana* 13 7 10/11 Manitoba 47 0 10/18 at North Dakota State* 25 20 10/25 Bradley# 15 39 11/1 at South Dakota* <	1953 (6-1-1, 3-1-1 NCC) Coach: Frank Zazula 9/19 at Bemidji State 21 13 19/26 Augustana* 35 0 10/3 South Dakota State* 13 13 10/10 Morningside*# 21 20 10/17 at Northern lowa* 6 34 10/24 Montana State 14 7 10/31 at North Dakota State* 26 6 11/14 at South Dakota* 18 14 154 107 1954 (4-5-0, 3-3 NCC) Coach: Frank Zazula 9/18 Bemidji State 27 12 9/25 at Augustana* 39 0 10/2 at Morningside* 21 28 10/9 South Dakota*# 27 21 10/16 Northern lowa* 13 14 10/23 at South Dakota St* 20 34 10/30 North Dakota State* 40 7
@West Coast Major College All-Star Team 1931 (8-1-2, 4-0 NCC) NCC CHAMPIONS Coach: C.A. "Jack" West 9/18 Gustavus Adolphus^ 46 0 9/25 St. Olaf College^ 22 0 10/2 DePaul^ 41 7 10/10 South Dakota* 52 6 10/17 at South Dakota State* 34 6 10/24 Oregon# 0 0 10/31 North Dakota State* 20 12 11/7 at College of St. Thomas 36 6 11/14 at Morningside* 14 4 11/21 at Duquesne 7 13 11/26 at George Washington 6 6 278 60 1932 (7-1, 2-1 NCC) Coach: C.A. "Jack" West 9/23 Moorhead State^ 25 0 10/7 College of St. Thomas^ 27 0	11/29 at Montana 6 13 184 69 1937 (4-4, 3-0 NCC) NCC CHAMPIONS Coach: C.A. "Jack" West 9/24 St. Thomas^ 25 2 10/1 South Dakota *^ 13 7 10/9 at Northern lowa* 21 0 10/15 DePaul 0 6 10/23 at Wpg. Blue Bombers 8 10 10/30 North Dakota State*# 27 0 11/13 at Detroit 0 40 11/25 at Montana 3 14 97 79 1938 (6-2, 2-1 NCC) Coach: C.A. "Jack" West 9/18 at Wpg. Blue Bombers^ 21 7 9/23 South Dakota State*^ 37 0 9/30 Morningside College*^ 27 12 10/14 DePaul 32 12 10/22 Montana# 7 0	Coach: Glenn "Red" Jarrett 9/13 at Bemidji State 25 0 9/20 Luther College 12 6 10/4 Augustana* 20 6 10/11 South Dakota* 21 6 10/19 North Dakota State*# 0 31 11/2 at Morningside* 39 41 11/9 at Bradley 7 14 1947 (4-4-0, 2-2 NCC) Coach: Glenn "Red" Jarrett 9/12 at Oklahoma City 7 20 9/14 Luther College 14 0 9/27 at Northern Iowa* 0 20 10/4 at Augustana* 13 7 10/11 Manitoba 47 0 10/18 at North Dakota State* 25 20 10/25 Bradley# 15 39	1953 (6-1-1, 3-1-1 NCC) Coach: Frank Zazula 9/19 at Bemidji State 21 13 9/26 Augustana* 35 0 10/3 South Dakota State* 13 13 10/10 Morningside*# 21 20 10/17 at Northern lowa* 6 34 10/24 Montana State 14 7 10/31 at North Dakota State* 18 14 154 107 1954 (4-5-0, 3-3 NCC) Coach: Frank Zazula 9/18 Bemidji State 27 12 9/25 at Augustana* 39 0 10/2 at Morningside* 21 28 10/9 South Dakota*# 27 21 10/16 Northern lowa* 13 14 10/23 at South Dakota State* 20 34 10/30 North Dakota State* 40 7 11/6 at Montana State* 40 7
@West Coast Major College All-Star Team 1931 (8-1-2, 4-0 NCC) NCC CHAMPIONS Coach: C.A. "Jack" West 9/18 Gustavus Adolphus^ 46 0 9/25 St. Olaf College^ 22 0 10/2 DePaul^ 41 7 10/10 South Dakota* 52 6 10/17 at South Dakota State* 34 6 10/24 Oregon# 0 0 10/31 North Dakota State* 20 12 11/7 at College of St. Thomas 36 6 11/14 at Morningside* 14 4 11/21 at Duquesne 7 13 11/26 at George Washington 6 6 278 60 1932 (7-1, 2-1 NCC) Coach: C.A. "Jack" West 9/23 Moorhead State^ 25 0 10/7 College of St. Thomas^ 27 0 10/15 Howard (Ala.) College# 39	11/29 at Montana 6 13 184 69 1937 (4-4, 3-0 NCC) NCC CHAMPIONS Coach: C.A. "Jack" West 9/24 St. Thomas^ 25 2 10/1 South Dakota *^ 13 7 10/9 at Northern lowa* 21 0 10/15 DePaul 0 6 10/23 at Wpg. Blue Bombers 8 10 10/30 North Dakota State*# 27 0 11/13 at Detroit 0 40 11/25 at Montana 3 14 97 79 1938 (6-2, 2-1 NCC) Coach: C.A. "Jack" West 9/18 at Wpg. Blue Bombers^ 21 7 9/23 South Dakota State*^ 37 0 9/30 Morningside College*^ 27 12 10/14 DePaul 32 12 10/29 at North Dakota State* 13 17	Section Sect	1953 (6-1-1, 3-1-1 NCC) Coach: Frank Zazula 9/19 at Bemidji State 21 13 9/26 Augustana* 35 0 10/3 South Dakota State* 13 13 10/10 Morningside*# 21 20 10/17 at Northern lowa* 6 34 10/24 Montana State 14 7 10/31 at North Dakota State* 26 6 11/14 at South Dakota* 18 14 154 107 1954 (4-5-0, 3-3 NCC) Coach: Frank Zazula 9/18 Bemidji State 27 12 9/18 Bemidji State 27 12 9/12 at Morningside* 21 28 10/9 South Dakota*# 27 21 10/16 Northern lowa* 13 14 10/23 at South Dakota State* 20 34 10/30 North Dakota State* 40 7 11/6 at Montana State* 13 21 11/13 at Idaho 0 45
@West Coast Major College All-Star Team 1931 (8-1-2, 4-0 NCC) NCC CHAMPIONS Coach: C.A. "Jack" West 9/18 Gustavus Adolphus^ 46 0 9/25 St. Olaf College^ 22 0 10/2 DePaul^ 41 7 10/10 South Dakota* 52 6 10/17 at South Dakota State* 34 6 10/24 Oregon# 0 0 10/31 North Dakota State* 20 12 11/7 at College of St. Thomas 36 6 11/14 at Morningside* 14 4 11/21 at Duquesne 7 13 11/26 at George Washington 6 6 278 60 1932 (7-1, 2-1 NCC) Coach: C.A. "Jack" West 9/23 Moorhead State^ 25 0 10/7 College of St. Thomas^ 27 0 10/15 Howard (Ala.) College# 39 7 10/22 at North Dakota State* 6	11/29 at Montana 6 13 184 69 1937 (4-4, 3-0 NCC) NCC CHAMPIONS Coach: C.A. "Jack" West 9/24 St. Thomas^ 25 2 10/1 South Dakota *^ 13 7 10/9 at Northern Iowa* 21 0 10/15 DePaul 0 6 10/23 at Wpg. Blue Bombers 8 10 10/30 North Dakota State*# 27 0 11/13 at Detroit 0 40 11/25 at Montana 3 14 97 79 1938 (6-2, 2-1 NCC) Coach: C.A. "Jack" West 9/18 at Wpg. Blue Bombers^ 21 7 9/23 South Dakota State*^ 37 0 9/30 Morningside College*^ 27 12 10/14 DePaul 32 12 10/22 Montana# 7 0 10/29 at North Dakota State* 13 17 11/5 at Detroit 7 38	South Coach: Glenn "Red" Jarrett	1953 (6-1-1, 3-1-1 NCC) Coach: Frank Zazula 9/19 at Bemidji State 21 13 9/26 Augustana* 35 0 10/3 South Dakota State* 13 13 10/10 Morningside*# 21 20 10/17 at Northern lowa* 6 34 10/24 Montana State 14 7 10/31 at North Dakota State* 18 14 154 107 1954 (4-5-0, 3-3 NCC) Coach: Frank Zazula 9/18 Bemidji State 27 12 9/25 at Augustana* 39 0 10/2 at Morningside* 21 28 10/9 South Dakota*# 27 21 10/16 Northern lowa* 13 14 10/23 at South Dakota State* 20 34 10/30 North Dakota State* 40 7 11/6 at Montana State* 40 7
@West Coast Major College All-Star Team 1931 (8-1-2, 4-0 NCC) NCC CHAMPIONS Coach: C.A. "Jack" West 9/18 Gustavus Adolphus^ 46 0 9/25 St. Olaf College^ 22 0 10/2 DePaul^ 41 7 10/10 South Dakota* 52 6 10/17 at South Dakota State* 34 6 10/24 Oregon# 0 0 10/31 North Dakota State* 20 12 11/7 at College of St. Thomas 36 6 11/14 at Morningside* 14 4 11/21 at Duquesne 7 13 11/26 at George Washington 6 6 1932 (7-1, 2-1 NCC) Coach: C.A. "Jack" West 9/23 Moorhead State^ 25 0 10/7 College of St. Thomas^ 27 0 10/15 Howard (Ala.) College# 39 7 10/12 at North Dakota State* 6 7 10/28 South Dakota State* 6 7	11/29 at Montana	Section Sect	1953 (6-1-1, 3-1-1 NCC) Coach: Frank Zazula 9/19 at Bemidji State 21 13 9/26 Augustana* 35 0 10/3 South Dakota State* 13 13 10/10 Morningside*# 21 20 10/17 at Northern lowa* 6 34 10/24 Montana State 14 7 10/31 at North Dakota State* 26 6 11/14 at South Dakota* 18 14 154 107 1954 (4-5-0, 3-3 NCC) Coach: Frank Zazula 9/18 Bemidji State 27 12 9/18 Bemidji State 27 12 9/12 at Morningside* 21 28 10/9 South Dakota*# 27 21 10/16 Northern lowa* 13 14 10/23 at South Dakota State* 20 34 10/30 North Dakota State* 40 7 11/6 at Montana State* 13 21 11/13 at Idaho 0 45
@West Coast Major College All-Star Team 1931 (8-1-2, 4-0 NCC) NCC CHAMPIONS Coach: C.A. "Jack" West 9/18 Gustavus Adolphus^ 46 0 9/25 St. Olaf College^ 22 0 10/2 DePaul^ 41 7 10/10 South Dakota* 52 6 10/17 at South Dakota State* 34 6 10/24 Oregon# 0 0 10/31 North Dakota State* 20 12 11/7 at College of St. Thomas 36 6 11/14 at Morningside* 14 4 11/21 at Duquesne 7 13 11/26 at George Washington 6 6 278 60 1932 (7-1, 2-1 NCC) Coach: C.A. "Jack" West 9/23 Moorhead State^ 25 0 10/7 College of St. Thomas^ 27 0 10/15 Howard (Ala.) College# 39 7 10/28 South Dakota State* 13 0 11/5 Morningside* 12 0 11/19 at DePaul 13 6	11/29 at Montana 6 13 184 69 1937 (4-4, 3-0 NCC) NCC CHAMPIONS Coach: C.A. "Jack" West 9/24 St. Thomas^ 25 2 10/1 South Dakota *^ 13 7 10/9 at Northern lowa* 21 0 10/15 DePaul 0 6 10/23 at Wpg. Blue Bombers 8 10 10/30 North Dakota State*# 27 0 11/13 at Detroit 0 40 11/25 at Montana 3 14 97 79 1938 (6-2, 2-1 NCC) Coach: C.A. "Jack" West 9/18 at Wpg. Blue Bombers^ 21 7 9/23 South Dakota State*^ 37 0 9/30 Morningside College*^ 27 12 10/14 DePaul 32 12 10/22 Montana# 7 0 10/29 at North Dakota State* 13 17 11/5 at Detroit 7 38 11/11 Nebraska-Omaha 7 0	South Selenn "Red" Jarrett 9/13 at Bemidji State 25 0 9/20 Luther College 12 6 9/27 St. Thomas 13 6 10/4 Augustana* 20 6 10/11 South Dakota* 21 6 10/19 North Dakota State*# 0 31 11/2 at Morningside* 39 41 11/9 at Bradley 7 14 137 110 1947 (4-4-0, 2-2 NCC) Coach: Glenn "Red" Jarrett 9/12 at Northern Iowa* 0 20 10/4 at Augustana* 13 7 10/11 Manitoba 47 0 10/18 at North Dakota State* 25 20 10/25 Bradley# 15 39 11/1 at South Dakota* 7 20 128 126 1948 (3-7-0, 3-3 NCC) Coach: Glenn "Red" Jarrett 9/10 Oklahoma City 12 27 9/17 Morningside* 20 7	1953 (6-1-1, 3-1-1 NCC) Coach: Frank Zazula 9/19 at Bemidji State 21 13 19/26 Augustana* 35 0 10/3 South Dakota State* 13 13 10/10 Morningside*# 21 20 10/17 at Northern lowa* 6 34 10/24 Montana State 14 7 10/31 at North Dakota State* 26 6 11/14 at South Dakota* 18 14 154 107 1954 (4-5-0, 3-3 NCC) Coach: Frank Zazula 9/18 Bemidji State 27 12 9/25 at Augustana* 39 0 10/2 at Morningside* 21 28 10/9 South Dakota*# 27 21 10/16 Northern lowa* 13 14 10/23 at South Dakota State* 20 34 10/30 North Dakota State* 40 7 11/6 at Montana State 13 21 11/13 at Idaho 0 45 200 182 1955 (6-3-0, 3-3 NCC) Coach: Frank Zazula
@West Coast Major College All-Star Team 1931 (8-1-2, 4-0 NCC) NCC CHAMPIONS Coach: C.A. "Jack" West 9/18 Gustavus Adolphus^ 46 0 9/25 St. Olaf College^ 22 0 10/2 DePaul^ 41 7 10/10 South Dakota* 52 6 10/17 at South Dakota State* 34 6 10/24 Oregon# 0 0 10/31 North Dakota State* 20 12 11/7 at College of St. Thomas 36 6 11/1/1 at Morningside* 14 4 11/21 at Duquesne 7 13 11/26 at George Washington 6 6 278 60 1932 (7-1, 2-1 NCC) Coach: C.A. "Jack" West 9/23 Moorhead State^ 25 0 10/7 College of St. Thomas^ 27 0 10/15 Howard (Ala.) College# 39 7 10/28 South Dakota State* 6 7 10/28 South Dakota State* 13 0 11/5 Morningside* 12 0 11/19 at DePaul 13 6 11/24 at Loyola of the South 18 6	11/29 at Montana 6 13 184 69 1937 (4-4, 3-0 NCC) NCC CHAMPIONS Coach: C.A. "Jack" West 9/24 St. Thomas^ 25 2 10/1 South Dakota *^ 13 7 10/9 at Northern lowa* 21 0 10/15 DePaul 0 6 10/23 at Wpg. Blue Bombers 8 10 10/30 North Dakota State*# 27 0 11/13 at Detroit 0 40 11/25 at Montana 3 14 97 79 1938 (6-2, 2-1 NCC) Coach: C.A. "Jack" West 9/18 at Wpg. Blue Bombers^ 21 7 9/23 South Dakota State*^ 37 0 9/30 Morningside College*^ 27 12 10/14 DePaul 32 12 10/29 at North Dakota State* 13 17 11/5 at Detroit 7 38 11/11 Nebraska-Omaha 7 0 151 86	South	1953 (6-1-1, 3-1-1 NCC) Coach: Frank Zazula 9/19 at Bemidji State 21 13 19/26 Augustana* 35 0 10/3 South Dakota State* 13 13 10/10 Morningside*# 21 20 10/17 at Northern lowa* 6 34 10/24 Montana State 14 7 10/31 at North Dakota State* 26 6 11/14 at South Dakota* 18 14 154 107 1954 (4-5-0, 3-3 NCC) Coach: Frank Zazula 9/18 Bemidji State 27 12 9/25 at Augustana* 39 0 10/2 at Morningside* 21 28 10/9 South Dakota*# 27 21 10/16 Northern lowa* 3 14 10/23 at South Dakota St* 20 34 10/30 North Dakota St* 20 34 10/30 North Dakota St* 20 34 11/13 at Idaho 0 45 200 182 1955 (6-3-0, 3-3 NCC) Coach: Frank Zazula 9/17 Hamline 27 0
@West Coast Major College All-Star Team 1931 (8-1-2, 4-0 NCC) NCC CHAMPIONS Coach: C.A. "Jack" West 9/18 Gustavus Adolphus^ 46 0 9/25 St. Olaf College^ 22 0 10/2 DePaul^ 41 7 10/10 South Dakota* 52 6 10/17 at South Dakota State* 34 6 10/24 Oregon# 0 0 10/31 North Dakota State* 20 12 11/7 at College of St. Thomas 36 6 11//24 at Morningside* 14 4 11/21 at Duquesne 7 13 11/26 at George Washington 6 6 278 60 1932 (7-1, 2-1 NCC) Coach: C.A. "Jack" West 9/23 Moorhead State^ 25 0 10/17 College of St. Thomas^ 27 0 10/15 Howard (Ala.) College# 39 7 10/28 South Dakota State* 13 0 11/5 Morningside* 12 0 11/19 at DePaul 13 6	11/29 at Montana 6 13 184 69 1937 (4-4, 3-0 NCC) NCC CHAMPIONS Coach: C.A. "Jack" West 9/24 St. Thomas^ 25 2 10/1 South Dakota *^ 13 7 10/9 at Northern lowa* 21 0 10/15 DePaul 0 6 10/23 at Wpg. Blue Bombers 8 10 10/30 North Dakota State*# 27 0 11/13 at Detroit 0 40 11/25 at Montana 3 14 97 79 1938 (6-2, 2-1 NCC) Coach: C.A. "Jack" West 9/18 at Wpg. Blue Bombers^ 21 7 9/23 South Dakota State*^ 37 0 9/30 Morningside College*^ 27 12 10/14 DePaul 32 12 10/22 Montana# 7 0 10/29 at North Dakota State* 13 17 11/5 at Detroit 7 38 11/11 Nebraska-Omaha 7 0 1939 (5-3, 3-1 NCC) NCC CHAMPIONS	South Selenn "Red" Jarrett	1953 (6-1-1, 3-1-1 NCC) Coach: Frank Zazula 9/19 at Bemidji State 21 13 9/26 Augustana* 35 0 10/3 South Dakota State* 13 13 10/10 Morningside*# 21 20 10/17 at Northern lowa* 6 34 10/24 Montana State 14 7 10/31 at North Dakota State* 26 6 11/14 at South Dakota* 18 14 154 107 1954 (4-5-0, 3-3 NCC) Coach: Frank Zazula 9/18 Bemidji State 27 12 9/25 at Augustana* 39 0 10/2 at Morningside* 21 28 10/9 South Dakota*# 27 21 10/16 Northern lowa* 13 14 10/23 at South Dakota St* 20 34 10/30 North Dakota St* 20 34 10/30 North Dakota State* 40 7 11/6 at Montana State 13 21 11/13 at Idaho 0 45 200 182 1955 (6-3-0, 3-3 NCC) Coach: Frank Zazula 9/17 Hamline 27 0 9/24 Augustana* 32 19
@West Coast Major College All-Star Team 1931 (8-1-2, 4-0 NCC) NCC CHAMPIONS Coach: C.A. "Jack" West 9/18 Gustavus Adolphus^ 46 0 9/25 St. Olaf College^ 22 0 10/2 DePaul^ 41 7 10/10 South Dakota* 52 6 10/17 at South Dakota State* 34 6 10/24 Oregon# 0 0 10/31 North Dakota State* 20 12 11/7 at College of St. Thomas 36 6 11/14 at Morningside* 14 4 11/21 at Duquesne 7 13 11/26 at George Washington 6 6 278 60 1932 (7-1, 2-1 NCC) Coach: C.A. "Jack" West 9/23 Moorhead State^ 25 0 10/7 College of St. Thomas^ 27 0 10/15 Howard (Ala.) College# 39 7 10/12 at North Dakota State* 6 7 10/28 South Dakota State* 6 7 10/28 South Dakota State* 13 0 11/5 Morningside* 12 0 11/19 at DePaul 13 6 11/24 at Loyola of the South 18 6	11/29 at Montana 6 13 184 69 1937 (4-4, 3-0 NCC) NCC CHAMPIONS Coach: C.A. "Jack" West 9/24 St. Thomas^ 25 2 10/1 South Dakota *^ 13 7 10/9 at Northern lowa* 21 0 10/15 DePaul 0 6 10/23 at Wpg. Blue Bombers 8 10 10/30 North Dakota State*# 27 0 11/13 at Detroit 0 40 11/25 at Montana 3 14 97 79 1938 (6-2, 2-1 NCC) Coach: C.A. "Jack" West 9/18 at Wpg. Blue Bombers^ 21 7 9/23 South Dakota State*^ 37 0 9/30 Morningside College*^ 27 12 10/14 DePaul 32 12 10/14 DePaul 32 12 10/22 Montana# 7 0 10/29 at North Dakota State* 13 17 11/5 at Detroit 7 38 11/11 Nebraska-Omaha 7 0 1939 (5-3, 3-1 NCC) NCC CHAMPIONS Coach: C.A. "Jack" West	South Coach: Glenn "Red" Jarrett	1953 (6-1-1, 3-1-1 NCC) Coach: Frank Zazula 9/19 at Bemidji State 21 13 19/26 Augustana* 35 0 10/3 South Dakota State* 13 13 10/10 Morningside*# 21 20 10/17 at Northern lowa* 6 34 10/24 Montana State 14 7 10/31 at North Dakota State* 26 6 11/14 at South Dakota* 18 14 154 107 1954 (4-5-0, 3-3 NCC) Coach: Frank Zazula 9/18 Bemidji State 27 12 9/25 at Augustana* 39 0 10/2 at Morningside* 21 28 10/9 South Dakota*# 27 21 10/16 Northern lowa* 13 14 10/23 at South Dakota State* 20 34 10/30 North Dakota State* 40 7 11/6 at Montana State 13 21 11/13 at Idaho 0 45 1955 (6-3-0, 3-3 NCC) Coach: Frank Zazula 9/17 Hamline 27 0 9/24 Augustana* 32 19 10/1 South Dakota State* 6 14
@West Coast Major College All-Star Team 1931 (8-1-2, 4-0 NCC) NCC CHAMPIONS Coach: C.A. "Jack" West 9/18 Gustavus Adolphus^ 46 0 9/25 St. Olaf College^ 22 0 10/20 DePaul^ 41 7 10/10 South Dakota* 52 6 10/17 at South Dakota State* 34 6 10/24 Oregon# 0 0 10/31 North Dakota State* 20 12 11/7 at College of St. Thomas 36 6 11/14 at Morningside* 14 4 11/21 at Duquesne 7 13 11/26 at George Washington 6 6 278 60 1932 (7-1, 2-1 NCC) Coach: C.A. "Jack" West 9/23 Moorhead State^ 25 0 10/7 College of St. Thomas^ 27 0 10/15 Howard (Ala.) College# 39 7 10/22 at North Dakota State* 6 7 10/28 South Dakota State* 6 7 10/28 South Dakota State* 6 7 10/28 South Dakota State* 13 0 11/5 Morningside* 12 0 11/19 at DePaul 13 6 11/24 at Loyola of the South 18 6	11/29 at Montana 6 13 184 69 1937 (4-4, 3-0 NCC) NCC CHAMPIONS Coach: C.A. "Jack" West 9/24 St. Thomas^ 25 2 10/1 South Dakota *^ 13 7 10/9 at Northern lowa* 21 0 10/15 DePaul 0 6 10/23 at Wpg. Blue Bombers 8 10 10/30 North Dakota State*# 27 0 11/13 at Detroit 0 40 11/25 at Montana 3 14 97 79 1938 (6-2, 2-1 NCC) Coach: C.A. "Jack" West 9/18 at Wpg. Blue Bombers^ 21 7 9/23 South Dakota State*^ 37 0 9/30 Morningside College*^ 27 12 10/14 DePaul 32 12 10/14 DePaul 32 12 10/12 Montana# 7 0 10/29 at North Dakota State* 13 17 11/5 at Detroit 7 38 11/11 Nebraska-Omaha 7 0 151 86 1939 (5-3, 3-1 NCC) NCC CHAMPIONS Coach: C.A. "Jack" West 9/22 Nebraska-Omaha*^ 13 0	South Elenn "Red" Jarrett 9/13 at Bemidji State 25 0 9/20 Luther College 12 6 9/27 St. Thomas 13 6 10/4 Augustana* 20 6 10/11 South Dakota* 21 6 10/19 North Dakota State*# 0 31 11/2 at Morningside* 39 41 11/9 at Bradley 7 14 137 110 1947 (4-4-0, 2-2 NCC) Coach: Glenn "Red" Jarrett 9/12 at Oklahoma City 7 20 9/27 at Northern Iowa* 0 20 10/4 at Augustana* 13 7 10/11 Manitoba 47 0 10/18 at North Dakota State* 25 20 10/25 Bradley# 15 39 11/1 at South Dakota* 7 20 128 126 128 126 127 9/17 Morningside* 20 7 9/24 St. John's 0 14 10/2 at South Dakota State* 31 6 10/9 at Montana State* 31 6 10/9 at Montana State* 6 12 10/16 South Dakota*# 13 7 10/16 South Dakota**# 13 7 10/16 South Dak	1953 (6-1-1, 3-1-1 NCC) Coach: Frank Zazula 9/19 at Bemidji State 21 13 10/10 Augustana* 35 0 10/3 South Dakota State* 13 13 10/10 Morningside*# 21 20 10/17 at Northern lowa* 6 34 10/24 Montana State 14 7 10/31 at North Dakota State* 26 6 6 11/14 at South Dakota* 18 14 154 107 1954 (4-5-0, 3-3 NCC) Coach: Frank Zazula 9/18 Bemidji State 27 12 9/25 at Augustana* 39 0 10/2 at Morningside* 21 28 10/9 South Dakota*# 27 21 10/16 Northern lowa* 13 14 10/23 at South Dakota State* 40 7 11/6 at Montana State 13 21 11/13 at Idaho 0 45 200 182 1955 (6-3-0, 3-3 NCC) Coach: Frank Zazula 9/17 Hamline 27 0 9/24 Augustana* 32 19 10/1 South Dakota State* 6 14 10/8 Morningside*# 7 13
@West Coast Major College All-Star Team 1931 (8-1-2, 4-0 NCC) NCC CHAMPIONS Coach: C.A. "Jack" West 9/18 Gustavus Adolphus^ 46 0 9/25 St. Olaf College^ 22 0 10/2 DePaul^ 41 7 10/10 South Dakota* 52 6 10/17 at South Dakota State* 34 6 10/24 Oregon# 0 0 10/31 North Dakota State* 20 12 11/7 at College of St. Thomas 36 6 11/14 at Morningside* 14 4 11/21 at Duquesne 7 13 11/26 at George Washington 6 6 278 60 1932 (7-1, 2-1 NCC) Coach: C.A. "Jack" West 9/23 Moorhead State^ 25 0 10/7 College of St. Thomas^ 27 0 10/15 Howard (Ala.) College# 39 7 10/22 at North Dakota State* 6 7 10/28 South Dakota State* 6 7 10/28 South Dakota State* 13 0 11/5 Morningside* 12 0 11/19 at DePaul 13 6 11/24 at Loyola of the South 18 6 153 26	11/29 at Montana 6 13 184 69 1937 (4-4, 3-0 NCC) NCC CHAMPIONS Coach: C.A. "Jack" West 9/24 St. Thomas^ 25 2 10/1 South Dakota *^ 13 7 10/9 at Northern lowa* 21 0 10/15 DePaul 0 6 10/23 at Wpg. Blue Bombers 8 10 10/30 North Dakota State*# 27 0 11/13 at Detroit 0 40 11/25 at Montana 3 14 97 79 1938 (6-2, 2-1 NCC) Coach: C.A. "Jack" West 9/18 at Wpg. Blue Bombers^ 21 7 9/23 South Dakota State*^ 37 0 9/30 Morningside College*^ 27 12 10/14 DePaul 32 12 10/14 DePaul 32 12 10/29 Montana# 7 0 10/29 at North Dakota State* 13 17 11/5 at Detroit 7 38 11/11 Nebraska-Omaha 7 0 151 86 1939 (5-3, 3-1 NCC) NCC CHAMPIONS Coach: C.A. "Jack" West 9/22 Nebraska-Omaha*^ 13 0 9/29 Luther College^ 19 0	South Glenn "Red" Jarrett	1953 (6-1-1, 3-1-1 NCC) Coach: Frank Zazula 9/19 at Bemidji State 21 13 19/26 Augustana* 35 0 10/3 South Dakota State* 13 13 10/10 Morningside*# 21 20 10/17 at Northern lowa* 6 34 10/24 Montana State 14 7 10/31 at North Dakota State* 26 6 11/14 at South Dakota* 18 14 154 107 1954 (4-5-0, 3-3 NCC) Coach: Frank Zazula 9/18 Bemidji State 27 12 9/25 at Augustana* 39 0 10/2 at Morningside* 21 28 10/9 South Dakota*# 27 21 10/16 Northern lowa* 13 14 10/23 at South Dakota State* 20 34 10/30 North Dakota State* 40 7 11/6 at Montana State 13 21 11/13 at Idaho 0 45 200 182 1955 (6-3-0, 3-3 NCC) Coach: Frank Zazula 9/17 Hamline 27 0 9/24 Augustana* 32 19 10/1 South Dakota State* 6 14 10/8 Morningside*# 7 13 10/15 at Northern lowa* 7 13
@West Coast Major College All-Star Team 1931 (8-1-2, 4-0 NCC) NCC CHAMPIONS Coach: C.A. "Jack" West 9/18 Gustavus Adolphus^ 46 0 9/25 St. Olaf College^ 22 0 10/2 DePaul^ 41 7 10/10 South Dakota* 52 6 10/17 at South Dakota State* 34 6 10/24 Oregon# 0 0 10/31 North Dakota State* 20 12 11/7 at College of St. Thomas 36 6 11//21 at Duquesne 7 13 11/26 at George Washington 6 6 278 60 1932 (7-1, 2-1 NCC) Coach: C.A. "Jack" West 9/23 Moorhead State^ 25 0 10/7 College of St. Thomas^ 27 0 10/15 Howard (Ala.) College# 39 7 10/22 at North Dakota State* 6 7 10/28 South Dakota State* 13 0 11/5 Morningside* 12 0 11/19 at DePaul 13 6 11/24 at Loyola of the South 18 6 153 26	11/29 at Montana 6 13 184 69 1937 (4-4, 3-0 NCC) NCC CHAMPIONS Coach: C.A. "Jack" West 9/24 St. Thomas^ 25 2 10/1 South Dakota *^ 13 7 10/9 at Northern lowa* 21 0 10/15 DePaul 0 6 10/23 at Wpg. Blue Bombers 8 10 10/30 North Dakota State*# 27 0 11/13 at Detroit 0 40 11/25 at Montana 3 14 97 79 1938 (6-2, 2-1 NCC) Coach: C.A. "Jack" West 9/18 at Wpg. Blue Bombers^ 21 7 9/23 South Dakota State*^ 37 0 9/30 Morningside College*^ 27 12 10/14 DePaul 32 12 10/22 Montana# 7 0 10/29 at North Dakota State* 13 17 11/5 at Detroit 7 38 11/11 Nebraska-Omaha 7 0 151 86 1939 (5-3, 3-1 NCC) NCC CHAMPIONS Coach: C.A. "Jack" West 9/22 Nebraska-Omaha*^ 13 0 9/29 Luther College^ 19 0 10/6 Northern lowa*^ 19 6	South Glenn "Red" Jarrett	1953 (6-1-1, 3-1-1 NCC) Coach: Frank Zazula 9/19 at Bemidji State 21 13 19/26 Augustana* 35 0 10/3 South Dakota State* 13 13 10/10 Morningside*# 21 20 10/17 at Northern lowa* 6 34 10/24 Montana State 14 7 10/31 at North Dakota State* 18 14 154 107 1954 (4-5-0, 3-3 NCC) Coach: Frank Zazula 9/18 Bemidji State 27 12 9/25 at Augustana* 39 0 10/2 at Morningside* 21 28 10/9 South Dakota*# 27 21 10/16 Northern lowa* 13 14 10/23 at South Dakota State* 20 34 10/30 North Dakota State* 40 7 11/6 at Montana State 13 21 11/13 at Idaho 0 45 200 182 1955 (6-3-0, 3-3 NCC) Coach: Frank Zazula 9/17 Hamline 27 0 9/24 Augustana* 32 19 10/1 South Dakota State* 6 14 10/8 Morningside*# 7 13 10/15 at Northern lowa* 7 13 10/15 at Northern lowa* 7 13 10/12 Moorhead State* 39 0
@West Coast Major College All-Star Team 1931 (8-1-2, 4-0 NCC) NCC CHAMPIONS Coach: C.A. "Jack" West 9/18 Gustavus Adolphus^ 46 0 9/25 St. Olaf College^ 22 0 10/2 DePaul^ 41 7 10/10 South Dakota* 52 6 10/17 at South Dakota State* 34 6 10/24 Oregon# 0 0 10/31 North Dakota State* 20 12 11/7 at College of St. Thomas 36 6 11/14 at Morningside* 14 4 11/21 at Duquesne 7 13 11/26 at George Washington 6 6 1783 (7-1, 2-1 NCC) Coach: C.A. "Jack" West 9/23 Moorhead State^ 25 0 10/7 College of St. Thomas^ 27 0 10/15 Howard (Ala.) College# 39 7 10/22 at North Dakota State* 6 7 10/28 South Dakota State* 13 0 11/5 Morningside* 12 0 11/19 at DePaul 13 6 11/24 at Loyola of the South 18 6 11/24 at Loyola of the South 18 6 153 26	11/29 at Montana 6 13 184 69 1937 (4-4, 3-0 NCC) NCC CHAMPIONS Coach: C.A. "Jack" West 9/24 St. Thomas^ 25 2 10/1 South Dakota *^ 13 7 10/9 at Northern lowa* 21 0 10/15 DePaul 0 6 10/23 at Wpg. Blue Bombers 8 10 10/30 North Dakota State*# 27 0 11/13 at Detroit 0 40 11/25 at Montana 3 14 97 79 1938 (6-2, 2-1 NCC) Coach: C.A. "Jack" West 9/18 at Wpg. Blue Bombers^ 21 7 9/23 South Dakota State*^ 37 0 9/30 Morningside College*^ 27 12 10/14 DePaul 32 12 10/22 Montana# 7 0 10/29 at North Dakota State* 13 17 11/5 at Detroit 7 38 11/11 Nebraska-Omaha 7 0 151 86 1939 (5-3, 3-1 NCC) NCC CHAMPIONS Coach: C.A. "Jack" West 9/22 Nebraska-Omaha*^ 13 0 9/29 Luther College^ 19 0 10/6 Northern lowa*^ 19 6 10/14 at Toledo 7 26	South Glenn "Red" Jarrett	1953 (6-1-1, 3-1-1 NCC) Coach: Frank Zazula 9/19 at Bemidji State 21 13 9/26 Augustana* 35 0 10/3 South Dakota State* 13 13 10/10 Morningside*# 21 20 10/17 at Northern lowa* 6 34 10/24 Montana State 14 7 10/31 at North Dakota State* 26 6 11/14 at South Dakota* 18 14 154 107 1954 (4-5-0, 3-3 NCC) Coach: Frank Zazula 9/18 Bemidji State 27 12 9/25 at Augustana* 39 0 10/2 at Morningside* 21 28 10/9 South Dakota*# 27 21 10/16 Northern lowa* 13 14 10/23 at South Dakota State* 40 7 11/6 at Montana State 13 21 11/13 at Idaho 0 45 200 182 1955 (6-3-0, 3-3 NCC) Coach: Frank Zazula 9/17 Hamline 27 0 9/24 Augustana* 32 19 10/1 South Dakota State* 6 14 10/8 Morningside*# 7 13 10/15 at Northern lowa* 7 13 10/12 Moorhead State 39 0 10/29 at North Dakota State* 21 0
@West Coast Major College All-Star Team 1931 (8-1-2, 4-0 NCC) NCC CHAMPIONS Coach: C.A. "Jack" West 9/18 Gustavus Adolphus^ 46 0 9/25 St. Olaf College^ 22 0 10/20 DePaul^ 41 7 10/10 South Dakota* 52 6 10/17 at South Dakota State* 34 6 10/24 Oregon# 0 0 10/31 North Dakota State* 20 12 11/7 at College of St. Thomas 36 6 11/14 at Morningside* 14 4 11/21 at Duquesne 7 13 11/26 at George Washington 6 6 1932 (7-1, 2-1 NCC) Coach: C.A. "Jack" West 9/23 Moorhead State^ 25 0 10/7 College of St. Thomas^ 27 0 10/15 Howard (Ala.) College# 39 7 10/22 at North Dakota State* 6 7 10/28 South Dakota State* 13 0 11/5 Morningside* 12 0 11/19 at DePaul 13 6 11/24 at Loyola of the South 18 6 153 26 1933 (3-5-1, 1-2-1 NCC) Coach: C.A. "Jack" West Winnipeg Rugby Club 9/23 All-Stars 20 12 10/6 George Washington^ 6 27	11/29 at Montana 6 13 184 69 1937 (4-4, 3-0 NCC) NCC CHAMPIONS Coach: C.A. "Jack" West 9/24 St. Thomas^ 25 2 10/1 South Dakota *^ 13 7 10/9 at Northern lowa* 21 0 10/15 DePaul 0 6 10/23 at Wpg. Blue Bombers 8 10 10/30 North Dakota State*# 27 0 11/13 at Detroit 0 40 11/25 at Montana 3 14 97 79 1938 (6-2, 2-1 NCC) Coach: C.A. "Jack" West 9/18 at Wpg. Blue Bombers^ 21 7 9/23 South Dakota State*^ 37 0 9/30 Morningside College*^ 27 12 10/14 DePaul 32 12 10/22 Montana# 7 0 10/29 at North Dakota State* 13 17 11/5 at Detroit 7 38 11/11 Nebraska-Omaha 7 0 151 86 1939 (5-3, 3-1 NCC) NCC CHAMPIONS Coach: C.A. "Jack" West 9/22 Nebraska-Omaha*^ 13 0 9/29 Luther College^ 19 0 10/6 Northern lowa*^ 19 6 10/14 at Toledo 7 26	South Glenn "Red" Jarrett	1953 (6-1-1, 3-1-1 NCC) Coach: Frank Zazula 9/19 at Bemidji State 21 13 9/26 Augustana* 35 0 10/3 South Dakota State* 13 13 10/10 Morningside*# 21 20 10/17 at Northern lowa* 6 34 10/24 Montana State 14 7 10/31 at North Dakota State* 26 6 11/14 at South Dakota* 18 14 154 107 1954 (4-5-0, 3-3 NCC) Coach: Frank Zazula 9/18 Bemidji State 27 12 9/25 at Augustana* 39 0 10/2 at Morningside* 21 28 10/9 South Dakota*# 27 21 10/16 Northern lowa* 13 14 10/23 at South Dakota State* 40 7 11/6 at Montana State 13 21 11/13 at Idaho 0 45 200 182 1955 (6-3-0, 3-3 NCC) Coach: Frank Zazula 9/17 Hamline 27 0 9/24 Augustana* 32 19 10/1 South Dakota State* 6 14 10/8 Morningside*# 7 13 10/15 at Northern lowa* 7 13 10/12 Moorhead State 39 0 10/29 at North Dakota State* 21 0
@West Coast Major College All-Star Team 1931 (8-1-2, 4-0 NCC) NCC CHAMPIONS Coach: C.A. "Jack" West 9/18 Gustavus Adolphus^ 46 0 9/25 St. Olaf College^ 22 0 10/20 DePaul^ 41 7 10/10 South Dakota* 52 6 10/17 at South Dakota State* 34 6 10/24 Oregon# 0 0 10/31 North Dakota State* 34 6 10/24 Oregon# 0 1 11/7 at College of St. Thomas 36 6 11/14 at Morningside* 14 4 11/21 at Duquesne 7 13 11/26 at George Washington 6 6 1932 (7-1, 2-1 NCC) Coach: C.A. "Jack" West 9/23 Moorhead State^ 25 0 10/7 College of St. Thomas^ 27 0 10/15 Howard (Ala.) College# 39 7 10/22 at North Dakota State* 6 7 10/28 South Dakota State* 6 7 10/29 at Loyola of the South 18 6 11/24 at Loyola of the South 18 6 11/24 All-Stars 20 12 10/6 George Washington^ 6 27 10/13 South Dakota*^ 41 0	11/29 at Montana 6 13 184 69 1937 (4-4, 3-0 NCC) NCC CHAMPIONS Coach: C.A. "Jack" West 9/24 St. Thomas^ 25 2 10/1 South Dakota *^ 13 7 10/9 at Northern lowa* 21 0 10/15 DePaul 0 6 10/23 at Wpg. Blue Bombers 8 10 10/30 North Dakota State*# 27 0 11/13 at Detroit 0 40 11/25 at Montana 3 14 97 79 1938 (6-2, 2-1 NCC) Coach: C.A. "Jack" West 9/18 at Wpg. Blue Bombers^ 21 7 9/23 South Dakota State*^ 37 0 9/30 Morningside College*^ 27 12 10/14 DePaul 32 12 10/14 DePaul 32 12 10/22 Montana# 7 0 10/29 at North Dakota State* 13 17 11/5 at Detroit 7 38 11/11 Nebraska-Omaha 7 0 151 86 1939 (5-3, 3-1 NCC) NCC CHAMPIONS Coach: C.A. "Jack" West 9/22 Nebraska-Omaha*^ 13 0 9/29 Luther College^ 19 0 10/6 Northern lowa*^ 19 6 10/14 at Toledo 7 26 10/21 at South Dakota State* 13 14	South Coach: Glenn "Red" Jarrett	1953 (6-1-1, 3-1-1 NCC) Coach: Frank Zazula 9/19 at Bemidji State 21 13 19/26 Augustana* 35 0 10/3 South Dakota State* 13 13 10/10 Morningside*# 21 20 10/17 at Northern lowa* 6 34 10/24 Montana State 14 7 10/31 at North Dakota State* 26 6 11/14 at South Dakota* 18 14 154 107 1954 (4-5-0, 3-3 NCC) Coach: Frank Zazula 9/18 Bemidji State 27 12 9/25 at Augustana* 39 0 10/2 at Morningside* 21 28 10/9 South Dakota*# 27 21 10/16 Northern lowa* 13 14 10/23 at South Dakota State* 20 34 10/30 North Dakota State* 40 7 11/6 at Montana State 13 21 11/13 at Idaho 0 45 1955 (6-3-0, 3-3 NCC) Coach: Frank Zazula 9/17 Hamline 27 0 9/24 Augustana* 32 19 10/1 South Dakota State* 6 14 10/8 Morningside*# 7 13 10/15 South Dakota State* 6 14 10/8 Morningside*# 7 13 10/12 Morrhead State 39 0 10/29 at North Dakota State* 10/8 Morningside*# 7 13 10/12 Mornhead State 39 0 10/29 at North Dakota State* 21 10/19 South Dakota State* 13 10/19 South Dakota State* 14 10/8 Morningside*# 7 13 10/19 at Northen lowa* 7 13 10/22 Moorhead State 39 0 11/4 at Wisconsin-Superior 26 13
@West Coast Major College All-Star Team 1931 (8-1-2, 4-0 NCC) NCC CHAMPIONS Coach: C.A. "Jack" West 9/18 Gustavus Adolphus^ 46 0 9/25 St. Olaf College^ 22 0 10/2 DePaul^ 41 7 10/10 South Dakota* 52 6 10/17 at South Dakota State* 34 6 10/24 Oregon# 0 0 10/31 North Dakota State* 20 12 11/7 at College of St. Thomas 36 6 11/14 at Morningside* 14 4 11/21 at Duquesne 7 13 11/26 at George Washington 6 6 278 60 1932 (7-1, 2-1 NCC) Coach: C.A. "Jack" West 9/23 Moorhead State^ 25 0 10/7 College of St. Thomas^ 27 0 10/15 Howard (Ala.) College# 39 7 10/22 at North Dakota State* 6 7 10/28 South Dakota State* 13 0 11/5 Morningside* 12 0 11/19 at DePaul 13 6 11/24 at Loyola of the South 18 6 153 26 1933 (3-5-1, 1-2-1 NCC) Coach: C.A. "Jack" West Winnipeg Rugby Club 9/23 All-Stars 20 12 10/6 George Washington^ 6 27 10/13 South Dakota State* 41 0 10/21 South Dakota State* 21 18 10/28 North Dakota State* 21 18	11/29 at Montana 6 13 184 69 1937 (4-4, 3-0 NCC) NCC CHAMPIONS Coach: C.A. "Jack" West 9/24 St. Thomas^ 25 2 10/1 South Dakota *^ 13 7 10/9 at Northern lowa* 21 0 10/15 DePaul 0 6 10/23 at Wpg. Blue Bombers 8 10 10/30 North Dakota State*# 27 0 11/13 at Detroit 0 40 11/25 at Montana 3 14 97 79 1938 (6-2, 2-1 NCC) Coach: C.A. "Jack" West 9/18 at Wpg. Blue Bombers^ 21 7 9/23 South Dakota State*^ 37 0 9/30 Morningside College*^ 27 12 10/14 DePaul 32 12 10/22 Montana# 7 0 10/29 at North Dakota State* 13 17 11/5 at Detroit 7 38 11/11 Nebraska-Omaha 7 0 151 86 1939 (5-3, 3-1 NCC) NCC CHAMPIONS Coach: C.A. "Jack" West 9/22 Nebraska-Omaha*^ 13 0 9/29 Luther College^ 19 0 10/6 Northern lowa*^ 19 6 10/14 at Toledo 7 26 10/21 at South Dakota State* 13 14 10/28 North Dakota State* 18 0 11/11 at Coll. of St. Thomas^ 7 25 11/18 Morningside* 28 7	South Glenn Red Jarrett	1953 (6-1-1, 3-1-1 NCC) Coach: Frank Zazula 9/19 at Bemidji State 21 13 9/26 Augustana* 35 0 10/3 South Dakota State* 13 13 10/10 Morningside*# 21 20 10/17 at Northern lowa* 6 34 10/24 Montana State 14 7 10/31 at North Dakota State* 26 6 11/14 at South Dakota* 18 14 154 107 1954 (4-5-0, 3-3 NCC) Coach: Frank Zazula 9/18 Bemidji State 27 12 9/25 at Augustana* 39 0 10/2 at Morningside* 21 28 10/9 South Dakota*# 27 21 10/16 Northern lowa* 13 14 10/23 at South Dakota State* 20 34 10/30 North Dakota State* 40 7 11/6 at Montana State 13 21 11/13 at Idaho 0 45 200 182 1955 (6-3-0, 3-3 NCC) Coach: Frank Zazula 9/17 Hamline 27 0 9/24 Augustana* 32 19 10/1 South Dakota State* 6 14 10/8 Morningside*# 7 13 10/15 at Northern lowa* 7 13 10/22 Moorhead State 39 0 10/29 at North Dakota State* 21 0 11/4 at Wisconsin-Superior 26 13 11/12 at South Dakota* 18 14
@West Coast Major College All-Star Team 1931 (8-1-2, 4-0 NCC) NCC CHAMPIONS Coach: C.A. "Jack" West 9/18 Gustavus Adolphus^ 46 0 9/25 St. Olaf College^ 22 0 10/2 DePaul^ 41 7 10/10 South Dakota* 52 6 10/17 at South Dakota State* 34 6 10/24 Oregon# 0 0 10/31 North Dakota State* 20 12 11/7 at College of St. Thomas 36 6 11/14 at Morningside* 14 4 11/21 at Duquesne 7 13 11/26 at George Washington 6 6 10/27 College of St. Thomas^ 27 0 10/31 Morth Dakota State^ 20 10/32 Moorhead State^ 27 0 10/32 Moorhead State^ 27 0 10/7 College of St. Thomas^ 27 0 10/15 Howard (Ala.) College# 39 7 10/28 South Dakota State* 6 7 10/29 at DePaul 13 6 11/24 at Loyola of the South 18 6 153 26 1933 (3-5-1, 1-2-1 NCC) Coach: C.A. "Jack" West Winnipeg Rugby Club 9/23 All-Stars 20 12 10/6 George Washington^ 6 27 10/13 South Dakota *A 41 0 10/21 South Dakota State* 2 18 10/22 North Dakota State* 7 7 11/4 at Morningside* 7 7 11/4 at Morningside* 7 7	11/29 at Montana 6 13 184 69 1937 (4-4, 3-0 NCC) NCC CHAMPIONS Coach: C.A. "Jack" West 9/24 St. Thomas^ 25 2 10/1 South Dakota *^ 13 7 10/9 at Northern lowa* 21 0 10/15 DePaul 0 6 10/23 at Wpg. Blue Bombers 8 10 10/30 North Dakota State*# 27 0 11/13 at Detroit 0 40 11/25 at Montana 3 14 97 79 1938 (6-2, 2-1 NCC) Coach: C.A. "Jack" West 9/18 at Wpg. Blue Bombers^ 21 7 9/23 South Dakota State*^ 37 0 9/30 Morningside College*^ 27 12 10/14 DePaul 32 12 10/15 At Detroit 7 38 11/11 Nebraska-Omaha 7 0 151 86 1939 (5-3, 3-1 NCC) NCC CHAMPIONS Coach: C.A. "Jack" West 9/22 Nebraska-Omaha*^ 13 0 9/29 Luther College^ 19 0 10/6 Northern lowa*^ 19 6 10/14 at Toledo 7 26 10/21 at South Dakota State* 13 14 10/28 North Dakota State* 13 14	South Glenn Red Jarrett	1953 (6-1-1, 3-1-1 NCC) Coach: Frank Zazula 9/19 at Bemidji State 21 13 9/26 Augustana* 35 0 10/3 South Dakota State* 13 13 10/10 Morningside*# 21 20 10/17 at Northern lowa* 6 34 10/24 Montana State 14 7 10/31 at North Dakota State* 26 6 11/14 at South Dakota* 18 14 154 107 1954 (4-5-0, 3-3 NCC) Coach: Frank Zazula 9/18 Bemidji State 27 12 9/25 at Augustana* 39 0 10/2 at Morningside* 21 28 10/9 South Dakota*# 27 21 10/16 Northern lowa* 13 14 10/23 at South Dakota State* 20 34 10/30 North Dakota State* 40 7 11/6 at Montana State 13 21 11/13 at Idaho 0 45 200 182 1955 (6-3-0, 3-3 NCC) Coach: Frank Zazula 9/17 Hamline 27 0 9/24 Augustana* 32 19 10/1 South Dakota State* 6 14 10/8 Morningside*# 7 13 10/15 at Northern lowa* 32 19 10/1 South Dakota State* 6 14 10/8 Morningside*# 7 13 10/15 at Northern lowa* 7 13 10/12 Moorhead State 39 0 10/29 at North Dakota State* 21 0 11/4 at Wisconsin-Superior 26 13 11/12 at South Dakota* 18 14 183 86
@West Coast Major College All-Star Team 1931 (8-1-2, 4-0 NCC) NCC CHAMPIONS Coach: C.A. "Jack" West 9/18 Gustavus Adolphus^ 46 0 9/25 St. Olaf College^ 22 0 10/2 DePaul^ 41 7 10/10 South Dakota* 52 6 10/17 at South Dakota State* 34 6 10/24 Oregon# 0 0 10/31 North Dakota State* 20 12 11/7 at College of St. Thomas 36 6 11/14 at Morningside* 14 4 11/21 at Duquesne 7 13 11/26 at George Washington 6 6 278 60 1932 (7-1, 2-1 NCC) Coach: C.A. "Jack" West 9/23 Moorhead State^ 25 0 10/7 College of St. Thomas^ 27 0 10/15 Howard (Ala.) College# 39 7 10/22 at North Dakota State* 6 7 10/28 South Dakota State* 12 0 11/19 at DePaul 13 6 11/24 at Loyola of the South 18 6 153 26	11/29 at Montana 6 13 184 69 1937 (4-4, 3-0 NCC) NCC CHAMPIONS Coach: C.A. "Jack" West 9/24 St. Thomas^ 25 2 10/1 South Dakota *^ 13 7 10/9 at Northern lowa* 21 0 10/15 DePaul 0 6 10/23 at Wpg. Blue Bombers 8 10 10/30 North Dakota State*# 27 0 11/13 at Detroit 0 40 11/25 at Montana 3 14 97 79 1938 (6-2, 2-1 NCC) Coach: C.A. "Jack" West 9/18 at Wpg. Blue Bombers^ 21 7 9/23 South Dakota State*^ 37 0 9/30 Morningside College*^ 27 12 10/14 DePaul 32 12 10/22 Montana# 7 0 10/29 at North Dakota State* 13 17 11/5 at Detroit 7 38 11/11 Nebraska-Omaha 7 0 151 86 1939 (5-3, 3-1 NCC) NCC CHAMPIONS Coach: C.A. "Jack" West 9/22 Nebraska-Omaha*^ 13 0 9/29 Luther College^ 19 0 10/6 Northern lowa*^ 19 6 10/14 at Toledo 7 26 10/21 at South Dakota State* 13 14 10/28 North Dakota State* 18 0 11/11 at Coll. of St. Thomas^ 7 25 11/18 Morningside* 28 7	South Glenn Red Jarrett	1953 (6-1-1, 3-1-1 NCC) Coach: Frank Zazula 9/19 at Bemidji State 21 13 9/26 Augustana* 35 0 10/3 South Dakota State* 13 13 10/10 Morningside*# 21 20 10/17 at Northern lowa* 6 34 10/24 Montana State 14 7 10/31 at North Dakota State* 26 6 11/14 at South Dakota* 18 14 154 107 1954 (4-5-0, 3-3 NCC) Coach: Frank Zazula 9/18 Bemidji State 27 12 9/25 at Augustana* 39 0 10/2 at Morningside* 21 28 10/9 South Dakota*# 27 21 10/16 Northern lowa* 13 14 10/23 at South Dakota State* 20 34 10/30 North Dakota State* 40 7 11/6 at Montana State 13 21 11/13 at Idaho 0 45 200 182 1955 (6-3-0, 3-3 NCC) Coach: Frank Zazula 9/17 Hamline 27 0 9/24 Augustana* 32 19 10/1 South Dakota State* 6 14 10/8 Morningside*# 7 13 10/15 at Northern lowa* 7 13 10/22 Moorhead State 39 0 10/29 at North Dakota State* 21 0 11/4 at Wisconsin-Superior 26 13 11/12 at South Dakota* 18 14



9/22 Montana State 9/29 at Morningside*	13 33 3 7	1963 (6-3-0, 4-2 NCC) Coach: Marv Helling			9/13 9/20	Montana at Montana State	10 24 16 36	1975 (9-1-0, 8-0 NCC) NCC CHAMPIONS	
10/6 South Dakota*	14 32	9/14 Minnesota-Duluth	33	0	9/20	at South Dakota*	35 26	Coach: Jerry Olson	
10/13 at South Dakota State*		9/21 Augustana*	7	6	10/11	South Dakota State*#	13 19	9/13 at Montana State	
10/20 North Dakota State*#	14 7	9/28 at Montana	19	13	10/18	at North Dakota State*		9/20 Augustana*	36 34
10/27 Northern Iowa*	20 19	10/5 Morningside*	21	0 7		Augustana*	33 13 48 19	9/27 Morningside* 10/4 at Northern lowa	49 7 a* 21 20
11/3 at Augustana*	14 26 110 158	10/12 South Dakota State*# 10/19 at North Dakota State*	6 21	7	11/1 11/8	Morningside* at Northern Iowa*	48 19 10 40	10/11 South Dakota Sta	
	110 150	10/26 at Northern Iowa*	0	9	11/0	acriorencimowa	205 254	10/18 at North Dakota	State* 34 17
1957 (3-4-1, 2-3-1 NCC)		11/2 at Montana State	0	19				10/25 at South Dakota	
Coach: Marv Helling	24 10	11/9 at South Dakota*	55	0 61		5-3-1, 5-1-1 NCC)		11/1 at MSU Mankato 11/8 St Cloud State*	* 28 16 42 28
9/14 Bemidji State 9/21 Augustana*	34 19 21 6	'	162	01	9/12	: Jerry Olson at Montana	7 28	11/29 Livingston (Ala.)	
9/28 Morningside*	20 48	1964 (8-1, 5-1 NCC)			9/19	South Dakota*	14 14		320 197
10/5 at South Dakota*	27 27	NCC CHAMPIONS			9/26	MSU Mankato*	35 19	1076 (1 7 1 1 E NCC)	
10/12 South Dakota State*#	21 53	Coach: Marv Helling	20		10/3	at Augustana*	18 7	1976 (1-7-1, 1-5 NCC) Coach: Jerry Olson	
10/19 at North Dakota State* 10/26 at Northern Iowa*	9 0 27	9/12 St. Thomas 9/19 at Bemidji State	30 10	6 0		at South Dakota State* North Dakota State*#	36 3 3 20	9/11 Montana State	14 18
11/2 at Montana State	7 18	9/26 at Morningside*	26	8		at Morningside*	30 18	9/18 at Wisconsin	9 45
	159 198	10/3 Northern lowa*	0	34		Northern Iowa*	41 6	9/25 at Delaware 10/2 Northern Iowa*	17 59 22 24
		10/10 at South Dakota State*	35	28	11/7	at Arkansas State	18 23	10/9 South Dakota*	7 14
1958 (5-3-0, 5-1 NCC) NCC CHAMPIONS		10/17 North Dakota State*# 10/24 South Dakota*	20 21	13 14			202 138	10/16 at South Dakota	State* 6 28
Coach: Marv Helling		10/24 South Dakota" 10/31 Montana State	9	7	1971 (6-3-1, 5-2 NCC)		10/23 North Dakota Sta	
9/13 at Bemidji State	6 13	11/7 at Augustana*	48	0		HAMPIONS		11/6 at Augustana* 11/13 at Morningside*	14 10 13 13
9/20 Montana State	8 15	1	199 1	10		: Jerry Olson		11/13 at Morningside	117 233
9/27 at Morningside*	25 8	1005 (0.1.0.0.1.000)			9/11	at Montana State	17 15		
10/4 South Dakota* 10/11 at South Dakota State*	28 14 30 12	1965 (9-1-0, 6-1 NCC) Coach: Marv Helling			9/18 9/25	Montana at MSU Mankato*	14 27 10 13	1977 (4-6-1, 3-4-1 NCC))
10/18 North Dakota State*#	36 0	9/11 Bemidji State	20	6	10/2	Augustana*	26 10	Coach: Jerry Olson 9/3 Moorhead State	21 18
10/25 Northern Iowa*	14 0	9/18 Augustana*		13	10/9	South Dakota State*#	35 7	9/10 at Montana State	
11/1 at Augustana*	10 23	9/25 Morningside*	37	14		at North Dakota State*		9/17 St. Cloud State*	21 14
	157 85	10/2 at Northern Iowa* 10/9 South Dakota State*#	34 14	0 7	10/23 10/30	Morningside* at Northern Iowa*	59 7 23 10	9/24 Morningside*	12 14
1959 (2-5-1, 1-4-1 NCC)		10/16 at North Dakota State*	3	6	11/6	at South Dakota*	21 29	10/1 at Northern Iowa 10/8 at South Dakota	
Coach: Mary Helling		10/23 at South Dakota*	33	7		at Nevada-Las Vegas	17 17	10/15 South Dakota Sta	
9/12 at Montana	27 19	10/30 at Montana State	21	12		-	245 142	10/22 at North Dakota	State* 20 45
9/19 Augustana*	22 22	11/6 at Idaho State*	27	0	1072 (10 1 0 C 1 NCC)		10/29 at Nebraska-Om	
9/26 Morningside* 10/3 at South Dakota*	6 24 14 31	11/27 Northern Illinois (MWB)		20 85		10-1-0, 6-1 NCC) HAMPIONS		11/5 Augustana* 11/12 at Nevada-Las Ve	24 13 egas 14 38
10/10 South Dakota State*#	0 6	_	0			Jerry Olson		11/12 dtivevada Eus ve	165 195
10/17 at North Dakota State*		1966 (8-2-0, 5-1 NCC)			9/9	Montana State	42 28		
10/24 at Northern Iowa*	9 14	NCC CHAMPIONS			9/16	at Montana	42 14	1978 (5-5-0, 3-4 NCC)	
10/31 at Montana State	14 35 112 166	Coach: Marv Helling 9/17 at Montana	30	6	9/23 9/30	South Dakota* at Augustana*	33 3 28 16	Coach: Gene Murphy 9/2 Moorhead State	13 3
	112 100	9/24 Idaho State	41	0	10/7	at Morningside*	69 0	9/9 Montana State	13 21
1960 (4-3-1, 4-1 NCC)		10/1 Northern Iowa*	23	10		at South Dakota State*		9/16 at Eastern Monta	ana 55 0
Coach: Marv Helling		10/8 South Dakota*	31	17	10/21	North Dakota State*#	17 22	9/23 Nebraska-Omah 9/30 South Dakota Sta	
9/10 Montana 9/17 Montana State	14 21 6 6	10/15 at South Dakota State* 10/22 North Dakota State*#	43 15	0 18	10/28	Northern Iowa* MSU Mankato*	38 9 48 14	10/7 at Northern low	
9/17 Montana State 9/24 at Morningside*	34 13	10/22 North Dakota State #	21	59		at Nevada, Las Vegas	17 13	10/14 Augustana*	14 42
10/1 at South Dakota*	27 7	11/5 at Augustana*	30	20	12/9	Cal-Poly-SLO	38 21	10/21 North Dakota Sta	
10/8 at South Dakota State*		11/12 at Morningside*	62	0		(Camellia Bowl)		10/28 at South Dakota	
10/15 North Dakota State*#	16 7	12/10 Parsons (Pecan Bowl)	42				423 161	11/4 at Morningside*	48 3 245 201
10/22 Northern Iowa* 10/29 at Augustana	3 7 18 28]	338 1	54	1973 (6-4-0, 4-3 NCC)			2.5 201
10/27 at Augustalia	145 112	1967 (4-6-0, 4-2 NCC)				Jerry Olson		1979 (10-2, 5-1 NCC)	
	_	Coach: Marv Helling			9/8	at MSU Mankato*	14 17	NCC CHAMPIONS Coach: Gene Murphy	
1961 (6-3-0, 4-2 NCC)		9/9 at Northern Ārizona		39	9/15	Montana	31 10	9/1 Moorhead State	17 0
Coach: Marv Helling 9/16 Montana State	46 0	9/16 Montana 9/23 Morningside*	14 14	19 0	9/22 9/29	at Minnesota Augustana*	14 41 38 34	9/8 at Montana State	e 20 16
9/23 at Nebraska	0 33	9/30 at Northern Iowa*	0	7	10/6	Morningside*	43 7	9/15 Cal State-Sacram	
9/30 Morningside*	49 15	10/7 at South Dakota*	9	6	10/13	South Dakota State*#	28 20	9/22 at South Dakota 9/29 Illinois State	State* 13 0 20 0
10/7 at South Dakota*	21 7	10/14 South Dakota State*#	9	7		at North Dakota State*		10/6 at Augustana*	30 24
10/14 South Dakota State*#	14 13 26 6	10/21 at North Dakota State* 10/28 at Montana State	10	34 20	1	at Northern Iowa*	14 17	10/13 at North Dakota	State* 14 7
10/21 at North Dakota State* 10/28 at Northern Iowa*	26 6 0 25	10/28 at Montana State 11/4 Augustana*	16 35	7	11/3 11/10	at South Dakota* at Montana State	54 21 41 30	10/20 South Dakota*#	23 22
11/4 at Youngstown	20 13	11/11 Northern Michigan	6	2 <u>5</u>	11/10	at montana state	291 218	10/27 Morningside* 11/3 at Nebraska-Om	37 7 aha* 13 24
11/11 Augustana*	13 22		123 1					11/10 at Western Illinoi	
	189 134	1000/25000000				6-4-0, 5-2 NCC)		11/24 at Mississippi Co	llege& 15 35
1962 (5-4-0, 3-3 NCC)		1968 (3-5-0, 3-3 NCC) Coach: Jerry Olson				HAMPIONS : Jerry Olson			261 142
Coach: Mary Helling		9/14 at Montana	10	37	9/14	Montana State	34 14	1980 (6-4-0, 5-2 NCC)	
9/15 Youngstown	20 7	9/21 Northern Iowa*		14	9/21	at Minnesota	30 42	Coach: Pat Behrns	
9/22 Montana	14 8	9/28 South Dakota*	16	17	9/28	at Morningside*	41 0	9/6 at Portland State	
9/29 at Augustana*	0 7	10/12 at South Dakota State*		16	10/5	Northern Iowa*	42 26	9/13 Montana State	14 6
10/6 at Morningside* 10/13 at South Dakota State*	14 0	10/19 North Dakota State*# 10/26 at Augustana*		14 20		at South Dakota State* North Dakota State*#	6 55 31 20	9/20 at Northern Colo 9/27 Augustana*	orado* 22 27 34 7
10/20 North Dakota State*#	30 7	11/2 at Morningside*		20		South Dakota*	24 37	10/4 North Dakota Sta	
10/27 Northern Iowa*	8 13	11/9 Montana State		41	11/2	MSU Mankato*	35 27	10/11 at South Dakota	* 24 32
11/3 at Montana State	3 16		148 1	79	11/9	at Augustana*	37 36	10/18 at Morningside*	33 7
11/10 South Dakota*	31 0	1060 (4 E 0 4 3 NCC)			11/16	at NE Louisiana	15 39	10/25 Nebraska-Omah 11/1 South Dakota Sta	
	120 84	1969 (4-5-0, 4-3 NCC) Coach: Jerry Olson					295 296	11/1 South Dakota Sta 11/8 at Puget Sound	ate* 47 13 6 10
		9/6 St. Cloud State*	26	13				. 1/0 attaget Journa	263 164
		i .			1			1	



2007 2016	1981 (6-4-0, 4-3 NCC)	11/15 North Dakota State* 13 62	11/7 Nebraska-Omaha* 52 0	1998 (8-3-0, 7-2 NCC)
1972 A. Heread-Selmon 1 10 10 10 10 10 10 10		233 396		
2007 2017		1987 (6-4-0, 5-4 NCC)		
1925 South Dakotar* 27				
1907 Morningside* 2				
1907 at Peleviska Comaha* 19 21 10/3 St. Cloud State* 16 13 9/11 South Pention State* 16 13 11/17 Nurthern Michigan 11 31 10/24 Nethern Michigan 11 32 10/24 Nethern Michigan 12 10/24 Nethern Michigan 1				
10/24 inchemical State* 16 28 10/10 at KidyMankato* 3 24 9/18 Morningoide* 5 22 11/19 at Augustana* 3 18 19 10/19 at Augustana* 3 18 10/19				
10/23 Northern Colorado* 2 27 79 72 79 72 79 79				
1117 Northern Michigan 11 30 10/34 stourb Diskota State* 20 34 10/2 Stourb Diskota State* 30 10/34 stourb Diskota State* 31 10/34 stourb Diskota State* 32 10/34 Stourb Diskota State* 33 10/34 Stourb Diskota State* 34 10/34 Stourb Diskota State* 35 34 10/34 Stourb Diskota State* 34 34 34 34 34 34 34 3			1	
1992 (73-40, 5-3 NCC) 24 South Dakoto State* 1992 24 South Dakoto State* 27 South Dakoto State* 28 South Dakoto State* 28 South Dakoto State* 29 South Dako				
1982 17-40, 5-3 NCC 28 17-40, 6-3 NCC 29 29 29 29 29 29 29	181 147	10/31 at South Dakota State* 9 24		11/21 at Northern Colorado& 24 52
Seach Part Behrms				308 201
949 Puget So				
1981 Affordana State 28 29 1988 (7-4-0,6-3 MCC 1980 (7-4-0,6-3 MCC 1980 (3-7-4) (3-8 MCC 1980 (3-8 MCC 1980 (3-7-4) (3-8 MCC 1980 (3-7-4) (3-8 MCC 1980 (3-8 MCC 1980 (3-7-4) (3-8 MCC 1980 (3-7-4) (3-8 MCC 1980		243 209		
97.5 South Dakota 91.0 Coach: Roger Thomas 92.0 Northern Michigan 92.0 1727 MSU Markatok 82.1 1728 MSU Marka		1988 (7-4-0, 6-3 NCC)		
9/25 at South Dakota* 9 10 9/3 Morthern Michigan 9 10 11/27 MSU Mankato* 54 21 19/4 at Morthern Colorado* 18 10 10/3 Augustana* 9 10 10 14 MSC Loud State* 9 10 10 10/3 Augustana* 9 10 10/3 Augustana* 9 10 10/3 Augustana* 9 10/3				
10/29 Abrother Michigan 6.3 8 9/24 Morningide* 3 9/24 Morningide* 3 10/23 Abrother Michigan 6.3 9/24 Morningide* 3 10/23 Abrother Michigan 6.3 10/23 Abrother Michigan 6.3 10/25 Abrother Michigan				3
10/10 South Dakota State* 34 13 9/24 Monfingside* 30 21 19/24 (10-3 at Northern Colorado*) 18 21 10/23 at Northern Colorado* 18 21 10/23 at Northern Colorado* 21 21 13/24 10/24 13/24 10/24 13/24 10/24 13/24 10/24 13/24 10/24 13/24 10/24 13/24 10/24 13/24 10/24 13/24 10/24 13/24 10/24 13/24 10/24 13/24 10/24 13/24 10/24 13/24 10/24 13/24 10/24 13/24 10/24 13/24 10/24 13/24				
19023 A shorthern Colorado** 18 17 17 108 MSJ Mankato** 18 17 108 MSJ Mankato** 18 17 108 MSJ Mankato** 18 17 109 MS MSJ MS		,	313 180	
10/30 Augustana*			1004 (10 3 0 7 3 NGC)	J
1116				
213 131 10/22 a Nebraska-Omaha* 7 10 9/10 8emidig Sate 42 6 11/6 S.C. (Cod State* 45 7 10/29 South Dakota* 24 9 9/24 S.C. (Coud State* 17 18 11/20 A Nebraska-Omaha* 31 31 31 31 31 31 31 3				
1993 (6-5-Q.4-5 NCC) 17/2 at Subtribakota State* 24 99/2 at Northern Colorado* 24 29/2 at Northe				
Coach Pat Behms		10/29 South Dakota State* 35 34		
19/3 Michigan Fech 55 7 7 7 7 7 7 7 7	1983 (6-5-0, 4-5 NCC)			
9/10 Mortingside* 2 3 3 99 3 3 99 3 3 99 3 3	Coach: Pat Behrns			272 131
9/17 Ad south Dakota State* 27 26 20 caches Roger Thomas 27 27 10/1 at Northern Colorado* 24 26 9/2 at No. Michigan 27 27 10/1 at Northern Colorado* 27 27 10/2 at South Dakota State* 39 29 9/3 bouth Dakota State* 39 10/22 at South Dakota State* 39 10/23 at Northern Colorado* 39 10/23 at Northern Colorado* 39 10/23 at Northern Colorado* 39 10/23 at Northern Airzona 30 10/24 Augustana* 30 10/24 Aug		292 228		2000 (8 2 0 6 2 NCC)
9/4 South Dakota State* 2		1989 (3-7-1, 2-6-1 NCC)		
10 1 at Northern Colorado* 24 26 9/2 at No. Michigan 17 22 24 11/5 at South Dakota* 23 20 9/6 Minesota-Clouth 17 14 11/12 South Dakota* 23 20 9/16 South Dakota* 24 19 9/23 at Stouth Dakota* 25 10/2 at North Dakota* 25 10/2 at North Pachas 25 25 10/2 at North Pachas 25 25 10/2 at North Pachas				
10/12 MSU Mankato** 23 9 9/9 Minnesota-Duluth 7 4 11/12 South Dakota* 24 19 9/23 at South Dakota State* 13 23 11/19 Minnesota-State* 13 23 11/19 Morinisous State* 13 23 11/19 Morinisous State* 13 24 11/19 Morinisous State* 13 12 11/19 Morinisous State* 13 12 11/19 Morinisous State* 13 12 11/19 Morinisous State* 13 14 16 16 16 16 16 16 16				J
10/22 Alborth Dakota State* 2 4 19 9/23 at South Dakota* 14 17 17 17 17 17 17 17	10/8 MSU Mankato*# 23 9		11/12 South Dakota State* 32 6	9/16 South Dakota* 42 14
10/29 All North Dakota State* 6 23 9/30 Morningside* 7 12 12/3 at North Alabama® 7 32 16/3 Morningside* 20 7 10/3 All Northsaka-Omaha* 39 49 10/3 All Northsaka-Omaha* 39 49 10/3 All Northsaka-Omaha* 30 10/				
11/5 a fsouth Dakota* 16 26 10/7 at Augustana* 39 49 10/2 at Northern Colorado* 30 24 10/2 at Northern Colorado* 30 25 27 27 27 27 27 27 27				
11/12 Morningside* 20 7 10/14 Nebraska-Omaha* 33 23 23 1984 (8-3-0, 6-3 NCC) 10/24 31 31 10/24 31 31 10/24 31 31 10/24 31 31 10/24 31 31 31 31 31 31 31 3				
1984 (8-3-0, 6-3 NCC)			302 100	
1984 (8-3-0, 6-3 NCC) 10/26 St. Cloud State** 18 31 14 204 (262 17) 11/11 at North Dakota St.** 12 11/11 at North Dakota St.** 14 14 14 14 14 14 14			1995 (9-2-0, 8-1 NCC)	
1/11 at North Dakota St.* 0 21 9/9 at Bernidig Istate				
Michigan Tech 42 13 13 13 13 13 14 14 15 15 15 15 15 15	1984 (8-3-0, 6-3 NCC)			
9/88 Misconsin-Superior 62 0 1990 (7-3-0, 7-2 NCC) 1990 (7-3-0, 7-2 NCC) 290 3 4 1990 (7-3-0, 7-2 NCC) 290 3 5 1990 (7-3-0, 7-2 NCC) 290 3 1900 (7-3-0, 7-2 NCC) 290 3 1990 (7-3-0, 7-2 NCC) 290 (7-3-0, 7-2 NCC)	Coach: Pat Behrns			404 146
9.79 Augustana* 35 10 990 (7-3-0, 7-2 NCC) Coach: Roger Thomas 990 (7-3-0, 7-2 NCC) St. Cloud State** 46 7 7 990 (7-3-0, 7-2 NCC) 10/21 at South Dakota State* 14 3 16 10/21 at South Dakota State* 14 3 16 10/21 at South Dakota State* 17 10/21 at South Dakota* 24 21 10/22 at Morningside* 27 21 10/21 at South Dakota* 27 27 21 10/21 at South Dakota* 27 27 27 27 27 27 27 2	9/1 Michigan lech 42 13		9/16 Northern (olorado* 34 13	
		204 202		2001 (14 1 0 7 1 NCC)
Northern Colorado* 33 7 9/8 at Tex. A&M-Kingsville 23 26 10/14 MSU Mankato*# 27 21 10/21 at South Dakota* 35 9/15 at South Dakota\$t.* 24 21 10/21 at South Dakota* 27 21 10/21 at South Dakota* 27 21 10/21 at South Dakota* 27 21 10/21 at South Dakota* 28 28 28 28 29 29 25 24 21 24 21 24 21 24 21 24 21 24 21 24 21 24 24	9/8 Wisconsin-Superior 62 0		9/23 at Augustana* 39 29	
10/13 St. Cloud State* 24 13 3/22 South Dakota* 46 12 10/28 at Morningside* 44 21 21 74 North Dakota State* 21 77 77 78 78 78 79 79 79	9/8 Wisconsin-Superior 62 0 9/15 Augustana* 35 10	1990 (7-3-0, 7-2 NCC)	9/23 at Augustana* 39 29 9/30 South Dakota State* 14 3	NCC CHAMPIONS
10/20 at Nebraska-Omaha* 3 28 9/29 at Morningside* 3 14 10/6 Augustana* 35 27 11/11 St. Cloud State* 3 21 11/12 at Morningside* 3 0 0 10/27 at K. Cloud State* 42 25 11/3 MSU Mankato* 1 10/27 at K. Cloud State* 1 11/12 at Morningside* 3 0 0 10/27 at K. Cloud State* 1 11/12 at Morningside* 3 0 0 10/27 at K. Cloud State* 1 11/12 at Morningside* 3 0 10/27 at K. Cloud State* 1 11/12 at Morningside* 3 0 10/27 at K. Cloud State* 1 11/12 at Morningside* 3 1 11/10 North Dakota State* 1 4 25 11/3 MSU Mankato* 1 11/10 North Dakota State* 1 4 25 11/3 MSU Mankato* 1 11/10 North Dakota State* 1 4 25 11/3 MSU Mankato* 1 11/10 North Dakota State* 1 4 25 11/3 MSU Mankato* 1 11/10 North Dakota State* 1 4 25 11/3 MSU Mankato* 1 11/10 North Dakota State* 1 4 25 11/3 MSU Mankato* 1 11/10 North Dakota State* 1 4 25 11/3 MSU Mankato* 1 11/10 North Dakota State* 1 11/10 North Dakota Stat	9/8 Wisconsin-Superior 62 0 9/15 Augustana* 35 10 9/22 at South Dakota State* 46 7	1990 (7-3-0, 7-2 NCC) Coach: Roger Thomas	9/23 at Augustana* 39 29 9/30 South Dakota State* 14 3 10/7 at Nebraska-Omaha*^ 31 16	NCC CHAMPIONS Coach: Dale Lennon
10/27 North Dakota State* 3 14 10/6 Augustana* 35 27 11/11 3t. Morningside* 30 0 10/27 at St. Cloud State* 44 9 9/29 South Dakota State* 45 10/20 Northern Colorado*# 45 10/20 Northern Colorado*# 45 10/20 Northern Colorado*# 45 10/20 North Dakota State* 47 10/27 Northern Colorado* 47 North Dakota State* 47 North Dakota State* 48 North Dakota State* 47 North Dakota State* 10/20 Northern Colorado* 10/20 Northern C	9/8 Wisconsin-Superior 62 0 9/15 Augustana* 35 10 9/22 at South Dakota State* 46 7 9/29 Northern Colorado* 33 7 10/6 at MSU Mankato* 7 3	1990 (7-3-0, 7-2 NCC) Coach: Roger Thomas 9/8 at Tex. A&M-Kingsville 23 26 9/15 at South Dakota St.* 24 21	9/23 at Augustana* 39 29 9/30 South Dakota State* 14 3 10/7 at Nebraska-Omaha*^ 31 16 10/14 MSU Mankato*# 27 21 10/21 at South Dakota* 0 35	NCC CHAMPIONS Coach: Dale Lennon NCAA Division II Champions 9/1 at Central Washington 17 14
11/3 South Dakota* 14 1 6 10/13 at Kiebraska-Omaha* 35 10 10/20 Northern Colorado*# 15 17 10/27 at St. Cloud State* 42 25 11/3 MSU Mankato* 17 13 MSU Mankato* 17 13 MSU Mankato* 17 13 MSU Mankato* 18 19/97 at Northern Colorado* 27 28 11/10 Northern Colorado* 27 28 11/10 Northern Colorado* 27 28 11/10 Alberts State* 28 19/92 at South Dakota State* 0 49 10/20 Northern Airsona 0 41 9/14 East Stroudsburg 38 7 19/14 East St	9/8 Wisconsin-Superior 62 0 9/15 Augustana* 35 10 9/22 at South Dakota State* 46 7 9/29 Northern Colorado* 33 7 10/6 at MSU Mankato* 7 3 10/13 St. Cloud State*# 24 13	1990 (7-3-0, 7-2 NCC) Coach: Roger Thomas 9/8 at Tex. A&M-Kingsville 23 26 9/15 at South Dakota St.* 24 21 9/22 South Dakota* 46 12	9/23 at Augustana* 39 29 9/30 South Dakota State* 14 3 10/7 at Nebraska-Omaha*^ 31 16 10/14 MSU Mankato*# 27 21 10/21 at South Dakota* 0 35 10/28 at Morningside* 44 21	NCC CHAMPIONS Coach: Dale Lennon NCAA Division II Champions 9/1 at Central Washington 17 14 9/8 Minnesota-Crookston^ 57 6
11/11 at Morningside* 30 0 0/20 Northern Colorado*# 15 17 10/27 at St. Cloud State* 42 25 11/3 MSU Mankato* 17 13 11/10 North Dakota State* 14 42 276 215 11/10 North Dakota State* 18 77 18 11/10 North Dakota State* 19 7.2-0, 6-2 NCC) North Dakota State* 10 11/10 North Dakota	9/8 Wisconsin-Superior 62 0 9/15 Augustana* 35 10 9/22 at South Dakota State* 46 7 9/29 Northern Colorado* 33 7 10/6 at MSU Mankato* 7 3 10/13 St. Cloud State*# 24 13 10/20 at Nebraska-Omaha* 3 28	1990 (7-3-0, 7-2 NCC) Coach: Roger Thomas 9/8 at Tex. A&M-Kingsville 23 26 9/15 at South Dakota St.* 24 21 9/22 South Dakota* 46 12 9/29 at Morningside* 25 22	9/23 at Augustana* 39 29 9/30 South Dakota State* 14 3 10/7 at Nebraska-Omaha*^ 31 16 10/14 MSU Mankato*# 27 21 10/21 at South Dakota* 0 35 10/28 at Morningside* 44 21 11/4 North Dakota State* 21 7	NCC CHAMPIONS Coach: Dale Lennon NCAA Division II Champions 9/1 at Central Washington 17 14 9/8 Minnesota-Crookston^ 57 6 9/15 Northern Colorado*^ 13 7
10/27 at St. Cloud State* 42 25 11/3 MSU Mankato* 17 13 13 19/8 (3-8-0, 2-7 NCC) 11/10 North Dakota State* 14 42 25 11/3 MSU Mankato* 17 13 11/10 North Dakota State* 14 42 25 11/3 MSU Mankato* 17 13 11/10 North Dakota State* 14 42 25 11/3 MSU Mankato* 17 13 11/10 North Dakota State* 14 42 25 11/3 MSU Mankato* 18 11/3 MSU Mankato* 18 11/3 MSU Mankato* 18 18 18 18 18 18 18 1	9/8 Wisconsin-Superior 62 0 9/15 Augustana* 35 10 9/22 at South Dakota State* 46 7 9/29 Northern Colorado* 33 7 10/6 at MSU Mankato* 7 3 10/13 St. Cloud State*# 24 13 10/20 at Nebraska-Omaha* 3 28 10/27 North Dakota State* 3 14	1990 (7-3-0, 7-2 NCC) Coach: Roger Thomas 9/8 at Tex. A&M-Kingsville 23 26 9/15 at South Dakota St.* 24 21 9/22 South Dakota* 46 12 9/29 at Morningside* 25 22 10/6 Augustana* 35 27	9/23 at Augustana* 39 29 9/30 South Dakota State* 14 3 10/7 at Nebraska-Omaha*^ 31 16 10/14 MSU Mankato*# 27 21 10/21 at South Dakota* 0 35 10/28 at Morningside* 44 21 11/4 North Dakota State* 21 7 11/11 St. Cloud State* 35 21	NCC CHAMPIONS Coach: Dale Lennon NCAA Division II Champions 9/1 at Central Washington 17 14 9/8 Minnesota-Crookston^ 57 6 9/15 Northern Colorado*^ 13 7 9/22 New Haven^ 42 10
1	9/8 Wisconsin-Superior 62 0 9/15 Augustana* 35 10 9/22 at South Dakota State* 46 7 9/29 Northern Colorado* 33 7 10/6 at MSU Mankato* 7 3 10/13 St. Cloud State*# 24 13 10/20 at Nebraska-Omaha* 3 28 10/27 North Dakota State* 3 14 11/3 South Dakota* 14 16	1990 (7-3-0, 7-2 NCC) Coach: Roger Thomas 9/8 at Tex. A&M-Kingsville 23 26 9/15 at South Dakota St.* 24 21 9/22 South Dakota* 46 12 9/29 at Morningside* 25 22 10/6 Augustana* 35 27 10/13 at Nebraska-Omaha* 35 10	9/23 at Augustana* 39 29 9/30 South Dakota State* 14 3 10/7 at Nebraska-Omaha*^ 31 16 10/14 MSU Mankato*# 27 21 10/21 at South Dakota* 0 35 10/28 at Morningside* 44 21 11/4 North Dakota State* 21 7 11/11 St. Cloud State* 35 21 11/18 North Dakota State& 10 41	NCC CHAMPIONS Coach: Dale Lennon NCAA Division II Champions 9/1 at Central Washington 17 14 9/8 Minnesota-Crookston^ 57 6 9/15 Northern Colorado*^ 13 7 9/22 New Haven^ 42 10 9/29 South Dakota State* 44 9
Coach: Pat Behrns 977 at Northern Arizona 0 41 9714 East Stroudsburg 38 7 7 4 Northern Arizona 38 7 7 4 Northern Colorado* 38 7 7 7 17 Northern Colorado* 38 7 17 Northern Colorado* 40 Nor	9/8 Wisconsin-Superior 62 0 9/15 Augustana* 35 10 9/22 at South Dakota State* 46 7 9/29 Northern Colorado* 33 7 10/6 at MSU Mankato* 7 3 10/13 St. Cloud State*# 24 13 10/20 at Nebraska-Omaha* 3 28 10/27 North Dakota State* 3 14 11/3 South Dakota* 14 16 11/11 at Morningside* 30 0	1990 (7-3-0, 7-2 NCC) Coach: Roger Thomas 9/8 at Tex. A&M-Kingsville 23 26 9/15 at South Dakota St.* 24 21 9/22 South Dakota* 46 12 9/29 at Morningside* 25 22 10/6 Augustana* 35 27 10/13 at Nebraska-Omaha* 35 10 10/20 Northern Colorado*# 15 17	9/23 at Augustana* 39 29 9/30 South Dakota State* 14 3 10/7 at Nebraska-Omaha*^ 31 16 10/14 MSU Mankato*# 27 21 10/21 at South Dakota* 0 35 10/28 at Morningside* 44 21 11/4 North Dakota State* 21 7 11/11 St. Cloud State* 35 21 11/18 North Dakota State& 10 41	NCC CHAMPIONS Coach: Dale Lennon NCAA Division II Champions 9/1 at Central Washington 17 14 9/8 Minnesota-Crookston^ 57 6 9/15 Northern Colorado*^ 13 7 9/22 New Haven^ 42 10 9/29 South Dakota State* 44 9 10/6 North Dakota State* 19 7
9/74 East Stroudsburg 38 7 79/14 East Stroudsburg 38 7 79/14 East Stroudsburg 38 7 79/15 South Dakota* 3 45 600 19/16 East Stroudsburg 38 7 8 1991 (7-2-0, 6-2 NCC) 9/21 South Dakota* 3 45 9/28 at South Dakota State* 23 29 9/14 Moorhead State 21 14 10/5 at MSU Mankato** 41 18 9/28 at South Dakota* 36 10 10/19 at MSU Mankato** 49 10 10/26 South Dakota* 29 6 10/19 at Morningside* 7 48 10/19 at Morningside* 35 0 10/19 at Morningside* 27 28 10/19 St. Cloud State* 30 3 3 10/19 St. Cloud State* 30 10/19 At Northern Colorado* 27 28 11/19 St. Cloud State* 30 10/19 S	9/8 Wisconsin-Superior 62 0 9/15 Augustana* 35 10 9/22 at South Dakota State* 46 7 9/29 Northern Colorado* 33 7 10/6 at MSU Mankato* 7 3 10/13 St. Cloud State*# 24 13 10/20 at Nebraska-Omaha* 3 28 10/27 North Dakota State* 3 14 11/13 South Dakota* 14 16 11/11 at Morningside* 30 0 299 111	1990 (7-3-0, 7-2 NCC) Coach: Roger Thomas 9/8 at Tex. A&M-Kingsville 23 26 9/15 at South Dakota St.* 24 21 9/22 South Dakota* 46 12 9/29 at Morningside* 25 22 10/6 Augustana* 35 27 10/13 at Nebraska-Omaha* 35 10 10/20 Northern Colorado*# 15 17 10/27 at St. Cloud State* 42 25 11/3 MSU Mankato* 17 13	9/23 at Augustana* 39 29 9/30 South Dakota State* 14 3 10/7 at Nebraska-Omaha*^ 31 16 10/14 MSU Mankato*# 27 21 10/21 at South Dakota* 0 35 10/28 at Morningside* 44 21 11/4 North Dakota State* 21 7 11/11 St. Cloud State* 35 21 11/18 North Dakota State& 10 41 308 166 1996 (7-3-0, 6-3 NCC)	NCC CHAMPIONS Coach: Dale Lennon NCAA Division II Champions 9/1 at Central Washington 17 14 9/8 Minnesota-Crookston^ 57 6 9/15 Northern Colorado*^ 13 7 9/22 New Haven^ 42 10 9/29 South Dakota State* 44 9 10/6 North Dakota State* 19 7 10/13 at St. Cloud State* 35 28 10/20 Nebraska-Omaha*#(ot) 24 27
9/14 East Stroudsburg 38 7 7 9/14 East Stroudsburg 38 7 7 9/14 East Stroudsburg 38 7 9/21 South Dakota* 3 45 9/21 South Dakota* 23 29 9/24 Moorhead State 23 29 9/24 Moorhead State 21 14 10/12 Augustana*# 41 18 9/28 at South Dakota* 21 6 10/26 St. Cloud State* 30 3 10/26 at MSU Mankato* 49 10 10/26 St. Cloud State* 30 3 10/26 at MSU Mankato* 49 10 10/26 St. Cloud State* 30 10/26 at MSU Mankato* 49 10 10/26 St. Cloud State* 30 10/26 at MSU Mankato* 49 10 10/26 St. Cloud State* 30 10/26 at MSU Mankato* 49 10 10/26 South Dakota* 27 18 11/17 Winona State& 32 28 13 13 11/2 Morthern Colorado* 27 28 10/19 St. Cloud State*# 21 17 11/2 Morthern Colorado* 27 18 11/2 Morthern Colorado* 27 18 11/2 Morthern Colorado* 28 13 11/2 Morthern Colorado* 29 11/2 Morthern Color	9/8 Wisconsin-Superior 62 0 9/15 Augustana* 35 10 9/22 at South Dakota State* 46 7 9/29 Northern Colorado* 33 7 10/6 at MSU Mankato* 7 3 10/13 St. Cloud State*# 24 13 10/20 at Nebraska-Omaha* 3 28 10/27 North Dakota State* 3 14 11/1 at Morningside* 30 0 299 111 1985 (3-8-0, 2-7 NCC)	1990 (7-3-0, 7-2 NCC) Coach: Roger Thomas 9/8 at Tex. A&M-Kingsville 23 26 9/15 at South Dakota St.* 24 21 9/22 South Dakota* 46 12 9/29 at Morningside* 25 22 10/6 Augustana* 35 27 10/13 at Nebraska-Omaha* 35 10 10/20 Northern Colorado*# 15 17 10/27 at St. Cloud State* 42 25 11/3 MSU Mankato* 17 13 11/10 North Dakota State* 14 42	9/23 at Augustana* 39 29 9/30 South Dakota State* 14 3 10/7 at Nebraska-Omaha*^ 31 16 10/14 MSU Mankato*# 27 21 10/21 at South Dakota* 0 35 10/28 at Morningside* 44 21 11/4 North Dakota State* 21 7 11/11 St. Cloud State* 35 21 11/18 North Dakota State& 10 41 308 166 1996 (7-3-0, 6-3 NCC) Coach: Roger Thomas	NCC CHAMPIONS Coach: Dale Lennon NCAA Division II Champions 9/1 at Central Washington 17 14 9/8 Minnesota-Crookston^ 57 6 9/15 Northern Colorado*^ 13 7 9/22 New Haven^ 42 10 9/29 South Dakota State* 44 9 10/6 North Dakota State* 19 7 10/13 at St. Cloud State* 35 28 10/20 Nebraska-Omaha*#(ot) 24 27 10/27 at MSU Mankato* 28 14
South Dakota* 3 45 Coach: Roger Thomas 9/14 Moorhead State 21 14 10/15 at MSU Mankato* 49 10 10/12 Nebraska-Omaha*# 7 26 11/2 Northern Colorado* 27 28 11/16 at North Dakota State* 3 3 3 3 3 3 3 3 3	9/8 Wisconsin-Superior 62 0 9/15 Augustana* 35 10 9/22 at South Dakota State* 46 7 9/29 Northern Colorado* 33 7 10/6 at MSU Mankato* 7 3 10/13 St. Cloud State*# 24 13 10/20 at Nebraska-Omaha* 3 28 10/27 North Dakota State* 3 14 11/3 South Dakota* 14 16 11/11 at Morningside* 30 0 299 111 1985 (3-8-0, 2-7 NCC) Coach: Pat Behrns	1990 (7-3-0, 7-2 NCC) Coach: Roger Thomas 9/8 at Tex. A&M-Kingsville 23 26 9/15 at South Dakota St.* 24 21 9/22 South Dakota* 46 12 9/29 at Morningside* 25 22 10/6 Augustana* 35 27 10/13 at Nebraska-Omaha* 35 10 10/20 Northern Colorado*# 15 17 10/27 at St. Cloud State* 42 25 11/3 MSU Mankato* 17 13 11/10 North Dakota State* 14 42	9/23 at Augustana* 39 29 9/30 South Dakota State* 14 3 10/7 at Nebraska-Omaha*^ 31 16 10/14 MSU Mankato*# 27 21 10/21 at South Dakota* 0 35 10/28 at Morningside* 44 21 11/4 North Dakota State* 21 7 11/11 St. Cloud State* 35 21 11/18 North Dakota State& 10 41 308 166 1996 (7-3-0, 6-3 NCC) Coach: Roger Thomas 9/14 Moorhead State 38 7	NCC CHAMPIONS Coach: Dale Lennon NCAA Division II Champions 9/1 at Central Washington 17 14 9/8 Minnesota-Crookston^ 57 6 9/15 Northern Colorado*^ 13 7 9/22 New Haven^ 42 10 9/29 South Dakota State* 44 9 10/6 North Dakota State* 19 7 10/13 at St. Cloud State* 35 28 10/20 Nebraska-Omaha*#(ot) 24 27 10/27 at MSU Mankato* 28 14 11/3 Augustana* 37 14
9/28 at South Dakota State* 23 29 9/14 Moorhead State 21 14 10/15 at MSU Mankato* 6 28 9/21 South Dakota State* 36 10 10/19 at MSU Mankato* 49	9/8 Wisconsin-Superior 62 0 9/15 Augustana* 35 10 9/22 at South Dakota State* 46 7 9/29 Northern Colorado* 33 7 10/6 at MSU Mankato* 7 3 10/13 St. Cloud State*# 24 13 10/20 at Nebraska-Omaha* 3 28 10/27 North Dakota State* 3 14 11/3 South Dakota* 14 16 11/11 at Morningside* 30 0 299 111 1985 (3-8-0, 2-7 NCC) Coach: Pat Behrns 9/7 at Northern Arizona 0 41	1990 (7-3-0, 7-2 NCC) Coach: Roger Thomas 9/8 at Tex. A&M-Kingsville 23 26 9/15 at South Dakota St.* 24 21 9/22 South Dakota* 46 12 9/29 at Morningside* 25 22 10/6 Augustana* 35 27 10/13 at Nebraska-Omaha* 35 10 10/20 Northern Colorado*# 15 17 10/27 at St. Cloud State* 42 25 11/3 MSU Mankato* 17 13 11/10 North Dakota State* 14 42 276 215	9/23 at Augustana* 39 29 9/30 South Dakota State* 14 3 10/7 at Nebraska-Omaha*^ 31 16 10/14 MSU Mankato*# 27 21 10/21 at South Dakota* 0 35 10/28 at Morningside* 44 21 11/4 North Dakota State* 21 7 11/11 St. Cloud State* 35 21 11/18 North Dakota State& 10 41 308 166 1996 (7-3-0, 6-3 NCC) Coach: Roger Thomas 9/14 Moorhead State 38 7 9/21 at Northern Colorado* 6 21	NCC CHAMPIONS Coach: Dale Lennon NCAA Division II Champions 9/1 at Central Washington 17 14 9/8 Minnesota-Crookston^ 57 6 9/15 Northern Colorado*^ 13 7 9/22 New Haven^ 42 10 9/29 South Dakota State* 44 9 10/6 North Dakota State* 19 7 10/13 at St. Cloud State* 35 28 10/20 Nebraska-Omaha*#(ot) 24 27 10/27 at MSU Mankato* 28 14 11/3 Augustana* 37 14 11/10 at South Dakota*^ 48 7
10/5 at MSU Mankato* 6 28 d y/21 South Dakota State* 36 10 10/19 at MSU Mankato* 29 6 10/19 at Morningside* 7 48 10/5 Morningside* 335 0 10/12 Augustana* 20 15 11/9 at Northern Colorado* 27 28 10/19 St. Cloud State* 30 3 10/12 Augustana* 20 15 11/9 at North Dakota State* 27 6 11/9 Nebraska-Omaha* 7 19 10/26 at MSU Mankato* 18 21 17 11/16 at North Dakota State* 0 49 11/2 Northern Colorado* 7 19 10/26 at MSU Mankato* 18 21 17 11/16 at North Dakota State* 0 49 11/2 Northern Colorado* 27 28 11/12 Northern Colorado* 27 28 11/14 at North Dakota State* 27 6 11/9 Northern Colorado* 27 28 11/12 Northern Colorado* 27 28 11/12 Northern Colorado* 27 28 11/19 At North Dakota State* 27 6 11/9 Northern Colorado* 28 11/2 Northern Colorado* 29 11/2 Northern	9/8 Wisconsin-Superior 62 0 9/15 Augustana* 35 10 9/22 at South Dakota State* 46 7 9/29 Northern Colorado* 33 7 10/6 at MSU Mankato* 7 3 10/13 St. Cloud State*# 24 13 10/20 at Nebraska-Omaha* 3 28 10/27 North Dakota State* 3 14 11/3 South Dakota* 14 16 11/11 at Morningside* 30 0 299 111 1985 (3-8-0, 2-7 NCC) Coach: Pat Behrns 9/7 at Northern Arizona 0 41 9/14 East Stroudsburg 38 7	1990 (7-3-0, 7-2 NCC) Coach: Roger Thomas 9/8 at Tex. A&M-Kingsville 23 26 9/15 at South Dakota St.* 24 21 9/22 South Dakota* 46 12 9/29 at Morningside* 25 22 10/6 Augustana* 35 27 10/13 at Nebraska-Omaha* 35 10 10/20 Northern Colorado*# 15 17 10/27 at St. Cloud State* 42 25 11/3 MSU Mankato* 17 13 11/10 North Dakota State* 14 42 276 215	9/23 at Augustana* 39 29 9/30 South Dakota State* 14 3 10/7 at Nebraska-Omaha*^ 31 16 10/14 MSU Mankato*# 27 21 10/21 at South Dakota* 0 35 10/28 at Morningside* 44 21 11/4 North Dakota State* 21 7 11/11 St. Cloud State* 35 21 11/18 North Dakota State& 10 41 308 166 1996 (7-3-0, 6-3 NCC) Coach: Roger Thomas 9/14 Moorhead State 38 7 9/21 at Northern Colorado* 6 21 9/28 Augustana* 27 14	NCC CHAMPIONS Coach: Dale Lennon NCAA Division II Champions 9/1 at Central Washington 17 14 9/8 Minnesota-Crookston^ 57 6 9/15 Northern Colorado*^ 13 7 9/22 New Haven^ 42 10 9/29 South Dakota State* 44 9 10/6 North Dakota State* 19 7 10/13 at St. Cloud State* 35 28 10/20 Nebraska-Omaha*#(ot) 24 27 10/27 at MSU Mankato* 28 14 11/3 Augustana* 37 14 11/17 Winona State& 42 28
10/12 Augustana*#	9/8 Wisconsin-Superior 62 0 9/15 Augustana* 35 10 9/22 at South Dakota State* 46 7 9/29 Northern Colorado* 33 7 10/6 at MSU Mankato* 7 3 10/13 St. Cloud State*# 24 13 10/20 at Nebraska-Omaha* 3 28 10/27 North Dakota State* 3 14 11/3 South Dakota* 14 16 11/11 at Morningside* 30 0 299 111 1985 (3-8-0, 2-7 NCC) Coach: Pat Behrns 9/7 at Northern Arizona 0 41 9/14 East Stroudsburg 38 7 9/21 South Dakota* 3 45	1990 (7-3-0, 7-2 NCC) Coach: Roger Thomas 9/8 at Tex. A&M-Kingsville 23 26 9/15 at South Dakota St.* 24 21 9/22 South Dakota* 46 12 9/29 at Morningside* 25 22 10/6 Augustana* 35 27 10/13 at Nebraska-Omaha* 35 17 10/20 Northern Colorado*# 15 17 10/27 at St. Cloud State* 42 25 11/3 MSU Mankato* 17 13 11/10 North Dakota State* 14 42 276 215 1991 (7-2-0, 6-2 NCC) Coach: Roger Thomas	9/23 at Augustana* 39 29 9/30 South Dakota State* 14 3 10/7 at Nebraska-Omaha*^ 31 16 10/14 MSU Mankato*# 27 21 10/21 at South Dakota* 0 35 10/28 at Morningside* 44 21 11/4 North Dakota State* 21 7 11/11 St. Cloud State* 35 21 11/18 North Dakota State& 10 41 308 166 1996 (7-3-0, 6-3 NCC) Coach: Roger Thomas 9/14 Moorhead State 38 7 9/21 at Northern Colorado* 6 21 9/28 Augustana* 27 14 10/5 at South Dakota State* 23 28	NCC CHAMPIONS Coach: Dale Lennon NCAA Division II Champions 9/1 at Central Washington 17 14 9/8 Minnesota-Crookston^ 57 6 9/15 Northern Colorado*^ 13 7 9/22 New Haven^ 42 10 9/29 South Dakota State* 44 9 10/6 North Dakota State* 19 7 10/13 at 5t. Cloud State* 35 28 10/20 Nebraska-Omaha*#(ot) 24 27 10/27 at MSU Mankato* 28 14 11/3 Augustana* 37 14 11/10 at South Dakota*^ 48 7 11/17 Winona State& 42 28 11/24 Pittsburg State& 38 0
10/26 St. Cloud State* 30 3 10/12 Augustana* 20 15 11/2 at Northern Colorado* 27 28 10/19 St. Cloud State* 21 17 11/16 at North Dakota St.* 28 13 11/16 at North Dakota State* 0 49 11/2 Northern Colorado 11/2 Northern Colorado 11/2 Northern Colorado 11/2 Northern Colorado 11/2 Augustana* 20 15 11/16 at North Dakota St.* 28 13 11/16 at North Dakota State* 21 13 13 14 14 14 Northern Colorado* 13 14 14 14 Northern Colorado* 13 14 14 Northern Colorado* 14 15 Northern Colorado* 15 11/19 at North Dakota St.* 27 6 Coach:	9/8 Wisconsin-Superior 62 0 9/15 Augustana* 35 10 9/22 at South Dakota State* 46 7 9/29 Northern Colorado* 33 3 10/6 at MSU Mankato* 7 3 10/13 St. Cloud State*# 24 13 10/20 at Nebraska-Omaha* 3 28 10/27 North Dakota State* 3 14 11/3 South Dakota* 14 16 11/11 at Morningside* 30 0 299 111 1985 (3-8-0, 2-7 NCC) Coach: Pat Behrns 9/7 at Northern Arizona 0 41 9/14 East Stroudsburg 38 7 9/21 South Dakota* 3 45 9/28 at South Dakota State* 23 29	1990 (7-3-0, 7-2 NCC) Coach: Roger Thomas 9/8 at Tex. A&M-Kingsville 23 26 9/15 at South Dakota St.* 24 21 9/22 South Dakota* 46 12 9/29 at Morningside* 25 22 10/6 Augustana* 35 27 10/13 at Nebraska-Omaha* 35 10 10/20 Northern Colorado*# 15 17 10/27 at St. Cloud State* 42 25 11/3 MSU Mankato* 17 13 11/10 North Dakota State* 14 42 276 215 1991 (7-2-0, 6-2 NCC) Coach: Roger Thomas 9/14 Moorhead State 21 14	9/23 at Augustana* 39 29 9/30 South Dakota State* 14 3 10/7 at Nebraska-Omaha*^ 31 16 10/14 MSU Mankato*# 27 21 10/21 at South Dakota* 0 35 10/28 at Morningside* 44 21 11/4 North Dakota State* 21 7 11/11 St. Cloud State* 35 21 11/18 North Dakota State& 10 41 308 166 1996 (7-3-0, 6-3 NCC) Coach: Roger Thomas 9/14 Moorhead State 38 7 9/21 at Northern Colorado* 6 21 9/28 Augustana* 27 14 10/5 at South Dakota State* 23 28 10/12 Nebraska-Omaha*# 7 26	NCC CHAMPIONS Coach: Dale Lennon NCAA Division II Champions 9/1 at Central Washington 17 14 9/8 Minnesota-Crookston^ 57 6 9/15 Northern Colorado*^ 13 7 9/22 New Haven^ 42 10 9/29 South Dakota State* 44 9 10/6 North Dakota State* 19 7 10/13 at 5t. Cloud State* 35 28 10/20 Nebraska-Omaha*#(ot) 24 27 10/27 at MSU Mankato* 28 14 11/3 Augustana* 37 14 11/10 at South Dakota*^ 48 7 11/17 Winona State& 42 28 11/24 Pittsburg State& 38 0
11/2 at Northern Colorado* 27 28 10/19 St. Cloud State*# 21 17 11/16 at North Dakota State* 0 49 11/2 Northern Colorado PPD 182 315 11/9 at Nebraska-Omaha* 28 13 11/16 at Northwest Missouri 28 38 11/16 at St. Cloud State* 21 13 10/12 at Northern Colorado* 12 28 131 10/13 Nebraska-Omaha*# 35 24 10/12 at Northern Colorado* 12 28 131 10/13 Nebraska-Omaha*# 35 24 10/10 at MSU Mankato*# 35 36 10/10 At MSU Mankato*# 35 36 10/10 Augustana* 31 38 10/17 North Dakota State* 10 31 11/16 South Dakota* 20 0 0 11/10 Augustana* 10 19 10/13 at Augustana* 10 19 10/13 at St. Cloud State* 24 21 10/10 Augustana* 20 24 11/10 Northern Colorado* 33 36 10/24 MSU Mankato*# 10/14 Northern Colorado* 33 36 10/24 MSU	9/8 Wisconsin-Superior 62 0 9/15 Augustana* 35 10 9/22 at South Dakota State* 46 7 9/29 Northern Colorado* 33 7 10/6 at MSU Mankato* 7 3 10/13 St. Cloud State*# 24 13 10/20 at Nebraska-Omaha* 3 28 10/27 North Dakota State* 3 14 16 11/13 South Dakota* 14 16 11/11 at Morningside* 30 0 299 111 1985 (3-8-0, 2-7 NCC) Coach: Pat Behrns 9/7 at Northern Arizona 0 41 9/14 East Stroudsburg 38 7 9/21 South Dakota* 3 45 9/28 at South Dakota State* 23 29 10/5 at MSU Mankato* 6 28 10/12 Augustana*# 41 18	1990 (7-3-0, 7-2 NCC) Coach: Roger Thomas 9/8 at Tex. A&M-Kingsville 23 26 9/15 at South Dakota St.* 24 21 9/22 South Dakota* 46 12 9/29 at Morningside* 25 22 10/6 Augustana* 35 27 10/13 at Nebraska-Omaha* 35 10 10/20 Northern Colorado*# 15 17 10/27 at St. Cloud State* 42 25 11/3 MSU Mankato* 17 13 11/10 North Dakota State* 14 42 276 215 1991 (7-2-0, 6-2 NCC) Coach: Roger Thomas 9/14 Moorhead State 21 14 9/21 South Dakota State* 36 10 9/28 at South Dakota* 21 6	9/23 at Augustana* 39 29 9/30 South Dakota State* 14 3 10/7 at Nebraska-Omaha*∧ 31 16 10/14 MSU Mankato*# 27 21 10/21 at South Dakota* 0 35 10/28 at Morningside* 44 21 11/4 North Dakota State* 21 7 11/11 St. Cloud State* 35 21 11/18 North Dakota State& 10 41 308 166 1996 (7-3-0, 6-3 NCC) Coach: Roger Thomas 9/14 Moorhead State 38 7 9/21 at Northern Colorado* 6 21 9/28 Augustana* 27 14 10/5 at South Dakota State* 23 28 10/12 Nebraska-Omaha*# 7 26 10/19 at MSU Mankato* 49 10 10/26 South Dakota* 29 6	NCC CHAMPIONS Coach: Dale Lennon NCAA Division II Champions 9/1 at Central Washington 17 14 9/8 Minnesota-Crookston^ 57 6 9/15 Northern Colorado*^ 13 7 9/22 New Haven^ 42 10 9/29 South Dakota State* 44 9 10/6 North Dakota State* 19 7 10/13 at St. Cloud State* 35 28 10/20 Nebraska-Omaha*#(ot) 24 27 10/27 at MSU Mankato* 28 14 11/3 Augustana* 37 14 11/17 Winona State& 42 28 11/24 Pittsburg State& 38 0 12/1 UC Davis& 14 2 12/8 vs. Grand Valley State# 17 14
11/9 Nebraska-Omaha* 7 19 10/26 at MSU Mankato* 18 21 11/2 Northern Colorado PPD 12/2 11/2 Nort	9/8 Wisconsin-Superior 62 0 9/15 Augustana* 35 10 9/22 at South Dakota State* 46 7 9/29 Northern Colorado* 33 7 10/6 at MSU Mankato* 7 3 10/13 St. Cloud State*# 24 13 10/20 at Nebraska-Omaha* 3 28 10/27 North Dakota State* 3 14 11/3 South Dakota State* 3 0 299 111 1985 (3-8-0, 2-7 NCC) Coach: Pat Behrns 9/7 at Northern Arizona 0 41 9/14 East Stroudsburg 38 7 9/21 South Dakota* 3 45 9/28 at South Dakota State* 23 29 10/5 at MSU Mankato* 6 28 10/12 Augustana*# 41 18 10/19 at Morningside* 7 48 <td>1990 (7-3-0, 7-2 NCC) Coach: Roger Thomas 9/8 at Tex. A&M-Kingsville 23 26 9/15 at South Dakota St.* 24 21 9/22 South Dakota* 46 12 9/29 at Morningside* 25 22 10/6 Augustana* 35 27 10/13 at Nebraska-Omaha* 35 10 10/20 Northern Colorado*# 15 17 10/27 at St. Cloud State* 42 25 11/3 MSU Mankato* 17 13 11/10 North Dakota State* 14 42 276 215 1991 (7-2-0, 6-2 NCC) Coach: Roger Thomas 9/14 Moorhead State 36 10 9/28 at South Dakota State* 36 10 9/28 at South Dakota State* 21 6 10/5 Morningside* 35 0</td> <td>9/23 at Augustana* 39 29 9/30 South Dakota State* 14 3 10/7 at Nebraska-Omaha*∧ 31 16 10/14 MSU Mankato*# 27 21 10/21 at South Dakota* 0 35 10/28 at Morningside* 44 21 11/4 North Dakota State* 21 7 11/11 St. Cloud State* 35 21 11/18 North Dakota State& 10 41 308 166 1996 (7-3-0, 6-3 NCC) Coach: Roger Thomas 9/14 Moorhead State 38 7 9/21 at Northern Colorado* 6 21 9/28 Augustana* 27 14 10/5 at South Dakota State* 23 28 10/12 Nebraska-Omaha*# 7 26 10/19 at MSU Mankato* 49 10 10/26 South Dakota* 29 6 11/2 Morningside* 23 13</td> <td>NCC CHAMPIONS Coach: Dale Lennon NCAA Division II Champions 9/1 at Central Washington 17 14 9/8 Minnesota-Crookston^ 57 6 9/15 Northern Colorado*^ 13 7 9/22 New Haven^ 42 10 9/29 South Dakota State* 44 9 10/6 North Dakota State* 19 7 10/13 at St. Cloud State* 35 28 10/20 Nebraska-Omaha*#(ot) 24 27 10/27 at MSU Mankato* 28 14 11/13 Augustana* 37 14 11/10 Winona State& 42 28 11/24 Pittsburg State& 38 0 12/1 UC Davis& 14 2 12/8 vs. Grand Valley State# 17 14</td>	1990 (7-3-0, 7-2 NCC) Coach: Roger Thomas 9/8 at Tex. A&M-Kingsville 23 26 9/15 at South Dakota St.* 24 21 9/22 South Dakota* 46 12 9/29 at Morningside* 25 22 10/6 Augustana* 35 27 10/13 at Nebraska-Omaha* 35 10 10/20 Northern Colorado*# 15 17 10/27 at St. Cloud State* 42 25 11/3 MSU Mankato* 17 13 11/10 North Dakota State* 14 42 276 215 1991 (7-2-0, 6-2 NCC) Coach: Roger Thomas 9/14 Moorhead State 36 10 9/28 at South Dakota State* 36 10 9/28 at South Dakota State* 21 6 10/5 Morningside* 35 0	9/23 at Augustana* 39 29 9/30 South Dakota State* 14 3 10/7 at Nebraska-Omaha*∧ 31 16 10/14 MSU Mankato*# 27 21 10/21 at South Dakota* 0 35 10/28 at Morningside* 44 21 11/4 North Dakota State* 21 7 11/11 St. Cloud State* 35 21 11/18 North Dakota State& 10 41 308 166 1996 (7-3-0, 6-3 NCC) Coach: Roger Thomas 9/14 Moorhead State 38 7 9/21 at Northern Colorado* 6 21 9/28 Augustana* 27 14 10/5 at South Dakota State* 23 28 10/12 Nebraska-Omaha*# 7 26 10/19 at MSU Mankato* 49 10 10/26 South Dakota* 29 6 11/2 Morningside* 23 13	NCC CHAMPIONS Coach: Dale Lennon NCAA Division II Champions 9/1 at Central Washington 17 14 9/8 Minnesota-Crookston^ 57 6 9/15 Northern Colorado*^ 13 7 9/22 New Haven^ 42 10 9/29 South Dakota State* 44 9 10/6 North Dakota State* 19 7 10/13 at St. Cloud State* 35 28 10/20 Nebraska-Omaha*#(ot) 24 27 10/27 at MSU Mankato* 28 14 11/13 Augustana* 37 14 11/10 Winona State& 42 28 11/24 Pittsburg State& 38 0 12/1 UC Davis& 14 2 12/8 vs. Grand Valley State# 17 14
11/16 at North Dakota State* 0 49 182 315 11/9 at Nebraska-Omaha* 11/2 Northern Colorado 11/9 at Nebraska-Omaha* 11/2 28 13 11/16 at North Dakota St.* 28 35 11/16 at North Dakota State* 21 23 34 10/12 at North Dakota State* 21 28 35 10/12 at North Dakota State* 21 23 34 10/12 at North Dakota State* 21 28 35 10/12 at North Dakota State* 21 28 35 10/12 at North Dakota State* 21 28 35 10/12 at North Dakota State* 21 23 34 10/12 at North Dakota State* 21 23 24 24 24 24 24 24 24	9/8 Wisconsin-Superior 62 0 9/15 Augustana* 35 10 9/22 at South Dakota State* 46 7 9/29 Northern Colorado* 33 7 10/6 at MSU Mankato* 7 3 10/13 St. Cloud State*# 24 13 10/20 at Nebraska-Omaha* 3 28 10/27 North Dakota State* 3 14 11/3 South Dakota State* 3 0 299 111 1985 (3-8-0, 2-7 NCC) Coach: Pat Behrns 9/7 at Northern Arizona 0 41 9/14 East Stroudsburg 38 7 9/21 South Dakota* 3 45 9/28 at South Dakota* 3 45 9/28 at South Dakota State* 23 29 10/12 Augustana*# 41 18 10/19 at Morningside* 7 48 <t< td=""><td>1990 (7-3-0, 7-2 NCC) Coach: Roger Thomas 9/8 at Tex. A&M-Kingsville 23 26 9/15 at South Dakota St.* 24 21 9/22 South Dakota* 46 12 9/29 at Morningside* 25 22 10/6 Augustana* 35 27 10/13 at Nebraska-Omaha* 35 10 10/20 Northern Colorado*# 15 17 10/27 at St. Cloud State* 42 25 11/3 MSU Mankato* 17 13 11/10 North Dakota State* 14 42 276 215 1991 (7-2-0, 6-2 NCC) Coach: Roger Thomas 9/14 Moorhead State 21 14 9/21 South Dakota State* 36 10 9/28 at South Dakota* 21 6 10/5 Morningside* 35 0 10/12 Augustana* 20 15</td><td>9/23 at Augustana* 39 29 9/30 South Dakota State* 14 3 10/7 at Nebraska-Omaha*^ 31 16 10/14 MSU Mankato*# 27 21 10/21 at South Dakota* 0 35 10/28 at Morningside* 44 21 11/4 North Dakota State* 21 7 11/11 St. Cloud State* 35 21 11/18 North Dakota State& 10 41 308 166 1996 (7-3-0, 6-3 NCC) Coach: Roger Thomas 9/14 Moorhead State 38 7 9/21 at Northern Colorado* 6 21 9/28 Augustana* 27 14 10/5 at South Dakota State* 23 28 10/12 Nebraska-Omaha*# 7 26 10/19 at MSU Mankato* 49 10 10/26 South Dakota* 29 6 11/2 Morningside* 23 13 11/9 at North Dakota St.*^ 33 19</td><td>NCC CHAMPIONS Coach: Dale Lennon NCAA Division II Champions 9/1 at Central Washington 17 14 9/8 Minnesota-Crookston^ 57 6 9/15 Northern Colorado*^ 13 7 9/22 New Haven^ 42 10 9/29 South Dakota State* 44 9 10/6 North Dakota State* 19 7 10/13 at 5t. Cloud State* 35 28 10/20 Nebraska-Omaha*#(ot) 24 27 10/27 at MSU Mankato* 28 14 11/3 Augustana* 37 14 11/10 at South Dakota*^ 48 7 11/17 Winona State& 42 28 11/24 Pittsburg State& 38 0 12/1 UC Davis& 14 2 12/8 vs. Grand Valley State# 17 14 475 183</td></t<>	1990 (7-3-0, 7-2 NCC) Coach: Roger Thomas 9/8 at Tex. A&M-Kingsville 23 26 9/15 at South Dakota St.* 24 21 9/22 South Dakota* 46 12 9/29 at Morningside* 25 22 10/6 Augustana* 35 27 10/13 at Nebraska-Omaha* 35 10 10/20 Northern Colorado*# 15 17 10/27 at St. Cloud State* 42 25 11/3 MSU Mankato* 17 13 11/10 North Dakota State* 14 42 276 215 1991 (7-2-0, 6-2 NCC) Coach: Roger Thomas 9/14 Moorhead State 21 14 9/21 South Dakota State* 36 10 9/28 at South Dakota* 21 6 10/5 Morningside* 35 0 10/12 Augustana* 20 15	9/23 at Augustana* 39 29 9/30 South Dakota State* 14 3 10/7 at Nebraska-Omaha*^ 31 16 10/14 MSU Mankato*# 27 21 10/21 at South Dakota* 0 35 10/28 at Morningside* 44 21 11/4 North Dakota State* 21 7 11/11 St. Cloud State* 35 21 11/18 North Dakota State& 10 41 308 166 1996 (7-3-0, 6-3 NCC) Coach: Roger Thomas 9/14 Moorhead State 38 7 9/21 at Northern Colorado* 6 21 9/28 Augustana* 27 14 10/5 at South Dakota State* 23 28 10/12 Nebraska-Omaha*# 7 26 10/19 at MSU Mankato* 49 10 10/26 South Dakota* 29 6 11/2 Morningside* 23 13 11/9 at North Dakota St.*^ 33 19	NCC CHAMPIONS Coach: Dale Lennon NCAA Division II Champions 9/1 at Central Washington 17 14 9/8 Minnesota-Crookston^ 57 6 9/15 Northern Colorado*^ 13 7 9/22 New Haven^ 42 10 9/29 South Dakota State* 44 9 10/6 North Dakota State* 19 7 10/13 at 5t. Cloud State* 35 28 10/20 Nebraska-Omaha*#(ot) 24 27 10/27 at MSU Mankato* 28 14 11/3 Augustana* 37 14 11/10 at South Dakota*^ 48 7 11/17 Winona State& 42 28 11/24 Pittsburg State& 38 0 12/1 UC Davis& 14 2 12/8 vs. Grand Valley State# 17 14 475 183
182 315 11/9 at Nebraska-Omaha* 28 13 11/16 at North Dakota St.* 28 35 11/16 at North Dakota State* 21 28 28 35 11/16 at North Dakota State* 21 28 28 35 11/16 at North Dakota State* 21 28 38 35 11/16 at North Dakota State* 21 28 38 35 11/16 at North Dakota State* 21 28 38 35 11/16 at North Dakota State* 21 28 38 39 31 31 31 31 31 31 31	9/8 Wisconsin-Superior 62 0 9/15 Augustana* 35 10 9/22 at South Dakota State* 46 7 9/29 Northern Colorado* 33 3 10/6 at MSU Mankato* 7 3 10/13 St. Cloud State*# 24 13 10/20 at Nebraska-Omaha* 3 28 10/27 North Dakota State* 3 14 11/3 South Dakota* 14 16 11/11 at Morningside* 30 0 299 111 1985 (3-8-0, 2-7 NCC) Coach: Pat Behrns 9/7 at Northern Arizona 0 41 9/14 East Stroudsburg 38 7 9/21 South Dakota* 3 45 9/28 at South Dakota State* 23 29 10/5 at MSU Mankato* 6 28 10/12 Augustana*# 41 18	1990 (7-3-0, 7-2 NCC) Coach: Roger Thomas 9/15 at South Dakota St.* 24 21 9/22 South Dakota* 46 12 9/29 at Morningside* 25 22 10/6 Augustana* 35 27 10/13 at Nebraska-Omaha* 35 10 10/20 Northern Colorado*# 15 17 10/27 at St. Cloud State* 42 25 11/3 MSU Mankato* 17 13 11/10 North Dakota State* 14 42 276 215 1991 (7-2-0, 6-2 NCC) Coach: Roger Thomas 9/14 Moorhead State 21 14 9/21 South Dakota State* 36 10 9/28 at South Dakota* 21 6 10/5 Morningside* 35 0 10/12 Augustana* 20 15 10/19 St. Cloud State*# 21 17	9/23 at Augustana* 39 29 9/30 South Dakota State* 14 3 10/7 at Nebraska-Omaha*^ 31 16 10/14 MSU Mankato*# 27 21 10/21 at South Dakota* 0 35 10/28 at Morningside* 44 21 11/4 North Dakota State* 21 7 11/11 St. Cloud State* 35 21 11/18 North Dakota State& 10 41 308 166 1996 (7-3-0, 6-3 NCC) Coach: Roger Thomas 9/14 Moorhead State 38 7 9/21 at Northern Colorado* 6 21 9/28 Augustana* 27 14 10/5 at South Dakota State* 23 28 10/12 Nebraska-Omaha*# 7 26 10/19 at MSU Mankato* 49 10 10/26 South Dakota* 29 6 11/2 Morningside* 23 13 11/9 at North Dakota St.*^ 3 19 11/16 at St. Cloud State* 27 6	NCC CHAMPIONS Coach: Dale Lennon NCAA Division II Champions 9/1 at Central Washington 17 14 9/8 Minnesota-Crookston^ 57 6 9/15 Northern Colorado*^ 13 7 9/22 New Haven^ 42 10 9/29 South Dakota State* 49 9 10/6 North Dakota State* 19 7 10/13 at St. Cloud State* 35 28 10/20 Nebraska-Omaha*#(ot) 24 27 10/27 at MSU Mankato* 28 14 11/3 Augustana* 37 14 11/10 at South Dakota*^ 48 7 11/17 Winona State& 42 28 11/24 Pittsburg State& 38 0 12/1 UC Davis& 14 2 12/8 vs. Grand Valley State# 17 14 475 183
1986 (2-9-0, 2-7 NCC) Coach: Roger Thomas 9/6 at Northwest Missouri 28 38 9/12 at Indiana (Pa.) 9/20 at South Dakota* 12 28 9/12 at Indiana (Pa.) 9/27 South Dakota State* 21 52 9/19 at South Dakota State* 21 52 9/19 at South Dakota State* 21 10/11 at Augustana* 10 19 10/11 at Augustana* 10 19 10/11 at Augustana* 10 19 10/18 Morningside* 24 21 10/10 at St. Cloud State* 24 13 11/10 Northern Colorado* 33 36 10/24 MSU Mankato*# 10 10/12 at St. Cloud State* 22 13 11/10 Northern Colorado* 33 36 10/24 MSU Mankato*# 16 7 10/10 Augustana* 22 13 11/10 Northern Colorado* 33 36 10/24 MSU Mankato*# 16 7 10/10 Augustana* 22 13 11/10 Northern Colorado* 33 36 10/24 MSU Mankato*# 16 7 10/10 Augustana* 22 13 11/10 Northern Colorado* 33 36 10/24 MSU Mankato*# 16 7 10/10 Augustana* 25 24 11/10 Northern Colorado* 37 34 11/10 Northern Colorado* 38 4-4. UND's overall record	9/8 Wisconsin-Superior 62 0 9/15 Augustana* 35 10 9/22 at South Dakota State* 46 7 9/29 Northern Colorado* 33 3 10/6 at MSU Mankato* 7 3 10/13 St. Cloud State*# 24 13 10/20 at Nebraska-Omaha* 3 28 10/27 North Dakota State* 3 14 11/3 South Dakota* 14 16 11/11 at Morningside* 30 0 299 111 1985 (3-8-0, 2-7 NCC) Coach: Pat Behrns 9/7 at Northern Arizona 0 41 9/14 East Stroudsburg 38 7 9/21 South Dakota* 3 45 9/28 at South Dakota State* 23 29 10/5 at MSU Mankato* 6 28 10/12 Augustana*# 41 18	1990 (7-3-0, 7-2 NCC) Coach: Roger Thomas 9/8 at Tex. A&M-Kingsville 23 26 9/15 at South Dakota* 24 21 9/29 South Dakota* 46 12 9/29 at Morningside* 25 22 10/6 Augustana* 35 27 10/13 at Nebraska-Omaha* 35 10 10/20 Northern Colorado*# 15 17 10/27 at St. Cloud State* 42 25 11/3 MSU Mankato* 17 13 11/10 North Dakota State* 14 42 276 215 1991 (7-2-0, 6-2 NCC) Coach: Roger Thomas 9/14 Moorhead State 21 14 9/21 South Dakota State* 36 10 9/28 at South Dakota State* 35 0 10/5 Morningside* 35 0 10/12 Augustana* 20 15 10/19 St. Cloud State*# 21 17 10/26 at MSU Mankato* 18 21	9/23 at Augustana* 39 29 9/30 South Dakota State* 14 3 10/7 at Nebraska-Omaha*^ 31 16 10/14 MSU Mankato*# 27 21 10/21 at South Dakota* 0 35 10/28 at Morningside* 44 21 11/4 North Dakota State* 21 7 11/11 St. Cloud State* 35 21 11/18 North Dakota State& 10 41 308 166 1996 (7-3-0, 6-3 NCC) Coach: Roger Thomas 9/14 Moorhead State 38 7 9/21 at Northern Colorado* 6 21 9/28 Augustana* 27 14 10/5 at South Dakota State* 23 28 10/12 Nebraska-Omaha*# 7 26 10/19 at MSU Mankato* 49 10 10/26 South Dakota* 29 6 11/2 Morningside* 23 13 11/9 at North Dakota St.*^ 3 19 11/16 at St. Cloud State* 27 6	NCC CHAMPIONS Coach: Dale Lennon
1986 (2-9-0, 2-7 NCC) 2000	9/8 Wisconsin-Superior 62 0 9/15 Augustana* 35 10 9/22 at South Dakota State* 46 7 9/29 Northern Colorado* 33 7 10/6 at MSU Mankato* 7 3 10/13 St. Cloud State*# 24 13 10/20 at Nebraska-Omaha* 3 28 10/27 North Dakota State* 3 14 16 11/13 South Dakota* 14 16 11/11 at Morningside* 30 0 299 111 1985 (3-8-0, 2-7 NCC) Coach: Pat Behrns 9/7 at Northern Arizona 0 41 9/14 East Stroudsburg 38 7 9/28 at South Dakota* 3 45 9/28 at South Dakota State* 23 29 10/5 at MSU Mankato* 6 28 10/12 Augustana*# 41	1990 (7-3-0, 7-2 NCC) Coach: Roger Thomas 9/8 at Tex. A&M-Kingsville 23 26 9/15 at South Dakota St.* 24 21 9/22 South Dakota* 46 12 9/29 at Morningside* 25 22 10/6 Augustana* 35 17 10/13 at Nebraska-Omaha* 35 10 10/20 Northern Colorado*# 15 17 10/27 at St. Cloud State* 42 25 11/3 MSU Mankato* 17 13 11/10 North Dakota State* 14 42 276 215 1991 (7-2-0, 6-2 NCC) Coach: Roger Thomas 9/14 Moorhead State 21 14 9/21 South Dakota State* 36 10 9/28 at South Dakota State* 36 10 9/28 at South Dakota* 21 6 10/5 Morningside* 35 0 10/12 Augustana* 20 15 10/19 St. Cloud State*# 21 17 10/26 at MSU Mankato* 18 21 11/2 Northern Colorado PPD	9/23 at Augustana* 39 29 9/30 South Dakota State* 14 3 10/7 at Nebraska-Omaha*^ 31 16 10/14 MSU Mankato*# 27 21 10/21 at South Dakota* 0 35 10/28 at Morningside* 44 21 11/4 North Dakota State* 21 7 11/11 St. Cloud State* 35 21 11/18 North Dakota State& 10 41 308 166 1996 (7-3-0, 6-3 NCC) Coach: Roger Thomas 9/14 Moorhead State 38 7 9/21 at Northern Colorado* 6 21 9/28 Augustana* 27 14 10/5 at South Dakota State* 23 28 10/12 Nebraska-Omaha*# 7 26 10/19 at MSU Mankato* 49 10 10/26 South Dakota* 29 6 11/2 Morningside* 23 13 11/9 at North Dakota St.*^ 33 19 11/16 at St. Cloud State* 27 6 262 150	NCC CHAMPIONS Coach: Dale Lennon NCAA Division II Champions 9/1 at Central Washington 17 14 9/8 Minnesota-Crookston^ 57 6 9/15 Northern Colorado*^ 13 7 9/22 New Haven^ 42 10 9/29 South Dakota State* 44 9 10/6 North Dakota State* 19 7 10/13 at St. Cloud State* 35 28 10/20 Nebraska-Omaha*#(ot) 24 27 10/27 at MSU Mankato* 28 14 11/3 Augustana* 37 14 11/17 Winona State& 42 28 11/24 Pittsburg State& 38 0 12/1 UC Davis& 14 2 12/8 vs. Grand Valley State# 17 14 475 183 2002 (5-6-0, 4-4 NCC)** Coach: Dale Lennon 8/29 Minnesota-Crookston^ 57 0 9/7 Central Washington 7 43
9/6 at Northwest Missouri 28 38	9/8 Wisconsin-Superior 62 0 9/15 Augustana* 35 10 9/22 at South Dakota State* 46 7 9/29 Northern Colorado* 33 7 10/6 at MSU Mankato* 7 3 10/13 St. Cloud State*# 24 13 10/20 at Nebraska-Omaha* 3 28 10/27 North Dakota State* 3 14 16 11/13 South Dakota* 14 16 11/11 at Morningside* 30 0 299 111 1985 (3-8-0, 2-7 NCC) Coach: Pat Behrns 9/7 at Northern Arizona 0 41 9/14 East Stroudsburg 38 7 9/28 at South Dakota* 3 45 9/28 at South Dakota State* 23 29 10/5 at MSU Mankato* 6 28 10/12 Augustana*# 41	1990 (7-3-0, 7-2 NCC) Coach: Roger Thomas 9/8 at Tex. A&M-Kingsville 23 26 9/15 at South Dakota St.* 24 21 9/22 South Dakota* 46 12 9/29 at Morningside* 25 22 10/6 Augustana* 35 27 10/13 at Nebraska-Omaha* 35 10 10/20 Northern Colorado*# 15 17 10/27 at St. Cloud State* 42 25 11/3 MSU Mankato* 17 13 11/10 North Dakota State* 14 42 276 215 1991 (7-2-0, 6-2 NCC) Coach: Roger Thomas 9/14 Moorhead State 21 14 9/21 South Dakota State* 36 10 9/28 at South Dakota State* 36 10 10/12 Augustana* 20 15 10/12 Augustana* 20 15 10/19 St. Cloud State*# 21 17 10/26 at MSU Mankato* 18 21 11/2 Northern Colorado PPD 11/9 at Nebraska-Omaha* 28 13	9/23 at Augustana* 39 29 9/30 South Dakota State* 14 3 10/7 at Nebraska-Omaha*^ 31 16 10/14 MSU Mankato*# 27 21 10/21 at South Dakota* 0 35 10/28 at Morningside* 44 21 11/4 North Dakota State* 21 7 11/11 St. Cloud State* 35 21 11/18 North Dakota State& 10 41 308 166 1996 (7-3-0, 6-3 NCC) Coach: Roger Thomas 9/14 Moorhead State 38 7 9/21 at Northern Colorado* 6 21 9/28 Augustana* 27 14 10/5 at South Dakota State* 23 28 10/12 Nebraska-Omaha*# 7 26 10/19 at MSU Mankato* 49 10 10/26 South Dakota* 29 6 11/2 Morningside* 23 13 11/9 at North Dakota St.*^ 33 19 11/16 at St. Cloud State* 27 6 262 150	NCC CHAMPIONS Coach: Dale Lennon NCAA Division II Champions 9/1 at Central Washington 17 14 9/8 Minnesota-Crookston^ 57 6 9/15 Northern Colorado*^ 13 7 9/22 New Haven^ 42 10 9/29 South Dakota State* 44 9 10/6 North Dakota State* 19 7 10/13 at 5t. Cloud State* 35 28 10/20 Nebraska-Omaha*#(ot) 24 27 10/27 at MSU Mankato* 28 14 11/3 Augustana* 37 14 11/10 at South Dakota*^ 48 7 11/17 Winona State& 42 28 11/24 Pittsburg State& 38 0 12/1 UC Davis& 14 2 12/8 vs. Grand Valley State# 17 14 475 183 2002 (5-6-0, 4-4 NCC)** Coach: Dale Lennon 8/29 Minnesota-Crookston^ 57 0 9/7 Central Washington 7 43 9/14 Mesa State 66 7 9/21 at Northern Colorado* 12 28
9/13 Texas A&M-Kingsville 44 67	9/8 Wisconsin-Superior 62 0 9/15 Augustana* 35 10 9/22 at South Dakota State* 46 7 9/29 Northern Colorado* 33 7 10/6 at MSU Mankato* 7 3 10/13 St. Cloud State*# 24 13 10/20 at Nebraska-Omaha* 3 28 10/27 North Dakota State* 3 14 11/3 South Dakota State* 3 14 11/11 at Morningside* 30 0 299 111 1985 (3-8-0, 2-7 NCC) Coach: Pat Behrns 9/7 at Northern Arizona 0 41 9/14 East Stroudsburg 38 7 9/21 South Dakota* 3 45 9/28 at South Dakota* 23 29 10/5 at MSU Mankato* 6 28 10/19 Augustana*# 41 18 10/19 at Morningside* 7 48 10/26 St. Cloud State* 30 3 11/2 at Northern Colorado* 27 28 11/9 Nebraska-Omaha* 7 19 11/16 at North Dakota State* 0 49 182 315	1990 (7-3-0, 7-2 NCC) Coach: Roger Thomas 9/8 at Tex. A&M-Kingsville 23 26 9/15 at South Dakota St.* 24 21 9/22 South Dakota* 46 12 9/29 at Morningside* 25 22 10/6 Augustana* 35 27 10/13 at Nebraska-Omaha* 35 10 10/20 Northern Colorado*# 15 17 10/27 at St. Cloud State* 42 25 11/3 MSU Mankato* 17 13 11/10 North Dakota State* 14 42 276 215 1991 (7-2-0, 6-2 NCC) Coach: Roger Thomas 9/14 Moorhead State 21 14 9/21 South Dakota State* 36 10 19/28 at South Dakota State* 36 10 10/2 Augustana* 20 15 10/19 St. Cloud State*# 21 17 10/26 at MSU Mankato* 18 21 11/2 Northern Colorado PPD 11/9 at Nebraska-Omaha* 28 13 11/16 at North Dakota St.* 28 35	9/23 at Augustana* 39 29 9/30 South Dakota State* 14 3 10/7 at Nebraska-Omaha*^ 31 16 10/14 MSU Mankato*# 27 21 10/21 at South Dakota* 0 35 10/28 at Morningside* 44 21 11/4 North Dakota State* 21 7 11/11 St. Cloud State* 35 21 11/18 North Dakota State& 10 41 308 166 1996 (7-3-0, 6-3 NCC) Coach: Roger Thomas 9/14 Moorhead State 38 7 9/21 at Northern Colorado* 6 21 9/28 Augustana* 27 14 10/5 at South Dakota State* 23 28 10/12 Nebraska-Omaha*# 7 26 10/19 at MSU Mankato* 49 10 10/26 South Dakota State* 23 13 11/9 at North Dakota State* 23 13 11/9 at North Dakota State* 27 6 11/12 Morningside* 23 13 11/9 at North Dakota State* 27 6 11/16 at St. Cloud State* 27 6 262 150 1997 (8-2-0, 7-2 NCC) Coach: Roger Thomas 9/12 at Moorhead State 45 14	NCC CHAMPIONS Coach: Dale Lennon
9/20 at South Dakota* 12 28 9/19 at South Dakota State* 21 52 9/19 at South Dakota State* 10 43 9/26 South Dakota* 10 43 9/26 South Dakota* 52 3 10/17 North Dakota State* 10 19 10/3 at Morningside* 24 21 10/10 Augustana* 20 24 11/7 Augustana* 20 27 185 11/1 Northern Colorado* 33 36 10/24 MSU Mankato* 21 7 11/14 at Northern Colorado* 33 36 10/24 MSU Mankato* 35 36 36 36 36 36 36 37 36 36 36 36 37 36 37 36 37 36 37 37 37 37 37 38 37 38 37 38 38 38 38 38 38 38 38 38 38 38 38 38	9/8 Wisconsin-Superior 62 0 9/15 Augustana* 35 10 9/22 at South Dakota State* 46 7 9/29 Northern Colorado* 33 7 10/6 at MSU Mankato* 7 3 10/13 St. Cloud State*# 24 13 10/20 at Nebraska-Omaha* 3 28 10/27 North Dakota State* 3 14 11/3 South Dakota State* 3 14 11/11 at Morningside* 30 0 299 111 1985 (3-8-0, 2-7 NCC) Coach: Pat Behrns 9/7 at Northern Arizona 0 41 9/14 East Stroudsburg 38 7 9/21 South Dakota* 3 45 9/28 at South Dakota* 23 29 10/5 at MSU Mankato* 6 28 10/12 Augustana*# 41 18 10/19 at Morningside* 7 48 10/10 at Northern Colorado* 27 28 11/9 Nebraska-Omaha* 7 19 11/16 at North Dakota State* 0 49 182 315 1986 (2-9-0, 2-7 NCC) Coach: Roger Thomas	1990 (7-3-0, 7-2 NCC) Coach: Roger Thomas 9/8 at Tex. A&M-Kingsville 23 26 9/15 at South Dakota St.* 24 21 9/22 South Dakota* 46 12 9/29 at Morningside* 25 22 10/6 Augustana* 35 27 10/13 at Nebraska-Omaha* 35 10 10/20 Northern Colorado*# 15 17 10/27 at St. Cloud State* 42 25 11/3 MSU Mankato* 17 13 11/10 North Dakota State* 14 42 276 215 1991 (7-2-0, 6-2 NCC) Coach: Roger Thomas 9/14 Moorhead State 21 14 9/21 South Dakota State* 36 10 9/28 at South Dakota State* 36 10 9/28 at South Dakota State* 21 6 10/5 Morningside* 35 0 10/12 Augustana* 20 15 10/19 St. Cloud State*# 21 17 10/26 at MSU Mankato* 18 21 11/2 Northern Colorado PPD 11/9 at Nebraska-Omaha* 28 13 11/16 at North Dakota St.* 28 35 228 131	9/23 at Augustana* 39 29 9/30 South Dakota State* 14 3 10/7 at Nebraska-Omaha*^ 31 16 10/14 MSU Mankato*# 27 21 10/21 at South Dakota * 0 35 10/28 at Morningside* 44 21 11/4 North Dakota State* 21 7 11/11 St. Cloud State* 35 21 11/18 North Dakota State& 10 41 308 166 1996 (7-3-0, 6-3 NCC) Coach: Roger Thomas 9/14 Moorhead State 38 7 9/21 at Northern Colorado* 6 21 9/28 Augustana* 27 14 10/5 at South Dakota State* 23 28 10/12 Nebraska-Omaha*# 7 26 10/19 at MSU Mankato* 49 10 10/26 South Dakota * 29 6 11/2 Morningside* 23 13 11/9 at North Dakota State* 23 13 11/9 at North Dakota State* 27 6 262 150 1997 (8-2-0, 7-2 NCC) Coach: Roger Thomas 9/12 at Moorhead State 45 14 9/19 South Dakota State* 45 14	NCC CHAMPIONS Coach: Dale Lennon NCAA Division II Champions 9/1 at Central Washington 17 14 9/8 Minnesota-Crookston^ 57 6 9/15 Northern Colorado*^ 13 7 9/22 New Haven^ 42 10 9/29 South Dakota State* 44 9 10/6 North Dakota State* 19 7 10/13 at St. Cloud State* 35 28 10/20 Nebraska-Omaha*#(ot) 24 27 10/27 at MSU Mankato* 28 14 11/3 Augustana* 37 14 11/10 at South Dakota*^ 48 7 11/17 Winona State& 42 28 11/24 Pittsburg State& 38 0 12/1 UC Davis& 14 2 12/8 vs. Grand Valley State# 17 14 475 183 2002 (5-6-0, 4-4 NCC)** Coach: Dale Lennon 8/29 Minnesota-Crookston^ 57 0 9/7 Central Washington 7 43 9/14 Mesa State 66 7 9/21 at Northern Colorado* 12 28 10/5 at South Dakota State* 21 13 10/12 at North Dakota State* 12 6
9/27 South Dakota State* 21 52 9/19 at South Dakota St* 14 3 10/17 North Dakota State* 10 19 10/3 at Morningside* 24 21 10/10 Augustana* 20 24 11/10 Northern Colorado* 33 36 10/24 MSU Mankato*# 10 19 10/3 at St. Cloud State* 24 13 10/17 at St. Cloud State* 25 23 11/17 Northern Colorado* 33 36 10/24 MSU Mankato*# 10 19 10/3 at Morningside* 24 24 13 10/17 at St. Cloud State* 25 13 11/14 at Northern Colorado* 7 34 11/14 at Northern Colorado* 7 34 11/10 Northern Colorado* 33 36 10/24 MSU Mankato*# 16 7 11/19 at Augustana* 31 38 10/17 North Dakota State* 41 21 10/31 at South Dakota* 20 0 0 11/31 at South Dakota* 20 19 11/3 Augustana* 42 14 11/3 Augustana* 42 14 11/3 Augustana* 42 14 11/3 Augustana* 42 14 11/3 Augustana* 7 34 11/14 at Northern Colorado* 7 34 11/3 Augustana* 11/14 at Northern Colorado* 7 34 11/3 Augustana* 31 38 11/38	9/8 Wisconsin-Superior 62 0 9/15 Augustana* 35 10 9/22 at South Dakota State* 46 7 9/29 Northern Colorado* 33 7 10/6 at MSU Mankato* 7 3 10/13 St. Cloud State*# 24 13 10/20 at Nebraska-Omaha* 3 28 10/27 North Dakota State* 3 14 16 11/13 South Dakota State* 3 0 0 299 111 1985 (3-8-0, 2-7 NCC) Coach: Pat Behrns 9/7 at Northern Arizona 0 41 9/14 East Stroudsburg 38 7 9/21 South Dakota* 3 45 9/28 at South Dakota State* 3 23 10/5 at MSU Mankato* 6 28 10/12 Augustana*# 4 18 10/26 St. Cloud State* 30 <td>1990 (7-3-0, 7-2 NCC) Coach: Roger Thomas 9/8 at Tex. A&M-Kingsville 23 26 9/15 at South Dakota St.* 24 21 9/22 South Dakota* 46 12 9/29 at Morningside* 25 22 10/6 Augustana* 35 10 10/20 Northern Colorado*# 15 17 10/27 at St. Cloud State* 42 25 11/3 MSU Mankato* 17 13 11/10 North Dakota State* 14 42 276 215 1991 (7-2-0, 6-2 NCC) Coach: Roger Thomas 9/14 Moorhead State 21 14 9/21 South Dakota State* 36 10 9/28 at South Dakota State* 36 10 9/28 at South Dakota State* 21 6 10/5 Morningside* 35 0 10/12 Augustana* 20 15 10/19 St. Cloud State*# 21 17 10/26 at MSU Mankato* 18 21 11/2 Northern Colorado PPD 11/9 at Nebraska-Omaha* 28 13 11/16 at North Dakota St.* 28 35 228 131 1992 (6-4-1, 6-2-1 NCC)</td> <td>9/23 at Augustana* 39 29 9/30 South Dakota State* 14 3 10/7 at Nebraska-Omaha*^ 31 16 10/14 MSU Mankato*# 27 21 10/21 at South Dakota* 0 35 10/28 at Morningside* 44 21 11/4 North Dakota State* 21 7 11/11 St. Cloud State* 35 21 11/18 North Dakota State& 10 41 308 166 1996 (7-3-0, 6-3 NCC) Coach: Roger Thomas 9/14 Moorhead State 38 7 9/21 at Northern Colorado* 6 21 9/28 Augustana* 27 14 10/5 at South Dakota State* 23 28 10/12 Nebraska-Omaha*# 7 26 10/19 at MSU Mankato* 49 10 10/26 South Dakota* 29 6 11/2 Morningside* 23 13 11/9 at North Dakota State* 27 6 11/16 at St. Cloud State* 27 6 11/16 at St. Cloud State* 27 6 11/16 at St. Cloud State* 27 6 262 150 1997 (8-2-0, 7-2 NCC) Coach: Roger Thomas 9/12 at Moorhead State 45 14 9/19 South Dakota State* 28 7 9/26 at Morningside* 28 14</td> <td> NCC CHAMPIONS Coach: Dale Lennon </td>	1990 (7-3-0, 7-2 NCC) Coach: Roger Thomas 9/8 at Tex. A&M-Kingsville 23 26 9/15 at South Dakota St.* 24 21 9/22 South Dakota* 46 12 9/29 at Morningside* 25 22 10/6 Augustana* 35 10 10/20 Northern Colorado*# 15 17 10/27 at St. Cloud State* 42 25 11/3 MSU Mankato* 17 13 11/10 North Dakota State* 14 42 276 215 1991 (7-2-0, 6-2 NCC) Coach: Roger Thomas 9/14 Moorhead State 21 14 9/21 South Dakota State* 36 10 9/28 at South Dakota State* 36 10 9/28 at South Dakota State* 21 6 10/5 Morningside* 35 0 10/12 Augustana* 20 15 10/19 St. Cloud State*# 21 17 10/26 at MSU Mankato* 18 21 11/2 Northern Colorado PPD 11/9 at Nebraska-Omaha* 28 13 11/16 at North Dakota St.* 28 35 228 131 1992 (6-4-1, 6-2-1 NCC)	9/23 at Augustana* 39 29 9/30 South Dakota State* 14 3 10/7 at Nebraska-Omaha*^ 31 16 10/14 MSU Mankato*# 27 21 10/21 at South Dakota* 0 35 10/28 at Morningside* 44 21 11/4 North Dakota State* 21 7 11/11 St. Cloud State* 35 21 11/18 North Dakota State& 10 41 308 166 1996 (7-3-0, 6-3 NCC) Coach: Roger Thomas 9/14 Moorhead State 38 7 9/21 at Northern Colorado* 6 21 9/28 Augustana* 27 14 10/5 at South Dakota State* 23 28 10/12 Nebraska-Omaha*# 7 26 10/19 at MSU Mankato* 49 10 10/26 South Dakota* 29 6 11/2 Morningside* 23 13 11/9 at North Dakota State* 27 6 11/16 at St. Cloud State* 27 6 11/16 at St. Cloud State* 27 6 11/16 at St. Cloud State* 27 6 262 150 1997 (8-2-0, 7-2 NCC) Coach: Roger Thomas 9/12 at Moorhead State 45 14 9/19 South Dakota State* 28 7 9/26 at Morningside* 28 14	NCC CHAMPIONS Coach: Dale Lennon
10/4 MSU Mankato*# 10 43 9/26 South Dakota* 52 3 10/21 at Augustana* 10 19 10/3 at Morningside* 24 21 10/10 Augustana* 20 24 21 10/10 Augustana* 20 24 24 13 10/17 at St. Cloud State* 25 13 11/14 at Northern Colorado* 33 36 10/24 MSU Mankato*# 16 7 11/14 at Northern Colorado* 27 185 11/14 at Northern Colorado* 27 185 11/14 at Northern Colorado* 37 185 11/14 at Northern Colorado* 17 185 11/14 at Northern Colorado* 17 185 11/14 at Northern Colorado* 18 18 18 18 18 18 18 18 18 18 18 18 18	9/8 Wisconsin-Superior 62 0 9/15 Augustana* 35 10 9/22 at South Dakota State* 46 7 9/29 Northern Colorado* 33 7 10/6 at MSU Mankato* 7 3 10/13 St. Cloud State*# 24 13 10/20 at Nebraska-Omaha* 3 28 10/27 North Dakota State* 3 14 11/13 South Dakota State* 3 0 299 111 1985 (3-8-0, 2-7 NCC) Coach: Pat Behrns 9/7 at Northern Arizona 0 41 9/14 East Stroudsburg 38 7 9/21 South Dakota* 3 45 9/28 at South Dakota State* 3 29 10/5 at MSU Mankato* 6 28 10/12 Augustana*# 4 18 10/26 St. Cloud State* 3 3	1990 (7-3-0, 7-2 NCC) Coach: Roger Thomas 9/8 at Tex. A&M-Kingsville 23 26 9/15 at South Dakota St.* 24 21 9/22 South Dakota* 46 12 9/29 at Morningside* 25 22 10/6 Augustana* 35 27 10/13 at Nebraska-Omaha* 35 10 10/20 Northern Colorado*# 15 17 10/27 at St. Cloud State* 42 25 11/3 MSU Mankato* 17 13 11/10 North Dakota State* 14 42 276 215 1991 (7-2-0, 6-2 NCC) Coach: Roger Thomas 9/14 Moorhead State 21 14 9/21 South Dakota State* 36 10 9/28 at South Dakota State* 36 10 9/28 at South Dakota State* 21 6 10/5 Morningside* 35 0 10/12 Augustana* 20 15 10/19 St. Cloud State*# 21 17 10/26 at MSU Mankato* 18 21 11/2 Northern Colorado PPD 11/9 at Nebraska-Omaha* 28 13 11/16 at North Dakota St.* 28 35 228 131 1992 (6-4-1, 6-2-1 NCC) Coach: Roger Thomas	9/23 at Augustana* 39 29 9/30 South Dakota State* 14 3 10/7 at Nebraska-Omaha*^ 31 16 10/14 MSU Mankato*# 27 21 11/21 at South Dakota* 0 35 10/28 at Morningside* 44 21 11/4 North Dakota State* 21 7 11/11 St. Cloud State* 35 21 11/18 North Dakota State& 10 41 308 166 1996 (7-3-0, 6-3 NCC) Coach: Roger Thomas 9/14 Moorhead State 38 7 9/21 at Northern Colorado* 6 21 9/28 Augustana* 27 14 10/5 at South Dakota State* 23 28 10/12 Nebraska-Omaha*# 7 26 10/19 at MSU Mankato* 49 10 10/26 South Dakota* 29 6 11/2 Morningside* 23 13 11/9 at North Dakota St.*^ 33 19 11/16 at St. Cloud State* 27 6 262 150 1997 (8-2-0, 7-2 NCC) Coach: Roger Thomas 9/12 at Moorhead State 45 14 9/19 South Dakota State* 28 7 9/26 at Morningside* 28 14 10/3 Nebraska-Omaha*# 35 24	NCC CHAMPIONS Coach: Dale Lennon NCAA Division II Champions 9/1 at Central Washington 17 14 9/8 Minnesota-Crookston^ 57 6 9/15 Northern Colorado*^ 13 7 9/22 New Haven^ 42 10 9/29 South Dakota State* 44 9 10/6 North Dakota State* 19 7 10/13 at 5t. Cloud State* 35 28 10/20 Nebraska-Omaha*#(ot) 24 27 10/27 at MSU Mankato* 28 14 11/3 Augustana* 37 14 11/10 at South Dakota*^ 48 7 11/17 Winona State& 42 28 11/24 Pittsburg State& 38 0 12/1 UC Davis& 14 2 12/8 vs. Grand Valley State# 17 14 475 183 2002 (5-6-0, 4-4 NCC)** Coach: Dale Lennon 8/29 Minnesota-Crookston^ 57 0 9/7 Central Washington 7 43 9/14 Mesa State 66 7 9/21 at Northern Colorado* 12 28 10/5 at South Dakota State* 21 3 10/12 at Northern Dakota State* 12 6 10/19 St. Cloud State*# 17 20 10/26 at Nebraska-Omaha* 17 20
10/11 at Augustana* 10 19 10/3 at Morningside* 24 24 10/10 Augustana* 20 24 11 11/1 Augustana* 20 24 13 10/17 at St. Cloud State* 24 13 10/17 at St. Cloud State* 24 13 10/24 MSU Mankato* 16 7 11/10 Northern Colorado* 33 36 10/24 MSU Mankato* 16 7 11/10 Northern Colorado* 33 36 10/24 MSU Mankato* 17 10/25 Northern Colorado* 18 10/24 MSU Mankato* 18 10/24 MSU Mankato* 19 10/25 Northern Colorado* 19 10/27 Northern Colorad	9/8 Wisconsin-Superior 62 0 9/15 Augustana* 35 10 9/22 at South Dakota State* 46 7 9/29 Northern Colorado* 33 7 10/6 at MSU Mankato* 7 3 10/13 St. Cloud State*# 24 13 10/20 at Nebraska-Omaha* 3 28 10/27 North Dakota State* 3 14 11/3 South Dakota State* 3 14 11/11 at Morningside* 30 0 299 111 1985 (3-8-0, 2-7 NCC) Coach: Pat Berns 9/7 at Northern Arizona 0 41 9/14 East Stroudsburg 38 7 9/21 South Dakota* 3 45 9/28 at South Dakota* 4 18 10/15 at MSU Mankato* 6 28 10/15 at Morningside* 7 48	1990 (7-3-0, 7-2 NCC) Coach: Roger Thomas 9/8 at Tex. A&M-Kingsville 23 26 9/15 at South Dakota St.* 24 21 9/22 South Dakota* 46 12 9/29 at Morningside* 25 22 10/6 Augustana* 35 27 10/13 at Nebraska-Omaha* 35 10 10/20 Northern Colorado*# 15 17 10/27 at St. Cloud State* 42 25 11/3 MSU Mankato* 17 13 11/10 North Dakota State* 14 42 276 215 1991 (7-2-0, 6-2 NCC) Coach: Roger Thomas 9/14 Moorhead State 21 14 9/21 South Dakota State* 36 10 10/28 at South Dakota State* 36 10 10/12 Augustana* 20 15 10/19 St. Cloud State*# 21 17 10/26 at MSU Mankato* 18 21 11/2 Northern Colorado PPD 11/9 at Nebraska-Omaha* 28 13 11/16 at North Dakota St.* 28 35 228 131 1992 (6-4-1, 6-2-1 NCC) Coach: Roger Thomas 9/12 at Indiana (Pa.) 13 31	9/23 at Augustana* 39 29 9/30 South Dakota State* 14 3 10/7 at Nebraska-Omaha*^ 31 16 10/14 MSU Mankato*# 27 21 10/21 at South Dakota* 0 35 10/28 at Morningside* 44 21 11/4 North Dakota State* 21 7 11/11 St. Cloud State* 35 21 11/18 North Dakota State& 10 41 308 166 1996 (7-3-0, 6-3 NCC) Coach: Roger Thomas 9/14 Moorhead State 38 7 9/21 at Northern Colorado* 6 21 9/28 Augustana* 27 14 10/5 at South Dakota State* 23 28 10/12 Nebraska-Omaha*# 7 26 11/2 Morningside* 23 13 11/9 at North Dakota State* 29 6 11/2 Morningside* 23 13 11/9 at North Dakota State* 27 6 262 150 1997 (8-2-0, 7-2 NCC) Coach: Roger Thomas 9/12 at Moorhead State 45 14 9/19 South Dakota State* 28 7 9/26 at Morningside* 28 14 10/3 Nebraska-Omaha*# 35 24 10/10 at MSU Mankato* 35 24 10/10 at MSU Mankato* 35 24	NCC CHAMPIONS Coach: Dale Lennon NCAA Division II Champions 9/1 at Central Washington 17 14 9/8 Minnesota-Crookston^ 57 6 9/15 Northern Colorado*^ 13 7 9/22 New Haven^ 42 10 9/29 South Dakota State* 44 9 10/6 North Dakota State* 19 7 10/13 at St. Cloud State* 35 28 10/20 Nebraska-Omaha*#(ot) 24 27 10/27 at MSU Mankato* 28 14 11/3 Augustana* 37 14 11/17 Winona State& 42 28 11/24 Pittsburg State& 38 0 12/1 UC Davis& 14 2 12/8 vs. Grand Valley State# 17 14 475 183 2002 (5-6-0, 4-4 NCC)** Coach: Dale Lennon 8/29 Minnesota-Crookston^ 57 0 9/7 Central Washington 7 43 9/14 Mesa State 66 7 9/21 at Northern Colorado* 12 28 10/12 at North Dakota State* 21 13 10/12 at North Dakota State* 12 6 10/19 St. Cloud State*# 17 20 11/2 MSU Mankato* 35 36 11/9 at Augustana* 31 38
10/18 Morningside* 24 21 10/10 Augustana* 20 24 11/7 Augustana* 42 14 10/25 at St. Cloud State* 24 13 10/17 at St. Cloud State* 24 13 10/24 MSU Mankato*# 11/1 Northern Colorado* 33 36 10/24 MSU Mankato*# 16 7 277 185 recorded as 4-4. UND's overall record	9/8 Wisconsin-Superior 62 0 9/15 Augustana* 35 10 9/22 at South Dakota State* 46 7 9/29 Northern Colorado* 33 7 10/6 at MSU Mankato* 7 3 10/13 St. Cloud State*# 24 13 10/20 at Nebraska-Omaha* 3 28 10/27 North Dakota State* 3 14 11/3 South Dakota State* 3 0 299 111 1985 (3-8-0, 2-7 NCC) Coach: Pat Behrns 9/7 at Northern Arizona 0 41 9/14 East Stroudsburg 38 7 9/21 South Dakota* 3 45 9/28 at South Dakota* 3 45 9/28 at South Dakota State* 23 29 10/12 Augustana*# 41 18 10/19 at Morningside* 7 48 <t< td=""><td>1990 (7-3-0, 7-2 NCC) Coach: Roger Thomas 9/8 at Tex. A&M-Kingsville 23 26 9/15 at South Dakota* 46 12 9/22 South Dakota* 46 12 9/29 at Morningside* 25 22 10/6 Augustana* 35 27 10/13 at Nebraska-Omaha* 35 17 10/20 Northern Colorado*# 15 17 10/27 at St. Cloud State* 42 25 11/3 MSU Mankato* 17 13 11/10 North Dakota State* 14 42 276 215 1991 (7-2-0, 6-2 NCC) Coach: Roger Thomas 9/14 Moorhead State 21 14 9/21 South Dakota State* 36 10 9/28 at South Dakota* 21 6 10/5 Morningside* 35 0 10/12 Augustana* 20 15 10/19 St. Cloud State*# 21 17 10/26 at MSU Mankato* 18 21 11/2 Northern Colorado PPD 11/9 at Nebraska-Omaha* 28 13 11/16 at North Dakota St.* 28 35 228 131 1992 (6-4-1, 6-2-1 NCC) Coach: Roger Thomas 9/12 at Indiana (Pa.) 13 31 9/19 at South Dakota St.* 14 3</td><td>9/23 at Augustana* 39 29 9/30 South Dakota State* 14 3 10/7 at Nebraska-Omaha*^ 31 16 10/14 MSU Mankato*# 27 21 10/21 at South Dakota* 0 35 10/28 at Morningside* 44 21 11/4 North Dakota State* 21 7 11/11 St. Cloud State* 35 21 11/18 North Dakota State& 10 41 308 166 1996 (7-3-0, 6-3 NCC) Coach: Roger Thomas 9/14 Moorhead State 38 7 9/21 at Northern Colorado* 6 21 9/28 Augustana* 27 14 10/5 at South Dakota State* 23 28 10/12 Nebraska-Omaha*# 7 26 10/19 at MSU Mankato* 49 10 10/26 South Dakota State* 29 6 11/2 Morningside* 23 13 11/9 at North Dakota State* 27 6 262 150 1997 (8-2-0, 7-2 NCC) Coach: Roger Thomas 9/12 at Moorhead State* 27 6 262 150 1997 (8-2-0, 7-2 NCC) Coach: Roger Thomas 9/12 at Moorhead State* 28 7 9/26 at Morningside* 28 14 10/3 Nebraska-Omaha*# 35 24 10/10 at MSU Mankato* 21 7 10/17 North Dakota State* 21 7</td><td> NCC CHAMPIONS Coach: Dale Lennon </td></t<>	1990 (7-3-0, 7-2 NCC) Coach: Roger Thomas 9/8 at Tex. A&M-Kingsville 23 26 9/15 at South Dakota* 46 12 9/22 South Dakota* 46 12 9/29 at Morningside* 25 22 10/6 Augustana* 35 27 10/13 at Nebraska-Omaha* 35 17 10/20 Northern Colorado*# 15 17 10/27 at St. Cloud State* 42 25 11/3 MSU Mankato* 17 13 11/10 North Dakota State* 14 42 276 215 1991 (7-2-0, 6-2 NCC) Coach: Roger Thomas 9/14 Moorhead State 21 14 9/21 South Dakota State* 36 10 9/28 at South Dakota* 21 6 10/5 Morningside* 35 0 10/12 Augustana* 20 15 10/19 St. Cloud State*# 21 17 10/26 at MSU Mankato* 18 21 11/2 Northern Colorado PPD 11/9 at Nebraska-Omaha* 28 13 11/16 at North Dakota St.* 28 35 228 131 1992 (6-4-1, 6-2-1 NCC) Coach: Roger Thomas 9/12 at Indiana (Pa.) 13 31 9/19 at South Dakota St.* 14 3	9/23 at Augustana* 39 29 9/30 South Dakota State* 14 3 10/7 at Nebraska-Omaha*^ 31 16 10/14 MSU Mankato*# 27 21 10/21 at South Dakota* 0 35 10/28 at Morningside* 44 21 11/4 North Dakota State* 21 7 11/11 St. Cloud State* 35 21 11/18 North Dakota State& 10 41 308 166 1996 (7-3-0, 6-3 NCC) Coach: Roger Thomas 9/14 Moorhead State 38 7 9/21 at Northern Colorado* 6 21 9/28 Augustana* 27 14 10/5 at South Dakota State* 23 28 10/12 Nebraska-Omaha*# 7 26 10/19 at MSU Mankato* 49 10 10/26 South Dakota State* 29 6 11/2 Morningside* 23 13 11/9 at North Dakota State* 27 6 262 150 1997 (8-2-0, 7-2 NCC) Coach: Roger Thomas 9/12 at Moorhead State* 27 6 262 150 1997 (8-2-0, 7-2 NCC) Coach: Roger Thomas 9/12 at Moorhead State* 28 7 9/26 at Morningside* 28 14 10/3 Nebraska-Omaha*# 35 24 10/10 at MSU Mankato* 21 7 10/17 North Dakota State* 21 7	NCC CHAMPIONS Coach: Dale Lennon
10/25 at St. Cloud State* 24 13 10/17 at St. Cloud State* 22 13 11/14 at Northern Colorado* 7 34 wins, UND's 2002 NCC record is officially 11/1 Northern Colorado* 33 36 10/24 MSU Mankato*# 16 7 277 185 recorded as 4-4. UND's overall record	9/8 Wisconsin-Superior 62 0 9/15 Augustana* 35 10 9/22 at South Dakota State* 46 7 9/29 Northern Colorado* 33 7 10/6 at MSU Mankato* 7 3 10/20 at Nebraska-Omaha* 3 28 10/27 North Dakota State* 3 14 16 11/13 South Dakota* 14 16 11/11 at Morningside* 3 0 299 111 1985 (3-8-0, 2-7 NCC) Coach: Pat Behrns 9/7 at Northern Arizona 0 41 9/14 East Stroudsburg 38 7 9/21 South Dakota* 3 45 9/28 at South Dakota State* 23 29 10/5 at MSU Mankato* 6 28 10/5 at Morningside* 7 48 10/2 at Northern Colorado* 7 28	1990 (7-3-0, 7-2 NCC) Coach: Roger Thomas 9/8 at Tex. A&M-Kingsville 23 26 9/15 at South Dakota St.* 24 21 9/22 South Dakota* 46 12 9/29 at Morningside* 25 22 10/6 Augustana* 35 10 10/20 Northern Colorado*# 15 17 10/27 at St. Cloud State* 42 25 11/3 MSU Mankato* 17 13 11/10 North Dakota State* 14 42 276 215 1991 (7-2-0, 6-2 NCC) Coach: Roger Thomas 9/14 Moorhead State 21 14 9/21 South Dakota State* 36 10 9/28 at South Dakota State* 36 10 9/28 at South Dakota State* 21 14 9/21 South Dakota State* 36 10 10/12 Augustana* 20 15 10/12 Augustana* 20 15 10/12 Augustana* 20 15 10/12 Augustana* 21 17 10/26 at MSU Mankato* 18 21 11/2 Northern Colorado PPD 11/9 at Nebraska-Omaha* 28 13 11/16 at North Dakota St.* 28 35 228 131 1992 (6-4-1, 6-2-1 NCC) Coach: Roger Thomas 9/12 at Indiana (Pa.) 13 31 9/19 at South Dakota St.* 14 3 9/26 South Dakota* 52 3 10/3 at Morningside* 52 3 10/3 at Morningside* 52 3	9/23 at Augustana* 39 29 9/30 South Dakota State* 14 3 10/7 at Nebraska-Omaha*^ 31 16 10/14 MSU Mankato*# 27 21 10/21 at South Dakota* 0 35 10/28 at Morningside* 44 21 11/4 North Dakota State* 21 7 11/11 St. Cloud State* 35 21 11/18 North Dakota State& 10 41 308 166 1996 (7-3-0, 6-3 NCC) Coach: Roger Thomas 9/14 Moorhead State 38 7 9/21 at Northern Colorado* 6 21 9/28 Augustana* 27 14 10/5 at South Dakota State* 23 28 10/12 Nebraska-Omaha*# 7 26 10/19 at MSU Mankato* 49 10 10/26 South Dakota* 29 6 11/2 Morningside* 23 13 11/9 at North Dakota State* 27 6 11/16 at St. Cloud State* 27 6 262 150 1997 (8-2-0, 7-2 NCC) Coach: Roger Thomas 9/12 at Moorhead State 45 14 9/19 South Dakota State* 27 6 11/20 Alorningside* 28 14 10/3 Nebraska-Omaha*# 35 24 10/10 at MSU Mankato* 29 7 10/17 North Dakota State* 28 7 10/17 North Dakota State* 10 31 10/24 St. Cloud State* 41 21 10/31 at South Dakota* 20 19	NCC CHAMPIONS Coach: Dale Lennon NCAA Division II Champions 9/1 at Central Washington 17 14 9/8 Minnesota-Crookston^ 57 6 9/15 Northern Colorado*^ 13 7 9/22 New Haven^ 42 10 9/29 South Dakota State* 44 9 10/6 North Dakota State* 19 7 10/13 at 5t. Cloud State* 35 28 10/20 Nebraska-Omaha*#(ot) 24 27 10/27 at MSU Mankato* 28 14 11/10 at South Dakota*^ 48 7 11/11 Winona State& 42 28 11/24 Pittsburg State& 38 0 12/1 UC Davis& 14 2 12/8 vs. Grand Valley State# 17 14 475 183 2002 (5-6-0, 4-4 NCC)** Coach: Dale Lennon 8/29 Minnesota-Crookston^ 57 0 9/7 Central Washington 7 43 9/14 Mesa State 66 7 9/21 at Northern Colorado* 12 28 10/5 at South Dakota State* 21 3 10/12 at North Dakota State* 12 6 10/19 St. Cloud State*# 17 20 11/2 MSU Mankato* 35 36 11/9 at Augustana* 31 38 11/16 South Dakota* 20 0 295 211
11/0 at Naharaka Osaahari 14, 17 10/21 at Na Calamakari 21, 14	9/8 Wisconsin-Superior 62 0 9/15 Augustana* 35 10 9/22 at South Dakota State* 46 7 9/29 Northern Colorado* 33 7 10/6 at MSU Mankato* 7 3 10/13 St. Cloud State*# 24 13 10/20 at Nebraska-Omaha* 3 28 10/27 North Dakota State* 3 14 11/13 South Dakota State* 3 0 299 111 1985 (3-8-0, 2-7 NCC) Coach: Pat Behrns 9/7 at Northern Arizona 0 41 9/14 East Stroudsburg 38 7 9/21 South Dakota* 3 45 9/21 South Dakota State* 23 29 10/5 at MSU Mankato* 6 28 10/5 at Morthern Colorado* 27 28 10/26 St. Cloud State* 30 3 11/2	1990 (7-3-0, 7-2 NCC) Coach: Roger Thomas 9/8 at Tex. A&M-Kingsville 23 26 9/15 at South Dakota \$t.* 24 21 9/22 South Dakota* 46 12 9/29 at Morningside* 25 22 10/6 Augustana* 35 27 10/13 at Nebraska-Omaha* 35 10 10/20 Northern Colorado*# 15 17 10/27 at St. Cloud State* 42 25 11/3 MSU Mankato* 17 13 11/10 North Dakota State* 14 42 276 215 1991 (7-2-0, 6-2 NCC) Coach: Roger Thomas 9/14 Moorhead State 21 14 9/21 South Dakota State* 36 10 9/28 at South Dakota State* 36 10 9/28 at South Dakota* 21 6 10/5 Morningside* 35 0 10/12 Augustana* 20 15 10/19 St. Cloud State*# 21 17 10/26 at MSU Mankato* 18 21 11/2 Northern Colorado PPD 11/9 at Nebraska-Omaha* 28 13 11/16 at North Dakota St.* 28 35 228 131 1992 (6-4-1, 6-2-1 NCC) Coach: Roger Thomas 9/12 at Indiana (Pa.) 13 31 9/26 South Dakota* 14 3 9/26 South Dakota* 52 3 10/3 at Morningside* 24 24 10/10 Augustana* 20 24	9/23 at Augustana* 39 29 9/30 South Dakota State* 14 3 10/7 at Nebraska-Omaha*^ 31 16 10/14 MSU Mankato*# 27 21 11/21 at South Dakota* 0 35 10/28 at Morningside* 44 21 11/4 North Dakota State* 21 7 11/11 St. Cloud State* 35 21 11/18 North Dakota State& 10 41 308 166 1996 (7-3-0, 6-3 NCC) Coach: Roger Thomas 9/14 Moorhead State 38 7 9/21 at Northern Colorado* 6 21 9/28 Augustana* 27 14 10/5 at South Dakota State* 23 28 10/12 Nebraska-Omaha*# 7 26 10/19 at MSU Mankato* 49 10 10/26 South Dakota State* 29 6 11/2 Morningside* 23 13 11/9 at North Dakota St.*^ 33 19 11/16 at St. Cloud State* 27 6 262 150 1997 (8-2-0, 7-2 NCC) Coach: Roger Thomas 9/12 at Moorhead State 45 14 9/19 South Dakota State* 28 7 9/26 at Morningside* 28 14 10/3 Nebraska-Omaha*# 35 24 10/10 at MSU Mankato* 19 11/7 North Dakota State* 10 31 10/24 St. Cloud State* 10 31 10/24 St. Cloud State* 10 31 10/24 St. Cloud State* 20 19 11/7 Augustana* 42 14	NCC CHAMPIONS Coach: Dale Lennon
remains 5-6 due to NCAA bylaws.	9/8 Wisconsin-Superior 62 0 9/15 Augustana* 35 10 9/22 at South Dakota State* 46 7 9/29 Northern Colorado* 33 7 10/6 at MSU Mankato* 7 3 10/13 St. Cloud State*# 24 13 10/20 at Nebraska-Omaha* 3 28 10/27 North Dakota State* 3 14 11/3 South Dakota State* 3 0 299 111 1985 (3-8-0, 2-7 NCC) Coach: Pat Behrns 9/7 at Northern Arizona 0 41 9/14 East Stroudsburg 38 7 9/21 South Dakota* 3 45 9/28 at South Dakota State* 23 29 10/5 at MSU Mankato* 6 28 10/12 Augustana*# 41 18 10/12 at Northern Colorado* 27 28	1990 (7-3-0, 7-2 NCC) Coach: Roger Thomas 9/8 at Tex. A&M-Kingsville 23 26 9/15 at South Dakota St.* 24 21 9/22 South Dakota* 46 12 9/29 at Morningside* 25 22 10/6 Augustana* 35 27 10/13 at Nebraska-Omaha* 35 10 10/20 Northern Colorado*# 15 17 10/27 at St. Cloud State* 42 25 11/3 MSU Mankato* 17 13 11/10 North Dakota State* 14 42 276 215 1991 (7-2-0, 6-2 NCC) Coach: Roger Thomas 9/14 Moorhead State 21 14 9/21 South Dakota State* 36 10 10/22 Augustana* 20 15 10/12 Augustana* 20 15 10/19 St. Cloud State*## 21 17 10/26 at MSU Mankato* 18 21 11/2 Northern Colorado PPD 11/9 at Nebraska-Omaha* 18 21 11/2 Northern Colorado PPD 11/9 at Nebraska-Omaha* 28 13 11/16 at North Dakota St.* 28 35 228 131 1992 (6-4-1, 6-2-1 NCC) Coach: Roger Thomas 9/12 at Indiana (Pa.) 9/19 at South Dakota St.* 14 3 9/26 South Dakota* 51 14 3 9/26 South Dakota* 52 24 10/10 Augustana* 20 24 10/17 at St. Cloud State* 22 13	9/23 at Augustana* 39 29 9/30 South Dakota State* 14 3 10/7 at Nebraska-Omaha*^ 31 16 10/14 MSU Mankato*# 27 21 10/21 at South Dakota* 0 35 10/28 at Morningside* 44 21 11/4 North Dakota State* 21 7 11/11 St. Cloud State* 35 21 11/18 North Dakota State& 10 41 308 166 1996 (7-3-0, 6-3 NCC) Coach: Roger Thomas 9/14 Moorhead State 38 7 9/21 at Northern Colorado* 6 21 9/28 Augustana* 27 14 10/5 at South Dakota State* 23 28 10/12 Nebraska-Omaha*# 7 26 10/19 at MSU Mankato* 49 10 10/26 South Dakota* 29 6 11/2 Morningside* 23 13 11/9 at North Dakota St.*^ 33 19 11/16 at St. Cloud State* 27 6 262 150 1997 (8-2-0, 7-2 NCC) Coach: Roger Thomas 9/12 at Moorhead State 45 14 9/19 South Dakota State* 28 7 9/26 at Morningside* 28 14 10/3 Nebraska-Omaha*# 35 24 10/10 at MSU Mankato* 21 7 10/17 North Dakota State* 10 31 10/24 St. Cloud State* 10 31 10/24 St. Cloud State* 41 21 10/31 at South Dakota* 20 19 11/7 Augustana* 42 14 11/14 at Northern Colorado* 7 34	NCC CHAMPIONS Coach: Dale Lennon NCAA Division II Champions 9/1 at Central Washington 17 14 9/8 Minnesota-Crookston^ 57 6 9/15 Northern Colorado*^ 13 7 9/22 New Haven^ 42 10 9/29 South Dakota State* 44 9 10/6 North Dakota State* 19 7 10/13 at 5t. Cloud State* 35 28 10/20 Nebraska-Omaha*#(ot) 24 27 10/27 at MSU Mankato* 28 14 11/3 Augustana* 37 14 11/10 at South Dakota*^ 48 7 11/17 Winona State& 42 28 11/24 Pittsburg State& 38 0 12/1 UC Davis& 14 2 12/8 vs. Grand Valley State# 17 14 475 183 2002 (5-6-0, 4-4 NCC)** Coach: Dale Lennon 8/29 Minnesota-Crookston^ 57 0 9/7 Central Washington 7 43 9/14 Mesa State 66 7 9/21 at Northern Colorado* 12 28 10/5 at South Dakota State* 21 13 10/12 at North Dakota State* 21 10/26 at Nebraska-Omaha* 17 20 11/2 MSU Mankato* 35 36 11/9 at Augustana* 31 38 11/16 South Dakota* 20 0
	9/8 Wisconsin-Superior 62 0 9/15 Augustana* 35 10 9/22 at South Dakota State* 46 7 9/29 Northern Colorado* 33 7 10/6 at MSU Mankato* 7 3 10/13 St. Cloud State*# 24 13 10/20 at Nebraska-Omaha* 3 28 10/27 North Dakota State* 3 14 11/3 South Dakota State* 3 14 11/11 at Morningside* 30 0 299 111 1985 (3-8-0, 2-7 NCC) Coach: Pat Behrns 9/7 at Northern Arizona 0 41 9/14 East Stroudsburg 38 7 9/21 South Dakota* 3 45 9/28 at South Dakota State* 23 29 10/12 Augustana*# 41 18 10/19 at Morningside* 7 48	1990 (7-3-0, 7-2 NCC) Coach: Roger Thomas 9/8 at Tex. A&M-Kingsville 23 26 9/15 at South Dakota St.* 24 21 9/22 South Dakota* 46 12 9/29 at Morningside* 25 22 10/6 Augustana* 35 27 10/13 at Nebraska-Omaha* 35 10 10/20 Northern Colorado*# 15 17 10/27 at St. Cloud State* 42 25 11/3 MSU Mankato* 17 13 11/10 North Dakota State* 14 42 276 215 1991 (7-2-0, 6-2 NCC) Coach: Roger Thomas 9/14 Moorhead State 21 14 9/21 South Dakota State* 36 10 9/28 at South Dakota State* 35 0 10/12 Augustana* 20 15 10/19 St. Cloud State*# 21 17 10/26 at MSU Mankato* 18 21 11/2 Northern Colorado PPD 11/9 at Nebraska-Omaha* 28 13 11/16 at North Dakota St.* 28 35 228 131 1992 (6-4-1, 6-2-1 NCC) Coach: Roger Thomas 9/12 at Indiana (Pa.) 33 9/19 at South Dakota St* 14 3 9/26 South Dakota St* 14 3 9/26 South Dakota St* 14 3 9/26 South Dakota St* 24 24 10/10 Augustana* 20 24 10/17 at St. Cloud State* 22 13 10/24 MSU Mankato*# 26 7	9/23 at Augustana* 39 29 9/30 South Dakota State* 14 3 10/7 at Nebraska-Omaha*^ 31 16 10/14 MSU Mankato*# 27 21 10/21 at South Dakota* 0 35 10/28 at Morningside* 44 21 11/4 North Dakota State* 21 7 11/11 St. Cloud State* 35 21 11/18 North Dakota State& 10 41 308 166 1996 (7-3-0, 6-3 NCC) Coach: Roger Thomas 9/14 Moorhead State 38 7 9/21 at Northern Colorado* 6 21 9/28 Augustana* 27 14 10/5 at South Dakota State* 23 28 10/12 Nebraska-Omaha*# 7 26 10/19 at MSU Mankato* 49 10 10/26 South Dakota* 29 6 11/2 Morningside* 23 13 11/9 at North Dakota St.*^ 33 19 11/16 at St. Cloud State* 27 6 262 150 1997 (8-2-0, 7-2 NCC) Coach: Roger Thomas 9/12 at Moorhead State 45 14 9/19 South Dakota State* 28 7 9/26 at Morningside* 28 14 10/3 Nebraska-Omaha*# 35 24 10/10 at MSU Mankato* 21 7 10/17 North Dakota State* 10 31 10/24 St. Cloud State* 10 31 10/24 St. Cloud State* 41 21 10/31 at South Dakota* 20 19 11/7 Augustana* 42 14 11/14 at Northern Colorado* 7 34	NCC CHAMPIONS



2003 (12-2-0, 7-0 NCC)	11/17 Winona State& 44 2	10/5 at Idaho State* 28 25 10/12 Eastern Washington*# 14 35	2019 (7-5, FCS Independent)
NCC CHAMPIONS Coach: Dale Lennon	11/24 at Grand Valley St.& 14 21 465 220	10/12 Eastern Washington*# 14 35 10/19 Sacramento State* 7 31	Coach: Bubba Schweigert 8/31 Drake 47 7
9/6 UM-Crookston 59 0	100 ==0	10/26 at Portland State* 10 14	9/7 at North Dakota State 7 38
9/13 at Mesa State (ot) 24 31	2008 (6-4-0, 1-2 GWC)	11/2 at Northern Arizona* 27 48	9/14 Sam Houston State 27 23
9/20 Newberry 42 23	Coach: Chris Mussman	11/9 Northern Colorado* 24 21	9/28 at Eastern Washington 20 35
9/27 Augustana*# 13 3 10/4 St. Cloud State* 29 28	8/28 Texas A&M-Kingsville 40 14 9/6 St. Cloud State 31 17	11/16 at UC Davis* 18 34 262 371	10/5 UC Davis# 38 36 10/12 at Idaho State 20 55
10/11 at South Dakota State* 25 24	9/13 Wisconins-LaCrosse 45 7	202 371	10/19 at Cal Poly^ 30 26
10/18 North Dakota State (ot)* 28 21	9/18 at Idaho State 38 35	2014 (5-7, 3-5 BSC)	10/26 Montana State 16 12
10/25 at Minnesota State* 41 25	9/27 at Southeastern La. 35 38	Coach: Bubba Schweigert	11/9 at Weber State 27 30
11/1 Nebraska-Omaha* 38 35	10/18 Western Washington# 42 32	8/28 at San Jose State^ 10 42	11/16 Northern Colorado 45 38
11/8 at South Dakota* 37 3 11/22 Pittsburg State& 24 14	10/25 at UC Davis* 21 34 11/1 at Southern Illinois 21 40	9/6 Robert Morris^ 16 13 9/13 Missouri State 0 38	11/23 Southern Utah 36 18 11/30 at Nicholls State& 6 24
11/29 Winona State& 36 29	11/8 Southern Utah* 14 15	9/20 Stony Brook 13 3	319 342
12/6 North Alabama& 29 22	11/22 at South Dakota (ot)* 34 31	9/27 at Montana State* 18 29	
12/13 Grand Valley State# 3 10	321 263	10/4 Montana* 15 18	2020 (5-2, 4-1 MVFC)
428 268	2009 (6-5-0, 2-2 GWC)	10/11 Portland State* 24 16 10/25 at Southern Utah* 17 35	MVFC CHAMPIONS Coach: Bubba Schweigert
2004 (11-3-0, 4-2 NCC) Coach: Dale Lennon	Coach: Chris Mussman 9/5 at Texas Tech 13 38	11/1 at Eastern Washington* 3 54 11/8 Weber State* 12 24	2/20 Southern Illinois* 44 21 2/27 South Dakota State* 28 17
8/28 Delta State 28 19	9/19 at Northwestern State 27 20	11/15 Northern Arizona* 30 28	3/4 South Dakota* 21 10
9/4 Mesa State 65 7	9/26 at Stephen F. Austin 31 65	11/22 at Northern Colorado* 33 14	3/13 at Western Illinois* 38 21
9/11 Central Washington 34 0	10/3 South Dakota*# 27 12	191 314	3/20 at North Dakota State* 13 34
9/25 at Augustana* 13 7 10/2 at St. Cloud State* 17 21	10/10 Stony Brook	2015 (7-4, 5-5 BSC)	4/24 Missouri State& 44 10 5/2 at James Madison&^ 21 34
10/2 at 3t. Cloud State 17 21 10/9 Ferris State 45 0	10/17 Sloux Falls 13 26 10/24 at Southern Utah* 10 35	Coach: Bubba Schweigert	5/2 at James Madison&^ 21 34 209 147
10/16 Minnesota Duluth*# 26 0	10/31 Cal Poly* 31 17	9/5 at Wyoming 24 13	*Season shortened and played in Spring
10/23 Minnesota State* 20 3	11/7 Southern Oregon 30 24	9/12 Drake 21 18	2021 due to COVID-19 pandémic
10/30 at Nebraska-Omaha* 17 27	11/14 at UC Davis* 20 28	9/19 at North Dakota State 9 34	
11/6 South Dakota* 41 21 11/13 at St. Cloud State (ot)& 20 17	11/28 at Central Arkansas 17 16 250 307	9/26 UC Davis* 31 24 10/3 at Portland State* 19 17	2021 (5-6, 3-5 MVFC)
11/13 at St. Cloud State (01)& 20 17 11/20 at Michigan Tech& 20 3	250 307	10/3 at Portland State* 19 17 10/10 Idaho State*# 31 37	Coach: Bubba Schweigert 9/4 at Idaho State 35 14
11/27 Grand Valley State& 19 15	2010 (3-8, 0-4 GWC)	10/17 at Weber State* 24 25	9/10 at Utah State 24 48
12/4 at Pittsburg State& 19 31	Coach: Chris Mussman	10/24 at Montana* 16 42	9/18 Drake 38 0
384 171	9/2 at Idaho 0 45	10/31 Montana State* 44 38	10/2 North Dakota State* 10 16
2005 (10.2.4.2 NCC)	9/11 at Northern Illinois 17 23 9/18 Northeastern State 55 14	11/14 Northern Colorado* 45 14 11/21 at Cal Poly* 45 21	10/9 at South Dakota* 13 20
2005 (10-3, 4-2 NCC) NCC CHAMPIONS	9/18 Northeastern State 55 14 9/25 Northwestern State 49 24	11/21 at Cal Poly* 45 21 309 283	10/16 at Southern Illinois* 28 31 10/23 Western Illinois*# 34 10
Coach: Dale Lennon	10/2 at South Dakota* 17 27	307 203	10/30 at Missouri State* 28 32
8/27 at Central Washington 44 20	10/9 Southern Utah*# 21 31	2016 (9-3, 8-0 BSC)	11/6 Youngstown State* 24 21
9/03 West Chester 41 7	10/23 Cal Poly* 21 22	BIG SKY CHAMPIONS	11/13 Illinois State* 14 7
9/10 at Winona State 51 6 9/17 Western Washington 47 7	10/30 Lamar	Coach: Bubba Schweigert 9/1 at Stony Brook^ 9 13	11/20 at South Dakota State* 21 24
9/17 Western Washington 47 7 9/24 Augustana* 52 3	11/6 UC Davis* 16 35 11/13 at Montana 17 27	9/1 at Stony Brook^ 9 13 9/10 at Bowling Green 26 27	269 223
10/1 St. Cloud State* 37 14	11/20 at South Dakota State 0 21	9/17 South Dakota (20t) 47 44	2022 (7-5, 5-3 MVFC)
10/8 Ferris State 44 7	244 275	9/24 at Montana State* 17 15	Coach: Bubba Schweigert
1015 at Minnesota Duluth* 33 10		10/1 Cal Poly* 31 24	9/3 at Nebraska 17 38
10/22 at Minnesota State*# 26 7 10/29 Nebraska-Omaha* 19 20	2011 (8-3, 3-1 GWC) GREAT WEST CHAMPIONS	10/8 at Sacramento State* 40 7 10/15 Southern Utah*# 45 23	9/10 Northern Iowa* 29 27
11/5 at South Dakota* 30 42	Coach: Chris Mussman	10/13 30dtheff1 0tall # 43 23 10/22 at Idaho State* 28 21	9/17 at Northern Arizona 27 24
11/12 Minnesota Duluth& 23 12	9/1 Drake^ 16 0		9/24 at Southern Illinois* 17 34 10/1 Missouri State*# 48 31
	1 3/1 Diake. 10 0	10/29 Weber State* 27 19	
11/19 at Grand Valley State& 3 17	9/10 at Idaho 14 44	11/5 at Northern Colorado* 23 13	
11/19 at Grand Valley State& 3 17 450 172	9/10 at Idaho 14 44 9/17 at Fresno State 22 27	11/5 at Northern Colorado* 23 13 11/12 Northern Arizona* 38 31	10/8 at Youngstown State* 35 30 10/22 South Dakota State* 35 49
450 172	9/10 at Idaho 14 44 9/17 at Fresno State 22 27 9/24 Black Hills State 53 19	11/5 at Northern Colorado* 23 13 11/12 Northern Arizona* 38 31 12/3 Richmond^& 24 27	10/8 at Youngstown State* 35 30 10/22 South Dakota State* 35 49 10/29 Abilene Christian 34 31
450 172 2006 (11-2, 6-1 NCC)	9/10 at Idaho 14 44 9/17 at Fresno State 22 27 9/24 Black Hills State 53 19 10/1 at Southern Utah* 26 20	11/5 at Northern Colorado* 23 13 11/12 Northern Arizona* 38 31	10/8 at Youngstown State* 35 30 10/22 South Dakota State* 35 49 10/29 Abilene Christian 34 31 11/5 at Indiana State* 42 7
450 172	9/10 at Idaho 14 44 9/17 at Fresno State 22 27 9/24 Black Hills State 53 19	11/5 at Northern Colorado* 23 13 11/12 Northern Arizona* 38 31 12/3 Richmond^& 24 27	10/8 at Youngstown State* 35 30 10/22 South Dakota State* 35 49 10/29 Abilene Christian 34 31 11/5 at Indiana State* 42 7 11/12 South Dakota* 28 19
450 172 2006 (11-2, 6-1 NCC) NCC CHAMPIONS Coach: Dale Lennon 9/1 at Central Wash.* 28 14	9/10 at Idaho 14 44 9/17 at Fresno State 22 27 9/24 Black Hills State 53 19 10/1 at Southern Utah* 26 20 10/8 Montana Western 42 9 10/22 Cal Poly*# 19 23 10/29 at Northern Colorado 27 25	11/5 at Northern Colorado* 23 13 11/12 Northern Arizona* 38 31 12/3 Richmond^& 24 27 309 283 2017 (3-8, 2-6 BSC) Coach: Bubba Schweigert	10/8 at Youngstown State* 35 30 10/22 South Dakota State* 35 49 10/29 Abilene Christian 34 31 11/5 at Indiana State* 42 7 11/12 South Dakota* 28 19 11/19 at North Dakota State* 21 42
450 172 2006 (11-2, 6-1 NCC) NCC CHAMPIONS Coach: Dale Lennon 9/1 at Central Wash.* 28 14 9/9 at Northern Iowa 35 31	9/10 at Idaho 14 44 9/17 at Fresno State 22 27 9/24 Black Hills State 53 19 10/1 at Southern Utah* 26 20 10/8 Montana Western 42 9 10/22 Cal Poly*# 19 23 10/29 at Northern Colorado 27 25 11/5 Sioux Falls 15 13	11/5 at Northern Colorado* 23 13 11/12 Northern Arizona* 38 31 12/3 Richmond^& 24 27 309 283 2017 (3-8, 2-6 BSC) Coach: Bubba Schweigert 8/31 at Utah^ 16 37	10/8 at Youngstown State* 35 30 10/22 South Dakota State* 35 49 10/29 Abilene Christian 34 31 11/5 at Indiana State* 42 7 11/12 South Dakota* 28 19 11/19 at North Dakota State* 21 42
2006 (11-2, 6-1 NCC) NCC CHAMPIONS Coach: Dale Lennon 9/1 at Central Wash.* 28 14 9/9 at Northern Iowa 35 31 9/16 Winona State 49 2	9/10 at Idaho 14 44 9/17 at Fresno State 22 27 9/24 Black Hills State 53 19 10/1 at Southern Utah* 26 20 10/8 Montana Western 42 9 10/22 Cal Poly*# 19 23 10/29 at Northern Colorado 27 25 11/5 Sioux Falls 15 13 11/12 at UC Davis* 14 7	11/5 at Northern Colorado* 23 13 11/12 Northern Arizona* 38 31 12/3 Richmond^& 24 27 309 283 2017 (3-8, 2-6 BSC) Coach: Bubba Schweigert 8/31 at Utah^ 16 37 9/9 Missouri State 34 0	10/8 at Youngstown State* 35 30 10/22 South Dakota State* 35 49 10/29 Abilene Christian 34 31 11/5 at Indiana State* 42 7 11/12 South Dakota* 28 19 11/19 at North Dakota State* 21 42 11/26 at Weber State& 31 38
2006 (11-2, 6-1 NCC) NCC CHAMPIONS Coach: Dale Lennon 9/1 at Central Wash.* 28 14 9/9 at Northern lowa 35 31 9/16 Winona State 49 2 9/23 Western Washington* 26 20	9/10 at Idaho 14 44 9/17 at Fresno State 22 27 9/24 Black Hills State 53 19 10/1 at Southern Utah* 26 20 10/8 Montana Western 42 9 10/22 Cal Poly*# 19 23 10/29 at Northern Colorado 27 25 11/5 Sioux Falls 15 13 11/12 at UC Davis* 14 7 11/19 South Dakota* 38 37	11/5 at Northern Colorado* 23 13 11/12 Northern Arizona* 38 31 12/3 Richmond^& 24 27 309 283 2017 (3-8, 2-6 BSC) Coach: Bubba Schweigert 8/31 at Utah^ 16 37 9/9 Missouri State 34 0 9/16 at South Dakota 7 45	10/8 at Youngstown State* 35 30 10/22 South Dakota State* 35 49 10/29 Abilene Christian 34 31 11/5 at Indiana State* 42 7 11/12 South Dakota* 28 19 11/19 at North Dakota State* 21 42 11/26 at Weber State& 31 38
2006 (11-2, 6-1 NCC) NCC CHAMPIONS Coach: Dale Lennon 9/1 at Central Wash.* 28 14 9/9 at Northern Iowa 35 31 9/16 Winona State 49 2	9/10 at Idaho 14 44 9/17 at Fresno State 22 27 9/24 Black Hills State 53 19 10/1 at Southern Utah* 26 20 10/8 Montana Western 42 9 10/22 Cal Poly*# 19 23 10/29 at Northern Colorado 27 25 11/5 Sioux Falls 15 13 11/12 at UC Davis* 14 7	11/5 at Northern Colorado* 23 13 11/12 Northern Arizona* 38 31 12/3 Richmond^& 24 27 309 283 2017 (3-8, 2-6 BSC) Coach: Bubba Schweigert 8/31 at Utah^ 16 37 9/9 Missouri State 34 0	10/8 at Youngstown State* 35 30 10/22 South Dakota State* 35 49 10/29 Abilene Christian 34 31 11/5 at Indiana State* 42 7 11/12 South Dakota* 28 19 11/19 at North Dakota State* 21 42 11/26 at Weber State& 31 38
## 450 172 2006 (11-2, 6-1 NCC) NCC CHAMPIONS Coach: Dale Lennon 9/1 at Central Wash.* 28 14 9/9 at Northern lowa 35 31 9/16 Winona State 49 2 9/23 Western Washington* 26 20 9/30 at Augustana (ot)* 24 21 10/7 Minnesota State* 24 3 10/14 at Nebraska-Omaha* 20 21	9/10 at Idaho 14 44 9/17 at Fresno State 22 27 9/24 Black Hills State 53 19 10/1 at Southern Utah* 26 20 10/8 Montana Western 42 9 10/22 Cal Poly*# 19 23 10/29 at Northern Colorado 27 25 11/5 Sioux Falls 15 13 11/12 at UC Davis* 14 7 11/19 South Dakota* 38 37 286 224 2012 (5-6, 3-5 BSC)	11/5 at Northern Colorado* 23 13 11/12 Northern Arizona* 38 31 12/3 Richmond^& 24 27 309 283 2017 (3-8, 2-6 BSC) Coach: Bubba Schweigert 8/31 at Utah^ 16 37 9/9 Missouri State 34 0 9/16 at South Dakota 7 45 9/23 Montana State* 21 49 9/30 at UC Davis^* 24 48 10/7 Northern Colorado*# 48 38	10/8 at Youngstown State* 35 30 10/22 South Dakota State* 35 49 10/29 Abilene Christian 34 31 11/5 at Indiana State* 42 7 11/12 South Dakota* 28 19 11/19 at North Dakota State* 21 42 11/26 at Weber State& 31 38
2006 (11-2, 6-1 NCC) NCC CHAMPIONS	9/10 at Idaho 14 44 9/17 at Fresno State 22 27 9/24 Black Hills State 53 19 10/1 at Southern Utah* 26 20 10/8 Montana Western 42 9 10/22 Cal Poly*# 19 23 10/29 at Northern Colorado 27 25 11/5 Sioux Falls 15 13 11/12 at UC Davis* 14 7 11/19 South Dakota* 38 37 286 224 2012 (5-6, 3-5 BSC) Coach: Chris Mussman	11/5 at Northern Colorado* 23 13 11/12 Northern Arizona* 38 31 12/3 Richmond^& 24 27 309 283 2017 (3-8, 2-6 BSC) Coach: Bubba Schweigert 8/31 at Utah^ 16 37 9/9 Missouri State 34 0 9/16 at South Dakota 7 45 9/23 Montana State* 21 49 9/30 at UC Davis^* 24 48 10/7 Northern Colorado*# 48 38 10/14 at Montana* 17 41	10/8 at Youngstown State* 35 30 10/22 South Dakota State* 35 49 10/29 Abilene Christian 34 31 11/5 at Indiana State* 42 7 11/12 South Dakota* 28 19 11/19 at North Dakota State* 21 42 11/26 at Weber State& 31 38
2006 (11-2, 6-1 NCC) NCC CHAMPIONS Coach: Dale Lennon 9/1 at Central Wash.* 28 14 9/9 at Northern Iowa 35 31 9/16 Winona State 49 2 9/23 Western Washington* 26 20 9/30 at Augustana (ot)* 24 21 10/7 Minnesota State* 24 3 10/14 at Nebraska-Omaha* 20 21 10/28 Minnesota Duluth* 38 14 11/4 at St. Cloud State (ot)*# 34 27	9/10 at Idaho 14 44 9/17 at Fresno State 22 27 9/24 Black Hills State 53 19 10/1 at Southern Utah* 26 20 10/8 Montana Western 42 9 10/29 at Northern Colorado 27 25 11/5 Sioux Falls 15 13 11/12 at UC Davis* 14 7 11/19 South Dakota* 38 37 286 224 2012 (5-6, 3-5 BSC) Coach: Chris Mussman 8/30 SD Mines^ 66 0	11/5 at Northern Colorado* 23 13 11/12 Northern Arizona* 38 31 12/3 Richmond^& 24 27 309 283 2017 (3-8, 2-6 BSC) Coach: Bubba Schweigert 8/31 at Utah^ 16 37 9/9 Missouri State 34 0 9/16 at South Dakota 7 45 9/23 Montana State* 21 49 9/30 at UC Davis^* 24 48 10/7 Northern Colorado*# 48 38 10/14 at Montana* 17 41 10/21 Sacramento State* 27 34	10/8 at Youngstown State* 35 30 10/22 South Dakota State* 35 49 10/29 Abilene Christian 34 31 11/5 at Indiana State* 42 7 11/12 South Dakota* 28 19 11/19 at North Dakota State* 21 42 11/26 at Weber State& 31 38
## 450 172 2006 (11-2, 6-1 NCC) NCC CHAMPIONS Coach: Dale Lennon 9/1 at Central Wash.* 28 14 9/9 at Northern lowa 35 31 9/16 Winona State 49 2 9/23 Western Washington* 26 20 9/30 at Augustana (ot)* 24 21 10/7 Minnesota State* 24 3 10/14 at Nebraska-Omaha* 20 21 10/28 Minnesota Duluth* 38 14 11/4 at St. Cloud State (ot)*# 34 27 11/11 South Dakota* 33 26	9/10 at Idaho 14 44 9/17 at Fresno State 22 27 9/24 Black Hills State 53 19 10/1 at Southern Utah* 26 20 10/8 Montana Western 42 9 10/22 Cal Poly*# 19 23 10/29 at Northern Colorado 27 25 11/5 Sioux Falls 15 13 11/12 at UC Davis* 14 7 11/19 South Dakota* 38 37 286 224 2012 (5-6, 3-5 BSC) Coach: Chris Mussman 8/30 SD Mines^ 66 0 9/8 Portland State 45 37	11/5 at Northern Colorado* 23 13 11/12 Northern Arizona* 38 31 12/3 Richmond^& 24 27 309 283 2017 (3-8, 2-6 BSC) Coach: Bubba Schweigert 8/31 at Utah^ 16 37 9/9 Missouri State 34 0 9/16 at South Dakota 7 45 9/23 Montana State* 21 49 9/30 at UC Davis^* 24 48 10/7 Northern Colorado*# 48 38 10/14 at Montana* 17 41 10/21 Sacramento State* 27 34 10/28 at Portland State* 48 21	10/8 at Youngstown State* 35 30 10/22 South Dakota State* 35 49 10/29 Abilene Christian 34 31 11/5 at Indiana State* 42 7 11/12 South Dakota* 28 19 11/19 at North Dakota State* 21 42 11/26 at Weber State& 31 38
2006 (11-2, 6-1 NCC) NCC CHAMPIONS Coach: Dale Lennon 9/1 at Central Wash.* 28 14 9/9 at Northern Iowa 35 31 9/16 Winona State 49 2 9/23 Western Washington* 26 20 9/30 at Augustana (ot)* 24 21 10/7 at Nebraska-Omaha* 20 21 10/28 Minnesota Duluth* 38 14 11/4 at St. Cloud State (ot)*# 34 27	9/10 at Idaho 14 44 9/17 at Fresno State 22 27 9/24 Black Hills State 53 19 10/1 at Southern Utah* 26 20 10/8 Montana Western 42 9 10/29 at Northern Colorado 27 25 11/5 Sioux Falls 15 13 11/12 at UC Davis* 14 7 11/19 South Dakota* 38 37 286 224 2012 (5-6, 3-5 BSC) Coach: Chris Mussman 8/30 SD Mines^ 66 0	11/5 at Northern Colorado* 23 13 11/12 Northern Arizona* 38 31 12/3 Richmond^& 24 27 309 283 2017 (3-8, 2-6 BSC) Coach: Bubba Schweigert 8/31 at Utah^ 16 37 9/9 Missouri State 34 0 9/16 at South Dakota 7 45 9/23 Montana State* 21 49 9/30 at UC Davis^* 24 48 10/7 Northern Colorado*# 48 38 10/14 at Montana* 17 41 10/21 Sacramento State* 27 34	10/8 at Youngstown State* 35 30 10/22 South Dakota State* 35 49 10/29 Abilene Christian 34 31 11/5 at Indiana State* 42 7 11/12 South Dakota* 28 19 11/19 at North Dakota State* 21 42 11/26 at Weber State& 31 38
2006 (11-2, 6-1 NCC) NCC CHAMPIONS Coach: Dale Lennon 9/1 at Central Wash.* 28 14 9/9 at Northern Iowa 35 31 9/16 Winona State 49 2 9/23 Western Washington* 26 20 9/30 at Augustana (ot)* 24 21 10/7 Minnesota State* 24 3 10/14 at Nebraska-Omaha* 20 21 10/28 Minnesota Duluth* 38 14 11/4 at St. Cloud State (ot)*# 34 27 11/11 South Dakota* 33 26 11/18 Winona State& 42 0 11/125 at Nebraska-Omaha& 38 35 12/2 at Grand Valley St.& 20 30	9/10 at Idaho 14 44 9/17 at Fresno State 22 27 9/24 Black Hills State 53 19 10/1 at Southern Utah* 26 20 10/8 Montana Western 42 9 10/22 Cal Poly*# 19 23 10/29 at Northern Colorado 27 25 11/5 Sioux Falls 15 13 11/12 at UC Davis* 14 7 11/19 South Dakota* 38 37 286 224 2012 (5-6, 3-5 BSC) Coach: Chris Mussman 8/30 SD Mines^ 66 0 9/8 Portland State 45 37 9/15 at San Diego State 41 49 9/22 at Sacramento State* 35 13 9/29 Cal Poly 17 35	11/5 at Northern Colorado* 23 13 11/12 Northern Arizona* 38 31 12/3 Richmond^& 24 27 309 283 2017 (3-8, 2-6 BSC) Coach: Bubba Schweigert 8/31 at Utah^ 16 37 9/9 Missouri State 34 0 9/16 at South Dakota 7 45 9/23 Montana State* 21 49 9/30 at UC Davis^* 24 48 10/7 Northern Colorado*# 48 38 10/14 at Montana* 17 41 10/21 Sacramento State* 27 34 10/28 at Portland State* 48 21 11/04 at Southern Utah^* 21 47	10/8 at Youngstown State* 35 30 10/22 South Dakota State* 35 49 10/29 Abilene Christian 34 31 11/5 at Indiana State* 42 7 11/12 South Dakota* 28 19 11/19 at North Dakota State* 21 42 11/26 at Weber State& 31 38
2006 (11-2, 6-1 NCC) NCC CHAMPIONS Coach: Dale Lennon 9/1 at Central Wash.* 28 14 9/9 at Northern Iowa 35 31 9/16 Winona State 49 2 9/23 Western Washington* 26 20 9/30 at Augustana (ot)* 24 21 10/7 Minnesota State* 24 3 10/14 at Nebraska-Omaha* 20 21 10/28 Minnesota Duluth* 38 14 11/4 at St. Cloud State (ot)*# 34 27 11/11 South Dakota* 33 26 11/18 Winona State& 42 0 11/25 at Nebraska-Omaha& 38 35	9/10 at Idaho 14 44 9/17 at Fresno State 22 27 9/24 Black Hills State 53 19 10/1 at Southern Utah* 26 20 10/8 Montana Western 42 9 10/22 Cal Poly*# 19 23 10/29 at Northern Colorado 27 25 11/5 Sioux Falls 15 13 11/12 at UC Davis* 14 7 11/19 South Dakota* 38 37 286 224 2012 (5-6, 3-5 BSC) Coach: Chris Mussman 8/30 SD Mines^ 66 0 9/8 Portland State 45 37 9/15 at San Diego State 41 49 9/22 at Sacramento State* 35 13 9/29 Cal Poly 17 35 10/6 at Eastern Washington* 17 55	11/5 at Northern Colorado* 23 13 11/12 Northern Arizona* 38 31 12/3 Richmond^& 24 27 309 283 2017 (3-8, 2-6 BSC) Coach: Bubba Schweigert 8/31 at Utah^ 16 37 9/9 Missouri State 34 0 9/16 at South Dakota 7 45 9/23 Montana State* 21 49 9/30 at UC Davis^* 24 48 10/7 Northern Colorado*# 48 38 10/14 at Montana* 17 41 10/21 Sacramento State* 27 34 10/28 at Portland State* 48 21 11/04 at Southern Utah^* 21 47 11/11 Eastern Washington* 14 21 277 381	10/8 at Youngstown State* 35 30 10/22 South Dakota State* 35 49 10/29 Abilene Christian 34 31 11/5 at Indiana State* 42 7 11/12 South Dakota* 28 19 11/19 at North Dakota State* 21 42 11/26 at Weber State& 31 38
2006 (11-2, 6-1 NCC) NCC CHAMPIONS Coach: Dale Lennon 9/1 at Central Wash.* 28 14 9/9 at Northern Iowa 35 31 9/16 Winona State 49 2 9/23 Western Washington* 26 20 9/30 at Augustana (ot)* 24 21 10/7 Minnesota State* 24 3 10/14 at Nebraska-Omaha* 20 21 10/28 Minnesota Duluth* 38 14 11/4 at St. Cloud State (ot)*# 34 27 11/11 South Dakota* 33 26 11/18 Winona State& 42 0 11/25 at Nebraska-Omaha& 38 35 12/2 at Grand Valley St.& 20 30	9/10 at Idaho 14 44 9/17 at Fresno State 22 27 9/24 Black Hills State 53 19 10/1 at Southern Utah* 26 20 10/8 Montana Western 42 9 10/22 Cal Poly*# 19 23 10/29 at Northern Colorado 27 25 11/5 Sioux Falls 15 13 11/12 at UC Davis* 14 7 11/19 South Dakota* 38 37 286 224 2012 (5-6, 3-5 BSC) Coach: Chris Mussman 8/30 SD Mines^ 66 0 9/8 Portland State 45 37 9/15 at San Diego State 41 49 9/22 at Sacramento State* 35 13 9/29 Cal Poly 17 35 10/6 at Eastern Washington* 17 55 10/13 Northern Arizona*# 38 45	11/5 at Northern Colorado* 23 13 11/12 Northern Arizona* 38 31 12/3 Richmond^& 24 27 309 283 2017 (3-8, 2-6 BSC) Coach: Bubba Schweigert 8/31 at Utah^ 16 37 9/9 Missouri State 34 0 9/16 at South Dakota 7 45 9/23 Montana State* 21 49 9/30 at UC Davis^* 24 48 10/7 Northern Colorado*# 48 38 10/14 at Montana* 17 41 10/21 Sacramento State* 27 34 10/28 at Portland State* 48 21 11/04 at Southern Utah^* 21 47 11/11 Eastern Washington* 14 21 277 381	10/8 at Youngstown State* 35 30 10/22 South Dakota State* 35 49 10/29 Abilene Christian 34 31 11/5 at Indiana State* 42 7 11/12 South Dakota* 28 19 11/19 at North Dakota State* 21 42 11/26 at Weber State& 31 38
2006 (11-2, 6-1 NCC) NCC CHAMPIONS Coach: Dale Lennon 9/1 at Central Wash.* 28 14 9/9 at Northern Iowa 35 31 9/16 Winona State 49 2 9/23 Western Washington* 26 20 9/30 at Augustana (ot)* 24 21 10/7 Minnesota State* 24 3 10/14 at Nebraska-Omaha* 20 21 10/28 Minnesota Duluth* 38 14 11/4 at St. Cloud State (ot)*# 34 27 11/11 South Dakota* 33 26 11/18 Winona State& 42 0 11/25 at Nebraska-Omaha& 38 35 12/2 at Grand Valley St.& 20 30 411 244 2007 (10-2-0, 6-1 NCC)	9/10 at Idaho 14 44 9/17 at Fresno State 22 27 9/24 Black Hills State 53 19 10/1 at Southern Utah* 26 20 10/8 Montana Western 42 9 10/22 Cal Poly*# 19 23 10/29 at Northern Colorado 27 25 11/5 Sioux Falls 15 13 11/12 at UC Davis* 14 7 11/19 South Dakota* 38 37 286 224 2012 (5-6, 3-5 BSC) Coach: Chris Mussman 8/30 SD Mines^ 66 0 9/8 Portland State 45 37 9/15 at San Diego State 41 49 9/22 at Sacramento State* 35 13 9/29 Cal Poly 17 35 10/6 at Eastern Washington* 17 55 10/13 Northern Arizona*# 38 45 10/20 Montana* 40 34	11/5 at Northern Colorado* 23 13 11/12 Northern Arizona* 38 31 12/3 Richmond^& 24 27 309 283 2017 (3-8, 2-6 BSC) Coach: Bubba Schweigert 8/31 at Utah^ 16 37 9/9 Missouri State 34 0 9/16 at South Dakota 7 45 9/23 Montana State* 21 49 9/30 at UC Davis^* 24 48 10/7 Northern Colorado*# 48 38 10/14 at Montana* 17 41 10/21 Sacramento State* 27 34 10/28 at Portland State* 48 21 11/04 at Southern Utah^* 21 47 11/11 Eastern Washington* 14 21 277 381	10/8 at Youngstown State* 35 30 10/22 South Dakota State* 35 49 10/29 Abilene Christian 34 31 11/5 at Indiana State* 42 7 11/12 South Dakota* 28 19 11/19 at North Dakota State* 21 42 11/26 at Weber State& 31 38 364 370
2006 (11-2, 6-1 NCC) NCC CHAMPIONS Coach: Dale Lennon 9/1 at Central Wash.* 28 14 9/9 at Northern Iowa 35 31 9/16 Winona State 49 2 9/23 Western Washington* 26 20 9/30 at Augustana (ot)* 24 21 10/7 Minnesota State* 24 3 10/14 at Nebraska-Omaha* 20 21 10/28 Minnesota Duluth* 38 14 11/4 at St. Cloud State (ot)*# 34 27 11/11 South Dakota* 33 26 11/18 Winona State& 42 0 11/25 at Nebraska-Omaha& 38 35 12/2 at Grand Valley St.& 20 30	9/10 at Idaho 14 44 9/17 at Fresno State 22 27 9/24 Black Hills State 53 19 10/1 at Southern Utah* 26 20 10/8 Montana Western 42 9 10/22 Cal Poly*# 19 23 10/29 at Northern Colorado 27 25 11/5 Sioux Falls 15 13 11/12 at UC Davis* 14 7 11/19 South Dakota* 38 37 286 224 2012 (5-6, 3-5 BSC) Coach: Chris Mussman 8/30 SD Mines^ 66 0 9/8 Portland State 45 37 9/15 at San Diego State 41 49 9/22 at Sacramento State* 35 13 9/29 Cal Poly 17 35 10/6 at Eastern Washington* 17 55 10/13 Northern Arizona*# 38 45	11/5 at Northern Colorado* 23 13 11/12 Northern Arizona* 38 31 12/3 Richmond^& 24 27 309 283 2017 (3-8, 2-6 BSC) Coach: Bubba Schweigert 8/31 at Utah^ 16 37 9/9 Missouri State 34 0 9/16 at South Dakota 7 45 9/23 Montana State* 21 49 9/30 at UC Davis^* 24 48 10/7 Northern Colorado*# 48 38 10/14 at Montana* 17 41 10/21 Sacramento State* 27 34 10/28 at Portland State* 27 34 10/28 at Portland State* 48 21 11/04 at Southern Utah^* 21 47 11/11 Eastern Washington* 14 21 277 381 2018 (6-5, FCS Independent) Coach: Bubba Schweigert 8/30 Mississippi Valley State 35 7 9/8 at Washington 3 45	10/8 at Youngstown State* 35 30 10/22 South Dakota State* 35 49 10/29 Abilene Christian 34 31 11/5 at Indiana State* 42 7 11/12 South Dakota* 28 19 11/19 at North Dakota State* 21 42 11/26 at Weber State& 31 38 364 370
2006 (11-2, 6-1 NCC) NCC CHAMPIONS	9/10 at Idaho 14 44 9/17 at Fresno State 22 27 9/24 Black Hills State 53 19 10/1 at Southern Utah* 26 20 10/8 Montana Western 42 9 10/22 Cal Poly*# 19 23 10/29 at Northern Colorado 27 25 11/5 Sioux Falls 15 13 11/12 at UC Davis* 14 7 11/19 South Dakota* 38 37 286 224 2012 (5-6, 3-5 BSC) Coach: Chris Mussman 8/30 SD Mines^ 66 0 9/8 Portland State 45 37 9/15 at San Diego State 41 49 9/22 at Sacramento State* 35 13 10/20 at Eastern Washington* 17 55 10/13 Northern Arizona*# 38 45 10/20 Montana* 40 34 10/27 at Montana State* 10 55 11/3 Southern Utah* 33 29 11/17 at Northern Colorado* 27 28	11/5 at Northern Colorado* 23 13 11/12 Northern Arizona* 38 31 12/3 Richmond^& 24 27 309 283 2017 (3-8, 2-6 BSC) Coach: Bubba Schweigert 8/31 at Utah^ 16 37 9/9 Missouri State 34 0 9/16 at South Dakota 7 45 9/23 Montana State* 21 49 9/30 at UC Davis^* 24 48 10/7 Northern Colorado*# 48 38 10/14 at Montana* 17 41 10/21 Sacramento State* 27 34 10/28 at Portland State* 27 34 10/28 at Portland State* 48 21 11/04 at Southern Utah^* 21 47 11/11 Eastern Washington* 14 21 277 381 2018 (6-5, FCS Independent) Coach: Bubba Schweigert 8/30 Mississippi Valley State 35 7 9/8 at Washington 3 45 9/15 at Sam Houston State 24 23	10/8 at Youngstown State* 35 30 10/22 South Dakota State* 35 49 10/29 Abilene Christian 34 31 11/5 at Indiana State* 42 7 11/12 South Dakota* 28 19 11/19 at North Dakota State* 21 42 11/26 at Weber State& 31 38 364 370 * Conference game (UND was a member of the North Central Conference (NCC) from 1922-2007,
2006 (11-2, 6-1 NCC) NCC CHAMPIONS Coach: Dale Lennon 9/1 at Central Wash.* 28 14 9/9 at Northern Iowa 35 31 9/16 Winona State 49 2 9/23 Western Washington* 26 20 9/30 at Augustana (ot)* 24 21 10/7 Minnesota State* 24 3 10/14 at Nebraska-Omaha* 20 21 10/28 Minnesota Duluth* 38 14 11/4 at St. Cloud State (ot)*# 34 27 11/11 South Dakota* 33 26 11/18 Winona State& 42 0 11/25 at Nebraska-Omaha& 38 35 12/2 at Grand Valley St.& 20 30 2007 (10-2-0, 6-1 NCC) Coach: Dale Lennon 8/23 Humboldt State 59 0 9/8 at Southern Utah 37 10 9/15 Central Washington* 35 28	9/10 at Idaho 14 44 9/17 at Fresno State 22 27 9/24 Black Hills State 53 19 10/1 at Southern Utah* 26 20 10/8 Montana Western 42 9 10/22 Cal Poly*# 19 23 10/29 at Northern Colorado 27 25 11/5 Sioux Falls 15 13 11/12 at UC Davis* 14 7 11/19 South Dakota* 38 37 286 224 2012 (5-6, 3-5 BSC) Coach: Chris Mussman 8/30 SD Mines^ 66 0 9/8 Portland State 45 37 9/15 at San Diego State 41 49 9/22 at Sacramento State* 35 10/6 at Eastern Washington* 17 55 10/13 Northern Arizona*# 38 45 10/20 Montana* 40 34 10/27 at Montana State* 10 55 11/3 Southern Utah* 33 29	11/5 at Northern Colorado* 23 13 11/12 Northern Arizona* 38 31 12/3 Richmond^& 24 27 309 283 2017 (3-8, 2-6 BSC) Coach: Bubba Schweigert 8/31 at Utah^ 16 37 9/9 Missouri State 34 0 9/16 at South Dakota 7 45 9/23 Montana State* 21 49 9/30 at UC Davis^* 24 48 10/7 Northern Colorado*# 48 38 10/14 at Montana* 17 41 10/21 Sacramento State* 27 34 10/28 at Portland State* 27 34 11/04 at Southern Utah^* 21 47 11/11 Eastern Washington* 14 21 277 381 2018 (6-5, FCS Independent) Coach: Bubba Schweigert 8/30 Mississippi Valley State 35 7 9/8 at Washington 3 45 9/15 at Sam Houston State 24 23 9/22 Idaho State# 21 25	10/8 at Youngstown State* 35 30 10/22 South Dakota State* 35 49 10/29 Abilene Christian 34 31 11/5 at Indiana State* 42 7 11/12 South Dakota* 28 19 11/19 at North Dakota State* 21 42 11/26 at Weber State& 31 38 364 370
2006 (11-2, 6-1 NCC) NCC CHAMPIONS Coach: Dale Lennon 9/1 at Central Wash.* 28 14 9/9 at Northern Iowa 35 31 9/16 Winona State 49 2 9/23 Western Washington* 26 20 9/30 at Augustana (ot)* 24 21 10/7 Minnesota State* 24 3 10/14 at Nebraska-Omaha* 20 21 10/28 Minnesota Duluth* 38 14 11/4 at St. Cloud State (ot)*# 34 27 11/11 South Dakota* 33 26 11/18 Winona State& 42 0 11/25 at Nebraska-Omaha& 38 35 12/2 at Grand Valley St.& 20 30 411 244 2007 (10-2-0, 6-1 NCC) Coach: Dale Lennon 8/23 Humboldt State 59 0 9/8 at Southern Utah 37 10 9/15 Central Washington* 35 28 9/22 at Western Wash.* 63 42	9/10 at Idaho 14 44 9/17 at Fresno State 22 27 9/24 Black Hills State 53 19 10/1 at Southern Utah* 26 20 10/8 Montana Western 42 9 10/22 Cal Poly*# 19 23 10/29 at Northern Colorado 27 25 11/5 Sioux Falls 15 13 11/12 at UC Davis* 14 7 11/19 South Dakota* 38 37 286 224 2012 (5-6, 3-5 BSC) Coach: Chris Mussman 8/30 SD Mines^ 66 0 9/8 Portland State 45 37 9/15 at San Diego State 41 49 9/22 at Sacramento State* 35 13 9/29 Cal Poly 17 35 10/6 at Eastern Washington* 17 55 10/13 Northern Arizona*# 38 45 10/20 Montana* 40 34 10/27 at Montana State* 10 55 11/3 Southern Utah* 33 29 11/17 at Northern Colorado* 27 28 169 380	11/5 at Northern Colorado* 23 13 11/12 Northern Arizona* 38 31 12/3 Richmond^& 24 27 309 283 2017 (3-8, 2-6 BSC) Coach: Bubba Schweigert 8/31 at Utah^ 16 37 9/9 Missouri State 34 0 9/16 at South Dakota 7 45 9/23 Montana State* 21 49 9/30 at UC Davis^* 24 48 10/7 Northern Colorado*# 48 38 10/14 at Montana* 17 41 10/21 Sacramento State* 27 34 10/28 at Portland State* 27 34 10/28 at Portland State* 48 21 11/04 at Southern Utah^* 21 47 11/11 Eastern Washington* 14 21 277 381 2018 (6-5, FCS Independent) Coach: Bubba Schweigert 8/30 Mississippi Valley State 35 7 9/8 at Washington 3 45 9/15 at Sam Houston State 24 23	10/8 at Youngstown State* 35 30 10/22 South Dakota State* 35 49 10/29 Abilene Christian 34 31 11/5 at Indiana State* 42 7 11/12 South Dakota* 28 19 11/19 at North Dakota State* 21 42 11/26 at Weber State& 31 38 364 370 * Conference game (UND was a member of the North Central Conference (NCC) from 1922-2007, the Great West Conference from 2008-2011, the Big Sky Conference from 2012-2017 and Missouri Valley Football Conference from 2020-pres.)
2006 (11-2, 6-1 NCC) NCC CHAMPIONS Coach: Dale Lennon 9/1 at Central Wash.* 28 14 9/9 at Northern Iowa 35 31 9/16 Winona State 49 2 9/23 Western Washington* 26 20 9/30 at Augustana (ot)* 24 21 10/7 Minnesota State* 24 3 10/14 at Nebraska-Omaha* 20 21 10/28 Minnesota Duluth* 38 14 11/4 at St. Cloud State (ot)*# 34 27 11/11 South Dakota* 33 26 11/18 Winona State& 42 0 11/25 at Nebraska-Omaha& 38 35 12/2 at Grand Valley St.& 20 30 411 244 2007 (10-2-0, 6-1 NCC) Coach: Dale Lennon 8/23 Humboldt State 59 0 9/8 at Southern Utah 37 10 9/15 Central Washington* 35 28 9/22 at Western Wash.* 63 42 9/29 Augustana*# 37 0	9/10 at Idaho 14 44 9/17 at Fresno State 22 27 9/24 Black Hills State 53 19 10/1 at Southern Utah* 26 20 10/8 Montana Western 42 9 10/22 Cal Poly*# 19 23 10/29 at Northern Colorado 27 25 11/5 Sioux Falls 15 13 11/12 at UC Davis* 14 7 11/19 South Dakota* 38 37 286 224 2012 (5-6, 3-5 BSC) Coach: Chris Mussman 8/30 SD Mines^ 66 0 9/8 Portland State 45 37 9/15 at San Diego State 41 49 9/22 at Sacramento State* 35 13 9/29 Cal Poly 17 35 10/6 at Eastern Washington* 17 55 10/13 Northern Arizona*# 38 45 10/20 Montana* 40 34 10/27 at Montana State* 10 55 11/3 Southern Utah* 33 29 11/17 at Northern Colorado* 27 28 369 380 2013 (3-8, 2-6 BSC)	11/5 at Northern Colorado* 23 13 11/12 Northern Arizona* 38 31 12/3 Richmond^& 24 27 309 283 2017 (3-8, 2-6 BSC) Coach: Bubba Schweigert 8/31 at Utah^ 16 37 9/9 Missouri State 34 0 9/16 at South Dakota 7 45 9/23 Montana State* 21 49 9/30 at UC Davis/* 24 48 10/7 Northern Colorado*# 48 38 10/14 at Montana* 17 41 10/21 Sacramento State* 27 34 10/28 at Portland State* 48 21 11/04 at Southern Utah^* 21 47 11/11 Eastern Washington* 14 21 277 381 2018 (6-5, FCS Independent) Coach: Bubba Schweigert 8/30 Mississippi Valley State 35 7 9/8 at Washingto	10/8 at Youngstown State* 35 30 10/22 South Dakota State* 35 49 10/29 Abilene Christian 34 31 11/5 at Indiana State* 42 7 11/12 South Dakota* 28 19 11/19 at North Dakota State* 21 42 11/26 at Weber State& 31 38 364 370 * Conference game (UND was a member of the North Central Conference (NCC) from 1922-2007, the Great West Conference from 2008-2011, the Big Sky Conference from 2012-2017 and Missouri Valley Football Conference from 2020-pres.) ^ Night games
2006 (11-2, 6-1 NCC) NCC CHAMPIONS Coach: Dale Lennon 9/1 at Central Wash.* 28 14 9/9 at Northern Iowa 35 31 9/16 Winona State 49 2 9/23 Western Washington* 26 20 9/30 at Augustana (ot)* 24 21 10/7 Minnesota State* 24 3 10/14 at Nebraska-Omaha* 20 21 10/28 Minnesota Duluth* 38 14 11/4 at St. Cloud State (ot)*# 34 27 11/11 South Dakota* 33 26 11/18 Winona State& 42 0 11/25 at Nebraska-Omaha& 38 35 12/2 at Grand Valley St.& 20 30 411 244 2007 (10-2-0, 6-1 NCC) Coach: Dale Lennon 8/23 Humboldt State 59 0 9/8 at Southern Utah 37 10 9/15 Central Washington* 35 28 9/22 at Western Wash.* 63 42 9/29 Augustana*# 37 0	9/10 at Idaho 14 44 9/17 at Fresno State 22 27 9/24 Black Hills State 53 19 10/1 at Southern Utah* 26 20 10/8 Montana Western 42 9 10/22 Cal Poly*# 19 23 10/29 at Northern Colorado 27 25 11/5 Sioux Falls 15 13 11/12 at UC Davis* 14 7 11/19 South Dakota* 38 37 286 224 2012 (5-6, 3-5 BSC) Coach: Chris Mussman 8/30 SD Mines^ 66 0 9/8 Portland State 45 37 9/15 at San Diego State 41 49 9/22 at Sacramento State* 35 13 9/29 Cal Poly 17 35 10/6 at Eastern Washington* 17 55 10/13 Northern Arizona*# 38 45 10/20 Montana* 40 34 10/27 at Montana State* 10 55 11/3 Southern Utah* 33 29 11/17 at Northern Colorado* 27 28 169 380	11/5 at Northern Colorado* 23 13 11/12 Northern Arizona* 38 31 12/3 Richmond^& 24 27 309 283 2017 (3-8, 2-6 BSC) Coach: Bubba Schweigert 8/31 at Utah^ 16 37 9/9 Missouri State 34 0 9/16 at South Dakota 7 45 9/23 Montana State* 21 49 9/30 at UC Davis^* 24 48 10/7 Northern Colorado*# 48 38 10/14 at Montana* 17 41 10/28 at Portland State* 27 34 10/28 at Portland State* 21 47 11/04 at Southern Utah^* 21 47 11/11 Eastern Washington* 14 21 277 381 2018 (6-5, FCS Independent) Coach: Bubba Schweigert 8/30 Mississispipi Valley State 35 7 9/8 at Washin	10/8 at Youngstown State* 35 30 10/22 South Dakota State* 35 49 10/29 Abilene Christian 34 31 11/5 at Indiana State* 42 7 11/12 South Dakota* 28 19 11/19 at North Dakota State* 21 42 11/26 at Weber State& 31 38 364 370 * Conference game (UND was a member of the North Central Conference (NCC) from 1922-2007, the Great West Conference from 2008-2011, the Big Sky Conference from 2012-2017 and Missouri Valley Football Conference from 2020-pres.) Night games # Homecoming
2006 (11-2, 6-1 NCC) NCC CHAMPIONS Coach: Dale Lennon 9/1 at Central Wash.* 28 14 9/9 at Northern Iowa 35 31 9/16 Winona State 49 2 9/23 Western Washington* 26 20 9/30 at Augustana (ot)* 24 21 10/7 Minnesota State* 24 3 10/14 at Nebraska-Omaha* 20 21 10/28 Minnesota Duluth* 38 14 11/4 at St. Cloud State (ot)*# 34 27 11/11 South Dakota* 33 26 11/18 Winona State& 42 0 11/25 at Nebraska-Omaha& 38 35 12/2 at Grand Valley St.& 20 30 411 244 2007 (10-2-0, 6-1 NCC) Coach: Dale Lennon 8/23 Humboldt State 59 0 9/8 at Southern Utah 37 10 9/15 Central Washington* 35 28 9/22 at Western Wash.* 63 42 9/29 Augustana*# 37 0 10/6 at Minnesota State* 38 34 10/13 Nebraska-Omaha* 17 28 10/27 at Minnesota Duluth* 31 14	9/10 at Idaho 14 44 9/17 at Fresno State 22 27 9/24 Black Hills State 53 19 10/1 at Southern Utah* 26 20 10/8 Montana Western 42 9 10/22 Cal Poly*# 19 23 10/29 at Northern Colorado 27 25 11/5 Sioux Falls 15 13 11/12 at UC Davis* 14 7 11/19 South Dakota* 38 37 286 224 2012 (5-6, 3-5 BSC) Coach: Chris Mussman 8/30 SD Mines^ 66 0 9/8 Portland State 45 37 9/15 at San Diego State 41 49 9/22 at Sacramento State* 35 13 9/29 Cal Poly 17 35 10/6 at Eastern Washington* 17 55 10/13 Northern Arizona*# 38 45 10/20 Montana* 40 34 10/27 at Montana State* 10 55 11/3 Southern Utah* 33 29 11/17 at Northern Colorado* 27 28 2013 (3-8, 2-6 BSC) Coach: Chris Mussman 8/29 Valparaiso^ 69 10 9/7 South Dakota State 28 35	11/5 at Northern Colorado* 23 13 11/12 Northern Arizona* 38 31 12/3 Richmond^& 24 27 309 283 2017 (3-8, 2-6 BSC) Coach: Bubba Schweigert 8/31 at Utah^ 16 37 9/9 Missouri State 34 0 9/16 at South Dakota 7 45 9/23 Montana State* 21 49 9/30 at UC Davis^* 24 48 10/7 Northern Colorado*# 48 38 10/14 at Montana* 17 41 10/21 Sacramento State* 27 34 10/22 at Portland State* 48 21 11/04 at Southern Utah^* 21 47 11/11 Eastern Washington* 14 21 277 381 2018 (6-5, FCS Independent) Coach: Bubba Schweigert 8/30 Mississispipi Valley State 35 7 8/30 Mississ	10/8 at Youngstown State* 35 30 10/22 South Dakota State* 35 49 10/29 Abilene Christian 34 31 11/5 at Indiana State* 42 7 11/12 South Dakota* 28 19 11/19 at North Dakota State* 21 42 11/26 at Weber State& 31 38 364 370 * Conference game (UND was a member of the North Central Conference (NCC) from 1922-2007, the Great West Conference from 2008-2011, the Big Sky Conference from 2012-2017 and Missouri Valley Football Conference from 2020-pres.) ^ Night games
2006 (11-2, 6-1 NCC) NCC CHAMPIONS Coach: Dale Lennon 9/1 at Central Wash.* 28 14 9/9 at Northern Iowa 35 31 9/16 Winona State 49 2 9/23 Western Washington* 26 20 9/30 at Augustana (ot)* 24 21 10/7 Minnesota State* 24 3 10/14 at Nebraska-Omaha* 20 21 10/28 Minnesota Duluth* 38 14 11/4 at St. Cloud State (ot)*# 34 27 11/11 South Dakota* 33 26 11/18 Winona State& 42 0 11/25 at Nebraska-Omaha& 38 35 12/2 at Grand Valley St.& 20 30 411 244 2007 (10-2-0, 6-1 NCC) Coach: Dale Lennon 8/23 Humboldt State 59 0 9/8 at Southern Utah 37 10 9/15 Central Washington* 35 28 9/22 at Western Wash.* 63 42 9/29 Augustana*# 37 0 10/6 at Minnesota State* 38 34 10/13 Nebraska-Omaha* 17 28 10/27 at Minnesota Duluth* 31 14 11/3 St. Cloud State* 59 14	9/10 at Idaho 14 44 9/17 at Fresno State 22 27 9/24 Black Hills State 53 19 10/1 at Southern Utah* 26 20 10/8 Montana Western 42 9 10/22 Cal Poly*# 19 23 10/29 at Northern Colorado 27 25 11/5 Sioux Falls 15 13 11/12 at UC Davis* 14 7 11/19 South Dakota* 38 37 286 224 2012 (5-6, 3-5 BSC) Coach: Chris Mussman 8/30 SD Mines^ 66 0 9/8 Portland State 45 37 9/15 at San Diego State 41 49 9/22 at Sacramento State* 35 13 9/29 Cal Poly 17 35 10/6 at Eastern Washington* 17 55 10/13 Northern Arizona*# 38 45 10/20 Montana* 40 34 10/27 at Montana State* 10 55 11/3 Southern Utah* 33 29 11/17 at Northern Colorado* 27 28 369 380 2013 (3-8, 2-6 BSC) Coach: Chris Mussman 8/29 Valparaiso^ 69 10 9/7 South Dakota State 28 35 9/14 Montana 17 55	11/5 at Northern Colorado* 23 13 11/12 Northern Arizona* 38 31 12/3 Richmond^& 24 27 309 283 2017 (3-8, 2-6 BSC) Coach: Bubba Schweigert 8/31 at Utah^ 16 37 9/9 Missouri State 34 0 9/16 at South Dakota 7 45 9/23 Montana State* 21 49 9/30 at UC Davis^* 24 48 10/7 Northern Colorado*# 48 38 10/14 at Montana* 17 41 10/21 Sacramento State* 27 34 10/22 at Portland State* 48 21 11/04 at Southern Utah^* 21 47 11/11 Eastern Washington* 14 21 277 381 2018 (6-5, FCS Independent) Coach: Bubba Schweigert 8/30 Mississippi Valley State 35 7 8/30 Mississippi Valley State	10/8 at Youngstown State* 35 30 10/22 South Dakota State* 35 49 10/29 Abilene Christian 34 31 11/5 at Indiana State* 42 7 11/12 South Dakota* 28 19 11/19 at North Dakota State* 21 42 11/26 at Weber State& 31 38 364 370 * Conference game (UND was a member of the North Central Conference (NCC) from 1922-2007, the Great West Conference from 2008-2011, the Big Sky Conference from 2012-2017 and Missouri Valley Football Conference from 2020-pres.) Night games # Homecoming
2006 (11-2, 6-1 NCC) NCC CHAMPIONS Coach: Dale Lennon 9/1 at Central Wash.* 28 14 9/9 at Northern Iowa 35 31 9/16 Winona State 49 2 9/23 Western Washington* 26 20 9/30 at Augustana (ot)* 24 21 10/7 Minnesota State* 24 3 10/14 at Nebraska-Omaha* 20 21 10/28 Minnesota Duluth* 38 14 11/4 at St. Cloud State (ot)*# 34 27 11/11 South Dakota* 33 26 11/18 Winona State& 42 0 11/25 at Nebraska-Omaha& 38 35 12/2 at Grand Valley St.& 20 30 411 244 2007 (10-2-0, 6-1 NCC) Coach: Dale Lennon 8/23 Humboldt State 59 0 9/8 at Southern Utah 37 10 9/15 Central Washington* 35 28 9/22 at Western Wash.* 63 42 9/29 Augustana*# 37 0 10/6 at Minnesota State* 38 34 10/13 Nebraska-Omaha* 17 28 10/27 at Minnesota Duluth* 31 14	9/10 at Idaho 14 44 9/17 at Fresno State 22 27 9/24 Black Hills State 53 19 10/1 at Southern Utah* 26 20 10/8 Montana Western 42 9 10/22 Cal Poly*# 19 23 10/29 at Northern Colorado 27 25 11/5 Sioux Falls 15 13 11/12 at UC Davis* 14 7 11/19 South Dakota* 38 37 286 224 2012 (5-6, 3-5 BSC) Coach: Chris Mussman 8/30 SD Mines^ 66 0 9/8 Portland State 45 37 9/15 at San Diego State 41 49 9/22 at Sacramento State* 35 13 9/29 Cal Poly 17 35 10/6 at Eastern Washington* 17 55 10/13 Northern Arizona*# 38 45 10/20 Montana* 40 34 10/27 at Montana State* 10 55 11/3 Southern Utah* 33 29 11/17 at Northern Colorado* 27 28 2013 (3-8, 2-6 BSC) Coach: Chris Mussman 8/29 Valparaiso^ 69 10 9/7 South Dakota State 28 35	11/5 at Northern Colorado* 23 13 11/12 Northern Arizona* 38 31 12/3 Richmond^& 24 27 309 283 2017 (3-8, 2-6 BSC) Coach: Bubba Schweigert 8/31 at Utah^ 16 37 9/9 Missouri State 34 0 9/16 at South Dakota 7 45 9/23 Montana State* 21 49 9/30 at UC Davis^* 24 48 10/7 Northern Colorado*# 48 38 10/14 at Montana* 17 41 10/21 Sacramento State* 27 34 10/22 at Portland State* 48 21 11/04 at Southern Utah^* 21 47 11/11 Eastern Washington* 14 21 277 381 2018 (6-5, FCS Independent) Coach: Bubba Schweigert 8/30 Mississispipi Valley State 35 7 8/30 Mississ	10/8 at Youngstown State* 35 30 10/22 South Dakota State* 35 49 10/29 Abilene Christian 34 31 11/5 at Indiana State* 42 7 11/12 South Dakota* 28 19 11/19 at North Dakota State* 21 42 11/26 at Weber State& 31 38 364 370 * Conference game (UND was a member of the North Central Conference (NCC) from 1922-2007, the Great West Conference from 2008-2011, the Big Sky Conference from 2012-2017 and Missouri Valley Football Conference from 2020-pres.) Night games # Homecoming

2023 NORTH DAKOTA FOOTBALL

