

BASKETBALL

2021-22 SCHEDULE

Date	Opponent (TV)	Time
N. 9	THE CITADEL (ACCN Extra)	L, 78-63
N. 12	at West Virginia (ESPNU)	L, 74-59
N. 16	UNC WILMINGTON (ACCN Extra)	W, 59-51
N. 19	TOWSON (ACCN)	W, 63-59
N. 24	VANDERBILT (ACCN)	L, 68-52
N. 27	UMBC (ACCN Extra)	L, 87-77
Big Ten /	ACC Challenge	
N. 30	MINNESOTA (ESPNU)	L, 54-53
D. 3	at Virginia * (ACCN)	L, 57-56
Gotham	Classic	
D. 9	COLGATE (ACCN)	W, 71-68
D. 12	MONMOUTH (ACCN)	L, 56-52
D. 18	+ at St. John's (FS1)	W, 59-57
D. 21	JACKSONVILLE (ACCN)	W, 64-55
D. 28	NOTRE DAME * (ACCN)	L, 68-67
J. 5	at Louisville * (ESPNU)	L, 75-72
J. 8	BOSTON COLLEGE * (ACCN)	W, 69-67
J. 11	at Syracuse * (ESPNU)	L, 77-61
J. 15	LOUISVILLE * (ACCN)	W, 65-53
J. 19	VIRGINIA * (ACCN)	L, 66-61
J. 22	at Clemson * (ACCN)	L, 75-48
J. 25	SYRACUSE * (ACCN)	W, 64-53
J. 30 F. 2	at Boston College * (ACCNX)	L, 69-56 L. 91-75
г. 2 F. 5	at Wake Forest * (ESPN2)	L, 76-71
F. 7	virginia TECH * (ACCN) at Virginia Tech * (ACCN)	L, 74-47
F. 9	at Florida State * (ACCN)	9 pm
F. 12	NC STATE * (ACCN)	3 PM
F. 16	at North Carolina * (ACCN)	8 pm
F. 19	GEORGIA TECH * (ACCN)	7 PM
F. 22	MIAMI * (ACCN)	8 PM
M. 1	DUKE * (ACCN)	8 PM
M. 5	at Notre Dame * (ACCN/ESPNU/ESPN2)	TBD

ACC Tournament

M. 8-12 < ACC Tournament

[-/-] Pitt / Opponent AP Rank

- * ACC Contest
- Overtime
- + Madison Square Garden (New York, N.Y.)
- < Barclays Center (Brooklyn, N.Y.)

All Game Times are Eastern Time Zone

HOME GAMES IN BOLD CAPS

MEDIA RELATIONS

Matt Plizga, Assistant AD (MBB)

mplizga@athletics.pitt.edu (email) (412) 648-8240 (office) (919) 812-0882 (cell)

Nick Macdonald, Assistant Director (MSOC, 2MBB, SB) nmacdonald@athletics.pitt.edu (email)

(412) 523-4199 (cell) Website PittsburghPanthers.com Stats bit.ly/3nyppzR @Pitt_MBB / @pitt_mbb Twitter / Instagram Hashtags #ZooEra, #H2P

Pitt (8-16, 3-10 ACC) at Florida State (13-9, 6-6 ACC)

Wednesday, Feb. 9, 2022 • 9:00 PM Tallahassee, Fla. • Donald L. Tucker Civic Center ACC Network • 93.7 The Fan

THE MATCHUP

Pitt **Panthers**



Florida State Seminoles

AP / Coaches Polls



nr / nr

2021-22 Record (ACC) 8-16 (3-10) AP / Coaches Polls nr / nr L, 74-47 at Virginia Tech (2/7) Last Game

Head Coach Jeff Capel (Duke, '97) Pitt Record 48-64 (Fourth Season) 210-174 (13th Season) Career Record

2021-22 Record (ACC)

Last Game L, 68-60 vs. Wake Forest (2/5) Leonard Hamilton (Tennessee Martin '71) Head Coach

Florida State Record 413-237 (20th Season) Career Record 613-447 (34th Season)

BROADCAST INFORMATION

ACC Network

Mike Monaco (pxp) Malcolm Huckaby (analyst) WatchESPN https://es.pn/34rJ6Wj Pitt Radio Network (93.7 The Fan) Bill Hillgrove (pxp) Curtis Aiken (analyst) Sirius / XM (SXM App) na / 382 (972)

SERIES HISTORY

All-Time Series	Pitt leads 14-6
Under Jeff Capel	Series tied 2-2
In Tallahassee	Series tied 3-3
At Donald L. Tucker Center	Series tied 3-3
Last Meeting	Florida State 79, Pitt 72 (2/20/21)
Current Streak	Pitt L, 2
As Members of the ACC	Series tied 5-5
Last 10 Meetings	Series tied 5-5

THE OPENING TIP

- · Pitt wraps up a stretch of four road games in a five-game span Wednesday, Feb. 9 at Florida State. Tipoff is set for 9 p.m. with Mike Monaco and Malcolm Huckaby calling the game on the ACC Network.
- The Panthers have dropped 12 consecutive ACC road contests dating back to a 63-60 win at Syracuse Jan. 6, 2021. Pitt is 1-8 in road games this season with a non-conference win over St. John's at Madison Square Garden.
- · Pitt leads the ACC and ranks 10th nationally in free throw attempts (511). The Panthers have shot more free throws than their opponent in 18 of 24 games played this season. Pitt also leads the ACC (20th NCAA) in made free throws (355).
- Pitt is averaging just 14.3 free throw attempts per game during its current four-game losing skid.
- Femi Odukale has scored 15 or more points in each of the past four games. He is averaging 20.0 points per game, while going 27-of-44 (.614) from the field, including 10-of-15 (.667) from three-point
- Jamarius Burton had a string of 16 consecutive double-figure scoring games snapped Monday. He has scored 10 or more points in 12 league games and is averaging a team-high 14.2 points per game in ACC play.
- Mouhamadou Gueye is 10-of-20 (.500) from three-point range, while averaging 12.3 points and 2.3 blocks per game over the past three games.

2021-22 PITT PANTHERS AVERAGES

No.	Name (Ht., Wt., Yr.)	Pos.	PPG	RPG	APG	Notables
1	Chris Payton (6-7, 220, Jr.)	F	0.8	0.8	0.1	4-of-6 from the field
2	• Femi Odukale (6-5, 205, So.)	G	12.7	3.3	3.2	has led the team in scoring in 4 consecutive games
3	• Noah Collier (6-8, 220, So.)	F	1.5	1.8	0.1	5 rebs at Virginia Tech (2/7)
4	Dan Oladapo (6-7, 220, Sr.)	F	3.3	1.9	0.3	20-of-25 (.800) from the field
5	Nate Santos (6-7, 215, Fr.)	G	3.2	2.2	0.5	2 double-figure scoring games
11	• Jamarius Burton (6-4, 200, Sr.)	G	12.8	3.7	2.5	17 double-figure scoring games
12	Ithiel Horton (6-5, 200, R-Jr.)	G	6.4	2.4	1.0	7-of-18 (.389) from 3pt range
13	Aidan Fisch (6-5, 185, Sr.)	F	0.0	0.0	0.0	has appeared in 4 career games
14	Curtis Aiken, Jr. (6-1, 200, R-Jr.)	G	-	-	-	has played in 7 career games
15	• Mouhamadou Gueye (6-10, 200, Gr.)	F	9.1	5.9	1.2	team-high 32 3pt field goals & 47 blocked shots
21	Noah Jackson (6-0, 185, Fr.)	G	-	-	-	walk-on joined the program in late Oct.
22	Nike Sibande (6-4, 185, Sr.)	G	-	-	-	suffered season-ending injury Nov. 1
23	John Hugley (6-9, 280, So.)	F	14.2	8.1	1.2	team-high 7 double-doubles
24	William Jeffress (6-7, 205, So.)	G/F	4.0	3.6	0.7	9 games with 5+ rebounds
31	• Onyebuchi Ezeakudo (6-1, 200, Sr.)	G	2.6	1.8	1.4	.425 (17-of-40) 3pt field goal percentage
35	Max Amadasun (6-10, 250, So.)	С	0.4	0.2	0.0	1-of-1 from the field
42	Chayce Smith (6-3, 185, Jr.)	G	-	-	-	has played in four career games


^{· -} projected starter

BY THE NUMBERS

- Jamarius Burton leads the Panthers with 17 double-figure scoring games. He has topped the 20-point mark five times and scored 15 or more points eight times this season.
- John Hugley has scored in double figures 16 times, including a team-high six games with 20 or more points. He leads Pitt in scoring (14.2 ppg.), rebounds (8.1 rpg.), offensive rebounds (62), field goals (107), free throws made (122), free throw attempts (168) and double-doubles (7).
- Mouhamadou Gueye leads the Panthers in three-point field goals (32) and blocked shots (47). He is the only player in the ACC to lead his team in both categories and is attempting to become the first Pitt player to lead the team in both categories in a season.
- John Hugley ranks 14th in the NCAA in free throw rate (69.1 pct.) and is 20th in fouls drawn per 40 minutes (6.8).
- John Hugley (168) and Femi Odukale (130) have combined for 298 of the team's 511 free throw attempts (58.3 pct.). The tandem has combined to shoot 15 or more free throws in a game 10 times.
- Mouhamadou Gueye is averaging 10.7 points, 6.4 rebounds and 2.4 blocks in 19 games when playing 25 minutes or more. He has scored in double figures 12 times and blocked two or more shots in 13 of those games.
- Femi Odukale is averaging 16.0 points per game when he makes at least one three-point field goal. He has scored in double figures in 13 of the 14 games this season when he has made a three.
- John Hugley leads the league in free throw attempts (7.0 ftapg.) and free throws made (5.1 ftmpg.), while shooting 72.6 percent (122-of-168) from the charity stripe. He has been limited to just 11 free throw attempts in the past four games, including no attempts in Pitt's two games against Virginia Tech.

- Femi Odukale has recorded at least one assist in 30 consecutive games dating back to last season. He has recorded three or more assists in a game 18 times this season.
- Mouhamadou Gueye is averaging 2.87 blocks per game over the past seven contests. He has blocked two or more shots in nine of Pitt's 13 league games.
- Jamarius Burton is averaging 14.4 points, 4.3 rebounds and 1.3 steals per game, while going 62-of-132 (.470) from the field, including 12-of-31 (.387) from three-point range over the past 12 contests.
- Pitt is averaging 23.0 points in the paint and 14.8 points from the foul line per game. Interior scoring and foul shots have accounted for 61.4 percent (911-of-1484) of the team's points. The Panthers have scored just 83 of their 193 points (43.0 percent) in the paint and from the free throw line over the past three games.
- The Panthers rank third in the NCAA in free throw rate (42.4 percent) and fourth in points distribution from the foul line (23.9 percent). Pitt is tied for 23rd the NCAA in free throw attempts per game (21.3 ftapg.) and have outscored the opposition by 85 points from the free throw line.
- Pitt has held the opposition to 28.6 percent (55-of-192) shooting from three-point range in its eight wins. By contrast, the opposition has shot 39.3 percent (151-of-384) from beyond the arc in wins over the Panthers.
- Pitt is averaging 43.4 points per game, while shooting 62.7 percent (47-of-75) from the field in the second half of the past three games. Femi Odukale is averaging 16.0 points per game on 17-of-23 (.739) shooting from the field in that span.
- The Panthers past three opponents have shot 55.0 percent (83-of-151) from the field, including 51.2 percent (42-of-82) from three-point range.

PANTHER SPOTLIGHTS



• Mouhamadou Gueye is 23 blocked shots shy of 200 career blocks. He has blocked at least one shot in eight consecutive games and has 22 blocks (2.8 bpg.) in that span.



• Femi Odukale has led the Panthers in scoring in each of the past four games and is averaging 20.0 points per game on 27-of-44 (.614) shooting from the field.

2021-22 STATS COMPARISON

	Pitt	FSU
Points	61.8	72.1
Opp. Points	67.0	69.8
Rebounds	34.3	35.0
Opp. Rebounds	31.3	33.5
Off. Rebounds	10.0	11.4
Opp. Off. Rebounds	9.1	9.6
Field Goal Pct.	.415	.445
Opp. Field Goal Pct.	.431	.442
Three-Point Pct.	.323	.336
Opp. Three-Point Pct.	.358	.375
Three-Point FGs	5.4	6.7
Opp. Three-Point FGs	8.6	9.0
Free Throw Pct.	.695	.701
Opp. Free Throw Pct.	.691	.708
Free Throws Made	14.8	12.9
Opp. Free Throws Made	11.3	12.1
Personal Fouls	15.5	16.5
Opp. Personal Fouls	17.6	16.3
Assists	10.9	14.5
Opp. Assists	14.3	13.5
Turnovers	13.5	13.0
Opp. Turnovers	10.5	15.9
Blocked Shots	3.7	4.3
Opp. Blocked Shots	3.0	2.6
Steals	5.5	9.5
Opp. Steals	6.5	5.9
Upp. Steals	6.5	5.9

LAST TIME OUT

- Pitt fell to Virginia Tech for the second time in three days Monday at Cassell Coliseum in Blacksburg, Va. The Hokies used a 17-0 first half run to take control of the game en route to a 74-47 win.
- Femi Odukale scored a team-high 16 points to go along with four assists and two steals. He was 5-of-8 from the field, including 2-of-3 from three-point range, and 4-of-4 from the foul line.
- Mouhamadou Gueye made a career-high five three-point field goals to finish with 15 points. He added four blocks in the game for his eighth game this season with three or more blocks.
- William Jeffress came off the bench to knock down a pair of three-point field goals and finish with eight points.
- Pitt went 10-of-20 (.500) from three-point range, but were just 5-of-20 (.250) on its two-point attempts.
- The Panthers were outrebounded 36-19 in the contest, including a 10-1 margin in offensive rebounds. Pitt entered the game second in the ACC in rebound margin.
- Pitt shot 50 percent from the field in the second half of play, marking the third consecutive game the Panthers have shot 50 percent of better from the field after halftime.

HONORS & AWARDS

John Hugley

Pitt Student-Athlete of the Week (Jan. 10)

Jamarius Burton

Pitt Student-Athlete of the Week (Dec. 20)

Femi Odukale

ACC Co-Player of the Week (Dec. 27)

HOME COURT ADVANTAGE

- Pitt has compiled a 276-80 (.775) record, including a 163-16 (.911) ledger in non-conference play, at the Petersen Events Center.
- Pitt is 25-26 (.490) versus teams ranked in the top 25 of the AP Poll at the Petersen Events Center, with a 14-8 (.636) mark against top-10 teams and a 9-3 (.750) ledger versus teams ranked in the top-5.

NCAA • Homecourt Wins since 2002-03 Season

Rk	Team	Wins
1.	Kansas	306
2.	Memphis	297
3.	Duke	293
4.	Kentucky	290
	Syracuse	290
6.	Creighton	279
	Wisconsin	279
8.	Pitt	276
9.	Michigan State	273
10.	Gonzaga	271

through Feb. 7

GETTING TO THE LINE

- Pitt has shot 20 or more free throws in a game 14 times and leads the ACC (T-24th in NCAA) with 21.3 free throw attempts per game.
- The Panthers also lead the ACC with 14.8 made free throws per game and have made 15 or more shots from the charity stripe 14 times.
- John Hugley and Femi Odukale both rank among the league leaders in free throws made and free throw attempts. The duo has combined for 10 or more made free throws in a game nine times
- Hugley and Odukale rank first and third, respectively, in the ACC in free throw attempts per game. The tandem combines for 12.7 free throw attempts per contest.

ACC • Free Throw Attempts Per Game

KK	ream	FIA
_1.	Pitt	21.3
2.	Wake Forest	19.5
3.	Syracuse	19.0
4.	North Carolina	18.9
5.	Florida State	18.4
	• Free Throws Made Per Game	
Rk	Team	FTM

14.8

14 4

14.3

13.8

1. Pitt 2. Wake Forest

North Carolina

Syracuse

_5	Miami	13.4
ACC	• Free Throw Attempts Per Game	
Rk	Team	FTA
1.	John Hugley, Pitt	7.0
2.	Dereon Seabron, NC State	5.9
3.	Femi Odukale, Pitt	5.7
4.	Alondes Williams, Wake Forest	5.4
5.	Armando Bacot, North Carolina	5.1

ACC • Free Throws Made Per Game

Rk	Player, Team	FTM
1.	John Hugley, Pitt	5.1
2.	Kameron McGusty, Miami	4.2
	Dereon Seabron, NC State	4.2
4.	Alondes Williams, Wake Forest	3.9
5.	Femi Odukale, Pitt	3.7

BIG LIFT INSIDE FROM BIG JOHN

- John Hugley ranks among the league leaders in scoring (17th 14.2 ppg.), rebounds (5th 8.1 rpg.), offensive rebounds (5th 2.58 orpg.), defensive rebounds (8th 5.54 drpg.) and double-double (3rd 7).
- Hugley has scored in double figures nine times in league play and is averaging 13.8 points and 7.8 rebounds per game against ACC opponents.
- Hugley ranks second in the NCAA in free throw attempts (168) and fifth in made free throws (122). He has shot eight or more free throws in a game 12 times, including seven times in ACC play
- Hugley scored in double figures in five consecutive games from Nov. 27 thru Dec. 12, averaging 18.8 points per game in that span. He also posted three of his team-leading four 20+point games during this stretch.
- Hugley has grabbed three or more offensive rebounds in a game 11 times, including a seasonhigh eight offensive boards in a home win over Syracuse.
- Hugley became the third Pitt player since the 1986-87 season to post 25 or more points and 10 or more rebounds in the season opener. He recorded his first career double-double with 27 points and 10 rebounds against The Citadel. Hugley set then career highs for points (27), rebounds (10), offensive rebounds (5), field goals (10), field goal attempts (20), free throws (7), free throw attempts (13) and minutes played (35) in the contest.
- Hugley posted 17 points, six rebounds and two assists at West Virginia. He was 7-of-10 from the field and scored all 17 points in the second half of play.
- Hugley posted his second career doubledouble with 13 points and 11 rebounds in a win over UNC Wilmington. He was 5-of-5 from the foul line and added a career-best three assists against the Seahawks.
- Hugley went 8-of-10 from the field en route to a 21-point, seven-rebound effort versus UMBC.
- Hugley scored 25 points and added 14 rebounds (5 offensive boards) in the Big Ten/ACC Challenge against Minnesota. He scored 16 consecutive points for the Panthers over a 10-minute span and finished the game 9-of-16 from the field.
- Hugley went 7-of-8 from the foul line and finished with a team-high 12 points at Virginia.
- Hugley recorded his fourth 20+ point game in a win over Colgate. He finished with 22 points on 8-of-13 shooting from the field and 6-of-8 from the foul line. Hugley also had career-bests in steals (2) and blocked shots (2).
- Hugley scored 14 points and grabbed 13 rebounds for his fourth double-double of the season against Monmouth.
- Hugley posted 18 points, six rebounds, three assists and a career-high three steals against Notre Dame. He also made a career-best eight free throws, going 8-of-9 from the charity stripe.
- Hugley finished with 11 points and seven rebounds despite being limited to 19 minutes of play against Louisville.
- Hugley became the fourth player since the 2008-09 season to post a 30/10 game, finishing with 32 points and 13 rebounds in a home win over Boston College. He became the 14th Pitt player (29 times) to record a 30/10 game.

PITT SEASON & CAREER TOTALS

FITT SEASON &	CARLLI	IOIALS
Daubla Figura Cooring Com	2021-22	Career
Double-Figure Scoring Gam Nike Sibande	es -	79 (36-43)
Jamarius Burton	17 (7-10)	44 (27-17)
Dan Oladapo	1 (1-0)	36 (21-15)
Ithiel Horton	2 (0-2)	34 (18-16)
Mouhamadou Gueye Femi Odukale	12 (5-7) 16 (4-12)	30 (10-20) 20 (5-15)
John Hugley	16 (4-12)	16 (6-10)
Nate Santos	2 (1-1)	2 (1-1)
Onyebuchi Ezeakudo	1 (1-0)	1 (1-0)
30+ Point Games John Hugley	1 (1-0)	1 (1-0)
Nike Sibande	1 (1-0)	1 (1-0)
Ithiel Horton	-	1 (1-0)
20+ Point Games Nike Sibande		20 (12 17)
Ithiel Horton		28 (12-16) 8 (5-3)
John Hugley	6 (2-4)	6 (2-4)
Dan Oladapo	-	5 (2-3)
Jamarius Burton	5 (3-2)	5 (3-2)
Femi Odukale	4 (1-3)	5 (1-4)
20+ Rebound Games		
Dan Oladapo	-	1 (0-1)
10 · D · l · · · · · · · · · ·		
10+ Rebound Games Dan Oladapo	_	15 (0-4)
Mouhamadou Gueye	4 (2-2)	15 (9-6) 13 (4-9)
Nike Sibande	-	9 (4-5)
John Hugley	7 (3-4)	7 (3-4)
10 . Assist Campa		
10+ Assist Games Jamarius Burton	_	2 (2-0)
Juliurus Durton		L (L 0)
Double-Doubles		
Dan Oladapo	-	13 (8-5)
Nike Sibande Mouhamadou Gueye	3 (2-1)	9 (4-5) 7 (2-5)
John Hugley	7 (3-4)	7 (3-4)
com magicy	1 (0 1)	1 (0 1)
3+ Three-Point FG Games		07.44.04
Nike Sibande	2 (0-2)	37 (16-21) 25 (13-12)
Ithiel Horton Jamarius Burton	1 (1-0)	4 (3-1)
Mouhamadou Gueye	4 (0-4)	5 (0-5)
Femi Odukale	2 (1-1)	2 (1-1)
Nate Santos	1 (1-0)	1 (1-0)
Onyebuchi Ezeakudo William Jeffress	1 (1-0) 1 (0-1)	1 (1-0)
William Jemess	1 (0 1)	1 (0 1)
3+ Block Games		
Mouhamadou Gueye	8 (4-4)	32 (16-16)
Scoring Leaders		
Nike Sibande	-	52 (20-32)
Ithiel Horton	-	15 (8-7)
Femi Odukale	7 (2-5)	10 (2-8)
John Hugley	10 (2-8)	10 (2-8) 9 (5-4)
Jamarius Burton Dan Oladapo	6 (3-3)	8 (3-5)
Mouhamadou Gueye	1 (0-1)	3 (0-3)
Nate Santos	2 (1-1)	2 (1-1)
Pohounding Loadors		
Rebounding Leaders Nike Sibande	-	23 (12-11)
Mouhamadou Gueye	6 (2-4)	23 (8-15)
Dan Oladapo	-	23 (8-15) 21 (8-13)
John Hugley	13 (5-8)	15 (5-10)
<u>Jamarius Burton</u> William Jeffress	2 (1-1) 3 (0-3)	7 (4-3) 3 (0-3)
Nate Santos	2 (1-1)	2 (1-1)
Noah Collier	1 (0-1)	1 (0-1)
Andala Lendon		
Assists Leaders	8 (3-E)	27 (22-14)
Jamarius Burton Femi Odukale	8 (3-5) 17 (6-11)	37 (23-14) 24 (7-17)
Nike Sibande	- (0 11)	11 (2-9)
Mouhamadou Gueye	3 (1-2)	11 (4-7)
John Hugley	5 (1-4)	5 (1-4)
Ithiel Horton Dan Oladapo	-	4 (0-4) 1 (1-0)
William Jeffress	1 (1-0)	1 (1-0)
Record in such games in ()		

STREAKS

Overall	Lost 4
Unranked teams anywhere	Lost 4
Ranked teams anywhere	Lost 2
Home	Lost 1
Home ACC	Lost 1
Home non-conference	Won 1
Home unranked non-conference	Won 1
Home ranked teams	Lost 1
Home unranked teams	Lost 1
Road	Lost 6
Road ACC	Lost 12
Road ranked teams	Lost 22
Road unranked teams	Lost 6
Neutral	Lost 2
Neutral ranked teams	Lost 5
Neutral unranked teams	Lost 2

Consecutive Made Free Throws (active streak)

Femi Odukale	8
Mouhamadou Gueye	2
John Hugley	2
Jamarius Burton	2
Ithiel Horton	2
William Jeffress	2
Onyebuchi Ezeakudo	1
Curtis Aiken, Jr.	1

Consecutive Games (Played) with a Three-Point Field Goal

+ Nike Sibande	6
Mouhamadou Gueye	6
Femi Odukale	4
Ithiel Horton	1
William Jeffress	1

Games Played	2021-22	Career
Jamarius Burton	22 (8-14)	112 (67-45)
+ Nike Sibande	-	111 (48-63)
Dan Oladapo	15 (5-10)	78 (31-47)
Mouhamadou Gueye	24 (8-16)	78 (36-42)
Ithiel Horton	5 (0-5)	60 (26-35)
Onyebuchi Ezeakudo	24 (8-16)	49 (23-26)
Femi Odukale	23 (8-15)	45 (18-27)
William Jeffress	23 (8-15)	39 (16-23)
Noah Collier	24 (8-16)	36 (15-21)
John Hugley	24 (8-16)	31 (13-18)
Nate Santos	20 (7-13)	20 (7-13)
Chris Payton	12 (5-7)	12 (5-7)
Max Amadasun	5 (2-3)	9 (4-5)
Curtis Aiken, Jr.	-	7 (3-4)
Aidan Fisch	1 (1-0)	5 (4-1)
Chayce Smith	-	4 (4-0)

Starts	Consecutive	Career
+ Nike Sibande	-	103 (45-58)
Jamarius Burton	18 (6-12)	74 (43-31)
Dan Oladapo	-	58 (26-32)
Mouhamadou Gueye	18 (6-12)	44 (16-28)
Ithiel Horton	-	41 (18-23)
Femi Odukale	14 (5-9)	26 (9-17)
John Hugley	-	24 (8-16)
William Jeffress	-	20 (8-12)
Onyebuchi Ezeakudo	8 (2-6)	12 (3-9)
Nate Santos	-	6 (2-4)
Noah Collier	1 (0-2)	2 (0-2)

Record in such games at Pitt in ()

+ Sibande will miss the 2021-22 season due to injury

- Hugley set a Petersen Events Center record with 20 free throw attempts against the Eagles, while his 15 makes are the second most at the venue. Both the 15 made free throws and 20 attempts rank among the most in a game alltime at Pitt as well.
- · Hugley's 32-point effort was one-point shy of the Pitt Petersen Events Center scoring record shared by Trey McGowens (2018-19) and Sam Young (2008-09).
- · Hugley delivered 19 points, seven rebounds and two steals in a win over Louisville. He had 14 points and six rebounds in the second half of play as Pitt posted its largest win of the season.
- Hugley recorded his sixth 20+ point scoring game at home against Virginia. He finished with 23 points on 7-of-14 shooting from the field and 8-of-9 from the foul line.
- Hugley went 7-of-8 from the foul line and finished with 15 points and eight rebounds at Clemson.
- · Hugley grabbed a career-best 18 rebounds, including eight offensive boards, and added 11 points for his sixth double-double in a win over Syracuse.
- Hugley posted a double-double with 17 points and 12 rebounds at Wake Forest. He scored 15 of his 17 points in the second half of play and was 7-of-12 from the field overall.

Pitt • 30/10 Games Since 2008-09

Date	Opponent	Player (Pts/Reb)	
1/8/22	Boston College	John Hugley (32/13)	
1/19/21	Duke	Justin Champagnie (31/14)	
3/7/09	Connecticut	Sam Young (31/10)	
2/7/09	at DePaul	DeJuan Blair (32/14)	

Pitt • Free Throws Made

Rk	Player, Opponent, Date	FTM
1.	Trey McGowens, Florida State, 1/14/19	18
	Charles Smith, at Boston College, 1/21/85	18
3.	3. John Riser, vs. Kentucky, 3/15/57	
	Don Hennon, vs. Western Kentucky, 12/28/56	16
	Chevon Troutman, at Syracuse, 2/14/05	16
6.	6x; last John Hugley, Boston College, 1/8/22	15

Pitt • Free Throw Attempts

Rk	Player, Opponent, Date	FTA
1.	Brian Shorter, at West Virginia, 12/9/89	23
	Clarence Burch, NYU, 2/6/54	23
3.	Charles Smith, at Boston College, 1/21/85	21
4.	John Hugley, Boston College, 1/8/22	20
	Chevon Troutman, at Syracuse, 2/14/05	20

Season Opening 25+ Pt & 10+ Reb Efforts Since 1986-87

Date 11/9/21	Opponent The Citadel	Player (Pts/Reb) John Hugley (27/10)
11/11/16	Eastern Michigan	Michael Young (26/10)
11/28/89	Siena	Brian Shorter (29/11)

ACC • Rebounding Leaders

Rk	Player, Team	RPG
1.	Armando Bacot, North Carolina	12.3
2.	Dereon Seabron, NC State	9.0
3.	Malik Williams, Louisville	8.7
4.	Paolo Banchero, Duke	8.4
5.	John Hugley, Pitt	8.1

ACC • Offensive Rebounding Leaders

Rk	Player, Team	ORPG
1.	Armando Bacot, North Carolina	3.70
2.	Dereon Seabron, NC State	3.08
3.	T.J. Bickerstaff, Boston College	2.76
4.	Jesse Edwards, Syracuse	2.61
5.	John Hugley, Pitt	2.58

ACC • Scoring Leaders

Rk	Player, Team	PPG
1.	Alondes Williams, Wake Forest	19.8
2.	Buddy Boeheim, Syracuse	19.3
3.	Michael Devoe, Georgia Tech	18.6
4.	Dereon Seabron, NC State	18.0
5.	Kameron McGusty, Miami	17.6
6.	Paolo Banchero, Duke	17.2
7.	Armando Bacot, North Carolina	16.3
8.	Terquavion Smith, NC State	15.8
9.	Isaiah Wong, Miami	15.7
10.	Keve Aluma, Virginia Tech	15.3
11.	Jake LaRavia, Wake Forest	15.1
12.	Caleb Love, North Carolina	15.0
	Jordan Usher, Georgia Tech	15.0
14.	PJ Hall, Clemson	14.9
15.	Dane Goodwin, Notre Dame	14.5
	Jayden Gardner, Virginia	14.5
17.	John Hugley, Pitt	14.2
18.	Blake Wesley, Notre Dame	14.1
19.	Wendell Moore, Jr., Duke	14.0
20.	Jericole Hellems, NC State	13.8
NCA/	A • Free Throw Attempts	

Rk	Player, Team	FTA
1.	Tanner Holden, Wright State	174
2.	John Hugley, Pitt	168
3.	Koby McEwen Weber State	160
	Hunter Maldonado, Wyoming	160
5.	Scotty Pippen, Jr., Vanderbilt	158

NCAA • Free Throws Made

	Rk	Player, Team	FTM
	1.	Tanner Holden, Wright State	141
	2.	Koby McEwen Weber State	130
	3.	Aljami Durham, Providence	129
	4.	Mikey Dixon, Idaho	124
	5.	John Hugley, Pitt	122

BURTON ON A TEAR

- · Senior guard Jamarius Burton has scored in double figures a team-high 17 times and is second on the team in scoring at 12.9 points per game.
- · Burton has elevated his play in the ACC averaging 14.2 points and 4.4 rebounds per game, while shooting 45.8 percent (66-of-144) from the field, 39.4 percent (13-of-33) from three-point range and 86.6 percent (39-of-44) from the foul line.
- · Burton scored 10 or more points in 16 consecutive games from Dec. 3 - Feb. 5 and averaged a team-high 15.2 points per game, while shooting 89.7 percent (52-of-58) from the foul line in that span.
- Burton made 31 consecutive free throws from Dec. 18 thru Jan. 19, tied for the fifth longest streak in program history. He ranks fourth in the ACC in free throw percentage (.870).
- Burton made his Pitt debut Nov. 16 against UNC Wilmington after missing the previous five weeks due to a knee injury. The Charlotte, N.C., native had a successful procedure on his left knee in early October. He scored seven points in 25 minutes against the Seahawks.
- · Burton posted his first double-figure scoring game in a win over Towson. He finished with 11 points (all in the second half), four rebounds and four assists.
- Burton scored 11 points and added three rebounds and four assists in a career-high 39 minutes of action at Virginia.
- · Burton scored 13 points and added five rebounds in a win over Colgate.

- · Burton posted 15 points on 7-of-12 shooting from the field against Monmouth.
- Burton scored 20 points, including the gamewinning bucket with 0.4 seconds remaining, in a road win over St. John's. He scored eight of Pitt's final nine points of the game.
- · Burton knocked down a pair of three-point field goals and finished with 12 points, six rebounds, two assists and two steals in a win over Jacksonville.
- Burton went 7-of-12 from the field and finished with 15 points, four rebounds and two steals against Notre Dame.
- · Burton went 9-of-9 from the foul line to extend his consecutive made free throws streak to 18 and finished with a career-high 21 points to go along with six rebounds at Louisville.
- Burton knocked down a pair of three-point field goals and went 6-of-6 from the line in a 14-point, five-rebound, three-assist effort in a win over Boston College.
- · Burton made two three-point field goals and finished with 14 points at Syracuse. He has made a three-pointer in nine consecutive games.
- · Burton scored 20 points to go along with a career-high matching eight rebounds, four assists and two steals in a win over Louisville. He went 8-of-13 from the field, setting a new career high for made field goals.
- · Burton matched a career-high with 21 points in a home win over Syracuse. He added six rebounds and five assists to become the fourth player (10th time) under Jeff Capel to record a 20-point, 5-rebound, 5-assist game.
- · Burton scored 17 of his team-high 21 points in the second half as Pitt overcame a fourpoint halftime deficit in its double-digit win over the Orange. He was 5-of-8 from the field, including 3-of-5 from three-point range, after intermission.
- · Burton went 7-of-15 from the field and scored 15 points at Boston College. It marked the seventh time he has scored 15 or more points in a game.
- · Burton matched a career high with 21 points on 9-of-13 shooting from the field at home against Virginia Tech. He also led the Panthers in rebounds (6) and assists (4) in the game.

NCAA • Consecutive Made Free Throws 2021-22

Rk	Player, Dates	TOTAL
1.	Joe Bryant, Norfolk State, 11/9/21-12/4/21	41
2.	Marquis Eaton, Arkansas State, 11/27/21-1/20/22	40
3.	Umoja Gibson, Oklahoma, 11/19/21-1/18/22	37
4.	Alfonso Plummer, Illinois, 11/9/21-12/22/21	35
5.	Daryl Banks III, Saint Peter's, 11/30/21-1/26/22	34
6.	Xavier Castaneda, Akron, 12/12/21-1/18/22	33
7.	Jamarius Burton, Pitt, 12/18/21-1/19/22	31
8.	Mark Sears, Ohio, 12/4/21-1/1/22	30

Pitt • Consecutive Made Free Throws

Rk	Player, Dates	TOTAL
1.	Ashton Gibbs, 11/24/09-1/4/10	46
2.	Sean Miller, 1/11/88-2/29/88	34
	Jason Matthews, 11/30/88-12/22/88	34
	Don Hennon, 1/4/58-1/30/58	34
6.	Jamarius Burton, 12/18/21-1/19/22	31
	Ashton Gibbs, 1/13/10-2/3/10	31

ODUKALE ON POINT

- · Femi Odukale is averaging to 12.7 points, 3.4 rebounds and 3.2 assists in 33.0 minutes per game this season. He has scored in double figures 16 times, including nine of the past 10 contests.
- · Odukale opened the 2021-22 campaign with a 20-point, four-rebound, four-assist, three-steal effort against The Citadel. He was 8-of-14 from the field and made his only three-point attempt versus the Bulldogs.
- · Odukale scored a game-high 15 points, while adding seven rebounds, three assists and a blocked shot in a win over UNC Wilmington.
- · Odukale went 3-of-5 from the field and a career-best 7-of-7 from the foul line in a 14-point outing against Vanderbilt.
- · Odukale posted 19 points, seven rebounds and four assists versus UMBC. He knocked down a pair of three-point field goals and was 7-of-8 from the foul line.
- · Odukale missed the ACC opener at Virginia with an ankle injury.
- Odukale came off the bench to score 14 points and grab five rebounds against Monmouth. He went 7-of-8 from the foul line for his third game of the season with seven made free throws.
- Odukale matched a career high with 28 points on 9-of-13 shooting from the field in a win over Jacksonville. He went a career-best 5-of-7 from three-point range and got to the free throw line 10 times against the Dolphins.
- · Odukale converted three and-ones and finished with 13 points, five rebounds and three assists against Notre Dame. He scored a driving layup with 33 seconds remaining the give the Panthers a 67-66 lead.
- · Odukale knocked down a pair of threepoint field goals and finished with 14 points at Syracuse
- · Odukale had 10 points, four rebounds, four assists and two steals in a win over Louisville.
- · Odukale knocked down two threes and finished with 10 points at Clemson to extend his double-figure scoring streak to a career-best five games.
- · Odukale scored a team-high 16 points and added five rebounds at Boston College. He went 7-of-9 from the foul line in the contest.
- · Odukale went 10-of-14 from the field and finished with a game-high 23 points at Wake
- · Odukale matched a career high with five three-point field goals, while going 8-of-11 overall from the field in a 25-point effort against Virginia Tech. He added a career-high six steals at home versus the Hokies.
- · Odukale scored 22 of his 25 points in the second half against Virginia Tech, tied for ninth most points in a half by a Panther.
- · Odukale finished with 16 points, four assists and two steals at Virginia Tech. He scored 14 points in the second half of play.

Pitt • Points in a Half (since 1970-71)

Rk	Player, Opponent, Date	Pts
1.	Jamel Artis, at Louisville, 1/11/17	32
2.	Jason Maile, Villanova, 2/12/97	28
	Demetreus Gore, vs. Wisconsin, 12/30/86	28
4.	Larry Harris, Syracuse, 12/6/75	27
5.	Carl Krauser, vs. Pacific, 3/17/05	25
	C. Troutman, at Connecticut, 1/22/05	25
	Larry Harris, at Maryland, 2/15/77	25
8.	Kent Scott, at West Virginia, 3/3/70	23
9.	5x; last Femi Odukale, Virginia Tech, 2/5/22	22

CAREER DOUBLE-DOUBLES

Player	Opponent, Date	Pts/Rebs
John Hugley	at Wake Forest, 2/2/22	17/12
John Hugley	Syracuse, 1/25/22	11/18
Mouhamadou Gueye	Syracuse, 1/25/22	19/10
Mouhamadou Gueye	at Syracyse, 1/11/22	14/10
John Hugley	Boston College, 1/8/22	32/13
Mouhamadou Gueye	Jacksonville, 12/21/21	15/12
John Hugley	Monmouth, 12/12/21	14/13
John Hugley	Minnesota, 11/30/21	25/14
John Hugley	UNC Wilmington, 11/16/21	13/11
John Hugley	The Citadel, 11/9/21	27/10
= Dan Oladapo	Youngstown State, 3/2/21	17/10
= Dan Oladapo	at Milwaukee, 2/20/21	24/12
= Dan Oladapo	at Milwaukee, 2/19/21	17/11
= Dan Oladapo	at Robert Morris, 2/12/21	25/20
+ Mouhamadou Guey	e UMBC, 2/8/21	16/11
+ Mouhamadou Guey	e at NJIT, 1/23/21	10/11
= Dan Oladapo	Youngstown State, 1/15/21	11/10
= Dan Oladapo	at Green Bay, 1/8/21	20/18
= Dan Oladapo	at Detroit, 12/26/20	16/13
= Dan Oladapo	at UIC, 12/20/20	19/18
= Dan Oladapo	at UIC, 12/19/21	15/18
+ Mouhamadou Guey		12/10
*Nike Sibande	Bowling Green, 2/29/20	24/11
= Dan Oladapo	Green Bay, 2/23/20	17/17
*Nike Sibande	at Akron, 2/22/20	14/11
= Dan Oladapo	Milwaukee, 2/21/20	12/11
+ Mouhamadou Guey	e Binghamton, 1/22/20	16/10
*Nike Sibande	at Ball State, 1/18/20	16/10
*Nike Sibande	Kent State, 1/14/20	25/10
*Nike Sibande	Bradley, 12/21/19	18/11
*Nike Sibande	vs. Drake, 11/25/19	16/11
= Dan Oladapo	Hartford, 11/18/19	12/12
= Dan Oladapo	Goshen, 11/5/19	21/12
*Nike Sibande	at Akron, 3/11/19	25/10
*Nike Sibande	Kent State, 3/5/19	21/10
*Nike Sibande	at Ohio, 2/17/18	22/10
* at Miami [Ohio]		

- at Miami [Ohio]
- + at Stony Brook
- = at Oakland

GUEYE FILLING THE STAT SHEET

- Mouhamadou Gueye is averaging 9.1 points and 5.9 rebounds in 28.5 minutes per game. He leads the team in blocks (47) and three-point field goals (32).
- Gueye is the only player in the ACC to lead his team in blocks and three-point field goals. He is attempting to become the first Pitt player to lead the team in both categories.
- Gueye ranks fourth in the ACC in blocks per game (1.96 bpg.) and is attempting to become the first Panther since Steven Adams (2013-14) to average 2.0 blocks per game or better.
- Gueye has recorded two or more blocks in 49 of 78 career games. He posted a season-high five blocks in Pitt's outing at Clemson.
- Gueye has grabbed five or more rebounds in 58 of 78 career games. He is averaging 6.5 rebounds per game for his career.
- Gueye grew 10 inches over the course of his high school career and has grown an additional three inches in college to now stand at 6-10 with an 87 inch wing span.
- Gueye recorded his first double-figure scoring game as a Panther and the 19th of his career at West Virginia. He finished with 10 points, four rebounds, two assists, one steal and three blocks against the Mountaineers.
- Gueye made a career-best four three-point field goals and finished with 14 points to go along with six rebounds and a blocked shot against UMBC.
- Gueye grabbed 11 rebounds, including three offensive boards, versus Minnesota.
- Gueye finished with 10 points, six rebounds and two blocks in a win over Colgate. He converted a three-point play in the closing minute of play to tie the game.
- Gueye scored a season-high 15 points and added six rebounds and three blocks in a win at St. John's. He went 6-of-6 from the free throw line to extend his streak to 12 consecutive made free throws.
- Gueye recorded his first double-double as a Panther against Jacksonville. He finished the game with season highs in points (15), rebounds (12), assists (4) and blocks (4).
- Gueye knocked down three three-point field goals and finished with 14 points, five rebounds, three assists and two blocks against Notre Dame.
- Gueye matched a season high with 15 points on 6-of-12 shooting at Louisville. He added three blocks in the contest.
- Gueye averaged 14.8 points, 6.0 rebounds and 3.0 blocks per game over a four-game stretch from Dec. 21 Jan. 5. He was 21-of-42 (.500) from the field, including 8-of-19 (.421) from three-point range, and 9-of-11 (.818) from the foul line in that span.
- Gueye posted a double-double with 14 points and 10 rebounds to go along with four assists and two steals at Syracuse.
- Gueye recorded 10 points, eight rebounds, two assists, two steals and four blocks in a win over Louisville.
- Gueye scored a career-high 19 points and added 10 rebounds, two assists and three blocks in a home win over Syracuse.
- Gueye knocked down a pair of threes and finished with 13 points and five rebounds at home against Virginia Tech. It was his seventh multithree game of the season.
- Gueye made a career-high five three-point field goals and finished with 15 points and four blocks at Virginia Tech.

ACC • Blocks Per Game Leaders

Rk	Player, Team	BPG
1.	Mark Williams, Duke	3.13
2.	Jesse Edwards, Syracuse	2.87
3.	Kadin Shedrick, Virginia	2.29
4.	Mouhamadou Gueye, Pitt	1.96
5.	Ebenezer Dowuona, NC State	1.78

HORTON RETURNS

- Ithiel Horton, one of the top returning threepoint threats in the ACC, averaged 8.9 points and making 43 three-point field goals last season.
- Horton has scored 664 points (11.1 ppg.) and made 129 three-point field goals in 60 career games at the Division I level. He is shooting 39.4 percent (129-of-327) from beyond the arc in his career.
- Horton was suspended following an off campus incident Nov. 6. Due to the nature of the incident involving Horton, he was suspended automatically from practice and competition privileges until the legal process has been completed to the satisfaction of the University.
- Horton was reinstated to the team Dec. 30 and began practicing the following day.
- Horton scored 13 points and added four rebounds in his season debut at Louisville. He was 5-of-9 from the field, including 3-of-5 from three-point range.
- Horton missed six games from Jan. 8-25 after charges were refiled after his case was dismissed by a judge Dec. 30.
- Horton's case was resolved Jan. 26 and he was reinstated to the program immediately.
- Horton knocked down three three-point field goals and finished with 11 points, three rebounds and two steals at Boston College.

EZ [EAKUDO] DOES IT

- Former walk-on guard **Onyebuchi Ezeakudo** has worked his way into the starting lineup and was placed on scholarship for the Panthers. He has started each of the past eight games and 11 games overall.
- Ezeakudo is averaging 2.6 points, 1.8 rebounds and 1.4 assists in 21.4 minutes per game, while shooting a team-high 42.5 percent (17-of-40) from three-point range.
- Ezeakudo made his first start of the season at Virginia. He knocked down a pair of three-point field goals and finished with eight points and three rebounds.
- Ezeakudo scored a career-high 11 points in a home win over Syracuse. He went 4-of-6 from the field, including 3-of-4 from three-point range, and added three rebounds and three steals.
- Ezeakudo knocked down a pair of three-point field goals and finished with eight points, a career-high four assists and two steals at Wake Forest
- Ezeakudo scored eight points and went 2-of-3 from three-point range at home against Virginia Tech.

JEFFRESS ACTIVE ON THE BOARDS

 Sophomore William Jeffress has been active on the boards in 2021-22, collecting five or more rebounds in a game eight times. He has also grabbed at least two offensive rebounds six times.

- Jeffress recorded eight points and seven rebounds at West Virginia while also limiting Taz Sherman to just 6-of-20 shooting from the field.
- Jeffress posted a career-best nine rebounds to go along with seven points and three steals in a win over UNC Wilmington.
- Jeffress delivered seven points, six rebounds and a career-high four assists with no turnovers in a win over Towson.
- Jeffress made a career-high three three-point field goals and finished with nine points and eight rebounds against UMBC.
- Jeffress matched a career high with nine points to go along with three rebounds and two blocks in a win over Colgate.
- Jeffress grabbed six rebounds, including three offensive rebounds, at Clemson.
- Jeffress knocked down a pair of three-point field goals and finished with eight points at Virginia Tech.

EFFICIENCY FROM OLADAPO

- Dan Oladapo is averaging 3.3 points per game, while going 20-of-25 (.800) from the field in 10.7 minutes per game.
- Oladapo went 4-of-4 from the field to finish with eight points at West Virginia. He grabbed three rebounds, including a pair of offensive boards in the contest.
- Oladapo had nine points against UNC Wilmington in his first start as a Panther. He added five rebounds, including four offensive boards, in the win.
- Oladapo scored 11 points and added four rebounds and two assists in a win over Towson. He went 4-of-4 from the field and 3-of-4 from the foul line against the Tigers.
- Oladapo missed Pitt's game at Louisville due to health and safety protocols.

SANTOS MAKES EARLY START

- Nate Santos became the 22nd freshman in program history to start the season opener. The Panthers have started at least one freshman in the season opener in four straightseasons.
- Santos set season highs in points (14), rebounds (8), three-point field goals (4) and steals (2) in a win over Towson. His four three-point field goals against the Tigers is tied for the eighth most in a game by a Pitt freshman.
- Santos finished with 11 points and a team-high six rebounds against Vanderbilt.

TRANSFER PORTAL ADDITIONS

- Pitt used the transfer portal to add three impact players who have produced at the Division I level. Jamarius Burton (Wichita State/ Texas Tech), Mouhamadou Gueye (Stony Brook) and Dan Oladapo (Oakland) have now combined for 2,306 points, 1,354 rebounds and 518 assists over 269 career games.
- Burton averaged 7.0 points, 3.0 rebounds and 2.8 assists per game over 90 career contests (56 starts) over three seasons at Wichita State and Texas Tech. As a sophomore, he averaged 10.3 points, 3.5 rebounds and 3.4 assists, while shooting 38 percent from three-point range for the Shockers.
- Gueye averaged 9.7 points, 7.1 rebounds and 3.1 blocks per game and was named America East Defensive Player of the Year last season at Stony Brook. He set school records for blocks per game in a season and career blocks per game (2.38 bpg.).

• Oladapo posted 12.9 points, 8.8 rebounds, 1.7 assists and 1.1 steals per game, while shooting 56.9 percent from the field a year ago at Oakland. He finished the season ninth in the NCAA in offensive rebound (3.8 orpg.) and was a Second Team All-Horizon League selection.

Division I Career Totals

Player	GP/GS	Pts	Rebs	Asts	Stls	Blks
Mouhamadou Gueye	78/44	664	502	120	44	177
Jamarius Burton	112/74	914	353	311	84	13
Dan Oladapo	79/58	738	499	97	57	15
Totals	269/176	2306	1354	518	185	205

SIBANDE TO MISS SEASON

- Nike Sibande will miss the 2021-22 season after suffering a torn ACL in the first half of Pitt's exhibition win over Gannon Nov. 1.
- Sibande will seek a medical redshirt to receive an additional season of eligibility. He underwent successful surgery his knee Nov. 19.
- Sibande has totaled 1,570 points, 532 rebounds, 155 assists and 96 steals in 111 career games (103) at Miami [Ohio] and Pitt. Last season, he averaged 6.9 points and 3.0 rebounds in 19.6 minutes per game after missing the first seven games of the season while waiting on NCAA eligibility ruling.
- Sibande closed the 2020-21 season on a high note averaging 15.0 points, 6.2 rebounds and 2.6 assists over the final five games of the season. He posted a season-best 24 points with five three-point field goals in the opening round of the ACC Tournament against Miami.

ONE POSSESSION GAMES

- Pitt has played 21 games decided by three points or fewer under **Jeff Capel**. The Panthers are 9-12 in those contests, including a 1-7 mark in one-point games.
- The Panthers have played five or more games decided by three points or fewer in three of the past four seasons.

One Possession Games under Jeff Capel

One Possession Games	s under Jett Capei
Season	Total
2021-22	7
	Boston College (1/8/22) - W, 69-67
	at Louisville (1/5/22) - L, 75-72
	Notre Dame (12/28/21) - L, 68-67
	at St. John's (12/18/21) - W, 59-57
	Colgate (12/9/21) - W, 71-68
	at Virginia (12/3/21) - L, 57-56
	Minnesota (11/30/21) - L, 54-53
2020-21	5
	at Northwestern (12/9/20) - W, 71-70
	at Syracuse (1/6/21) - W, 63-60
	at Wake Forest (1/23/21) - L, 76-75
	NC State (2/17/21) - L, 74-73
	at NC State (2/28/21) - L, 65-62
2019-20	3
	Florida State (11/6/19) - W, 63-61
	Boston College (1/22/20) - W, 74-72
	Virginia (2/22/20) - L, 59-56
2018-19	6
2010 17	vs. Saint Louis (11/21/18) - W, 75-73
	at Iowa (11/27/18) - L, 69-68
	Niagara (12/3/18) - L, 71-70
	,
	Louisville (1/9/19) - W, 89-86 OT
	at Wake Forest (2/5/19) - L, 78-76

NC State (2/9/19) - L, 79-76

ONE-POINT GAMES

• Pitt has played three one-point games on the season, tied for sixth most in a season. The Panthers are 0-3 in one-point games, marking just the fifth time in program history the team has dropped three one-point games in a season. Pitt also dropped three one-point games in the 1991-92, 1988-89, 1979-80 and 1932-33 seasons.

Total

One-Point Games in a Season Rk Season

1026-27

1.	1926-27	5
		Syracuse (1/8/27) - W, 29-28 OT
		at Washington & Jefferson (1/11/27) - W, 27-26
		Carnegie Tech (1/14/27) - L, 25-24
		at Allegheny (3/9/27) - W, 25-24
		at Penn State (3/12/27) - L, 35-34
2.	2007-08	4
		at Washington (12/8/07) - W, 75-74
		vs. Duke (12/20/07) - W, 65-64
		at Villanova (1/6/08) - L, 64-63
		West Virginia (2/7/08) - W, 55-54
	1997-98	4
		Lafayette (12/22/97) - W, 67-66
		Rutgers (1/17/98) - W, 86-85
		at Georgetown (2/17/98) - W, 80-79
		Providence (2/21/98) - W, 73-72
	1979-80	4
		St. Bonaventure (12/15/79) - W, 71-70
		at Cincinnati (12/19/79) - L, 61-60
		at Duquesne (2/10/80) - L, 67-66
	1075.77	West Virginia (2/16/80) - L, 67-66
	1975-76	4
		Duquesne (12/5/75) - L, 75-74
		Ohio (12/13/75) - W, 72-71
		Evansville (12/23/75) - L, 62-61
	2021.22	at George Washington (1/10/76) - L, 74-73 30T
6.	2021-22	3 Notre Dame (12/28/21) - L, 68-67
		at Virginia (12/3/21) - L, 57-56
		Minnesota (11/30/21) - L, 54-53
	2020-21	3
	2020 2.	at Northwestern (12/9/20) - W, 71-70
		at Wake Forest (1/23/21) - L, 76-75
		NC State (2/17/21) - L, 74-73
	2000-01	3
		Nebraska (12/2/00) - W, 52-51
		at Duquesne (12/21/00) - L, 71-70
		at West Virginia (2/8/01) - L, 69-68
	1998-99	3
		Connecticut (12/12/98) - L, 70-69
		at Boston College (2/21/98) - W, 67-66
		Seton Hall (2/27/98) - W, 59-58
	1995-96	3
		at West Virginia (1/5/96) - W, 84-83 OT
		at Rutgers (1/17/96) - L, 78-77
	1001.00	Rutgers (2/20/96) - L, 71-70
	1991-92	NC Chaha (12/2/01) 1 70 77
		vs. NC State (12/2/91) - L, 78-77
		at West Virginia (12/14/91) - L, 86-85 at New Orleans (12/28/91) - L, 78-77 OT
	1989-90	3
	1707 70	vs. Georgia Tech (12/4/89) - L, 93-92
		at St. John's (1/13/90) - L, 71-70
		St. John's (2/26/90) - L, 76-75
	1988-89	31. 3011113 (2/20/30) - 1, 10 13
	1700 07	Siena (11/28/88) - L, 80-79
		at Villanova (1/28/89) - L, 79-78
		Villanova (2/20/89) - W, 73-72
	1987-88	3
	1701 00	vs. Florida State (12/28/87) - W, 72-71
		at Providence (2/16/88) - W, 87-86
		at (L/10/00/ 11/01 00
		at Syracuse (3/6/88) - W, 85-84

1985-86	3
	Providence (1/14/86) - W, 71-70
	St. John's (1/25/86) - L, 68-67
	vs. Georgetown (3/6/86) - L, 57-56
1982-83	3
	at Florida State (12/22/82) - W, 75-74
	St. John's (2/1/83) - W, 72-71
	at Connecticut (2/5/83) - W, 72-71 0T
1981-82	3
	vs. Tennessee (12/29/81) - W, 55-54
	at Temple (1/4/82) - W, 60-59
107/ 77	at Duquesne (2/14/82) - W, 69-68
1976-77	Virginia (12/4/7() 1 (2 (1
	Virginia (12/4/76) - L, 62-61 Duquesne (12/11/76) - L, 79-78
1962-63	Cincinnati (2/2/77) - W, 65-64
1902-03	at Miami (12/28/62) - L, 86-85
	West Virginia (2/2/63) - L, 68-67
	at West Virginia (2/13/63) - W, 69-68
1942-43	3
1746 43	Bethany (12/17/42) - W, 44-43
	Penn State (1/16/43) - W, 38-37
	at Army (2/10/43) - W, 31-30
1936-37	3
1700 01	Westminster (2/3/37) - W, 32-31
	Duguesne (2/10/37) - W, 51-50
	at Duguesne (2/24/37) - L, 32-31
1934-35	3
	Carnegie Tech (1/8/35) - W, 38-37
	West Virginia (1/26/35) - W, 35-34
	Duquesne (2/8/35) - W, 35-34
1932-33	3
	Duquesne (1/13/33) - L, 26-25
	Duquesne (2/17/33) - L, 25-24
	at Georgetown (2/24/33) - L, 28-27
1923-24	3
	Grove City (1/25/24) - L, 29-28
	at Lafayette (2/8/24) - W, 18-17
	Penn State (2/15/24) - W, 31-30

NARROWEST OF DEFEATS

• Pitt dropped a pair of one-point decisions in consecutive games on baskets following an offensive rebound in the closing seconds of play against Minnesota (54-53) and at Virginia (57-56). The Panthers have dropped consecutive games each by one point just two times in program history.

Back-to-Back One-Point Defeats

Season	Game 1	Game 2
1932-33	Duquesne, 25-24	at Georgetown, 28-27
2021-22	Minnesota, 54-53	at Virginia, 57-56

20-POINT TANDEM IN THE OPENER

• John Hugley (27) and Femi Odukale (20) each topped the 20-point mark in the season opener, becoming the ninth Pitt tandem in the past 36 seasons to accomplish that feat.

Season Opening 20+Pt Tandems Since 1986-87

Date	Opponnet	Players
11/9/21	The Citadel	Hugley (27), Odukale (20)
11/11/16	Eastern Mich.	Artis (27), Young (26)
11/11/11	Albany	Woodall (25), Gibbs (21)
11/8/10	Rhode Island	Wanamaker (24), Gibbs (22)
11/9/07	Houston Bap.	Young (22), Blair (20)
11/17/97	Bucknell	Greer (21), Cummings (20)
11/28/89	Siena	Shorter (29), Martin (21),
		Porter (21)
11/28/87	Robert Morris	Smith (23), Gore (21)
11/29/86	Indiana [Pa.]	Aiken (27), Smith (22)

ARMS LENGTH AWAY

• Pitt has the opportunity to be a disruptive defensive unit with several players possessing plus wingspans. Average wingspan is typically equal to a person's height.

Pitt • Top Wingspans (in inches)

Player	Height	Wingspan	Dif
Chris Payton	79	86	+7
William Jeffress	79	86	+7
Femi Odukale	77	83	+7
Mouhamadou Gueye	82	87	+5
Max Amadasun	82	86	+4

NEWCOMER ELIGIBILITY

- Pitt has added five newcomers to the 2021-22 roster, including four transfers. Listed below are the Panthers' transfers along with years of eligility remaining.
- Mouhamadou Gueye is the lone scholarship player who will exhaust his eligibility this season.

	Seasons of
Year	Eligibility Remaining
Grad	1
Sr.	2
Sr.	2
Jr.	3
	Grad Sr. Sr.

ODUKALE RECEIVES PRESEASON BUMP FROM SI.COM

- Sophomore **Femi Odukale** was named one of the top breakout player candidates by Sl.com heading into the 2021-22 season.
- Odukale was joined on the list by Efe Abogidi (Washington State), Andre Curbelo (Illinois), Davonte Davis (Arkansas), Jaden Ivey (Purdue), Colby Jones (Xavier), Keegan Murray (Iowa), Jabari Walker (Colorado) and Mark Williams (Duke).

PRESEASON ACC PROJECTIONS

• Pitt was picked to finish 14th in the Atlantic Coast Conference as voted upon by the league's media in October.

2021-22 ACC Predicted Order of Finish

Rk	School	Points
1.	Duke	1132 (47)
2.	Florida State	1034 (14)
3.	North Carolina	1001 (5)
4.	Virginia	949 (9)
5.	Virginia Tech	857 (5)
6.	Louisville	791 (1)
7.	Syracuse	781
8.	Notre Dame	599
9.	NC State	555
10.	Georgia Tech	524
11.	Clemson	430
12.	Miami	428
13.	Wake Forest	274
14.	Pitt	253
15.	Boston College	112
(

First-place votes in parentheses; 81 total voters

FATHER-SON COACH COMBOS

• Jeff Capel is one of 18 sons of former Division I head coaches serving in the same capacity in the NCAA this season.

Father-Son Division I Head Coach Combos

Father	Son (School)
Jeff Capel II	Jeff Capel III (Pitt)
Dick Bennett	Tony Bennett (Virginia)
Kermit Davis, Sr.	Kermit Davis, Jr. (Mississippi)
Tony Barone, Sr.	Brian Barone (SIUE)
Homer Drew	Scott Drew (Baylor)
	Bryce Drew (Grand Canyon)
Kermit Davis, Sr.	Kermit Davis, Jr. (Ole Miss)
Mike Dunleavy, Sr.	Baker Dunleavy (Quinnipiac)
Jim Dutcher	Brian Dutcher (San Diego State)
Joe Gottfried	Mike Gottfried (Cal State Northridge)
Lon Kruger	Kevin Kruger (UNLV)
Don Monson	Dan Monson (Long Beach State)
Rick Pitino	Richard Pitino (New Mexico)
Ralph Willard	Kevin Willard (Seton Hall)
Dave Odom	Ryan Odom (Utah State)
Bill Musselman	Eric Musselman (Arkansas)
Skip Prosser	Mark Prosser (Winthrop)
Bo Ryan	Will Ryan (Green Bay)

FATHER-SON PITT COMBOS

- Redshirt junior guard Curtis Aiken, Jr., is the son of former Panther standout and current member of the Pitt radio broadcast team Curtis Aiken. The elder Aiken scored 1,200 career points for the Panthers from 1983-1987.
- Senior guard Chayce Smith joined the program as a walk-on prior to the 2019-20 season. He is the son of Pitt all-time leading scorer and 1988 NBA First Round Draft selection Charles Smith (third overall).

Father-Son Pitt Combos

Father (Years)	Son (Years)
Samuel David (1945-49)	Joey David (1983-86)
Brian Generalovich (1961-64)	Brock Generalovich (1989-93)
Gilbert Johnson (1988-90)	Cameron Johnson (2014-17)
Curtis Aiken (1983-87)	Curtis Aiken, Jr. (2018-p.)
Charles Smith (1984-88)	Chayce Smith (2019-p.)

CAPEL'S CORNER

Through the generous support of the Vartabedian Family, Capel's Corner has been established in section 113 of the Petersen Events Center. Capel's Corner is an outreach effort to provide underserved youth and their families the opportunity to attend Pitt Basketball games. Tickets are being distributed through Pitt Athletics' relationship with the Ammon Community Recreation Center in the Hill District. Former Pitt standout Darelle Porter serves as one of the community leaders and as an executive director at the Ammons Center. Contact the Panthers Ticket Office via email (tickets@athletics.pitt.edu) if you are interested in supporting the Capel's Corner initiative.

2021-22 PITT MEN'S BASKETBALL ROSTER

Alphab	etical					
NO	NAME	POS	НТ	WT	CL-EXP	HOMETOWN (HIGH SCHOOL / PREVIOUS COLLEGE)
14	Curtis Aiken, Jr.	G	6-1	200	R-JR-2L	Pittsburgh, Pa. (North Allegheny)
35	Max Amadasun	C	6-10	250	SO-1L	Dublin, Ireland (Christ Our Saviour Lutheran)
11	Jamarius Burton	G	6-4	200	SR-TR	Charlotte, N.C. (Independence / Wichita State / Texas Tech)
3	Noah Collier	F	6-8	220	SO-1L	Mullica Hill, N.J. (Westtown School [Pa.])
31	Onyebuchi Ezeakudo	G	6-1	200	SR-3L	Fort Wayne, Ind. (Homestead)
13	Aidan Fisch	F	6-5	185	SR-1L	Murrysville, Pa. (Franklin Regional)
15	Mouhamadou Gueye	F	6-10	200	GR-TR	Staten Island, N.Y. (Curtis / Stony Brook)
12	Ithiel Horton	G	6-5	200	R-JR-2L	Vauxhall, N.J. (Roselle Catholic / Delaware)
23	John Hugley	F	6-9	280	SO-1L	Cleveland, Ohio (Brush)
21	Noah Jackson	G	6-0	185	FR-HS	Pittsburgh, Pa. (Central Catholic)
24	William Jeffress	G/F	6-7	205	SO-1L	Erie, Pa. (McDowell)
2	Femi Odukale	G	6-5	205	SO-1L	Brooklyn, N.Y. (Springfield Commonwealth Academy [Mass.])
4	Dan Oladapo	F	6-7	220	SR-TR	Bladensburg, Md. (Bladensburg / Oakland)
1	Chris Payton	F	6-7	220	JR-TR	Bloomington, III. (Bloomington / Indian Hills CC)
5	Nate Santos	F	6-7	215	FR-HS	Geneva, III. (Loomis Chaffee School [Conn.])
22	Nike Sibande	G	6-4	185	SR-1L	Indianapolis, Ind. (Crispus Attucks / Miami [Ohio])
42	Chayce Smith	G	6-3	185	SR-2L	Mount Laurel, N.J. (The Kiski School [Pa.])
Numer	ical					
NO	NAME	POS	HT	WT	CL-EXP	HOMETOWN (HIGH SCHOOL / PREVIOUS COLLEGE)
1	Chris Payton	F	6-7	220	JR-TR	Bloomington, III. (Bloomington / Indian Hills CC)
2	Femi Odukale	G	6-5	205	SO-1L	Brooklyn, N.Y. (Springfield Commonwealth Academy [Mass.])
3	Noah Collier	F	6-8	220	SO-1L	Mullica Hill, N.J. (Westtown School [Pa.])
4	Dan Oladapo	F	6-7	220	SR-TR	Bladensburg, Md. (Bladensburg / Oakland)
5	Nate Santos	F	6-7	215	FR-HS	Geneva, III. (Loomis Chaffee School [Conn.])
11	Jamarius Burton	G	6-4	200	SR-TR	Charlotte, N.C. (Independence / Wichita State / Texas Tech)
12	Ithiel Horton	G	6-5	200	R-JR-2L	Vauxhall, N.J. (Roselle Catholic / Delaware)
13	Aidan Fisch	F	6-5	185	SR-1L	Murrysville, Pa. (Franklin Regional)
14	Curtis Aiken, Jr.	G	6-1	200	R-JR-2L	Pittsburgh, Pa. (North Allegheny)
15	Mouhamadou Gueye	F	6-10	200	GR-TR	Staten Island, N.Y. (Curtis / Stony Brook)
21	Noah Jackson	G	6-0	185	FR-HS	Pittsburgh, Pa. (Central Catholic)
22	Nike Sibande	G	6-4	185	SR-1L	Indianapolis, Ind. (Crispus Attucks / Miami [Ohio])
23	John Hugley	F	6-9	280	SO-1L	Cleveland, Ohio (Brush)
24	William Jeffress	G/F	6-7	205	SO-1L	Erie, Pa. (McDowell)
31	Onyebuchi Ezeakudo	G	6-1	200	SR-3L	Fort Wayne, Ind. (Homestead)
35	Max Amadasun	C	6-10	250	SO-1L	Dublin, Ireland (Christ Our Saviour Lutheran)
42	Chayce Smith	G	6-3	185	SR-2L	Mount Laurel, N.J. (The Kiski School [Pa.])

Pitt Staff

Head Coach: Jeff Capel (Duke, '97)

Associate Head Coach: Tim O'Toole (Fairfield, '87) Associate Head Coach: Milan Brown (Howard, '93) Assistant Coach: Jason Capel (North Carolina, '02) Chief of Staff: Kyle Cieplicki (Vermont, '08)

Assistant AD of Scouting: Jake Presutti (Syracuse '08)

Director of Basketball Operations: Brian Regan (St. Vincent College, '88) Strength & Conditioning Coach: Garry Christopher (Baylor, '08)

Trainer: Daniel Anthony (Missouri State, '11)
Graduate Manager: Robert Blose (Pitt, '21)

Pronunciations

MAX AMADASUN
JAMARIUS BURTON
ONYEBUCHI EZEAKUDO
MOUHAMADOU GUEYE
ITHIEL HORTON
JOHN HUGLEY
William JEFFRESS
FEMI ODUKALE
DAN OLADAPO
NIKE SIBANDE

CHAYCE Smith

Ah-mad-a-sun Ja-Mar-e-us O-nee-boochee Ez-e-ah-kooduh MO-hahm-a-do Ghee

ith-E-all Hugh-glee Jeff-ress

Femmie O-due-callie O-la-dap-O Nikee Sii-BAN-dee Chase

TV / RADIO HEAD SHOT ROSTER



Chris Payton
F • JR-TR • 6-7 • 220
Bloomington, Ill.



Femi Odukale G • SO-1L • 6-5 • 205 Brooklyn, N.Y.



Noah Collier
F • SO-1L • 6-8 • 220
Mullica Hill, N.J.



Dan Oladapo F • SR-TR • 6-7 • 220 Bladensburg, Md.



Nate Santos G • FR-HS • 6-7 • 215 Geneva, III.



Jamarius Burton
G • SR-TR • 6-4 • 200
Charlotte, N.C.



Ithiel Horton
G • R-JR-2L • 6-5 • 200
Vauxhall, N.J.



Aidan Fisch
F • SR-1L • 6-5 • 185
Murrysville, Pa.



Curtis Aiken, Jr. G • R-JR-2L • 6-1 • 200 Pittsburgh, Pa.



Mouhamdou Gueye

F • GR-TR • 6-10 • 200

Staten Island, N.Y.



Noah Jackson G • FR-HS • 6-0 • 185 Pittsburgh, Pa.



Nike Sibande G • SR-1L • 6-4 • 185 Indianapolis, Ind.



John Hugley
F • SO-1L • 6-9 • 280
Cleveland, Ohio



William Jeffress G/F • S0-1L • 6-7 • 205 Erie, Pa.



Onyebuchi Ezeakudo G • SR-3L • 6-1 • 200 Fort Wayne, Ind.



Max Amadasun
C • S0-1L • 6-10 • 250
Dublin, Ireland



Chayce Smith
G • SR-1L • 6-3 • 185
Mount Laurel, N.J.



Jeff Capel



Tim O'Toole Associate Head Coach



Milan Brown Associate Head Coach



Jason Capel
Assistant Coach



CHRIS PAYTON | #1

JR-TR • F • 6-7 • 210

Bloomington, Ind. • Bloomington / Indian Hills CC



				Tot	al	3-Point	ers	Free th	rows	Re	bou	nds						
Opponent	Date	GS	MIN	FG-FGA	PCT	3FG-3FGA	PCT	FT-FTA	PCT	OFF D	EF T	OT AVG	PF A	то	BLK	STL	PTS	AVG
The Citadel	11/09/2021		03:12	0-0	.000	0-0	.000	0-0	.000	0	1	1 1.0	1 0	0	0	0	0	0.0
at West Virginia	11/12/2021		01:59	0-0	.000	0-0	.000	0-0	.000	0	1	1 1.0	1 0	1	0	1	0	0.0
UNCW	11/16/2021		06:02	0-0	.000	0-0	.000	1-2	.500	1	0	1 1.0	0 0	1	1	0	1	0.3
Towson	11/19/2021		05:10	1-1	1.000	0-0	.000	0-0	.000	0	1	1 1.0	1 0	1	0	0	2	8.0
Vanderbilt	11/24/2021		01:34	0-0	.000	0-0	.000	0-0	.000	0	0	0.8	1 1	0	0	0	0	0.6
Monmouth	12/12/2021		05:44	1-1	1.000	0-0	.000	0-0	.000	1	1	2 1.0	0 0	1	0	0	2	0.8
Jacksonville	12/21/2021		00:57	0-0	.000	0-0	.000	0-0	.000	0	0	0 0.9	0 0	0	0	0	0	0.7
at Syracuse	01/11/2022		01:21	1-1	1.000	0-0	.000	0-0	.000	0	0	0 0.8	0 0	0	0	0	2	0.9
Louisville	01/15/2022		01:14	0-0	.000	0-0	.000	0-0	.000	0	0	0 0.7	0 0	0	0	0	0	0.8
at Clemson	01/22/2022		06:07	1-2	.500	1-1	1.000	0-1	.000	1	0	1 0.7	0 1	1	0	0	3	1.0
Syracuse	01/25/2022		02:15	0-0	.000	0-0	.000	0-0	.000	0	2	2 0.8	1 0	0	0	0	0	0.9
at Boston College	01/30/2022		04:28	0-1	.000	0-0	.000	0-0	.000	1	0	1 0.8	1 0	0	0	0	0	0.8
Totals		0	40:02	4-6	.667	1-1	1.000	1-3	.333	4	6 1	0.8	6 2	5	1	1	10	8.0

			Field C	oals	3-Point		F-Throws		R	ebo	unds						Scoring	
SEASON TEAM	GP-GS	MIN/AVG	FG-FGA	FG%	3FG-3FGA	3FG%	FT-FTA	FT%	OFF I	DEF	TOT AVG	PF-FO	Α	ΤΟ Ι	BLK	STL	PTS AVG	
2021-22 Pitt	12-0	40/3.3	4-6	.667	1-1	1.000	1-3	.333	4	6	10 0.8	6-0	2	5	1	1	10 0.8	
TOTAL	12-0	40/3.3	4-6	.667	1-1	1.000	1-3	.333	4	6	10 0.8	6-0	2	5	1	1	10 0.8	

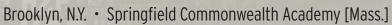
Points	3, at Clemson, 1/22/22
FG	1, 4x; last at Clemson, 1/22/22
FGA	2, at Clemson, 1/22/22
3FG	1, at Clemson, 1/22/22
3FGA	1, at Clemson, 1/22/22
FT	1, vs. UNC Wilmington 11/16/21
FTA	2, vs. UNC Wilmington 11/16/21
Rebounds	2, 2x; last vs. Syracuse, 1/25/22
Off. Rebounds	1, 4x; last at Boston College, 1/30/22
Def. Rebounds	1, 4x; vs. Monmouth, 12/12/21
Assists	1, 2x; last at Clemson, 1/22/22
Steals	1, at West Virginia 11/12/21
Blocks	1, vs. UNC Wilmington 11/16/21
Minutes	6, 2x; last at Clemson, 1/22/22

	2021-22	Career
Double-Figure Points	-	
Double-Figure Rebounds	-	-
5 or more Rebounds	-	
2 or more Blocks	-	-
2 or more Steals	-	
20+ Minutes	-	
30+ Minutes	-	-
Dunks	2	2



FEMI ODUKALE | #2

SO-1L • G • 6-5 • 185





				Tota	ıl	3-Point	ers	Free th	rows	Rebounds										
Opponent	Date	GS	MIN	FG-FGA	PCT	3FG-3FGA	PCT	FT-FTA	PCT	OFF	DEF	тот	AVG	PF	Α	TO	BLK	STL	PTS	AVG
The Citadel	11/09/2021	*	36:02	8-14	.571	1-1	1.000	3-9	.333	2	2	4	4.0	4	4	3	0	3	20	20.0
at West Virginia	11/12/2021	*	31:38	2-7	.286	0-0	.000	3-5	.600	1	1	2	3.0	2	4	8	1	2	7	13.5
UNCW	11/16/2021	*	34:47	5-12	.417	0-1	.000	5-9	.556	2	5	7	4.3	1	3	2	1	0	15	14.0
Towson	11/19/2021	*	19:12	1-6	.167	1-3	.333	1-4	.250	0	2	2	3.8	0	4	3	1	0	4	11.5
Vanderbilt	11/24/2021	*	31:51	3-5	.600	1-1	1.000	7-7	1.000	0	1	1	3.2	2	2	1	1	0	14	12.0
UMBC	11/27/2021	*	32:10	5-12	.417	2-5	.400	7-8	.875	2	5	7	3.8	5	4	3	0	0	19	13.2
Minnesota	11/30/2021	*	30:12	2-8	.250	0-3	.000	2-2	1.000	1	4	5	4.0	2	5	4	1	2	6	12.1
Colgate	12/09/2021		22:07	0-4	.000	0-3	.000	3-8	.375	0	1	1	3.6	1	3	0	1	0	3	11.0
Monmouth	12/12/2021		28:21	3-9	.333	1-3	.333	7-8	.875	1	4	5	3.8	4	2	3	0	1	14	11.3
at St. John's (NY)	12/18/2021	*	37:30	1-12	.083	0-3	.000	4-6	.667	1	5	6	4.0	3	3	5	0	0	6	10.8
Jacksonville	12/21/2021	*	36:02	9-13	.692	5-7	.714	5-10	.500	0	2	2	3.8	1	3	1	1	0	28	12.4
Notre Dame	12/28/2021	*	39:01	4-10	.400	0-1	.000	5-7	.714	1	4	5	3.9	3	3	0	0	0	13	12.4
at Louisville	01/05/2022	*	36:33	2-8	.250	0-4	.000	3-5	.600	2	2	4	3.9	5	3	3	0	1	7	12.0
Boston College	01/08/2022	*	32:37	4-10	.400	1-3	.333	2-2	1.000	0	3	3	3.9	5	4	4	0	1	11	11.9
at Syracuse	01/11/2022	*	40:00	4-9	.444	2-4	.500	4-8	.500	0	2	2	3.7	3	3	1	0	2	14	12.1
Louisville	01/15/2022	*	38:50	4-13	.308	1-5	.200	1-4	.250	1	3	4	3.8	1	4	2	0	2	10	11.9
Virginia	01/19/2022	*	31:07	3-7	.429	0-0	.000	4-5	.800	1	2	3	3.7	3	3	3	0	0	10	11.8
at Clemson	01/22/2022	*	30:37	3-9	.333	2-7	.286	2-2	1.000	0	3	3	3.7	4	3	3	0	0	10	11.7
Syracuse	01/25/2022	*	32:20	1-8	.125	0-5	.000	0-1	.000	1	1	2	3.6	3	2	4	1	0	2	11.2
at Boston College	01/30/2022	*	31:28	4-11	.364	1-2	.500	7-9	.778	4	1	5	3.7	3	2	1	1	1	16	11.5
at Wake Forest	02/02/2022	*	35:23	10-14	.714	2-3	.667	1-3	.333	1	2	3	3.6	5	2	2	0	2	23	12.0
Virginia Tech	02/05/2022	*	36:27	8-11	.727	5-7	.714	4-4	1.000	0	0	0	3.5	3	3	3	0	6	25	12.6
at Virginia Tech	02/07/2022	*	34:19	5-8	.625	2-3	.667	4-4	1.000	0	1	1	3.3	3	4	2	1	2	16	12.7
Totals		21	758:35	91-220	.414	27-74	.365	84-130	.646	21	56	77	3.3	66	73	61	10	25	293	12.7

				Field G	oals	3-Poi	nt	F-Thro	ws		Rebo	lebounds					Scoring			
SEASON	TEAM	GP-GS	MIN/AVG	FG-FGA	FG%	3FG-3FGA	3FG%	FT-FTA	FT%	OFF	DEF	TOT	AVG	PF-FO	Α	TO	BLK	STL	PTS	AVG
2020-21	Pitt	22-5	449/20.4	51-110	.464	8-24	.333	36-73	.493	10	46	56	2.5	33-0	49	34	5	19	146	6.6
2021-22	Pitt	23-21	759/33.0	91-220	.414	27-74	.365	84-130	.646	21	56	77	3.3	66-4	73	61	10	25	293	12.7
TOT	AL	45-26	1207/26.8	142-330	.430	35-98	.357	120-203	.591	31	102	133	3.0	99-4	122	95	15	44	439	9.8

	CAREE	RHIGHS
Points	28, 2x; last vs. Jacksonville, 12/21/21	
FG	11, vs. Miami, 3/9/21	20+ Poin
FGA	16, vs. Miami, 3/9/21	Double-F
3FG	5, 2x; last vs. Virginia Tech, 2/5/22	5 or mor
3FGA	7, 2x; last vs. Virginia Tech, 2/5/22	4 or mor
FT	7, 4x; last at Boston College, 1/30/22	2 or mor
FTA	10, vs. Jacksonville, 12/21/21	2 or mor
Rebounds	7, 3x; last vs. UMBC, 11/27/21	20+ Minu
Off. Rebounds	4, at Boston College, 1/30/22	30+ Minu
Def. Rebounds	5, 4x; last vs. St. John's, 12/18/21	Dunks
Assists	8, vs. Syracuse, 1/16/21	Offensive
Steals	6, vs. Virginia Tech, 2/5/22	
Blocks	1, 11x; last at Boston College, 1/30/22	
Minutes	40, at Syracuse, 1/11/22	
		1

	2021-22	Career
20+ Point Games	4	5
Double-Figure Points	16	20
5 or more Rebounds	6	8
4 or more Assists	8	11
2 or more 3PT FG	7	10
2 or more Steals	8	12
20+ Minutes	22	35
30+ Minutes	20	25
Dunks	5	8
Offensive Fouls Drawn	5	13



NOAH COLLIER | #3

SO-1L • F • 6-8 • 210 Mullica Hills, N.J. • Westtown School [Pa.]



				Tot	al	3-Pointe	ers	Free th	rows	R	lebo	unds	,							
Opponent	Date	GS	MIN	FG-FGA	PCT	3FG-3FGA	PCT	FT-FTA	PCT	OFF I	DEF	TOT	AVG	PF	A ·	то	BLK S	STL F	PTS	AVG
The Citadel	11/09/2021		14:53	1-2	.500	0-0	.000	1-4	.250	2	1	3	3.0	2	0	0	1	0	3	3.0
at West Virginia	11/12/2021		06:10	0-0	.000	0-0	.000	0-0	.000	0	1	1	2.0	2	1	0	0	0	0	1.5
UNCW	11/16/2021		05:40	0-1	.000	0-0	.000	0-0	.000	0	1	1	1.7	0	0	0	0	0	0	1.0
Towson	11/19/2021		20:34	3-3	1.000	0-0	.000	1-3	.333	1	1	2	1.8	3	0	0	1	1	7	2.5
Vanderbilt	11/24/2021		17:03	0-0	.000	0-0	.000	0-0	.000	1	2	3	2.0	3	0	1	0	0	0	2.0
UMBC	11/27/2021		10:09	1-1	1.000	0-0	.000	0-0	.000	1	2	3	2.2	1	0	0	0	0	2	2.0
Minnesota	11/30/2021		05:02	1-1	1.000	0-0	.000	0-0	.000	0	1	1	2.0	0	0	0	0	0	2	2.0
at Virginia	12/03/2021		04:36	1-1	1.000	0-0	.000	0-2	.000	0	0	0	1.8	0	0	0	0	0	2	2.0
Colgate	12/09/2021		18:49	0-2	.000	0-0	.000	0-0	.000	4	2	6	2.2	3	1	1	0	0	0	1.8
Monmouth	12/12/2021		02:40	0-0	.000	0-0	.000	0-0	.000	0	0	0	2.0	0	0	0	0	0	0	1.6
at St. John's (NY)	12/18/2021		14:59	2-5	.400	0-0	.000	0-0	.000	2	0	2	2.0	0	0	1	1	0	4	1.8
Jacksonville	12/21/2021		08:26	0-1	.000	0-0	.000	0-0	.000	0	1	1	1.9	1	0	0	1	0	0	1.7
Notre Dame	12/28/2021		05:12	1-1	1.000	0-0	.000	0-0	.000	1	0	1	1.8	1	0	1	0	0	2	1.7
at Louisville	01/05/2022		20:34	1-2	.500	0-0	.000	2-5	.400	2	2	4	2.0	1	0	0	0	0	4	1.9
Boston College	01/08/2022		02:54	0-1	.000	0-0	.000	0-0	.000	0	1	1	1.9	0	0	0	0	0	0	1.7
at Syracuse	01/11/2022		02:42	0-0	.000	0-0	.000	0-0	.000	0	0	0	1.8	1	0	0	0	0	0	1.6
Louisville	01/15/2022		13:52	1-1	1.000	0-0	.000	0-0	.000	0	3	3	1.9	1	0	0	0	0	2	1.6
Virginia	01/19/2022		04:58	1-2	.500	0-0	.000	0-0	.000	0	2	2	1.9	1	0	1	0	0	2	1.7
at Clemson	01/22/2022		06:59	1-1	1.000	0-0	.000	0-0	.000	0	0	0	1.8	3	0	2	0	0	2	1.7
Syracuse	01/25/2022		04:40	0-0	.000	0-0	.000	0-0	.000	1	0	1	1.8	1	1	0	0	0	0	1.6
at Boston College	01/30/2022		11:28	0-0	.000	0-0	.000	0-0	.000	0	0	0	1.7	1	0	0	0	1	0	1.5
at Wake Forest	02/02/2022		04:34	0-1	.000	0-0	.000	1-2	.500	1	1	2	1.7	3	0	1	0	0	1	1.5
Virginia Tech	02/05/2022		13:41	1-1	1.000	0-0	.000	0-0	.000	0	2	2	1.7	2	0	0	0	0	2	1.5
at Virginia Tech	02/07/2022	*	18:39	1-3	.333	0-0	.000	0-1	.000	0	5	5	1.8	2	0	0	0	0	2	1.5
Totals		1	239:13	16-30	.533	0-0	.000	5-17	.294	16	28	44	1.8	32	3	8	4	2	37	1.5

				Field G	oals	3-Poii	nt	F-Thr	ows		Rebo	unds	5						Scor	ing
SEASON	TEAM	GP-GS	MIN/AVG	FG-FGA	FG%	3FG-3FGA	3FG%	FT-FTA	FT%	OFF	DEF	тот	AVG	PF-FO	Α	то	BLK	STL	PTS /	AVG
2020-21	Pitt	12-1	104/8.7	2-7	.286	0-0	.000	5-10	.500	5	10	15	1.3	11-0	4	3	2	2	9	8.0
2021-22	Pitt	24-1	239/10.0	16-30	.533	0-0	.000	5-17	.294	16	28	44	1.8	32-0	3	8	4	2	37	1.5
TOTA	AL	36-2	343/9.5	18-37	.486	0-0	.000	10-27	.370	21	38	59	1.6	43-0	7	11	6	4	46	1.3

	CAREE	RHIGHS
Points FG	7, vs. Towson 11/19/21 3. vs. Towson 11/19/21	Double-F
FGA	5, vs. 1dwsuii 11/12/21 5, vs. St. John's, 12/18/21	5 or mor
3FG 3FGA		3 or more
FTA FTA	2, 2x; last at Louisville, 1/5/22 5, at Louisville, 1/5/22	10+ Minu 20+ Minu
Rebounds Off. Rebounds	6, vs. Colgate, 12/9/21 4, vs. Colgate, 12/9/21	Dunks Offensive
Def. Rebounds	5, at Virginia Tech, 2/7/22	OHEHSIVE
Assists Steals	2, vs. Northern Illinois, 12/5/20 1, 4x; last at Boston College, 1/30/22	
Blocks Minutes	2, vs. Northern Illinois, 12/5/20 27, vs. Louisville, 12/22/20	

	2021-22	Career
Double-Figure Points	-	-
5 or more Rebounds	2	2
3 or more Assists	-	-
2 or more Steals	-	-
10+ Minutes	10	14
20+ Minutes	2	3
Dunks	7	7
Offensive Fouls Drawn	2	2



DAN OLADAPO | #4

SR-TR • F • 6-7 • 220 Bladensburg, Md. • Bladensburg / Oakland



	<u>- </u>			Tot	al	3-Pointe	ers	Free th	rows	ı	Rebo	unds	5							
Opponent	Date	GS	MIN	FG-FGA	PCT	3FG-3FGA	PCT	FT-FTA	PCT	OFF	DEF	тот	AVG	PF	Α	то	BLK	STL	PTS	AVG
The Citadel	11/09/2021		06:11	1-1	1.000	0-0	.000	0-0	.000	0	0	0	0.0	0	0	1	0	1	2	2.0
at West Virginia	11/12/2021		15:33	4-4	1.000	0-0	.000	0-2	.000	2	1	3	1.5	0	0	2	0	0	8	5.0
UNCW	11/16/2021	*	28:29	3-5	.600	0-0	.000	3-4	.750	4	1	5	2.7	0	1	3	0	1	9	6.3
Towson	11/19/2021	*	24:09	4-4	1.000	0-0	.000	3-4	.750	0	4	4	3.0	3	2	3	0	0	11	7.5
Vanderbilt	11/24/2021	*	22:40	2-5	.400	0-0	.000	1-2	.500	2	1	3	3.0	0	0	1	0	0	5	7.0
UMBC	11/27/2021	*	05:14	0-0	.000	0-0	.000	0-0	.000	0	0	0	2.5	0	0	1	0	0	0	5.8
Minnesota	11/30/2021		02:18	1-1	1.000	0-0	.000	0-0	.000	0	0	0	2.1	0	0	1	0	0	2	5.3
at Virginia	12/03/2021		14:19	3-3	1.000	0-0	.000	0-0	.000	2	2	4	2.4	1	0	1	0	0	6	5.4
Colgate	12/09/2021		11:15	0-0	.000	0-0	.000	2-2	1.000	0	2	2	2.3	2	1	2	1	0	2	5.0
Monmouth	12/12/2021		05:56	0-0	.000	0-0	.000	1-2	.500	0	3	3	2.4	1	0	0	0	0	1	4.6
at St. John's (NY)	12/18/2021		03:22	0-0	.000	0-0	.000	0-0	.000	1	0	1	2.3	1	0	2	0	0	0	4.2
Jacksonville	12/21/2021		02:44	0-0	.000	0-0	.000	0-0	.000	1	1	2	2.3	1	0	0	0	0	0	3.8
Virginia	01/19/2022		10:14	2-2	1.000	0-0	.000	0-0	.000	2	0	2	2.2	0	0	1	0	1	4	3.8
at Clemson	01/22/2022		06:47	0-0	.000	0-0	.000	0-2	.000	0	0	0	2.1	1	0	1	0	0	0	3.6
Virginia Tech	02/05/2022		00:39	0-0	.000	0-0	.000	0-0	.000	0	0	0	1.9	0	0	0	0	0	0	3.3
Totals		4	159:50	20-25	.800	0-0	.000	10-18	.556	14	15	29	1.9	10	4	19	1	3	50	3.3

					Field G	oals	3-Poi	nt	F-Thro	ws		Rebo	unds					Scoring			
SEA	SON	TEAM	GP-GS	MIN/AVG	FG-FGA	FG%	3FG-3FGA	3FG%	FT-FTA	FT%	OFF	DEF	TOT	AVG	PF-FO	Α	TO	BLK	STL	PTS	AVG
201	9-20	Oak	33-24	871/26.4	113-206	.549	0-3	.000	78-131	.595	83	124	207	6.3	59-1	42	63	7	22	304	9.2
202	0-21	Oak	30-30	1015/33.8	160-281	.569	0-1	.000	66-124	.532	114	149	263	8.8	58-1	51	73	7	32	386	12.9
202	1-22	Pitt	15-4	160/10.7	20-25	.800	0-0	.000	10-18	.556	14	15	29	1.9	10-0	4	19	1	3	50	3.3
тот	AL FC	R Pitt	15-4	160/10.7	20-25	.800	0-0	.000	10-18	.556	14	15	29	1.9	10-0	4	19	1	3	50	3.3
	TOTA	\L	78-58	2046/26.2	293-512	.572	0-4	.000	154-273	.564	211	288	499	6.4	127-2	97	155	15	57	740	9.5

Points FG	25, at Robert Morris, 2/12/21 11, at Milwaukee, 2/20/21
FGA	20, at Youngstown St., 3/2/21
3FG	<u>-</u>
3FGA	1, 4x; last at Michigan, 11/29/21
FT	9, 2x; last at Robert Morris, 2/12/21
FTA	14, vs. Goshen, 11/5/19
Rebounds	20, at Robert Morris, 2/12/21
Off. Rebounds	9, at UIC, 12/19/20
Def. Rebounds	14, at Robert Morris, 2/12/21
Assists	5, vs. Goshen, 11/5/19
Steals	4, at UIC, 12/19/20
Blocks	2, 2x; last at Milwaukee, 2/20/21
Minutes	48, vs. Green Bay, 2/23/20

	2021-22	Career
Double-Figure Points	1	6
Double-Figure Rebounds	-	15
5 or more Rebounds	1	49
4 or more Assists	2	4
2 or more Steals	9	12
20+ Minutes	3	59
30+ Minutes	-	34



NATE SANTOS | #5

FR-HS • F • 6-7 • 190

Geneva, III. • Loomis Chaffee School [Conn.]



				Tot	al	3-Point	ers	Free th	irows											
Opponent	Date	GS	MIN	FG-FGA	PCT	3FG-3FGA	PCT	FT-FTA	PCT	OFF	DEF	тот	AVG	PF	Α	то	BLK	STL	PTS	AVG
The Citadel	11/09/2021	*	27:37	2-8	.250	1-6	.167	0-0	.000	1	1	2	2.0	2	3	0	0	0	5	5.0
at West Virginia	11/12/2021	*	33:09	2-5	.400	1-3	.333	0-0	.000	1	5	6	4.0	2	1	4	0	2	5	5.0
UNCW	11/16/2021	*	19:06	3-3	1.000	0-0	.000	0-0	.000	0	3	3	3.7	2	1	1	0	0	6	5.3
Towson	11/19/2021	*	37:12	4-9	.444	4-8	.500	2-2	1.000	2	6	8	4.8	2	1	1	1	2	14	7.5
Vanderbilt	11/24/2021	*	33:27	5-14	.357	1-8	.125	0-1	.000	2	4	6	5.0	1	1	1	0	1	11	8.2
UMBC	11/27/2021	*	18:52	0-3	.000	0-2	.000	2-3	.667	0	1	1	4.3	1	2	1	0	1	2	7.2
Minnesota	11/30/2021		05:47	0-1	.000	0-1	.000	0-0	.000	1	0	1	3.9	0	0	0	0	0	0	6.1
at Virginia	12/03/2021		17:22	1-4	.250	1-1	1.000	0-0	.000	0	1	1	3.5	0	0	0	0	1	3	5.8
Colgate	12/09/2021		11:50	3-5	.600	0-1	.000	0-0	.000	1	2	3	3.4	0	0	0	0	0	6	5.8
Monmouth	12/12/2021		08:39	0-5	.000	0-2	.000	0-0	.000	0	2	2	3.3	1	0	0	0	1	0	5.2
at St. John's (NY)	12/18/2021		03:37	0-0	.000	0-0	.000	0-0	.000	0	2	2	3.2	1	0	1	0	0	0	4.7
Jacksonville	12/21/2021		05:10	0-2	.000	0-1	.000	0-0	.000	1	0	1	3.0	0	0	0	0	0	0	4.3
at Syracuse	01/11/2022		08:53	2-3	.667	2-3	.667	0-0	.000	1	2	3	3.0	0	0	2	0	0	6	4.5
Louisville	01/15/2022		08:40	0-1	.000	0-1	.000	0-0	.000	0	1	1	2.9	0	0	0	0	0	0	4.1
Virginia	01/19/2022		08:36	1-3	.333	0-1	.000	0-0	.000	0	0	0	2.7	1	0	0	0	0	2	4.0
at Clemson	01/22/2022		06:26	0-0	.000	0-0	.000	0-0	.000	0	0	0	2.5	0	0	0	0	0	0	3.8
Syracuse	01/25/2022		05:36	0-2	.000	0-2	.000	0-0	.000	0	1	1	2.4	0	1	0	0	0	0	3.5
at Boston College	01/30/2022		01:23	0-0	.000	0-0	.000	0-0	.000	0	0	0	2.3	0	0	0	0	0	0	3.3
at Wake Forest	02/02/2022		06:18	1-4	.250	0-1	.000	1-2	.500	2	1	3	2.3	0	0	0	0	0	3	3.3
at Virginia Tech	02/07/2022		02:28	0-1	.000	0-0	.000	0-0	.000	0	0	0	2.2	0	0	0	0	0	0	3.2
Totals		6	270:07	24-73	.329	10-41	.244	5-8	.625	12	32	44	2.2	13	10	11	1	8	63	3.2

				Field G	ioals	3-Poii	nt	F-Thr	ows		Rebo	unds	6						Sco	ring
SEASON	TEAM	GP-GS	MIN/AVG	FG-FGA	FG%	3FG-3FGA	3FG%	FT-FTA	FT%	OFF	DEF	тот	AVG	PF-FO	Α	то	BLK	STL	PTS	AVG
2021-22	Pitt	20-6	270/13.5	24-73	.329	10-41	.244	5-8	.625	12	32	44	2.2	13-0	10	11	1	8	63	3.2
TOTA	AL	20-6	270/13.5	24-73	.329	10-41	.244	5-8	.625	12	32	44	2.2	13-0	10	11	1	8	63	3.2

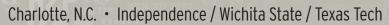
Points	14, vs. Towson, 11/19/21
FG	5, vs. Vanderbilt, 11/24/21
FGA	14, vs. Vanderbilt, 11/24/21
3FG	4, vs. Towson, 11/19/21
3FGA	8, 2x; last vs. Vanderbilt, 11/24/21
FT	2, 2x; last vs. UMBC, 11/27/21
FTA	3, vs. UMBC, 11/27/21
Rebounds	8, vs. Towson, 11/19/21
Off. Rebounds	2, 3x; last at Wake Forest, 2/2/22
Def. Rebounds	6, vs. Towson, 11/19/21
Assists	3, vs. The Citadel, 11/9/21
Steals	2, 2x; last vs. Towson, 11/19/21
Blocks	1, vs. Towson, 11/19/21
Minutes	37, vs. Towson, 11/19/21

	2021-22	Career
Double-Figure Points	2	2
Double-Figure Rebounds	-	-
5 or more Rebounds	3	3
2 or more 3PT FG	2	2
2 or more Blocks	-	-
2 or more Steals	2	2
20+ Minutes	4	4
30+ Minutes	3	3
Dunks	1	1



JAMRIUS BURTON | #11

SR-TR • G • 6-4 • 205





				Tota	I	3-Point	ers	Free th	irows	-			5							
Opponent	Date	GS	MIN	FG-FGA	PCT	3FG-3FGA	PCT	FT-FTA	PCT	OFF	DEF	гот	AVG	PF	Α	то	BLK S	STL	PTS	AVG
UNCW	11/16/2021		25:10	3-9	.333	1-1	1.000	0-0	.000	0	1	1	1.0	4	0	0	0	0	7	7.0
Towson	11/19/2021		28:41	4-12	.333	0-2	.000	3-4	.750	0	4	4	2.5	1	4	0	0	0	11	9.0
Vanderbilt	11/24/2021		27:56	4-9	.444	0-2	.000	1-3	.333	0	2	2	2.3	1	2	1	0	1	9	9.0
UMBC	11/27/2021		29:50	2-11	.182	1-4	.250	2-2	1.000	0	1	1	2.0	4	6	2	0	1	7	8.5
Minnesota	11/30/2021	*	29:55	2-11	.182	0-3	.000	2-2	1.000	0	1	1	1.8	2	3	1	0	0	6	8.0
at Virginia	12/03/2021	*	38:59	4-12	.333	1-2	.500	2-2	1.000	0	3	3	2.0	1	4	1	0	0	11	8.5
Colgate	12/09/2021	*	36:59	5-13	.385	1-3	.333	2-2	1.000	2	3	5	2.4	1	1	2	1	0	13	9.1
Monmouth	12/12/2021	*	34:34	7-12	.583	1-2	.500	0-0	.000	0	1	1	2.3	2	1	3	0	2	15	9.9
at St. John's (NY)	12/18/2021	*	37:07	5-13	.385	1-2	.500	9-10	.900	0	4	4	2.4	1	0	5	0	1	20	11.0
Jacksonville	12/21/2021	*	39:11	4-14	.286	2-9	.222	2-2	1.000	1	5	6	2.8	0	2	2	0	2	12	11.1
Notre Dame	12/28/2021	*	34:53	7-12	.583	1-1	1.000	0-0	.000	0	4	4	2.9	2	2	2	0	2	15	11.5
at Louisville	01/05/2022	*	37:22	5-14	.357	2-3	.667	9-9	1.000	2	4	6	3.2	1	2	1	0	1	21	12.3
Boston College	01/08/2022	*	40:00	3-10	.300	2-5	.400	6-6	1.000	1	4	5	3.3	2	3	1	1	1	14	12.4
at Syracuse	01/11/2022	*	38:32	5-10	.500	2-6	.333	2-2	1.000	0	0	0	3.1	4	2	2	0	1	14	12.5
Louisville	01/15/2022	*	39:45	8-13	.615	0-1	.000	4-4	1.000	1	7	8	3.4	2	4	2	0	1	20	13.0
Virginia	01/19/2022	*	40:00	4-7	.571	0-0	.000	4-6	.667	0	4	4	3.4	2	1	1	1	0	12	12.9
at Clemson	01/22/2022	*	31:37	4-8	.500	2-3	.667	0-0	.000	2	5	7	3.6	5	2	2	0	2	10	12.8
Syracuse	01/25/2022	*	39:31	6-14	.429	3-9	.333	6-6	1.000	0	6	6	3.8	1	5	1	1	2	21	13.2
at Boston College	01/30/2022	*	33:33	7-15	.467	0-2	.000	1-3	.333	1	3	4	3.8	2	0	1	0	2	15	13.3
at Wake Forest	02/02/2022	*	34:30	4-11	.364	0-1	.000	2-2	1.000	1	0	1	3.7	4	5	4	0	3	10	13.2
Virginia Tech	02/05/2022	*	39:07	9-13	.692	0-0	.000	3-4	.750	1	5	6	3.8	1	4	2	0	0	21	13.5
at Virginia Tech	02/07/2022	*	32:19	0-5	.000	0-0	.000	0-0	.000	0	3	3	3.7	2	2	0	0	0	0	12.9
Totals		18	769:31	102-248	.411	20-61	.328	60-69	.870	12	70	82	3.7	45	55	36	4	22	284	12.9

				Field G	oals	3-Poi	nt	F-Thro	ws	Rebounds					Sco	ring				
SEASON	TEAM	GP-GS	MIN/AVG	FG-FGA	FG%	3FG-3FGA	3FG%	FT-FTA	FT%	OFF	DEF	TOT	AVG	PF-FO	Α	то	BLK	STL	PTS	AVG
2018-19	WSU	37-28	891/24.1	78-200	.390	10-38	.263	55-77	.714	42	84	126	3.4	72-0	126	68	3	19	221	6.0
2019-20	WSU	30-24	816/27.2	113-257	.440	24-63	.381	59-90	.656	40	64	104	3.5	51-0	102	66	4	24	309	10.3
2020-21	TTU	23-4	433/18.8	38-94	.404	10-30	.333	14-19	.737	16	25	41	1.8	29-1	28	26	2	19	100	4.3
2021-22	Pitt	22-18	770/35.0	102-248	.411	20-61	.328	60-69	.870	12	70	82	3.7	45-1	55	36	4	22	284	12.9
TOTAL FO	OR Pitt	22-18	770/35.0	102-248	.411	20-61	.328	60-69	.870	12	70	82	3.7	45-1	55	36	4	22	284	12.9
TOT	AL	112-74	2909/26.0	331-799	.414	64-192	.333	188-255	.737	110	243	353	3.2	197-2	311	196	13	84	914	8.2

Points	21, 3x; last vs. Virginia Tech, 2/5/22
FG	9, vs. Virginia Tech, 2/5/22
FGA	15, at Boston College, 1/30/22
3FG	4, vs. UT Martin, 11/16/19
3FGA	9, 2x; last vs. Syracuse, 1/25/22
FT	9, 2x; last at Louisville, 1/5/22
FTA	10, 2x; last vs. St. John's, 12/18/21
Rebounds	8, 6x; last vs. Louisville, 1/15/22
Off. Rebounds	5, vs. Oral Roberts, 12/19/18
Def. Rebounds	7, 2x; last vs. Louisville, 1/15/22
Assists	11, at Oklahoma St., 12/8/19
Steals	3, 4x; last at Wake Forest, 2/2/22
Blocks	1, 13x; last vs. Syracuse, 1/25/22
Minutes	40, 3x; last vs. Virginia, 1/19/22

	2021-22	Career
Double-Figure Points	17	44
20 + point games	3	3
3 or more 3PT Field Goals	1	4
5 or more Rebounds	8	26
4 or more Assists	7	38
2 or more Steals	6	22
20+ Minutes	21	86
30+ Minutes	18	42
40+ Minutes	3	3



ITHIEL HORTON | #12

R-JR-2L • G • 6-3 • 200 Vauxhall, N.J. • Roselle Catholic / Delaware



				Tota	al	3-Pointers		Free th	F	Rebo	unds	6								
Opponent	Date	GS	MIN	FG-FGA	PCT	3FG-3FGA	PCT	FT-FTA	PCT	OFF	DEF	TOT	AVG	PF	Α	TO I	BLK	STL	PTS	AVG
at Louisville	01/05/2022		27:38	5-9	.556	3-5	.600	0-0	.000	1	3	4	4.0	2	1	2	0	1	13	13.0
at Boston College	01/30/2022		22:46	4-12	.333	3-7	.429	0-0	.000	1	2	3	3.5	1	1	2	0	2	11	12.0
at Wake Forest	02/02/2022		18:19	1-5	.200	0-1	.000	2-2	1.000	0	2	2	3.0	0	1	3	0	3	4	9.3
Virginia Tech	02/05/2022		20:14	0-3	.000	0-1	.000	0-0	.000	0	1	1	2.5	1	1	1	0	2	0	7.0
at Virginia Tech	02/07/2022		19:34	1-4	.250	1-4	.250	1-2	.500	0	2	2	2.4	0	1	0	0	0	4	6.4
Totals		0	108:31	11-33	.333	7-18	.389	3-4	.750	2	10	12	2.4	4	5	8	0	8	32	6.4

				Field G	oals	3-Poi	nt	F-Thr	ows								Sco	ring		
SEASON	TEAM	GP-GS	MIN/AVG	FG-FGA	FG%	3FG-3FGA	3FG%	FT-FTA	FT%	OFF	DEF	TOT	AVG	PF-FO	Α	то	BLK	STL	PTS	AVG
2018-19	UD	33-23	1076/32.6	151-349	.433	79-193	.409	55-70	.786	14	89	103	3.1	71-0	52	47	4	33	436	13.2
2020-21	Pitt	22-18	589/26.8	72-189	.381	43-116	.371	9-12	.750	8	43	51	2.3	34-0	35	24	3	12	196	8.9
2021-22	Pitt	5-0	109/21.7	11-33	.333	7-18	.389	3-4	.750	2	10	12	2.4	4-0	5	8	0	8	32	6.4
TOTAL FO	OR Pitt	27-18	698/25.8	83-222	.374	50-134	.373	12-16	.750	10	53	63	2.3	38-0	40	32	3	20	228	8.4
TOTA	AL	60-41	1774/29.6	234-571	.410	129-327	.394	67-86	.779	24	142	166	2.8	109-0	92	79	7	53	664	11.1

Points	21 at UNICW 1/10/10
	31, at UNCW, 1/10/19
FG	10, at UNCW, 1/10/19
FGA	17, 2x; last vs. Navy, 12/5/18
3FG	9, at UNCW, 1/10/19
3FGA	13, at UNCW, 1/10/19
FT	7, vs. Louisiana Tech, 11/26/18
FTA	7, 2x; last vs. William & Mary, 1/3/19
Rebounds	6, 3x; last vs. Syracuse, 1/16/21
Off. Rebounds	2, 3x; last at Northwestern, 2/9/20
Def. Rebounds	6, 3x; last vs. Syracuse, 1/16/21
Assists	6, vs. Delaware State, 12/19/18
Steals	4, at William & Mary, 2/2/19
Blocks	1, 6x; last vs. Louisville, 12/22/20
Minutes	50, at Columbia, 12/2/18

	2021-22	Career
30+ Point Games	-	1
20+ Point Games	-	8
Double-Figure Points	2	34
3 or more 3pt FG	2	25
5 or more Rebounds	-	9
4 or more Assists	-	6
2 or more Steals	3	16
20+ Minutes	4	52
30+ Minutes	-	31
40+ Minutes	-	4
Charges Drawn	-	-



MOUHAMADOU GUEYE | #15

GR-TR • F • 6-9 • 210 Staten Island, N.Y. • Curtis / Stony Brook



				Tota	al	3-Point	ers	Free t	hrows	Rebounds										
Opponent	Date	GS	MIN	FG-FGA	PCT	3FG-3FGA	PCT	FT-FTA	PCT	OFF	DEF	TOT	AVG	PF	Α	то	BLK	STL	PTS	AVG
The Citadel	11/09/2021	*	21:51	0-5	.000	0-2	.000	2-3	.667	1	7	8	8.0	3	0	1	0	0	2	2.0
at West Virginia	11/12/2021	*	32:12	5-9	.556	0-1	.000	0-0	.000	0	4	4	6.0	3	2	6	3	1	10	6.0
UNCW	11/16/2021		07:02	0-1	.000	0-0	.000	1-2	.500	1	3	4	5.3	1	0	1	2	0	1	4.3
Towson	11/19/2021		05:52	0-1	.000	0-1	.000	0-0	.000	0	2	2	4.5	4	1	1	1	0	0	3.3
Vanderbilt	11/24/2021		15:46	3-4	.750	0-0	.000	0-0	.000	2	4	6	4.8	0	0	3	0	1	6	3.8
UMBC	11/27/2021		30:31	5-9	.556	4-8	.500	0-0	.000	1	5	6	5.0	3	1	2	1	0	14	5.5
Minnesota	11/30/2021	*	34:13	1-5	.200	0-2	.000	0-0	.000	3	8	11	5.9	2	2	1	1	0	2	5.0
at Virginia	12/03/2021	*	25:41	2-6	.333	1-2	.500	3-4	.750	2	4	6	5.9	3	1	1	2	0	8	5.4
Colgate	12/09/2021	*	27:37	3-9	.333	1-3	.333	3-3	1.000	1	5	6	5.9	2	0	1	2	0	10	5.9
Monmouth	12/12/2021	*	12:45	1-3	.333	0-1	.000	2-2	1.000	0	2	2	5.5	2	0	1	1	0	4	5.7
at St. John's (NY)	12/18/2021	*	34:33	4-8	.500	1-3	.333	6-6	1.000	3	3	6	5.5	3	1	1	3	0	15	6.5
Jacksonville	12/21/2021	*	36:19	6-10	.600	2-3	.667	1-2	.500	4	8	12	6.1	1	4	0	4	0	15	7.3
Notre Dame	12/28/2021	*	33:48	5-12	.417	3-6	.500	1-2	.500	2	3	5	6.0	3	3	1	2	0	14	7.8
at Louisville	01/05/2022	*	31:17	6-12	.500	2-7	.286	1-1	1.000	0	1	1	5.6	5	0	0	3	0	15	8.3
Boston College	01/08/2022	*	33:44	2-5	.400	2-3	.667	0-0	.000	1	4	5	5.6	4	2	2	0	0	6	8.1
at Syracuse	01/11/2022	*	36:53	5-12	.417	1-4	.250	3-4	.750	4	6	10	5.9	4	4	3	0	2	14	8.5
Louisville	01/15/2022	*	38:46	4-12	.333	2-7	.286	0-0	.000	1	7	8	6.0	3	2	3	4	2	10	8.6
Virginia	01/19/2022	*	24:46	3-6	.500	0-2	.000	2-2	1.000	1	5	6	6.0	4	1	0	1	1	8	8.6
at Clemson	01/22/2022	*	27:06	1-6	.167	1-3	.333	0-0	.000	1	2	3	5.8	4	0	3	5	2	3	8.3
Syracuse	01/25/2022	*	37:45	6-16	.375	1-5	.200	6-6	1.000	2	8	10	6.1	3	2	0	3	0	19	8.8
at Boston College	01/30/2022	*	34:32	2-5	.400	1-3	.333	0-0	.000	3	6	9	6.2	2	0	0	2	0	5	8.6
at Wake Forest	02/02/2022	*	29:36	3-9	.333	3-6	.500	0-0	.000	3	0	3	6.0	4	1	1	2	1	9	8.6
Virginia Tech	02/05/2022	*	34:57	3-8	.375	2-6	.333	5-6	.833	0	5	5	6.0	4	1	4	1	2	13	8.8
at Virginia Tech	02/07/2022	*	36:36	5-8	.625	5-7	.714	0-0	.000	0	4	4	5.9	1	0	3	4	1	15	9.1
Totals		20	684:09	75-181	.414	32-85	.376	36-43	.837	36	106	142	5.9	68	28	39	47	13	218	9.1

				Field G	oals	3-Poi	nt	F-Thro	ws		Rebo	unds						Scoring		
SEASON	TEAM	GP-GS	MIN/AVG	FG-FGA	FG%	3FG-3FGA	3FG%	FT-FTA	FT%	OFF	DEF	TOT	AVG	PF-FO	Α	то	BLK	STL	PTS	AVG
2019-20	SBU	33-8	817/24.7	85-191	.445	13-43	.302	49-69	.710	39	171	210	6.4	84-1	49	50	65	14	232	7.0
2020-21	SBU	21-16	555/26.4	72-168	.429	10-29	.345	50-69	.725	34	116	150	7.1	52-0	43	53	65	17	204	9.7
2021-22	Pitt	24-20	684/28.5	75-181	.414	32-85	.376	36-43	.837	36	106	142	5.9	68-1	28	39	47	13	218	9.1
TOTAL FO	OR Pitt	24-20	684/28.5	75-181	.414	32-85	.376	36-43	.837	36	106	142	5.9	68-1	28	39	47	13	218	9.1
TOT	ΔL	78-44	2056/26.4	232-540	.430	55-157	.350	135-181	.746	109	393	502	6.4	204-2	120	142	177	44	654	8.4

Points	19, vs. Syracuse, 1/25/22
FG	7, at St. John's, 12/6/20
FGA	16, 2x; last vs. Syracuse, 1/25/22
3FG	5, at Virginia Tech, 2/7/22
3FGA	8, vs. UMBC, 11/27/21
FT	7, 2x; last at Vermont, 2/14/21
FTA	8, at Vermont, 2/14/21
Rebounds	14, 2x; last vs. Hartford, 1/30/21
Off. Rebounds	6, vs. UMass Lowell, 2/27/21
Def. Rebounds	11, at NJIT, 1/24/21
Assists	7, 2x; last vs. Point Park, 12/15/20
Steals	4, vs. Point Park, 12/15/20
Blocks	8, vs. UMBC, 2/7/21
Minutes	39, vs. Louisville, 1/15/22

	2021-22	Career
Double-Figure Points	12	29
Double-Figure Rebounds	4	13
5 or more Rebounds	15	57
2 or more Blocks	14	49
2 or more Steals	4	11
4 or more Assists	2	8
20+ Minutes	20	64
30+ Minutes	13	32



JOHN HUGLEY | #23

SO-HS • F • 6-9 • 240 Cleveland, Ohio • Brush



				Tota	I	3-Point	ers	Free th	rows		Rebo	unds	;							
Opponent	Date	GS	MIN	FG-FGA	PCT	3FG-3FGA	PCT	FT-FTA	PCT	OFF	DEF	TOT	AVG	PF	Α	то	BLK	STL	PTS	AVG
The Citadel	11/09/2021	*	34:41	10-20	.500	0-3	.000	7-13	.538	5	5	10	10.0	2	2	2	1	1	27	27.0
at West Virginia	11/12/2021	*	24:06	7-10	.700	1-1	1.000	2-2	1.000	2	4	6	8.0	3	2	3	0	0	17	22.0
UNCW	11/16/2021	*	34:20	4-11	.364	0-2	.000	5-5	1.000	4	7	11	9.0	1	3	2	0	1	13	19.0
Towson	11/19/2021	*	19:13	2-6	.333	0-1	.000	3-5	.600	3	2	5	8.0	2	0	2	0	0	7	16.0
Vanderbilt	11/24/2021	*	21:23	0-6	.000	0-2	.000	1-2	.500	1	3	4	7.2	3	2	2	0	0	1	13.0
UMBC	11/27/2021	*	29:51	8-10	.800	0-0	.000	5-7	.714	2	5	7	7.2	4	1	4	0	0	21	14.3
Minnesota	11/30/2021	*	34:58	9-16	.563	1-1	1.000	6-11	.545	5	9	14	8.1	3	0	3	1	1	25	15.9
at Virginia	12/03/2021	*	35:24	2-11	.182	1-5	.200	7-8	.875	1	2	3	7.5	4	1	2	0	0	12	15.4
Colgate	12/09/2021	*	21:11	8-13	.615	0-2	.000	6-8	.750	3	4	7	7.4	4	1	2	2	2	22	16.1
Monmouth	12/12/2021	*	37:13	4-12	.333	0-0	.000	6-9	.667	5	8	13	8.0	1	2	3	1	0	14	15.9
at St. John's (NY)	12/18/2021	*	25:01	2-7	.286	0-1	.000	3-4	.750	3	5	8	8.0	3	2	3	2	0	7	15.1
Jacksonville	12/21/2021	*	30:37	1-8	.125	0-2	.000	6-8	.750	2	7	9	8.1	3	2	1	0	1	8	14.5
Notre Dame	12/28/2021	*	34:17	5-10	.500	0-0	.000	8-9	.889	0	6	6	7.9	3	3	1	0	3	18	14.8
at Louisville	01/05/2022	*	19:24	4-7	.571	0-2	.000	3-5	.600	1	6	7	7.9	4	1	4	0	1	11	14.5
Boston College	01/08/2022	*	37:06	8-13	.615	1-1	1.000	15-20	.750	6	7	13	8.2	4	1	7	1	2	32	15.7
at Syracuse	01/11/2022	*	28:05	1-6	.167	0-0	.000	6-8	.750	3	5	8	8.2	4	0	3	0	0	8	15.2
Louisville	01/15/2022	*	25:55	6-10	.600	0-0	.000	7-9	.778	0	7	7	8.1	2	1	2	1	2	19	15.4
Virginia	01/19/2022	*	35:02	7-14	.500	1-2	.500	8-9	.889	1	6	7	8.1	3	0	7	0	0	23	15.8
at Clemson	01/22/2022	*	31:29	4-12	.333	0-3	.000	7-8	.875	3	5	8	8.1	0	0	4	0	1	15	15.8
Syracuse	01/25/2022	*	35:20	3-11	.273	0-0	.000	5-7	.714	8	10	18	8.6	1	2	3	1	0	11	15.6
at Boston College	01/30/2022	*	28:32	3-10	.300	0-2	.000	3-7	.429	1	4	5	8.4	1	2	8	0	3	9	15.2
at Wake Forest	02/02/2022	*	33:21	7-12	.583	0-1	.000	3-4	.750	2	10	12	8.5	3	0	1	0	1	17	15.3
Virginia Tech	02/05/2022	*	28:38	1-4	.250	0-1	.000	0-0	.000	1	3	4	8.3	1	1	4	0	0	2	14.7
at Virginia Tech	02/07/2022		21:21	1-4	.250	0-1	.000	0-0	.000	0	3	3	8.1	2	0	5	0	0	2	14.2
Totals		23	706:30	107-243	.440	5-33	.152	122-168	.726	62	133	195	8.1	61	29	78	10	19	341	14.2

				Field G	oals	3-Poir	nt	F-Thro	ws		Rebo	unds					Scoring			
SEASON	TEAM	GP-GS	MIN/AVG	FG-FGA	FG%	3FG-3FGA	3FG%	FT-FTA	FT%	OFF	DEF	TOT	AVG	PF-FO	Α	то	BLK	STL	PTS	AVG
2020-21	Pitt	7-1	103/14.8	15-38	.395	0-2	.000	6-10	.600	12	18	30	4.3	17-0	3	8	1	2	36	5.1
2021-22	Pitt	24-23	706/29.4	107-243	.440	5-33	.152	122-168	.726	62	133	195	8.1	61-0	29	78	10	19	341	14.2
TOT	AL	31-24	810/26.1	122-281	.434	5-35	.143	128-178	.719	74	151	225	7.3	78-0	32	86	11	21	377	12.2

CAREER HIGHS

Points	32, vs. Boston College, 1/8/22
FG	10, vs. The Citadel, 11/9/21
FGA	20, vs. The Citadel, 11/9/21
3FG	1, 5x; last vs. Virginia, 1/19/22
3FGA	5, at Virginia, 12/3/21
FT	15, vs. Boston College, 1/8/22
FTA	20, vs. Boston College, 1/8/22
Rebounds	18, vs. Syracuse, 1/25/22
Off. Rebounds	8, vs. Syracuse, 1/25/22
Def. Rebounds	10, 2x; last at Wake Forest, 2/2/22
Assists	3, 2x; last vs. Notre Dame, 12/28/21
Steals	3, 2x; last at Boston College, 1/30/22
Blocks	2, 2x; last vs. St. John's, 12/18/21
Minutes	37, 2x; last vs. Boston College, 1/8/22

	2021-22	Career
Double-Figure Points	16	16
Double-Figure Rebounds	7	7
5 or more Rebounds	20	24
3 or more Assists	2	2
2 or more Steals	5	5
2 or more Blocks	2	2
20+ Minutes	22	24
30+ Minutes	13	13
Dunks	8	9
Offensive Fouls Drawn	1	1



WILLIAM JEFFRESS | #24

SO-1L • G/F • 6-7 • 205 Erie, Pa. • McDowell



				Tota	al	3-Point	ers	Free throws			Rebo	unds	5							
Opponent	Date	GS	MIN	FG-FGA	PCT	3FG-3FGA	PCT	FT-FTA	PCT	OFF	DEF	тот	AVG	PF	Α	то	BLK	STL	PTS	AVG
The Citadel	11/09/2021	*	32:54	1-10	.100	0-5	.000	2-2	1.000	4	3	7	7.0	1	2	0	0	0	4	4.0
at West Virginia	11/12/2021	*	34:25	2-4	.500	0-0	.000	4-6	.667	2	5	7	7.0	3	2	3	0	1	8	6.0
UNCW	11/16/2021	*	26:08	3-6	.500	0-0	.000	1-5	.200	3	6	9	7.7	4	0	5	0	3	7	6.3
Towson	11/19/2021	*	38:31	2-5	.400	0-3	.000	3-4	.750	2	4	6	7.3	0	4	0	1	0	7	6.5
Vanderbilt	11/24/2021	*	23:50	0-6	.000	0-2	.000	4-4	1.000	1	0	1	6.0	0	0	2	2	1	4	6.0
UMBC	11/27/2021	*	34:07	3-7	.429	3-6	.500	0-2	.000	1	7	8	6.3	2	1	0	0	1	9	6.5
Minnesota	11/30/2021	*	37:42	2-4	.500	1-2	.500	0-0	.000	0	5	5	6.1	1	0	1	0	1	5	6.3
at Virginia	12/03/2021	*	34:45	2-3	.667	2-2	1.000	0-0	.000	2	4	6	6.1	1	2	1	1	1	6	6.3
Colgate	12/09/2021	*	23:23	3-6	.500	0-1	.000	3-4	.750	1	2	3	5.8	4	2	0	0	2	9	6.6
Monmouth	12/12/2021	*	33:30	1-5	.200	0-2	.000	0-0	.000	2	2	4	5.6	2	1	1	0	0	2	6.1
at St. John's (NY)	12/18/2021	*	25:59	1-3	.333	1-1	1.000	1-2	.500	0	2	2	5.3	2	0	0	0	0	4	5.9
Jacksonville	12/21/2021	*	18:22	0-3	.000	0-3	.000	0-0	.000	0	1	1	4.9	1	0	1	2	2	0	5.4
Notre Dame	12/28/2021	*	37:23	1-6	.167	1-6	.167	2-4	.500	0	2	2	4.7	3	0	0	0	1	5	5.4
at Louisville	01/05/2022	*	19:42	0-0	.000	0-0	.000	1-2	.500	0	5	5	4.7	3	0	1	0	0	1	5.1
Boston College	01/08/2022	*	26:46	3-5	.600	0-2	.000	0-0	.000	0	4	4	4.7	1	1	2	1	1	6	5.1
at Syracuse	01/11/2022	*	23:47	0-5	.000	0-4	.000	3-4	.750	1	0	1	4.4	1	1	1	0	0	3	5.0
Louisville	01/15/2022		08:53	0-1	.000	0-1	.000	1-2	.500	1	1	2	4.3	0	1	0	0	0	1	4.8
Virginia	01/19/2022		13:47	0-1	.000	0-1	.000	0-0	.000	1	1	2	4.2	2	0	1	1	0	0	4.5
at Clemson	01/22/2022		19:31	1-3	.333	0-1	.000	0-0	.000	3	3	6	4.3	2	0	1	0	0	2	4.4
Syracuse	01/25/2022		08:42	0-1	.000	0-1	.000	0-0	.000	1	0	1	4.1	1	1	1	1	0	0	4.2
at Boston College	01/30/2022		05:40	0-2	.000	0-1	.000	0-0	.000	0	0	0	3.9	0	0	1	0	1	0	4.0
at Wake Forest	02/02/2022		06:22	0-0	.000	0-0	.000	0-0	.000	0	0	0	3.7	2	0	1	0	0	0	3.8
at Virginia Tech	02/07/2022		11:02	2-3	.667	2-3	.667	2-2	1.000	0	0	0	3.6	2	1	1	1	0	8	4.0
Totals		16	545:11	27-89	.303	10-47	.213	27-43	.628	25	57	82	3.6	38	19	24	10	15	91	4.0

				Field G	oals	3-Poi	nt	F-Thr	ows		Rebo	ounds	;					Scor	ring	
SEASO	I TEAM	GP-GS	MIN/AVG	FG-FGA	FG%	3FG-3FGA	3FG%	FT-FTA	FT%	OFF	DEF	TOT	AVG	PF-FO	Α	то	BLK	STL	PTS	AVG
2020-21	. Pitt	16-4	273/17.1	13-57	.228	3-20	.150	10-16	.625	14	21	35	2.2	22-0	11	7	4	6	39	2.4
2021-22	Pitt	23-16	545/23.7	27-89	.303	10-47	.213	27-43	.628	25	57	82	3.6	38-0	19	24	10	15	91	4.0
TOT	AL	39-20	818/21.0	40-146	.274	13-67	.194	37-59	.627	39	78	117	3.0	60-0	30	31	14	21	130	3.3

	CARFFI	R HIGHS
	OMMEEN	
Points	9, 2x; last vs. Colgate, 12/9/21	
FG	3, 7x; last vs. Boston College, 1/8/22	Double-F
FGA	11, at Northwestern, 2/9/20	5 or mor
3FG	3, vs. UMBC, 11/27/21	3 or mor
3FGA	6, 2x; last vs. Notre Dame, 12/28/21	2 or mor
FT	4, 3x; last vs. Vanderbilt, 11/24/21	2 or mor
FTA	6, at West Virginia, 11/12/21	2 or mor
Rebounds	9, vs. UNC Wilmington, 11/16/21	20+ Min
Off. Rebounds	4, 2x; last vs. The Citadel, 11/9/21	30+ Min
Def. Rebounds	7, vs. UMBC, 11/27/21	Dunks
Assists	4, vs. Towson, 11/19/21	Offensiv
Steals	3, vs. UNC Wilmington, 11/16/21	
Blocks	2, 3x; vs. Jacksonville, 12/21/21	
Minutes	39, vs. Towson, 11/19/21	

2020-21	Career
-	-
9	11
1	1
3	3
3	4
2	3
14	19
8	10
1	3
5	9
	9 1 3 3 2



ONYEBUCHI EZEAKUDO | #31

SR-2L • G • 6-0 • 180 Fort Wayne, Ind. • Homestead



				Total		3-Point	ers	Free throws		F	Rebo	unds	5							
Opponent	Date	GS	MIN	FG-FGA	PCT	3FG-3FGA	PCT	FT-FTA	PCT	OFF	DEF	тот	AVG	PF	Α	то	BLK S	TL	PTS	AVG
The Citadel	11/09/2021		22:39	0-0	.000	0-0	.000	0-0	.000	0	3	3	3.0	1	3	0	0	1	0	0.0
at West Virginia	11/12/2021		20:48	1-1	1.000	1-1	1.000	1-2	.500	0	1	1	2.0	1	3	4	0	0	4	2.0
UNCW	11/16/2021		13:16	0-1	.000	0-0	.000	0-2	.000	0	0	0	1.3	1	0	2	0	1	0	1.3
Towson	11/19/2021		01:26	0-0	.000	0-0	.000	0-0	.000	0	0	0	1.0	0	0	0	0	0	0	1.0
Vanderbilt	11/24/2021		02:56	0-0	.000	0-0	.000	0-0	.000	0	0	0	8.0	0	1	0	0	0	0	8.0
UMBC	11/27/2021		09:16	1-1	1.000	1-1	1.000	0-0	.000	0	0	0	0.7	0	0	0	0	0	3	1.2
Minnesota	11/30/2021		19:53	2-5	.400	1-3	.333	0-0	.000	0	0	0	0.6	1	3	0	0	0	5	1.7
at Virginia	12/03/2021	*	28:54	3-6	.500	2-4	.500	0-0	.000	1	2	3	0.9	2	1	2	0	0	8	2.5
Colgate	12/09/2021	*	26:49	2-3	.667	2-2	1.000	0-0	.000	0	2	2	1.0	3	1	1	1	1	6	2.9
Monmouth	12/12/2021	*	30:38	0-3	.000	0-3	.000	0-2	.000	1	1	2	1.1	2	0	3	0	2	0	2.6
at St. John's (NY)	12/18/2021		17:52	1-2	.500	1-2	.500	0-0	.000	1	2	3	1.3	2	2	0	0	1	3	2.6
Jacksonville	12/21/2021		21:15	0-2	.000	0-2	.000	1-2	.500	1	1	2	1.3	1	2	0	0	2	1	2.5
Notre Dame	12/28/2021		15:26	0-0	.000	0-0	.000	0-0	.000	0	2	2	1.4	1	1	1	0	0	0	2.3
at Louisville	01/05/2022		07:31	0-0	.000	0-0	.000	0-0	.000	1	1	2	1.4	0	1	0	0	0	0	2.1
Boston College	01/08/2022		26:53	0-1	.000	0-0	.000	0-0	.000	0	4	4	1.6	2	2	0	0	1	0	2.0
at Syracuse	01/11/2022		19:47	0-1	.000	0-1	.000	0-0	.000	0	1	1	1.6	2	0	0	0	0	0	1.9
Louisville	01/15/2022	*	23:39	1-4	.250	1-3	.333	0-0	.000	2	3	5	1.8	2	0	2	0	0	3	1.9
Virginia	01/19/2022	*	31:30	0-0	.000	0-0	.000	0-0	.000	0	0	0	1.7	1	3	1	0	1	0	1.8
at Clemson	01/22/2022	*	31:49	1-7	.143	1-5	.200	0-0	.000	1	0	1	1.6	0	1	2	0	0	3	1.9
Syracuse	01/25/2022	*	33:51	4-6	.667	3-4	.750	0-0	.000	0	3	3	1.7	1	1	1	0	3	11	2.4
at Boston College	01/30/2022	*	26:10	0-1	.000	0-1	.000	0-0	.000	2	4	6	1.9	0	1	0	0	0	0	2.2
at Wake Forest	02/02/2022	*	30:38	3-4	.750	2-3	.667	0-0	.000	0	3	3	2.0	1	4	0	0	2	8	2.5
Virginia Tech	02/05/2022	*	26:17	3-4	.750	2-3	.667	0-0	.000	0	0	0	1.9	2	1	1	0	1	8	2.7
at Virginia Tech	02/07/2022	*	23:42	0-4	.000	0-2	.000	0-0	.000	0	0	0	1.8	2	3	0	0	0	0	2.6
Totals		11	512:54	22-56	.393	17-40	.425	2-8	.250	10	33	43	1.8	28	34	20	1	16	63	2.6

				Field G	ioals	3-Poi	nt	F-Thr	ows	ı	Rebo	unds	5						Sco	ring
SEASON	TEAM	GP-GS	MIN/AVG	FG-FGA	FG%	3FG-3FGA	3FG%	FT-FTA	FT%	OFF	DEF	тот	AVG	PF-FO	Α	то	BLK	STL	PTS	AVG
2018-19	Pitt	2-0	5/2.4	0-1	.000	0-1	.000	0-0	.000	1	0	1	0.5	0-0	3	0	0	1	0	0.0
2019-20	Pitt	13-0	39/3.0	1-4	.250	0-2	.000	0-0	.000	2	4	6	0.5	1-0	3	3	0	4	2	0.2
2020-21	Pitt	9-1	44/4.8	4-5	.800	3-3	1.000	0-0	.000	0	3	3	0.3	5-0	5	4	0	3	11	1.2
2021-22	Pitt	24-11	513/21.4	22-56	.393	17-40	.425	2-8	.250	10	33	43	1.8	28-0	34	20	1	16	63	2.6
TOT	AL	48-12	600/12.5	27-66	.409	20-46	.435	2-8	.250	13	40	53	1.1	34-0	45	27	1	24	76	1.6

FGA 7, at Clemson, 1/22/22 3 of Syracuse, 1/25/22	GHS
FGA 7, at Clemson, 1/22/22 3 of 3 vs. Syracuse, 1/25/22	
3 vs Syracuso 1/25/22	or mor
3 vs Syracuse 1/25/22	or mor
	or mor
3FG∆ 5 at Clemson 1/22/22 1 —	or mor
I, ZX; last vs. Jacksonville, IZ/ZI/ZI	
7 IA 2. 4X. IdSt VS. JdCKSUIVIIIE. IZ/ZI/ZI I —	+ Minu
0, at boston conege, 1/30/22	+ Minu
Off. Rebounds 2, 2x; last at Boston College, 1/30/22 30	+ Minu
Def. Rebounds 4, 2x; last at Boston College, 1/30/22	
Assists 4, at Wake Forest, 2/2/22	
Steals 3, vs. Syracuse, 1/25/22	
Blocks 1, vs. Colgate, 12/9/21	
Minutes 34, vs. Syracuse, 1/25/22	

	2021-22	Career
5 or more Points	6	6
3 or more Rebounds	8	8
2 or more Steals	4	5
3 or more Assists	6	6
10+ Minutes	20	22
20+ Minutes	17	17
30+ Minutes	5	5



MAX AMADASUN | #35

SO-1L • C • 6-10 • 230 Dublin, Ireland • Our Saviour Lutheran [N.Y.]



			Tot	al	3-Pointe	ers	Free th	rows	F	Rebo	unds						
Opponent	Date	GS	MIN	FG-FGA	PCT	3FG-3FGA	PCT	FT-FTA	PCT	OFF	DEF	TOT AVG	PF A	A TO	BLK	STL	PTS AVG
Vanderbilt	11/24/2021		01:34	1-1	1.000	0-0	.000	0-0	.000	0	0	0.0	0	0 0	0	1	2 2.0
Jacksonville	12/21/2021		00:57	0-0	.000	0-0	.000	0-0	.000	0	0	0.0	0	0 0	0	0	0 1.0
Louisville	01/15/2022		00:13	0-0	.000	0-0	.000	0-0	.000	0	0	0.0	0	0 0	0	0	0 0.7
at Clemson	01/22/2022		01:32	0-0	.000	0-0	.000	0-0	.000	0	1	1 0.3	0	0 0	0	0	0 0.5
at Wake Forest	02/02/2022		00:59	0-0	.000	0-0	.000	0-0	.000	0	0	0 0.2	0	0 0	0	0	0 0.4
Totals		0	05:14	1-1	1.000	0-0	.000	0-0	.000	0	1	1 0.2	0	0 0	0	1	2 0.4

				Field G	ioals	3-Poi	nt	F-Thr	ows	Re	ebound	5						Scoring
SEASON	TEAM	GP-GS	MIN/AVG	FG-FGA	FG%	3FG-FGA	3FG%	FT-FTA	FT%	OFF D	EF TOT	AVG	PF-FO	AST	то в	LK S	TL	PTS AVG
2020-21	Pitt	4-0	12/3.0	1-5	.200	0-0	.000	0-0	.000	1	2 3	0.8	2-0	0	0	0	0	2 0.5
TOTA	۱L	4-0	12/3.0	1-5	.200	0-0	.000	0-0	.000	1	2 3	8.0	2-0	0	0	0	0	2 0.5

	CAREE	RHIGHS
Points	2, 2x; last vs. Vanderbilt, 11/24/21	
FG	1, 2x; last vs. Vanderbilt, 11/24/21	Double-F
FGA	4, vs. Notre Dame, 1/30/21	5 or mor
3FG	-	2 or mor
3FGA	-	2 or mor
FT	-	10+ Minu
FTA	-	20+ Minu
Rebounds	3, vs. Notre Dame, 1/30/21	Dunks
Off. Rebounds	1, vs. Notre Dame, 1/30/21	Offensive
Def. Rebounds	2, vs. Notre Dame, 1/30/21	
Assists	-	
Steals	1, vs. Vanderbilt, 11/24/21	
Blocks	-	
Minutes	5, vs. Notre Dame, 1/30/21	
	· · · · ·	

	2021-22	Career
Double-Figure Points	-	-
5 or more Rebounds	-	-
2 or more Blocks	-	
2 or more Steals	-	-
10+ Minutes	-	-
20+ Minutes	-	
Dunks	-	-
Offensive Fouls Drawn	-	-



JEFF CAPEL | DUKE '97

Head Coach • Fourth Season at Pitt (13th overall)

Overall Record: 210-174 (.547) Conference Record: 101-114 (.470)

BY THE NUMBERS

Team Accomplishments	
Overall record	210-174 (.547)
30-win seasons	1
25-win seasons	1
20-win seasons	3
20-win/10-league win seasons	2
10-win league seasons	4
National Achievements	
NCAA Tournament appearances	3
NCAA Tournament record	4-3
Sweet Sixteen appearances	1
Earned a high seed (1-4)	1
Total postseason appearances (NIT & NCAA)	4
Conference Achievements	
Total conference titles	2
Tournament	1
Regular Season	1
Regular season W-L	101-114 (.470)
ACC	18-49
Big 12	33-43
Colonial Athletic Conference	50-22
Conference Tournament W-L	12-11
ACC	2-3
Big 12	3-5
Colonial Athletic Conference	7-3
Tournament title game appearances	2
In The Associated Press Poll	
Weeks ranked	22
Highest ranking	2 (3x)
Highest failking Highest final ranking	7 (2009)
Weeks in the AP Top 10	1 (2009)
Record when ranked	33-9
necora mierrannea	33 /

Honors & Awards	
National Player of the Year	1 (Blake Griffin)
All-America selections	1
Conference Player of the Year	2
Conference Rookie of the Year	2
All-Conference selections	12
Conference All-Defensive Team selection	ons 1
Conference All-Freshman Team selection	ons 5
Academic All-Conference	16
In The NBA Draft	
First round draft picks (as a head coac	h) 2
Highest draft pick	No. 1 (Blake Griffin)
Lottery picks	1
Total draft picks	6
First round draft picks (as a head coac	h & ast. coach) 18
Highest draft pick	No. 1 (Blake Griffin)
Lottery picks	10
Total draft picks	27
On the Recruiting Trail	
McDonald's All-Americans signed	
(as a head coach)	4
McDonald's All-Americans signed	
(as a head coach & ast. coach)	23
Top 10 recruiting classes	
(as a head coach & ast. coach)	6

CAPEL RECORD WHEN

	2021-22	at Pitt	Total
Overall	8-16	48-64	210-174
Home	7-8	36-28	137-56
Road	1-8	6-33	46-94
Neutral	-	6-3	27-25
Conf. Regular Season	3-10	18-49	101-114
Home	2-3	14-19	65-41
Road	0-7	3-30	35-73
Conference Tournament	-	2-3	12-11
NCAA Tournament	-	-	4-3
NIT	-	-	0-1
Regular Season Non-Con	5-6	28-12	93-45
Home	4-5	21-9	66-14
Road	1-1	3-3	11-19
Neutral	-	4-0	16-12
Leading at the half	3-1	30-9	161-31
Trailing at the half	5-14	15-54	43-140
Tied at the half	0-1	3-1	6-3
Shoots 60% or better	-	2-0	8-0
Shoots 50% or better	0-3	11-5	83-13
Shoots under 30%	-	0-4	0-7
Holds Opp. to less than 50%	8-10	46-46	204-121
Holds Opp. to less than 40%	7-2	33-8	125-18
Holds Opp. to less than 30%	1-0	3-0	18-0
Outrebounds Opp.	7-8	29-23	140-49
20 or more assists	-	5-0	24-0
10 or more 3FG	0-2	3-6	30-18
More made FTs than Opp.	8-10	39-32	152-51
Overtime Games	-	1-2	14-5
Double-overtime games	-	-	2-1
vs. Ranked Opponents (AP)	-	2-13	10-47
vs. Unranked Opponents	8-16	45-50	202-126
In November	2-5	16-9	39-24
In December	3-3	14-7	51-23
In January	3-5	11-19	59-45
In February	0-3	3-22	38-57
In March	-	4-7	23-25
Scores 59 points or less	2-8	4-26	13-69
Scores 60+ points	6-7	43-36	196-103
Scores 70+ points	1-4	29-16	147-39
Scores 80+ points	-	11-1	68-5
Scores 90+ points	-	4-0	27-1
Scores 100+ points	-	-	3-0

YEAR-BY-YEAR RECORDS

	Ove	erall	Confe	rence	Con.	Tourn.	NC	CAA	N	IIT	RS No	n-Conf.	Но	me	Ro	ad	Neu	ıtral	vs. T	op-25
Year	W-L	Pct.	W-L	Pct.	W-L	Pct.	W-L	Pct.	W-L	Pct.	W-L	Pct.	W-L	Pct.	W-L	Pct.	W-L	Pct.	W-L	Pct.
VCU																				
2002-03	18-10	.643	12-6	.667	1-1	.500	0-0	.000	0-0	.000	5-3	.625	12-3	.800	5-6	.455	1-1	.500	0-0	.000
2003-04	23-8	.742	14-4	.778	3-0	1.000	0-1	.000	0-0	.000	6-3	.667	12-3	.800	8-4	.667	3-1	.750	0-2	.000
2004-05	19-13	.594	13-5	.722	2-1	.667	0-0	.000	0-1	.000	4-6	.444	11-4	.733	6-8	.429	2-1	.677	0-1	.000
2005-06	19-10	.655	11-7	.611	1-1	.500	0-0	.000	0-0	.000	7-2	.778	12-2	.857	6-7	.462	1-1	.500	0-0	.000
0klahoma	1																			
2006-07	16-15	.516	6-10	.375	1-1	.500	0-0	.000	0-0	.000	9-4	.692	12-4	.750	1-8	.111	3-3	.500	1-8	.111
2007-08	23-12	.657	9-7	.563	1-1	.500	1-1	.500	0-0	.000	12-3	.800	14-3	.824	5-6	.455	4-3	.571	3-8	.273
2008-09	30-6	.833	13-3	.813	0-1	.000	3-1	.750	0-0	.000	14-1	.933	16-1	.941	8-3	.727	6-2	.750	4-3	.571
*2009-10	13-18	.419	4-12	.250	0-1	.000	0-0	.000	0-0	.000	9-5	.643	11-4	.733	1-10	.091	1-4	.200	1-4	.200
2010-11	14-18	.438	5-11	.313	1-1	.500	0-0	.000	0-0	.000	8-6	.571	12-4	.750	1-9	.100	1-5	.167	0-8	.000
Pitt																				
2018-19	14-19	.424	3-15	.167	1-1	.500	-	-	-	-	10-3	.769	11-7	.611	0-11	.000	3-1	.750	1-7	.125
2019-20	16-17	.485	6-14	.300	1-1	.500	-	-	-	-	9-2	.818	11-7	.611	2-9	.182	3-1	.750	0-4	.000
2020-21	10-12	.455	6-10	.375	0-1	.000	-	-	-	-	4-1	.800	7-6	.539	3-5	.375	0-1	.000	1-2	.333
2021-22	8-16	.333	3-10	.231	-	-	-	-	-	-	5-6	.455	7-8	.467	1-8	.111	-	-	-	-
Career	210-174	.547	101-114	.470	12-11	.522	4-3	.571	0-1	.000	95-46	.674	137-56	.710	46-94	.329	27-25	.519	10-47	.175

^{*} Oklahoma vacated 13 regular season wins, including four conference wins, due to use of an ineligible player during the 2009-10 season; vacated wins not included in career totals

2021-22 PITT BASKETBALL CHART

Overall Record: 8-16 (Home: 7-8; Road: 1-8; Neutral: 0-0)

ACC Record: 3-10 (Home: 3-3; Road: 0-7)

Date	Opponent	Time/ Result	Pitt High Scorer	Opponent High Scorer	Pitt High Rebounder	Opponent High Rebounder	Pitt High Assists	Att.
N. 9	THE CITADEL	L, 78-63	HUGLEY (27)	ROCHE (27)	HUGLEY (10)	BROWN (7)	ODUKALE (4)	7,585
Rackva	rd Brawl							
N. 12	at West Virginia	L, 74-59	Hugley (17)	Bridges (18)	Jeffress (7)	Bridges (6)	Odukale (4)	14,100#
N. 16 N. 19 N. 24 N. 27	UNC WILMINGTON TOWSON VANDERBILT UMBC	W, 59-51 W, 63-59 L, 68-52 L, 87-77	ODUKALE (15) SANTOS (14) ODUKALE (14) HUGLEY (21)	WHITE (14) HOLDEN (25) THOMAS (14) KENNEDY (19)	HUGLEY (11) SANTOS (8) SANTOS & GUEYE (6) JEFFRESS (8)	BAKER (8) PAAR & HOLDEN (7) WRIGHT (7) WOJCIK (5)	ODUKALE & HUGLEY (3) THREE WITH (4) THREE WITH (2) BURTON (6)	7,261 7,612 7,460 7,400
ACC / B	ig Ten Challenge							
N. 30	MINNESOTA	L, 54-53	HUGLEY (25)	BATTLE (16)	HUGLEY (14)	BATTLE (7)	ODUKALE (5)	7,736
D. 3	at Virginia *	L, 57-56	Hugley (12)	Gardner (15)	Gueye & Jeffress (6)	Gardner & Clark (5)	Burton (4)	14,257
Gotham	ı Classic							
D, 9	COLGATE	W, 71-68	HUGLEY (22)	CUMMINGS (17)	HUGLEY (7)	MOFFATT (6)	ODUKALE (3)	7,328
D. 12	MONMOUTH	L, 56-52	BURTON (15)	PAPAS (17)	HUGLEY (13)	PAPAS & FOSTER (6)	HUGLEY & ODUKALE (2)	7,579
D. 18	+ at St. John's	W, 59-57	Burton (20)	Addae=Wusu (12)	Hugley (8)	Soriano (9)	Odukale (3)	5,177
D. 21 D. 28 J. 5 J. 8 J. 11 J. 15 J. 19 J. 22 J. 25 J. 30 F. 2 F. 5 F. 7 F. 9	JACKSONVILLE NOTRE DAME * at Louisville * BOSTON COLLEGE * at Syracuse * LOUISVILLE * VIRGINIA * at Clemson * SYRACUSE * at Boston College * at Wake Forest * VIRGINIA TECH * at Virginia Tech * at Florida State *	W, 64-55 L, 68-67 L, 75-72 W, 69-67 L, 77-61 W, 65-53 L, 66-61 L, 75-48 W, 64-53 L, 69-56 L, 91-75 L, 76-71 L, 74-47 9 pm	ODUKALE (28) HUGLEY (18) Burton (21) HUGLEY (32) Three with (14) BURTON (20) HUGLEY (23) Hugley (15) BURTON (21) Odukale (16) Odukale (23) ODUKALE (25) Odukale (16)	NOLAN (22) ATKINSON, JR. (16) Ellis (18) ASHTON-LANGFORD (23) B. Boeheim (24) WILLIAMS (12) BEEKMAN (19) Dawes (19) B. BOEHEIM (25) Ashton-Langford (21) LaRavia (18) MURPHY (20) Aluma (18)	GUEYE (12) HUGLEY (6) Hugley (7) HUGLEY (13) Gueye (10) BURTON & GUEYE (8) HUGLEY (7) Hugley (8) HUGLEY (18) Gueye (9) Hugley (12) BURTON (6) Collier (5)	THREE WITH (6) ATKINSON, JR. (8) Curry (8) BICKERSTAFF (8) Edwards (8) WILLIAMS (13) CAFFARO (5) Collins (7) EDWARDS (9) Post (10) Williams (10) MUTTS (5) Mutts (9)	GUEYE (4) THREE WITH (3) Odukale (3) ODUKALE (8) Gueye (4) ODUKALE & BURTON (4) ODUKALE & EZEAKUDO (3) Odukale (3) BURTON (5) Odukale & Hugley (2) Burton (5) BURTON (4) Odukale (4)	7,392 8,656 11,973 7,876 15,214 8,431 7,595 7,406 8,066 4,507 5,328 8,533 8,925
F. 12 F. 16 F. 19	NC STATE * at North Carolina * GEORGIA TECH *	3 PM 8 pm 7 PM						

ACC Tournament

F. 22

M. 1

M. 5

M. 8-12 < ACC Tournament

MIAMI*

DUKE *

at Notre Dame *

[-/-] Pitt / Opponent AP Poll rank

- + Madison Square Garden (New York)
- * ACC contest
- < Barclays Center (Brooklyn, N.Y.)

All Game times are Eastern Time Zone

 ${\bf HOME\ GAMES\ IN\ BOLD\ CAPS}$

denotes sellout

2021-22 ATTENDANCE FIGURES

Site	Games	Total	Average
Home	15	116,510	7,767
Away	9	86,829	9,648
Neutral	-	· -	-
Total	24	203,339	8,472

8 PM

8 PM

TBD

PITT BY THE NUMBERS

Seasons of Men's Basketball Total Games All-time record All-time ACC record (regular season only) NCAA Tournament Appearances NIT Appearances 20+ Win Seasons 30+ Win Seasons Overtime Games Pitt 100-Point Games	115th 2,870 1,655-1,215 50-107 (9th season) 26 (last in 2016) 9 (last in 2015) 22 (last in 2016) 2 (last in 2004) 110 (60-50) 43 (43-0)
Consecutive games holding opponents under 100 points Consecutive games scoring at least 70 points	152 0

TEAM GAME HIGHS & LOWS

		PITT	OPPONENT
Points 1st Half	High	44 vs. UMBC (11/27/21)	55 by UMBC (11/27/21)
	Low	17 at Virginia Tech (2/7/22)	21 by UNC Wilmington (11/16/21)
Points 2nd Half	High	51 at Wake Forest (2/2/22)	45 by Wake Forest (2/2/22)
	Low	21 at Clemson (1/22/22)	20 by Monmouth (12/12/21)
Total Points	High	77 vs. UMBC (11/27/21)	91 by Wake Forest (2/2/22)
	Low	47 at Virginia Tech (2/7/22)	51 by UNC Wilmington (11/16/21)
FG Made	High	29 at Wake Forest (2/2/22) 15 at Virginia Tech (2/7/22)	30 by West Virginia (11/12/21) 17 by UNC Wilmington (11/16/21)
	Low	* * * * * * * * * * * * * * * * * * * *	
FG Attempted	High Low	60, 2x; last at Wake Forest (2/2/22) 40, 2x; last at Virginia Tech (2/7/22)	63, 2x; last by St. John's (12/18/21) 45 by Virginia Tech (2/5/22)
	-		, , , , , , , , , , , , , , , , , , , ,
FG Percentage	High Low	.575 [23-of-40] at West Virginia (11/12/21) .320 [16-of-50] at St. John's (12/18/21)	.578 [26-of-45] by Virginia Tech (2/5/22) .288 [17-of-59] by UNC Wilmington (11/16/21)
2 84 52 44 4			
3-Pt. FG Made	High Low	11 vs. UMBC (11/27/21) 1, 2x; last vs. Virginia (1/19/22)	15 by Wake Forest (2/2/22) 4, 2x; last by Virginia (1/19/22)
3 Dt EC 4tt		* * * * * * * * * * * * * * * * * * * *	
3-Pt. FG Att.	High Low	27 vs. Jacksonville (12/21/21) 4 vs. UNC Wilmington (11/16/21)	36 by The Citadel (11/9/21) 17 by Virginia (1/19/22)
2.04.50.0-4		•	
3-Pt. FG Pct.	High Low	.500, 4x; last [10-of-20] at Virginia Tech (2/7/22) .118 [2-of-17] vs. The Citadel (11/9/21)	.538 [14-of-26] by Virginia Tech (2/5/22) .190 [4-of-21] by Virginia (12/3/21)
FT Made			
FT Made	High Low	23, 2x; last vs. Boston College (1/8/22) 7 at Virginia Tech (2/7/22)	23 by UMBC (11/27/21) 3, 2x; last by Virginia Tech (2/7/22)
FT Attompted	-	,	
FT Attempted	High Low	31 vs. The Citadel (11/9/21) 9 at Virginia Tech (2/7/22)	31 by Syracuse (1/11/22) 5 by Minnesota (11/30/21)
FT Percentage	-	.857 [12-of-14], vs. Virginia Tech (2/5/22)	.941 [16-of-17] by Notre Dame (12/28/21)
ri Percentage	High Low	.657 [12-01-14], vs. Virginia Tech (2/5/22) .484 [15-of-31] vs. The Citadel (11/9/21)	.941 [16-61-17] by Notte Dallie (12/26/21) .455 [5-6f-11] by West Virginia (11/12/21)
Off. Rebounds		16 vs. The Citadel (11/9/21)	15 by St. John's (12/18/21)
on, Repoullus	High Low	16 VS. THE CITAGE (11/9/21) 1 at Virginia Tech (2/7/22)	3 by UMBC (11/27/21)
Def. Rebounds	High	34 vs. Louisville (11/15/22)	30 by The Citadel (11/9/21)
Dei. Rebouilus	Low	16 vs. Virginia Tech (2/5/22)	11 by West Virginia (11/12/21)
Total Rebounds	High	47 vs. UNC Wilmington (11/16/21)	39 by The Citadel (11/9/21)
iotai kenoniias	Low	18 vs. Virginia Tech (2/5/22)	20 by West Virginia (11/12/21)
Assists	High	16 vs. Towson (11/19/21)	20, 3x; last by Virginia Tech (2/7/22)
A331313	Low	6, 2x; last at Boston College (1/30/22)	8 by UNC Wilmington (11/16/21)
Blocked Shots	High	8, 2x; last vs. Jacksonville (12/21/21)	11 by West Virginia (11/12/21)
Diocked Silots	Low	0 at Syracuse (1/11/22)	0 by UMBC (11/27/21)
Steals	High	12 at Wake Forest (2/2/22)	17 by West Virginia (11/12/21)
0.0013	Low	2, 2x; last at St. John's (12/18/21)	1 by Notre Dame (12/28/21)
Turnovers	High	32 at West Virginia (11/12/21)	16 by Virginia Tech (2/5/22)
	Low	6, 2x; last vs. Notre Dame (12/28/21)	6 by Virginia (12/3/21)
Personal Fouls	High	23 at Louisville (1/5/22)	24 by UNC Wilmington (11/16/21)
. C. Contai i Gaio	Low	9 vs. Jacksonville (12/21/21)	11 by Boston College (1/30/22)

INDIVIDUAL GAME HIGHS & LOWS

PITT

Points FG Made FG Attempted 3-Pt. FG Made 3-Pt. FG Attempted FT Made FT Attempted Rebounds Offensive Rebounds

Defensive Rebounds

Assists Turnovers **Blocked Shots** Steals Minutes

32, John Hugley vs. Boston College (1/8/22)

10, 2x; last Femi Odukale at Wake Forest (2/2/22)

20, John Hugley vs. The Citadel (11/9/21)

5, 3x; last Mouhmadou Gueye at Virginia Tech (2/7/22)

9, Jamarius Burton vs. Syracuse (1/25/22)

15, John Hugley vs. Boston College (1/8/22)

20, John Hugley vs. Boston College (1/8/22)

18, John Hugley vs. Syracuse (1/25/22)

8, John Hugley vs. Syracuse (1/25/22)

10, 2x; last John Hugley at Wake Forest (2/2/22)

6, Jamarius Burton vs. UMBC (11/27/21)

8, 2x; last John Hugley at Boston College (1/30/22)

5, Mouhamadou Gueye at Clemson (1/22/22)

6, Femi Odukale vs. Virginia Tech (2/5/22)

40:00, 3x; last Jamarius Burton vs. Virginia (1/19/22)

OPPONENT

27, Jason Roche, The Citadel (11/9/21)

9, 2x; last Buddy Boeheim, Syracuse (1/25/22)

23, Buddy Boeheim, Syracuse (1/25/22)

8, Jason Roche, The Citadel (11/9/21)

15, Buddy Boeheim, Syracuse (1/25/22)

8, Paul Atkinson, Jr., Notre Dame (12/28/21)

10, 2x; last Alondes William, Wake Forest (2/2/22)

13, Malik Williams, Louisville (1/15/22)

6, Jesse Edwards, Syracuse (1/11/22)

11, Malik Williams, Louisville (1/15/22)

9, Alondes Williams, Wake Forest (2/2/22)

8, Justyn Mutts, Virginia Tech (2/5/22)

5, Jalen Bridges, West Virginia (11/12/21)

7, Kedrian Johnson, West Virginia (11/12/21) 40:00, Buddy Boeheim, Syracuse (1/25/22)

GAME-BY-GAME COMPARISON

Opponent	1st Half	2nd Half	Final	FG	FG PCT	3FG	3FG PCT	FT	FT PCT	REB	ASTS	TO	BLKS	STLS	FOULS
The Citadel	31-43	32-36	63-78	23-60/29-63	.383/.460	2-17/13-36	.118/.361	15-31/7-11	.484/.636	43/39	14/18	8/10	2/2	6/5	16/23
at West Virginia	24-36	35-38	74-59	23-40/30-59	.565/.508	3-6/9-22	.500/.409	10-17/5-11	.588/.455	36/20	15/15	32/14	4/11	7/17	17/17
UNC Wilmington	34-21	25-30	59-51	21-49/17-59	.429/.288	1-4/6-23	.250/.261	16-29/11-17	.562/.647	47/33	8/8	17/10	4/3	6/9	14/24
Towson	26-29	37-30	63-59	21-47/21-56	.447/.362	5-18/7-27	.278/.259	16-26/10-18	.615/.556	36/36	16/14	11/8	5/2	3/7	16/21
Vanderbilt	23-24	29-44	52-66	18-50/25-52	.360/.481	2-15/10-25	.133/.400	14-19/8-11	.737/.727	30/30	9/13	13/10	3/2	5/8	11/15
UMBC	44-55	33-32	77-87	25-54/25-32	.463/.481	11-26/14-31	.423/.452	16-22/23-27	.727/.852	34/26	15/20	14/8	1/0	3/6	20/16
Minnesota	24-23	29-32	53-54	20-52/22-59	.385/.373	3-15/7-19	.200/.366	10-15/3-5	.667/.600	40/33	13/11	12/7	3/1	4/2	11/16
at Virginia	26-30	30-27	56-57	18-46/24-52	.391/.462	8-16/4-21	.500/.190	12-16/5-7	.750/.714	30/27	18/9	10/6	3/4	2/4	12/13
Colgate	31-33	40-25	71-68	24-55/22-53	.436/.415	4-15/6-23	.267/.261	19-27/18-23	.704/.783	35/28	10/13	11/12	8/1	5/5	20/21
Monmouth	19-36	33-20	52-56	17-50/21-53	.340/.396	2-13/6-25	.154/.240	16-23/8-12	.696/.667	38/31	6/9	15/13	2/3	6/6	15/16
at St. John's	31-35	28-22	59-57	16-50/22-63	.320/.349	4-12/6-18	.333/.333	23-28/7-14	.821/.500	38/37	8-15	18/14	6/9	2/11	16/20
Jacksonville	26-24	38-31	64-55	20-53/20-55	.377/.364	9-27/8-19	.333/.421	15-24/7-13	.625/.538	37/35	13/12	6/12	9/1	7/3	9/15
Notre Dame	30-30	37-38	67-68	23-51/21-50	.451/.420	5-14/10-22	.357/.455	16-22/16-17	.727/.941	26/32	12/15	6/11	2/1	6/1	16/18
at Louisville	32-35	40-40	72-75	23-52/24-50	.442/.480	7-21/7-21	.333/.333	19-27/20-30	.667/.704	34/34	8/14	11/12	3/2	4/5	23/23
Boston College	32-36	37-31	69-67	20-45/22-57	.444/.386	6-14/9-23	.420/.391	23-28/14-19	.821/.737	38/27	13/12	16/10	3/6	6/8	18/22
at Syracuse	34-35	27-42	61-77	18-47/25-49	.383/.510	7-22/6-18	.318/.353	18-26/21-31	.692/.677	29/30	10/13	13/9	0/5	5/11	19/20
Louisville	28-24	37-29	65-53	24-55/19-57	.436/.333	4-18/7-28	.222/.250	13-19/8-11	.684/.727	41/32	12/9	11/9	5/1	7/4	11/16
Virginia	25-29	36-37	61-66	21-42/27-54	.500/.500	1-6/4-17	.167/.235	18-22/8-12	.818/.667	29/25	8/19	15/9	3/4	3/3	17/19
at Clemson	27-38	21-37	48-75	16-48/22-46	.333/.478	7-23/12-25	.304/.480	9-13/19-26	.692/.731	33/28	7/19	20/9	5/3	5/7	20/14
Syracuse	24-28	40-25	64-53	20-56/19-63	.345/.302	7-26/6-31	.269/.194	17-20/9-16	.850/.563	45/39	15/9	13/10	7/3	5/4	12/15
at Boston College	22-31	34-36	56-69	20-57/26-56	.351/.448	5-18/7-21	.276/.333	11-19/10-12	.579/.833	36/37	6/13	13/10	3/4	10/7	15/11
at Wake Forest	24-46	51-45	75-91	29-60/28-51	.483/.549	7-16/15-29	.438/.517	10-15/20-26	.667/.769	31/31	13/20	13/13	2/2	12/5	22/16
Virginia Tech	22-49	49-27	71-76	25-44/26-45	.568/.578	9-18/14-26	.500/.538	12-14/10-16	.857/.625	18/26	11/15	15/16	1/1	11/12	14/13
at Virginia Tech	17-35	30-39	47-74	15-40/29-55	.375/.527	10-20/13-27	.500/.481	7-9/3-6	.778/.500	19/36	11/20	11/9	6/1	3/6	14/12

GAME-BY-GAME SPECIALTY STATS

	Points in	the Paint	Points Off T	urnovers	2nd Char	nce Points	Fast Brea	k Points	Bench	Scoring
Opponent	Pitt	Орр	Pitt	Орр	Pitt	Орр	Pitt	Орр	Pitt	Орр
The Citadel	34	28	9	8	4	16	4	8	5	10
at West Virginia	34	34	13	34	13	8	11	21	12	20
UNC Wilmington	34	20	9	12	18	4	8	12	9	20
Towson	20	24	9	13	11	10	11	10	20	7
Vanderbil	26	28	10	14	11	8	2	14	17	23
UMBC	26	12	5	17	6	7	10	7	26	33
Minnesota	28	20	8	16	10	6	6	3	9	6
at Virginia	18	30	7	8	13	13	2	2	11	17
Colgate	22	24	13	10	12	8	7	4	11	19
Monmouth	26	24	17	7	9	5	4	9	17	8
at St. John's	20	18	9	9	10	6	10	4	7	24
Jacksonville	10	18	15	11	10	7	4	6	1	17
Notre Dame	28	16	12	8	4	6	2	0	2	9
at Louisville	20	28	13	11	11	13	0	4	17	35
Boston College	18	22	8	8	11	9	8	15	0	19
at Syracuse	16	32	13	13	12	14	9	7	8	5
Louisville	34	16	12	6	8	3	5	2	3	9
Virginia	30	36	11	21	13	13	6	0	8	16
at Clemson	8	12	9	23	11	4	0	6	7	11
Syracuse	22	16	15	8	13	15	15	8	0	0
at Boston College	28	28	9	10	11	19	11	15	11	17
at Wake Forest	26	20	7	18	10	16	6	15	8	16
Virginia Tech	18	20	26	17	2	9	15	2	2	17
at Virginia Tech	10	30	12	9	0	6	0	4	14	24

GAME-BY-GAME CHART

			Largest	Largest	No. of	No. of Lead	Pitt	Орр	Game	
Opponent	Jersey	Tip	Pitt Lead	Pitt Deficit	Ties	Changes	Led For	Led For	Tied For	Pitt's First Sub
The Citadel	White	Cit	2	18	0	1	0:26	39:00	0:34	Collier
at West Virginia	BLue	Pitt	4	21	2	3	3:56	34:10	1:54	Ezeakudo
UNC Wilmington	White	Pitt	17	-	1	-	39:13	0:00	0:47	Ezeakudo, Burton
Towson	White	Towson	4	7	8	9	10:46	23:59	5:15	Collier, Burton, Gueye
Vanderbilt	White	Vandy	9	20	3	4	11:09	26:22	2:29	Collier, Burton
UMBC	White	Pitt	5	15	2	1	6:17	30:13	3:30	Collier, Burton, Gueye
Minnesota	White	Minnesota	8	6	8	12	21:57	10:36	7:27	Ezeakudo
at Virginia	Blue	Virginia	4	10	4	14	6:12	29:42	2:06	Collier, Santos
Colgate	Gold	Pitt	11	4	3	4	28:12	9:45	2:07	Odukale
Monmouth	Gold	Pitt	2	19	0	1	1:02	38:10	0:48	Odukale
at St. John's	White	Pitt	3	10	7	7	4:22	32:13	3:25	Oladapo
Jacksonville	Gold	Jax	17	4	1	4	35:15	4:11	0:34	Collier
Notre Dame	White	Pitt	8	5	6	6	17:49	15:53	6:18	Collier, Ezeakudo
at Louisville	Blue	Pitt	5	8	6	16	7:39	29:22	2:59	Collier
Boston College	White	BC	8	11	7	7	13:39	22:11	4:10	Ezeakudo
at Syracuse	Gold	Pitt	7	20	3	2	5:56	31:48	2:16	Collier
Louisville	White	Pitt	16	5	4	4	29:24	8:22	2:14	Jeffress
Virginia	White	Virginia	5	10	6	10	8:00	28:52	3:08	Jeffress
at Clemson	Blue	Clemson	0	32	0	0	0:00	39:42	0:18	Oladapo
Syracuse	White	Pitt	12	10	2	1	12:53	24:14	2:53	Jeffress
at Boston College	Black	BC	8	22	5	4	8:08	29:00	2:52	Horton
at Wake Forest	Blue	Wake	0	24	0	0	0:00	39:44	0:00	Horton
Virginia Tech	White	Pitt	0	28	0	0	0:00	37:39	2:21	Horton
at Virginia Tech	Gold	VT	5	27	1	1	3:47	33:50	2:23	Horton, Hugley

PLAYER SEASON & CAREER HIGHS

	2021-22	CAREER		2021-22	CAREER
1 - Ch-	ris Payton		14 - 4	Curtis Aiken, Jr.	
		aama	1	cui tis Aikeli, Ji.	2 vo NC State (2/11/20)
Pts	3 at Clemson (1/22/22)	same	Pts	_	2 vs. NC State (3/11/20)
Rebs	2, 2x; last vs. Syracuse (1/25/22)	same	Rebs	-	1, 2x; last at Georgia Tech (3/4/20)
Asts	1, 2x; last at Clemson (1/22/22)	same	Asts	-	1, at Florida State (2/18/20)
Blks	1 vs. UNC Wilmington (11/16/21)	same	Blks	-	-
StIs	1 at West Virginia (11/12/21)	same	StIs	-	1 vs. NC State (3/11/20)
Mins	6, 2x; last at Clemson (1/22/22)	same	Mins	-	3 vs. Northern Illinois (12/5/20)
	mi Odukale		1	Mouhamadou Gueye	
Pts	28 vs. Jacksonville (12/21/21)	28, 2x; last vs. Jacksonville (12/21/21)	Pts	19 vs. Syracuse (1/25/22)	same
Rebs	7, 2x; last vs. UMBC (11/27/21)	7, 3x; last vs. UMBC (11/27/21)	Rebs	12 vs. Jacksonville (12/21/21)	14, 2x; last vs. Hartford (1/30/21)
Asts	5 vs. Minnesota (11/30/21)	8 vs. Syracuse (1/16/21)	Asts	4, 2x; last at Syracuse (1/11/22)	7, 2x; last vs. Point Park (12/15/20)
Blks	1, 8x; last at Virginia Tech (2/7/22)	1, 13x; last at Virginia Tech (2/7/22)	Blks	5 at Clemson (1/22/22)	8 vs. UMBC (2/7/21)
StIs	6 vs. Virginia Tech (2/5/22)	same	StIs	2, 4x; last vs. Virginia Tech (2/5/22)	4 vs. Point Park (12/15/20)
Mins	40 at Syracuse (1/11/22)	same	Mins	39 vs. Louisville (1/15/22)	same
3 - No	ah Collier				
Pts	7 vs. Towson (11/19/21)	same	22 -	Nike Sibande	
Rebs	6 vs. Colgate (12/9/21)	same	Pts	-	31 vs. Buffalo (3/9/20)
Asts	1, 3x; last vs. Syracuse (1/25/22)	2 vs. Northern Illinois (12/5/20)	Rebs	_	11, 4x; last at Campbell (3/14/18)
	•				
Blks	1, 4x; last vs. Jacksonville (12/21/21)	2 vs. Northern Illinois (12/5/20)	Asts	-	6 vs. Wilberforce (12/30/19)
StIs	1, 2x; last at Boston College (1/30/22)	1, 4x; last at Boston College (1/30/22)	Blks	-	2, 5x; last vs. Central Michigan (2/27/20)
Mins	21, 2x; last at Louisville (1/5/22)	27 vs. Louisville (12/22/20)	StIs	-	6 at Eastern Michigan (2/13/18)
4 - Da	n Oladapo		Mins	-	41 at Western Illinois (12/2/17)
Pts	11 vs. Towson (11/19/21)	25 at Robert Morris (2/12/21)	23 -	John Hugley	
Rebs	5 vs. UNC Wilmington (11/16/21)	20 at Robert Morris (2/12/21)	Pts	32 vs. Boston College (1/8/22)	same
Asts	2 vs. Towson (11/19/21)	5 vs. Goshen (11/5/19)	Rebs	18 vs. Syracuse (1/25/22)	
				•	same
Blks	1 vs. Colgate (12/9/21)	2, 2x; last at Milwaukee (2/20/21)	Asts	3, 2x; last vs. Notre Dame (12/28/21)	same
Stls	1, 3x; last vs. Virginia (1/19/22)	4 at UIC (12/20/20)	Blks	2, 2x; last at St. John's (12/18/21)	same
Mins	28 vs. UNC Wilmington (11/16/21)	48 vs. Green Bay (2/23/20)	Stls Mins	3, 2x; last at Boston College (1/30/22) 37, 2x; last vs. Boston College (1/8/22)	same same
5 - Na	te Santos		IVIIII3	31, ZX, last vs. boston conege (1/0/ZZ)	Same
Pts	14 vs. Towson (11/19/21)	same	24 -	William Jeffress	
Rebs	8 vs. Towson (11/19/21)		Pts		camo
		same		9, 2x; last vs. Colgate (12/9/21)	same
Asts	3 vs. The Citadel (11/9/21)	same	Rebs	9 vs. UNC Wilmington (11/16/21)	same
Blks	- (44 ho lot)		Asts	4 vs. Towson (11/19/21)	same
Stls	2, 2x; last vs. Towson (11/19/21)		Blks	2, 2x; last vs. Jacksonville (12/21/21)	2, 3x; last vs. Jacksonville (12/21/21)
Mins	37 vs. Towson (11/19/21)	same	Stls	3 vs. UNC Wilmington (11/16/21)	same
44 1-	i Dunton		Mins	39 vs. Towson (11/19/21)	37 vs. Wake Forest (3/2/21)
	marius Burton		34 /	Sauchuch: Faceluide	
Pts	21, 3x; last vs. Virginia Tech (2/5/22)	same	1	Onyebuchi Ezeakudo	
Rebs	8 vs. Louisville (1/15/22)	8, 6x; last vs. Louisville (1/15/22)	Pts	11 vs. Syracuse (1/25/22)	same
Asts	6 vs. UMBC (11/27/21)	11 at Oklahoma State (12/8/19)	Rebs	6 at Boston College (1/30/22)	same
Blks	1, 4x; last vs. Syracuse (1/25/22)	1, 13x; last vs. Syracuse (1/25/22)	Asts	4 at Wake Forest (2/2/22)	same
Stls	3, at Wake Forest (2/2/22)	3, 4x; last at Wake Forest (2/2/22)	Blks	1 vs. Colgate (12/9/21)	same
Mins	40, 3x; last vs. Syracuse (1/25/22)	same	StIs	3 vs. Syracuse (1/25/22)	same
10 14	hist Hanton		Mins	34 vs. Syracuse (1/25/22)	same
	hiel Horton 13 at Louisville (1/5/22)	31 vs. UNC Wilmington (1/10/19)	25.	Max Amadasun	
Pts					2. 2 1 1 1 1 1 11. (41/24/24)
Rebs	4 at Louisville (1/5/22)	6, 3x; last vs. Syracuse (1/16/21)	Pts	2 vs. Vanderbilt (11/24/21)	2, 2x; last vs. Vanderbilt (11/24/21)
Asts	1, 4x; last at Virginia Tech (2/7/22)	6 vs. Delaware State (12/19/18)	Rebs	1 at Clemson (1/22/22)	3 vs. Notre Dame (1/30/21)
Blks	-	1, 7x; last vs. Louisville (12/22/20)	Asts	-	-
Stls	3 at Wake Forest (2/2/22)	4 at William & Mary (2/2/19)	Blks	-	-
Mins	28 at Louisville (1/5/22)	50 at Columbia (12/2/18)	StIs	1 vs. Vanderbilt (11/24/21)	same
12 - A	idan Fisch		Mins	2 vs. Vanderbilt (11/24/21)	5 vs. Notre Dame (1/30/21)
	dan Fisch	_	12 -	Chayce Smith	
Pts		1 2v. last va Curanua (1/1/21)		Chayce Shifth	
Rebs	=	1, 2x; last vs. Syracuse (1/16/21)	Pts	-	2 vo Northern III - 1- 40/F/00
Asts	-	-	Rebs	-	2 vs. Northern Illinois (12/5/20)
Blks	-	-	Asts	-	-
Stls	-		Blks	-	-
Mins	1 vs. Louisville (1/15/22)	3 vs. Northern Illinois (12/5/20)	StIs	-	-
			Mins	-	2, 2x; last vs. Northern Illinois (12/5/20)

THE LAST TIME IT HAPPENED ...

TEAM

Pitt Was Ranked (AP Poll)

No. 1 Feb. 23, 2009
Top 5 (2-5) No. 4 on March 14, 2011
Top 10 (6-10) No. 6 on Dec. 27, 2010
Top 25 (11-25) No. 20 on Jan. 11, 2016

Pitt Played a Ranked Opponent (AP Poll)

 No. 1
 at Louisville on Dec. 6, 2019

 Top 5
 at No. 1 Louisville on Dec. 6, 2019

 Top 10
 at No. 9 Duke on Jan. 28, 2020

 Top 25
 vs. No. 16 Florida State on Feb. 20, 2021

Pitt Defeated a Ranked Opponent (AP Poll)

No. 1 vs. Connecticut (70-60) on March 7, 2009
Top 5 vs. No. 3 Syracuse (74-66) on Jan. 17, 2011
Top 10 vs. No. 8 Notre Dame (76-72) on Jan. 31, 2015
Top 25 vs. No. 16 Virginia Tech (83-72) on Feb. 3, 2021

Pitt Lost To a Ranked Opponent (AP Poll)

 No. 1
 at Louisville (64-46) on Dec. 6, 2019

 Top 5
 at No. 1Louisville (64-46) on Dec. 6, 2019

 Top 10
 at No. 8 Florida State on Feb. 18, 2020

 Top 25
 vs. No. 16 Florida State (79-72) on Feb. 20, 2021

Pitt Faced No. 1 (AP Poll)

 Home
 vs. Virginia (L, 66-37) on Feb. 24, 2018

 Road
 at Louisville (64-46) on Dec. 6, 2019

 Neutral
 vs. Florida (L, 61-45) on March 22, 2014

100 Points by a Team

By Pitt 112, vs. Marshall (12/28/16)
By Opponent 106, Louisville (1/24/17)

40+ Point Win

By Pitt 42 [99-57], vs. New Orleans (12/20/18) By Opponent 55 [106-51], vs. Louisville (1/24/17)

30-39 Point Win

By Pitt 30 [89-59], vs. Northern Illinois (12/5/20) By Opponent 34 [94-60], vs. Louisville (2/11/18)

20-29 Point Win

By Pitt 20 [96-76], vs. Syracuse (1/16/21) By Opponent 27 [74-47], at Virginia Tech (2/7/22)

Overtime Game

Pitt Win 89-86, vs. Louisville (1/9/19)
Pitt Loss 73-68, vs. Louisville (1/14/20)

Double Overtime Game

Pitt Win 93-90, vs Eastern Michigan (11/11/16)
Pitt Loss 95-89, vs. Oklahoma State (12/21/06)

Triple Overtime Game

Pitt Win 98-95, vs. West Virginia (2/12/10)
Pitt Loss 74-73, at George Washington (1/10/76)

Won The Game In The Final Seconds

By Pitt Jamarius Burton baseline pull-up from 6 feet with 0.4 seconds left to beat St. John's 59-57 By Opponent Prentiss Hubb turnaround jumper with 5.4 seconds remaining give Notre Dame 68-67 win

Five or More Players in Double-Digit Scoring

By Pitt 5, vs. Wake Forest (3/10/20)
By Opponent 5, Wake Forest (2/2/22)

Made 40-49 Field Goals

By Pitt 41, vs. Maryland-Eastern Shore (12/18/10)
By Opponent 41, UCLA (2/2/91)

Made Fewer Than 20 Field Goals

By Pitt 15 at Virginia Tech (2/7/22) By Opponent 19, Syracuse (1/25/22)

Had 70-79 Field Goal Attempts

By Pitt 73, vs. Notre Dame (1/30/21)
By Opponent 70, Duke (1/19/21)

Had 80-89 Field Goal Attempts

By Pitt 83, vs. Wake Forest (2/16/16)
By Opponent 89, Villanova (3/4/98)

Had 90-99 Field Goal Attempts

By Pitt 92, vs. Houston Baptist (11/9/07) By Opponent 95, West Virginia (1/18/67)

Had Fewer Than 35 Field Goal Attempts

By Pitt 35, vs. Cincinnati (12/17/13)
By Opponent 34, Notre Dame (3/11/10)

Shot Over 60 Percent From The Field

By Pitt .620 [31-of-50], vs. Drexel (11/28/20) By Opponent .630 [34-of-54], Louisville (2/11/18)

Shot Over 70 Percent From The Field

By Pitt .717 [33-of-46], at DePaul (3/9/13) By Opponent .700 [42-of-60], Syracuse (2/4/89)

Shot Less Than 30 Percent From The Field

By Pitt .291 [16-of-55], vs. Syracuse (2/26/20) By Opponent .288 [17-of-59], UNC Wilmington (11/16/21)

Made 10+ Three-Point Field Goals

By Pitt 10, at Virginia Tech (2/7/22) By Opponent 13, Virginia Tech (2/7/22)

Made 15+ Three-Point Field Goals

By Pitt 16, vs. Notre Dame (1/29/97)
By Opponent 15, Wake Forest (2/2/22)

Made O Three-Point Field Goals

By Pitt at Georgia Tech (3/5/16)
By Opponent Louisville (2/11/15)

Had 30+ Three-Point Field Goal Attempts

By Pitt 37, at Boston College (2/12/19) By Opponent 31, Syracuse (1/25/22)

Shot Over 60 Percent From The Three-Point Line

By Pitt .619 [13-of-21], vs. Virginia (1/4/17) By Opponent .632 [12-of-19], Syracuse (3/14/13)

Shot Over 70 Percent From The Three-Point Line

By Pitt .727 [8-of-11], vs. Connecticut (3/10/11) By Opponent .700 [7-of-10], Georgetown (1/20/10)

Shot Over 80 Percent From The Three-Point Line

By Pitt .833 [5-of-6], vs. Providence (2/11/90)
By Opponent

Shot Less Than 20 Percent From Three-Point Line

By Pitt .167 [1-of-6], vs. Virginia (1/19/22) By Opponent .194 [6-of-31], Virginia (12/3/21) Made 30-39 Free Throws

By Pitt 38, vs Florida State (1/14/19)
By Opponent 33, Wichita State (3/21/13)

Made 40+ Free Throws

By Pitt 42, vs. Oklahoma (1/15/89) By Opponent 42, St. John's (3/9/95)

Made 5 Or Fewer Free Throws

By Pitt 5, vs. Miami (3/9/21)
By Opponent 3, Virginia Tech (2/7/22)

Had 40-49 Free Throw Attempts

By Pitt 46, vs. Florida State (1/14/19) By Opponent 40, Florida State (2/18/18)

Had 50+ Free Throw Attempts

By Pitt 50, vs. Seton Hall (2/8/97)
By Opponent

Shot Over 90 Percent From The Foul Line

By Pitt .957 [22-of-23], vs. New Orleans (12/20/18) By Opponent .941 [16-of-17], Notre Dame (12/28/21)

Shot 100 Percent From The Foul Line

By Pitt 3-of-3, at Miami (1/31/18) By Opponent 6-of-6, Robert Morris (11/12/19)

Had 50-59 Rebounds

By Pitt 58, Gardner-Webb (12/12/20)
By Opponent 51, West Virginia (11/15/19)

Had 60+ Rebounds

By Pitt 60, vs. VMI (12/6/11) By Opponent 74, West Virginia (2/12/64)

Five Players Fouled Out

By Pitt vs. Villanova (2/7/86) By Opponent Seton Hall (2/9/85)

Had 20-29 Assists

By Pitt 21, vs. Duke (1/19/21)
By Opponent 20, Virginia Tech (2/7/22)

Had 30+ Assists

By Pitt 30, vs. Virginia Tech (1/31/16) By Opponent 31, UCLA (2/2/91)

Had 10+ Blocked Shots

By Pitt 13, vs. Colgate (12/29/18)
By Opponent 11, West Virginia (11/12/21)

Had 15+ Steals

By Pitt 15, Binghamton (12/20/19)
By Opponent 17, West Virginia (11/12/21)

Had 20+ Turnovers

By Pitt 32, at West Virginia (11/12/21) By Opponent 22, Georgia Tech (2/8/20)

Had 30+ Turnovers

By Pitt 32, at West Virginia (11/12/21) By Opponent 31, Carnegie Mellon (12/16/96)

Committed 10 Or Fewer Turnovers

By Pitt 6, vs. Notre Dame (12/28/21)
By Opponent 9, Virginia Tech (2/7/22)

THE LAST TIME IT HAPPENED ...

INDIVIDUAL

30-39 Points by a Player

By Pitt 32, John Hugley vs. Boston College (1/8/22) By Opp. 30, Keve Aluma, Virginia Tech (2/3/21)

40+ Points by a Player

By Pitt 43, Jamel Artis at Louisville (1/11/17) By Opp. 41, T.J. Warren, NC State (3/3/14)

Two Players Scored 30 or More Points

By Pitt Jamel Artis (30) and Michael Young (30) vs. Marshall (12/28/16)

By Opp. Kenny Anderson (32) and Dennis Scott (30), Georgia Tech (12/28/89)

Two Players Scored 20 or More Points

By Pitt Femi Oduake (25) and Jamarius Burton (21)

vs. Virginia Tech (2/5/22)

By Opp. RJ Barrett (26) and Zion Williamson (25), Duke (1/22/19)

Three Players Scored 20 or More Points

By Pitt Justin Champagnie (24), Xavier Johnson (23) and
Ithiel Horton (20) vs. Syracuse (1/16/21)
By Opp. CJ Burks (25), Stevie Browning (22) and

Ryan Taylor (22), Marshall (12/28/16)

10+ Field Goals Made by a Player

By Pitt 10, Femi Odukale at Wake Forest (2/2/22) By Opp. 10, Keve Aluma, Virginia Tech (2/3/21)

15+ Field Goals Made by a Player

By Pitt 15, Jamel Artis at Louisville (1/11/17)
By Opp. 16, T.J. Warren, NC State (3/3/14)

20-29 Field Goal Attempts by a Player

By Pitt 20, John Hugley vs. The Citadel (11/9/21) By Opp. 23, Buddy Boeheim, Syracuse (1/25/22)

Player Shot 1.000 With 5+ Field Goal Attempts

By Pitt 5-of-5, Khameron Davis vs. Mount St. Mary's (12/5/17) By Opp. 6-of-6, Dallas Walton, Wake Forest (2/2/22)

Player Shot .800 With 10+ Field Goal Attempts

By Pitt 8-of-10 [.800], John Hugley vs. UMBC (11/27/21) By Opp. 8-of-10 [.800] Amando Bacot, UNC (1/26/21)

Player Shot .900 With 10+ Field Goal Attempts

By Pitt 9-of-10 [.900], Talib Zanna at Clemson (1/21/14) By Opp. 9-fo-10 [.900] Wendall Carter, Jr., Duke (1/20/18)

5+ 3pt Field Goals Made by a Player

By Pitt 5, Mouhamadou Gueye at Virginia Tech (2/7/22)
By Opp. 5, Al-Amir Dawes, Clemson (1/22/22)

10+ 3pt Field Goal Attempts by a Player

By Pitt 10, Ithiel Horton vs. Syracuse (1/16/21) By Opp. 11, Kevion Nolan, Jacksonville (12/21/21)

Player Shot .800 With 5+ 3pt Field Goal Attempts

By Pitt .800 [4-of-5], Justin Champagnie vs. UNC (1/26/21) By Opp. .800 [8-of-10], Ismael Massoud, Wake Forest (1/23/21)

10+ Free Throws Made by a Player

By Pitt 15, John Hugley vs. Boston College (1/8/22) By Opp. 10, RayQuan Gray, Florida State (2/20/21)

15+ Free Throws Made by a Player

By Pitt 15, John Hugley vs. Boston College (1/8/22) By Opp. 16, Michael Sweetney, Georgetown (1/19/02)

10+ Free Throws Attempted by a Player

By Pitt 20, John Hugley vs. Boston College (1/8/22) By Opp. 10, Alondes Williams, Wake Forest (2/2/22)

15+ Free Throws Attempted by a Player

By Pitt 20, John Hugley vs. Boston College (1/8/22) By Opp. 20, Ovie Soko, Duquesne (11/30/13)

Player Shot 1.000 With 10+ Free Throw Attempts

By Pitt 13-of-13, Xavier Johnson vs. Syracuse (1/16/21) By Opp. 14-of-14, Anthony Barber, NC State (1/19/16)

10+ Rebounds by a Player

By Pitt 12, John Hugley at Wake Forest (2/2/22) By Opp. 10, Alondes Williams, Wake Forest (2/2/22)

15+ Rebounds by a Player

By Pitt 18, John Hugley vs. Syracuse (1/25/21)
By Opp. 16, Jalen Johnson, Duke (1/19/21)

20+ Rebounds by a Player

By Pitt 21, Justin Champagnie vs. Gardner-Webb (12/12/20) By Opp. 21, Mike Davis, Maryland (2/15/77)

Two Players with 10 or More Rebounds

By Pitt John Hugley (18) and Mouhamadou Gueye (10) vs. Syracuse (1/25/22)

By Opp. Samuel Williamson (12) and David Johnson (11) Louisville (12/22/20)

5+ Offensive Rebounds by a Player

By Pitt 8, John Hugley vs. Syracuse (1/25/22) By Opp. 6, Jesse Edwards, Syracuse (1/11/22)

10+ Defensive Rebounds by a Player

By Pitt 10, John Hugley at Wake Forest (2/2/22)
By Opp. 11, Malik Williams, Louisville (1/15/22)

10+ Assists by a Player

By Pitt 11, Xavier Johnson vs. Duke (1/19/21)
By Opp. 11, Markell Johnson, NC State (3/11/20)

5+ Blocked Shots by a Player

By Pitt 5, Mouhamadou Gueye at Clemson (1/22/22) By Opp. 5, Jalen Bridges, West Virginia (11/12/21)

5+ Steals by a Player

By Pitt 6, Femi Oduakle vs. Virginia Tech (2/5/22) By Opp. 5, Justyn Mutts, Virginia Tech (2/5/22)

Double-Double by a Player*

By Pitt 17/12, John Hugley at Wake Forest (2/2/22) By Opp. 12/10, Alondes Williams, Wake Forest (2/2/22)

Two Players with Double-Doubles in a Game*

By Pitt 11/18, John Hugley vs. Syracuse (1/25/22) 19/10, Mouhamadou Gueye vs. Syracuse (1/25/22) By Opp. 17/11, David Johnson, Louisville (12/22/20) 14/12, Samuel Williamson, Louisville (12/22/20)

20 - 20 Games (Points - Rebounds)

By Pitt 24/21, J. Champagnie vs. Gardner-Webb (12/12/20) By Opp. 42/20, Bruce King, Iowa (12/30/76)

20 - 10 Game (Points - Rebounds)

By Pitt 32/13, John Hugley vs. Boston College (1/8/22) By Opp. 21/10, Amando Bacot, UNC (1/26/21)

20 - 10 Game (Points - Assists)

By Pitt 21/10, Xavier Johnson vs. Louisville (1/9/19)
By Opp. 20/11, John Gillon, Syracuse (1/7/17)

30 - 10 Game (Points - Rebounds)

By Pitt 32/13, John Hugley vs. Boston College (1/8/22) By Opp. 30/10, Keve Aluma, Virginia Tech (2/3/21)

Triple-Double by a Player^

By Pitt 23/12/11, Ricardo Greer vs. Villanova (3/4/98) By Opp. 14/10/11, Mike Griffin, Syracuse (2/27/01)

*Double-doubles are points and rebounds unless otherwise

^Triple-doubles are points, rebounds, and assists

PITT MISCELLANEOUS STATISTICS

PITT MISCELLAN	EOUS S	TATISTICS			
Games as Leading Scorer John Hugley	10	Four-Point Plays Opponent	1	PITT'S 2021-22 RECORD W	/HFN
Femi Odukale	8	Pitt	0	FITT 3 ZOZI-ZZ KLCOKO W	
Jamarius Burton	6			Plays at home	7-8
Mouhamadou Gueye	1	Dunks		Plays on the road	1-8
Nate Santos	1	Opponent	27	Plays at neutral site	0-0
Comes as Londing Debaumden		Pitt	48	Record vs. the ACC (regular season)	3-10
Games as Leading Rebounder	12	Mouhamadou Cuovo	10	Record against non-conference	5-6
John Hugley Mouhamadou Gueye	13 6	Mouhamadou Gueye John Hugley	19 8	Wins the game before	2-6
William Jeffress	3	Noah Collier	7	Loses the game before	6-9
Nate Santos	2	Jamarius Burton	5	Leads at half	3-1
Jamarius Burton	2	Femi Odukale	5	Trails at half	5-14
Noah Collier	1	Chris Payton	5 2	Tied at half	0-1
		William Jeffress	1	Plays an overtime game	0-0
Games Leading in Assists		Nate Santos	1	Shoots 50% or better	0-3
Femi Odukale	17	Dan Oladapo	1	Shoots less than 50%	8-13
Jamarius Burton	8 5	luma Balla Cantrollad		Opp. shoots 50% or less	8-11
John Hugley Mouhamadou Gueye	3	Jump Balls Controlled Opponent	12	Shoots better than opp.	7-3
William Jeffress	1	Pitt	12	Shoots worse than opp.	1-12
Onyebuchi Ezeakudo	i	1111	12	Shoots same as opp.	0-1
on jobacin Eleanade		Mouhamadou Gueye	10	Has more FTs made than opp.	8-9
30+ Point Scoring Games		Dan Oladapo ´	1	Has equal FTs made	0-1
John Hugley	1	John Hugley	1	Has less FTs made than opp.	0-6
				Outrebounds opp.	7-8
20+ Point Scoring Games		Technical Fouls / Flagrant 1s		Is outrebounded	0-5
John Hugley	6	Opponent	6	Has equal rebounds	1-3
Jamarius Burton	5	Pitt	5	Has more TOs than opp.	6-12
Femi Odukale	4	Banah	2	Has equal or less TOs than opp.	2-4
Double-Figure Scoring Games		Bench John Hugley	3 2	Scores more/equal bench pts.	2-3
Jamarius Burton	17	John Hugiey	۷	Scores less bench pts.	6-13
John Hugley	16	Largest Halftime Lead		Plays a ranked opp. (AP)	0-0
Femi Odukale	16	13 [34-21] vs. UNC Wilmington (11/16/21)		Makes 5+ 3-Pt. shots	4-10
Mouhamadou Gueye	12			No Pitt player fouls out	7-12
Nate Santos	2	Largest Halftime Deficit		1+ Pitt player fouls out	1-4
Ithiel Horton	2	27 [49-22] vs. Virginia Tech (2/5/22)		Has 20+ assists	0-0
Onyebuchi Ezeakudo	1	-		Wears white uniforms	6-7
Dan Oladapo	1	Largest Halftime Deficit Overcome to Win		Wears gold uniforms	2-3
		4 [35-31] at St. John's (12/18/21)		Wears blue uniforms	0-5
Double-Figure Rebound Games	_	4 [36-32] vs. Boston College (1/8/22)		Wears black uniforms	0-1
John Hugley	7	Language Da Calle Occupants to Miles		Plays in tournaments	2-1
Mouhamadou Gueye	4	Largest Deficit Overcome to Win		Plays on television	7-13
Double-Doubles		11 [24-13, 1st - 8:26] vs. Boston College (1/8/22)		Plays in November	2-5
John Hugley	7	Largest Pitt Lead		Plays in December	3-3
Mouhamadou Gueye	3	17 [38-21] vs. UNC Wilmington (11/16/21)		Plays in January	3-5
mountainadou oucyc	3	17 [59-42] vs. Jacksonville (12/21/21)		Plays in February	0-3
Pitt's First Substitution		[67 12] 70. 040.000 (12/21/21/		Plays in March	0-0
Noah Collier	9	Largest Pitt Deficit		Plays during the day	4-2
Onyebuchi Ezeakudo	5	32 [75-43, 2:05] at Clemson (1/22/22)		Plays at night	4-14
Jamarius Burton	4			Plays on Sunday	0-2
Ithiel Horton	4	Largest Pitt Win		Plays on Monday	0-1
William Jeffress	3 2	12 [65-53] vs. Louisville (1/15/22)		Plays on Tuesday	3-4
Mouhamadou Gueye	2	Largest Ditt Defe-t		Plays on Wednesday	0-4
Femi Odukale Dan Oladapo	2 2	Largest Pitt Defeat 27 [75-48] at Clemson (1/22/22)		Plays on Thursday	1-0
John Hugley	1	27 [75-46] at Cleffison (1/22/22) 27 [74-47] at Virginia Tech (2/7/22)		Plays on Friday	1-2
Nate Santos	1	Li [in 4i] at virginia icell (L/I/LL)		Plays on Saturday	3-3
	1	Most Consecutive Points Scored		Margin is 5 pts. or less	4-7
Offensive Fouls Drawn		14 vs. Jacksonville (12/21/21)		Margin is 10 pts. or less	6-7
Opponent	54			Margin is between 11-20	2-6
Pitt	23	Most Consecutive Points Allowed		Margin is more than 20	0-2
		17 at Virginia Tech (2/7/22)		Has a 20-pt. scorer	6-7
Femi Odukale	6			Has a 30-pt. scorer	1-0
William Jeffress	5	Longest Winning Streak		Scores 59 points or less	2-8
Jamarius Burton	5	2, 11/16-11/19, 12/18-12/21		Scores 60+ points	6-8
Onyebuchi Ezeakudo	3	Languet Locing Street		Scores 70+ points	1-4
Noah Collier Mouhamadou Gueye	2	Longest Losing Streak 4, 11/24-12/3 & 1/30-2/7		Scores 80+ points	0-0
John Hugley	1	ן ד, וו <i>ן ביז</i> ובן ט ע ון טע בן ו		Scores 90+ points	0-0
John Hugicy	1	Largest Home Crowd		Scores 100+ points	0-0
Three-Point Plays		8,656 vs. Notre Dame (12/28/21)		· ·	
Opponent	12	-, (3, 110, 10 5 4, 110 (12, 120, 121)		BY STARTING LINEUP	
Pitt	25	Largest Road Crowd		Odukale, Burton, Jeffress, Gueye, Hugley	3-4
		14,257 at Virginia (12/3/21)		Ezeakudo, Burton, Odukale, Gueye, Hugley	2-6
John Hugley	15			Odukale, Santos, Jeffress, Oladapo, Hugley	2-2
Femi Odukale	5	Largest Neutral Crowd		Ezeakudo, Burton, Jeffress, Gueye, Hugley	1-2
Mouhamadou Gueye	2	n/a -		Odukale, Santos, Jeffress, Gueye, Hugley	0-2
Jamarius Burton	1				
Noah Collier	1				
Dan Oladapo	I				

PITT BASKETBALL IN THE POLLS

The Pitt basketball program has held a prominent spot in the national basketball scene for the past 16 seasons. The final national rankings are just one area to measure the Panthers success in that span. Pitt has finished in the Associated Press top 25 in eight of the past 17 seasons, including three times concluding the year ranked in the top 10 in the nation.

- Pitt has been ranked in the top 25 of the AP Poll at some point in 14 of the past 17 seasons.
- Pitt concluded the 2008-09 and 2010-11 season ranked No. 4 in the AP Poll.
- Pitt claimed its first No. 1 ranking in the AP Poll during the 2008-09 season.
- The Panthers have been ranked in the AP top 25 a total of 260 weeks.
- Pitt has been ranked in the top 10 of the AP Poll 117 times.
- The Panthers spent the entire 2008-09 season ranked in the top 10 of the AP Poll, including 17 weeks in the top 5 and three weeks ranked No. 1 overall.

	A	P POLL	RECORDS		
ALL-TIME	RECORD - RANKED		ALL-TIME	RECORD - VS. RAN	IKED
Rk	W-L	Pct.	Rk	W-L	Pct
1	3-2	.600	1	2-18	.100
2	11-6	.647	2	3-11	.21
3	24-4	.857	3	5-15	.25
4	36-7	.837	4	5-9	.35
5	25-2	.926	5	8-9	.47
6	17-4	.810	6	3-11	.21
7	17-6	.739	7	2-5	.28
8	8-5	.615	8	4-11	.26
9	13-9	.591	9	8-11	.42
10	15-3	.833	10	3-12	.20
11	14-5	.737	11	6-20	.23
12	11-4	.733	12	8-14	.36
13	18-6	.750	13	7-7	.50
14	11-2	.846	14	2-17	.10
15	14-4	.778	15	8-12	.40
16	11-7	.611	16	3-9	.25
17	26-8	.765	17	5-10	.33
18	12-9	.571	18	2-15	.11
19	4-2	.667	19	6-11	.35
20	14-6	.700	20	9-7	.56
21	3-2	.600	21	0-10	.00
22	17-11	.607	22	1-3	.25
23	6-1	.857	23	4-5	.44
24	8-3	.727	24	2-6	.25
25	4-3	.571	25	6-5	.54
Total	342-121	.739	Total	112-264	.29

PITT IN THE AP POLL	
Total Polls Ranked	260
Top 10 Rankings	117
Longest Consecutive Polls Ranked	60
Current Streak	0
Carrent Stream	
Years Ranked	
<u>Total Years</u>	23
Consecutive Years	13
<u>Current Streak</u>	1
Final Poll	
Total Polls	12
Top 10	5
High Rank	4
nigh Kank	
No. 1 Ranking	
Total Rankings	3
Most No. 1 Weeks in Succession	2
Weeks Ranked By Ranking	
First Ranked: Dec. 16, 1958 (No. 18)	
Last Ranked: Jan. 11, 2016 (No. 20)	
Rank	
	Weeks
No. 1	3
No. 1 No. 2	3
No. 1 No. 2 No. 3	3 11 16
No. 1 No. 2 No. 3 No. 4	3 11 16 21
No. 1 No. 2 No. 3 No. 4 No. 5	3 11 16 21 15
No. 1 No. 2 No. 3 No. 4 No. 5 No. 6	3 11 16 21 15 12
No. 1 No. 2 No. 3 No. 4 No. 5 No. 6 No. 7	3 11 16 21 15 12
No. 1 No. 2 No. 3 No. 4 No. 5 No. 6 No. 7 No. 8	3 11 16 21 15 12
No. 1 No. 2 No. 3 No. 4 No. 5 No. 6 No. 7	3 11 16 21 15 12 12 7
No. 1 No. 2 No. 3 No. 4 No. 5 No. 6 No. 7 No. 8 No. 9	3 11 16 21 15 12 12 7 13
No. 1 No. 2 No. 3 No. 4 No. 5 No. 6 No. 7 No. 8 No. 9 No. 10	3 11 16 21 15 12 12 7 13
No. 1 No. 2 No. 3 No. 4 No. 5 No. 6 No. 7 No. 8 No. 9 No. 10 No. 11 No. 12 No. 13	3 11 16 21 15 12 12 7 13 10
No. 1 No. 2 No. 3 No. 4 No. 5 No. 6 No. 7 No. 8 No. 9 No. 10 No. 11 No. 12 No. 13 No. 14	3 11 16 21 15 12 12 7 13 10 10
No. 1 No. 2 No. 3 No. 4 No. 5 No. 6 No. 7 No. 8 No. 9 No. 10 No. 11 No. 12 No. 13 No. 14 No. 15	3 11 16 21 15 12 12 7 13 10 10 9 10 8
No. 1 No. 2 No. 3 No. 4 No. 5 No. 6 No. 7 No. 8 No. 9 No. 10 No. 11 No. 12 No. 13 No. 14 No. 15 No. 16	3 11 16 21 15 12 12 7 13 10 10 9 10 8
No. 1 No. 2 No. 3 No. 4 No. 5 No. 6 No. 7 No. 8 No. 9 No. 10 No. 11 No. 12 No. 13 No. 14 No. 15 No. 16 No. 16 No. 17	3 11 16 21 15 12 12 7 13 10 10 9 10 8 10
No. 1 No. 2 No. 3 No. 4 No. 5 No. 6 No. 7 No. 8 No. 9 No. 10 No. 11 No. 12 No. 13 No. 14 No. 15 No. 16 No. 17 No. 18	3 11 16 21 15 12 12 7 13 10 10 9 10 8 10 13 18
No. 1 No. 2 No. 3 No. 4 No. 5 No. 6 No. 7 No. 8 No. 9 No. 10 No. 11 No. 12 No. 13 No. 14 No. 15 No. 16 No. 17 No. 16 No. 17 No. 18 No. 19	3 11 16 21 15 12 12 7 13 10 10 9 10 8 10 13 13
No. 1 No. 2 No. 3 No. 4 No. 5 No. 6 No. 7 No. 8 No. 9 No. 10 No. 11 No. 12 No. 13 No. 14 No. 15 No. 16 No. 17 No. 18 No. 17 No. 18 No. 19 No. 19 No. 20	3 11 16 21 15 12 12 17 13 10 10 9 10 8 10 13 18 11 13
No. 1 No. 2 No. 3 No. 4 No. 5 No. 6 No. 7 No. 8 No. 9 No. 10 No. 11 No. 12 No. 13 No. 14 No. 15 No. 16 No. 17 No. 18 No. 17 No. 18 No. 19 No. 19 No. 19 No. 19 No. 19 No. 19 No. 20 No. 21	3 11 16 21 15 12 12 17 13 10 10 9 10 8 10 13 18 11 13 18
No. 1 No. 2 No. 3 No. 4 No. 5 No. 6 No. 7 No. 8 No. 9 No. 10 No. 11 No. 12 No. 13 No. 14 No. 15 No. 16 No. 17 No. 18 No. 19 No. 20 No. 20 No. 21 No. 22	3 11 16 21 15 12 12 12 13 10 10 9 10 8 10 13 18 11 3 12 13 14
No. 1 No. 2 No. 3 No. 4 No. 5 No. 6 No. 7 No. 8 No. 9 No. 10 No. 11 No. 12 No. 13 No. 14 No. 15 No. 16 No. 17 No. 18 No. 16 No. 17 No. 18 No. 19 No. 20 No. 20 No. 21 No. 22 No. 23	3 11 16 21 15 12 12 7 13 10 10 9 9 10 8 10 13 18 11 3 12 3
No. 1 No. 2 No. 3 No. 4 No. 5 No. 6 No. 7 No. 8 No. 9 No. 10 No. 11 No. 12 No. 13 No. 14 No. 15 No. 16 No. 17 No. 18 No. 19 No. 20 No. 20 No. 21 No. 22	3 11 16 21 15 12 12 12 13 10 10 9 10 8 10 13 18 11 3 12 13 14

PITT IN THE NCAA RANKINGS (THRU GAMES ON 2/7/22)

Statistic		Conference	Value	National Leader	Value	Conference Leader	Value
	Rank	Rank		l=			_
3-pt Field Goal Attempts (350 ranked)	298	13		Eastern Ky.		Wake Forest	589
Assist Turnover Ratio (350 ranked)	313	15		lowa		Duke	1.62
Assists Per Game (350 ranked)	314	15		Arizona		Duke	17.5
Blocked Shots Per Game (350 ranked)	113	7	3.7	Auburn	8.2	Duke	5.6
Defensive Rebounds per Game (350 ranked)	255	9	24.29	Gonzaga	32.52	North Carolina	29.57
Fewest Fouls (350 ranked)	188	12	371	New Hampshire	261	Notre Dame	301
Fewest Turnovers (350 ranked)	289	14	324	New Hampshire	170	Miami (FL)	222
Field-Goal Percentage (350 ranked)	300	14	41.5	Gonzaga	53.6	Wake Forest	48.7
Field-Goal Percentage Defense (350 ranked)	187	9	43.1	Houston	36.0	Wake Forest	40.3
Free Throw Attempts (350 ranked)	10	1	511	lona	545	Pittsburgh	511
Free Throws Made (350 ranked)	20	1	355	Weber St.	399	Pittsburgh	355
Free-Throw Percentage (350 ranked)	230	13	69.5	Villanova	83.3	North Carolina	75.6
Offensive Rebounds Per Game (350 ranked)	188	7	10.00	South Carolina St.	15.35	NC State	12.25
Personal Fouls Per Game (350 ranked)	93	9	15.5	Western Ky.	12.0	Notre Dame	13.1
Rebound Margin (350 ranked)	109	4	3.0	Purdue	11.7	North Carolina	7.6
Scoring Defense (350 ranked)	120	6	67.0	Texas	55.8	Virginia	59.9
Scoring Margin (350 ranked)	294	15	-5.2	Gonzaga	25.6	Duke	15.2
Scoring Offense (350 ranked)	337	15	61.8	Gonzaga	90.9	Duke	80.2
Steals Per Game (350 ranked)	282	12	5.5	Abilene Christian	11.2	Florida St.	9.5
Three Pt FG Defense (350 ranked)	298	11	35.8	UC Irvine	25.8	Duke	29.7
Three-Point Field Goals Per Game (350 ranked)	330	14	5.4	Oral Roberts	12.4	Virginia Tech	9.4
Three-Point Field-Goal Percentage (350 ranked)	260	14	32.2	South Dakota St.	44.5	Virginia Tech	42.1
Total 3-point FGM (350 ranked)	300	13	129	Furman	316	Virginia Tech	225
Total Assists (350 ranked)	259	14	262	Belmont	481	Duke	403
Total Blocks (350 ranked)	90	6	89	Auburn	188	Duke	128
Total Rebounds (350 ranked)	125	7	823	BYU	994	North Carolina	927
, , ,				UTSA	994		
Total Rebounds Per Game (350 ranked)	245	11	34.29	Arizona	43.82	North Carolina	40.30
Total Steals (350 ranked)	234	11	133	Eastern Ky.	259	Florida St.	208
Turnover Margin (349 ranked)	329	15	-3.0	Abilene Christian	9.2	Miami (FL)	4.0
Turnovers Forced (350 ranked)	324	14	10.46	Abilene Christian	21.91	Florida St.	15.86
Turnovers Per Game (350 ranked)	232	14	13.5	Wisconsin	8.3	Miami (FL)	9.7
Won-Lost Percentage (350 ranked)	282	15	33.3	Auburn	95.7	Duke	82.6

Statistic	Player	National Rank	Conference Rank	Value	National Leader	Value	Conference Leader	Value
3-pt Field Goal Attempts (349 ranked)					Darius McGhee, Liberty	244	Terquavion Smith, NC State	186
Assist Turnover Ratio (350 ranked)	Femi Odukale	323	17	1.20	Reece Beekman, Virginia	3.75	Reece Beekman, Virginia	3.75
Assists Per Game (333 ranked)	Femi Odukale	293	15	3.2	Yuri Collins, Saint Louis	8.5	Alondes Williams, Wake Forest	5.2
Blocked Shots Per Game (344 ranked)	Mouhamadou Gueye	45	4	1.96	Jamarion Sharp, Western Ky.	4.39	Mark Williams, Duke	3.13
Defensive Rebounds per Game (349 ranked)	John Hugley Mouhamadou Gueye	98 344	8 18	5.54 4.42	Fardaws Aimaq, Utah Valley	10.23	Armando Bacot, North Carolina	8.57
Double Doubles (286 ranked)	John Hugley Mouhamadou Gueye	39 190	3 14	7	Fardaws Aimaq, Utah Valley	19	Armando Bacot, North Carolina	17
Field-Goal Percentage (313 ranked)					Zach Edey, Purdue	68.5	Paul Atkinson Jr., Notre Dame	59.9
Free Throw Attempts (339 ranked)	John Hugley Femi Odukale	2 31	1 3	168 130	Tanner Holden, Wright St.	174	John Hugley, Pittsburgh	168
Free Throws Made (350 ranked)	John Hugley Femi Odukale Jamarius Burton	5 78 289	1 5 18	122 84 60	Tanner Holden, Wright St.	141	John Hugley, Pittsburgh	122
Free-Throw Percentage (350 ranked)	Jamarius Burton John Hugley	47 307	4 16	87.0 72.6	Reyne Smith, Col. of Charleston	94.8	Joseph Girard III, Syracuse	90.8
Minutes Per Game (350 ranked)	Jamarius Burton Femi Odukale	61 200	4 20	34:59 32:59	M.J. Randolph, Florida A&M	38:28	Buddy Boeheim, Syracuse	37:36
Offensive Rebounds Per Game (345 ranked)	John Hugley	108	5	2.58	Oscar Tshiebwe, Kentucky	5.09	Armando Bacot, North Carolina	3.70
Points Per Game (349 ranked)	John Hugley	304	17	14.2	Antoine Davis, Detroit Mercy	23.3	Alondes Williams, Wake Forest	19.8
Rebounds Per Game (343 ranked)	John Hugley	67	5	8.1	Oscar Tshiebwe, Kentucky	15.2	Armando Bacot, North Carolina	12.3
Steals Per Game (350 ranked)					Jacob Gilyard, Richmond	3.25	Reece Beekman, Virginia	2.17
Three-Point Field Goals Per Game (345 ranked)					Max Abmas, Oral Roberts	4.22	Terquavion Smith, NC State	2.88
Three-Point Field-Goal Percentage (99 ranked)					Kyle Foster, Howard	49.7	Hunter Cattoor, Virginia Tech	46.9
Total 3-point FGM (342 ranked)					Darius McGhee, Liberty	99	Terquavion Smith, NC State	69
Total Assists (340 ranked)	Femi Odukale	242	14	73	Yuri Collins, Saint Louis	186	Alondes Williams, Wake Forest	125
Total Blocks (337 ranked)	Mouhamadou Gueye	35	4	47	Jamarion Sharp, Western Ky.	101	Mark Williams, Duke	72
Total Field Goal Attempts (347 ranked)	Jamarius Burton John Hugley	277 302	19 22	248 243	Max Abmas, Oral Roberts	410	Buddy Boeheim, Syracuse	370
Total Field Goals Made (347 ranked)	John Hugley	330	26	107	Isiaih Mosley, Missouri St.	186	Alondes Williams, Wake Forest	175
Total Minutes (350 ranked)	Jamarius Burton Femi Odukale John Hugley	104 128 293	13 17 31	769:31 758:35 706:30	Jacob Gilyard, Richmond	906:33	Dereon Seabron, NC State	870:28
Total Points (344 ranked)	John Hugley	176	13	341	Darius McGhee, Liberty	530	Alondes Williams, Wake Forest	474
Total Rebounds (343 ranked)	John Hugley Mouhamadou Gueye	39 233	3 18	195 142	Oscar Tshiebwe, Kentucky	349	Armando Bacot, North Carolina	282
Total Steals (345 ranked)					Jacob Gilyard, Richmond	78	Reece Beekman, Virginia	52
Triple Doubles (1 ranked)					14 players tied	1	Alondes Williams, Wake Forest Wendell Moore Jr., Duke	1 1

Official Basketball Box Score -- Game Totals -- Final Statistics The Citadel vs Pittsburgh 11/09/21 7:00 pm at Pittsburgh, PA

The Citadel 78 • 1-0,0-0 SoCon

			Total	3-Ptr		Rel	ooun	ıds							
##	Player		FG-FGA	FG-FGA	FT-FTA	Off	Def	Tot	PF	TP	Α	TO	Blk	Stl	Min
01	Stephen Clark	f	3-6	0-2	0-0	2	4	6	4	6	2	2	2	1	22
11	Jason Roche	f	8-14	8-14	3-3	1	4	5	2	27	0	0	0	0	37
33	Hayden Brown	f	8-18	0-4	3-4	3	4	7	3	19	4	1	0	1	32
12	Brent Davis	g	1-4	1-3	1-4	1	5	6	2	4	4	1	0	0	27
13	Tyler Moffe	g	5-9	2-3	0-0	0	4	4	1	12	5	4	0	1	35
00	Jackson Price		0-1	0-1	0-0	0	0	0	2	0	0	1	0	0	8
03	Rudy Fitzgibbons III		2-8	2-8	0-0	1	4	5	2	6	2	1	0	1	21
14	Brady Spence		2-2	0-0	0-0	1	1	2	3	4	0	0	0	1	10
23	Owen Spencer		0-1	0-1	0-0	0	1	1	4	0	1	0	0	0	8
	Team					0	3	3							
	Totals		29-63	13-36	7-11	9	30	39	23	78	18	10	2	5	200

FG % 1st Half: 17-36 47.2% 2nd half: 12-27 44.4% Game: 29-63 46.0% 3FG % 1st Half: 7-19 36.8% 2nd half: 6-17 35.3% Game: 13-36 36.1% FT % 1st Half: 2-4 50.0% 2nd half: 5-7 71.4% Game: 7-11 63.6% Deadball Rebounds

Pittsburgh 63 • 0-1,0-0 ACC

			Total	3-Ptr		Rel	ooun	ds .							
##	Player		FG-FGA	FG-FGA	FT-FTA	Off	Def	Tot	PF	TP	Α	TO	Blk	Stl	Min
15	Mouhamadou Gueye	f	0-5	0-2	2-3	1	7	8	3	2	0	1	0	0	22
23	John Hugley	f	10-20	0-3	7-13	5	5	10	2	27	2	2	1	1	34
24	William Jeffress	f	1-10	0-5	2-2	4	3	7	1	4	2	0	0	0	33
02	Femi Odukale	g	8-14	1-1	3-9	2	2	4	4	20	4	3	0	3	36
05	Nate Santos	g	2-8	1-6	0-0	1	1	2	2	5	3	0	0	0	28
01	Chris Payton		0-0	0-0	0-0	0	1	1	1	0	0	0	0	0	3
03	Noah Collier		1-2	0-0	1-4	2	1	3	2	3	0	0	1	0	15
04	Dan Oladapo		1-1	0-0	0-0	0	0	0	0	2	0	1	0	1	6
31	Onyebuchi Ezeakudo		0-0	0-0	0-0	0	3	3	1	0	3	0	0	1	23
	Team					1	4	5				1			
	Totals		23-60	2-17	15-31	16	27	43	16	63	14	8	2	6	200

FG % 1st Half: 12-34 35.3% 2nd half: 11-26 42.3% Game: 23-60 38.3% 3FG % 1st Half: 1-9 11.1% 2nd half: 1-8 12.5% Game: 2-17 11.8% FT% 1st Half: 6-14 42.9% 2nd half: 9-17 52.9% Game: 15-31 48.7%

Deadball Rebounds

Officials: Ron Tyburski,Tim Comer,Bert Smith Technical fouls: The Citadel-None. Pittsburgh-None. Attendance: 7585 2021-22 Men's Basketball. Round: 0. Pittsburgh vs The Citadel. Played at Peter

Score by periods	1st	2nd	Total
The Citadel	43	35	78
Pittsburgh	31	32	63

Last FG - CIT 2nd-00:21, PITT 2nd-00:06. Largest lead - CIT by 18 1st-12:39, PITT by 2 1st-19:26. CIT led for 39:00. PITT led for 00:26. Game was tied for 00:34.

	In	Off	2nd	Fast	
Points	Paint	T/O	Chance	Break	Bench
CIT	28	8	15	8	10
PITT	34	9	4	4	5

Score tied - 0 times Lead changed - 1 time.

Official Basketball Box Score -- Game Totals -- Final Statistics Pittsburgh vs West Virginia 11/12/21 8:30 pm at Morgantown, WV

Pittsburgh 59 • 0-2,0-0 ACC

			Total	3-Ptr		Rel	ooun	ds							
##	Player		FG-FGA	FG-FGA	FT-FTA	Off	Def	Tot	PF	TP	Α	TO	Blk	Stl	Min
15	Mouhamadou Gueye	f	5-9	0-1	0-0	0	4	4	3	10	2	6	3	1	33
23	John Hugley	f	7-10	1-1	2-2	2	4	6	3	17	2	3	0	0	24
24	William Jeffress	f	2-4	0-0	4-6	2	5	7	3	8	2	3	0	1	34
02	Femi Odukale	g	2-7	0-0	3-5	1	1	2	2	7	4	8	1	2	31
05	Nate Santos	g	2-5	1-3	0-0	1	5	6	2	5	1	4	0	2	34
01	Chris Payton		0-0	0-0	0-0	0	1	1	1	0	0	1	0	1	2
03	Noah Collier		0-0	0-0	0-0	0	1	1	2	0	1	0	0	0	6
04	Dan Oladapo		4-4	0-0	0-2	2	1	3	0	8	0	2	0	0	15
31	Onyebuchi Ezeakudo		1-1	1-1	1-2	0	1	1	1	4	3	4	0	0	21
	Team					4	1	5				1			
	Totals		23-40	3-6	10-17	12	24	36	17	59	15	32	4	7	200

FG % 1st Half: 10-20 50.0% 2nd half: 13-20 65.0% Game: 23-40 57.5% 3FG % 1st Half: 2-3 66.7% 2nd half: 1-3 33.3% Game: 3-6 50.0% FT % 1st Half: 2-4 50.0% 2nd half: 8-13 61.5% Game: 10-17 58.8%

West Virginia 74 • 2-0,0-0 Big 12

•••	se vingilia / 4 v L 0/0	٠.	J.9												
			Total	3-Ptr		Ret	oun	ds							
##	Player		FG-FGA	FG-FGA	FT-FTA	Off	Def	Tot	PF	TP	Α	TO	Blk	Stl	Min
11	Jalen Bridges	f	6-9	4-6	2-3	3	3	6	1	18	1	1	5	0	32
13	Isaiah Cottrell	f	2-4	0-2	0-0	1	0	1	2	4	0	1	1	0	13
00	Kedrian Johnson	g	2-4	0-1	0-3	1	1	2	3	4	6	1	0	7	24
12	Taz Sherman	g	6-20	2-9	3-3	1	4	5	2	17	1	3	2	2	37
22	Sean McNeil	g	4-9	3-4	0-0	0	0	0	0	11	2	1	0	1	33
01	Pauly Paulicap		3-4	0-0	0-1	0	2	2	1	6	1	0	0	1	9
02	Kobe Johnson		2-2	0-0	0-0	0	0	0	0	4	0	1	0	0	14
03	Gabe Osabuohien		0-0	0-0	0-0	0	0	0	4	0	1	3	0	2	12
05	Dimon Carrigan		0-2	0-0	0-0	1	1	2	3	0	0	0	3	2	14
10	Malik Curry		5-5	0-0	0-1	0	0	0	1	10	3	0	0	2	12
	Team					2	0	2				3			
	Totals		30-59	9-22	5-11	9	11	20	17	74	15	14	11	17	200

FG % 1st Half: 15-29 51.7% 2nd half: 15-30 50.0% Game: 30-59 50.8% 3FG % 1st Half: 4-10 40.0% 2nd half: 5-12 41.7% Game: 9-22 40.9% FT% 1st Half: 2-6 33.3% 2nd half: 3-5 60.0% Game: 5-11 45.5%

Deadball Rebounds

Deadball Rebounds

Officials: Jeb Hartness,Mike Roberts,Kipp Kissinger Technical fouls: Pittsburgh-None. West Virginia-None. Attendance: 14100 2021-22 Men's Basketball. Round: 0. Pittsburgh vs West Virginia. Played at WVU

Score by periods	1s	t 2ı	nd	Total	
Pittsburgh	24	1 3	5	59	
West Virginia	36	3	8	74	
Last FG - PITT 2nd-0 Largest lead - PITT b PITT led for 03:56. V	y 4 1st-15:22, WV	U by			01:54.

Off 2nd Fast T/O Chance Break Bench 13 11 11 12 34 8 21 20

Official Basketball Box Score -- Game Totals -- Final Statistics **UNCW** vs Pittsburgh 11/16/21 7:00 pm at Pittsburgh, PA

UNCW 51 • 1-2,0-0 CAA

			Total	3-Ptr		Rel	ooun	ds							
##	Player		FG-FGA	FG-FGA	FT-FTA	Off	Def	Tot	PF	TP	Α	TO	Blk	Stl	Min
01	Jaylen Fornes	g	2-8	1-5	0-0	1	2	3	4	5	2	2	0	1	30
02	Shykeim Phillips	g	3-9	1-3	0-2	0	3	3	4	7	1	0	0	1	22
03	James Baker	g	1-8	0-1	0-0	2	6	8	3	2	0	1	2	0	31
04	Mike Okauru	g	5-11	1-4	1-2	1	4	5	2	12	3	2	0	1	30
30	Jaylen Sims	g	1-7	0-2	3-4	1	2	3	3	5	1	1	0	1	30
10	Jamahri Harvey		0-0	0-0	0-0	0	0	0	0	0	0	1	0	0	4
13	Trazarien White		3-10	1-4	7-9	5	2	7	3	14	1	1	0	3	29
14	Alec Oglesby		2-5	2-4	0-0	0	1	1	0	6	0	1	0	2	15
23	Amari Kelly		0-1	0-0	0-0	0	0	0	5	0	0	1	1	0	9
	Team					2	1	3							
	Totals		17-59	6-23	11-17	12	21	33	24	51	8	10	3	9	200

FG % 1st Half: 7-25 28.0% 2nd half: 10-34 29.4% Game: 17-59 28.8% 3FG % 1st Half: 1-9 11.1% 2nd half: 5-14 35.7% Game: 6-23 26.1% FT % 1st Half: 6-9 66.7% 2nd half: 5-8 6.2% Game: 11-17 6.4.1% Deadball Rebounds

Official Basketball Box Score -- Game Totals -- Final Statistics Towson vs Pittsburgh 11/19/21 6:00 pm at Pittsburgh, PA

Towson 59 • 2-2.0-0 CAA

Pittsburgh 63 • 2-2,0-0 ACC

John Hugley William Jeffress

Femi Odukale Nate Santos Chris Payton

Jamarius Burton

Mouhamadou Gueve

Onyebuchi Ezeakudo

Noah Collier

##	Player	FG-FGA	FG-FGA	FT-FTA	Off	Def	Tot	PF	TP	Α	TO	Blk	Stl	Min
32	Charles Thompson f	0-0	0-0	0-0	0	2	2	5	0	1	2	1	0	14
55	Cameron Holden f	9-15	3-6	4-5	2	5	7	4	25	2	1	0	1	39
00	Antonio Rizzuto g	1-5	1-4	1-2	1	3	4	2	4	1	0	0	0	20
01	Terry Nolan Jr. g	3-12	1-8	4-7	3	1	4	2	11	5	3	0	2	34
25	Nicolas Timberlake g	5-13	2-4	0-0	1	3	4	2	12	1	2	0	2	33
10	Rahdir Hicks	0-2	0-1	0-0	0	0	0	0	0	1	0	0	0	7
11	Jason Gibson	0-5	0-4	0-0	0	3	3	3	0	2	0	0	2	26
13	Chase Paar	3-6	0-0	1-4	4	3	7	3	7	1	0	1	0	25
35	Chris Biekeu	0-0	0-0	0-0	0	0	0	0	0	0	0	0	0	2
	Team				2	3	5							
	Totals	21-58	7-27	10-18	13	23	36	21	59	14	8	2	7	200

FG % 1st Half: 10-23 43.5% 2nd half: 11-35 31.4% Game: 21-58 36.2% 3FG % 1st Half: 4-11 36.4% 2nd half: 3-16 18.8% Game: 7-27 25.9% FT % 1st Half: 5-11 45.5% 2nd half: 5-7 71.4% Game: 10-18 55.6%

FG-FGA FG-FGA FT-FTA Off Def Tot PF

3-4 3-5

3-4 1-4

2-2

1-3 3-4

0-0

0-0 21-47 5-18 16-26 8 28 36 16

0-0

0-1

0-3 1-3

4-8 0-0

0-0 0-2

0 - 1

Rebounds

1 1 0 4 0 2 0 0 2 4 2 0

0 4 4 3 3 2 5 2

Pittsburgh 59 • 1-2,0-0 ACC

			-												
			Total	3-Ptr		Rel	ooun	ds							
##	Player		FG-FGA	FG-FGA	FT-FTA	Off	Def	Tot	PF	TP	Α	TO	Blk	Stl	Min
04	Dan Oladapo	f	3-5	0-0	3-4	4	1	5	0	9	1	3	0	1	29
23	John Hugley	f	4-11	0-2	5-5	4	7	11	1	13	3	2	0	1	35
24	William Jeffress	f	3-6	0-0	1-5	3	6	9	4	7	0	5	0	3	27
02	Femi Odukale	g	5-12	0-1	5-9	2	5	7	1	15	3	2	1	0	34
05	Nate Santos	g	3-3	0-0	0-0	0	3	3	2	6	1	1	0	0	19
01	Chris Payton		0-0	0-0	1-2	1	0	1	0	1	0	1	1	0	6
03	Noah Collier		0-1	0-0	0-0	0	1	1	0	0	0	0	0	0	5
11	Jamarius Burton		3-9	1-1	0-0	0	1	1	4	7	0	0	0	0	25
15	Mouhamadou Gueye		0-1	0-0	1-2	1	3	4	1	1	0	1	2	0	7
31	Onyebuchi Ezeakudo		0-1	0-0	0-2	0	0	0	1	0	0	2	0	1	13
	Team					0	5	5							
	Totals		21-49	1-4	16-29	15	32	47	14	59	8	17	4	6	200

FG % 1st Half: 14-27 51.9% 2nd half: 7-22 31.8% Game: 21-49 42.9% 3FG % 1st Half: 1-3 33.3% 2nd half: 0-1 0.0% Game: 1-4 25.0% FT % 1st Half: 5-9 55.6% 2nd half: 11-20 55.0% Game: 16-29 55.2% Deadball Rebounds

Officials: A.J. Desai,Raymie Styons,Jamie Luckie Technical fouls: UNCW-None. Pittsburgh-None. Attendance: 7261 2021-22 Men's Basketball. Round: 0. Pittsburgh vs UNCW. Played at Petersen Eve

Score by periods	1st	2nd	Total
UNCW	21	30	51
Pittsburgh	34	25	59

Last FG - UNCW 2nd-06:02, PITT 2nd-08:40. Largest lead - UNCW None, PITT by 17 2nd-18:51. UNCW led for 00:00. PITT led for 39:13. Game was tied for 00:47.

Score tied - 1 time. Lead changed - 0 times.

FG % 1st Half: 8-25 32.0% 2nd half: 13-22 59.1% Game: 21-47 44.7% 3FG % 1st Half: 3-11 27.3% 2nd half: 2-7 28.6% Game: 5-18 27.8% FT % 1st Half: 7-10 70.0% 2nd half: 9-16 56.3% Game: 16-26 61.5%

Player Dan Oladapo

04 23

01

Officials: Greg Evans,Tony Chiazza,Bert Smith Technical fouls: Towson-None. Pittsburgh-None. Attendance: 7612 2021-22 Men's Basketball. Round: 0. Pittsburgh vs Towson. Played at Petersen E

Total 3-Ptr

2-6

1-6

4-9 1-1

3-3

0 - 1

4-12

0-0 0-0

Score by periods	1st	2nd	Total
Towson	29	30	59
Pittsburgh	26	37	63

Last FG - TOWSON 2nd-00:03, PITT 2nd-02:23. Largest lead - TOWSON by 7 2nd-17:59, PITT by 4 2nd-00:59. TOWSON led for 23:58. PITT led for 10:48. Game was tied for 05:14.

Off 2nd Fast T/O Chance Break Bench 13 10 10 7 9 11 11 20

4 0 1 1 1 0 0 0 0 0 0 0

63 16 11

TP A TO Blk Stl Min

2 3 0 0 0 0 2 0 0

3 200

3 7 0 11 4 0 1

Official Basketball Box Score -- Game Totals -- Final Statistics Vanderbilt vs Pittsburgh 11/24/21 9:00 pm at Pittsburgh, PA

Vanderbilt 68 • 4-1,0-0 SEC

			Total	3-Ptr		Rel	our	ds							
##	Player		FG-FGA	FG-FGA	FT-FTA	Off	Def	Tot	PF	TP	Α	TO	Blk	Stl	Min
10	Myles Stute	f	2-6	2-5	2-2	0	1	1	1	8	0	0	0	2	18
42	Quentin Millora-Brow	f	3-4	0-0	2-2	1	2	3	2	8	2	1	2	0	25
00	Tyrin Lawrence	g	4-7	0-3	1-1	1	3	4	3	9	3	2	0	1	27
02	Scotty Pippen Jr.	g	5-12	1-5	0-2	0	5	5	3	11	5	2	0	3	31
04	Jordan Wright	g	3-9	2-5	1-2	0	7	7	1	9	2	2	0	1	36
05	Shane Dezonie		0-1	0-0	0-0	0	0	0	0	0	0	1	0	0	8
11	Gabe Dorsey		0-0	0-0	0-0	0	0	0	0	0	0	0	0	0	2
12	Trey Thomas		4-8	4-6	2-2	1	2	3	0	14	1	0	0	0	16
15	Terren Frank		2-3	1-1	0-0	0	0	0	3	5	0	1	0	0	18
23	Jamaine Mann		2-2	0-0	0-0	2	2	4	2	4	0	1	0	1	19
	Team					1	2	3							
	Totals		25-52	10-25	8-11	6	24	30	15	68	13	10	2	8	200

FG % 1st Half: 10-26 38.5% 2nd half: 15-26 57.7% Game: 25-52 48.1% 3FG % 1st Half: 3-12 25.0% 2nd half: 7-13 53.8% Game: 10-25 40.0% FT % 1st Half: 1-2 50.0% 2nd half: 7-9 77.8% Game: 8-11 72.7% Deadball Rebounds

Pittsburgh 52 • 2-3,0-0 ACC

			Total	3-Ptr		Rel	oour	ıds							
##	Player		FG-FGA	FG-FGA	FT-FTA	Off	Def	Tot	PF	TP	Α	TO	Blk	Stl	Min
04	Dan Oladapo	f	2-5	0-0	1-2	2	1	3	0	5	0	1	0	0	22
23	John Hugley	f	0-6	0-2	1-2	1	3	4	3	1	2	2	0	0	21
24	William Jeffress	f	0-6	0-2	4-4	1	0	1	0	4	0	2	2	1	24
02	Femi Odukale	g	3-5	1-1	7-7	0	1	1	2	14	2	1	1	0	32
05	Nate Santos	g	5-14	1-8	0-1	2	4	6	1	11	1	1	0	1	34
01	Chris Payton		0-0	0-0	0-0	0	0	0	1	0	1	0	0	0	2
03	Noah Collier		0-0	0-0	0-0	1	2	3	3	0	0	1	0	0	17
11	Jamarius Burton		4-9	0-2	1-3	0	2	2	1	9	2	1	0	1	28
15	Mouhamadou Gueye		3-4	0-0	0-0	2	4	6	0	6	0	3	0	1	15
31	Onyebuchi Ezeakudo		0-0	0-0	0-0	0	0	0	0	0	1	0	0	0	3
35	Max Amadasun		1-1	0-0	0-0	0	0	0	0	2	0	0	0	1	2
	Team					0	4	4				1			
	Totals		18-50	2-15	14-19	9	21	30	11	52	9	13	3	5	200

FG % 1st Half: 9-26 34.6% 2nd half: 9-24 37.5% Game: 18-50 36.0% 3FG % 1st Half: 2-11 18.2% 2nd half: 0-4 0.0% Game: 2-15 13.3% FT % 1st Half: 3-4 75.0% 2nd half: 11-15 73.3% Game 14-19 73.4% Deadball Rebounds 4,1

Officials: Doug Sirmons,Ted Valentine,Mike Roberts
Technical fouls: Vanderbilt-None. Pittsburgh-None.
Attendance: 7460
2021-22 Men's Basketball. Round: 0. Pittsburgh vs Vanderbilt. Played at Peters

Score by periods	1st	2nd	Total
Vanderbilt	24	44	68
Pittsburgh	23	29	52

Last FG - VANDY 2nd-03:19, PITT 2nd-00:16. Largest lead - VANDY by 20 2nd-01:57, PITT by 9 1st-07:29. VANDY led for 26:22. PITT led for 11:09. Game was tied for 02:29.

7/O Chance Break Bench 14 6 14 23 10 11 2 17

Official Baskethall Box Score -- Game Totals -- Final Statistics UMBC vs Pittsburgh 11/27/21 2:00 pm at Pittsburgh, PA

UMBC 87 • 4-2,0-0 America

ı			Total	3-Ptr		Rel	boun	ds							
	##	Player	FG-FGA	FG-FGA	FT-FTA	Off	Def	Tot	PF	TP	Α	TO	Blk	Stl	Min
	32	Dimitrije Spasojevic f	0-3	0-0	1-2	0	3	3	0	1	1	0	0	0	9
	00	Keondre Kennedy g	7-10	4-4	1-1	0	2	2	1	19	2	1	0	3	33
	01	L.J. Owens g	5-8	4-7	4-4	0	2	2	1	18	2	0	0	1	35
	05	Darnell Rogers g	2-9	0-6	6-6	1	2	3	3	10	8	3	0	2	34
	41	Jacob Boonyasith g	2-5	2-5	0-0	1	2	3	3	6	2	1	0	0	26
	03	Hakim Byrd	1-2	0-1	0-0	0	1	1	0	2	0	0	0	0	6
	04	Ray Salnave	2-7	1-3	4-4	0	4	4	3	9	3	1	0	0	23
	10	Szymon Wojcik	3-4	2-3	5-6	1	4	5	3	13	0	0	0	0	17
	15	Yaw Obeng-Mensah	2-3	0-1	2-4	0	2	2	3	6	1	1	0	0	14
	25	Nathan Johnson	1-1	1-1	0-0	0	0	0	1	3	1	0	0	0	3
		Team				0	1	1				1			
ı		Totals	25-52	14-31	23-27	3	23	26	18	87	20	8	0	6	200

FG % 1st Half: 17-29 58.6% 2nd half: 8-23 34.8% Game: 25-52 48.1% 3FG % 1st Half: 11-17 64.7% 2nd half: 3-14 21.4% Game: 14-31 45.2% FT % 1st Half: 10-11 90.9% 2nd half: 13-16 81.3% Game: 23-27 85.2% Deadball Rebounds 2,1

Pittsburgh 77 • 2-4,0-0 ACC

			Total	3-Ptr		Rel	ooun	ids							
##	Player		FG-FGA	FG-FGA	FT-FTA	Off	Def	Tot	PF	TP	Α	TO	Blk	Stl	Min
04	Dan Oladapo	f	0-0	0-0	0-0	0	0	0	0	0	0	1	0	0	5
23	John Hugley	f	8-10	0-0	5-7	2	5	7	4	21	1	4	0	0	30
24	William Jeffress	f	3-7	3-6	0-2	1	7	8	2	9	1	0	0	1	34
02	Femi Odukale	g	5-12	2-5	7-8	2	5	7	5	19	4	3	0	0	32
05	Nate Santos	g	0-3	0-2	2-3	0	1	1	1	2	2	1	0	1	19
03	Noah Collier		1-1	0-0	0-0	1	2	3	1	2	0	0	0	0	10
11	Jamarius Burton		2-11	1-4	2-2	0	1	1	4	7	6	2	0	1	30
15	Mouhamadou Gueye		5-9	4-8	0-0	1	5	6	3	14	1	2	1	0	31
31	Onyebuchi Ezeakudo		1-1	1-1	0-0	0	0	0	0	3	0	0	0	0	9
	Team					1	0	1				1			
	Totals		25-54	11-26	16-22	8	26	34	20	77	15	14	1	3	200

FG % 1st Half: 14-30 46.7% 2nd half: 11-24 45.8% Game: 25-54 46.3% 3FG % 1st Half: 8-14 57.1% 2nd half: 3-12 25.0% Game: 11-26 42.3% FT % 1st Half: 8-8 10.00 2nd half: 8-14 57.1% Game: 16-22 72.7%

Officials: Scott Arbogast, Jerry Heater, Bill Covington Jr. Technical fouls: UMBC-TEAM. Pittsburgh-None. Attendance: 7400 2021-22 Men's Basketball. Round: 0. Pittsburgh vs UMBC. Played at Petersen Eve

Score by periods	1st	2nd	Total
UMBC	55	32	87
Pittsburgh	44	33	77

Last FG - UMBC 2nd-01:38, PITT 2nd-00:15. Largest lead - UMBC by 15 1st-04:30, PITT by 5 1st-16:01. UMBC led for 30:13. PITT led for 08:17. Game was tied for 01:30.

Deadball Rebounds

Official Basketball Box Score -- Game Totals -- Final Statistics Minnesota vs Pittsburgh 11/30/21 7:00 pm at Pittsburgh, PA

Minnesota 54 • 6-0,0-0 Big Ten

			Total	3-Ptr		Rel	boun	ıds								
##	Player		FG-FGA	FG-FGA	FT-FTA	Off	Def	Tot	PF	TP	Α	TO	Blk	Stl	Min	
01	Eric Curry	f	3-10	0-0	0-0	1	4	5	4	6	1	0	0	0	27	
10	Jamison Battle	f	6-13	3-8	1-2	0	7	7	2	16	0	2	0	0	40	
00	Payton Willis	g	6-13	3-8	0-0	2	2	4	2	15	3	1	0	0	37	
12	Luke Loewe	g	1-5	0-1	0-0	1	2	3	0	2	3	1	0	1	28	
20	E.J. Stephens	g	3-8	1-2	2-3	0	5	5	0	9	1	1	0	0	34	
15	Charlie Daniels		1-2	0-0	0-0	0	0	0	4	2	1	2	0	1	8	
22	Danny Ogele		0-0	0-0	0-0	0	1	1	2	0	0	0	0	0	5	
24	Sean Sutherlin		2-8	0-0	0-0	2	2	4	2	4	2	0	1	0	21	
	Team					3	1	4								
	Totals		22-59	7-19	3-5	9	24	33	16	54	11	7	1	2	200	

FG % 1st Half: 10-27 37.0% 2nd half: 12-32 37.5% Game: 22-59 37.3% 3FG % 1st Half: 2-8 25.0% 2nd half: 5-11 45.5% Game: 7-19 36.8% FT % 1st Half: 0-0 0.0% 2nd half: 3-5 60.0% Game: 3-5 60.0% Deadhall

Pittsburgh 53 • 2-5,0-0 ACC

			Total	3-Ptr		Rel	oour	ıds							
##	Player		FG-FGA	FG-FGA	FT-FTA	Off	Def	Tot	PF	TP	Α	TO	Blk	StI	Min
15	Mouhamadou Gueye	f	1-5	0-2	0-0	3	8	11	2	2	2	1	1	0	34
23	John Hugley	f	9-16	1-1	6-11	5	9	14	3	25	0	3	1	1	35
24	William Jeffress	f	2-4	1-2	0-0	0	5	5	1	5	0	1	0	1	38
02	Femi Odukale	g	2-8	0-3	2-2	1	4	5	2	6	5	4	1	2	30
11	Jamarius Burton	g	2-11	0-3	2-2	0	1	1	2	6	3	1	0	0	30
03	Noah Collier		1-1	0-0	0-0	0	1	1	0	2	0	0	0	0	5
04	Dan Oladapo		1-1	0-0	0-0	0	0	0	0	2	0	1	0	0	2
05	Nate Santos		0-1	0-1	0-0	1	0	1	0	0	0	0	0	0	6
31	Onyebuchi Ezeakudo		2-5	1-3	0-0	0	0	0	1	5	3	0	0	0	20
	Team					0	2	2				1			
	Totals		20-52	3-15	10-15	10	30	40	11	53	13	12	3	4	200

FG % 1st Half: 11-28 39.3% 2nd half: 9-24 37.5% Game: 20-52 38.5% 3FG % 1st Half: 2-9 22.2% 2nd half: 1-6 16.7% Game: 3-15 20.0% FT % 1st Half: 0-1 0.0% 2nd half: 10-14 71.4% Game: 10-15 66.7%

Officials: Clarence Armstrong, A.J Desai, Bert Smith Technical fouls: Minnesota-None. Pittsburgh-None.

Attendance: 7736 2021-22 Men's Basketball. Round: 0. Minnesota vs Pittsburgh. Played at Peterse

Score by periods	1st	2nd	Total		
Minnesota	22	32	54	Points	Р
Pittsburgh	24	29	53	MINN	

Last FG - MINN 2nd-00:02, PITT 2nd-03:41. Largest lead - MINN by 6 1st-08:47, PITT by 8 2nd-09:59. MINN led for 10:26. PITT led for 22:07. Game was tied for 07:27.

6 10

Score tied - 8 times. Lead changed - 12 times

Official Basketball Box Score -- Game Totals -- Final Statistics Pittsburgh vs Virginia 12/03/21 8:00 pm at Charlottesville, VA

Pittsburgh 56 • 2-6,0-1 ACC

		Total	3-Ptr		Rel	boun	ds							
Player		FG-FGA	FG-FGA	FT-FTA	Off	Def	Tot	PF	TP	Α	TO	Blk	Stl	Min
Mouhamadou Gueye	f	2-6	1-2	3-4	2	4	6	3	8	1	1	2	0	26
John Hugley	f	2-11	1-5	7-8	1	2	3	4	12	1	2	0	0	36
William Jeffress	f	2-3	2-2	0-0	2	4	6	1	6	2	1	1	1	35
Jamarius Burton	g	4-12	1-2	2-2	0	3	3	1	11	4	1	0	0	39
Onyebuchi Ezeakudo	g	3-6	2-4	0-0	1	2	3	2	8	1	2	0	0	29
Noah Collier		1-1	0-0	0-2	0	0	0	0	2	0	0	0	0	4
Dan Oladapo		3-3	0-0	0-0	2	2	4	1	6	0	1	0	0	14
Nate Santos		1-4	1-1	0-0	0	1	1	0	3	0	0	0	1	17
Team					2	2	4				2			
Totals		18-46	8-16	12-16	10	20	30	12	56	9	10	3	2	200
	Mouhamadou Gueye John Hugley William Jeffress Jamarius Burton Onyebuchi Ezeakudo Noah Collier Dan Oladapo Nate Santos Team	Mouhamadou Gueye f John Hugley f William Jeffress f Jamarius Burton g Onyebuchi Ezeakudo g Noah Collier Dan Oladapo Nate Santos Team	Player FG-FGA Mouhamadou Gueye f 2-6 John Hugley f 2-11 William Jeffress f 2-3 Jamarius Burton g 4-12 Onyebuchi Ezeakudo g 3-6 Noah Collier 1-1 1-1 Dan Oladapo 3-3 Nate Santos 1-4 Team 1-4 1-4	Player FG-FGA FG-FGA FG-FGA Mouhamadou Gueye f 2-6 1-2 John Hugley f 2-11 1-5 William Jeffress f 2-3 2-2 Jamarius Burton g 4-12 1-2 Onyebuchi Ezeakudo g 3-6 2-4 Noah Collier 1-1 0-0 Dan Oladapo 3-3 0-0 Nate Santos 1-4 1-1 Team 1-4 1-1	Player FG-FGA FG-FGA FT-FTA Mouhamadou Gueye f 2-6 1-2 3-4 1-5 7-8 William Jeffress f 2-3 2-2 0-0 Jamarius Burton g 4-12 1-2 2-2 Onyebuchi Ezeakudo g 3-6 2-4 0-0 Nato Collier 1-1 0-0 0-2 Dan Oladapo 3-3 0-0 0-0 Nate Santos 1-4 1-1 0-0 Team 1-4 1-1 0-0	Player FG-FGA FG-FGA FT-FTA Off Mouhamadou Gueye f 2-6 1-2 3-4 2 2-1 1-5 7-8 1 William Jeffress f 2-3 2-2 0-0 2 2 2 2 2 2 2 2 2	Player FG-FGA FG-FGA FT-FTA Off Def	Player FG-FGA FG-FGA FT-FTA Off Def Tot	Player FG-FGA FG-FGA FT-FTA Off Def Tot PF	Player FG-FGA FG-FGA FT-FTA Off Def Tot PF TP Mouhamadou Gueye r 2-6 1-2 3-4 2 4 6 3 8 3 8 3 9 9 9 9 9 9 9 9 9	Player FG-FGA FG-FGA FT-FTA Off Def Tot PF TP A	Player FG-FGA FG-FGA FT-FTA Off Def Tot PF TP A TO	Player FG-FGA FG-FGA FT-FTA Off Def Tot PF TP A TO Blk	Player FG-FGA FG-FGA FT-FTA Off Def Tot PF TP A TO Blk StI

FG % 1st Half: 8-23 34.8% 2nd half: 10-23 43.5% Game: 18-46 39.1% 3FG % 1st Half: 4-10 40.0% 2nd half: 4-6 66.7% Game: 8-16 50.0% FT % 1st Half: 6-6 100.0 2nd half: 6-10 60.0% Game: 12-16 75.0%

Total 3-Dtr

Virginia 57 • 6-3,1-0 ACC

		Total	3=PU		Rei	Jour	ius							
##	Player	FG-FGA	FG-FGA	FT-FTA	Off	Def	Tot	PF	TP	Α	TO	Blk	Stl	Min
01	Jayden Gardner	7-10	0-1	1-1	2	3	5	2	15	4	1	1	0	34
21	Kadin Shedrick	3-6	0-0	0-2	0	0	0	4	6	0	0	2	2	20
00	Kihei Clark	2-4	1-2	4-4	1	4	5	0	9	6	3	0	0	35
02	Reece Beekman	0-5	0-4	0-0	1	2	3	0	0	6	0	0	1	34
04	Armaan Franklin	5-14	0-6	0-0	2	1	3	2	10	1	0	0	0	32
10	Taine Murray	2-4	1-3	0-0	1	1	2	0	5	0	1	1	0	16
22	Francisco Caffaro	3-4	0-0	0-0	0	2	2	5	6	0	1	0	1	17
23	Kody Stattmann	1-2	1-2	0-0	0	0	0	0	3	1	0	0	0	6
24	Igor MiliÄić Jr.	1-3	1-3	0-0	0	2	2	0	3	0	0	0	0	6
	Team				2	3	5							
	Totals	24-52	4-21	5-7	9	18	27	13	57	18	6	4	4	200

FG % 1st Half: 13-26 50.0% 2nd half: 11-26 42.3% Game: 24-52 46.2% 3FG % 1st Half: 2-10 20.0% 2nd half: 2-11 18.2% Game: 4-21 19.0% FT % 1st Half: 2-2 100.0 2nd half: 3-5 60.0% Game: 5-7 71.4%

Officials: Jeffrey Clark,Jamie Luckie,Lee Cassell Technical fouls: Pittsburgh-None. Virginia-None. Attendance: 14257 2021-22 Men's Basketball. Round: 0. Pittsburgh vs Virginia. Played at John Pau

Score by periods	1st	2nd	Total
Pittsburgh	26	30	56
		27	
Virginia	30	2/	57

Last FG - PITT 2nd-00:52, UVA 2nd-00:00. Largest lead - PITT by 4 2nd-14:40, UVA by 10 1st-04:26.
PITT led for 08:04. UVA led for 29:50. Game was tied for 02:06. Score tied - 4 times. Lead changed - 14 times.

Official Basketball Box Score -- Game Totals -- Final Statistics Colgate vs Pittsburgh 12/09/21 8:00 pm at Pittsburgh, PA

Colgate 68 • 4-6,0-0 Patriot

			Total	3-Ptr		Ret	ooun	ds							
##	Player		FG-FGA	FG-FGA	FT-FTA	Off	Def	Tot	PF	TP	Α	TO	Blk	Stl	Min
04	Ryan Moffatt	f	3-9	1-4	4-7	4	2	6	2	11	1	0	0	2	33
14	Keegan Records	f	1-5	0-0	4-4	2	0	2	4	6	0	0	0	0	18
00	Nelly Cummings	g	5-14	0-6	7-7	0	0	0	1	17	3	3	0	1	33
13	Jack Ferguson	g	1-3	1-3	0-0	0	2	2	2	3	1	1	0	2	29
15	Tucker Richardson	g	4-10	2-7	2-2	0	5	5	4	12	5	4	0	0	34
05	Nicolas Louis-Jacque		0-1	0-1	0-0	0	0	0	0	0	0	0	0	0	4
30	Sam Thomson		0-0	0-0	1-2	0	1	1	1	1	0	1	0	0	7
33	Oliver Lynch-Daniels		3-3	2-2	0-0	1	3	4	3	8	0	1	0	0	20
55	Jeff Woodward		5-8	0-0	0-1	1	2	3	4	10	3	0	1	0	22
	Team					2	3	5				2			
	Totals		22-53	6-23	18-23	10	18	28	21	68	13	12	1	5	200
FG	: % 1et Half: 12-28 //2 0%	2nc	half: 10	-25 40 0	10% Can	no. 7	2-53	2 /11	50%						oadball

FG % 1st Half: 12-28 42.9% 2nd half: 10-25 40.0% 3FG % 1st Half: 3-13 23.1% 2nd half: 3-10 30.0% FT % 1st Half: 6-6 100.0 2nd half: 12-17 70.6%

Pittsburgh 71 • 3-6,0-1 ACC

			Total	3-Ptr		Rel	ooun	ds							
##	Player		FG-FGA	FG-FGA	FT-FTA	Off	Def	Tot	PF	TP	Α	то	Blk	Stl	Min
15	Mouhamadou Gueye	f	3-9	1-3	3-3	1	5	6	2	10	0	1	2	0	28
23	John Hugley	f	8-13	0-2	6-8	3	4	7	4	22	1	2	2	2	22
24	William Jeffress	f	3-6	0-1	3-4	1	2	3	4	9	2	0	0	2	23
11	Jamarius Burton	g	5-13	1-3	2-2	2	3	5	1	13	1	2	1	0	37
31	Onyebuchi Ezeakudo	g	2-3	2-2	0-0	0	2	2	3	6	1	1	1	1	26
02	Femi Odukale		0-4	0-3	3-8	0	1	1	1	3	3	0	1	0	22
03	Noah Collier		0-2	0-0	0-0	4	2	6	3	0	1	1	0	0	19
04	Dan Oladapo		0-0	0-0	2-2	0	2	2	2	2	1	2	1	0	11
05	Nate Santos		3-5	0-1	0-0	1	2	3	0	6	0	0	0	0	12
	Team					0	0	0				2			
	Totals		24-55	4-15	19-27	12	23	35	20	71	10	11	8	5	200

FG % 1st Half: 12-30 40.0% 2nd half: 12-25 48.0% 3FG % 1st Half: 3-12 25.0% 2nd half: 1-3 33.3% FT % 1st Half: 4-6 66.7% 2nd half: 15-21 71.4%

Officials: JD Ralls,A.J. Desai,Pat Driscoll Technical fouls: Colgate-None. Pittsburgh-None. Attendance: 7328 2021-22 Men's Basketball. Round: 0. Colgate vs Pittsburgh. Played at Petersen

Score by periods	1st	2nd	Total
Colgate	33	35	68
Pittsburgh	31	40	71

Last FG - COLG 2nd-01:54, PITT 2nd-00:19. Largest lead - COLG by 4 1st-07:37, PITT by 11 2nd-14:20. COLG led for 09:45. PITT led for 28:11. Game was tied for 02:04.

Score tied - 3 times. Lead changed - 4 times.

2nd Fast Chance Break 8 4 12 7

Bench 19 11

Official Basketball Box Score -- Game Totals -- Final Statistics Monmouth vs Pittsburgh 12/12/21 7:00 pm at Pittsburgh, PA

Monmouth 56 • 8-2.2-0 MAAC

		,														
				Total	3-Ptr		Rel	ooun	ıds							
n	##	Player		FG-FGA	FG-FGA	FT-FTA	Off	Def	Tot	PF	TP	Α	TO	Blk	Stl	Min
3	04	Walker Miller	f	2-6	0-0	3-4	2	1	3	4	7	0	2	1	0	25
8	21	Nikkei Rutty	f	0-0	0-0	0-0	1	4	5	3	0	0	1	0	0	25
3	05	George Papas	g	6-15	4-13	1-2	1	5	6	0	17	5	2	1	1	34
9	13	Marcus McClary	g	5-11	0-2	0-0	1	4	5	3	10	0	5	0	2	34
4	33	Shavar Reynolds	g	5-12	1-5	3-4	0	3	3	1	14	2	1	0	2	35
4	00	Myles Foster		2-3	0-0	1-2	2	4	6	1	5	0	0	0	1	18
7	20	Tahron Allen		0-1	0-1	0-0	0	0	0	0	0	0	0	1	0	2
0	24	Myles Ruth		0-3	0-3	0-0	0	0	0	1	0	0	0	0	0	7
2	25	Samuel Chaput		0-1	0-0	0-0	0	0	0	0	0	2	1	0	0	11
	35	Klemen Vuga		1-1	1-1	0-0	0	2	2	3	3	0	0	0	0	9
0		Team					1	0	1				1			
ball		Totals		21-53	6-25	8-12	8	23	31	16	56	9	13	3	6	200

Rebounds FG % 1st Half: 13-27 48:1% 2nd half: 8-26 30.8% 3.1 3FG % 1st Half: 5-11 45:5% 2nd half: 1-14 7.1% FT % 1st Half: 5-8 62.5% 2nd half: 3-4 75.0% Game: 21-53 39.6%

Total 3-Ptr

Pittsburgh 52 • 3-7,0-1 ACC

n				iotai	3"PU		. Rei	Douil	ius .							
<u>n</u> 8	##	Player		FG-FGA	FG-FGA	FT-FTA	Off	Def	Tot	PF	TP	Α	TO	Blk	Stl	Min
2	15	Mouhamadou Gueye	f	1-3	0-1	2-2	0	2	2	2	4	0	1	1	0	13
3	23	John Hugley	f	4-12	0-0	6-9	5	8	13	1	14	2	3	1	0	37
7	24	William Jeffress	f	1-5	0-2	0-0	2	2	4	2	2	1	1	0	0	33
6	11	Jamarius Burton	g	7-12	1-2	0-0	0	1	1	2	15	1	3	0	2	35
2	31	Onyebuchi Ezeakudo	g	0-3	0-3	0-2	1	1	2	2	0	0	3	0	2	31
9	01	Chris Payton		1-1	0-0	0-0	1	1	2	0	2	0	1	0	0	5
1	02	Femi Odukale		3-9	1-3	7-8	1	4	5	4	14	2	3	0	1	28
2	03	Noah Collier		0-0	0-0	0-0	0	0	0	0	0	0	0	0	0	3
	04	Dan Oladapo		0-0	0-0	1-2	0	3	3	1	1	0	0	0	0	6
0	05	Nate Santos		0-5	0-2	0-0	0	2	2	1	0	0	0	0	1	9
ball		Team					2	2	4							
nd:		Totals		17-50	2-13	16-23	12	26	38	15	52	6	15	2	6	200

FG % 1st Half: 6-27 22.2% 2nd half: 11-23 47.8% Game: 17-50 34.0% 3FG % 1st Half: 0-7 0.0% 2nd half: 2-6 33.3% Game: 2-13 15.4% FT% 1st Half: 7-11 63.6% 2nd half: 9-12 75.0% Game: 16-23 69.6%

Officials: Vladimir Voyard-Tadal,Tommy Morrissey,Bert Smith Technical fouls: Monmouth-None. Pittsburgh-None. Attendance: 7579

2021-22 Men's Basketball, Round: 0, Monmouth vs Pittsburgh, Played at Petersen

Score by periods	1st	2nd	Total	
1onmouth	36	20	56	Poin MU
Pittsburgh	19	33	52	PITT

Last FG - MU 2nd-04:41, PITT 2nd-00:28. Largest lead - MU bv 19 2nd-15:43. PITT bv 2 1st-19:12. Score tied - 0 times. Lead changed - 1 time.

Official Basketball Box Score -- Game Totals -- Final Statistics Pittsburgh vs St. John's (NY) 12/18/21 12:00 pm at New York, NY

Pittsburgh 59 • 4-7,0-1 ACC

			Total	3-Ptr		Reb	oun	ds							
##	Player		FG-FGA	FG-FGA	FT-FTA	Off	Def	Tot	PF	TP	Α	то	Blk	Stl	Min
15	Mouhamadou Gueye	f	4-8	1-3	6-6	3	3	6	3	15	1	1	3	0	35
23	John Hugley	f	2-7	0-1	3-4	3	5	8	3	7	2	3	2	0	25
24	William Jeffress	f	1-3	1-1	1-2	0	2	2	2	4	0	0	0	0	26
02	Femi Odukale	g	1-12	0-3	4-6	1	5	6	3	6	3	5	0	0	38
11	Jamarius Burton	g	5-13	1-2	9-10	0	4	4	1	20	0	5	0	1	37
03	Noah Collier		2-5	0-0	0-0	2	0	2	0	4	0	1	1	0	14
04	Dan Oladapo		0-0	0-0	0-0	1	0	1	1	0	0	2	0	0	3
05	Nate Santos		0-0	0-0	0-0	0	2	2	1	0	0	1	0	0	4
31	Onyebuchi Ezeakudo		1-2	1-2	0-0	1	2	3	2	3	2	0	0	1	18
	Team					2	2	4							
	Totals		16-50	4-12	23-28	13	25	38	16	59	8	18	6	2	200

FG % 1st Half: 9-25 36.0% 2nd half: 7-25 28.0% Game: 16-50 32.0% 3FG % 1st Half: 3-6 50.0% 2nd half: 1-6 16.7% Game: 4-12 33.3% FT % 1st Half: 10-12 83.3% 2nd half: 13-16 81.3% Game: 23-28 82.1%

Deadball

Official Basketball Box Score -- Game Totals -- Final Statistics Jacksonville vs Pittsburgh 12/21/21 2:00 pm at Pittsburgh, PA

Jacksonville 55 • 7-4,0-0 ASUN Total

			Total	3-Ptr		Rel	ooun	ds							
##	Player		FG-FGA	FG-FGA	FT-FTA	Off	Def	Tot	PF	TP	Α	то	Blk	Stl	Min
00	Rod Brown	f	0-2	0-0	0-0	0	4	4	0	0	2	0	0	0	21
12	Mike Marsh	f	2-8	0-0	3-6	2	4	6	4	7	1	1	0	0	32
03	Kevion Nolan	g	7-14	6-11	2-2	0	1	1	3	22	2	3	1	1	36
11	Jordan Davis	g	2-9	1-3	1-2	3	2	5	0	6	4	2	0	2	32
23	Tyreese Davis	g	1-4	0-0	1-1	2	4	6	0	3	0	1	0	0	19
01	Tommy Bruner		2-5	0-3	0-0	0	1	1	2	4	0	2	0	0	24
02	Isaiah Broady		1-2	0-1	0-0	1	0	1	0	2	0	0	0	0	1
05	Bryce Workman		3-8	0-0	0-2	2	4	6	3	6	0	2	0	0	26
10	Gyasi Powell		2-2	1-1	0-0	0	2	2	3	5	1	0	0	0	8
31	George Pridgett		0-1	0-0	0-0	0	0	0	0	0	2	0	0	0	1
	Team					1	2	3				1			
	Totals		20-55	8-19	7-13	11	24	35	15	55	12	12	1	3	200

FG % 1st Half: 8-26 30.8% 2nd half: 12-29 41.4% 3FG % 1st Half: 2-7 28.6% 2nd half: 6-12 50.0% FT % 1st Half: 6-9 66.7% 2nd half: 1-4 25.0%

St. John's (NY) 57 • 8-3,0-0 Big East

		lotai	. 3-Ptr		. Kei	oour	ias .							
##	Player	FG-FGA	FG-FGA	FT-FTA	Off	Def	Tot	PF	TP	Α	то	Blk	Stl	Min
01	Aaron Wheeler	1-6	1-3	1-2	2	0	2	1	4	1	2	2	1	13
22	Esahia Nyiwe	1-3	0-0	0-0	0	1	1	3	2	0	0	2	2	10
00	Posh Alexander	5-14	0-2	1-3	3	4	7	3	11	5	3	0	5	35
05	Dylan Addae-Wusu	4-9	2-5	2-2	1	3	4	3	12	2	3	0	0	30
23	Montez Mathis	2-10	0-1	0-1	1	4	5	3	4	3	0	1	0	28
03	Stef Smith	1-6	1-4	1-2	1	2	3	3	4	1	3	0	0	19
04	O'Mar Stanley	2-4	0-0	0-0	1	0	1	0	4	0	0	0	2	15
10	Tareq Coburn	1-1	1-1	0-0	0	0	0	1	3	0	0	0	0	3
11	Joel Soriano	4-6	0-0	2-4	2	7	9	3	10	0	0	4	1	30
24	Rafael Pinzon	1-4	1-2	0-0	0	1	1	0	3	3	2	0	0	17
	Team				4	0	4				1			
	Totals	22-63	6-18	7-14	15	22	37	20	57	15	14	9	11	200

Officials: Tom Morrisey, Matt Potter, Donnie Eppley Technical fouls: Pittsburgh-None. St. John's (NY)-None.

Attendance: 5177 2021-22 Men's Basketball. Round: 0. Pittsburgh vs St. John's (NY). Played at M

Score by periods	1st	2nd	Total
Pittsburgh	31	28	59
St. John's (NY)	35	22	57

Last FG - PITT 2nd-00:00, SJU 2nd-02:45.

Off 2nd Fast T/O Chance Break Bench 12 10 10 7 8 6 4 24 Paint 20 18 Points

Pittsburgh 64 • 5-7,0-1 ACC

				rotar	3-Ptr		Rei	ooun	ias į							
	##	Player		FG-FGA	FG-FGA	FT-FTA	Off	Def	Tot	PF	TP	Α	то	Blk	Stl	Min
	15	Mouhamadou Gueye	f	6-10	2-3	1-2	4	8	12	1	15	4	0	4	0	36
	23	John Hugley	f	1-8	0-2	6-8	2	7	9	3	8	2	1	0	1	31
	24	William Jeffress	f	0-3	0-3	0-0	0	1	1	1	0	0	1	2	2	18
	02	Femi Odukale	g	9-13	5-7	5-10	0	2	2	1	28	3	1	1	0	36
	11	Jamarius Burton	g	4-14	2-9	2-2	1	5	6	0	12	2	2	0	2	39
	01	Chris Payton		0-0	0-0	0-0	0	0	0	0	0	0	0	0	0	1
	03	Noah Collier		0-1	0-0	0-0	0	1	1	1	0	0	0	1	0	8
	04	Dan Oladapo		0-0	0-0	0-0	1	1	2	1	0	0	0	0	0	3
	05	Nate Santos		0-2	0-1	0-0	1	0	1	0	0	0	0	0	0	5
	31	Onyebuchi Ezeakudo		0-2	0-2	1-2	1	1	2	1	1	2	0	0	2	22
	35	Max Amadasun		0-0	0-0	0-0	0	0	0	0	0	0	0	0	0	1
		Team					0	1	1				1			
II is		Totals		20-53	9-27	15-24	10	27	37	9	64	13	6	8	7	200

FG % 1st Half: 10-31 32.3% 2nd half: 10-22 45.5% Game: 20-53 37.7% 3FG % 1st Half: 6-17 35.3% 2nd half: 3-10 30.0% Game: 9-27 33.3% FT % 1st Half: 0-0 0.0% 2nd half: 15-24 62.5% Game: 15-24 62.5%

Officials: Tony Chiazza,Clarence Armstrong,A.J. Desai Technical fouls: Jacksonville-None. Pittsburgh-None. Attendance: 7392 2021-22 Men's Basketball. Round: 0. Jacksonville vs Pittsburgh. Played at Pete

Score by periods	1st	2nd	Total
Jacksonville	24	31	55
Pittsburgh	26	38	64

Last FG - JVILLE 2nd-00:10, PITT 2nd-04:27.

Off 2nd Fast T/O Chance Break Bench 11 7 6 17 16 10 4 1

Score tied - 1 time.

Deadball Rebounds 8

Deadball

Official Basketball Box Score -- Game Totals -- Final Statistics
Notre Dame vs Pittsburgh 12/28/21 8:00 pm at Pittsburgh, PA

Notre Dame 68 ● 7-5.1-1 ACC

			Total	3-Ptr		Rel	oun	ıds							
##	Player	F	G-FGA	FG-FGA	FT-FTA	Off	Def	Tot	PF	TP	Α	TO	Blk	Stl	Min
14	Nate Laszewski	f	2-2	1-1	0-0	2	4	6	4	5	0	1	0	0	26
20	Paul Atkinson Jr.	f	4-10	0-1	8-8	2	6	8	5	16	1	1	0	0	26
00	Blake Wesley	9	4-10	2-6	2-3	0	0	0	4	12	3	3	0	0	26
03	Prentiss Hubb	9	4-9	3-5	4-4	0	2	2	0	15	2	1	0	0	33
23	Dane Goodwin	9	4-8	3-4	0-0	0	6	6	3	11	4	1	0	0	33
02	Trey Wertz		2-5	0-1	0-0	0	4	4	0	4	3	1	0	0	21
05	Cormac Ryan		1-6	1-4	2-2	1	3	4	2	5	2	0	1	1	35
	Team					1	1	2				3			
	Totals	Т	21-50	10-22	16-17	6	26	32	18	68	15	11	1	1	200

FG % 1st Half: 11-25 44.0% 2nd half: 10-25 40.0% Game: 21-50 42.0% 3FG % 1st Half: 4-12 33.3% 2nd half: 6-10 60.0% Game: 10-22 45.5% FT% 1st Half: 4-4 10.00 2nd half: 12-13 92.3% Game: 16-17 94.15% Deadball Rebounds 3,1

Pittsburgh 67 • 5-8,0-2 ACC

			· IULai	3"PU		Rei	Jour	ius .							
##	Player		FG-FGA	FG-FGA	FT-FTA	Off	Def	Tot	PF	TP	Α	TO	Blk	Stl	Min
15	Mouhamadou Gueye	f	5-12	3-6	1-2	2	3	5	3	14	3	1	2	0	34
23	John Hugley	f	5-10	0-0	8-9	0	6	6	3	18	3	1	0	3	34
24	William Jeffress	f	1-6	1-6	2-4	0	2	2	3	5	0	0	0	1	37
02	Femi Odukale	g	4-10	0-1	5-7	1	4	5	3	13	3	0	0	0	39
11	Jamarius Burton	g	7-12	1-1	0-0	0	4	4	2	15	2	2	0	2	35
03	Noah Collier		1-1	0-0	0-0	1	0	1	1	2	0	1	0	0	6
31	Onyebuchi Ezeakudo		0-0	0-0	0-0	0	2	2	1	0	1	1	0	0	15
	Team					1	0	1							
	Totals		23-51	5-14	16-22	5	21	26	16	67	12	6	2	6	200

 FG % 1st Half:
 11-26
 42.3%
 2nd half:
 12-25
 48.0%
 Game:
 23-51
 45.1%

 3FG % 1st Half:
 2-5
 40.0%
 2nd half:
 3-9
 33.3%
 Game:
 5-14
 35.7%

 FT % 1st Half:
 6-9
 66.7%
 2nd half:
 10-13
 76.9%
 Game:
 16-22
 72.7%

Officials: Ron Groover,Bert Smith,Roger Ayers Technical fouls: Notre Dame-None. Pittsburgh-None. Attendance: 8656

2021-22 Men's Basketball. Round: 0. Notre Dame vs Pittsburgh. Played at Peters

Score by periods	1st	2nd	Total
Notre Dame	30	38	68
Pittsburgh	30	37	67

Last FG - ND 2nd-00:07, PITT 2nd-00:33. Largest lead - ND by 5 1st-07:09. PITT by 8 2nd-09:31.

Off 2nd Fast T/O Chance Break Bench 6 6 0 9 12 4 2 2

Score tied - 6 times. Lead changed - 6 times

Official Baskethall Box Score -- Game Totals -- Final Statistics Pittsburgh vs Louisville 01/05/22 7:00 pm at Louisville. KY

Pittsburgh 72 ● 5-9,0-3 ACC

				Total	3-Ptr		Rel	boun	ıds _							
	##	Player		FG-FGA	FG-FGA	FT-FTA	Off	Def	Tot	PF	TP	Α	TO	Blk	Stl	Min
-	15	Mouhamadou Gueye	f	6-12	2-7	1-1	0	1	1	5	15	0	0	3	0	31
	23	John Hugley	f	4-7	0-2	3-5	1	6	7	4	11	1	4	0	1	19
	24	William Jeffress	f	0-0	0-0	1-2	0	5	5	3	1	0	1	0	0	19
	02	Femi Odukale	g	2-8	0-4	3-5	2	2	4	5	7	3	3	0	1	37
	11	Jamarius Burton	g	5-14	2-3	9-9	2	4	6	1	21	2	1	0	1	38
	03	Noah Collier		1-2	0-0	2-5	2	2	4	1	4	0	0	0	0	21
	12	Ithiel Horton		5-9	3-5	0-0	1	3	4	2	13	1	2	0	1	28
	31	Onyebuchi Ezeakudo		0-0	0-0	0-0	1	1	2	0	0	1	0	0	0	7
-		Team					1	0	1							
		Totals		23-52	7-21	19-27	10	24	34	21	72	8	11	3	4	200

FG % 1st Half: 10-25 40.0% 2nd half: 13-27 48.1% Game: 23-52 44.2% 3FG % 1st Half: 4-11 36.4% 2nd half: 3-10 30.0% Game: 7-21 33.3% FT % 1st Half: 8-12 66.7% 2nd half: 11-15 73.3% Game: 19-27 70.4%

Rehounds

Total 3-Ptr

Louisville 75 ● 10-4,4-0 ACC

Stil	MIIN				· IOCUI			1101	Jour	ius .							
0	34	##	Player		FG-FGA	FG-FGA	FT-FTA	Off	Def	Tot	PF	TP	Α	TO	Blk	Stl	Min
3	34	05	Malik Williams	f	0-2	0-0	4-6	2	2	4	6	4	1	4	0	1	19
1	37	10	Samuell Williamson	f	4-9	0-1	1-2	1	4	5	2	9	2	0	1	0	21
0	39	33	Matt Cross	f	3-7	1-4	2-3	1	1	2	4	9	0	1	1	1	21
2	35	00	Noah Locke	g	4-9	3-7	2-4	0	4	4	1	13	0	0	0	0	30
0	6	13	Jarrod West	g	1-4	0-2	3-4	0	5	5	4	5	4	2	0	0	32
0	15	03	El Ellis		6-10	2-4	4-6	0	2	2	0	18	0	2	0	1	19
		04	Roosevelt Wheeler		0-0	0-0	1-2	1	1	2	0	1	0	0	0	0	3
6	200	11	Mason Faulkner		1-1	1-1	0-0	0	0	0	1	3	4	0	0	0	20
		14	Dre Davis		2-4	0-1	1-1	0	0	0	1	5	2	1	0	1	12
	ebounds	21	Sydney Curry		3-3	0-0	2-2	2	6	8	3	8	1	0	0	1	18
	2	24	Jae'Lyn Withers		0-1	0-1	0-0	0	1	1	0	0	0	1	0	0	5
			Team					1	0	1				1			
			Totals		24-50	7-21	20-30	8	26	34	22	75	14	12	2	5	200

FG % 1st Half: 10-24 41.7% 2nd half: 14-26 53.8% Game: 24-50 48.0% 3FG % 1st Half: 2-10 20.0% 2nd half: 5-11 45.5% Game: 7-21 33.3% FT % 1st Half: 13-18 72.2% 2nd half: 7-12 58.3% Game: 20-30 66.7%

Officials: Brent Hampton,Jeffrey Anderson,Pat Driscoll Technical fouls: Pittsburgh-John Hugley; TEAM 2. Louisville-Malik Williams 2; TEAM. Attendance: 11973

2; 1EAM. Attendance: 11973 2021-22 Men's Basketball. Round: 0. Louisville vs Pittsburgh. Played at KFC Yu

22 40 73				2nd	Fast	
Pittsburgh 32 40 72	Points	Paint	T/O	Chance	Break	Ben
Louisville 35 40 75	PITT	20 28	13	9	4	3

Last FG - PITT 2nd-00:07, LOU 2nd-00:47. Score tied - 6 times.

Official Basketball Box Score -- Game Totals -- Final Statistics Boston College vs Pittsburgh 01/08/22 4:00 pm at Pittsburgh, PA

Boston College 67 ● 6-7,1-2 ACC

			TOLAT	. 3-PLF		Rei	bour	ius .							
##	Player		FG-FGA	FG-FGA	FT-FTA	Off	Def	Tot	PF	TP	Α	ТО	Blk	Stl	Min
01	T.J. Bickerstaff	f	1-5	0-1	2-3	3	5	8	0	4	2	0	1	1	29
33	James Karnik	С	1-4	0-0	0-0	1	2	3	5	2	0	1	1	0	14
03	Jaeden Zackery	g	3-6	1-2	5-6	0	1	1	5	12	2	3	0	2	36
05	DeMarr Langford	g	3-10	1-3	0-0	2	3	5	3	7	2	3	0	0	28
11	Makai Ashton-Langfor	g	7-14	4-6	5-7	0	3	3	0	23	4	1	1	3	38
12	Quinten Post		2-5	0-1	0-0	2	1	3	5	4	0	2	2	0	10
23	Andrew Kenny		0-0	0-0	0-0	0	0	0	0	0	0	0	0	0	0+
24	Gianni Thompson		0-0	0-0	0-0	0	0	0	0	0	0	0	0	0	4
32	Justin Vander Baan		1-1	0-0	2-3	1	1	2	2	4	1	0	1	0	15
51	Brevin Galloway		4-12	3-10	0-0	0	1	1	1	11	1	0	0	2	26
	Team					0	1	1							
	Totals		22-57	9-23	14-19	9	18	27	21	67	12	10	6	8	200

Dehounde

FG % 1st Half: 13-28 46.4% 2nd half: 9-29 31.0% Game: 22-57 38.6% 3FG % 1st Half: 6-11 54.5% 2nd half: 3-12 25.0% Game: 9-23 39.1% FT % 1st Half: 4-4 10.00 2nd half: 10-15 66.7% Game: 14-19 73.7%

Pittsburgh 69 ● 6-9,1-3 ACC

			lotai	3-Ptr		Rei	ooun	ıas							
##	Player		FG-FGA	FG-FGA	FT-FTA	Off	Def	Tot	PF	TP	Α	TO	Blk	Stl	Min
15	Mouhamadou Gueye	f	2-5	2-3	0-0	1	4	5	4	6	2	2	0	0	34
23	John Hugley	f	8-13	1-1	15-20	6	7	13	4	32	1	7	1	2	37
24	William Jeffress	f	3-5	0-2	0-0	0	4	4	1	6	1	2	1	1	27
02	Femi Odukale	g	4-10	1-3	2-2	0	3	3	5	11	4	4	0	1	32
11	Jamarius Burton	g	3-10	2-5	6-6	1	4	5	2	14	3	1	1	1	40
03	Noah Collier		0-1	0-0	0-0	0	1	1	0	0	0	0	0	0	3
31	Onyebuchi Ezeakudo		0-1	0-0	0-0	0	4	4	2	0	2	0	0	1	27
	Team					2	1	3							
	Totals		20-45	6-14	23-28	10	28	38	18	69	13	16	3	6	200

FG % 1st Half: 10-25 40.0% 2nd half: 10-20 50.0% Game: 20-45 44.4% 3FG % 1st Half: 4-10 40.0% 2nd half: 2-4 50.0% Game: 6-14 42.9% FT % 1st Half: 8-10 80.0% 2nd half: 15-18 83.3% Game: 23-28 82.1%

Officials: Mark Schnur, Tommy Morrisey, Lee Cassell Technical fouls: Boston College-TEAM. Pittsburgh-None. Attendance: 7876 2021-22 Men's Basketball. Round: 0. Boston College vs Pittsburgh. Played at Pe

Score by periods 1st 2nd Total 36 31 **67** 32 37 **69** Pittsburgh

2nd Fast Chance Break Bench 9 15 19 11 8 0 BC PITT

Pittsburgh vs Syracuse 01/11/22 7:00 pm at Syracuse, NY Pittsburgh 61 • 6-10,1-4 ACC

Official Basketball Box Score -- Game Totals -- Final Statistics

			IULAI	3-FU		. Kei	Journ	ius .							
##	Player		FG-FGA	FG-FGA	FT-FTA	Off	Def	Tot	PF	TP	Α	TO	Blk	Stl	Min
15	Mouhamadou Gueye	f	5-12	1-4	3-4	4	6	10	4	14	4	3	0	2	40
23	John Hugley	f	1-6	0-0	6-8	3	5	8	4	8	0	3	0	0	39
24	William Jeffress	f	0-2	0-2	1-2	1	0	1	0	1	1	1	0	0	15
02	Femi Odukale	g	4-9	2-4	4-8	0	2	2	3	14	3	1	0	2	40
11	Jamarius Burton	g	5-10	2-6	2-2	0	0	0	4	14	2	2	0	1	40
01	Chris Payton		1-1	0-0	0-0	0	0	0	0	2	0	0	0	0	2
03	Noah Collier		0-0	0-0	0-0	0	0	0	1	0	0	0	0	0	9
05	Nate Santos		2-3	2-3	0-0	1	2	3	0	6	0	2	0	0	10
31	Onyebuchi Ezeakudo		0-0	0-0	0-0	0	1	1	0	0	0	0	0	0	5
	Team					3	1	4				1			
	Totals		18-43	7-19	16-24	12	17	29	16	59	10	13	0	5	200

FG % 1st Half: 13-26 50.0% 2nd half: 5-17 29.4% Game: 18-43 41.9% 3FG % 1st Half: 5-12 41.7% 2nd half: 2-7 28.6% Game: 7-19 36.8% FT % 1st Half: 3-6 50.0% 2nd half: 13-18 72.2% Game: 16-24 66.7% Rebounds

Syracuse 77 • 8-8,2-3 ACC Total 3-Ptr

		lotai	3-Ptr		. Kei	ooun	ias į							
##	Player	FG-FGA	FG-FGA	FT-FTA	Off	Def	Tot	PF	TP	Α	TO	Blk	Stl	Min
00	Jimmy Boeheim f	6-9	1-2	5-6	3	4	7	4	18	3	0	0	1	35
21	Cole Swider f	4-10	0-4	2-2	0	2	2	3	10	3	2	1	2	38
14	Jesse Edwards c	4-7	0-0	4-10	6	2	8	5	12	1	0	3	1	32
11	Joseph Girard III g	2-6	0-3	4-5	0	0	0	4	8	2	1	0	2	28
35	Buddy Boeheim g	7-13	5-8	5-6	0	4	4	1	24	3	2	0	3	40
02	John Bol Ajak	0-0	0-0	0-0	0	0	0	0	0	0	0	0	0	4
05	Frank Anselem	0-1	0-0	0-0	0	3	3	1	0	0	0	0	1	7
10	Symir Torrence	2-3	0-0	1-2	1	0	1	2	5	1	2	0	1	12
13	Benny Williams	0-0	0-0	0-0	0	0	0	0	0	0	1	1	0	4
	Team				2	3	5				1			
	Totals	25-49	6-17	21-31	12	18	30	20	77	13	9	5	11	200

FG % 1st Half: 13-27 48.1% 2nd half: 12-22 54.5% Game: 25-49 51.0% 3FG % 1st Half: 5-10 50.0% 2nd half: 1-7 14.3% Game: 6-17 35.3% FT % 1st Half: 4-7 57.1% 2nd half: 17-24 70.8% Game: 21-31 67.7%

Officials: A.J. Desai,Pat Adams,Ron Groover Technical fouls: Pittsburgh-None. Syracuse-None. Attendance: 15214 2021-22 Men's Basketball. Round: 0. Pittsburgh vs Syracuse. Played at Carrier

Score by periods	1st	2nd	Total
Pittsburgh	34	27	61
Syracuse	35	42	77

Last FG - PITT 2nd-00:51, SYR 2nd-00:37. Largest lead - PITT by 7 1st-03:51, SYR by 20 2nd-07:20. PITT led for 05:56. SYR led for 31:48. Game was tied for 02:16.

Off 2nd Fast T/O Chance Break Bench 13 12 9 8 13 14 7 5

Score tied - 3 times. Lead changed - 2 times.

Last FG - BC 2nd-00:13, PITT 2nd-04:15. Larnest lead - BC by 11 1st-08:25, PITT by 8 2nd-10:07

Score tied - 7 times.

Official Basketball Box Score -- Game Totals -- Final Statistics Louisville vs Pittsburgh 01/15/22 4:00 pm at Pittsburgh, PA

Louisville 53 • 10-7,4-3 ACC

		Total	3-Ptr		Rel	oour	ıds į							
##	Player	FG-FGA	FG-FGA	FT-FTA	Off	Def	Tot	PF	TP	Α	то	Blk	Stl	Min
05	Malik Williams f	4-11	2-5	2-2	2	11	13	4	12	2	2	0	1	27
10	Samuell Williamson f	1-4	1-3	0-0	0	1	1	0	3	2	1	0	1	15
00	Noah Locke g	4-10	2-4	0-0	1	3	4	2	10	0	0	0	0	29
03	El Ellis g	3-10	1-5	3-5	0	1	1	3	10	2	1	0	1	33
13	Jarrod West g	4-9	1-6	0-0	0	1	1	2	9	1	0	0	1	28
04	Roosevelt Wheeler	0-0	0-0	0-0	0	0	0	1	0	0	0	1	0	6
11	Mason Faulkner	0-3	0-2	0-0	0	3	3	1	0	1	3	0	0	17
14	Dre Davis	3-6	0-1	3-4	0	3	3	2	9	0	1	0	0	25
24	Jae'Lyn Withers	0-3	0-1	0-0	0	2	2	0	0	1	0	0	0	11
33	Matt Cross	0-1	0-1	0-0	1	0	1	3	0	0	1	0	0	9
	Team				0	3	3							
	Totals	19-57	7-28	8-11	4	28	32	18	53	9	9	1	4	200

FG % 1st Half: 8-25 32.0% 2nd half: 11-32 34.4% Game: 19-57 33.3% 3FG % 1st Half: 3-13 23.1% 2nd half: 4-15 26.7% Game: 7-28 25.0% FT % 1st Half: 5-7 17.4% 2nd half: 3-4 75.0% Game: 8-11 72.7%

Pittsburgh 65 • 7-10,2-4 ACC

			Total	3-PLF		. ĸe	Dour	ius .							
##	Player		FG-FGA	FG-FGA	FT-FTA	Off	Def	Tot	PF	TP	Α	TO	Blk	StI	Min
15	Mouhamadou Gueye	f	4-12	2-7	0-0	1	7	8	3	10	2	3	4	2	39
23	John Hugley	f	6-10	0-0	7-9	0	7	7	2	19	1	2	1	2	26
02	Femi Odukale	g	4-13	1-5	1-4	1	3	4	1	10	4	2	0	2	39
11	Jamarius Burton	g	8-13	0-1	4-4	1	7	8	2	20	4	2	0	1	40
31	Onyebuchi Ezeakudo	g	1-4	1-3	0-0	2	3	5	2	3	0	2	0	0	23
01	Chris Payton		0-0	0-0	0-0	0	0	0	0	0	0	0	0	0	1
03	Noah Collier		1-1	0-0	0-0	0	3	3	1	2	0	0	0	0	14
05	Nate Santos		0-1	0-1	0-0	0	1	1	0	0	0	0	0	0	9
13	Aidan Fisch		0-0	0-0	0-0	0	0	0	0	0	0	0	0	0	0+
24	William Jeffress		0-1	0-1	1-2	1	1	2	0	1	1	0	0	0	9
35	Max Amadasun		0-0	0-0	0-0	0	0	0	0	0	0	0	0	0	0+
	Team					1	2	3							
	Totals		24-55	4-18	13-19	7	34	41	11	65	12	11	5	7	200

FG % 1st Half: 11-27 40.7% 2nd half: 13-28 46.4% Game: 24-55 43.6% 3FG % 1st Half: 2-11 18.2% 2nd half: 2-7 28.6% Game: 4-18 22.2% FT % 1st Half: 4-6 66.7% 2nd half: 9-13 69.2% Game: 13-19 68.2%

Officials: Tim Clougherty, Jerry Heater, Ted Valentine Technical fouls: Louisville-None. Pittsburgh-None. Attendance: 8431 2021-22 Men's Basketball. Round: 0. Louisville vs Pittsburgh. Played at Peters

Score by periods	1st	2nd	Total
Louisville	24	29	53
Pittsburgh	28	37	65

Last FG - LOU 2nd-00:05, PITT 2nd-00:13. Largest lead - LOU by 5 1st-17:58, PITT by 16 2nd-07:06. LOU led for 08:34. PITT led for 29:24. Game was tied for 02:02.

Official Basketball Box Score -- Game Totals -- Final Statistics Pittsburgh vs Clemson 01/22/22 6:00 pm at Clemson, SC

Pittsburgh 48 • 7-12,2-6 ACC

			Total	3-Ptr		Rel	oour	ıds ˌ							
##	Player		FG-FGA	FG-FGA	FT-FTA	Off	Def	Tot	PF	TP	Α	TO	Blk	Stl	Min
15	Mouhamadou Gueye	f	1-6	1-3	0-0	1	2	3	4	3	0	3	5	2	27
23	John Hugley	f	4-12	0-3	7-8	3	5	8	0	15	0	4	0	1	31
02	Femi Odukale	g	3-9	2-7	2-2	0	3	3	4	10	3	3	0	0	31
11	Jamarius Burton	g	4-8	2-3	0-0	2	5	7	5	10	2	2	0	2	32
31	Onyebuchi Ezeakudo	g	1-7	1-5	0-0	1	0	1	0	3	1	2	0	0	32
01	Chris Payton		1-2	1-1	0-1	1	0	1	0	3	1	1	0	0	6
03	Noah Collier		1-1	0-0	0-0	0	0	0	3	2	0	2	0	0	7
04	Dan Oladapo		0-0	0-0	0-2	0	0	0	1	0	0	1	0	0	7
05	Nate Santos		0-0	0-0	0-0	0	0	0	0	0	0	0	0	0	6
24	William Jeffress		1-3	0-1	0-0	3	3	6	2	2	0	1	0	0	19
35	Max Amadasun		0-0	0-0	0-0	0	1	1	0	0	0	0	0	0	2
	Team					0	3	3				1			
	Totals		16-48	7-23	9-13	11	22	33	19	48	7	20	5	5	200

FG % 1st Half: 9-23 39.1% 2nd half: 7-25 28.0% Game: 16-48 33.3% 3FG % 1st Half: 4-12 33.3% 2nd half: 3-11 27.3% Game: 7-23 30.4% FT% 1st Half: 5-8 62.5% 2nd half: 4-5 80.0% Game: 9-13 69.2%

Clemson 75 • 11-8,3-5 ACC

			Total	3-Ptr		Rel	oour	ıds .							
##	Player		FG-FGA	FG-FGA	FT-FTA	Off	Def	Tot	PF	TP	Α	TO	Blk	Stl	Min
05	Hunter Tyson	f	2-6	1-2	1-2	0	2	2	2	6	1	0	1	0	20
24	PJ Hall	f	4-5	2-2	6-8	0	1	1	1	16	2	5	0	0	28
02	Al-Amir Dawes	9	6-9	5-8	2-2	0	4	4	3	19	3	1	0	1	25
03	Chase Hunter	9	4-5	1-1	4-4	0	5	5	2	13	3	0	1	0	31
13	David Collins	g	2-4	2-2	4-8	0	7	7	1	10	6	2	1	3	33
01	Ian Schieffelin		0-0	0-0	0-0	2	0	2	1	0	0	0	0	0	5
04	Nick Honor		0-4	0-3	2-2	0	1	1	2	2	2	1	0	1	16
10	Ben Middlebrooks		1-1	0-0	0-0	0	0	0	2	2	0	0	0	0	9
11	Parker Fox		0-2	0-2	0-0	0	1	1	0	0	0	0	0	1	1
12	Alex Hemenway		1-5	1-5	0-0	0	0	0	0	3	0	0	0	0	7
14	Devin Foster		0-0	0-0	0-0	0	0	0	0	0	0	0	0	0	1
15	Jack Nauseef		0-0	0-0	0-0	0	0	0	0	0	0	0	0	0	2
33	Naz Bohannon		2-5	0-0	0-0	2	1	3	0	4	2	0	0	1	22
	Team					1	1	2							
	Totals	П	22-46	12-25	19-26	5	23	28	14	75	19	9	3	7	200

FG % 1st Half: 12-25 48.0% 2nd half: 10-21 47.6% Game: 22-46 47.8% 3FG % 1st Half: 5-13 38.5% 2nd half: 7-12 58.3% Game: 12-25 48.0% FT % 1st Half: 9-10 90.0% 2nd half: 10-16 62.5% Game: 19-26 73.1%

Officials: Jeff Pon,Mark Schnur,Roger Ayers Technical fouls: Pittsburgh-TEAM. Clemson-None. Attendance: 7408 2021-22 Men's Basketball. Round: 0. Clemson vs Pittsburgh. Played at Littlejoh

Score by periods 1st 2nd Total
 Pittsburgh
 27
 21
 48

 Clemson
 38
 37
 75

Official Basketball Box Score -- Game Totals -- Final Statistics Virginia vs Pittsburgh 01/19/22 9:00 pm at Pittsburgh, PA

Virginia 66 • 11-7,5-3 ACC

			Total	3-Ptr		Ret	ooun	ids į							
##	Player		FG-FGA	FG-FGA	FT-FTA	Off	Def	Tot	PF	TP	Α	TO	Blk	Stl	Min
01	Jayden Gardner	f	5-9	0-0	4-5	2	2	4	4	14	3	1	0	0	36
22	Francisco Caffaro	С	2-3	0-0	0-1	2	3	5	5	4	1	1	0	1	24
00	Kihei Clark	g	2-8	1-6	2-2	0	3	3	1	7	6	0	0	0	34
02	Reece Beekman	g	8-11	3-5	0-0	2	1	3	2	19	8	2	2	1	38
04	Armaan Franklin	g	3-9	0-2	0-1	0	2	2	1	6	1	2	0	1	25
21	Kadin Shedrick		6-6	0-0	0-1	2	1	3	5	12	0	2	2	0	16
23	Kody Stattmann		1-8	0-4	2-2	0	1	1	1	4	0	1	0	0	27
	Team					3	1	4							
	Totals		27-54	4-17	8-12	11	14	25	19	66	19	9	4	3	200

FG % 1st Half: 12-29 41.4% 2nd half: 15-25 60.0% Game: 27-54 50.0% 3FG % 1st Half: 3-10 30.0% 2nd half: 1-7 14.3% Game: 4-17 23.5% FT % 1st Half: 2-3 66.7% 2nd half: 6-9 66.7% Game: 8-12 66.7% Deadball

Pittsburgh 61 ◆ 7-11,2-5 ACC

		Total	3-Ptr		Re	bour	ıds							
##	Player	FG-FGA	FG-FGA	FT-FTA	Off	Def	Tot	PF	TP	Α	TO	Blk	Stl	Min
15	Mouhamadou Gueye	3-6	0-2	2-2	1	5	6	4	8	1	0	1	1	25
23	John Hugley	7-14	1-2	8-9	1	6	7	3	23	0	7	0	0	35
02	Femi Odukale	3-7	0-0	4-5	1	2	3	3	10	3	3	0	0	31
11	Jamarius Burton	4-7	0-0	4-6	0	4	4	2	12	1	1	1	0	40
31	Onyebuchi Ezeakudo	0-0	0-0	0-0	0	0	0	1	0	3	1	0	1	32
03	Noah Collier	1-2	0-0	0-0	0	2	2	1	2	0	1	0	0	5
04	Dan Oladapo	2-2	0-0	0-0	2	0	2	0	4	0	1	0	1	10
05	Nate Santos	1-3	0-1	0-0	0	0	0	1	2	0	0	0	0	9
24	William Jeffress	0-1	0-1	0-0	1	1	2	2	0	0	1	1	0	13
	Team				3	0	3							
	Totals	21-42	1-6	18-22	9	20	29	17	61	8	15	3	3	200

Officials: Pat Adams,Doug Shows,Brian Dorsey Technical fouls: Virginia-None. Pittsburgh-None. Attendance: 7595 2021-22 Men's Basketball. Round: 0. Pittsburgh vs Virginia. Played at Petersen

core by periods	1st	2nd	Total		In
irginia	29	37	66	Points	Pain
ittsburgh	25	36	61	UVA PITT	36 30

Last FG - UVA 2nd-00:26, PITT 2nd-00:03. Largest lead - UVA by 10 2nd-07:29, PITT by 5 1st-03:32. UVA led for 28:47. PITT led for 08:00. Game was tied for 03:08.

Score tied - 6 times. Lead changed - 10 times.

Official Basketball Box Score -- Game Totals -- Final Statistics
Syracuse vs Pittsburgh

01/25/22 8:00 pm at Pittsburgh, PA

Syracuse 53 ● 9-11,3-6 ACC

		Total	3-Ptr		Rei	ooun	ias .							
##	Player	FG-FGA	FG-FGA	FT-FTA	Off	Def	Tot	PF	TP	Α	ТО	Blk	Stl	Min
00	Jimmy Boeheim f	3-10	0-3	2-3	1	6	7	1	8	1	3	0	1	36
21	Cole Swider f	3-14	1-7	2-3	2	6	8	4	9	1	0	0	1	35
14	Jesse Edwards c	3-7	0-0	2-6	5	4	9	2	8	2	0	3	0	34
11	Joseph Girard III g	1-9	1-6	0-0	0	4	4	2	3	4	6	0	0	36
35	Buddy Boeheim g	9-23	4-15	3-4	1	1	2	3	25	1	1	0	1	40
02	John Bol Ajak	0-0	0-0	0-0	0	1	1	2	0	0	0	0	0	10
05	Frank Anselem	0-0	0-0	0-0	0	0	0	0	0	0	0	0	1	6
13	Benny Williams	0-0	0-0	0-0	0	0	0	1	0	0	0	0	0	3
	Team				5	3	8							
	Totals	19-63	6-31	9-16	14	25	39	15	53	9	10	3	4	200

Pittsburgh 64 • 8-12,3-6 ACC

			Total	3-Ptr		Rel	ooun	ıds							
##	Player		FG-FGA	FG-FGA	FT-FTA	Off	Def	Tot	PF	TP	Α	TO	Blk	Stl	Min
15	Mouhamadou Gueye	f	6-16	1-5	6-6	2	8	10	3	19	2	0	3	0	38
23	John Hugley	f	3-11	0-0	5-7	8	10	18	1	11	2	3	1	0	35
02	Femi Odukale	, l	1-8	0-5	0-1	1	1	2	3	2	2	4	1	0	33
11	Jamarius Burton	9	6-14	3-9	6-6	0	6	6	1	21	5	1	1	2	39
31	Onyebuchi Ezeakudo	9	4-6	3-4	0-0	0	3	3	1	11	1	1	0	3	34
01	Chris Payton		0-0	0-0	0-0	0	2	2	1	0	0	0	0	0	2
03	Noah Collier		0-0	0-0	0-0	1	0	1	1	0	1	0	0	0	4
05	Nate Santos		0-2	0-2	0-0	0	1	1	0	0	1	0	0	0	6
24	William Jeffress		0-1	0-1	0-0	1	0	1	1	0	1	1	1	0	9
	Team					0	1	1				3			
	Totals	1	20-58	7-26	17-20	13	32	45	12	64	15	13	7	5	200

FG % 1st Half: 7-32 21.9% 2nd half: 13-26 50.0% Game: 20-58 34.5% 3FG % 1st Half: 1-14 7.1% 2nd half: 6-12 50.0% Game: 7-26 26.9% FT % 1st Half: 9-11 81.8% 2nd half: 8-9 88.9% Game: 17-20 85.0%

Officials: Tommy Morrissey,Keith Kimble,Jeffrey Anderson Technical fouls: Syracuse-None. Pittsburgh-None. Attendance: 8066 2021-22 Men's Basketball. Round: 0. Pittsburgh vs Syracuse. Played at Petersen

re by periods	1st	2nd	Total		In	Off	2nd	Fast	
racuse	28	25	53	Points	Paint	T/O	Chance	Break	В
tsburgh	24	40	64	SYR	22	15	13	15	

Last FG - SYR 2nd-00:36, PITT 2nd-01:46. Largest lead - SYR by 10 1st-06:16, PITT by 12 2nd-02:19. SYR led for 24:01. PITT led for 12:53. Game was tied for 02:53.

Score tied - 2 times. Lead changed - 1 time.

Official Basketball Box Score -- Game Totals -- Final Statistics Pittsburgh vs Boston College 01/30/22 4:00 pm at Boston, MA

Pittsburgh 56 • 8-13.3-7 ACC

			Total	3-Ptr		Rel	bour	ds							
##	Player		FG-FGA	FG-FGA	FT-FTA	Off	Def	Tot	PF	TP	Α	то	Blk	Stl	Min
15	Mouhamadou Gueye	f	2-5	1-3	0-0	3	6	9	2	5	0	0	2	0	35
23	John Hugley	f	3-10	0-2	3-7	1	4	5	1	9	2	8	0	3	29
02	Femi Odukale	,	4-11	1-2	7-9	4	1	5	3	16	2	1	1	1	31
11	Jamarius Burton	,	7-15	0-2	1-3	1	3	4	2	15	0	1	0	2	34
31	Onyebuchi Ezeakudo	,	0-1	0-1	0-0	2	4	6	0	0	1	0	0	0	26
01	Chris Payton		0-1	0-0	0-0	1	0	1	1	0	0	0	0	0	4
03	Noah Collier		0-0	0-0	0-0	0	0	0	1	0	0	0	0	1	11
05	Nate Santos		0-0	0-0	0-0	0	0	0	0	0	0	0	0	0	1
12	Ithiel Horton		4-12	3-7	0-0	1	2	3	1	11	1	2	0	2	23
24	William Jeffress		0-2	0-1	0-0	0	0	0	0	0	0	1	0	1	6
	Team					1	2	3							
	Totals	П	20-57	5-18	11-19	14	22	36	11	56	6	13	3	10	200

FG % 1st Half: 8-28 28.6% 2nd half: 12-29 41.4% Game: 20-57 35.1% 3FG % 1st Half: 1-8 12.5% 2nd half: 4-10 40.0% Game: 5-18 27.8% FT% 1st Half: 5-9 55.6% 2nd half: 6-10 60.0% Game: 11-19 57.8% Deadball

Boston College 69 • 9-11,4-6 ACC

			Total	3-Ptr		Rel	ooun	ıds ˌ							
##	Player		FG-FGA	FG-FGA	FT-FTA	Off	Def	Tot	PF	TP	Α	то	Blk	Stl	Min
01	T.J. Bickerstaff	f	1-5	0-1	4-6	1	4	5	3	6	1	1	0	0	23
33	James Karnik	С	0-2	0-1	0-0	0	1	1	3	0	0	1	1	2	12
03	Jaeden Zackery	g	3-4	2-2	0-0	1	5	6	2	8	4	1	0	1	29
05	DeMarr Langford	g	7-15	1-4	2-2	1	2	3	0	17	3	1	0	0	33
11	Makai Ashton-Langfor	g	8-13	3-6	2-2	1	3	4	1	21	2	2	0	2	33
04	Kanye Jones		0-3	0-1	0-0	0	0	0	1	0	0	0	0	0	8
12	Quinten Post		5-9	1-2	0-0	3	7	10	3	11	1	2	2	1	27
23	Andrew Kenny		0-0	0-0	0-0	0	1	1	0	0	0	0	0	0	1
24	Gianni Thompson		2-3	0-1	2-2	1	2	3	2	6	1	1	1	0	17
25	Jonathan Noel		0-0	0-0	0-0	0	0	0	0	0	0	0	0	0	0+
32	Justin Vander Baan		0-0	0-0	0-0	0	0	0	0	0	0	0	0	0	1
51	Brevin Galloway		0-4	0-3	0-0	0	2	2	0	0	1	1	0	1	16
	Team					2	0	2							i
	Totals		26-58	7-21	10-12	10	27	37	15	69	13	10	4	7	200

Deadball Rebounds 2

Officials: Wally Rutecki,Tony Henderson,Jamie Luckie Technical fouls: Pittsburgh-None. Boston College-None. Attendance: 4507

2021-22 Men's Basketball. Round: 0. Boston College vs Pittsburgh. Played at Si

Official Basketball Box Score -- Game Totals -- Final Statistics Virginia Tech vs Pittsburgh 02/05/22 7:00 pm at Pittsburgh, PA

Virginia Tech 76 • 13-10,5-7 ACC

			Total	3-Ptr		Rel	ooun	ıds							
##	Player		FG-FGA	FG-FGA	FT-FTA	Off	Def	Tot	PF	TP	Α	TO	Blk	Stl	Min
22	Keve Aluma	f	2-4	1-2	1-2	2	2	4	2	6	2	2	0	2	31
25	Justyn Mutts	f	5-10	2-3	4-6	2	3	5	2	16	2	8	0	5	33
00	Hunter Cattoor	9	1-5	1-4	0-1	1	1	2	2	3	3	2	0	1	24
04	Nahiem Alleyne	9	5-8	4-7	0-1	1	3	4	3	14	1	0	0	2	33
05	Storm Murphy	9	7-10	3-6	3-4	0	3	3	1	20	4	2	0	1	28
01	David N'Guessan		1-2	1-2	0-0	0	1	1	2	3	1	0	0	0	13
03	Sean Pedulla		2-2	1-1	0-0	0	2	2	0	5	2	2	0	0	12
13	Darius Maddox		3-4	1-1	2-2	0	2	2	1	9	0	0	1	1	23
21	John Ojiako		0-0	0-0	0-0	0	0	0	0	0	0	0	0	0	3
	Team					1	2	3							
	Totals		26-45	14-26	10-16	7	19	26	13	76	15	16	1	12	200

FG % 1st Half: 18-24 75.0% 2nd half: 8-21 38.1% Game: 26-45 57.8% 3FG % 1st Half: 10-13 76.9% 2nd half: 4-13 30.8% Game: 14-26 53.8% FT % 1st Half: 3-4 75.0% 2nd half: 7-12 58.3% Game: 10-16 62.5%

Pittsburgh 71 • 8-15,3-9 ACC

			TOLAI	3-PLF		Rei	oour	ius .							
#	# Player		FG-FGA	FG-FGA	FT-FTA	Off	Def	Tot	PF	TP	Α	TO	Blk	Stl	Min
1	Mouhamadou Gueye	f	3-8	2-6	5-6	0	5	5	4	13	1	4	1	2	35
2	3 John Hugley	f	1-4	0-1	0-0	1	3	4	1	2	1	4	0	0	29
0	2 Femi Odukale	g	8-11	5-7	4-4	0	0	0	3	25	3	3	0	6	36
1	Jamarius Burton	g	9-13	0-0	3-4	1	5	6	1	21	4	2	0	0	39
3	Onyebuchi Ezeakudo	g	3-4	2-3	0-0	0	0	0	2	8	1	1	0	1	26
0	Noah Collier		1-1	0-0	0-0	0	2	2	2	2	0	0	0	0	14
0-	Dan Oladapo		0-0	0-0	0-0	0	0	0	0	0	0	0	0	0	1
1	Ithiel Horton		0-3	0-1	0-0	0	1	1	1	0	1	1	0	2	20
	Team					0	0	0							
	Totals		25-44	9-18	12-14	2	16	18	14	71	11	15	1	11	200

FG % 1st Half: 8-20 40.0% 2nd half: 17-24 70.8% Game: 25-44 56.8% 3FG % 1st Half: 3-8 37.5% 2nd half: 6-10 60.0% Game: 9-18 50.0% FT % 1st Half: 3-4 75.0% 2nd half: 9-10 90.0% Game: 12-14 85.7% Deadball Rebounds 0

Officials: Tommy Morrissey, Doug Sirmons, Lee Cassell Technical fouls: Virginia Tech-None. Pittsburgh-None.

Attendance: 8533 2021-22 Men's Basketball. Round: 0. Pittsburgh vs Virginia Tech. Played at Pet

Score by periods	1st	2nd	Total
Virginia Tech	49	27	76
Pittsburgh	22	49	71

Last FG - HOKIES 2nd-01:21, PITT 2nd-00:21. Largest lead - HOKIES by 28 2nd-19:25, PITT None. HOKIES led for 37:39. PITT led for 00:00. Game was tied for 02:21.

Score tied - 0 times. Lead changed - 0 times

Official Basketball Box Score -- Game Totals -- Final Statistics Pittsburgh vs Wake Forest 02/02/22 7:00 pm at Winston-Salem, NC

Pittsburgh 75 • 8-14,3-8 ACC

		Total	3-Ptr		Re	bour	ıds							
##	Player	FG-FGA	FG-FGA	FT-FTA	Off	Def	Tot	PF	TP	Α	TO	Blk	Stl	Min
15	Mouhamadou Gueye f	3-9	3-6	0-0	3	0	3	4	9	1	1	2	1	29
23	John Hugley f	7-12	0-1	3-4	2	10	12	3	17	0	1	0	1	33
02	Femi Odukale g	10-14	2-3	1-3	1	2	3	5	23	2	2	0	2	35
11	Jamarius Burton g	4-11	0-1	2-2	1	0	1	4	10	5	4	0	3	35
31	Onyebuchi Ezeakudo g	3-4	2-3	0-0	0	3	3	1	8	4	0	0	2	31
03	Noah Collier	0-1	0-0	1-2	1	1	2	3	1	0	1	0	0	5
05	Nate Santos	1-4	0-1	1-2	2	1	3	0	3	0	0	0	0	6
12	Ithiel Horton	1-5	0-1	2-2	0	2	2	0	4	1	3	0	3	18
24	William Jeffress	0-0	0-0	0-0	0	0	0	2	0	0	1	0	0	7
35	Max Amadasun	0-0	0-0	0-0	0	0	0	0	0	0	0	0	0	1
	Team				1	1	2							
	Totals	29-60	7-16	10-15	11	20	31	22	75	13	13	2	12	200

Wake Forest 91 • 18-5,8-4 ACC

		Total 3-Ptr Rebounds												
##	Player	FG-FG	A FG-FGA	FT-FTA	Off	Def	Tot	PF	TP	Α	TO	Blk	Stl	Min
01	Isaiah Mucius	3-7	2-6	6-7	2	1	3	4	14	1	1	0	1	24
13	Dallas Walton	6-6	3-3	1-2	1	2	3	4	16	2	2	0	0	28
00	Jake LaRavia	6-10	4-6	2-2	3	3	6	4	18	1	3	0	1	30
04	Daivien Williamson	3-7	2-5	4-4	0	3	3	0	12	3	0	0	1	30
31	Alondes Williams	4-11	1-4	6-10	1	9	10	0	15	9	4	0	1	39
02	Cameron Hildreth	0-0	0-0	0-0	0	1	1	1	0	0	0	0	0	1
11	Carter Whitt	1-3	1-2	0-0	0	2	2	0	3	1	2	0	0	13
20	Khadim Sy	3-3	2-2	1-1	0	1	1	2	9	1	0	2	1	19
23	Lucas Taylor	0-0	0-0	0-0	0	0	0	0	0	0	0	0	0	1
25	Robert McCray	1-1	0-0	0-0	0	0	0	0	2	0	0	0	0	1
30	Damari Monsanto	1-3	0-1	0-0	0	0	0	1	2	2	1	0	0	13
33	Matthew Marsh	0-0	0-0	0-0	0	0	0	0	0	0	0	0	0	1
	Team				1	1	2							
	Totals	28-5	1 15-29	20-26	8	23	31	16	91	20	13	2	5	200

FG % 1st Half: 15-25 60.0% 2nd half: 13-26 50.0% Game: 28-51 54.9% 3FG % 1st Half: 8-13 61.5% 2nd half: 7-16 43.8% Game: 15-29 51.7% FT % 1st Half: 8-11 72.7% 2nd half: 12-15 80.0% Game: 20-26 76.9%

Officials: Tim Clougherty, Clarence Armstrong, Ted Valentine Technical fouls: Pittsburgh-None. Wake Forest-Damari Monsanto. Attendance: 5328 2021-22 Men's Basketball. Round: 0. Pittsburgh vs Wake Forest. Played at LIVM

	In			
Points	Points Paint	Points Paint T/O	Points Paint T/O Chance	Points Paint T/O Chance Break
PITT				
				WAKE 20 18 16 15

Last FG - PITT 2nd-00:21, WAKE 2nd-00:44. Largest lead - PITT None, WAKE by 24 2nd-17:44. PITT led for 00:00. WAKE led for 39:44. Game was tied for 00:16.

Official Basketball Box Score -- Game Totals -- Final Statistics

Pittsburgh vs Virginia Tech 02/07/22 7:00 pm at Blacksburg, VA

Pittsburgh 47 • 8-16,3-10 ACC

			lotal	3-Ptr		Rei	ooun	as .							
##	Player		FG-FGA	FG-FGA	FT-FTA	Off	Def	Tot	PF	TP	Α	TO	Blk	Stl	Min
03	Noah Collier	f	1-3	0-0	0-1	0	5	5	2	2	0	0	0	0	19
15	Mouhamadou Gueye	f	5-8	5-7	0-0	0	4	4	1	15	0	3	4	1	37
02	Femi Odukale	g	5-8	2-3	4-4	0	1	1	3	16	4	2	1	2	34
11	Jamarius Burton	g	0-5	0-0	0-0	0	3	3	2	0	2	0	0	0	32
31	Onyebuchi Ezeakudo	g	0-4	0-2	0-0	0	0	0	2	0	3	0	0	0	24
05	Nate Santos		0-1	0-0	0-0	0	0	0	0	0	0	0	0	0	2
12	Ithiel Horton		1-4	1-4	1-2	0	2	2	0	4	1	0	0	0	20
23	John Hugley		1-4	0-1	0-0	0	3	3	2	2	0	5	0	0	21
24	William Jeffress		2-3	2-3	2-2	0	0	0	2	8	1	1	1	0	11
	Team					1	0	1							
	Totals		15-40	10-20	7-9	1	18	19	14	47	11	11	6	3	200

FG % 1st Half: 6-22 27.3% 2nd half: 9-18 50.0% Game: 15-40 37.5% 3FG % 1st Half: 4-11 36.4% 2nd half: 6-9 66.7% Game: 10-20 50.0% FT % 1st Half: 1-2 50.0% 2nd half: 6-7 85.7% Game: 7-9 77.8%

Virginia Tech 74 • 14-10,6-7 ACC

Deadhall

		TOLAI	3-PLF		Rei	Jour	ius .							
##	Player	FG-FGA	FG-FGA	FT-FTA	Off	Def	Tot	PF	TP	Α	TO	Blk	Stl	Min
22	Keve Aluma	7-10	2-3	2-2	3	3	6	3	18	2	4	0	1	22
25	Justyn Mutts	1-4	0-0	1-2	3	6	9	1	3	0	2	0	1	22
00	Hunter Cattoor	5-8	2-4	0-1	1	5	6	0	12	3	0	1	2	30
04	Nahiem Alleyne	4-8	3-5	0-0	0	1	1	2	11	2	0	0	0	27
05	Storm Murphy	2-8	2-6	0-0	1	0	1	1	6	1	1	0	1	19
01	David N'Guessan	4-6	0-1	0-0	1	6	7	1	8	3	1	0	1	26
03	Sean Pedulla	2-6	2-5	0-1	0	3	3	2	6	7	0	0	0	21
10	Camden Johnson	0-0	0-0	0-0	0	1	1	0	0	0	0	0	0	1
11	Jalen Haynes	0-0	0-0	0-0	0	1	1	0	0	0	0	0	0	2
13	Darius Maddox	2-3	2-3	0-0	0	0	0	2	6	1	0	0	0	19
14	Ben Varga	0-0	0-0	0-0	0	0	0	0	0	1	0	0	0	3
15	Lynn Kidd	0-0	0-0	0-0	0	0	0	0	0	0	0	0	0	1
21	John Ojiako	2-2	0-0	0-0	0	0	0	0	4	0	0	0	0	7
	Team				1	0	1				1			
	Totals	29-55	13-27	3-6	10	26	36	12	74	20	9	1	6	200

FG % 1st Half: 13-27 48.1% 2nd half: 16-28 57.1% Game: 29-55 52.7% 3FG % 1st Half: 6-11 54.5% 2nd half: 7-16 43.8% Game: 13-27 48.1% FT % 1st Half: 3-5 60.0% 2nd half: 0-1 0.0% Game: 3-6 50.0%

Officials: Pat Adams, Bill Covington, Jr., Roger Ayers Technical fouls: Pittsburgh-None. Virginia Tech-None. Attendance: 8925 2021-22 Men's Basketball. Round: 0. Pittsburgh vs Virginia Tech. Played at Cas

Score by periods	1st	2nd	Total
Pittsburgh	17	30	47
10 11 70 1	2.5	20	7.4

Virginia Tech 35 39 **74** Last FG - PITT 2nd-01:47, HOKIES 2nd-00:40. Largest lead - PITT by 5 1st-15:44, HOKIES by 27 2nd-00:40. PITT led for 03:47. HOKIES led for 33:50. Game was tied for 02:23.

Score tied - 1 time. Lead changed - 1 time.



2021-22 Pittsburgh Men's Basketball Combined Team Statistics All games

Opponents

Page 1/1 as of Feb 08, 2022

0

804

TOT

1484

1608

Game Records

Record	Overall	Home	Away	Neutral
ALL GAMES	8-16	7-8	1-8	0-0
CONFERENCE	3-10	3-3	0-7	0-0
NON-CONFERENCE	5-6	4-5	1-1	0-0

Score by Periods				
Team	1st	2nd	ОТ	
Pittsburgh	656	828	0	Γ

Team Box Score

NI -	DI				Tota	l	3-Poi	nt	F-Thre	ow		Rebo	ounds	3								
NO.	Player	GP-GS	MIN	AVG	FG-FGA	FG%	3FG-3FGA	3FG%	FT-FTA	FT%	OFF	DEF	TOT	AVG	PF	DQ	Α	то	BLK	STL	PTS	AVG
23	HUGLEY, John	24-23	706:30	29.4	107-243	.440	5-33	.152	122-168	.726	62	133	195	8.1	61	0	29	78	10	19	341	14.2
11	BURTON, Jamarius	22-18	769:31	35.0	102-248	.411	20-61	.328	60-69	.870	12	70	82	3.7	45	1	55	36	4	22	284	12.9
2	ODUKALE, Femi	23-21	758:35	33.0	91-220	.414	27-74	.365	84-130	.646	21	56	77	3.3	66	4	73	61	10	25	293	12.7
15	GUEYE, Mouhamadou	24-20	684:09	28.5	75-181	.414	32-85	.376	36-43	.837	36	106	142	5.9	68	1	28	39	47	13	218	9.1
12	HORTON, Ithiel	5-0	108:31	21.7	11-33	.333	7-18	.389	3-4	.750	2	10	12	2.4	4	0	5	8	0	8	32	6.4
24	JEFFRESS, William	23-16	545:11	23.7	27-89	.303	10-47	.213	27-43	.628	25	57	82	3.6	38	0	19	24	10	15	91	4.0
4	OLADAPO, Dan	15-4	159:50	10.7	20-25	.800	0-0	.000	10-18	.556	14	15	29	1.9	10	0	4	19	1	3	50	3.3
5	SANTOS, Nate	20-6	270:07	13.5	24-73	.329	10-41	.244	5-8	.625	12	32	44	2.2	13	0	10	11	1	8	63	3.2
31	EZEAKUDO, Onyebuchi	24-11	512:54	21.4	22-56	.393	17-40	.425	2-8	.250	10	33	43	1.8	28	0	34	20	1	16	63	2.6
3	COLLIER, Noah	24-1	239:13	10.0	16-30	.533	0-0	.000	5-17	.294	16	28	44	1.8	32	0	3	8	4	2	37	1.5
1	PAYTON, Chris	12-0	40:02	3.3	4-6	.667	1-1	1.000	1-3	.333	4	6	10	0.8	6	0	2	5	1	1	10	0.8
35	AMADASUN, Max	5-0	05:14	1.0	1-1	1.000	0-0	.000	0-0	.000	0	1	1	0.2	0	0	0	0	0	1	2	0.4
13	FISCH, Aidan	1-0	00:13	0.2	0-0	.000	0-0	.000	0-0	.000	0	0	0	0.0	0	0	0	0	0	0	0	0.0
Tea	ım										26	36	62					15				
Tot	tal	24	4800		500-1205	.415	129-400	.323	355-511	.695	240	583	823	34.3	371	6	262	324	89	133	1484	61.8
Op	ponents	24	4800		566-1313	.431	206-576	.358	270-391	.691	218	534	752	31.3	422	11	344	251	73	156	1608	67.0

Team Statistics

	PITT	OPP
Scoring	1484	1608
Points per game	61.8	67.0
Scoring margin	-5.2	-
Field goals-att	500-1205	566-1313
Field goal pct	.415	.431
3 point fg-att	129-400	206-576
3-point FG pct	.323	.358
3-pt FG made per game	5.4	8.6
Free throws-att	355-511	270-391
Free throw pct	.695	.691
F-Throws made per game	14.8	11.3
Rebounds	823	752
Rebounds per game	34.3	31.3
Rebounding margin	+3.0	-
Assists	262	344
Assists per game	10.9	14.3
Turnovers	324	251
Turnovers per game	13.5	10.5
Turnover margin	-3.0	-
Assist/turnover ratio	0.8	1.4
Steals	133	156
Steals per game	5.5	6.5
Blocks	89	73
Blocks per game	3.7	3.0
Winning streak	0	-
Home win streak	0	-
Attendance	116510	86889
Home games-Avg/Game	15-7767	9-9654
Neutral site-Avg/Game	-	0-0

Team Results

Date	Opponent		Score	Att.
11/09/2021	The Citadel	L	63-78	7585
11/12/2021	at West Virginia	L	59-74	14100
11/16/2021	UNCW	w	59-51	7261
11/19/2021	Towson	W	63-59	7612
11/24/2021	Vanderbilt	L	52-68	7460
11/27/2021	UMBC	L	77-87	7400
11/30/2021	Minnesota	L	53-54	7736
12/03/2021	at Virginia	L	56-57	14257
12/09/2021	Colgate	w	71-68	7328
12/12/2021	Monmouth	L	52-56	7579
12/18/2021	at St. John's (NY)	w	59-57	5177
12/21/2021	Jacksonville	w	64-55	7392
12/28/2021	Notre Dame	L	67-68	8656
01/05/2022	at Louisville	L	72-75	11973
01/08/2022	Boston College	w	69-67	7876
01/11/2022	at Syracuse	L	61-77	15214
01/15/2022	Louisville	w	65-53	8431
01/19/2022	Virginia	L	61-66	7595
01/22/2022	at Clemson	L	48-75	7408
01/25/2022	Syracuse	w	64-53	8066
01/30/2022	at Boston College	L	56-69	4507
02/02/2022	at Wake Forest	L	75-91	5328
02/05/2022	Virginia Tech	L	71-76	8533
02/07/2022	at Virginia Tech	L	47-74	8925





2021-22 Pittsburgh Men's Basketball Combined Team Statistics In Conference games

Page 1/1 as of Feb 08, 2022

Game Records

Record	Overall	Home	Away	Neutral
ALL GAMES	3-10	3-3	0-7	0-0
CONFERENCE	3-10	3-3	0-7	0-0
NON-CONFERENCE	0-0	0-0	0-0	0-0

1	Score by Periods				
ļ	Team	1st	2nd	ОТ	тот
l	Pittsburgh	343	469	0	812
l	Opponents	446	455	0	901

Team Box Score

	.				Tota	ıl	3-Poir	nt	F-Thre	ow		Rebounds										
NO.	Player	GP-GS	MIN	AVG	FG-FGA	FG%	3FG-3FGA	3FG%	FT-FTA	FT%	OFF	DEF	тот	AVG	PF	DQ	Α	то	BLK	STL	PTS	AVG
11	BURTON, Jamarius	13-13	480:08	36.9	66-144	.458	13-33	.394	39-44	.886	9	48	57	4.4	29	1	36	20	3	15	184	14.2
23	HUGLEY, John	13-12	393:54	30.3	52-124	.419	3-18	.167	72-94	.766	27	74	101	7.8	32	0	12	51	3	13	179	13.8
2	ODUKALE, Femi	12-12	418:42	34.9	52-118	.441	16-44	.364	37-54	.685	11	24	35	2.9	41	3	36	28	3	17	157	13.1
15	GUEYE, Mouhamadou	13-13	425:27	32.7	47-117	.402	24-61	.393	21-25	.840	20	55	75	5.8	44	1	17	21	29	11	139	10.7
12	HORTON, Ithiel	5-0	108:31	21.7	11-33	.333	7-18	.389	3-4	.750	2	10	12	2.4	4	0	5	8	0	8	32	6.4
31	EZEAKUDO, Onyebuchi	13-9	326:06	25.1	15-38	.395	11-26	.423	0-0	.000	7	23	30	2.3	16	0	19	10	0	8	41	3.2
24	JEFFRESS, William	12-5	216:20	18.0	9-30	.300	5-22	.227	9-14	.643	9	20	29	2.4	18	0	7	11	5	4	32	2.7
4	OLADAPO, Dan	4-0	31:59	8.0	5-5	1.000	0-0	.000	0-2	.000	4	2	6	1.5	2	0	0	3	0	1	10	2.5
5	SANTOS, Nate	9-0	65:42	7.3	5-18	.278	3-9	.333	1-2	.500	3	6	9	1.0	1	0	1	2	0	1	14	1.6
3	COLLIER, Noah	13-1	114:48	8.8	8-14	.571	0-0	.000	3-10	.300	5	16	21	1.6	17	0	1	5	0	1	19	1.5
1	PAYTON, Chris	5-0	15:25	3.1	2-4	.500	1-1	1.000	0-1	.000	2	2	4	0.8	2	0	1	1	0	0	5	1.0
13	FISCH, Aidan	1-0	00:13	0.2	0-0	.000	0-0	.000	0-0	.000	0	0	0	0.0	0	0	0	0	0	0	0	0.0
35	AMADASUN, Max	3-0	02:44	0.9	0-0	.000	0-0	.000	0-0	.000	0	1	1	0.3	0	0	0	0	0	0	0	0.0
Tea	ım										16	13	29					7				
Tot	al	13	2600		272-645	.422	83-232	.358	185-250	.740	115	294	409	31.5	206	5	135	167	43	79	812	62.5
Op	ponents	13	2600		312-687	.454	114-308	.370	163-229	.712	113	291	404	31.1	216	9	196	133	38	77	901	69.3

Team Statistics

	PITT	OPI
Scoring	812	901
Points per game	62.5	69.3
Scoring margin	-6.8	-
Field goals-att	272-645	312-687
Field goal pct	.422	.454
3 point fg-att	83-232	114-308
3-point FG pct	.358	.370
3-pt FG made per game	6.4	8.8
Free throws-att	185-250	163-229
Free throw pct	.740	.712
F-Throws made per game	14.2	12.5
Rebounds	409	404
Rebounds per game	31.5	31.1
Rebounding margin	+0.4	
Assists	135	196
Assists per game	10.4	15.1
Turnovers	167	133
Turnovers per game	12.8	10.2
Turnover margin	-2.6	-
Assist/turnover ratio	0.8	1.5
Steals	79	77
Steals per game	6.1	5.9
Blocks	43	38
Blocks per game	3.3	2.9
Winning streak	0	
Home win streak	0	
Attendance	49157	67612
Home games-Avg/Game	6-8193	7-9659
Neutral site-Avg/Game	-	0-0

Team Results

Date	Opponent	Opponent				
12/03/2021	at Virginia	L	56-57	14257		
12/28/2021	Notre Dame	L	67-68	8656		
01/05/2022	at Louisville	L	72-75	11973		
01/08/2022	Boston College	w	69-67	7876		
01/11/2022	at Syracuse	L	61-77	15214		
01/15/2022	Louisville	w	65-53	8431		
01/19/2022	Virginia	L	61-66	7595		
01/22/2022	at Clemson	L	48-75	7408		
01/25/2022	Syracuse	w	64-53	8066		
01/30/2022	at Boston College	L	56-69	4507		
02/02/2022	at Wake Forest	L	75-91	5328		
02/05/2022	Virginia Tech	L	71-76	8533		
02/07/2022	at Virginia Tech	L	47-74	8925		

