

#### **TABLE OF CONTENTS**

2022-23 Roster	Page 1
Meet the Eagles	2
Quick Facts/2022-23 Schedule	3
Eagle Basketball Highlights	4-5
2021-22 Review	
David Riley & Assistants	
Season Outlook	
Player Profiles	24-41
2022-23 Opponents	42-44
Eagles in the Pros	45-55
Eagle Honors	56-62
Year-by-Year Statistical Champions	63
Year-by-Year/Coaches Records	64-65
Team and Individual Records	66-69
Game, Season & Career Leaders	70-79
Record versus Opponents/History	80-85
History/Letterwinners/Hall of Fame .	86-92



## WWW.GOEAGS.COM

No.	Name	Pos.	Ht.	Wt.	Yr.	Ехр.	Hometown / Previous Schools						
0	Cedric Coward	F	6-9	190	So.	TR.	Fresno, Calif. / Central HS '21 / Willamette University						
1	Tyreese Davis	G	6-6	210	Jr.	TR*	Kansas City, Mo. / Grandview HS '18 / Jacksonville University						
2	Steele Venters	G/F	6-7	175	So.	2L*	Ellensburg, Wash. / Ellensburg HS '19						
4	LeJuan Watts	F	6-6	225	Fr.	HS	Fresno, Calif. / Bullard HS '22						
5	Deon Stroud	G	6-5	200	Sr.	TR	Fresno, Calif. / San Joaquin Memorial HS '19 / Fresno State						
10	Ethan Price	F	6-10	230	So.	1L	Bury St. Edmunds, England / Ipswich BB Academy-Copleston HS '21						
11	Ty Harper	G	6-3	175	So.	TR	Norcross, Ga. / Santa Clarita Christian HS (Calif.) '20 / Louisiana Lafayette						
13	Angelo Allegri	F	6-7	215	Sr.	1L	Kansas City, Mo. / St. Thomas Aquinas HS '17 / UNC Greensboro						
14	Amarion Savage	G	6-0	165	Fr.	HS	Aurora, III. / East Aurora HS '21 / TLAP Sports Academy						
23	Jordan Veening	F	6-6	205	Sr.	SQ*	Sumas, Wash. / Nooksack Valley HS '18 / Western Colorado						
25	Imhotep George	F	6-8	195	Jr.	1L	Laurel, Md. / Meade HS '18 / Allegany Col. (Md.) / Tallahassee CC (Fla.)						
31	Casey Jones	F	6-6	210	So.	1L	Sammamish, Wash. / Wasatch Academy (Utah) '21						
32	Dane Erikstrup	F	6-10	240	So.	TR	Chandler, Ariz. / Beaverton HS (Ore.) '21 / Cal Poly Pomona						
34	Sebastian Andersson	F	6-10	235	Fr.	HS	Stockholm, Sweden / Korrespondensgymnasiet '20						
55	Ellis Magnuson	G	6-2	190	Jr.	3L	Boise, Idaho / Borah HS '19						
*Has	las used redshirt year. +Non-Lettering Squad Member in 2021-22. #Will redshirt 2022-23 season.												

Eastern Games Via Webcast, Radio, Mobile & Live Stats

> Webcast: ESPN+

Radio: 700-AM ESPN & 105.3-FM

(also via https://tunein. com/radio/Eastern-Washington-Eagles-Sports-Network-s273711/)

TuneIn's Mobile Apps: Search for "Eastern Washington"

Broadcasts feature veteran playby-play announcer Larry Weir

Live Stats: ewustats.com

Head Coach: David Riley (Second Season as Head Coach in 2022-23/Seven Previous Seasons as assistant; previously Director of BB Operations; Whitworth '11)

Associate Head Coach: Arturo Ormond (Second Season in 2022-23; Texas-Pan American '91)

Assistant Coaches: Mark Darnall (Second Season in 2022-23; Illinois State '11)

Pedro Garcia Rosado (Second Season in 2022-23; San Jose College in Malaga, Spain '11)

Dir. of Basketball Operations:
Dir. of Player Dev./Recruiting:
Asst. A.D. of Ath. Perform.:

Blake Fernandez (First Season in 2022-23)
Ben Beauchamp (First Season in 2022-23)
T.J. Conley (Fourth Season in 2022-23; Idaho '08)

Asst. A.D. for Ath. Training: Hailey Haukeli (Fifth Season in 2022-23/Seventh Season Overall at EWU; Presentation College in South Dakota '17)

**Pronunciations** 

Angelo Allegri ... ... Uh-leg-ree Imhotep George ... ... Ihm-oh-tap (goes by "Tap")



## **MEET THE EAGLES**



#13 - Angelo Allegri Sr. - Kansas City, Mo.



#25 - Imhotep George Jr. - Laurel, Md.



#31 - Casey Jones So. - Sammamish, Wash.



#55 - Ellis Magnuson Jr. - Boise, Idaho



David Riley - Head Coach



#10 - Ethan Price So. - Bury St. Edmunds, England



#2 - Steele Venters rsSo. - Ellensburg, Wash.



Arturo Ormond Associate **Head Coach** 



Mark **Darnall** Assistant Coach



Pedro Garcia Rosado Assistant Coach



Blake Dir. of BB



Pronunciations Angelo Allegri





**Fernandez** Operations



Ben Beauchamp Player Dev. / Recruiting





#34 - Sebastian Andersson Fr. - Stockholm, Sweden



#11 - Ty Harper So. - Norcross, Ga.



#4 - LeJuan Watts Fr. - Fresno, Calif.



#0 - Cedric Coward So. - Fresno, Calif.



#14 - Amarion Savage Fr. - Aurora, III.



#1 - Tyreese Davis rsJr. - Kansas City, Mo.



#5 - Deon Stroud Sr. - Fresno, Calif.



#23 - Jordan Veening rsSr. - Sumas, Wash.





## 2022-23 Quick Facts

Location: Cheney, Wash.

Founded: 1882

President: Dr. Shari McMahan Enrollment: 12,351 (Fall of '22)

Nickname/Colors: Eagles/Red and White

Affiliation: NCAA Division I Conference: Big Sky Conference Arena: Reese Court (5,000) Athletic Director: Lynn Hickey

Senior Women's Administrator: Catherine Walker

Athletic Phone/Fax: 509.359.2463/2828 Athletic Trainer (MBB): Hailey Haukeli Facilities Manager: David Early Equipment Manager: Augie Hernandez Sports Information Director: Matt Kushar

Office/Cell/E-Mail: 509.359.6334/303.328.5135/

mkushar@ewu.edu Web: WWW.GOEAGS.COM

Twitter: @EWUMBB

Facebook: EWU Men's Basketball Head Coach: David Riley (@driley15)

Office: 509.359.2497
Alma Mater: Whitworth '11

Record at Eastern/Big Sky Record: 18-16/11-9

Career Record: Same

Associate Head Coach: Arturo Ormond (Second Season in 2022-23; Texas-Pan American '91)

Assistant Coach: Mark Darnall (Second Season in 2022-23: Illinois State '11)

Assistant Coach: Pedro Garcia Rosado (Second Season in 2022-23; San Jose College in Malaga, Spain '11)

2021-2022 Record: 18-16

Big Sky Record (place): 11-9 (tie-5th)

2021-2022 Postseason: The Basketball Classic First Round (lost to Fresno State 83-74); Big Sky Tournament Quarterfinals (defeated Northern Arizona 78-75 in first round; lost to Northern Colorado 68-67 in quarterfinals).

Letterwinners Back/Lost: 6/3

Starters Returning: 3 (F – Angelo Allegri; F – Ethan Price; G/F – Steele Venters)

Other Letterwinners Returning: 3 (F – Imhotep George;

F - Casey Jones; G - Ellis Magnuson)

Transfers: 6 (F – Cedric Coward; G – Tyreese Davis; F – Dane Erikstrup; G – Ty Harper; G – Deon Stroud; F – Jordan Veening)

True Freshmen: 3 (F – Sebastian Andersson; G – Amarion Savage; F – LeJuan Watts)

Starters Lost: 2 (F – Linton Acliese III; G – Rylan Bergersen)

Other Letterwinners Lost: 1 (G – Mason Landdeck)
2021-22 Non-Lettering Squad Members Lost: 5 (G – Austin Fadal; F – Yousef Elkugia; C – Michael Folarin;

F – Victor Radocaj; G – Casson Rouse)

#### 2022-23 Schedule

#### AS OF NOVEMBER 6, 2022

Note: All dates and times are subject to change, postponement or cancellation. Times may be altered for television as well.

Date N 7 N 11	Opponent at Santa Clara Yale^	<i>Time</i> 7 p.m. 6:30 p.m.
N 13	at Hawai'i^	7 p.m.
N 14	Mississippi Valley State	6:30 p.m.
N 21	Washington State#	6 p.m.
N 25	Stony Brook%	2:30 p.m.
N 27	at Florida International%	4 p.m.
N 30	Northwest University	6 p.m.
D 3	North Dakota State	2 p.m.
D 7	at California	7 p.m.
D 10	at South Dakota State	TBA
D 13 <b>D 17</b>	at Texas Tech	5 p.m.
D 17	UC Davis	1 p.m.
D 20 D 29	Northwest Indian College at Montana*	3:30 p.m. 6 p.m.
D 31	at Montana State*	1 p.m.
J 5	Portland State*	6 p.m.
J7	Sacramento State*	2 p.m.
J 14	Idaho*	3:30 p.m.
J 16	Montana*	6 p.m.
J 19	at Northern Colorado*	5 p.m.
J 21	at Northern Arizona*	1 p.m.
J 26	Idaho State*	6 p.m.
J 28	Weber State*	2 p.m.
F 2	at Sacramento State*	7 p.m.
F 4	at Portland State*	7 p.m.
F 11	at Idaho*	3:30 p.m.
F 16	Northern Arizona*	6 p.m.
F 18	Northern Colorado*	2 p.m.
F 23	at Weber State*	6 p.m.
F 25	at Idaho State*	6 p.m.
F 27	Montana State*	6 p.m.
M 4	Big Sky Tournament First Round	TBA
M 5	Big Sky Tournament Quarterfinals	TBA
M 6	Big Sky Tournament Quarterfinals	TBA
M 7	Big Sky Tournament Semifinals	TBA
M 8	Big Sky Tournament Championship	TBA

All Times Pacific. \*Big Sky Conference Game. \*Outrigger Rainbow Classic in Honolulu, Hawai'i. #Game at Spokane Arena in Spokane, Wash. %Florida International Tournament in Miami, Fla.

All Eastern Home Games Played at Reese Court on the Eastern Washington University campus unless otherwise noted. Big Sky Tournament Games take place at the Idaho Central Arena in Boise, Idaho.

#### Letterwinners & Others Lost (\*\*starter in 2021-22 season)

No.	Name	Pos	Ht	Wt	Ex	Hometown (Previous School)								
5	Casson Rouse	G	6-2	180	2L*	Lacey, Wash. / Timberline HS '18								
20	^Linton Acliese III	F	6-6	235	1L*	Richmond, Calif. / Manvel HS (Texas) '16 / Cabrillo College / San Francisco State								
11	^Rylan Bergersen	G	6-6	215	1L	Boise, Idaho / Borah HS '17 / BYU / Central Arkansas								
	Austin Fadal	G	6-4	175	1L*	San Ramon, Calif. / Monte Vista HS '17 / Hillcrest Prep, Ariz.								
24	Mason Landdeck	G	6-2	160	1L	Zillah, Wash. / Desert Hills HS (Saint George, Utah) '21								
21	Victor Radocaj	F	6-9	220	1L	Richmond, B.C. / Rise Centre Acad. (Brantford, Ont.)								
15	Yousef Elkugia	F	6-7	210	SQ	Seattle, Wash. / Eastlake HS '21 / Elite Prep								
23	Michael Folarin	С	6-11	210	SQ	London, England / Bella Vista College Preparatory School (Ariz.) '21								



# Eagle Basketball Highlights . . .

- NCAA Tournament berths in 2004, 2015 and 2021, NIT in 2003 & CBI in 2016, 2017 and 2018.
- Big Sky Tournament champions in 2004, 2015, and 2021 (the end of the 2019-20 season was canceled during the league tournament because of the Covid-19 virus).
- Big Sky regular season champions in 2020, 2015, 2004 and 2000 (outright in 2004 and 2020).



- The summer of 2018 was the fourth-straight year an Eagle represented EWU in the NBA Summer League.
- TANNER GROVES was the sixth Big Sky Conference MVP to come out of Eastern Washington University. In the 2020-21 season, he held averages of 17.2 points and 8.0 rebounds per game in 24 contests to win the award, leading the Eagles to the NCAA Tournament. He earned first team All-Big Sky honors alongside teammate KIM AIKEN JR., who was named the league's Defensive Player of the Year.
- SHANTAY LEGANS was Big Sky Conference Coach of the Year in the 2019-20 season after leading EWU to the outright regular season championship in the Big Sky Conference and a school-record 16 league wins. He made history in 2017-18, as his team's 20 wins were the most by a first-year Eastern coach in EWU's NCAA Division I era. Among the victories was a 67-61 victory at Stanford to break EWU's 21-game losing streak versus Pacific-12 Conference foes. Interestingly, he played for California for three seasons from 2000-03 and the Bears lost to the Cardinal in all five meetings.
- MASON PEATLING was Big Sky Conference MVP in the 2019-20 season, and also earned first team Academic All-America honors. He closed his 118-game career (96 as a starter) with 1,250 points (12th in school history), 725 rebounds (sixth) and 112 blocked shots (second).
- The Eagles from 2014-15 through 2019-20 recorded win totals of 26, 18, 22, 20, 16 and 23, including the top two win totals in EWU's 37-year history in NCAA Division I. The combined 125 victories in six seasons, 102 in five, 86 in four, 66 in three and 44 in two are also the most since EWU became a member of NCAA Division I in the 1983-84 season. The same can be said of EWU's stretch of league victories -- 14, 10, 13, 13, 12, 16 -- in that six-year span. Eastern has had its first back-to-back-to-back national tournament postseason appearances at the Division I level with a stretch of four-straight from 2015-18, including its first-ever win (79-72 over Pepperdine in the CBI in 2016).
- BOGDAN BLIZNYUK was the 2017-18 Big Sky Conference MVP and a unanimous first team all-league selection, and went on to earn first team All-NABC District 6 honors. He broke the Big Sky Conference and Eastern all-time career scoring records, with a final total of 2,169. He set a NCAA Division I single season record as a senior when he made 77 consecutive free throws, and finished with a total of 16 school records, three Big Sky marks and nine Big Sky Tournament records. He concluded his senior season with 741 points (sixth in Big Sky history), tying the record in the final minute of his career and then breaking it on his last career shot with 10 ticks left. He was the Big Sky Conference Freshman of the Year in 2014-15. As a sophomore, he recorded the first triple-double in school history when he had 11 points, 14 rebounds and 10 assists against Northern Arizona on Jan. 16, 2016.
- JACOB WILEY, playing in his first and only season as an Eagle in 2016-17, made Big Sky Conference history by becoming just the second player in league history to score at least 639 points and have at least 303 rebounds in a single season in the league's 54-year existence. The honorable mention All-American, Big Sky MVP and first team NABC All-District 6 selection finished with totals of 694 and 309, respectively, and no other player in league history has coupled that with at least 58 blocks (Wiley finished with 94 to come one shy of the league record) or a shooting percentage of at least .621 (Wiley finished at .643). Wiley finished the season ranked sixth in NCAA Division I in field goal percentage, eighth in blocked shots (2.76 per game), 29th in scoring (20.4), 48th in rebounds (9.1) and 112th in free throw percentage (.828). He signed a contract with the New Jersey Nets of the NBA.



FOUR RECENT EAGLES HAVE LEFT
A LASTING LEGACY FOR EWU
BASKETBALL, WITH THREE BIG SKY
CONFERENCE MVP HONORS IN FOUR
YEARS...

Mason Peatling (2017-18-19-20) Bogdan Bliznyuk (2015-16-17-18) Jacob Wiley (2017) Jesse Hunt (2016-17-18-19)

Peatling (2020), Bliznyuk (2018) and Wiley (2017) won league MVP awards, giving EWU a total of five in school history

Collectively those players accomplished . . .

- 3 Big Sky MVP Awards
- 7 All-Big Sky Honors (first team, second team or honorable mention)
  - 3 All-Big Sky Tournament Honors
- 14 Big Sky Player of the Week Accolades
  - 4 Team Captain Honors
  - 4 Team MVP Awards
- 13 out of a possible 13 BSC All-Academic Awards



"When Mason Peatling came here as a freshman, it was tough for him with all the talent we had in the program. That year we had Jake Wiley as the leader of our team, and the next year it was Bogdan Bliznyuk. The next season we had Jesse Hunt, and all of them had great careers here. We are able to have that culture in our program, and guys understand how hard it is to earn their minutes. Just look at our track record of losing an MVP or a really good all-league player, but there are always players that step up. I'm really excited for this season and the players on this year's team because it's their turn."

- Former EWU Head Coach Shantay Legans

- A four-time All-Big Sky performner, **VENKY JOIS** was selected to the All-Big Sky Conference first team as a senior for the second -straight season. He was also a NABC All-District 6 second team selection in the 2015-16 season, and a year earlier he earned first team All-District 6 honors and was picked for the Big Sky Conference All-Tournament team. He was the Big Sky Conference Freshman of the Year in the 2013-14 season, and earned honorable mention All-Big Sky accolades as both a freshman and sophomore. He set 10 school records as an Eagle, including 1,803 career points.
- Eagle sharpshooter **TYLER HARVEY** was selected by Orlando in the second round as the 51st pick overall in the National Basketball Association Draft on June 25, 2015. Harvey was a walk-on to the Eastern program in the fall of 2011, then developed into a honorable mention All-American in the 2014-15 season when he led NCAA Division I in scoring (23.1) and 3-pointers made per game (4.00). He set Big Sky Conference and school records with 128 3-pointers in the 2014-15 season.
- The Eagles closed a monumental 2014-15 campaign with a 26-9 record overall after finishing 14-4 in the Big Sky Conference to share the regular season title with Montana. Eastern swept through three games in the Big Sky Conference Tournament on Montana's home court in Missoula, Mont., to garner the school's second NCAA Tournament appearance in school history. The Eagles finished with program bests for victories overall (26), in the Big Sky (14), on the road (11) and in non-conference play (9) as a member of NCAA Division I. Eastern set a total of 18 school records during the year.
- \* Eastern's heart-stopping 88-86 victory at Big Ten Conference member Indiana Nov. 24, 2014, will go down as one of the greatest victories in school history after the Eagles snapped the nation's third-longest non-conference home court winning streak at 43 in front of 11,636 Hoosier fans at Assembly Hall in Bloomington, Ind. It was the first-ever win for the Eagles in 14 tries against a Big Ten Conference opponent and was the first Big Sky win on a Big Ten home court.
- Streak of nine-straight Big Sky Conference Tournament berths from 1998-2006 (fifth-best streak in league history).
- Second or better in Big Sky regular season standings five-straight seasons from 2000-2004.



#### 2021-22 REVIEW: Head Coach David Riley Completes Successful First Season

With unprecedented roster turnover, Eagles persevere to finish over .500, playing in a national postseason tournament for the second-straight year

astern Washington concluded the regular season 17-14 overall and 11-9 in Big Sky Conference games, finishing with at least 10 conference wins for the eighth-straight season. The Eagles came in to the postseason on a two-game winning streak after beating Northern Arizona and Portland State at home. Eastern Washington beat Northern Arizona in the First Round, 78-75, but fell to Northern Colorado by a point, 68-67, after being down 17 with 15 minutes left to play.

EWU then accepted an invitation to compete in The Basketball Classic, a 32-team tournament for teams who were not selected to participate in the NCAA tournament or NIT. In the first round, they fell to the hosting Fresno State Bulldogs by a score of 74-83. Head coach David Riley's first season ended with an 18-16 overall record (11-9 in conference play).

The Eagles averaged 76.9 points per game, the third-highest offensive output in the Big Sky Conference. They led the conference and ranked 27th in the nation with 15.7 assists per game, totaling 535 to rank 22nd. Eastern Washington pulled down 36.7 rebounds per game to rank third in the conference and 94th nationally, with 1,247 total boards to rank 58th. Eastern outrebounded its opponents in 19 games. They averaged 27.59 defensive boards per game which was 34th in the nation and first in the Big Sky.

EWU was also one of the nation's top three-point shooting teams, firing off 301 in total to rank ??st in the NCAA. Eastern also had a stifling three-point defense, only allowing opponents to shoot 32.8 percent behind the arc to rank first in the conference. Eastern Washington ranked 45th in the NCAA and second in the Big Sky with 8.9 three-pointers per game. The squad made double-digit triples in 10 out of the last 19 games, with season highs of 14 against Idaho and 13 against Idaho State.

The Eagles were also solid at the free throw line, ranking 33rd nationally with 500 free throws made and 56th with 664 attempts. EWU made 75.3 percent of its attempts to rank 56th in the country. Eastern was 4-0 when scoring 90 or more points, and 7-4 when shooting between 50-to-60 percent from the field. However, they were 0-7 when opponents shot over 50 percent.



Eastern Washington boasted five players who averaged double figures, four of which ranked in the top-20 in the Big Sky. Steele Venters (5th, 16.7 ppg) led the way, followed by Linton Acliese III (7th, 16.5 ppg) and Rylan Bergersen (14th, 13.2 ppg). Angelo Allegri rounded out the offense with 12.1 points per game to rank 20th and Ethan Price added 9.9. Four Eagles also rank in the top-23 in the conference in rebounding in Acliese (6th, 7.2 rpg), Allegri (9th, 6.6 rpg), Price (20th, 4.9) and Bergersen (23rd, 4.8 rpg).

#### **Postseason Notes**

The 2022 Basketball Classic marked Eastern's eighth appearance in a national postseason tournament and the second-straight after advancing to the NCAA Tournament in 2021. Besides 2021, Eastern Washington has played in the NCAA Tournament in 2004 and 2015 and played in the NIT in 2003. They have played in three College Basketball Invitational (CBI) tournaments in 2016, 2017 and 2018.

In the 2016 CBI, Eastern recorded its first win in a national postseason tournament as a member of Division I with a 79-72 home win over Pepperdine. The Eagles are now 1-8 in postseason national tournaments as a member of NCAA Division I, and 7-13 overall.

#### **More Season Notes**

#### **All-Big Sky Honors**

Eastern Washington University men's basketball player Ethan Price was named the Big Sky Conference Freshman of the Year. Joining Price on the ballot was Linton Acliese III and Steele Venters, who each earned a spot on the second team.

Price is Eastern Washington's seventh BSC Freshman of the Year honoree, and the first since Bogdan Bliznyuk in 2015. Price joins the likes of Marc Axton (2002), Matt Nelson (2004), Rodney Stuckey (2006), Glen Dean (2010) and Venky Jois (2013). Eastern Washington swept the Freshman of the Year awards, as Jaydia Martin brought home the honor on the women's side.

The Bury St. Edmunds, England, native started all 34 games for the Eagles, scoring in double figures 20 times with two double-doubles. Price averaged 9.9 points, 4.9 rebounds and 2.1 assists per game. Price shot 47.6 percent from the field and 40.7 percent from three-point range, draining 33 triples.

Venters earned the first All-Big Sky honor of his career, emerging as one of the conference's sharpest shooters. He ranked in the top-ten all season long in scoring, with an average of 16.7 points per game. The three-point shot was his

specialty, ranking in the top-six nationally in three-point percentage, making 43.4 percent of his shots and averaging 2.6 per game.

Acliese joined the Eagles after transferring in from San Francisco State and had a stellar year. He earned Big Sky Conference player of the week twice, and scored in double figures 27 times, including 12 games with 20 points or more. He scored in double digits in 20 out of the last 22 games, reaching the feat in every Big Sky game except two.

#### **Moves Like Gelo**

Angelo Allegri emerged as a steady threepoint shooter for Eastern Washington. He knocked down an average of 2.3 triples per game to rank seventh in the Big Sky, and had at least one three-pointer in 30 out of 34 games. Additionally, he made at least two in 22 games and three-or-more in 13. Against Multnomah on Dec. 15 and Portland State on March 5, he made a career-best six. Allegri ranked second on the team with 77 triples total, shooting 37.2 percent from behind the arc and averaging 6.1 attempts per game. He averaged 12.1 points per game and scored in double figures 22 times, including a career-best 27 against Portland State, 23 against Multnomah, plus 23 points and 21 points both against Idaho. He finished in a tie for ninth place on Eastern's single-season three-point list.

He emerged as one of the team's toprebounders, too. Against Sacramento State, he earned his first career double-double of 14 points and 14 rebounds, the most boards by an Eagle this season. His second double-double came at Montana with 11 points and 11 rebounds before tallying 14 points and 10 boards at Weber State.



His fourth double-double of the season came against Portland State where he scored 27 points and added 13 rebounds. He led the team in rebounding in 12 games, and just came up short of a double-double against Northern Colorado in the Big Sky tournament. Allegri ranked ninth in the Big Sky with 6.6 per game.

#### Venters is Efficient

One of the sharpest shooters in the Big Sky, Steele Venters led the team and ranked fifth in the conference with 16.7 points per game. Not only does Venters like to shoot, he does it well, knocking down 45.6 percent from the field to rank sixth in the Big Sky. He led the league in three-point percentage as well, knocking down 2.6 per game at a clip of 43.4 percent, a mark that ranked sixth in all of Division I. At the free throw line, he ranked third in the conference with a clip of 84.7 percent, which is the 67th best in the nation.

Venters scored in double figures in 27 out

of 33 games, including 11 games with 20-ormore points. He scored 20-or-more points in six Big Sky games, with a career-high 29 against Southern Utah. Venters made a three-pointer in every game except two, including two or more in 26. He had a career-high six against Southern Utah and followed up with five against Omaha, Colorado, Idaho and Idaho State. Nationally, he ranked 67th in three-pointers per game, 60th in total threes made and 101st with 550 total points. Venters is eighth on Eastern's single-season three-pointer list with 86 and is 14th in total points with 550.

#### You Can Call Him Boogie

Linton Acliese III or "Boogie" took home both of EWU's Big Sky Player of the Week nods in the 2021-22 season. First, on Jan. 4 after two road wins at Portland State and Northern Arizona, and again on Feb. 22 after scoring 38 and 20 points in a pair of games.

Over the two games in January, Acliese shot



## 2021-22 EWU Men's Basketball Team

Front Row (left to right): Casson Rouse, Austin Fadal, Rylan Bergersen, Ellis Magnuson, Mason Landdeck, Isaiah Amato, Tommaso Camponeschi, Angelo Allegri.

Back Row: Casey Jones, Makai Richards, Linton Acliese III, Victor Radocaj, Michael Folarin, Ethan Price, Imhotep George, Steele Venters, Yusef Elkugia.

2015 NCAA TOURNAMENT • 2015 BIG SKY TOURNAMENT CHAMPIONS • 2015 BIG SKY REGULAR SEASON CHAMPS



60.6 percent (20-33) from the field, plus made three three-pointers and made both free throw attempts. He totaled 18 rebounds for an average of nine per game, plus had five total assists and a block while averaging 22.5 points per game. He scored 30 points at Northern Arizona to go with 11 rebounds for his then-fourth double-double of the season.

Against Montana State and Idaho, Acliese averaged 29.0 points and 8.0 rebounds per game over two contests. He shot 63.6 percent from the field (21-33) and was 11-12 (91.7%) from the free throw line, plus made five three-pointers. He also added 1.5 assists and 0.5 blocks per game. His 38-points against Montana State set a new career-high, and were the most points scored by a Big Sky player all season. It ranks tied for 14th all-time in program history, and is the most points scored in a game since Jacob Davison dropped 41 in 2019. In the win, he was 13-19 from the field, 5-10 from three-point range and 7-8 from the free throw line. He also contributed with eight rebounds, a block, and an assist.

Acliese ranked seventh in the Big Sky in points (16.5) per game and sixth in rebounds (7.2) per game. He scored in double figures in 27 out of the 31 games he played in, including 20 out of the last 22, to go with seven double-doubles. He scored 20-or-more points in 12 games, including two with 30, scoring in double figures in every conference contest he played in except

for two. Acliese ranked second in the Big Sky in field goal percentage (193-367, 52.6%) and free throw percentage (82-95, 86.3%), ranking 60th nationally in field goal percentage and 48th in free throw percentage.

#### **Stat Sheet Stuffer**

Rylan Bergersen ranked third on the team and 14th in the Big Sky with 13.2 points per game, but there was more to it. He led the team in assists in 24 games, ranking second in the Big Sky and 87th in the nation with 4.3 per game. He had 147 assists on the year to rank 56th across all of Division I, and had three-or-more assists in every game but three, including at least four in 21. He was second in the conference in assist to turnover ratio with 2.04. His single-game high of nine assists came in an overtime win against Montana State. Bergersen could rebound, too, ranking fourth on the team and 23rd in the Big Sky with 4.8 per game. He pulled down four-ormore rebounds in 24 games. On the defensive side, he was 12th in the conference with 1.1 steals per game, with at least one in every game but 10. Last but not least, he ranked 72nd in the nation with 130 free throws made and was 61st with 174 attempts.

#### 2021-22 Honors

#### **Linton Acliese III**

Second Team All-Big Sky (Awarded March 8 by league coaches)

First Team All-Big Sky (HoopsHD.com)

Big Sky Conference Player of the Week (Jan. 4 by BSC)
Co-Big Sky Conference Player of the Week (Feb. 22
by BSC)

#### **Steele Venters**

**Second Team All-Big Sky** (Awarded March 8 by league coaches)

#### **Ethan Price**

**Big Sky Conference Freshman of the Year** (March 8 by league coaches; same honor by HoopsHD.com)

#### **David Riley**

Finalist for Joe B. Hall Award (one of 15 finalists announced on March 23)

## 2021-22 Big Sky Conference All-Academic Selections:

Imhotep George, Casey Jones, Ellis Magnuson, Ethan Price.

#### 2021-22 NABC Honors Court Selections:

Angelo Allegri, Imhotep George, Ellis Magnuson, Casson Rouse, Steele Venters.

#### 2021-22 BIG SKY STANDINGS

FINAL	Е	Big S	ky	Overall
Team	W	L	Pct.	W L Pct.
Montana State	16	4	.800	27 8 .771
Southern Utah	14	6	.700	23 12 .657
Northern Colorado	13	7	.650	22 16 .579
Weber State	13	7	.650	21 12 .636
Montana	11	9	.550	18 14 .562
Eastern Wash.	11	9	.550	18 16 .529
Portland State	10	10	.500	14 17 .452
Sacramento State	6	14	.300	11 18 .379
Idaho	6	14	.300	9 22 .290
Idaho State	5	15	.250	7 23 .233
Northern Arizona	5	15	.250	9 23 .281

2022 Big Sky Conference Championship Tournament CenturyLink Arena • Boise, Idaho



Wednesday, March 9, 2022 (First Round)

Game 1 – No. 8 Sacramento State 57, No. 9 Idaho 54 Game 2 – No. 7 Portland State 66, No. 10 Idaho State 52

Game 3 – No. 6 Eastern Washington 78, No. 11 Northern Arizona 75

Thursday, March 10, 2022 (Quarterfinals)

Game 4 – No. 1 Montana State 83, No. 8 Sacramento State 61

Game 5 – No. 4 Weber State 68, No. 5 Montana 56 Game 6 – No. 7 Portland State 77, No. 2 Southern Utah 65

Game 7 – No. 3 Northern Colorado 68, No. 6 Eastern Washington 67

Friday, March 11, 2022 (Semifinals)

Game 8 – No. 1 Montana State 69, No. 4 Weber State 66

Game 9 – No. 3 Northern Colorado 86, No. 7 Portland State 79

Saturday, March 12, 2022 (Championship)
Game 10 – No. 1 Montana State 87, No. 3 Northern
Colorado 66

D 30

J 1

J 6

at Portland State\*

Montana\*

at Northern Arizona\*

W, 63-58

W, 78-65

L, 78-90

F 26

М3

M 5



#### FINAL 2021-2022 STATISTICS

18-16 (9-3 Home, 8-11 Away, 1-2 Neutral), 11-9 Big Sky Conference/t-5th (7-3 Home, 4-6 Away)

						TOTA	ı		3-PT	ç					RFR	OUND:	S									
## Player	GP	GS	Min	Ava	FG		∟ Pct				FT	FTA	Pct		Def		Avg	PFF	-0	Α	то	Blk	Stl	Pts	Avg	
2 VENTERS, Steele										.434			.847		102	130	3.9	85		73	60	22	29	550	16.7	
Big Sky						246				.430			.824		59	76	3.8	49		43	32	18	12	329	16.5	
20 ACLIESE III, Linto										.352			.863	66	158	224	7.2			39	45	10	14	511	16.5	
Big Sky						237			76	.382	38	42	.905	41	101	142	7.5			26	25	5	9	325	17.1	
11 BERGERSEN, Ryla	n 34	32	1103	32.4	146	300	.487	26	89	.292	130	174	.747	38	124	162	4.8	98	3	147	72	18	39	448	13.2	
Big Sky	20	20	663	33.2	88	184	.478	18	57	.316	74	101	.733	25	72	97	4.9	62	2	94	43	13	22	268	13.4	
13 ALLEGRI, Angelo	34	34	1108	32.6	149	351	.425	77	207	.372	37	56	.661	46	180	226	6.6	70	0	50	63	6	36	412	12.1	
Big Sky	20	20	657	32.9	95	211	.450	48	126	.381	30	41	.732	23	121	144	7.2	44	0	28	36	3	22	268	13.4	
10 PRICE, Ethan	34	34	947	27.9	118	248	.476	33	81	.407	67	103	.650	44	124	168	4.9	115	4	70	67	24	16	336	9.9	
Big Sky	20	20	554	27.7	70	145	.483	21	44	.477	37	60	.617	14	74	88	4.4	66	1	46	42	11	7	198	9.9	
24 LANDDECK, Mason	1 31	6	418	13.5	37	129	.287	13	67	.194	40	47	.851	5	34	39	1.3	59	1	51	44	0	24	127	4.1	
Big Sky	18		195	10.8	14	55	.255	4	23	.174	13	16	.813	2	17	19	1.1	24	0	21	18	0	8	45	2.5	=
55 MAGNUSON, EIIi	s 34	0	575	16.9	24	60	.400	11	34	.324	13	18	.722	11	37	48	1.4	37	0	84	39	1	14	72	2.1	
Big Sky	20			19.6	18		.439	7		.304			.706	4		28	1.4	29		54	21	1	11	55	2.8	-
31 JONES, Casey	27	0	279	10.3	22	39	.564	4		.364			.654	11		58	2.1	43		4	20	7	9	65	2.4	
Big Sky			192	10.7	18	27		4		.444	9	12	.750	6	31	37	2.1	36		3	14	6	7	49	2.7	-
25 GEORGE, Imhote	•			10.3	14					.188			.647	11		47	2.5			5	14	2	3	45	2.4	
Big Sky	6				1		.143	0	5	.000	5		.833	0	6	6	1.0		0	0	3	0	0	7	1.2	
23 FOLARIN, Michae			43		7		.467	-	-	-	4	11	.364	0	13	13	1.4		0	2	3	0	0	18	2.0	
Big Sky		0			1		1.000	-	-	-	-	-		0	2	2	1.0		0	0	1	0	0	2	1.0	
21 RADOCAJ, Victo			35		5		.556	0	1	.000	3	4	.750	4	7	11	1.6		0	1	2	1	0	13	1.9	
Big Sky	3				1		1.000	-	-	-	-	-	-	1	3	4	1.3		0	0	1	1	0	2	0.7	
15 ELKUGIA, Youse			76		4	14		2			2		1.000	4	12	16	2.0		0	3	5	2	2	12	1.5	
Big Sky	1			10.0	0	1		0		.000	-	-	-	0	2	2	2.0		0	0	1	0	0	0	0.0	
5 ROUSE, Casson	2		20	10.0	1	5	.200	0	1	.000	-	•	-	0	2	2	1.0		0	3	1	0	0	2	1.0	
Big Sky	-		47		-	-	-	-	-	-				-	-	-	4.2		-	-	-	-	-	-	-	
1 FADAL, Austin	3		17		<b>0</b> 0			0	1	.000	-	•	-	<b>0</b> 0	<b>4</b> 3	<b>4</b> 3	1.3		0	<b>3</b>	<b>2</b> 1	<b>0</b> 0	<b>2</b> 1	<b>0</b> 0	0.0	
Big Sky	1	-	9	9.0		4 1995			054	.352	-		.753			1247	3.0 <b>36.7</b>				_ '	93		<b>2611</b>	76.8	
TEAM TOTALS Big Sky	<b>34</b> 20					1160				.377							35.1							1548	77.4	
OPPONENT	34					2071		284					.754			1164		645						2536	74.6	-
Big Sky	20						.441																	1513		
Big Sky	20				320	1130	.441	170	312	.544	201	300	.704	100	301	001	33.1	370	-	243	212	42	113	1313	13.1	
SCORE BY PERIODS	٠.					1st		2nd		ОТ		Tot	al													
Eastern Washington	٠.				1	233	1	1357		21		26	11													
Opponents					1	217	1	1303		16		253	36													
Date Opponent							core	J		ldal							W, 96			M 9		North	nern .	Arizon	ıa^	W, 78-7
N 9 at Nevada						L, 76			20				State*				W, 75			M 10	)	North	nern	Colora	ado^	L, 67-6
N 12 at UC Davis N 15 Walla Walla					١٨	L, 76			22				orado'	*			L, 83			M 17				State		L, 74-8
N 15 Walla Walla N 19 at CSUN%						/, 111 '-64 ((			24 27		daho : Iontai						W, 89 L, 65									ry Tournament Game in
N 20 Texas State	%				v v, O i	L, 74	,		21 29		1011tai 10ntai		olale				L, 59									y fournament Game in nes Played at Reese Cour
N 27 at Washing		tate				W, 76			31		Veber		te*				L, 84									y campus. %Good Sam
D 2 Southern U						L, 76	-89	F	5		outhe						L, 72			Empii Game					, Calif. #	The Basketball Classic
D 4 at Omaha						W, 92			10		oer St		•				W, 75	-67		Janik	UIII	100110	, vall			
D 8 at Colorado						L, 57			12		no Sta						W, 75									
D 11 at North Da D 15 Multnomah	kula					W, 76 W, 95			17		ntana Nabo*		te^			VV, 88	3-86 (0									
D 22 at Texas Te	ch					vv, 95 L, 46			19 24		daho*		olorad	lo*			L, 80 W, 85									
D 20 at Portland		*				L, 40			24	at IV	0111110	111 (	OIOLGO	o* •			VV, 00									

L, 75-81

W, 69-62

W, 83-75

at Sacramento State\*

Northern Arizona\*

Portland State\*

**Head Coach** 

## DAVID RILEY

school history.

Second Season (12th Overall at EWU) Whitworth '11




EWU extended its streak of winning at least one game in the Big Sky Conference Tournament to seven years (not counting 2020, in which the remainder of the tournament was called off before Eastern was able to play). Riley coached Linton Acliese III and Steele Venters to second team All-Big Sky honors, and Ethan Price was named the conference's Freshman of the Year.

Before the 2021-22 season, all signs pointed to David Riley deserving the opportunity to be a NCAA Division I head basketball coach. A veteran of 10 seasons of the Eastern Washington University men's basketball program at the time, Riley was officially introduced as EWU's next head coach on March 25, 2021. He looks to build upon what has been the best stretch of success in EWU's NCAA Division I history.

"I am honored and excited about being named the next head coach of Eastern Washington University," Riley said after the hiring. "The past 10 years at EWU have been an incredible journey and I am grateful to all the current and former players who helped put me in this position."

"I am very pleased that Coach Riley has agreed to lead EWU's men's basketball team to the next level of success," said interim EWU President Dr. David May. "His values of excellence on the court, in the classroom, and in life align wonderfully with the overall mission of EWU, and his long-term commitment to the program and the university are obvious."

"We are very excited to have David Riley taking over the leadership of our men's basketball program," said Eastern Associate Vice President/ Athletic Director Lynn Hickey. "David has been



an integral part of Eagle Basketball for years and so he understands the culture and the potential that this program has. He is a very bright young coach who has a tremendous work ethic and a heart for Eastern Washington University. We have just completed an outstanding season and we are confident that Coach Riley is the leader who can continue that momentum and success with our program."

Riley is a 2011 graduate of Whitworth, and two years later received his master's degree from EWU. His uncle, Mike Riley, has been head football coach at Nebraska (2015-2017), Oregon State (1997-98, 2003-2014), the San Diego Chargers (1999-2001) and the Winnipeg Blue Bombers of the Canadian Football League (1987-1990). Riley's grandfather, Bud Riley, was an assistant football coach at Idaho (1962-65), Oregon State (1965-72) and the head coach of the Winnipeg Blue Bombers (1974-77).

David Riley played at Whitworth for Jim Hayford, then was director of basketball operations at EWU when Hayford took over as Eastern's head coach in the 2011-12 season. He then served three seasons as an assistant for Hayford, and the last four under Shantay Legans, who departed EWU on March 22, 2021, for a position at the University of Portland.

Under Hayford and Legans, Eastern's four 20-victory seasons are among the top five win totals in EWU's now 39-year history in NCAA Division I. The combined 125 wins in six seasons, 102 wins in five, 86 in four, 66 in three and 44 in two are also the most since EWU became a member of NCAA Division I in the 1983-84 season.

"My former coaches and bosses Shantay Legans, Jim Hayford, and Craig Fortier have taught me so much, along with all the other assistants who have helped me throughout my time here," added Riley. "I'm so grateful to Dr. May and Lynn Hickey for giving me this opportunity to build upon the success our program has had.

"My wife (Emily) and I are excited for our next step in representing East-

ern Washington University and showing everyone how much this institution has to offer," he continued. "My biggest mentor and supporter throughout this all has been my dad, and I'm thankful he helped me fall in love with the Northwest as a kid, and I know my mom will be smiling down and proud of what we are building here. Go Eags."

In Big Sky Conference games from 2016-17 through 2020-21, Eastern's 53 victories is the best all-time mark at EWU in 34 seasons in the league. Eastern has won at least 10 league games in nine-straight seasons (through 2021-22), and that only happened six times before in EWU's first 26 seasons as a member of the league.

Eastern closed the 2020-21 season 12-3 in the league and 16-8 overall after falling to third-seeded and 12th-ranked Kansas at the NCAA Tournament in Indianapolis, Ind. The Eagles led for 20:47 compared to 18:07 for the Jayhawks, who led the final 8:46.

Winners of 12 of their last 14 games, Eastern had won nine-straight games before falling to Idaho State 68-63 on March 3. But the Eagles rolled through the Big Sky Conference Tournament with a trio of victories, leading for a total of 108:19 out of 120 minutes (trailed for 8:25 and tied for 3:16). EWU





led by as many as 12, 38 and 20 in the three wins, respectively.

The 2020-21 school year was David Riley's seventh season on the coaching staff after being elevated to an assistant men's coaching position at EWU in May of 2014. He was previously Eastern's director of basketball operations, and '20-21 was his 10th overall at Eastern.

He was elevated to the title of associate head coach in summer of 2020. Riley's main responsibilities in 2020-21 were for player development with emphasis on wing players, and on-court coaching with offensive emphasis. He also helps with academic monitoring, recruiting, practice planning, inseason scouting of opponents and summer camps.

In April of 2017, Riley was selected by the National Association of Basket-ball Coaches (NABC) on its 2016-17 Under Armour 30-under-30 squad. The honor recognized Riley among a group of up and coming young coaches in men's college basketball. Fellow Eagle assistant Bobby Suarez was honored on the same 30-Under-30 squad in the 2019-20 school year.

"What a great honor for coach Riley to be recognized as one of the best young coaches in Division I men's college basketball," said Shantay Legans,

who was Eastern's head coach at the time. "There is no doubt in my mind that David will continue to climb the ladder in the basketball coaching ranks."

"David is a very intelligent, hardworking individual who comes from a family of great coaches," Legans added. "Being a coach is in his genes, and he has taken the next step to assume more responsibility with recruiting. He is proving he can identify the right talent and create relationships with potential players and their families."

In four seasons under Legans at Eastern, Riley helped Eastern win 75 games overall, 53 in Big Sky Conference play, the outright league championship in 2019-20 and the Big Sky Conference Tournament championship in 2020-21 to advance EWU to its third NCAA Tournament in school history.

The Eagles finished 12-3 in the league (tie for second) and 16-8 overall in the 2020-21 season, which was shortened because of the Covid-19 pandemic. At the NCAA Tournament, Eastern led more than it trailed before the 14th-seeded Eagles ended its season with a 93-84 loss to Kansas, a No. 3 seed and ranked 12th nationally entering the tourney. The Eagles led for 20:47 compared to 18:07 for the Jayhawks, who led the final 8:46.

The school's 53 league victories is the best four-year stretch in 34 seasons as a member of the Big Sky Conference. Post player Tanner Groves was the league MVP, and he and Kim Aiken Jr. earned first team All-Big Sky honors. Aiken was also the Big Sky's Defensive Player of the Year and Tyler Robertson was named the Top Reserve.

Groves was the MVP of the Big Sky Conference Tournament and joined his younger brother, Jacob Groves, as an All-Tournament selection. The "Groves Bros" combined for 58 points versus Kansas, with Tanner finishing with a career-high 35 and Jacob having career highs in both points (23) and rebounds (9).

Eastern had won nine-straight games before falling to Idaho State 68-63 on March 3. But the Eagles rolled through the Big Sky Conference Tournament with a trio of victories, leading for a total of 108:19 out of 120 minutes (trailed for 8:25 and tied for 3:16). EWU led by as many as 12, 38 and 20 in the three wins, respectively.

Of the 14 players Eastern took to Indianapolis, Ind., for the NCAA Tournament, all were underclassmen except for two seniors. Of the seven players who played at least 16 minutes, there were three sophomores, two juniors and two seniors who could theoretically return based on the NCAA decision that the pandemic year does not count against a student-athlete's eligibility.

One season earlier, one of the best seasons in school history came to a screeching halt on March 12, 2020, when cancellations of both the Big Sky Conference and NCAA Division I tournaments dashed EWU's promising postseason hopes in the 2019-20 campaign. The Eagles finished 23-8 overall and 16-4 in the Big Sky.

In 2019-20, Mason Peatling was the Big Sky's MVP and a first team All-Big Sky selection, Jacob Davison earned a spot on the second team and sophomore Kim Aiken Jr. was on the third team. Peatling and Davison both

earned NABC All-District 6 accolades, and Peatling was a first team Academic All-American as well.

Prior to the shortened 2019-20 season, EWU had appearances the previous two seasons in the Big Sky Tournament championship game. In 2018-19, Eastern defeated all 10 Big Sky Conference foes en route to finishing 12-8 in league play and going 16-18 overall. Decimated by injuries, Eastern was 1-9 at one point in the 2018-19 season before winning 13 of its last 19.

Forward Jesse Hunt earned first team All-Big Sky honors for the Eagles, Peatling was on the second team and Davison earned third team honors. Aiken earned All-Big Sky Tournament honors along with Peatling.

In 2017-18, Eastern featured Big Sky MVP Bogdan Bliznyuk and the Eagles

finished 20-15 overall and 13-5 in the Big Sky. Among the victories was a 67-61 triumph at Stanford to break EWU's 21-game losing streak versus Pacific-12 Conference foes.

Riley played a key role as part of Eastern teams from the Eastern teams from the 2014-15 through 2019-20 seasons which have win totals of 26, 18, 22, 20, 16 and 23 games. The four 20-victory seasons are among the top five win totals in EWU's now 38-year history in NCAA Division I. The combined 125 wins in six seasons, 102 wins in five, 86 in four, 66 in three and 44 in two are also the most since EWU became a member of NCAA Division I in the 1983-84 season. The same can be said of EWU's stretch of league victories -- 14, 10, 13, 13, 12, 16 -- in that six-year span.

Riley played for former EWU head coach Jim Hayford at Whitworth University in Spokane, Wash., from the 2007-08 season through 2010-11, earning All-Northwest Conference accolades all four years. Whitworth teams were a collective 98-18 while Riley was there, with three NWC titles (55-9 in league play) and four appearances in the NCAA Division III Tournament.







In November of 2020, Riley was one of 10 players honored on Whitworth's All-Decade team from 2010-20, earning honorable mention. He also earned honorable mention as one of the top 30 Whitworth athletes in the decade as selected by the Spokane Spokesman-Review. Riley was inducted into the Whitworth Hall of Fame on October 8, 2022.

He graduated in 2011 from Whitworth, then joined Hayford at EWU the following season. Riley helped as a manager and team operations assistant three seasons, including the first two as a graduate assistant. He received his master of science degree in physical education (sport administration) from EWU in 2013.

In his first three seasons in the program, Riley was the team's video and analytics coordinator, managed the team's recruiting database and handled facility scheduling. He also assisted with player academics and summer camps.

Riley earned first team All-NWC honors his final three seasons as a Pirate after starting 112 of 114 games in his career. He finished with 1,664 points (14.6 per game) to rank fourth in Whitworth history and made 43.1 percent of his three-point attempts (300-of-696).

He averaged 16.5 points and 3.8 rebounds per game as a senior when he earned third team All-Region (D3hoops.com) honors. He made 45.6 percent of his shots from the field and 41.6 percent from three-point range (82-of-197). Riley drained a school-record 10 three-pointers and finished with 33 points in a 115-69 triumph over Willamette on Feb. 11, 2011. The Pirates finished 28-2 and advanced to the Elite Eight of the D-III Tournament for the first time in school history.

In his junior season, he averaged 13.4 points and 3.8 rebounds per game and made 40.9 percent of his 3-point shots (65-of-159). Riley scored 34 points in a win over Whitman on January 19, 2010. He helped Whitworth to a 26-3 record that included a perfect 16-0 mark in the NWC and a trip to the Sweet 16 of the D-III Tournament.

He averaged 16.4 points and 4.1 rebounds as a sophomore while making 84-of-180 3-pointers (46.7 percent). He scored a career-high 37 points in a win over PLU on Jan. 17, 2009. Whitworth finished second in the NWC during the regular season, but upset Puget Sound in the conference tournament and advanced to the D-III second round. The Pirates finished 23-6.

He averaged 11.9 points and 69-of-160 3-pointers (43.1 percent) in his freshman campaign. He scored 29 points in a win over Caltech on Nov. 24, 2007, in just the second game of his Pirate career. He helped the Pirates

finish 21-7, win the NWC regular season championship and advance to the D-III Sweet 16 for the first time in school history.

Riley is formerly from Palo Alto, Calif., and graduated from Gunn High School in 2007. He earned All-Central Coast Section honors as a senior at Gunn

He was born Nov. 28, 1988, in Seattle Washington. He and his wife, Emily, were married on May 19, 2018.

His father, Edward Riley, is a Whitworth graduate and a physician and professor at the Stanford University School of Medicine. Edward's brother, Mike Riley, grew up in Wallace, Idaho, and began his coaching career in 1976 at Whitworth. He received his master's degree in 1977 and has since gone on to head coaching positions at Nebraska (2015-2017), Oregon State (1997-98, 2003-2014), the San Diego Chargers (1999-2001) and the Winnipeg Blue Bombers of the Canadian Football League (1987-1990). Mike and Edward's father, Bud Riley, was an assistant football coach at Idaho (1962-65), Oregon State (1965-72) and the head coach of the Winnipeg Blue Bombers (1974-77).

David Riley's mother, Rev. Renee Riley, also graduated from Whitworth and was ordained in 1986. She was the Moderator of the Presbytery of San Jose in 1998. She passed away on April 6, 2005, at the age of 45 from a brain tumor.

#### David Riley EWU Coaching Career

Year	Head Coach	Overa	ıll Pct.	Conference	ļ
2021-22	David Riley	18-16	.529	11-9/t-5th	
@2020-21~~~	Shantay Legans	16-8	.667	12-3/t-2nd	
2019-2020***	Shantay Legans	23-8	.742	16-4/1st	
2018-2019%%%	Shantay Legans	16-18	.471	12-8/3rd	
2017-2018===	Shantay Legans	20-15	.571	13-5/t-3rd	
2016-17+++	Jim Hayford	22-12	.647	13-5/2nd	
2015-16!!!	Jim Hayford	18-16	.529	10-8/t-5th	
2014-15###	Jim Hayford	26-9	.743	14-4/t-1st	
&2013-14	Jim Hayford	15-16	.484	10-10/t-6th	
&2012-13	Jim Hayford	10-21	.323	7-13/8th	
&2011-2012^^^	Jim Hayford	15-17	.469	8-8/4th	
Totals as head co	oach (1 season)	18-16	.529	11-9 .550	
Totals as assista	int (7 seasons)	141-8	6 .621	90-37 .709	
Totals at Eastern	(11 seasons)	199-1	56 .561	126-77 .621	1



@Elevated to Associate Head Coach.

&Served as Director of Basketball Operations.

---Most Big Sky victories (53) in a four-year stretch in 34 seasons as a member of the Big Sky Conference. Advanced to NCAA Tournament after winning Big Sky Conference Tournament title.

\*\*\*Big Sky Conference Regular Season Champions (outright) & school record for victories in Big Sky (16). Season was canceled during league tournament because of Covid-19 virus). Best six-year (125 wins) in EWU's 37 seasons as a member of NCAA Division I.

%%%Participant in Big Sky Tournament championship game; Best five-year (102) stretch as a member of NCAA Division I.

=== CBI Tournament participant; Big Sky Tournament runner-up; best four-year (86) stretch as a member of NCAA Division I.

+++CBI Tournament participant & Big Sky Tournament quarterfinalist; Most back-to-back-to-back wins (66) as a member of NCAA Division I.

!!!CBI Tournament participant & Big Sky Tournament quarterfinalist; Most back-to-back wins (44) as a member of NCAA Division I, including first post-season victory as a member of DI.

###NCAA Tournament participant, Big Sky Conference Tournament Champions & regular season co-Champions: School record for victories in NCAA Division I (26).

^^Season concluded with Big Sky Conference Tournament berth

Associate Head Coach

#### ARTURO ORMOND

Second Season • Texas Pan-American '91

Arturo Ormond is in his second season as an associate head coach at EWU after spending two seasons at the University of Texas-El Paso. In the 2021-22 campaign, he helped guide the Eagles to a record of 18-16 (11-9 in Big Sky Conference play). Ormond has extensive coaching experience



at all levels of basketball, including coaching stints at five NCAA Division I universities.

"I'm excited for Arturo to join our family here at EWU," said Eastern head coach David Riley prior to the 2021-22 season. "Arturo's coaching experience at multiple Division I schools, along with his player development track record, will be a huge asset to the program."

He became an assistant for Rodney Terry at UTEP on May 10, 2019. The Miners won 17 games during the 2019-20 campaign, nine more than the previous season, while more than doubling its Conference USA wins. The Miners posted their first winning season in four years, and made a return to the C-USA Tournament during the 2019-20 season. UTEP finished with a 13-4 record in the Haskins Center, the most home wins in four years.

In 2020-21, UTEP finished 12-12 overall and 8-8 in Conference USA. Among the players he coached was Bryson Williams, who was named to the 2020 All-C-USA first team and 2020 District 11 NABC first team. Souley Boum earned all-conference honors in 2021.

Ormond served as an assistant coach at Fresno State (2002-2005), Centenary College (1999-2002), University of Maryland Eastern Shore (1997-1999), University of Texas-Pan American (1995-1997) and Tuskegee University (1994-1995).

During Ormond's three seasons at Fresno State, the Bulldogs won 50 games overall and 32 league games. Fresno State went 20-8 overall and 13-5 in the Western Athletic Conference during the 2002-03 campaign.

He also served as varsity boys basketball head coach at Edison High School in Fresno, Calif., for five years (2006-2010). He compiled a 119-34 record, while winning three Valley Championships (2007, 2008, 2009). Ormond was named the 2009 Fresno Bee Coach of the Year for Boys Basketball.

Ormond began his coaching career as an assistant boys' basketball coach at Farragut High School (1993-1994) in Chicago, Ill.

Besides coaching at the collegiate and high school levels, Ormond has substantial experience in the Grassroots AAU Basketball world. Ormond has served as a coach and player development coordinator for Team Superstar in California.

Ormond was a two-year letterwinner at Texas-Pan American (now UTRGV) during the 1989-90, 1991-91 seasons. He graduated from Texas-Pan American with a bachelor's degree in kinesiology in 1991 and a master's degree in education in 1993.

**Assistant Coach** 

#### MARK DARNALL

Second Season • Illinois State '11

Mark Darnall is in his second season at Eastern after spending four seasons as part of the Chico State men's basketball coaching staff. In the 2021-22 season, Darnall assisted new head coach David Riley's Eagles to an 18-16 record, including a record of 11-9 in conference play.

"We are excited for Mark to join the Eagles," said
Eastern head coach David Riley prior to the 2021-22
season. "Mark worked his way from the ground up in the coaching business and he will bring great passion and energy to our program."

Although the 2020-21 season in California Collegiate Athletic Association (CCAA) was wiped out because of the Covid-19 pandemic, he was head coach Greg Clink's top assistant. The Wildcats were 52-29 and had two postseason appearances in his first three years in the program. In July, 2020, Darnall was selected as one of the 50 most impactful Division II assistant coaches in the country by Silver Waves Media.

In 2019-20, Chico State went 23-7 and garnered a No. 4 seed in the NCAA Division II Tournament before being shut down due to Covid-19. Among the players he coached during his time at Chico State were first team All-CCAA Players Justin Briggs, Malik Duffy, Isaiah Ellis and Jalen McFerren. Justin Briggs was also Defensive Player of the Year and NCAA Division II All-West District second team as selected by the National Association of Basketball Coaches.

Darnall brought nearly a decade of coaching experience to Chico when he joined the coaching staff in 2017–18. The Lake Mills, Wisc., native spent the 2016-17 campaign as an assistant at the University of Wisconsin-Platteville, and from 2011-16 served as assistant coach and director of basketball operations at UC Davis.

At UW-Platteville, he was the head assistant under Jeff Gard where they coached two future MVPs of the Wisconsin Intercollegiate Athletic Conference, Robert Duax and Carter Voelker. Darnall also helped recruit All-WIAC players Justin Stovall and Quentin Shields, who led the Pioneers to consistent top 25 rankings in NCAA Division III and three NCAA Tournament appearances.

In addition to his coaching duties at UC Davis, Darnall handled all of the Aggies' administrative responsibilities, including video and practice coordination, team travel, scouting, budgeting, schedule coordination, marketing, academic monitoring, community outreach, student-athlete development, and supervision of the program's team managers and interns.

During Darnall's tenure, UC Davis captured its inaugural Big West championship in 2015, and earned the program's first Division I postseason appearance when the Aggies appeared in the National Invitation Tournament. UC Davis ended the season as national three-point champions, shooting a blistering .447 clip from behind the arc—the highest single-season three-point percentage since the three-point line was moved back in 2009.

Darnall came to UC Davis after assisting Aggie head coach Jim Les as a video coordinator at Bradley University in 2010-11. In that role he oversaw all aspects of the team's film and video needs, including preparation of opponent scouting, managing the video room and supplying the coaching staff with practice and game film. He coordinated film exchange with opponents, used the XOS Digital video software program and assisted in other administrative duties.

Prior to that, Darnall was an assistant coach at Peoria Christian High School for the 2009-10 season, helping with both on- and off-court duties. Peoria Christian finished 16-13 while capturing the conference title with an 8-1 record.

Darnall played college basketball at Eureka College in Illinois where he led the Red Devils in scoring and shot 41.4 percent from the 3-point line in 2007-08. He was named to the National Association of Basketball Coaches (NABC) Honors Court for his achievements on the court and in the classroom.

Darnall has coached at several camps and is co-author of several articles for Athletes in Action. He is the nephew of NAIA and Illinois Basketball Hall of Fame coach Dave Darnall.

He earned his undergraduate degree in sports management in 2009 and his master's degree, in the same major, from Illinois State in 2011.





**Assistant Coach** 

#### Pedro Garcia Rosado

Second Season • San Jose College in Malaga, Spain '11

Pedro Garcia Rosado joined the EWU men's basketball staff as the director of operations prior to the 2021-22 season. He was named assistant coach prior to the 2022-23 season. Rosado brings a wealth of international basketball coaching and playing experience to Cheney.



Rosado began coaching in August of 2006 where he was the head boys and girl's basketball coach for the Unicaja Basketball Academy for four years. He then moved to England, where he held assistant and head coaching roles for the Leeds Carnegie Basketball University.

From August 2011 to June 2012, he was the U-18 assistant coach for the Club Baloncesto Unicaja in Spain before becoming the head coach for the Huddersfield heat in England.

Rosado has also had stints as the assistant and head coach for the Canarias Basketball Academy, the Reading Rockets, John Madejski Academy and the England National team.

Most recently, he worked in Valencia, Spain from August 2017 to January 2019 where he was the head coach for the CB Claret while also serving as the assistant coach for the U-18 Al-Qazeres team. Prior to coming to Cheney, he made one last stop in Hofn, Iceland where he was the head coach for UMF Sindri.

Rosado graduated from San Jose College in Malaga, Spain with a business administration and management degree in 2011. He received his MBA in Sport Management from IESPORT online, and another Bachelor's degree in business management in sport from Open University in June of 2020.

**Director of Basketball Operations** 

#### **Blake Fernandez**

First Season



**Director of Player Development / Recruiting Coordinator** 

## Ben Beauchamp

First Season



Assistant Athletic Director of Athletic Performance

## T.J. Conley

Fourth Season • Idaho '08

The 2022-23 school year will be T.J. Conley's second year as assistant athletic director for athletic performance for the Eastern athletic department. Overall, this will be the fourth full season at EWU for the former University of Idaho and NFL punter.



He will work primarily with the men's and women's

basketball programs and oversee a staff of six assistants, which include a trio of graduate assistants. Conley has been at Eastern since April of 2019 as an assistant athletic performance coach while working with men's and women's basketball and assisting with football. While at EWU, he completed his master's degree in physical education in 2020.

Conley is a 2004 graduate of DeSales High School in Walla Walla, Wash., where he was a three-sport All-State athlete (football, basketball, & baseball), and then played football at Idaho as a punter. He graduated in 2008 with a bachelor's degree in civil engineering.

He spent six seasons with three National Football League teams from 2009-14, including his first four years with the New York Jets where he broke a franchise record for net punting and led the NFL in fair catches in 2011. While he was with the Jets, he did an internship with the team's strength and conditioning department.

Conley also spent 2 1/2 years working part-time at U-District Physical Therapy in Spokane, while coaching kickers, punters and long snappers at Whitworth from May of 2016 to August of 2018. He also was a strength and conditioning coach at Gonzaga from August 2017 to June 2018 before joining EWU in August of 2018 as a graduate assistant working with the football team. He took over a full-time position in April of 2019.

He and his wife, Tassie, have two children -- Brayden (10) and McKenzie (8).

Assistant Athletic Director for Athletic Training Services (MBB/Golf)

## Hailey Haukeli, LAT, ATC

Fifth Season (Seventh at EWU) • Presentation College in South Dakota '17

Haukeli is in her fifth year at Eastern in 2022-23, and fourth in a full-time capacity. She worked with women's volleyball and cheer for two years, and is now in her second year with men's basketball and golf. In spring of 2021 she was promoted to a position as associate athletic



trainer, and is taking over coordination of student-athlete health insurance for the athletic department.

She originally came to Eastern in fall of 2017 as a graduate assistant working with volleyball and women's tennis. She received her master's degree in June 2019 with a master's degree in health and recreation administration.

Haukeli received her bachelor's degree in athletic training and exercise science, with a minor in sports psychology, from Presentation College in Aberdeen, S.D., in 2017. She was vice-president of the school's athletic training club, was on the Dean's list from 2013 to 2016, was a two-year starter on the softball team from 2013 to 2015 and helped coach softball from 2015-2017.

Previously, Haukeli attended Pierce College and South Puget Sound Community College in the Seattle area.





















#### SEASON OUTLOOK: Eagles, Coach Riley Look to Sustain Momentum

## Eastern Ready to Challenge for Big Sky Title

The Eagles are led by second-year head coach, **David Riley**. The 11-year veteran of the program has previously served as the director of operations, assistant coach, and associate

head coach since the 2011-12 season. He was officially introduced as head coach on March 25, 2021.

Riley and his staff hit the recruiting trail hard in the 2022 offseason, bringing in nine newcomers with a plethora of different basketball experience.

Six returners are back from last season, where the Eagles finished 18-16 overall and tied for fifth in the Big Sky Conference with a mark of 11-9. The Eagles won their first round matchup against Northern Arizona (78-75) in the Big Sky Tournament before narrowly falling to Northern Colorado in the quarterfinals by a score of 67-68. Eastern then accepted an invite to The Basketball Classic, marking the eighth national postseason tournament appearance in school history (at the Division I level). They fell to the hosting Fresno State Bulldogs in the first round by a score of 74-83.

#### WHAT'S BACK . . .

Senior Angelo Allegri, juniors Ellis Magnuson and Imhotep George, redshirt sophomore Steele Venters and sophomores Casey Jones and Ethan Price are all back for another year with the Eagles.

Venters played in and started 33 games for the Eagles in 2021-22, averaging 16.7 points per game to lead the team. He was named second team All-Big Sky. Price was honored as the conference's Freshman of the Year after starting in all 34 games and holding averages of 9.9 points and 4.9 rebounds per game. Allegri made an immediate impact in his first season at EWU after transferring from UNC Greensboro, averaging 12.1 points per game and leading the team in total rebounds (226, 6.6 average).

George (2.4 rpg, 2.5 rpg), Jones (2.4 ppg, 2.1 rpg) and Magnuson (2.1 ppg, 2.5 apg) were key contributors off the

bench, combining for over 1,000 minutes of play in the 2021-22 season.

#### **NEW EAGS ON THE BLOCK...**

Of the nine newcomers, three are true freshmen. The Eagles welcome **Sebastian Andersson** (Stockholm, Sweden / Korrespondensgymnasiet), **Amarion Savage** (Aurora, III. / East Aurora HS / TLAP Sports Academy) and **LeJuan Watts** (Fresno, Calif. / Bullard HS).

Six transfers with plenty of collegiate experience also join the Eagles and look to make an immediate impact. **Deon Stroud** hails from Fresno, Calif., where he graduated from San Joaquin Memorial High School in 2019. He previously played at both Fresno State and UTEP. In his two seasons with Fresno State, he averaged 8.4 points per game with 139 rebounds, 40 assists and 38 steals. Stroud made 17 starts and played in 51 games for the Bulldogs. At UTEP, he averaged 4.3 points per game in 24 appearances as a freshman.

Tyreese Davis, a native of Kansas City, Mo. and 2018 graduate of Grandview High School, joins the Eagles after three seasons at Jacksonville University, There, he played in 82 games and made 80 starts, racking up 802 career points in the process. As a redshirt-sophomore in 2021-22, Davis led the Dolphins to a 21-10 overall record and an 11-5 mark in ASUN play. He averaged 8.0 points and 4.6 rebounds per game. In 2020-21, he started all 24 games and averaged 11.5 points and 4.3 rebounds per game. A knee injury forced him to sit out the entire 2019-20 season. As a freshman in 2018-19, Davis was named to the ASUN All-Freshman team after averaging 10.1 points, 4.2 rebounds and 2.7 assists per game.

**Ty Harper** comes from Norcross Ga. He graduated from Santa Clarita Christian High School (Calif.) in 2020 and played at Louisiana

Lafayette, where he averaged 5.6 points, 1.7 rebounds and 1.2 assists per game in his first season of college basketball. In 2021-22, he averaged 2.0 points across 16 games.

Big Sky Conference Preseason Rankings

#### **Coaches Poll**

Rank – Team – Points

1. Montana State – 80 (8)
2. Northern Colorado – 69 (1)
3. Montana – 64 (1)
4. Weber State – 55
5. Eastern Washington – 53
6. Sacramento State – 42
T-7. Portland State – 27
T-7. Northern Arizona – 27

#### Media Poll

9. Idaho - 17

10. Idaho State - 16

Rank – Team – Points

1. Montana State - 258 (19)

Northern Colorado – 231 (6)
 Montana – 204 (1)
 Weber State – 189 (1)
 Eastern Washington – 173
 Sacramento State – 129
 Portland State – 118
 Northern Arizona – 78
 Idaho – 64
 Idaho State – 41

First place votes in parenthesis

#### Preseason All-Conference Team

Jubrile Belo, Montana State (MVP)\*
Daylen Kountz, Northern Colo. Dillon Jones, Weber State Steele Venters, Eastern Wash. Josh Bannan, Montana Jalen Cone, Northern Arizona \* - Unanimous Selection

Other Eagle transfers include **Cedric Coward** (Fresno, Calif. / Willamette University), **Dane Erikstrup** (Chandler, Ariz. / Cal Poly Pomona), and **Jordan Veening** (Sumas, Wash. / Western Colorado). Veening returns to Eastern Washington after transferring to Western Colorado for one season. He previously played in eight games for the Eagles in 2019-20 and 2020-21.

#### WHO'S IN CHARGE . . .

David Riley played at Whitworth in Spokane, Wash., for Jim Hayford, then was director of basketball operations at EWU when Hayford took over as Eastern's head coach in the 2011-12 season. Riley was inducted into the Whitworth Hall of Fame on October 8, 2022. He then served

three seasons as an assistant for Hayford, and four under Shantay Legans, who departed EWU on March 22, 2021, for a position at the University of Portland.

Under Hayford and Legans, Eastern's four 20-victory seasons are among the top five win totals in EWU's now 38-year history in NCAA Division I. The combined 125 wins in six seasons, 102 wins in five, 86 in four, 66 in three and 44 in two are also the most since EWU became a member of NCAA Division I in the 1983-84 season.

The Eagles are also led by associate head coach **Arturo Ormond**, assistant coaches **Mark Darnall** and **Pedro Garcia Rosado** (previously director of operations), new director of operations **Blake Fernandez**, and director of player development / recruiting coordinator **Ben Beauchamp**.

#### THE 2022-23 CAMPAIGN . . .

With trips to Hawai'i, Florida, and a game at the Spokane Arena, the 2022-23 season is already set up to be one to remember for Eastern Washington University head men's basketball coach David Riley and his squad.

The schedule is highlighted by an early season trip to Honolulu for the Rainbow Classic where the Eagles will play in three games. In between that tournament, and one at Florida International over Thanksgiving, is a game against Washington State at the Spokane Arena.



Redshirt Sophomore G/F STEELE VENTERS

In all, the Eagles play in four non-conference games in the friendly confines of Reese Court, plus nine Big Sky Conference games. Eastern plays each Big Sky school twice, once at home and once on the road.

The Eagles were tabbed to finish fifth in the conference in both the coaches and media polls released on October 26, 2022. The defending Big Sky champion, Montana State, was picked first in both. EWU guard/forward Steele Venters was selected to the preseason all-conference team.

The 2022-23 Big Sky Championships are held in Boise, Idaho, from March 4-8.

#### LAST SEASON . . .

The Eastern Washington University men's basketball team closed the 2021-22 season with an 18-16 record and a trip to a national postseason tournament for the eighth time in the school's Division I history.

Eastern finished the Big Sky Conference season 11-9 (tied for fifth), and the Eagles closed the regular season winning six of their last eight games. The Eagles won their first matchup in the Big Sky Conference Tournament against Northern Arizona before falling to Northern Colorado in the quarterfinals. In The Basketball Classic, they fell to Fresno State in the first round.

Ethan Price was named the Big Sky Conference Freshman of the Year, the seventh honoree in Eastern Washington's history. Redshirt senior Linton Acliese III and redshirt freshman Steele Venters were named to the All-Big Sky second team.

"The first thing that comes to mind is fun," said David Riley when asked about his first season as head coach. "I had fun with this group every single day. I think that was something I made a priority. It was fun, and a whirlwind. I knew it was going to be crazy and be hectic, especially when we lost all of our players and had to hire a new staff. There was so much going on every day, but I just made sure that we're playing a game and these are college kids – if they're having fun and enjoying it, they're going to work that much harder and I'm going to work harder. We made a really big effort to enjoy the moment and enjoy every day. Take the losses, take the tough days, and just build on them and have fun doing it. We had a great group of guys."



#### #2 - Steele Venters - G/F - 6-7 - 175 - So. - 2L\* - Ellensburg, Wash. / Ellensburg HS '19

**Career:** Steele Venters has 50 games of experience at Eastern Washington, including 33 as a starter. The 2020-21 season saw him average 3.6 points and 9.6 minutes per game in 17 games off of the bench. In 2021-22, Venters scored 550 points and led the team with an average of 16.7 per game. He made 86 three-pointers, and finished the

season ranked sixth nationally with a three-point percentage of 43.2%.



2021-22: Second Team All-Big Sky... Played in and started 33 games for the Eagles. Averaged 16.7 points per game to lead the team. Shot 43.7 percent from three-point range which ranked sixth nationally at the end of the season. He made 86 of his 198 attempts, which ranks eighth all-time in single-season history at EWU, and the 198 attempts is

10th. Made at least two triples in 26 games including six against Southern Utah on Dec. 2 and five on five other occasions. Scored 550 total points, scoring in double figures 26 times. Scored over 20 points in 11 games including a career-high 29 against Southern Utah (Dec. 2) and 27 against Walla Walla. Scored over 20 points in three-straight games from Dec. 2 to Dec. 8. He finished the season ranked 67th nationally in free throw percentage (84.7%), making 94 of his 111 attempts. From the field, he shot 45.6 percent (185-406). He also averaged 3.9 rebounds per game with 130 total, and added 73 assists for an average of 2.2 per game.

**2020-21:** Selected to the Winter Big Sky Conference All-Academic Team. He played in 17 games off the bench in his debut season as an Eagle, averaging 9.6 minutes, 3.6 points, 1.4 rebounds and 0.7 assists. He had season highs of 10 points and eight rebounds at Idaho (2/4/21), making 4-of-7 shots from the floor. He also had three assists against Southern Utah (1/14/21) and a pair of blocked shots against Montana (2/18/21). He scored six points in his Eagle debut versus Oregon (12/7/20).

2019-20: Redshirted.

**HS:** Graduated from Ellensburg HS in 2019. Venters averaged 23 points, eight rebounds and five assists per game as a senior, including a career-high of 37 points and four other games with at least 30 points. He was first team Associated Press 2A All-State selection as a junior when he averaged 26 points per game, and averaged 13 as a sophomore. Steele scored over 1,200 points in his career. He helped Ellensburg to a 16-6 record in his senior season and the school's first Central Washington Athletic Conference title in more than 15 years. The Bulldogs beat Selah 79-78 to end the regular season and clinch the title with a 16-2 record, with Steele scoring 32 points in that game. It ended Selah's streak of three-straight titles as Steele earned first team All-CWAC honors for the second-straight season. Off the court, he accumulated a 3.26 grade point average in high school and was a member of the National Honor Society.

**Personal:** Interested in majoring in business and interdisciplinary studies at EWU. Has a 3.51 grade point average through winter quarter 2021. Born 5/16/01. Steele's community service endeavors have included coaching a sixth grade AAU team in Ellensburg, volunteering for the Ellensburg Rodeo garbage pick-up and supporting a cancer awareness fundraising drive. His parents are Erin and Wade Steele, and he has a sister, Haley.

Season	GP GS Min	Avg	FG	FGA	Pct	3FG 3FGA Pct	FT	FTA Pct	Off	Def	Tot	Avg	PF	FO	Ast	TO	Blk	Stl	Pts	Avg
2020-21	17 0 163	9.6	22	52	.423	12 29 .414	5	6 .833	4	19	23	1.4	22	0	12	7	5	5	61	3.6
2021-22	33 33 1114	33.7	185	406	.456	86 198 .434	94	111 .847	28	102	130	3.9	85	2	73	60	22	29	550	16.7
TOTAL	50 33 1277	25.5	207	458	.452	98 227 .432	99	117 .846	32	121	153	3.1	107	2	85	67	27	34	611	12.2


CAREER HIGHS – Points: 29, Southern Utah - 12/2/21; Rebounds: 9, Idaho State - 1/24/22; Assists: 6, Walla Walla - 11/15/21; Steals: 3, UC Davis - 11/12/21 & Walla Walla - 11/15/21; Blocks: 4, Portland State - 12/30/21; FG Made: 9, 4 times; FG Attempts: 18, Northern Colorado - 3/10/22; 3FG Made: 6, Southern Utah - 12/2/21; 3FG Attempts: 11, Southern Utah - 12/2/21 & Colorado - 12/8/21; FT Made: 8, Walla Walla - 11/15/21 & Idaho State - 2/12/22; TT Attempts: 8, Walla Walla - 11/15/21 & Idaho State - 2/12/22.



#13 - Angelo Allegri - F - 6-7 - 215 - Sr. - 1L - Kansas City, Mo. / St. Thomas Aquinas HS '17 / UNC Greensboro

2021-22: Played in and started all 34 games during his first season at Eastern Washington, averaging 32.6 minutes per game. He averaged 12.1 points per contest, and shot 42.5 percent (149-351) from the field, 37.2 percent (77-207) from three-point range, and 66.1 percent (37-56) from the free throw line. Added 6.6 rebounds and 1.5 assists per game. Scored in double figures in 23 games with a career-high 27 in a win over Portland State on March 5 to go with 13 rebounds for a double-double. Had four games with 20-plus points. Was the team leader in rebounding, totaling 226. Turned in four double-doubles on the season with a season-high 14 boards against Sacramento State on Jan. 30. His 77 three-pointers are ninth all-time in a single season in EWU history and his 207 attempts ranks ninth as well. He made at least three three-pointers in 13 games, including six on two separate occasions. Scored 412 total points, and now sits at an even 1,000 in his career.

**UNC Greensboro:** He helped lead UNC Greensboro to the Southern Conference regular season and tournament titles in the 2020-21 season to finish 21-9 overall and 13-5 in league games. Allegri played in 30 games and started 26, helping the Spartans into the NCAA



Tournament where it lost to Florida State 64-54 in the first round. He averaged 7.9 points and 4.1 rebounds, scoring in double figures seven times. He had a career best 19 points in a road win over Wofford on 1/6/21, and was second on the team with 48 3-pointers. He tied his career high with five 3-pointers made against Mercer. He started UNCG's last 24 games and had a high of eight rebounds twice. In his sophomore season, Allegri appeared in all 32 games and started 12 of them. He averaged 7.6 points per game and made 49 three-pointers to rank second on the team. He sank six field goals with four 3-pointers to score a careerhigh 19 points at Wofford on 1/4/21. He finished the year with 10 performances scoring in double figures. The Spartans finished the season 23-9 and 13-5 in league play. Allegri averaged 3.2 points and 1.6 rebounds as a freshman in the 2018-19 season when he had three games scoring in double figures. He made his collegiate debut on 11/6/18, and recorded his first collegiate double-digit scoring output with 12 points, three rebounds and two steals in a win over Greensboro College on 11/27/18. The Spartans finished the season 28-8 and were 15-3 in the Southern Conference. He earned academic honor roll honors there as well.

**HS:** Graduated from St. Thomas Aquinas High School in Overland Park, Kan., in 2017. He spent his senior season at Link Prep in Branson, Mo., where he was coached by Roberto Bergersen. Prior to that he spent two years at St. Thomas Aquinas for coach John Rost. He collected first team All-State and All-Eastern Kansas honors as a junior. He averaged 20 points (with a high of 34) and seven rebounds per game as a junior, and was a Kansas Gatorade Player of the Year nominee. He helped lead St. Thomas Aquinas to a league championship along with a school-record 24-4 record. In AAU basketball, he was a member of KC Run GMC/Team KC, which advanced to the Under Armour Association Finals. Allegri also earned academic honor roll recognition in high school. Coached by Sean Reilly.

**Personal:** Interested in majoring in economics at Eastern. Born 4/28/99 in Kansas City, Mo. Parents are Eric Uzomah and KarenMarie Allegri. Nickname is "Gelo." Last name is pronounced "Uh-leg-ree."

Season	GP GS Min	Avg	FG	FGA	Pct	3FG 3F	GA P	ct F	F	TA Pct	Off	Def	Tot	Avg	PF	FO	Ast	TO	Blk	Stl	Pts	Avg
2021-22	34 34 1110	32.6	149	351	.425	77 2	207 .37	72 37	7	56 .661	46	180	226	6.6	70	0	50	63	6	36	412	12.1
TOTAL	34 34 1110	32.6	149	351	.425	77 2	207 .37	2 37	,	56 .661	46	180	226	6.6	70	0	50	63	6	36	412	12.1

CAREER HIGHS – Points: 27, Portland State - 3/5/22; Rebounds: 14, Sacramento State - 1/20/22; Assists: 4, Tennessee Tech - 11/15/19 & Idaho - 1/8/22; Steals: 4, Weber State - 1/3/22; Blocks: 2, Wofford - 2/19/20; FG Made: 10, Idaho - 2/19/22; FG Attempts: 16, Multnomah - 12/15/21 & Portland State - 3/5/22; 3FG Attempts: 13, Wofford - 1/4/20; FT Made: 6, Portland State - 12/30/21; FT Attempts: 7, Wofford - 1/6/21 & Portland State - 12/30/21.



#10 - Ethan Price - F - 6-10 - 230 - So. - 1L - Bury St. Edmunds, England / Ipswich BB Academy-Copleston HS '21

2021-22: Named Big Sky Conference Freshman of the Year. Selected to the Winter Big Sky Conference All-Academic team. He is Eastern's seventh BSC Freshman of the Year honoree and the first since Bogdan Bliznyuk in 2015. Price joins the likes of Marc Axton (2002), Matt Nelson (2004), Rodney Stuckey (2006), Glen Dean (2010) and Venky Jois (2013). Price started all 34 contests, averaging 27.9 minutes and 9.9 points per game. He scored in double figures 20 times, setting a career-high 19 points against Walla Walla (11/15/21) and scored 18 points at Sacramento State (2/26/22). He earned two double-doubles, coming consecutively at UC Davis (11 pts, 12 rebs) and against Walla Walla (19 pts, 11 rebs). Price averaged 4.9 rebounds (168 total), 2.1 assists, 0.5 steals and 0.7 blocks per game. He had 24 blocks total to lead the team, recording at least two blocks in nine games. He totaled 70 assists, ranking fourth on the team. He had three-or-more assists in 12 games and dished six assists on two different occasions. Price was a sharp shooter, making 118 of his 248 field goal attempts to shoot 47.6 percent from the field. From three-point range, he was 33-for-81 (40.7%) and shot 65

percent (67-103) from the free throw line. He led the team in scoring in two games, rebounds in six, assists in three and blocks in 10. He finished his

freshman season ranked 20th in the conference in rebounds per game, 22nd in assists per game and 10th in blocks per game. He recorded 115 personal fouls which is the second-most in EWU single-season history.



**HS:** Graduated from the Ipswich Basketball Academy based at Copleston High School in 2021. He lists his hometown as Bury St. Edmunds, which in the historic county of Suffolk in England. The website Hoopsfix.com selected him as a two-time Hoopsfix All-Star Classic selection. Price played for the Essex Rebels of the NBL Division I in 2020-21 due to the Covid-19 pandemic, and he averaged 11.8 points and 5.2 rebounds in an average of 24.5 minutes per game. He sank 63 percent of his shots overall and averaged 1.4 3-pointers (25-of-80) per outing in helping Essex go 9-11. In the 2019-20 season playing for the Ipswich Basketball Academy, he averaged 23.5 points, 12.4 rebounds and 2.7 blocked shots per game while earning MVP honors in the Elite Basketball Academy League for the second-straight season. Coached in high school by Nick Drane. Price represented England in the 2019 FIBA U-18 European Championships. He averaged 14.3 minutes, 5.6 points and 4.1 rebounds in seven games while also contributing six steals, five assists and a pair of blocked shots. He was heavily recruited, including by Southern California, Georgia Tech and Florida Gulf Coast.

Personal: Interested in majoring in communication studies or marketing at EWU. Born 10/1/01 in Bury St. Edmunds. Parents are lan and Louise Price, and he has two sisters. He is believed to be the first Eastern men's basketball player from Great Britain, at least the first since EWU went to NCAA Division I in the 1983-84 season. Current women's basketball player Milly Knowles is from Barrow-in-Furness, England (county of Cumbria), and former Eagle Julie Page was from Stockport, England (county of Chesire). Knowles played with Price's sister, Maya Price, a forward at NCAA Division II Eckerd College in Florida. A fellow member of the Ipswich Basketball Academy, Esther Little, is on the Gonzaga women's basketball team. Nickname is "Pricey."

GP GS Min Ava FG FGA Pct 3FG 3FGA Pct FT FTA Pct Off Def Season Tot Ava 2021-22 34 34 949 27.9 9.9 118 248 476 33 81 407 67 103 650 44 124 168 49 115 70 67 24 16 336 TOTAL 34 34 949 27.9 118 248 .476 33 81 .407 67 103 .650 44 124 168 4.9 115 70 67 24 16 336 9.9

CAREER HIGHS – Points: 19, Walla Walla - 11/15/21; Rebounds: 12, UC Davis - 11/12/21; Assists: 6, Nevada - 11/9/21 & Southern Utah - 2/5/22; Steals: 3, Multnomah - 12/15/21; Blocks: 3, Northern Colorado - 3/10/22; FG Made: 8, Walla Walla - 11/15/21; FG Attempts: 12, UC Davis - 11/12/21; 3FG Made: 3, Idaho - 1/8/22; 3FG Attempts: 7, Idaho - 2/19/22; FT Made: 8, Sacramento State - 2/26/22; FT Attempts: 14, Sacramento State - 2/26/22.



#### #55 - Ellis Magnuson - G - 6-2 - 190 - Jr. - 3L - Boise, Idaho / Borah HS '19

**Career:** In his 87-game career (44 as a starter), Magnuson is averaging 3.0 assists, 3.8 points and 1.4 rebounds per game. He's made 37.7 percent of his field goal attempts, including 39-of-125 (31.2 percent) from the 3-point arc. He's also made 62-of-77 career free throws for 80.5 percent. He has a total of 11 career games scoring in double figures.

2021-22: Selected to the Winter Big Sky Conference All-Academic team for the third season in a row. Played in all 34 games, averaging 17.0 minutes per contest off of the bench. Scored 72 points to average 2.1 per game, scoring a season-high eight at Montana State on Jan. 27. Ranked second on the team with 2.5 assists, totaling 84. He dished at least two in 24 games, including six at Weber State on Jan. 31. Had an assist to turnover ratio (84-39) of 2.2. Shot 40 percent from the field, drained 11 three-pointers and was 13-for-18 from the free throw line. Averaged 1.4 rebounds per game, pulling down five against Multnomah on Dec. 15.

**2020-21:** Selected to the Winter Big Sky Conference All-Academic team for the second time. In 22 games in 2020-21 (13 as a starter), he averaged 15.7 minutes, 3.6 points, 1.0 rebounds and 2.0 assists. Magnuson made his season debut versus Oregon (12/7/21) and finished with two assists and no points in eight minutes of action. He had his first back-to-back double figure scoring games of the season with 15 at Idaho (2/4/21) and 10 at home versus the Vandals two days later, then had his third in four games with 11 at Montana State (2/13/21).



2019-20: Named to the Big Sky Conference All-Academic team for the first time. Magnuson started all 31 EWU games at point guard and 0averaged 4.2 assists and 5.8 points per game. He was 118th in the nation in assists (4.2 to rank fifth in the Big Sky) and is 112th in assist-to-turnover ratio (+1.84 per game to rank fifth in the league). In league only games, he ranked eighth in assists (3.4), and was the only freshman ranked in that category in the top 15. He was also the only freshman in the top 11 in assist-to-turnover ratio, ranking seventh (+1.5). He scored only four points in EWU's first four games, but had 12 and 13 in back-to-back wins against High Point and Belmont. He had nine assists versus Belmont, eight versus High Point and Washington, and 11 in his collegiate debut versus Portland Bible College. He had 14 points versus North Dakota when he also had a team-high six assists, and had 10 points and seven dishes versus Omaha. He produced 12 points, seven assists, six rebounds and a pair of steals in his Big Sky Conference debut on Dec. 28 versus Weber State in a 79-77 victory. He had a season-high 16 with five assists versus Idaho on Jan. 16 in a 78-75 win. His other double figure game in league play was 14 at Southern Utah on Feb. 27 when he hit four 3-pointers, including three in the second half, in EWU's 69-51 win. That snapped a string of 11-straight games without scoring in double figures. He made it two-in-a-row when he equaled his career high with 16 points on 7-of-12 shooting at Northern Colorado on Feb. 29 in a showdown for first place in the Big Sky standings

**HS:** Graduated from Borah HS in 2019. Magnuson was the USA Today Idaho 5A Player of the Year in his senior season when he led the Lions to the State 5A title and a 24-3 record. He averaged 15 points, six assists and two steals per game over his last two years in the program, and had 31 points and seven assists in the 2019 district championship game in which Borah defeated defending 5A District 3 champion Rocky Mountain 69-61. He scored 22 in a 62-50 victory over Madison in the state title game, giving Borah its first championship since 2013 and its state-best 12th overall. He was also selected to represent the "Metro" in the 16th annual Idaho Statewide High School All-Star Basketball Game on March 23, but was unable to play. Magnuson was awarded first team All-State as a junior, and excelled on the AAU circuit, playing for Hoop Dreams. Magnuson played football for Borah as a wide receiver, and earned first team All-State honors as a junior and second team as a senior. He accumulated a 3.2 GPA in high school.

**Personal:** Born 4/10/01. Interested in majoring in interdisciplinary studies with a focus on communications and environmental science. He has a 3.37 grade point average through winter quarter 2021. He has volunteered his time playing sports and reading to elementary school children on a weekly basis. His parents are Jessica and Josh Magnuson, and he has a sister, Brenna. His mother is an elementary teacher at White Pine and his father is a police officer for the city of Boise and lettered as a linebacker at the University of Idaho from 1991-93.

	Season	GP GS	S Min	Ava	FG	FGA	Pct	3FG 3	BFGA Pct	FT	FTA Pct	Off	Def	Tot	Ava	PF	FO	Ast	TO	Blk	Stl	Pts	Ava
	2019-20								72 .278													180	5.8
l	2020-21	22 13	346	15.7	27	63	.429	8	19 .421	17	20 .850	4	18	22	1.0	23	0	44	25	1	7	79	3.6
l	2021-22	34 (	577	17.0	24	60	.400	11	34 .324	13	18 .722	11	37	48	1.4	37	0	84	39	1	14	72	2.1
l	TOTAL	87 44	1 1689	19.4	115	305	.377	39	125 .312	62	77 .805	23	96	119	1.4	112	0	257	134	2	41	331	3.8

CAREER HIGHS – Points: 16, Idaho - 1/16/20 & Northern Colo. - 2/29/20; Rebounds: 6, Weber State - 12/28/19; Assists: 11, Portland Bible - 11/5/19; Steals: 3, High Point - 11/23/19; Blocks: 1, Montana - 2/20/21 & Idaho State - 1/24/22; FG Made: 7, Northern Colo. - 2/29/20; FG Attempts: 13, North Dakota - 12/8/19; 3FG Made: 4, Southern Utah - 2/27/20; 3FG Attempts: 6, Idaho - 1/16/20 & Southern Utah - 1/25/20; FT Made: 6, Montana State - 2/13/21; FT Attempts: 6, Idaho - 2/4/21 & Montana State - 2/13/21.



#### #31 - Casey Jones - F - 6-6 - 210 - So. - 1L - Sammamish, Wash. / Wasatch Academy (Utah) '21

**2021-22:** Selected to the Winter Big Sky Conference All-Academic team. Played in 27 games during his first season with the Eagles. Made his debut on Nov. 27 in a win over Washington State. Averaged 2.4 points (65 total) and 10.3 minutes per game off of the bench. Scored a career-high 10 points in an overtime victory against Montana State on Feb. 17. Averaged 2.1 rebounds per game, pulling down 58 total and recorded a career-best eight against Multnomah on Dec. 15. Shot 56.4 percent from the field (22-39) and made four three-pointers, including a perfect 2-for-2 at Southern Utah on Feb. 5. Recorded two blocks against Idaho State on Feb. 12.

**Wasatch Academy:** Graduated from Wasatch Academy in Mount Pleasant, Utah, in 2021. Helped lead his team to an 18-7 record in the 2020-21 season while playing other basketball academies nationwide. Wasatch was one of 10 teams who



competed in the GEICO Nationals in Fort Myers, Fla., to determine the national high school champion, and the Tigers lost as the No. 10 seed to No. 2 Compass Prep from Chandler, Ariz., in the quarterfinals. Jones averaged 5.4 points and 2.4 rebounds per game as a senior. He scored in double figures three times with a high of 16, and his top rebounding performance was eight on two occasions. He also had 15 blocked shots with a high of three. He made 59 percent of his shots overall from the field (40-of-68), including single game performances of 5-of-5, 6-of-6 and 4-of-4 during a stretch in which he sank 21-straight shots. He sank 68 percent of his two-point attempts.

**Eastlake HS:** Jones previously played for Eastlake High School in Sammamish, Wash. As a sophomore in the 2018-19 season, he averaged 20.4 points, 10.4 rebounds, 1.8 assists, 1.5 blocked shots and 1.1 steals per game as the Wolves finished 7-15 overall and 4-8 in the 4A KingCo League. He led the league in both scoring and rebounding and earned first team All-KingCo honors. He scored at least 20 on 14 occasions, with a high of 28 once and 27 twice. He was a 50 percent shooter from inside the 3-point arc (112-of-222) and sank 28 percent from the 3-point stripe (32-of-114) and 75 percent from the free throw line (129-of-172). He had 12 double figure rebounding performances with a high of 19 and two performances with 18. He also had single game bests in blocks (4), assists (4) and steals (3). As a freshman in 2017-18, he averaged 6.7 points and 5.0 rebounds for an Eastlake team that finished 12-12 overall and 8-8 in the KingCo.

**Personal:** Undecided, but interested in majoring in business at Eastern. Born 7/11/02 in Utah. Parents are Jeff and Shelly Jones.

Season GP GS Min FG FGA 2021-22 27 0 279 10.3 22 39 .564 11 .364 26 .654 47 58 2.1 43 20 65 2.4 4 0 279 10.3 39 .564 11 .364 17 43 20 TOTAL 26 .654

CAREER HIGHS – Points: 10, Montana State - 2/17/22; Rebounds: 8, Multnomah - 12/15/21; Assists: 1, 4 times; Steals: 1, 9 times; Blocks: 2, Idaho State - 2/12/22; FG Made: 5, Montana State - 2/17/22; FG Attempts: 6, Montana State - 2/17/22; FG Attempts: 6, Montana State - 2/17/22; FT Made: 2, Southern Utah - 2/5/22; FT Made: 5, Omaha - 12/4/21; FT Attempts: 6, Omaha - 12/4/21.



#25 - Imhotep George - F - 6-8 - 195 - Jr. - 1L - Laurel, Md. / Meade HS '18 / Allegany Col. (Md.) / Tallahassee CC (Fla)

**2021-22:** Selected to the Winter Big Sky Conference All-Academic team. Played in 19 games during his debut season with the Eagles, averaging 10.3 minutes per contest. Scored 45 points, averaging 2.4 per game. Scored a season-best seven points at UC Davis on Nov. 12. Averaged 2.5 rebounds per game and recorded eight against Walla Walla on Nov. 15. Made six three-pointers, was 11-for-17 from the free throw line, and shot 30.4 percent (14-46) from the field.

**Tallahassee CC:** Played four games in the 2020-21 season at Tallahassee CC in Florida, averaging 2.3 points and 2.5 rebounds.

Allegany College (JC): Played the 2019-20 season at Allegany College in Maryland where he earned third team All-America honors from the National Junior College Athletic Association (NJCAA). He



also earned first team All-Region 20 honors and second team All-State honors after averaging 18.8 points, 7.3 rebounds and two blocked shots per game. He sank 44.8 percent of his field goal attempts, including 36 percent from the 3-point arc. On February 10, 2020, Imhotep scored 50 points against Butler County Community College, breaking a more than 52-year-old school record of 47 points. He was named the NJCAA National Player of the Week following the record-breaking game.

**High School:** Graduated from Meade High School in Fort Meade, Md., in 2018. He averaged 3.1 points and 3.3 rebounds in high school, while making 41 percent of his shots overall and 38 percent from 3-point range. He also played AAU basketball for Team Thrill.

**Personal:** Interested in majoring in business and interdisciplinary studies at EWU. Born 1/26/2000 in Brooklyn, N.Y. Parents are Roger George and Wenda Marcelle. Nickname is "Tap." First name is pronounced "Ihmoh-tap" but he goes by "Tap."

Season	GP GS	Min	Avg	FG	FGA	Pct	3FG 3FGA	Pct	FT	FTA Pct	Off	Def	Tot	Avg	PF	FO	Ast	TO	Blk	Stl	Pts	Avg
2021-22	19 0	195	10.3	14	46	.304	6 32	.188	11	17 .647	11	36	47	2.5	25	0	5	14	2	3	45	2.4
TOTAL	19 0	195	10.3	14	46	.304	6 32	.188	11	17 .647	11	36	47	2.5	25	0	5	14	2	3	45	2.4

CAREER HIGHS – Points: 7, UC Davis - 11/12/21; Rebounds: 8, Walla Walla - 11/15/21; Assists: 1, 5 times; Steals: 2, Fresno State - 3/17/22; Blocks: 1, Walla Walla - 11/15/21 & CSUN - 11/19/21; FG Made: 3, UC Davis - 11/12/21; FG Attempts: 10, Multnomah - 12/15/21; 3FG Made: 2, CSUN - 11/19/21; 3FG Attempts: 9, Multnomah - 12/15/21; FT Made: 3, Walla Walla - 11/15/21 & Idaho State - 1/24/22; FT Attempts: 4, Walla Walla - 11/15/21 & Idaho State - 1/24/22.



#34 - Sebastian Andersson - F - 6-10 - 235 - Fr. - HS - Stockholm, Sweden / Korrespondensgymnasiet '20

Andersson was born and raised in Stockholm, Sweden. An avid basketball player since the age of seven, he played for the Blackeberg Basketball Swedish Club team. After moving to Spain in 2018, he played for the Basket Zaragoza junior team. In 2020, Andersson was a member of Filipenses in Placencia, Spain.

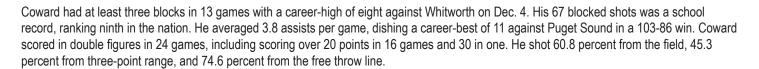
Andersson brings plenty of international playing experience to Cheney. He was a member of the U15 team in 2017 and U16 team in 2018. After playing in the Nordic Championship in Finland, he was selected to the All-Star team. Andersson also played in the European Championship in Sarajevo before being selected to the U20 team in 2021.

Born on April 4, Andersson is the son of Justine and Michael Andersson. He plans on majoring in social sciences at Eastern Washington.

#0 - Cedric Coward - F - 6-9 - 190 - So. - TR - Fresno, Calif. / Central HS '21 / Willamette University

**Coach Riley on Coward:** "Cedric is a Swiss army knife. Cedric can handle the ball, has really good vision to pass, can score from a lot of different spots on the floor, and is a versatile defender. He is a jack of all trades and will fill a lot of holes that have been deficient for us. He is a studious individual and is eager to learn and grow as a player. We couldn't be more excited for what Cedric brings to our program."

At Willamette University: Cedric Coward had a standout freshman year for Willamette University out of the Northwest Conference in Salem, Ore. Coward averaged 19.4 points and 12.0 rebounds per contest, playing in 26 games with 17 starts. After leading the league in rebounding and blocked shots, plus ranking third in scoring, Coward was named the NWC Freshman of the Year and was a first team All-NWC selection. He tied for 11th nationally at the Division III level in total rebounds with 309, grabbing double-digit boards in 21 games including a career-high 20.



Coward ranked second in all of Division III with 19 double-doubles, ending the season with a string of 15 in a row.

Prior to Willamette University: Two-time Tri River All-League selection at Central High School in Fresno, California. Named team's Most Valuable Player as a senior and Best Offensive Player as a junior and was a two-time varsity team captain. He was the 2021 Central HS Athlete of the Year and was on High Academic Honor Roll from 2017-2021. Coward was very involved at Central High School, he was a National High School Scholar in 2019 and 2020 and volunteered for Greater Vision COGIC Community Outreach and worked with Gold Medal Investments Habitat for Humanity Construction. Other involvements include, coached at CHS Lil Grizzlies Basketball Camp, 2017-2020, Ujima Student Leadership Academy, 2017-2019, CHS African American Students Superintendent and Principal Advisory Board, Fresno County Superintendent of Schools African American Student Leadership Advisory Cabinet, CHS Black Student Union, and Fresno County African American Leadership Conference Board Member, Panelist, and two-time welcoming Master of Ceremony.

**Personal:** Born on September 11, 2003 in Fresno, Calif. His nickname is Ced and his parents are Shanel and Ray Moore. He was coached by Gregory Streets at Central High School. Has aspirations of majoring in business and becoming an entrepreneur. His grandfather, Maxie Parks, won an Olympic gold medal in the 4x400 relay at the 1976 Montreal Olympic games.



#1 - Tyreese Davis - G - 6-6 - 210 - Jr. - TR\* - Kansas City, Mo. / Grandview HS '18 / Jacksonville University

Coach Riley on Davis: "Tyreese is a mismatch at the guard position. He is bringing really good experience into our program. He is an unselfish playmaker and has a great feel for the game. He is a really good three-point shooter and can also take advantage of smaller players inside. Tyreese has a familiarity with our team as he played with current Eagle Angelo Allegri prior to college. We can't wait to get Tyreese to Cheney!"

At Jacksonville University: Tyreese Davis played in three seasons at Jacksonville University, an ASUN Conference member located in Jacksonville, Fla. He played in 82 games, making 80 starts during his tenure. He will come to Cheney with 802 career points, scoring over 230 points in all three seasons. As a redshirt-sophomore in 2021-22, Davis led the Dolphins to a 21-10 overall record and an 11-5 mark in ASUN play. He averaged 8.0 points and 4.6 rebounds per game, playing in all 29 games with 27 starts. That season, Davis shot 46.3 percent (75-162) from the field and 42.7 percent (38-89) from three-point range. He had 13 games with at least two or more three pointers made, including five on Jan. 29 against Central Arkansas. Davis scored a season-high 22 points in that contest, mak-

ing 8-of-10 from the field and 5-of-7 from three-point range, plus five rebounds, two steals, a block and an assist. He turned in one double-double of ten points and a season-high 10 rebounds on Feb. 9 against Eastern Kentucky.

As a freshman in 2018-19, Davis was named to the ASUN All-Freshman team after averaging 10.1 points, 4.2 rebounds and 2.7 assists per game. He scored in double figures 14 times and had two double-doubles. He would suffer a season-ending knee injury that forced him to sit out the 2019-20 season as well before returning to the court in 2020-21. That season, he started all 24 games and scored in double figures 16 times including two games with over 20 points. He averaged 11.5 points and 4.3 rebounds per game.

Prior to Jacksonville: Davis spent his high school playing career at Grandview High School, before finishing at Link Year Preparatory School in Branson, Mo. As a member of the Grandview Bulldogs, he was named First-Team All-Suburban Blue Conference his sophomore and junior campaigns, earning First-Team All-State accolades with the Missouri Coaches Association Class 4A as a junior. Coached by former Eagle assistant coach, Roberto Bergersen and Adam Donyes at Link Prep, he took home MVP honors at the prestigious Central Post Graduate League Tournament. A member of the Kansas City RUN GMC AAU program under Coach LJ Goolsby, he averaged 11.8 points and 4.9 rebounds per game.

Personal: A native of Grandview, Mo., Davis is the fourth member of his family to play collegiate basketball, joining his father (Baylor & Kansas State) and two brothers (Austin Peay & Jacksonville State).

#32 - Dane Erikstrup - F - 6-10 - 240 - So. - TR - Chandler, Ariz. / Beaverton HS (Ore.) '21 / Cal Poly Pamona

**Coach Riley on Erikstrup:** "Dane is a versatile big man that has produced efficiently as a freshman in college already. He played in the same league as our All-Big Sky graduating senior Linton Acliese III and was honored as 'Freshman of the Year'. He can shoot it from three-point range, has really good size to defend inside, can finish in the paint, and has a really good understanding of how to play his position. We couldn't be more excited about the fit Dane brings to our front line."

**At Cal Poly Pomona:** Dane Erikstrup had a standout freshman campaign at Cal Poly Pomona, a Division II institution in the California Collegiate Athletic Association (CCAA). After averaging 11.6 points and 5.2 rebounds per game,

Erikstrup was named the CCAA Freshman of the Year and earned an All-CCAA honorable mention nod.

Erikstrup played in 19 games, making 18 starts for the Broncos who finished 13-10 overall. He scored in double figures in 10 games, including three games with 20-or-more points. He dropped a career-high 27 points on Feb. 17 against Cal Poly Humboldt where he was 10-for-12 from the field and 5-for-7 from three-point range. He totaled 98 rebounds, and shot 47.3 percent (78-165) from the field and 40.6 percent (26-64) from behind the arc.

**Personal:** Played on the Danish National U18 team and advanced to the Nordic Championship. Born on April 3, 2003, he is the son of Flemming and Carrie Erikstrup. He has two sisters, Laura and Sydney, who play collegiate basketball at the University of San Diego and Arizona State, respectively. A graduate of Beaverton High School in Beaverton, Ore., where he played for Andrew Vacil, his family now resides in Chandler, Ariz.



#11 - Ty Harper - G - 6-3 - 175 - So. - TR - Norcross, Ga. / Santa Clarita Christian HS (Calif.) '20 / Louisiana Lafayette

**Coach Riley on Harper:** "We are very excited Ty Harper is joining our Eagle family. He comes to us from Louisiana Lafayette and was a former top-100 player who starred in Southern California at Santa Clarita Christian. Ty is an explosive athlete. He can get to any spot on the floor with his speed and athleticism. He brings in a great skillset with his abilities to dribble, pass and shoot. Most importantly, he brings a different defensive presence to the Eagles."

**At Louisiana Lafayette:** Ty Harper played at Sun Belt Conference member Louisiana Lafayette for two seasons. He joined the Rajin' Cajuns late into the 2020-21 season and made an immediate impact, averaging 5.6 points, 1.7 rebounds and 1.2 assists per game in the final 20 contests of the season, making seven-straight starts to end the year. As a true freshman, he scored in double figures four times, including a career-high 19 points.

Harper's sophomore season saw him appear in 16 games with three starts. He averaged 2.0 points per game and scored a season-best 12 points at Appalachian State where he was a perfect 4-for-4 from the field.

Prior to Louisiana Lafayette: Rated the No. 6 overall recruit in the state of California and the No. 100 overall recruit nationally by ESPN. He was also the No. 22-rated shooting guard in the country and averaged 15.5 points per game during his senior season at Santa Clarita Christian, where he was coaches by James Mosley. He led SCC to a 24-6 overall record, winning the 2020 CIF-Southern Sectional Division 2AA title and a No. 28 national ranking by Max Preps. Harper was the Division 2AA Player of the Year and was a first-team All-Southern California and All-Area selection. After graduating from Santa Clarita Christian in 2020, he attended Golden State Prep before getting NCAA eligibility due to COVID-19 and enrolled at Louisiana Lafayette in December of 2020.

**Personal:** Born on October 7, 2001 in Georgia. His nickname is Smooth, and his parents are Cepia Harper and Titus Terrell. He intends on majoring in kinesiology at Eastern Washington, with the goal of being the best basketball player he can be.

#### #14 - Amarion Savage - G - 6-0 - 165 - Fr. - HS - Aurora, Ill. / East Aurora HS '21 / TLAP Sports Academy

**High School:** Graduated from East Aurora High School in 2021 before playing at TLAP Sports Academy in Tallahassee, Fla. for the 2021-22 season. At TLAP, he averaged 17 points and eight assists per game. At East Aurora, Savage was coached by Rick Robinson and was named the 2021 Upstate Eight Conference MVP after an 11-game season. In the 2019-20 season, he helped lead the Tomcats to the 4A sectional state championship game before it was canceled due to the COVID-19 pandemic. East Aurora was 24-10 (16-3 in conference play) before his junior season ended.

#### #5 - Deon Stroud - G - 6-5 - 200 - Sr. - TR - Fresno, Calif. / San Joaquin Memorial HS '19 / Fresno State

At Fresno State: Stroud played in 51 games for Fresno State over two seasons, scoring 427 points for an average of 8.4 per game. His junior season with the Bulldogs saw him play in 28 games, averaging 16.0 minutes per contest. Stroud was 47-for-145 (32.4%) from the field and averaged 5.2 points and 1.9 rebounds per game. He scored a season-high 14 points three times, including in Fresno State's contest against Eastern Washington in the first round of The Basketball Classic, where he was 5-for-9 from the field. He scored in double figures two other times, and grabbed a season-best 10 boards against Utah.

As a sophomore in 2020-21, he averaged 12.2 points and 3.7 rebounds per game while shooting 48.2 percent from the field and 35.7 percent (20-56) from three-point range. He played in 23 games with 16 starts, including the final 12 games of the season. His career-high of 22 points came in a win over San Jose State. He scored in double figures in 17 games, and ended the season ranked 17th in scoring in the Mountain West Conference. In all, he had totals of 281 points, 85 rebounds, 15 assists, 20 steals and six blocks.

**At UTEP:** Stroud played in 24 games (two starts) in 2019-20 during his freshman campaign at UTEP. He totaled 103 points for an average of 4.3 per game to go with 24 total rebounds, four assists, seven blocks and five steals. He shot 43.5 percent (37-85) from the field. His season-high was 14 points after making 5-of-8 from the field against ENMU.

High School: Stroud played for San Joaquin Memorial as a freshman (6.5 ppg) and sophomore (17.0 ppg) during the 2015-16 and 2016-17 seasons. He helped lead the Panthers to a 51-13 record during those two seasons and was named All-State and All-District during his sophomore season. In 2016-17, he was selected to the Fresno Bee's All-Star team. He played his junior (20.1 ppg) and senior (20.5 ppg) seasons at Trinity International High School in Las Vegas and was named All-District and team MVP after averaging 20.1 points per game and 10.5 boards per contest as a junior during the 2017-18 season. As a senior, he averaged 20.5 points per game, 10 rebounds per game and seven assists per contest.

Personal: Born on Sept. 6, 2000 in Fresno, Calif. His mom is Shay Greathouse and he has a brother, Justin, and a sister, Shyann. Plans on majoring in educational leadership at Eastern Washington.



#23 - Jordan Veening - F - 6-6 - 205 - Sr. - SQ\* - Sumas, Wash. / Nooksack Valley HS '18 / Western Colorado

**Career:** Veening returns to Eastern Washington after spending a season with Western Colorado University (Division II). Previously, he played in eight career games as an Eagle, logging a total of 21 minutes (2.6 per game) with a total of three points, five rebounds and a pair of assists. He also has a blocked shot and steal.

**NCAA Tournament Experience:** He came off the bench and played the last 17 seconds in Eastern's 93-84 loss to 12th-ranked and third-seeded Kansas on March 20, 2021, in the NCAA Tournament.

**Big Sky Tournament Experience:** Veening played in one game in EWU's three-game sweep at the 2021 Big Sky Conference Championship. He scored had one point, one rebound and a steal in seven minutes of action in EWU's victory over Montana in the semifinals.

**Western Colorado:** Veening played in 11 games (four starts) at Western Colorado University in the 2021-22 season before transferring back to Eastern Washington. He averaged 6.4 points and 4.3 rebounds on 54.3% shooting in 19.4 minutes per game for the Mountaineers. Against Our Lady of the Lake University (11/27/21), he scored a season-high 12 points while grabbing eight rebounds, two steals and a block in an 84-80 win.

**2020-21:** Selected to the Winter Big Sky Conference All-Academic team. He played in five games off the bench, scoring his lone point against Montana (3/12/21). He had rebounds in three separate games.

2019-20: Played in three games, scoring two points and grabbing a rebound versus Multnomah.

2018-19: Redshirted.

**HS:** Graduated from Nooksack Valley HS in 2018. He averaged 15 points, nine rebounds and five assists as a senior to earn All-Northwest Athletic Conference honors. He was also team captain both in his junior and senior seasons, and in 2018 the team missed playing in the State 1A Tournament by one game. He played three years of varsity basketball at Nooksack Valley, including the last two for Rich Skillman. Besides playing basketball, he also played football. In his senior season he had 49 catches, eight touchdowns, and accumulated 892 yards in helping his teams to an appearance in the State 1A Playoffs. In track and field he competed at the State 1A Championships at Roos Field in Cheney in the 110-meter hurdles. Including soccer, he lettered in four total sports in high school.

**Personal:** Majoring in interdisciplinary studies at Eastern in hopes to become a physical therapist. He has a 3.46 grade point average through winter quarter 2021. Born June 2, 2000, in Bellingham, Wash. Parents are Kelli and Theo Veening.

#### #4 - LeJuan Watts - F - 6-6 - 225 - Fr. - HS - Fresno, Calif. / Bullard HS '22

**Coach Riley on Watts:** "LeJuan joins the Eagles from Bullard High School in Fresno, Calif. LeJuan brings immediate physicality and versatility to our program. There are a lot of players that have come through this program with a similar makeup that have been very successful. He is a physical driver that can finish at the rim, uses his size inside, and can really pass. We are excited to have a blue-collar player like LeJuan that impacts the game in a lot of ways."

**Prior to Eastern Washington:** LeJuan Watts was a two-time first-team All-CMAC selection and averaged 18 points and 11 rebounds per game during his senior season at Bullard High School. He was named the Fresno Bee's Best of the Best in 2021 and 2022.

**Personal:** Born on October 10, 2003 in Clovis, Calif. His nickname is Juan, and his parents are the late Rachel and Walter Watts. His dad played basketball for Utah under Rick Majerus and was the team's second leading scorer and rebounder on the 1991 Sweet-16 team. His sister Brea played basketball at Colorado and his brother, Walter, played football at Utah. Was coached by Timothy Amundsen at Bullard High School. He is undecided on his major.



## 2022-23 NON-CONFERENCE **OPPONENTS**

#### Santa Clara University "BRONCOS"

Location: Santa Clara, California

Enrollment: 9,015

Affiliation: NCAA Division I

Conference: West Coast Conference

Arena: Leavey Center (4,200) Head Coach: Herb Sendek

SCU Record: 97-84 / Six Seasons Career Record: 510-379 / 28 Seasons

2021-22: 20-11 / 10-5 (3rd) Top Returning Scorers:

Keshawn Justice (F, 6-7, Gr., 13.0 ppg, 6.7 rpg) **Parker Braun** (F, 6-10, Sr., 6.9 ppg, 5.3 rpg) Carlos Stewart (G, 6-1, So., 5.4 ppg, 1.0 spg)

SID: Matt Penland 408.554.4066

mpenland@scu.edu Website: www.santaclarabroncos.com

## Yale University

"BULLDOGS"

Location: New Haven, Connecticut

Enrollment: 12,385 Affiliation: NCAA Division I Conference: Ivy League

Arena: John J. Lee Amphitheater (2,800)

Head Coach: James Jones YU Record: 352-292 / 22 Seasons


Career Record: Same 2021-22: 19-12 / 11-3 (2nd) Top Returning Scorers:

**Matt Knowling** (F, 6-6, Jr., 7.2 ppg, 4.0 rpg) Matthue Cotton (G, 6-5, Sr., 7.1 ppg, 3.6 rpg)

**Isaiah Kelly** (F, 6-7, Sr., 6.1 ppg, 4.2 rpg)

SID: Tim Bennett

timothy.bennett@yale.edu Website: www.yalebulldogs.com



Location: Honolulu, Hawai'i

Enrollment: 18.065

Affiliation: NCAA Division I Conference: Big West Conference Arena: Stan Sheriff Center (10,300)

Head Coach: Eran Ganot

UHM Record: 114-77 / Seven Seasons Career Record: 117-79 / Eight Seasons

2021-22: 17-11 / 10-5 (3rd) Top Returning Scorers:

Noel Coleman (G, 6-2, Jr., 14.8 ppg, 3.1 rpg) Kamaka Hepa (F, 6-10, Sr., 9.4 ppg, 5.0 rpg) Bernardo da Silva (F, 6-9, Jr., 9.5 ppg, 6.3 rpg)

SID: Neal Iwamoto 808.956.7506

niwamoto@hawaii.edu Website: hawaiiathletics.com



#### Washington State University "COUGARS"

Location: Pullman, Washington

Enrollment: 29,686

Affiliation: NCAA Division I Conference: Pac-12 Conference Arena: Beasley Coliseum (11,671)

Head Coach: Kyle Smith

WSU Record: 52-44 / Three Seasons Career Record: 216-166 / 12 Seasons

2021-22: 22-15 / 11-9 (t-5th) Top Returning Scorers:

**Mouhamed Gueye** (F, 6-11, So., 7.4 ppg, 5.2 rpg)

**TJ Bamba** (G, 6-5, Jr., 7.7 ppg, 3.4 rpg)

Andrej Jakimovski (F, 6-8, Jr., 5.4 ppg, 3.9 rpg)

SID: Jim Crawford 509.335.0265

j.crawford@wsu.edu

Website: www.wsucougars.com



#### Mississippi Valley State Univ. "DELTA DEVILS"

Location: Itta Bena, Mississippi

Enrollment: 2.064

Affiliation: NCAA Division I

Conference: Southwestern Athletic Conference

Arena: Harrison HPER Complex (5,000)

Head Coach: George Ivory MVSU Record: 0-3 / One Season Career Record: 127-272 / 14 Seasons

2021-22: 2-26 / 2-16 (12th) Top Returning Scorers:

**Terry Collins** (G, 6-3, Sr., 9.7 ppg, 2.2 rpg) Kadar Waller (G, 6-0, Jr., 5.8 ppg, 1.6 apg) Daniel Umoh (C, 6-9, So., 2.7 ppg, 3.9 rpg)

SID: Brian Baublitz Jr.

662.254.3011

brian.baublitz@mvsu.edu Website: www.mvsusports.com

## Florida International University "PANTHERS"

Location: Miami. Florida Enrollment: 55.000

Affiliation: NCAA Division I Conference: Conference USA

Arena: Ocean Bank Convocation Center (5,000)

Head Coach: Jeremy Ballard FIU Record: 63-61 / Four Seasons

Career Record: Same 2021-22: 15-17 / 5-13 (11th) Top Returning Scorers:

**Denver Jones** (G, 6-4, Jr., 12.5 ppg, 3.7 rpg) **Javaunte Hawkins** (G, 5-11, Sr., 5.5 ppg, 1.1 apg) Petar Krivokapic (G, 6-4, Jr., 4.7 ppg, 2.0 rpg)

SID: Carroll Rich 305.348.1496 crich@fiu.edu

Website: www.fiusports.com





#### Stony Brook University "SEAWOLVES"

Location: Stony Brook, New York

Enrollment: 25,989

Affiliation: NCAA Division I

Conference: Colonial Athletic Association

Arena: Island Federal Credit Union Arena (4,160)

Head Coach: Geno Ford

SBU Record: 47-41 / Four Seasons Career Record: 212-196 / 14 Seasons

2021-22: **18-13** / **10-8** (**t-3rd**) *Top Returning Scorers:* 

Frankie Policelli (F, 6-7, rsJr., 7.7 ppg, 4.5 rpg)

Tyler Stephenson-Moore (G, 6-3, rsJr., 7.4 ppg, 3.2 rpg)

Kaine Roberts (G, 6-2, So., 0.9 ppg, 0.7 apg)

SID: Cameron Boon 631.632.7289

cameron.boon@stonybrook.edu

Website: www.stonybrookathletics.com

#### North Dakota State University "BISON"

Location: Fargo, North Dakota

Enrollment: 14,358

Affiliation: NCAA Division I Conference: Summit League Arena: Scheels Center (5,830) Head Coach: David Richman

NDSU Record: 159-97 / Eight Seasons

Career Record: Same 2021-22: 23-10 / 13-5 (2nd) Top Returning Scorers:

**Grant Nelson** (F, 6-11, Jr., 11.6 ppg, 4.9 rpg) **Boden Skunberg** (G, 6-5, Jr., 5.9 ppg, 3.4 rpg) **Andrew Morgan** (F, 6-10, So., 5.3 ppg, 3.3 rpg)

SID: Wes Offerman 701.446.7788

wes.offerman@ndsu.edu

Website: www.gobison.com

#### South Dakota State University "JACKRABBITS"

Location: Brookings, South Dakota

Enrollment: 12,725

Affiliation: NCAA Division I
Conference: Summit League
Arena: Frost Arena (6,500)
Head Coach: Eric Henderson

SDSU Record: 68-22 / Three Seasons

Career Record: Same 2021-22: 30-5 / 18-0 (1st) Top Returning Scorers:

**Zeke Mayo** (G, 6-3, So., 9.6 ppg, 2.1 apg) **Luke Appel** (F, 6-8, Sr., 9.0 ppg, 3.6 rpg) **Alex Arians** (G, 6-4, Sr., 8.1 ppg, 4.0 rpg)

SID: Andrew Pedersen

605.688.4822

andrew.pedersen@sdstate.edu

Website: www.gojacks.com



#### Northwest University "EAGLES"

Location: Kirkland, Washington

Enrollment: 838
Affiliation: NAIA

Conference: Cascade Collegiate Conference

Arena: Kristi Brodin Pavilion Head Coach: Rick Skeen NU Record: First Season Career Record: First Season 2021-22: 10-17 / 7-15 (t-9th) Top Returning Scorers:

**CaCoa Chatman** (PG, 5-10, Sr., 14.9 ppg, 4.1 apg) **Daniel Sharpe** (F, 6-7, Sr., 5.7 ppg, 3.3 rpg) **Devante Powell** (G, 6-1, So., 4.0 ppg, 2.1 rpg)

SID: Ray Fink 425.889.7806

ray.fink@northwestu.edu
Website: www.nueagles.com

## University of California "GOLDEN BEARS"

Location: Berkeley, California

Enrollment: 45,057

Affiliation: NCAA Division I
Conference: Pac-12 Conference
Arena: Haas Pavilion (11,877)
Head Coach: Mark Fox

UCB Record: 35-58 / Three Seasons
Career Record: 321-234 / 17 Seasons

2021-22: **12-20** / **5-15** (**10th**) *Top Returning Scorers:* 

Jalen Celestine (G, 6-7, Jr., 7.5 ppg, 3.1 rpg) Lars Thiemann (F/C, 7-1, Sr., 4.7 ppg, 3.4 rpg) Kuany Kuany (F, 6-9, Sr., 4.8 ppg, 2.4 rpg)

SID: Gerrit Van Genderen

vangenderen\_gw@berkeley.edu
Website: www.calbears.com

Cal

#### Texas Tech University "RED RAIDERS"

Location: Lubbock, Texas

Enrollment: 36,551

Affiliation: NCAA Division I
Conference: Big 12 Conference

Arena: United Supermarkets Arena (15,300)

Head Coach: Mark Adams
TTU Record: 27-10 / One Season
Career Record: 279-179 / 15 Seasons

2021-22: **27-10** / **12-6** (**3rd**) *Top Returning Scorers:* 

**Kevin Obanor** (F, 6-8, Sr., 10.0 ppg, 5.5 rpg) **Daniel Batcho** (F, 6-11, rsSo., 2.2 ppg, 2.7 rpg)

**KJ Allen** (F, 6-6, Jr., 1.9 ppg, 1.8 rpg)

SID: Wes Bloomquist

512.966.6971

wes.bloomquist@ttu.edu
Website: www.texastech.com





#### University of California, Davis "AGGIES"

Location: Davis, California Enrollment: 35,186 Affiliation: NCAA Division I Conference: Big West Conference

Arena: University Credit Union Center (5,931)

Head Coach: Jim Les

UCD Record: 157-172 / 11 Seasons Career Record: 311-312 / 20 Seasons

2021-22: 13-11 / 5-6 (7th) Top Returning Scorers:

Elijah Pepper (G, 6-4, Jr., 15.1 ppg, 5.4 rpg) **Christian Anigwe** (F, 6-9, Sr., 9.9 ppg, 5.7 rpg) Kane Milling (G, 6-4, Jr., 7.0 ppg, 3.3 rpg)

SID: Matt Murphy 530.752.2663

mcmmurphy@ucdavis.edu Website: www.ucdavisaggies.com

## 2022-23 **BIG SKY CONFERENCE OPPONENTS**

#### **University of Montana** "GRIZZLIES"

Location: Missoula, Montana

Enrollment: 10,100

Affiliation: NCAA Division I Conference: Big Sky Conference Arena: Dahlberg Arena (7,321) Head Coach: Travis DeCuire UM Record: 160-98 / Eight Seasons

Career Record: Same 2021-22: 18-14 / 11-9 (t-5th) Top Returning Scorers:

Josh Bannan (F, 6-10, Jr., 15.1 ppg, 8.2 rpg) **Brandon Whitney** (G, 6-1, Jr., 11.0 ppg, 2.1 apg) Lonnell Martin Jr. (G, 6-4, rsJr., 6.3 ppg, 2.6 rpg)

SID: Nic Hallisey 970.231.4789

nic.hallisey@mso.umt.edu



## Sacramento State

"HORNETS"

Portland State University

"VIKINGS"

Location: Portland, Oregon

Affiliation: NCAA Division I

Head Coach: Jase Coburn

2021-22: 14-17 / 10-10 (7th)

Career Record: Same

Top Returning Scorers:

SID: Mike Lund

lundm@pdx.edu

Website: www.goviks.com

503.725.5602

Conference: Big Sky Conference

PSU Record: 14-17 / One Season

Mikal Starks (G, 6-1, Sr., 3.4 ppg, 1.3 apg)

**Jacob Eyman** (F, 6-10, Jr., 2.9 ppg, 2.7 rpg)

**Hayden Curtiss** (F, 6-9, So., 3.2 ppg, 1.4 rpg)

Arena: Viking Pavilion (3,094)

Enrollment: 27,229

Location: Sacramento, California

Enrollment: 30.661 Affiliation: NCAA Division I

Conference: Big Sky Conference Arena: The Nest (1,012) Head Coach: David Patrick CSUS Record: First Season Career Record: First Season 2021-22: 11-18 / 6-14 (t-8th) Top Returning Scorers:

Zach Chappell (G, 6-3, Sr., 11.6 ppg, 3.2 rpg) **Cameron Wilbon** (F, 6-5, Jr., 9.1 ppg, 5.1 rpg) **Teiano Hardee** (G/F, 6-5, So., 3.5 ppg, 2.4 rpg)

SID: Ryan Bjork 916.278.7426 rbjork@csus.edu

Website: www.hornetsports.com

#### **Northwest Indian College** "FAGLES"

Location: Bellingham, Washington

Enrollment: 594

Affiliation: AIHEC Division II

Conference: American Indian Higher Education

Consortium

Head Coach: Adam Lane SID: James Mathias 360.392.4207 jlmathias@nwic.edu

Website: www.nwic.edu/student-life/athletics

#### **Montana State University** "BOBCATS"

Location: Bozeman, Montana

Enrollment: 16,703 Affiliation: NCAA Division I Conference: Big Sky Conference Arena: Worthington Arena (7,250) Head Coach: Danny Sprinkle MSU Record: 56-33 / Three Seasons

Career Record: Same 2021-22: 27-8 / 16-4 (1st) Top Returning Scorers:

Jubrile Belo (F, 6-9, Sr., 12.8 ppg, 6.7 rpg) RaeQuan Battle (G, 6-5, Jr., 8.5 ppg, 2.4 rpg) **Tyler Patterson** (G,6-8, So., 7.1 ppg, 1.3 rpg)

SID: Kyle Cajero 520.820.2823

kyle.cajero@msubobcats.com

Website: www.msubobcats.com





## University of Idaho "VANDALS"

Location: Moscow, Idaho
Enrollment: 11,780
Affiliation: NCAA Division I

Conference: Big Sky Conference

Arena: Idaho Central Credit Union Arena (4,200)

Head Coach: Zac Clause

UI Record: 18-67 / Three Seasons

Career Record: Same 2021-22: 9-22 / 6-14 (t-8th) Top Returning Scorers:

Rashad Smith (G, 6-2, Sr., 16.6 ppg, 3.2 rpg) Yusef Salih (G, 6-2, So., 6.1 ppg, 2.3 rpg) Michael Hanshaw (F, 6-9, Sr., 1.7 ppg, 1.3 rpg)

SID: Colton McCrea 208.885.0211

coltonm@uidaho.edu

Website: www.govandals.com

#### Northern Arizona University "LUMBERJACKS"

Location: Flagstaff, Arizona

Enrollment: 29,031

Affiliation: NCAA Division I
Conference: Big Sky Conference
Arena: Walkup Skydome (16,230)
Head Coach: Shane Burcar

NAU Record: 31-53 / Three Seasons Career Record: Same 2021-22: 9-23 / 5-15 (t-10th)

Top Returning Scorers:

Jalen Cone (G, 5-11, Jr., 18.8 ppg, 3.6 apg) Nik Mains (F, 6-8, rsSr., 11.5 ppg, 5.1 rpg) Keith Haymon (F, 6-7, rsJr., 9.8 ppg, 3.4 rpg)

SID: Cody Bashore 928.523.6792

cody.bashore-perales@nau.edu
Website: www.nauathletics.com

NAU odu

### Idaho State University "BENGALS"

Location: Pocatello, Idaho Enrollment: 12.643

Affiliation: NCAA Division I
Conference: Big Sky Conference
Arena: Reed Gym (3,214)
Head Coach: Ryan Looney

ISU Record: 28-56 / Three Seasons Career Record: 356-190 / 18 Seasons

2021-22: **7-23 / 5-15 (t-10th)** 

Top Returning Scorers:

**Brayden Parker** (C, 6-8, Jr., 7.4 ppg, 2.8 rpg) **Jared Rodriguez** (F, 6-8, Sr., 7.8 ppg, 4.1 rpg) **Austin Smellie** (G, 6-5, Sr., 6.7 ppg, 3.4 rpg)

SID: Steve Schaack

208.282.2621 schaste4@isu.edu

Website: www.isubengals.com



#### Weber State University "WILDCATS"

Location: Ogden, Utah Enrollment: 24,048

Affiliation: NCAA Division I
Conference: Big Sky Conference
Arena: Dee Events Center (11,592)

Head Coach: Eric Duft WSU Record: First Season Career Record: First Season 2021-22: 21-12 / 13-7 (t-3rd) Top Returning Scorers:

**Dillon Jones** (G/F, 6-6, Sr., 12.6 ppg, 10.6 rpg) **Zahir Porter** (G/F, 6-6, Sr., 5.8 ppg, 1.6 rpg) **Dyson Koehler** (F, 6-7, So., 3.1 ppg, 1.8 rpg)

SID: Paul Grua 801.626.7414 pgrua@weber.edu

Website: www.weberstatesports.com

#### Univ. of Northern Colorado "BEARS"

Location: Greeley, Colorado

Enrollment: 12,260
Affiliation: NCAA Division I
Conference: Big Sky Conference

Arena: Bank of Colorado Arena (2,992)

Head Coach: Steve Smiley UNC Record: 33-27 / Two Seasons

Career Record: Same 2021-22: 22-16 / 13-7 (t-3rd) Top Returning Scorers:

**Daylen Kountz** (G, 6-4, Gr., 21.2 ppg, 4.1 rpg) **Matt Johnson II** (G, 6-2, Gr., 13.4 ppg, 3.7 apg) **Dalton Knecht** (G, 6-6, Sr., 8.9 ppg, 3.6 rpg)


SID: Ryan Pfeifer 970.351.3645

ryan.pfeifer@unco.edu
Website www.uncbears.com



# 2023 Big Sky Conference Championship Tournament

Idaho Central Arena • Boise, Idaho • Times Pacific



Information & Tickets: BigSkyConf.Com

#### Saturday, March 4, 2023 First Round

Game 1 – No. 9 Seed vs. No. 10 Seed Game 2 – No. 7 Seed vs. No. 8 Seed

#### Sunday, March 5, 2023 Quarterfinals

Game 3 – No. 1 Seed vs. Game 1 Winner Game 4 – No. 2 Seed vs. Game 2 Winner

#### Monday, March 6, 2023 Quarterfinals

Game 5 – No. 4 Seed vs. No. 5 Seed Game 6 – No. 3 Seed vs. No. 6 Seed

#### Tuesday, March 7, 2023 Semifinals

Game 7 – Game 3 Winner vs. Game 5 Winner Game 8 – Game 4 Winner vs. Game 6 Winner

#### Wednesday, March 8, 2023 Finals

Game 9 - Game 7 Winner vs. Game 8 Winner







## Former Eagles in the Professional Ranks

As of 9/13/22, below is a list of former Eagles in professional basketball, including 18 active within the last year.

\*\*\*Indicates is currently active within the last year in the professional ranks. Most recent team is listed first.

Updates may always be accessed via: https://basketball.usbasket.com/team/Eastern-Washington-University/1056?Page=4

Name (Years Lettered at EWU) – Post-College Career (Country-League)

Linton Acliese III

#### \*\*\*Linton Acliese III (2022) – Olimpi (Georgia-Superleague)

• Played in and started 29 games during his lone season with the Eagles, earning second team All-Big Sky honors. He averaged 16.5 points and 7.2 rebounds per game. Scored 38 points in a win over Montana State on Feb. 17, which is tied for the 14th-most in EWU single-game history and the most scored by a Big Sky player that season. Scored 511 total points which is 19th on EWU's single-season scoring list. Finished the season 60th in the nation in field goal percentage, shooting 52.6 percent (193-367) overall. He was 48th nationally from the free throw line, shooting 86.3 percent (82-95). He paced the Eagles with 7.2 rebounds per game, grabbing 224 total. He turned in a team-high seven double-doubles. Averaged 1.3 assists per game with 39 total. Ends his collegiate career with 1,019 points.

#### \*\*\*Jacob Davison (2018-19-20-21) - Dandenong Rangers (Australia-State League)

- In 2022, Davison averaged 13.5 points, 3.9 rebounds, 2.4 assists and 1.4 steals in 19 games for Dandenong.
- Davison was voted as preseason Big Sky Conference MVP for the 2020-21 season. He averaged 9.8 points, 2.6 rebounds and 1.5 assists in 22 games.
- A second team All-Big Sky selection, Davison closed the 2019-20 season with three-straight 20-point performances. He ended the league season fourth in scoring (18.7), 11th in field goal percentage (.439), 10th in free throw percentage (.752), 12th in steals (1.2) and 14th in assists (2.7). In helping EWU to a weekend home sweep to wrap-up the Big Sky Conference outright title, Davison averaged 23.5 points, 5.5 rebounds and 4.5 assists to earn Big Sky Player of the Week honors. Was selected to the six-player preseason All-Big Sky Conference team.
- Earned third team All-Big Sky honors as selected by the league's head coaches despite missing the last 10 games of the season with an ankle injury. Davison scored 62 points in two games including the seventh-most in school history with 41 versus Northern Arizona (2/4/19) to earn Big Sky Conference Men's Basketball Player of the Week on Feb. 5 by the league office. Davison averaged 15.2 points on the season and a team-leading 18.5 in league play.
- After redshirting in 2016-17, Davison made the first start of his career in the 2017-18 season at Seattle (12/3/17) and started seven-straight games. He came off the bench in the last 21 and averaged 7.1 points on the season.



#### \*\*\*Tyler Kidd (2019-20) - Keilor Thunder (Australia-State League)

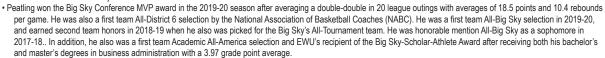
- In 2022, Kidd averaged 13.2 points, 2.3 rebounds and 4.1 assists in 21 games for Keilor.
- The 2019-20 season saw Kidd average 5.2 points and 1.3 assits for Eastern in 15 games.
- After redshirting in 2017-18, Kidd played in 31 games for the Eagles in the 2018-19 season, averaging 9.9 points, 1.7 rebounds, 3.1 assists and 1.1 steals while making 19 starts. He also made 41 of his 97 three-point attempts (42.3%).



Tyler Kidd

## \*\*\*Mason Peatling (2017-18-19-20) – Melbourne United (Australia-NBL)

• In his second season with the United (2021-22), Peatling held averages of 4.3 points and 3.9 rebounds per game. As defending champions, Melbourne made the NBL Semifinals. In the 2020-21 season, Peatling averaged 5.8 points, 4.0 rebounds and 1.0 assists per game on 49% shooting. The United would go on to win their sixth NBL title in the franchise's history.



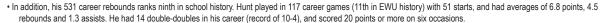
- Peatling was on fire during the league season as a senior, closing with averages of 18.5 points on 56 percent shooting from the field, 10.4 rebounds, 3.8 assists, 1.7 blocked shots and 0.8 steals. He had 11 double-doubles in his last 15 games. Peatling was honored three times during the year as Big Sky Conference Player of the Week
- He helped lead the Eagles to the outright Big Sky Conference title and their second-highest win total in 37 years as a NCAA Division I member with 23 victories. The school's 16 league triumphs were the most in their 33 years as a member of the Big Sky Conference. He finished his career with 118 games played, 1,250 points, 725 rebounds, 112 blocked shots and a .555 field goal shooting percentage all marks which rank in the top 12 in EWU history.

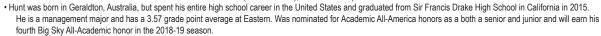


Mason Peatling

## \*\*\*Jesse Hunt (2016-17-18-19) – AEK Larnaca (Cyprus-OPAP Basket League); Naturtex-SZTE-Szedeak (Hungary-A League); Rasta Vechta (Germany-Bundesliga); Keravnos Strovolou (Cyprus-OPAP Basket League); Geraldton (Australia-State League); Manisa (Turkey-TBL)

- The 2021-22 campaign saw Hunt average 6.3 points and 5.5 rebounds in 16 games for Szedeak. He also played 12 games for Larnaca, averaging 13.2 points and 9.7 rebounds. In the 2020-21 season, Hunt averaged 7.9 points and 5.9 rebounds for Rasta Vechta in 16 games played.
- Through four games in 2020 for Geraldton, Hunt averaged 17.0 points, 8.5 rebounds, 3.5 assists and 1.3 steals per game. In 20 games for Manisa in Turkey in 2019-20, he averaged 8.4 points, 7.1 rebounds, 1.1 assists and 0.9 steals.
- As a senior at EWU, Hunt earned second team All-Big Sky honors as selected by the league's head coaches in 2019, and was also selected as one of five Big Sky players on the all-league first team chosen by HoopsHD.com. He was chosen to participate in the 2019 Dos Equis 3X3U National Championship at Minnesota's Mall of America.
- His 496 points were the 19th-most in school history as he helped lead EWU to 13 wins in its last 19 games and a second-straight appearance in the championship game of
  the Big Sky Tournament. He averaged 14.6 points, 8.7 rebounds and 3.3 assists on the season to lead the Big Sky in rebounding and rank 10th in scoring and eighth in
  assists







ocosc mam

- \*\*\*Bogdan Bliznyuk (2015-16-17-18) Budivelnyk Kyiv (Ukraine-SuperLeague); BC Kyiv Basket (Ukraine-SuperLeague); Bnei Hertzeliya (Israel-Winner League); LA Clippers (NBA)
- In his first year with Budivelnyk (2021-22), Bliznyuk held averages of 11.3 points, 3.8 rebounds and 2.4 assists on 53.8% shooting in 31 games.
- Bliznyuk's second season with Kyiv saw him average 12.2 points, 5.5 rebounds and 3.3 assists on 49.3% shooting (38.2% from three) in 38 games. Kyiv would finish second in the Ukranian SuperLeague. In his first season with Kyiv (2019-20), Bliznyuk averaged 10.6 points, 4.8 rebounds, 2.9 assists, and a steal per game in 23 contests. The team was runners-up for the SuperLeague title.
- In 31 games for Bnei Hertzeliya in Isreal in the 2018-19 season, Bliznyuk averaged 6.5 points, 2.7 rebounds, and 1.4 assists and made 36-of-46 free throws for 78.3 percent.
   After becoming the Big Sky Conference all-time leading scorer, Bliznuk agreed to terms with the Los Angeles Clippers and represented the team in the NBA's 2018 Summer League in Las Vegas from July 6-13. He played in three games and averaged 8.3 minutes and had a total of three points (1-of-3 shooting) with three rebounds, an assist



Bogdan Bliznyuk





#### Bogdan Bliznyuk

and a steal. He scored his lone basket against the Los Angeles Lakers on July 12.

- Bliznyuk trained in Los Angeles and had workouts with the Pistons and the Sacramento Kings. Bypassed in the NBA draft on June 21, he also went through EWU commencement exercises on June 16 after receiving his bachelor's degree in management.
- Bliznyuk, an All-American who scored 2,169 points in his career, scored 11 points on 5-of-7 shooting in the Reese's College All-Star Game on March 30. He was one of just 20 players in the nation invited to play in the prestigious game at the Alamodome in San Antonio, Texas site of the NCAA Division I "Final Four." Bliznyuk started and led his West squad to a 98-94 victory over the East in the game, which is presented annually by the National Association of Basketball Coaches. He also finished the game with three rebounds and a pair of steals, and made four of his last five shots.
- He then averaged 15.3 points and made half his shots in three games at the prestigious Portsmouth Invitational Basketball Tournament on April 12-14. Although he wasn't chosen to the all-tournament team, he sank 18-of-36 shots from the field and scored a total of 46 points to rank 11th in the tournament. He also sank all six of his free throws to lead the tourney, and averaged 2.0 steals (second), and 3.3 assists (15th). In addition, he contributed 4.3 rebounds and made 4-of-10 3-pointers among the 64 players who were invited. The team he played on (Roger Brown's) was 1-2, and he had 15 points, six rebounds, five assists and two steals in a victory in the squad's final game. In his first game he had 14/3/1/2, and his second outing he had 17/4/4/2 on 8-of-11 shooting from the field.

#### Sir Washington (2015-16-17-18) - Team Phoenix (Eurobasket S. League)

- Washington played in three games for Phoenix in the summer of 2018-19 and averaged 8.0 points, 4.7 rebounds, and 1.7 assists.
- He and teammate Bogdan Bliznyuk ended their careers as EWU's winningest players in EWU's 35-year history as a member of NCAA
  Division I. They won 86 games overall and 50 in the Big Sky Conference, and led the Eagles to national postseason tournaments in
  each of those four seasons. Washington finished his career fourth in school history with 123 career games played (26 as a starter)
  while averaging 5.6 points, 2.7 rebounds and 1.3 assists, as well as 66 total steals and 17 blocked shots.

#### \*\*\*Benas Griciunas (2018) - Neptunas Klaipeda (Lithuania-LKL); BC Siauliai (Lithuania-LKL)

- In 29 games for Neptunas in 2021-22, Griciunas averaged 11.4 points and 6.6 rebounds while shooting 69.2% inside the arc.
- In 36 games for Neptunas in 2020-21, Griciunas averaged 8.1 points, 4.6 rebounds and 1.0 assists while shooting 56.4%.
- In 24 games for BC Siauliai in 2019-20, Griciunas averaged 11.7 points, 4.3 rebounds, and 0.7 assists. He was 124-of-190 from the field for 65.3 percent but failed to sink a 3-point shot in 11 attempts.
- In 32 games for BC Siauliai in 2018-19, Griciunas averaged 9.4 points, 3.4 rebounds, and 0.8 assists. He was 116-of-223 from the field for 52.0 percent, and 7-of-13 from the 3-point line for 53.8 percent.
- A graduate transfer who came to EWU with 59 games of NCAA Division I experience, Griciunas averaged 5.2 points, 3.0 rebounds and 0.7 blocked shots in 34 games as a senior in the 2017-18 season.

## \*\*\*Richard Polanco (2018) – Marineros (Dominican Republic-LNB); Los Pepines (Dominican Republic-LDC); CDP Domingo Paulino Santiago (Dominican Republic-Santiago League)

- Played with two different Dominican clubs in 2022. Averaged 21.7 points and 6.7 rebounds in six games with Los Pepines before being promoted to higher competition. Averaged 2.7 points and 1.2 rebounds in 13 games with Marineros.
- He departed EWU after after lettering in the 2017-18 season.
- \*\*\*Jacob Wiley (2017) Bayamon (Puerto Rico-BSN); Coosur Real Betis (Spain-Liga Endesa); Buducnost VOLI (Adriatic-Liga ABA); Casademont Zaragoza (Spain-Liga Endesa); Gran Canaria (Spain-Liga Endesa); The Money Team (USA-TBT); Panathinaikos (Greece-A1); Gran Canaria (Spain-Liga Endesa); Adelaide 36ers (Australia-NBL); EnBW Ludwigsburg (Germany), Dallas Mavericks (NBA), Long Island Nets (G-League), Brooklyn Nets (NBA)
- The 2021-22 season saw Wiley play for three different clubs. For Buducnost, he held averages of 4.7 points and 3.7 rebounds in 7 games. For Real Betis, he averaged 10.2 points and 4.8 rebounds in 18 games. In the 15 games he played for Bayamon, he averaged 12.5 points, 5.7 rebounds, 2.1 assists and 1.3 blocks.
- For Gran Canaria in 2020-21, Wiley averaged 9.8 points, 3.8 rebounds and 1.0 assists in 11 games. He also played for Zaragoza, averaging 11.9 points, 3.7 rebounds and 1.1 assists in 14 games.
- In the summer of 2020, Wiley played for The Money Team in The Basketball Tournament (TBT) in Columbus, Ohio.
- In 24 games for Panathinaikos during the 2019-20 season, Wiley averaged 5.4 points and 1.8 rebounds per game, making 65.1 percent of his shots inside the arc (54-of-83) and 70.0 percent (21-of-30) from the free throw line.
- In 14 games for Gran Canaria during the 2018-19 season, Wiley averaged 16.5 points, 5.1 rebounds and 1.4 assists per game. He made 64.4 percent of his shots inside the arc (96-of-149) and 84.8 percent (39-of-46) from the charity stripe.

## Five-Straight Years EWU Represented in NBA Summer League

The summer of 2019 was the fifth-straight year an Eagle has represented EWU in the NBA Summer League.

Tyler Harvey played for the Orlando Magic in 2015 and 2016 after getting drafted in the second round of the 2015 NBA Draft. In the summer of 2015 in the Orlando Summer League, Harvey averaged 10.6 points for the Magic's "Blue" squad.

In 2017 and 2018, **Jacob Wiley** played for the Brooklyn Nets and Dallas Mavericks, respectively, and in 2018 **Bogdan Bliznyu**k made his summer league debut with the Los Angelse Clippers.

Harvey made it five consecutive years when he played in the 2019 NBA Summer League for the Memphis Grizzlies, Harvey averaged 12.2 points, 2.7 assists and 2.3 rebounds per game. He shot 36.8 percent (39-of-106) from inside the arc, 38.5 percent (25-of-65) from he 3-point line and 87.5 percent (7-of-8) of his free throws.

Rodney Stuckey, who played 651 regular season games in the NBA from 2007-16, is the only other Eagle in school history to play in the NBA Summer League.



Sir Washington



Benas Griciunas





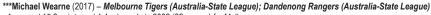
Richard Polanco

Jacob Wiley

- While playing for the Adelaide 36ers in Australia, he averaged 12.3 points and 5.0 rebounds in 28 games.
- This time for the Dallas Mavericks, Wiley played in the National Basketball Association Summer League for a second-straight year on July 6-13, 2018. He played in five games, averaging 16.2 minutes, 5.2 points and 3.2 rebounds per game, and also had five blocked shots, three steals and a pair of assists. He scored 12 points on July 9 versus
- Wiley originally signed a two-way contract for the Brooklyn Nets for the 2017-18 season, eventually playing five games with Brooklyn and then 16 (six as a starter) with the Long Island Nets of the NBA's G-League until a foot injury sidelined him. He averaged 6.6 minutes per game in his five games with Brooklyn, scoring four points and grabbing 11 rebounds. He scored all four of the points and eight of the rebounds in 21 minutes of action against Denver on Nov. 7, 2017. He made his regular season NBA debut versus Denver on Oct. 29, 2017. He then averaged 7.8 points, 3.8 rebounds and 1.1 assists for Long Island, including a season-high 20 in his first game on Nov. 16t, 2017. Wiley scored in double figures five times, and had a season-high seven rebounds on Jan. 2, 2018.
- . He played with the Nets during the 2017 NBA Summer League, averaging 15.6 minutes, 2.5 points, 4.5 rebounds and 0.5 blocked shots in the team's four games in Las Vegas. Prior to that, he played in the Portsmouth Invitational and averaged 27.2 minutes, 17.3 points, 9.3 rebounds and 1.7 blocks in three games.



- In 22 games during the 2019 season for Kilsyth Cobras, Von Hofe averaged 7.9 points, 5.0 rebounds and 1.1 assists per game. He made 37.9 percent of his field goals, (11-of-29) inside the arc, 30.5 percent from the 3-point stripe (46-of-151) and 81.3 percent (13-of-16) from the free throw line.
- After his EWU career concluded, he played 12 games for Dandenong and averaged 8.5 points and 3.7 rebounds, making 25-of-64 3-point attempts for 39.1 percent. He then played four more games for Melbourne United.



- Averaged 15.2 points and 1.4 rebounds in 2022 (22 games) for Melbourne.
- Averaged 4.8 points and 1.4 rebounds in 2021 (five games) for Dandenong.
- · He departed EWU after his redshirt freshman season, then played four games for Dandenong as an amatuer in 2017 before playing for Saint Rose College in Albany, New York.
- \*\*\*Venky Jois (2013-14-15-16) Helios Suns (Slovenia-Telemach League); Cairns Taipans (Australia-NBL); Memphis Hustle (NBA-G-League; Super City Rangers (New Zealand-NBL); Melbourne United (Australia-NBL); Rasta Vechta (Germany-BBL); Shiga Lakestars (Japan-B League); KK Vrijednosnice Osijek (Croatia-A1); Tartu Ulikool/Rock (Estonia-Alexela KML); Dandenong Rangers (Australia-State League)
- In the 2021-22 season with the Helios Suns of Slovenia, Jois put up averages of 7.3 points, 4.3 rebounds and 1.2 assists on 60.1% shooting in 29 games.
- With the NBL's Cairns Taipans, Jois averaged 6.4 points and 5.1 rebounds per game in 2020-21.
- Jois played in 18 games in the 2019-20 season for the Memphis Hustle, averageding 5.9 points and 3.8 rebounds in an average of 12.3 minutes per game. He sank 58.6 percent of his shots from the field (41-of-70) and also averaged 0.7 steals, 0.7 assists and 0.6 blocks per game
- In 13 games during the 2019 season for the Super City Rangers, Jois averaged 20.4 points per game while making 57.9 percent (114-of-197) from inside the arc.
- In 11 games during the 2018-19 season for Melbourne United, Jois averaged 11.5 rebounds to go along with 1.7 points and 2.5 assists per game.
- In eight games with SC Rasta Vechta in Germany, he averaged 5.9 points, 4.6 rebounds and 1.0 steals per game.
- In four games with KK Vrijednosnice Osijek in the 2017-18 season, Jois averaged 16.0 points, 4.8 rebounds, 2.3 assists, 1.8 steals and 0.8 blocked shots per game. He then played in 31 games for the Shiga Lakestars in Japan and averaged 12.1 points, 7.0 rebounds, 2.5 assists, 1.4 steals and 0.7 blocks.
- In nine games for KK Vrijednosnice Osijek in Croatia, he averaged 17.6 points, 9.4 rebounds, 3.1 assists and 1.7 steals per game. Jois also played in four games games in Alpe-Adria-Cup and averaged 16.0 points, 4.8 rebounds, 2.3 assists and 1.8 steals.
- In 31 games for Tartu Ülikool/Rock in Estonia in the 2016-17 season, Jois averaged 8.5 points, 7.4 rebounds, 1.1 assists and 0.6 blocked shots per game.
- After having tryouts with NBA teams in the spring of 2016, Jois returned to his native Australia and made an appearance with the Dandenong Rangers, the club he played with prior to becoming an Eagle. Dandenong beat the touring University of Washington 100-96 in overtime on Aug. 3, with Jois scoring 10 points and grabbing seven rebounds.



- \*\*\*Tyler Harvey (2013-14-15) Illawarra Hawks (Australia-NBL); Ratiopharm ULM (Germany-BBL); Memphis Hustle (NBA G League); Memphis Grizzlies (NBA); Sharks Antibes (France-ProA); Fiat Torino (Italy-Serie A)/Erie Bay Hawks (NBA D-League)/Orlando Magic (NBA)
- In his second season with Illawarra Hawks of the NBL (2021-22), Harvey put up averages of 16.1 points, 3.1 rebounds, 3.3 assists and 1.7 steals per game, leading the Hawks to the NBL Semifinals. Harvey's first season with the Illawarra (2020-21) was one to remember, as he averaged 20.4 points, 3.7 rebounds and 3.2 assists per contest. He won three NBL Player of the Week awards and secured an All-NBL First Team honor.
- · He played four games for Ratiopharm in the 2019-20 Eurocup, and averaged 12.8 points, 2.8 rebounds and 1.3 assists while making 8-of-24 3-point attempts (33.3 percent), 10-of-16 shots from inside the arc (62.5 percent) and all seven of his free throw attempts. In 19 regular season games, he averaged 10.2 points, 2.0 rebounds and 2.1 assists while sinking 39.2 percent from the 3-point line (40-of-102), 42.9 percent inside the arc (24-of-56) and 89.3 percent from the charity stripe (25-of-28).
- In 38 games for the Memphis Hustle in 2018-19, Harvey sank 102-of-236 3-point attempts for 43.2 percent and averaged 16.8 points. He also averaged 3.4 assists, 3.1 rebounds and 1.3 steals while making 82.2 percent of his free throws (83-of-101) and 53.2 percent of his field goal attempts inside the 3-point stripe (125-of-235).
- In nine games during the 2019 NBA Summer League for the Memphis Grizzlies, Harvey averaged 12.2 points, 2.7 assist and 2.3 rebounds per game. He shot 36.8 percent (39of-106) from inside the arc, 38.5 percent (25-of-65) from he 3-point line and 87.5 percent (7-of-8) of his free throws.
- He played in 32 games for Sharks Antibes in 2017-18 and averaged 11.3 points, 1.8 rebounds, 0.9 assists and 1.0 steals while making 77-of-196 3-point shots for 39.3 percent.
- In 29 games for Fiat Torino in Italy in the 2016-17 season, Harvey averaged 11.3 points, 2.1 rebounds, 1.8 assists and 1.2 steals per game, and made 62-of-169 3-point shots for 36.7 percent.
- · He played the 2015-16 season for the Erie Bay Hawks in the NBA's D-League and averaged 11.9 points, 2.4 rebounds and 1.5 assists per game in 37 games. He made 80-of-231 3-pointers for 34.6 percent, and 54-of-68 free throws for 79.4 percent. He led Erie to an improbable 125-120 victory over the Texas Legends on Dec. 29, 2015, when he made nine 3-pointers in the fourth quarter and two overtimes. He finished with 29 points as the Bay Hawks rallied from a 22-point deficit entering the fourth quarter
- In the summer of 2015 in the Orlando Summer League, Harvey averaged 10.6 points, 2.0 assists and 1.4 rebounds for the Magic's "Blue" summer squad. The following year, he averaged 7.0 points per game. He was drafted in the second round (51st overall) by Orlando in the 2015 NBA Draft.



- Played in six games for Bellevue in the 2022 season, averaging 11.5 points, 5.2 rebounds and 2.7 assists per game.
- \*\*\*Drew Brandon (2014-15) CSM Galati (Romania-Division A); Odessa (Ukraine-SuperLeague); WIHA Panthers Villingen-Schwenningen (Germany-ProA); Legia Warszawa (Poland-EBL); AZS Koszalin (Poland-TBL); Kouvot Kouvola (Finland-Korisliiga); CS Phoenix Galati (Romania-Liga Nationala); Bayer Giants (Germany-
- In 13 games in the 2020-21 season for CSM Galati, Brandon averaged 7.8 points, 5.1 rebounds, 3.6 assists and 1.8 steals per game.
- In 5 games in the 2020-21 season for Odessa, Brandon averaged 6.4 points, 3.0 rebounds, 2.2 assists and 1.4 steals per game.
- In 13 games in the 2019-20 season for Schwenningen, Brandon averaged 11.6 points, 3.9 assists, 6.1 rebounds and 2.3 steals per game.
- In 11 games in the 2019-20 season for Legia Warszawa, Brandon averaged 8.3 points, 5.0 rebounds 3.1 assists and 1.6 steals per game. He also had averages of



Michael Wearne



Venky Jois



Tyler Harvey



Drew Brandon



11.0/6.3/2.5/1.3 in four games in the Basketball Champions League, and 9.5/5.0/3.8/2.3 in four games in the FIBA Europe Cup.

- In 29 games during the 2018-19 season for AZS Koszalin, Brandon averaged 11.0 points, 6.1 rebounds and 4.6 assists per game, making 44.1 percent (112-of-254) from inside the arc, 26.8 percent (19-of-71) from he 3-point stripe and 75.6 percent (65-of-86) from the free throw line.
- He averaged 9.4 points. 6.1 rebounds, 2.8 assists and 1.4 steals in 14 games for Kouvot Kouvola in Finland in 2017-18.
- In 21 games for CS Phoenix Galati in 2016-17, Brandon averaged 8.8 points, 4.1 assists, 1.3 steals and 5.6 rebounds per game.
- In 30 games as a rookie for Bayer in Germany, Brandon averaged 10.4 points, 5.8 rebounds, 4.3 assists and 2.4 steals per game. He was named to the Eurobasket.com All-German 2.Bundesliga Pro A squad as an honorable mention selection, and was on its All-Defensive Team.

#### Martin Seiferth (2013-14) - Uni Baskets Paderborn (Germany-ProA); MLP Academics Heidelberg (Germany-ProA); BV Chemnitz (Germany-ProA); Alba (Germany-Bal/Federal Basketball League)

- He played 26 games during the 2019-20 season for Paderborn and averaged 11.7 points, 4.4 rebounds and 0.5 blocked shots per game. He made 73.3 percent (32-of-180) from inside the arc.
- In 30 games during the 2018-19 season for Paderborn, Seiferth averaged 9.2 points, 4.4 rebounds and 1.3 blocked shots per game. He made 61.4 percent (113-of-184) from inside the arc and 47.9 percent (46-of-96) from the free throw line.
- In 34 games with MLP Academics Heidelberg in Germany in 2017-18, Seiferth averaged 5.6 points, 2.8 rebounds and 0.3 blocked shots.
- In 40 games in 2016-17 for BV Chemnitz in Germany, he averaged 5.5 points, 4.3 rebounds and 0.7 blocked shots per game. The prevous season, he averaged 8.2 points, 5.8 rebounds and 1.1 blocked shots
- · Played in just two games in the 2014-15 season for Alba.

#### \*\*\*Thomas Reuter (2013-14) – WWU Baskets Muenster (Germany-ProB); Uni Baskets Paderborn (Germany-ProA); En Baskets Schwelm (Germany-ProB); Noma Iserlohn Kangeroos (Germany-ProB)

- He played 24 games during the 2021-22 season for WWU, averaging 7.0 points, 2.2 rebounds and 1.0 assists. In 2020-21, he played 29 games, averaging 7.6 points, 1.9 rebounds and 2.0 assists.
- He played 25 games during the 2019-20 season for Paderborn and averaged 4.2 points, 2.6 rebounds and 1.0 assists per game. He made 62.5 percent (15-of-24) from inside the arc and 33.3 percent (22-of-66) from the 3-point line.
- In 24 games during the 2018-19 season for EN Baskets Schwelm, Reuter averaged 10.3 points, 4.0 rebounds and 2.3 assists per game. He sank 51 percent (51-of-100) from inside the arc, 30.7 percent (31-of-101) from he 3-point stripe, and 72.2 percent (52-of-72) from the free throw line.
- In 24 games as a starter in 2017-18 for En Baskets Schwelm in Germany, he averaged 10.1 points, 4.4 rebounds and 2.5 assists per game.
- Averaged 11.4 points, 3.4 rebounds and 2.4 assists in 27 games for Iseriohn in the 2016-17 season. He played 26 games for them in 2015-16 and had averages of 8.0 points, 2.5 rebounds and 1.9 assists, and averaged 8.7 points, 3.6 rebounds and 1.5 assists in 28 games in 2014-15.

#### Collin Chiverton (2012-13) - Al Maseerah (Saudi Arabia-Premier League)

#### Jordan Hickert (2012-13) - Perry Lakes Hawks (Australia-State League); Southwest Slammers (Australia-State League).

- In 12 games during the 2019 season for the Perry Lakes Hawks, Hickert averaged 1.1 points and 1.0 rebounds per game.
- Averaged 8.5 points and 4.5 rebounds while making 30 3-pointers in 20 games in 2015-16 for the Perry Lakes Hawks. In the next season in 2016-17, he played 10 games and averaged 2.2 points and 1.7 rebounds. In 2018, with the same team, he averaged 3.5 points and 1.4 rebounds in 30 games.
- Averaged 7.7 points and 4.2 rebounds while making 46 3-pointers in 27 games in 2014-15 for the Southwest Slammers.

#### Cliff Colimon (2011-12) - Hyeres-Toulon Var Basket (France-NM1); Halifax Hurricanes (Canada-NBL); Andrezieux Boutheon Loire Sud Basketball (France-NM1); IE-CTC Alliance Toulouse Basket-ATB (France-NM1); Djurgarden Basket Stockholm (Sweden-Superettan); Michelin Etha Engomis Nicosia (Cyprus-Division A); BK Levicki Patrioti (Slovakia-SBL); BK Barons Kvartals Riga (Latvia-LBL); Eco Orebro (Sweden-Basketligan); Kouvot Kouvola (Finland-Korisliiga); LF Basket (Sweden-Basketligan); A.G.O. Rethymno (Greece-A1); Aris Thessaloniki (Greece-A1)

- He played 19 games for Andrezieux Boutheon in the 2019-20 season and averaged 13.3 points, 3.2 assists, 2.4 rebounds and 1.7 steals per game while making 36.3 percent from the 3-point stripe, 49.4 percent inside the arc (43-of-87) and 82.1 percent of his free throws (55-of-67).
- In 28 games during the 2018-19 season for the Toulouse Basketball Club, Colimon averaged 14.4 points, 4.3 assists, 3.1 rebounds and 1.6 steals per game. He made 57.1 percent (76-of-133) from inside the arc, 36.3 percent (69-of-190) from 3-point line and 88.2 percent (45-of-51) of his free throws.
- In 26 games in Sweden in 2017-18, he averaged 18.2 points, 4.7 rebounds, 3.7 assists and 1.5 steals per game. In five games the year before in Cyprus, he averaged 7.6 points, 3.0 rebounds and 3.2 assists.
- After moving from Latvia to Slovakia, he averaged 7.6 points, 1.4 rebounds, 2.4 assists and 1.2 steals in five games for BK Levicki in 2015-16. Prior to that, he averaged 8.8 points, 2.2 rebounds, 3.5 assists and 1.0 steals for BK Barons.
- · Averaged 15.7 points, 3.7 rebounds, 3.6 assists and 2.0 steals per game in 25 games in 2014-15 for Eco Orebro.

#### Cliff Ederaine (2011-12) - SG Sechtem (Germany-Regionalliga)

#### Laron Griffin (2010-11-12) - Delta (Georgia-Superleague); BBC Nitia Bettembourg (Luxembourg-Total League); Westfalen (Germany-Bezirksliga); North Dallas Vandals (USA-ABA); BSV Wulfen (Germany-Regionalliga); Hanau White Wings (Germany-ProB)

• He played in nine games in 2016-17 for Delta, averaging 10.6 points, 20.0 rebounds and 2.1 blocked shots per game.

#### Tremayne Johnson (2011-12) - Halifax Hurricanes (Canada-NBL Canada); San Andres Warriors (Colombia-LPB); Metropolitanos De Mauricio Baez (Dominican Republic-TBS); Al Ittihad Jeddah (Saudi Arabia-SBL); Satria Muda Britama Jakarta (Indonesia-NBL); BC Timisoara (Romania-Liga Nationala); Al Manama (Bahrain-Premier League)

- In 21 games in the 2019-20 season for Halifax, Johnson averaged 10.9 points, 5.6 rebounds, 0.9 assists and 0.8 steals per game. He sank 9.4 percent of his shots from inside the arc (83-of-168), 30.0 percent of his 3-point attempts (9-of-30) and 71.4 percent of his free throws (35-of-49).
- In nine games during the 2018 season for San Andres, Johnson averaged 15.6 points, 7.7 rebounds and 1.8 steals per game. He shot 42.7 percent (41-of-96) from inside the arc and 41.7 percent (10-of-24) from 3-point range.
- In seven games during the 2018 season for Metropolitanos de Mauricio Baez, Johnson averaged 15.6 points, 7.7 rebounds and 1.8 steals while making 37.5 percent of his shots (12-of-32) from inside the arc and 72.7 percent (16-of-22) from the free throw line.
- Averaged 20.5 points, 9.1 rebounds, 2.1 steals and 2.1 assists per game in 2013-14 for Satria Muda Britama Jakarta.

#### Matt Brunell (2008-09-10) - FSU Selfoss (Iceland-D1); Icevic (Honduras).

· Averaged 20.5 points per game for Icevic in his first season as a professional.



Martin Seiferth



Thomas Reuter



Colin Chiverton



Jordan Hickert



Cliff Colimon



Cliff Ederaine





Laron Griffin

Tremayne Johnson

Matt Brunell

Benny Valentine


Benny Valentine (2009-10) - Lapuan Korikobrat (Finland-1st Division)

Averaged 18.2 points, 4.0 rebounds, 3.2 assists, 2.3 steals per game (33 games) in 2010-11 for Lapuan Korikobrat in Finland.

Gary Gibson (2008-09-10) – Moncton Miracles (Canada-NBL Canada); Windsor Express (Canada-NBL Canada); UBC Hannover (Germany-Regionalliga); Hannover Korbjaeger (Germany-2.Regionalliga); San Diego Sol (USA-ABA)

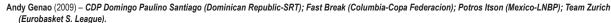
- Played in five games in 2015-16 for Moncton and averaged 2.0 points, 1.4 rebounds, 2.2 assists and 1.0 steals per game.
- Averaged 7.1 points, 4.7 rebounds, 4.0 assists and 1.2 steals per game in 32 games in 2014-15 for Windsor.
- Averaged 5.1 points, 1.8 rebounds and 1.2 assists per game (13 games) in 20013-14 for UBC Hannover.

Mark Dunn (2009-10) -- Indiana Diesels (USA-PBL)

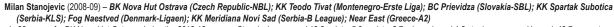




- From 2020-22 after his stint with Sponjnia, DeLeon played for eight different clubs across the globe. His most successful stops came with Platense in Argentina (14.3 points, 3.1 rebounds, 2.6 assists in 24 games) and Bucaros in Columbia (20.7 points, 5.7 rebounds, 5.6 assists in 15 games).
- He played 12 games in 2019-20 for Sponjnia and averaged 8.7 points, 3.7 assists, 2.4 rebounds and 1.7 steals per game. He made 28.3 percent of his 3-point shots (15-of-53), 41.2 percent inside the arc (21-of-51) and 73.9 percent of his free throws (17-of-23).
- In seven games during the 2019 season for Metros STGO, DeLeon averaged 18.4 points, 5.9 assists and 2.1 rebounds per game. He shot 56.7 percent (17-of-30) from inside the arc, 50 percent (19-of-38) from the 3-point stripe and 82.6 percent (38-of-46) from the free throw line.
- In 15 games during the 2018 season for Metros STGO, he had averages of 14.2 points, 3.6 rebounds and 2.4 assists while making 48.8 percent (39-of-80) of his shots from inside the arc, 48.8 percent (31-of-91) of his 3-point attempts and 82.4 percent (42-of-51) of his charity shots.
- In 29 games in 2016-17 for Metros De Santiago, he averaged 16.0 points, 3.3 rebounds, 5.1 assists and 1.7 steals per game.
- Averaged 8.8 points, 1.8 rebounds and 2.7 assists per game (12 games) in 2013-14 for Pirates de Quebradillas.
- Averaged 16.4 points, 3.6 rebounds, 3.1 assists and 1.3 steals per game in 2012-13 for Wollongong Hawks.
- Averaged 9.2 points, 2.4 rebounds and 1.1 assists per game in 2009-10 for Halifax Rainmen.



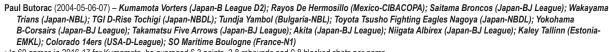




- In 33 games for BK Nova Hut Ostrava during the 2018-19 season, Stanojevic averaged 13.8 points, 5.0 assists, 2.7 rebounds and 1.3 steals per game. He sank 49.7 percent (71-of-143) from inside the arc, 34.8 percent (78-of-224) from the 3-point line and 80 percent (80-of-100) from the free throw stripe.
- In his first season playing in the Czech Republic in 2017-18, in 28 games he averaged 14.4 points, 4.0 assists, 1.6 steals and 2.3 rebounds per game while making 76-of-176 3-point attempts for 43.2 percent.
- · He played in 26 total games for Teodo Tivat in the 2016-17 season, averaging 11.3 points, 2.2 rebnounds, 5.3 assists and 2.0 steals, while making 36 percent of his 3-point attempts (72-of-198)
- In 40 games in 2015-16 for BC Prievidza in Slovakia, he averaged 6.0 points, 1.2 rebounds, 2.2 assists and 1.1 steals per game, and made 60-of-159 3-point shots for 37.7 percent and 78-of-93 free throws for 83.9 percent.
- Averaged 15.6 points, 4.5 assists, 2.4 rebounds and 1.5 steals per game in 35 games in 2014-15 for Fog Naestved in Denmark.
- Averaged 16.9 points, 2.5 rebounds and 3.2 steals per game in 2012-13 for Meridiana Novi Sad.
- Averaged 10.1 points, 1.4 assists and 1.1 steals per game (28 games) in 2010-11 for Near East in Greece

#### Kellen Williams (2006-07-08) - RSV Eintracht Stahnsdorf (Germany-ProB); BC Energie Zwickau (Germany-Regionalliga)

- Averaged 11.8 points and 8.8 rebounds in 17 games in 2014-15 for Stahnsdorf.
- Averaged 14.0 points, 8.9 rebounds and 2.0 assists in 26 games in 2013-14 for Stahnsdorf.
- Averaged 15.5 points, 10.2 rebounds, 1.3 assists and 1.0 steals per game (23 games) in 2011-12 for RSV Eintracht Stahnsdorf.
- Averaged 12.8 points, 8.1 rebounds, 1.0 assists and 0.5 blocked shots per game (20 games) in 2010-11 for RSV Eintracht Stahnsdorf in Germany



- In 60 games in 2016-17 for Kumamota, he averaged 6.3 points, 3.8 rebounds and 0.8 blocked shots per game.
- Played in 59 games in 2016 for Rayos De Hermosillo in Mexico and averaged 11.0 points and 8.2 rebounds per game. Prior to that, he played in 14 games for Saitama in Japan and averaged 10.5 points and 6.8 rebounds.
- Averaged 15.3 points, 7.5 rebounds and 1.7 assists in 54 games in 2014-15 for Wakayama Trians.
- Averaged 10.5 points and 4.6 rebounds per game in 2012-13 for Yokohama in Japan.



Gary Gibson

Mark Dunn



Jeff Christensen



Adris DeLeon



Andy Genao



Milan Stanojevic



Kellen Williams




Paul Butorac

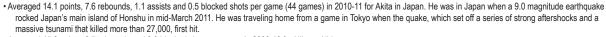


Derek Risper





Rodney Stuckey



• Averaged 15.9 points, 8.7 rebounds and 0.9 blocked shots per game in 2009-10 for Niigata Albirex.

Derek Risper (2006-07) - Licher Basket Baeren (Germany-Pro B); LTI Lich (Germany-Pro A)

Rodney Stuckey (2006-07) - Indiana Pacers (USA-NBA); Detroit Pistons (USA-NBA)

- Playing in his 10th NBA season and third with Indiana in 2016-17, Stuckey played in 39 games and averaged 17.7 minutes, 7.2 points, 2.2 rebounds and 2.2 assists per game. He was waived by the Pacers on March 29, 2017.
- In his ninth season in 2015-16, he averaged 8.9 points, 2.7 rebounds and 2.4 assists in the regular season before playing in the playoffs for the first time in seven seasons. He averaged 6.3 points, 2.1 rebounds and 2.0 assists in a seven-game playoff loss to Toronto. Stuckey, who missed 19 games in January and February with an ankle sprain, had season highs of 23 points (twice) and eight assists.
- In 2014-15 his eighth season as a pro and first with the Indiana Pacers Stuckey averaged 12.6 points, 3.5 rebounds, 3.1 assists and 0.8 steals per game in 71 games (36 starts). He made a career-best 39.0 percent of his 3-point attempts, sinking 55-of-141. Stuckey signed a new 3-year, \$21 million contract with the Pacers on July 21, 2015.
- In 2013-14 in his final season with the Detroit Pistons, Stuckey averaged 13.9 points, 2.3 rebounds, 2.1 assists and 0.7 steals in 73 games. He went over the 6,000-point mark
- Averaged 11.5 points, 2.8 rebounds and 3.6 assists in 2012-13 for the Detroit Pistons.
- Stuckey started 48 of 55 games and averaged 14.8 points, 2.6 rebounds, 0.8 steals and a 3.8 assists in 2011-12.
- In Stuckey's fourth season as a pro in the 2010-11 season he started 54 of 70 games and averaged 15.5 points, 3.1 rebounds, 1.1 steals and a career-high 5.2 assists.
- In the 2009-10 season, he was a starter in all but six of the 73 games he played and averaged 34.2 minutes, 16.6 points, 4.8 assists, 1.4 steals and 3.8 rebounds.
- In his second season in 2008-09, Stuckey started 65 of 79 games, averaging 31.9 minutes, 13.4 points, 4.9 assists, 1.0 steals and 3.5 rebounds.
- He was impressive as a rookie in the 2007-08 season, earning second team NBA All-Rookie Team honors as selected by the league's head coaches. He finished his first season with averages of 19.8 minutes, 7.8 points and 2.9 assists per game as the Pistons advanced to the Eastern Conference Finals where it lost to eventual NBA champion Boston. His minutes increased in the playoffs as he averaged 8.2 points and 3.4 assists, while making 87.9 percent of his free throws, in 17 playoff games.



Henry Bekkering

Omar Krayem

- \*\*\*Omar Krayem (2007) Lenadores (Mexico-LNBP); Umea (Sweden-Basketligan); St. Poelten (Austria-BSL); Qalandia SC (Palestine-PBBA); Umea BSKT (Sweden-Basketligan); BC Apollon Limasol (Cyprus-Division A); Jean D'Arc Vichy Clermont Metropole (France-ProB); STB Le Havre (France-ProB); BS Prievidza (Slovakia-SBL); Boras Basket (Sweden-Basketligan); Globalport Batang Pier (Philippines-PBA); Umea (Sweden-Basketligan); Tapiolan Honka (Finland-Korisliiga); Kfum Umea (Sweden-Basketettan); Siena (Eurobasket S. League); Sarriyet (First) Ramallah (Palestine-PBBA); Mjus-Fortress Kormend (Hungary-A Division); White Eagles Stockholm (Sweden-Basketligan); Zalakeramia-ZTE KK (Hungary-A Division); Boras Basket (Sweden-Basketligan); KSF Srbija Malmo (Sweden-
- He averaged 11.8 points, 3.1 rebounds, 7.4 assists and 1.0 steals in 21 games for Lenadores in 2021.
- He averaged 12.4 points, 3.4 rebounds, 4.0 assists and 1.6 steals in five games for Umea in 2020-21.
- He averaged 18.0 points, 4.4 rebounds, 5.0 assists and 1.4 steals in nine games for St. Poelten in 2020-21.
- He averaged 22.5 points, 7.0 rebounds, 4.3 assists and 1.8 steals in four games for Qalandia SC in 2018-19.
- In nine games for Umea BSKT in the 2018-19 season, Krayem averaged 16.6 points, 5.2 assists, 2.5 rebounds and 1.2 steals per game. He shot 40-of-68 from inside the arc for 58.8 percent, 19-of-48 from the 3-point line for 39.6 percent and 12-of-19 for 63.2 percent from the free throw stripe.
- In four games for Apollon Limasol during the 2018-19 season Krayem averaged 8.3 points, 5.0 assists and 2.5 rebounds. In 13 games playing for Jean D'Arc Vichy Clermont Metropole in France, he averaged 7.4 points, 1.2 rebounds, 2.7 assists and 1.5 steals in the 2017-18 season.
- He played 15 games with BS Prievidza in 2016-17 and averaged 12.9 points, 3.8 rebounds, 5.9 assists and 1.3 steals.
- In 27 games for Boris Basket in Sweden in 2015-16, he averaged 16.0 points, 4.4 rebounds, 6.2 assists and 1.6 steals.
- Averaged 13.5 points, 3.2 Rebounds, 2.8 assists and 1.4 steals in 12 games 2014-15 for Globalport.
- Averaged 24.0 points, 5.1 rebounds and 7.9 assists per game (17 games) in 2013-14 for Umea Bskt.
- Averaged 17.8 points, 4.3 rebounds, 4.4 assists and 1.6 steals per game in 2012-13 for White Eagles Stockholm.
- Averaged 10.7 points, 3.3 rebounds, 3.4 assists and 1.3 steals per game in 2012-13 for Mjus-Fortress Kromend.



Deuce Smith


Marc Axton

Henry Bekkering (2005-06) - Matrixx Magixx Wijchen (Holland-Eredivisie); Gasterra Flames Groningen (Holland-Eredivisie); University of Calgary (Canada-CIS) • Averaged 10.6 points per game (35 games) in 2012-13 for Matrixx Magixx Wijchen.

Deuce Smith (2005-06) - San Francisco Rumble (USA-ABA).



- In his final professional season, averaged 9.0 points, 3.3 rebounds, 1.3 assists and 0.9 steals per game (42 games) in 2010-11 for Mallorca in Spain.
- Axton was also selected to the Jersey Shore Invitational all-star team in April 2005.



- Averaged 13.8 points, 9.0 rebounds, 1.5 assists and 0.9 steals per game (25 games) in 2010-11 for Forssan Koripojat in Finland.
- Averaged 15.5 points, 9.4 rebounds and 1.8 assists per game in 2009-10 for BC Nokia in Finland.





Matt Nelson




**Alvin Snow** 



**Brendon Merritt** 



Josh Barnard




Chris Hester



T.J. Williams





Aaron Olson

Chris White

Ryan Hansen

Deon Williams

Matt Nelson (2004-05) - WBC Raiffeisen Wels (Austria-A Budesliga); Aguas de Valencia-Gandia Basquet (Spain)

Alvin Snow (2001-02-03-04) – Seattle Flight (USA-IBL); Sigal Prishtina (Kosovo-SuperLeague); Washington Rampage (ABA); Royal Hali Gaziantep Buyuksehir Belediye (Turkey-TBL); Kryvbasbasket-Lux Kryvyi RlH (Ukraine-Superleague); Trabzonspor Basketbol (Turkey-TBL); Helios Domzale (Slovenia-Liga UPC); New Jersey (USA-USBL); Apoel (Cyprus-A1); Elitzur Ashkelon (Israel-Premier League); Trier (Germany-1.Bundesliga); Pinar Karsiyaka (Turkey-TBL); Metros De Santiago (Dominican Rep.-LIDOBA); Skk Kotwica Kolobrzeg (Poland-DBE)

- Averaged 10.5 points, 3.0 assists, 3.0 rebounds and 1.0 steals per game (27 games) in 2010-11 for Trabzonspor in Turkey.
- Averaged 12.7 points, 2.2 assists and 1.5 steals per game in 2008-09 for Helios Domzale.
- Snow also attended mini-camps with the Portland Trailblazers and Atlanta Hawks, and was drafted by the Idaho Stampede in the second round (15th pick overall) of the Continental Basketball Association draft. He then was selected to play in the National Basketball Developmental League.

Brendon Merritt (2003-04) - BBC Nyon (Switzerland-LNA); 08 Stockholm (Sweden-Basketettan)

Josh Barnard (2004) – *Tacoma Tide (USA-IBL)* 

Chris Hester (2002-03) – Kouvot Kouvola (Finland-Korisliiga); Karhu Kauhajoki (Finland-Korisliiga); Pyrinto Tampere (Finland-Korisliiga); Team Componenta Karkkila (Finland-Korisliiga); SG Braunschwieg (Germany-2.Bundesliga North); Porvoon Tarmo (Finland-Korisliiga); Rotterdam Challengers (Holland-Eredivisie)

- Averaged 13.6 points, 6.5 rebounds and 2.0 assists per game (42 games) in 2012-13 for Kouvot Kouvola.
- Averaged 19.7 points, 5.6 rebounds and 1.7 assists per game in 2009-10 for Pyrinto Tampere.

T.J. Williams (2002-03) - Bellingham Slam (USA-ABA)

Aaron Olson (2000-01) – New Zealand Breakers (Australia-ABA); Auckland Stars (New Zealand-NBL); Aanekosken Huima (Finland-1st Division); Harbour Heat (New Zealand-NBL)

• In October 2006 he played in his 100th-straight game for the Breakers, scoring 40 points in one game during the 2004-05 season. Olson also represented New Zealand in the 2004 Summer Olympics.



• Played in the 2003 Korean KBL All-Star Game after averaging 13.9 points and 8.3 rebounds.

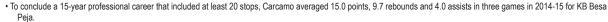
Ryan Hansen (1999-00) -Tacoma Thunder (NABL) (USA-IBL)

Deon Williams (1998-99-00) – Sporting Feytroun (Lebanon-Div.A); Al Maseerah (Saudi Arabia-D1); Paisas Caba San Lucas (Mexico-CIBACOPA); Al Shabab (United Arab Emirates-D1); Al Hurriya (Syria-D1); Sporting Feytroun (Lebanon-Div.A); Al Shabab (United Arab Emirates-D1).

Averaged 6.5 assists in both the 2005-06 and 2006-07 seasons in Lebanon. In 2002 he averaged 37.5 points (high of 66), eight rebounds, eight assists and two steals in Mexico.







- Averaged 18.3 points, 7.7 rebounds, 3.1 assists and 1.2 steals in 2012-13 for Israel.
- Also played for the Belize National Team and the Harlem Globetrotters.
- Averaged 13.5 points, 6.3 rebounds and 2.0 assists per game in four games for Belize in July 2010.

Shannon Taylor (1998-99) — Yakama Sun Kings (USA-CBA); Zonkeys de Tijuana (Mexico-Cibacopa); Sacramento Heatwave (USA-ABA); Jamestown Buffalo City Thunder (USA-MBA); New Jersey Shorecats (USA-USBL); Fresno Heat Wave (USA-ABA)

Karim Scott (1997-98) - Kern County Vipers (USA-XBL); Lappeenranta NMKY (Finland-Korisliiga)


Luke Egan (1994-95-96-97) – Hume City Broncos (Australia-State League); Ringwood Hawks (Australia-ABA); Eltham Wildcats (Australia-State League); Werribee Devils (Australia-State League); Hume City Broncos (Australia-State League); Melbourne Tigers (Australia-State League); Brisbane Bullets (Australia-NBL)

• With 20 years as a professional in Australia through the 2018 season, Egan played 19 games for Hume City during the 2016 season and averaged 11.2 points, 4.9 rebounds

- With 20 years as a professional in Australia through the 2018 season, Egan played 19 games for Hume City during the 2016 season and averaged 11.2 points, 4.9 rebounds
  and 2.9 assists. He sank 45.3 percent of his shots (53-of-117) from inside the arc and 37.5 percent (27-of-72) from the 3-point line.
- Egan averaged 11.3 points, 5.0 rebounds and 2.3 assists in 22 games in the 2015 season (March-July) for Hume City, then averaged 9.9 points, 4.9 rebounds and 2.9 assists in 2016. In 21 games in 2017 he upped those averages to 17.4 points, 6.9 rebounds, 1.7 assists and 1.1 steals.

Ronn McMahon (1989-90) – Yakima Sun Kings (USA-CBA); Canadian National Team

 $\textbf{Greg Trygstad} \ (1990) - \textit{VFL Astrostars Bochum (Germany-ProB)}; \ \textit{Bochum (Germany-Regionalliga)} \\$ 



Alex Carcamo



Shannon Taylor




Karim Scott



Luke Egan



Ronn McMahon



**Greg Trygstad** 



### 'HOT ROD" PLAYS 3 SEASONS WITH PACERS AFTER 7 YEARS & 500 GAMES WITH PISTONS

fter more than 500 games with the Detroit Pistons, Rodney Stuckey concluded his third After more than 500 games with the DBA overall – in the 2016-17 season.

Making Eastern Washington University history every step of the way, Stuckey had his dream of playing professional basketball realized on June 28, 2007. That day, the Detroit Pistons of the National Basketball Association selected Stuckey as the 15th pick overall in the NBA Draft at Madison Square Garden in New York City.

He made his NBA debut in the 2007 Summer League in Las Vegas, Nev., helping the Pistons to a 4-1 record with averages of 30.6 minutes, 19.0 points, 4.0 rebounds, 2.6 1.2 steals per game. But he injured his hand during the preseason

and missed the first 25 games of the regular season. He finally made his NBA debut on Dec. 21, 2007, and his first start in the NBA was on March 1, 2008, in a 103-73 victory over the Los Angeles Clippers.

He was impressive as a rookie, earning second team NBA All-Rookie Team honors as selected by the league's head coaches. He finished his first season with averages of 19.8 minutes, 7.8 points and 2.9 assists per game as the Pistons advanced to the Eastern Conference Finals where they lost to eventual NBA champion Boston. His minutes increased in the playoffs as he averaged 8.2 points and 3.4 assists, while making 87.9 percent of his free throws, in 17 playoff games.

In his second season in 2008-09, Stuckey started 65 of 79 games, averaging 31.9 minutes, 13.4 points, 4.9 assists, 1.0 steals and 3.5 rebounds. In his third season, he was a starter in all but six of the 73 games he played and averaged 34.2 minutes, 16.6 points, 4.8 assists, 1.4 steals and 3.8 rebounds. In the 2010-11 season – his fourth - he started 54 of 70 games and averaged 15.5 points, 3.1 rebounds, 1.1 steals and a career-high 5.2 assists. In 2011-12 - his fifth season as a pro - Stuckey started 48 of 55 games and averaged 14.8 points, 2.6 rebounds, 0.8 steals and a 3.8

assists. His sixth NBA season in 2012-13 ended with him starting 24 of 76 games and averaging 11.5 points, 3.6 assists, 2.2 rebounds and 0.7 steals. In his seventh and final campaign with the Pistons, Stuckey averaged 13.9 points, 2.1 assists, 2.3 rebounds and 0.7 steals.

In 2014-15 - his eighth season as a pro and first with the Indiana Pacers - Stuckey averaged 12.6 points, 3.5 rebounds, 3.1 assists and 0.8 steals per game in 71 games (36 starts). Stuckey signed a new 3-year, \$21 million contract with the Pacers on July 21, 2015.

In his ninth season in 2015-16, he averaged 8.9 points, 2.7 rebounds and 2.4 assists in the regular season before playing in the playoffs for the first time in seven seasons. He averaged 6.3 points, 2.1 rebounds and 2.0 assists in a seven-game playoff loss to Toronto. Stuckey, who missed 19 games in January and February with an ankle sprain, had season highs of 23 points

Because of injuries, he played in only 39 games in 2016-17 -- his 10th season in the NBA -- and averaged 7.2 points, 2.2 rebounds and 2.2 assists. A strained patellar tendon led to his being waived by the Pacers on March 29, 2017.

Stuckey is EWU's highest draft pick ever (three through 2018-19), and at the time was the second-highest selection in the now more than 50-year history of the Big Sky Conference Eastern's only previous NBA draftee before Studkey was Ron Cox, a sixth-round draft choice by the Cleveland Cavaliers in 1977. Although he never played a game in the NBA, Cox was EWU's all-time leading scorer for nearly 40 years with 1,741 points, as Stuckey finished fourth in school history at the time with 1,438 points. Tyler Harvey was picked in the second round by Orlando in the 2015 draft (51st overall) after a three-year career in which he surpassed Stuckey with 1.564 points.

The only other first-round draft choice in the history of the Big Sky Conference was Michael Ray Richardson from Montana. He was the fourth pick overall by the New York Knickerbockers in 1978. In 2012, Damian Lillard of Weber State was drafted as the sixth pick overall by Portland

A 2004 graduate of Kentwood High School in Kent, Wash., Stuckey was an All-American at Eastern - both athletically and academically - after averaging 24 points per game in each of his two seasons. He helped EWU win 30 games in two seasons and had a 3.34 grade point average

Stuckey's 2007-16 10-Year NBA Totals . . .

Regular Season

GS MPG FG% 3P% RPG APG PPG FT% SPG 651 302 27.5 .300 2.9 12.6 .824 3.6 0.9

Playoffs (2008 & 2009 & 2016)

GS MPG FG% 3P% **RPG** APG SPG PPG 6 22.6 .382 .840 2.0 3.8 0.8 8.7

Career High Points: 40 Detroit vs. Chicago on Dec. 23, 2008.

Career High Rebounds: 14 Indiana vs. Portland on Dec. 13, 2014.

Career High Assists: 14 Detroit vs. Toronto on March 16, 2011 and Detroit vs. Cleveland on April 11, 2011.

Career High Steals: 5 Detroit at Cleveland on Dec. 23, 2013 and Detroit at Utah on Nov. 21, 2009.

Career High Minutes Played: 50 Detroit at Houston on March 19, 2009.

#### STUCKEY'S EWU CAREER SUPERLATIVES, RECORDS & RANKINGS (at the time)

Career Games: 59

Points: 1,438 (4th in EWU history . . .

23 from the 3rd position held by Dave Hayden)

Scoring Average: 24.37 (3rd in Big Sky history; SCHOOL RECORD)

Assists: 283

Assists Average: 4.80 (24th in BSC history; 4th at EWU)

Steals: 137 (4th in EWU history)

Steals Average: 2.32 (11th in BSC history; 2nd at EWU)

Free Throws Made: 386 (SCHOOL RECORD)

Free Throws Attempted: 479 (2nd in EWU

history)

Free Throw Percentage: .806 (5th in EWU history)

Games 10+ Scoring: 58

Games 20+ Scoring: 41

Games 30+ Scoring: 15 (SCHOOL RECORD)

Games 5+ Assists: 33

Games 4+ Steals: 15

EWU Leader in Scoring: 52 games

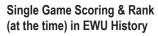
EWU Leader in Assists: 37 games

EWU Leader in Steals: 35 games

EWU Leader in Rebounds: 10

games

EWU Leader in Blocked Shots: 4 games



(School-record total of 15 30-point games. The previous record was six set by David Peed from 1988-90)

1. - 45 - Northern Arizona (1-5-06)

5. - 38 - Portland State (3-4-06)

8. - 36 - Portland State (2-10-07)

8. - 36 - Montana (1-28-06)

16. - 34 - Weber State (2-7-07) 16. - 34 - Boise State (12-29-05)

23. - 33 - Lewis-Clark St. (11-18-06)

27. - 32 - CS Northridge (12-3-06)

31. - 31 - Sacramento State (1-25-07)

31. - 31 - Northern Colo. (1-20-07) 31. - 31 - Washington (11-24-06)

31. - 31 - Portland State (1-14-06)

37. - 30 - UC Santa Barbara (2-17-07) 37. - 30 - Eastern Oregon (11-29-06)

37. - 30 - UC Riverside (12-10-05)



### Rodney Stuckey's Eagle Basketball & NBA Highlights



• Former Eastern Washington University men's basketball All-American and eventual 10-year NBA veteran Rodney Stuckey had his EWU jersey retired in ceremonies that took place on Sunday, Jan. 11, 2008, at Reese Court in Cheney, Wash. The 2008-09 season would have been Stuckey's senior season at EWU had he played all four seasons.

• After being selected by the Detroit Pistons 15th overall in the 2009 NBA Draft, he became EWU's highest draft pick ever and the second-highest in the history of the Big Sky Conference at the time. He played seven NBA seasons for the Pistons – earning All-Rookie honors in the 2009-10 season – and played the last three years of his NBA career for the Indiana Pacers.

- All-American at Eastern both athletically and academically after averaging 24 points per game in his career. He helped EWU win 30 games.
- As a sophomore, he ranked seventh in NCAA Division I in scoring with an average of 24.6 points per game. He was eighth as a freshman with a 24.2 average.
- As both a freshman and sophomore, he was given honorable mention All-America honors by the Associated Press.

 With a 3.34 cumulative grade point average, he was a third team selection on the 2007 ESPN The Magazine Academic All-America team and twice received All-District VIII honors.

- In just two seasons, he broke 10 school records and scored a total of 1,438 points. He had nine games with at least 30 points (out of 59 career games).
- He was a preseason candidate for the John R. Wooden Award in the 2006-07 season.
- In his freshman season, Collegeinsider.com voted Stuckey its National Freshman of the Year.
- Big Sky Conference MVP and Freshman of the Year in 2005-06.





#### **EASTERN WASHINGTON UNIVERSITY CAREER HIGHS & STATISTICS**

Points - 45 vs. Northern Ariz. 1/5/05. Rebounds - 9 vs Cal State Fullerton 2/18/06. Assists - 10 vs. Idaho St. 2/22/07, Weber State 1/27/07, Northern Colo. 1/4/07 & Pacific Lutheran 11/19/05. Steals - 7 vs. Idaho 12/21/06 & Cal Poly 12/23/05.

Year	GP G	S	Min	Avg	FG	FGA	Pct	FG	FGA I	Pct	FT	FTA	Pct	Off	Def	Tot	Avg	PF	FO	Ast	то	Blk	Stl	Pts	Avg
2005-06	30 3	30	990	33.0	250	510	.490	55	148 .3	372	171	225	.760	32	112	144	4.8	75	1	123	107	8	66	726	24.2
2006-07	29 2	29	965	33.3	227	501	.453	43	161 .2	267	215	254	.846	35	100	135	4.7	68	0	160	98	9	71	712	24.6
TOTAL	59 5	9 1	1955	33.1	477	1011	.472	98	309 .3	317	386	479	.806	67	212	279	4.7	143	1	283	205	17	137	1438	24.4



### Magician on the Court, Tyler Harvey Drafted in NBA by Orlando

# Former Eagle megastar is chosen in the second round as the 51st pick overall

fter performing his magic act at Reese Court for three seasons, Tyler Harvey made the transition from Eagle to professional.

Now playing professionally overseas, the former Eagle sharpshooter was selected by the Orlando Magic in the second round as the 51st pick overall of the National Basketball Association Draft on June 25 in Brooklyn, N.Y.

In his first taste of the NBA during the Orland Pro Summer League, Harvey led the Magic's Blue summer squad with 24 points and five assists in his first start in their 91-85 loss to the Indiana Pacers. He made 4-of-7 from three-point range in the game, and averaged 10.6 points, 2.0 assists and 1.4 rebounds in the five total games he played.

He then played the 2015-16 season for the Erie Bay Hawks in the NBA Developmental League, and averaged 11.9 points, 2.4 rebounds and 1.5 assists per game in 37 games. He made 80-of-231 3-pointers for 34.6 percent, and 54-of-68 free throws

for 79.4 percent. He led Erie to an improbable 125-120 victory over the Texas Legends on Dec. 29, 2015, when he made

nine 3-pointers in the fourth quarter and two overtimes.

He finished with 29 points as the Bay Hawks ralllied from a 22-point deficit entering the fourth quarter.

Harvey elected to skip his senior season at Eastern

for the chance to play in the NBA. After declaring for the draft on April 1, Harvey had workouts with

many NBA teams, and also participated in the National Basketball Association Draft Combine in Chicago from May 12-17.
Harvey was a walk-on to the Eastern program in the fall of 2011 EWU head coach Jim

Hayford's first year as head coach. After a redshirt season and playing sparingly in EWU's first 13 games, he was a high-scoring mainstay for the Eagles in the final 71 games of his 84-game career (67 as a starter). He led NCAA Division I in scoring (23.1) and 3-pointers made per game (4.00) in the 2014-15 season.

Rodney Stuckey, who spent 10 seasons in the NBA, was drafted 15th overall by the Detroit Pistons in the 2007 NBA Draft, where he spent his first seven seasons as a pro before moving to the Indiana Pacers for the 2014-15 season. Besides Stuckey, Ron Cox is the only previous NBA draftee from Eastern. He was a sixthround draft choice by the Cleveland Cavaliers in 1977, but did not play in a regular season NBA game because of reconstructive surgery his left ankle.

Harvey was the first Big Sky Conference draft choice since Weber State's Damian Lillard was selected sixth overall by the Portland Trailblazers in the first round in 2012.

Because of Harvey's early departure, Cox remained Eastern's all-time leading scorer a bit longer. He had 1,741 points from 1974-77, with Harvey right behind with 1,564. Stuckey scored 1,438 in two seasons, including 726 in 2006 to set the school record broken by Harvey with 738 in the 2014-15 season. That was broken three seasons later by Bogdan Bliznyuk with 741. The career record fell in 2015-16 when Venky Jois finished with 1,803 points, and then Bliznyuk broke that with a Big Sky record of 2,169 points.

#### More About Harvey . . .

- Tyler Harvey was selected by Associated Press as an honorable mention All-America selection after his record-breaking season as the leading scorer in NCAA Division I. He became the third player in EWU's 32 seasons as a member of NCAA Division I to earn honorable mention All-America honors from Associated Press. Alvin Snow was the first in 2004, and Rodney Stuckey was chosen in 2006 and 2007.
- He was also a repeat member of the National Association of Basketball Coaches All-District 6 squad – earning first team accolades after second team honors as a sophomore.
- Harvey was also one of 16 finalists for the Jerry West Shooting Guard of the Year, and is also one of 31 finalists for the Lou Henson Award given to the nation's top mid-major player. As a result, he was recognized on the Lou Henson All-America team.
- In addition, Harvey was a first team selection on the All-Big Sky Conference team for the second-straight season. He helped the Eagles close the year 26-9 on the season after finishing 14-4 in the Big Sky Conference to share the regular season title with Montana. Eastern swept through three games in the Big Sky Conference Tournament to garner the school's second NCAA Tournament appearance in school history. The Eagles finished with program bests for victories overall (26), in the Big Sky (14), on the road (11) and in non-conference play (9) in 32 seasons as a member of NCAA Division I.
- Harvey was selected as a first team selection on the 2014-15 Academic All-America® team for NCAA Division I as selected by the College Sports Information Directors of America (CoSIDA). Harvey was one of five players to be named to the first team, and is EWU's initial first team selection in school history. He had a 3.60 grade point average as a communications studies major. On Feb. 25, 2015, Harvey was the recipient of a "Keeper of the Dream" award from EWU's Africana Studies department.
- Harvey led NCAA Division I in scoring (23.1 points per game) and 3-pointers per game (4.00), and was 14th in 3-point shooting percentage (43.1 percent) and 44th in free throw percentage (.852).
- Harvey closed the year with Big Sky and EWU single season records for season 3-pointers with 128. His 738 points were a school record and ranked fourth in league history at the time.
- In addition, Harvey was selected as the MVP of the Big Sky Conference Tournament after averaging 23.0 points, 2.7 assists and 2.0 steals per game in three games while making 10-of-24 3-point shots (41.7 percent) and 22-of-43 overall (51.2 percent).
- In equaling the Big Sky Tournament record with 42 points against Idaho, Harvey had his fifth game of the season and 11th of his career with at least 30 points, and his 40th-straight game scoring in double figures (snapped when he scored nine versus Sacramento State the next night). His 42 at the time ranked third in school history behind the 45 of Rodney Stuckey (versus Northern Arizona on 1/5/06) and 44 of David Peed (versus UC Irvine on 12/13/88). His 42 points tied the tourney record of 42 set by Anthony Johnson of Montana in 2010, and passed the 38 Stuckey had versus Portland State in 2006.

#### EASTERN WASHINGTON UNIVERSITY CAREER HIGHS & STATISTICS

Points - 42 Idaho 3/12/15 . Rebounds - 10 Idaho State 3/6/14. Assists - 8 Montana State 2/6/14, North Dakota 3/2/13 & Idaho State 3/6/14. Steals - 4 on four occasions. Blocks: 3 Sam Houston State 2/23/13. FG Made: 13 Northern Arizona 2/15/14 & Idaho 3/12/15. FG Attempts: 23 Weber State 3/7/15. 3FG Made: 10 Northern Colorado 2/1/14. 3FG attempts: 16 Northern Arizona 2/15/14. FT Made: 20 Southern Utah 1/23/14. FT Attempts: 20 Southern Utah 1/23/14.

GP GS Min Avg 295 14.0 FG FGA Pct FG FGA Pct Stl Pts FT FTA Pct Off Def Tot Ast 23 53 .434 21 4 295 14.0 31 31 1158 37.4 2.3 31 84 15 35 2012-13 21 66 3 9 149 58 111 .523 10 23 .435 8 40 48 7.1 206 465 .443 109 252 .433 156 174 .897 4.2 0 677 21.8 2013-14 108 129 20 49 2014-15 32 1182 36.9 230 490 .469 128 297 .431 150 176 .852 96 3.6 82 64 738 23.1





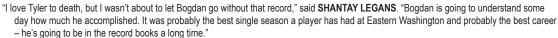
A record more than two months in the making, Bogdan Bliznyuk set a new NCAA Division I single season record for consecutive free throws made on March 3, 2018, in EWU's regular season finale against Northern Arizona at Reese Court. Bliznyuk made all six of his free throws, including a pressure-packed, recordbreaking pair with 3:46 left in the Senior Day game to give him 74 and break the NCAA Division I single season record of 73 set by Gary Buchanan from Villanova over a 21-game stretch in the 2000-01 season. His 74th is pictured. Bliznyuk sank his first three versus Portland State on March 8 before missing, ending the record at 77 in a span of 18 games dating back to EWU's game at North Dakota on Dec. 31, The Big Sky Conference MVP finished 78-of-79 during conference play (98.7 percent), but came up short of the career record of 85-straight free throws between Feb. 15, 2001, and Jan. 18, 2003, by Darnell Archey from Butler during a 57-game stretch. Bliznyuk finished the year making a school-record 90.2 percent to rank second in the Big Sky and 12th in Division I, and his career mark of 84.0 percent ranked third at EWU all-time.

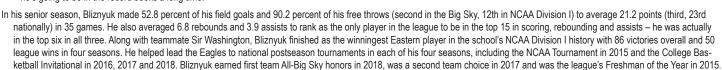
#### In 55 Years of the Big Sky Conference, 2,169 Points by Bogdan Bliznyuk is No. 1

BOGDAN BLIZNYUK was the 2017-18 Big Sky Conference MVP, a first team All-District 6 selection by the Natonal Association of Basketball Coaches (NABC) and an honorable mention All-America selection by Associated Press. He finished his career with 2,169 points, passing the record of 2,102 set by Orlando Lightfoot from Idaho in three seasons from 1991-94. Bliznyuk achieved the record on March 9 in a 32-point effort in the semifinals of the Big Sky Conference Tournament. "It's definitely an honor and there have been a lot of great players in this conference," said Bliznyuk after the record fell.

Bliznyuk was just the fifth player in the then 55-year history of the league to hit the 2,000-point mark. But his record lasted just 316 days before being broken by Montana State's Tyler Hall (2,518). Hall broke the record on EWU's home court in Cheney on Jan. 19, 2019, but EWU won the game 85-81.

In his 138th and final game of his career, Bliznyuk tied EWU's single season scoring record with 50 seconds left, then broke it with a 3-pointer on the last shot of his illustrious career with 20 ticks remaining. Bliznyuk, the Big Sky's all-time leading scorer with 2,169 points, finished with 741 as a senior to rank sixth in league history and break the previous school record of 738 set three years earlier by Tyler Harvey. In setting a total of 16 school records, Bliznyuk scored 27 points in the 138th and final game of his career – the 44th time he scored at least 20 and his 100th double-digit performance. He closed his career with the NCAA Division I single season free throw record with 77-straight makes, three league marks, nine Big Sky Tournament records, 16 school records and the utmost respect from his head coach.





Bliznyuk had two games of at least 40 points and 13 with at least 30, including the school record scoring total of 45 set as a junior. He had 10 or more rebounds 20 times and double figures in assists on three occasions, with 21 total double-doubles (17-4 record). Plus, he had the lone triple-double in school history as a sophomore. On nine other occasions an Eastern player has flirted with a triple-double (within a combined total of three rebounds and/or assists), including four by Bliznyuk, three by Drew Brandon and one each by Rodney Stuckey and Justin Crosqile.



#### **EASTERN WASHINGTON UNIVERSITY CAREER HIGHS & STATISTICS**

Points: 45, Portland State - 2/4/17; Rebounds: 15, Idaho - 1/31/15 & Southern Utah 3/1/18; Assists: 11, Denver - 11/26/16; Steals: 5, Southern Utah - 1/21/17 & Portland State - 1/28/16 & George Fox - 11/15/15; Blocks: 4, Portland State - 1/28/16; FG made: 15, Sacramento State - 2/1/18; FG attempts: 29, Portland State - 2/4/17; 3FG made: 6, at Northern Arizona - 2/4/16; FT made: 17, Portland State - 2/4/17; FT attempts: 20, Portland State - 2/4/17.

Year	GP GS	Min	Avg	FG	FGA	Pct	FG	FGA Pct	FT	FTA Pct	Off	Def	Tot	Avg	PF	FΟ	Ast	TO	Blk	Stl	Pts	Avg
2014-15	35 0	665	19.0	112	191	.586	24	43 .558	57	72 .792	45	96	141	4.0	84	1	39	47	14	19	305	8.7
2015-16	34 32	1128	33.2	148	331	.447	43	121 .355	83	104 .798	55	175	230	6.8	105	5	102	85	24	42	422	12.4
2016-17	34 34	1251	36.8	251	529	.474	38	120 .317	161	196 .821	36	186	222	6.5	92	4	136	104	7	36	701	20.6
2017-18	35 35	1228	35.1	265	502	.528	45	113 .398	166	184 .902	33	205	238	6.8	83	1	137	119	10	29	741	21.2
TOTAL	138 101	4272	31.0	776	1553	.500	150	397 .378	467	556 .840	169	662	831	6.0	364	11	414	355	55	126	2169	15.7



#### Players Drafted Into the NBA

1977 Ron Cox - Cleveland 6th round (121st)

2007 Rodney Stuckey - Detroit 1st round (15th)

2015 Tyler Harvey - Orlando 2nd (51st)

#### Selected to Play in Portsmouth Invitational Pre-NBA Draft Tournament

2018 Bogdan Bliznyuk 2017 Jacob Wiley

NCAA Division I

### Honors Won By Eastern Players

NABC All-Star Game (held in conjunction with Final Four) 2018 Bogdan Bliznyuk

#### **Associated Press All-America**

2004 Alvin Snow (honorable mention)

2006 Rodney Stuckey (honorable mention)

2007 Rodney Stuckey (honorable mention)

2015 Tyler Harvey (honorable mention)

2017 Jacob Wiley (honorable mention)

2018 Bogdan Bliznyuk (honorable mention)

#### Collegeinsider.com All-America

2007 Rodney Stuckey

Collegeinsider.com Freshman of the Year

2006 Rodney Stuckey

Fox Sports Mid-Major Freshman of

#### the Year

2006 Rodney Stuckey

#### College Sports Madness Mid-Major All-America

2017 Jacob Wiley (honorable mention)

2018 Bogdan Bliznyuk (third team)

#### Collegeinsider.com Mid-Major All-America

2006 Rodney Stuckey

2007 Rodney Stuckey

#### Fox Sports Mid-Major All-America

2006 Rodney Stuckey (2nd team)

2007 Rodney Stuckey (1st team)

### Before Signing With the Brooklyn Nets in the NBA, Jacob Wiley Receives AP Honorable Mention All-America Honors in His Only Season as an Eagle

JACOB WILEY was the best kind of a "one-and-done" college basketball player, and received a contract in the National Basketball Association to cap it. The graduate transfer concluded an incredible senior season when he was named by Associated Press as an honorable mention All-America selection in the 2016-17 season. He became just the fourth Eagle to earn that honor in 34 seasons as a member of NCAA Division I.

Less than a month after the conclusion of the season, Wiley was married on April 8, then headed for Portsmouth, Va., for the 65th-Annual Portsmouth Invitational Tournament. The PIT featured 64 of the nation's top college seniors competing in a four-day, 12-game event in front of team representatives throughout the National Basketball Association. The 2012 tournament took place April 12-15 at Churchland High School, and Wiley averaged 27.2 minutes, 17.3 points, 9.3 rebounds and 1.7 blocks in three games.

His performance in Portsmouth opened the door for numerous workouts with NBA teams in preparation for the NBA Draft. Although he was not chosen, he signed a two-way contract to play with the Brooklyn Nets and the team's NBA G League affiliate, the Long Island Nets. He averaged 6.6 minutes per game in his five games with Brooklyn, scoring four points and grabbing 11 rebounds. He scored all four of the points and eight of the rebounds in 21 minutes of action against Denver on Nov. 7, 2017. He made his regular season NBA debut versus Denver on Oct. 29, 2017. He then averaged 7.8 points, 3.8 rebounds and 1.1 assists for Long Island, including a season-high 20 in his first game on Nov. 16, 2017. Wiley scored in double figures five times, and had a season-high seven rebounds on Jan. 2, 2018. Wiley also played with the Nets during the 2017 NBA Summer League, averaging 15.6 minutes, 2.5 points, 4.5 rebounds and 0.5 blocked shots in the team's four games in Las Vegas. A foot injury ended his 2017-18 season and subsequently he was released, but he played in the 2018 NBA Summer League in Las Vegas for the Dallas Mavericks. He played most of the 2018-19 season in Australia and is now playing in Greece.

Wiley was selected as the MVP of the Big Sky Conference in his lone season as an Eagle, and went on to earn first team All-District 6 honors from the National Association of Basketball Coaches, and was a Mid-Major All-American as a finalist for the Lou Henson Award presented by Collegeinsider.com. Wiley made Big Sky as a senior by becoming just the second player in league history to score at least 639 points and have at least 303 rebounds in a single season in the league's 54-year existence. He finished with totals of 694 and 309, respectively, and no other player in league history has coupled that with at least 58 blocks (Wiley finished with 94 to come one shy of the league record) or a shooting percentage of at least .621 (Wiley finished at .643). Montana's Larry Krystkowiak (now head coach at Utah) is the other player to have at least 639/303 in the same year, and he had 709 points and 364 rebounds in the 1985-86 season.

Wiley finished the season ranked sixth in NCAA Division I in field goal percentage (.643), eighth in blocked shots (2.76 per game), 29th in scoring (20.4), 48th in rebounds (9.1) and 112th in free throw percentage (.828). En route to earning league MVP honors, he led the Big Sky in field goal percentage, rebounds and scoring, and was sixth in scoring. In league-only statistics, Wiley led in scoring (24.6),



#### Rivals.com Mid-Major All-America

2006 Rodney Stuckey (2nd team)

2007 Rodney Stuckey (1st team)

#### **NABC All-District**

2006 Rodney Stuckey (1st team)

2007 Rodney Stuckey (1st team)

2014 Tyler Harvey (2nd team)

2015 Tyler Harvey (1st team)

2015 Venky Jois (1st team)

2016 Austin McBroom (1st team)

2016 Venky Jois (2nd team)

2017 Jacob Wiley (1st team)

2017 Bogdan Bliznyuk (2nd team)

2018 Bogdan Bliznyuk (1st team)

2020 Mason Peatling (1st team) 2020 Jacob Davison (2nd team)

2021 Tanner Groves (1st team)

#### **USBWA All-District 9**

2007 Rodney Stuckey (1st tm.)

#### **Wooden Award Candidate**

2007 Rodney Stuckey

-- One of 50 players selected nationally

#### Jerry West Shooting Guard of the Year Finalist

2015 Tyler Harvey

-- One of 16 players selected nationally

#### Lou Henson Award Finalist (top mid-major player) & Mid-Major All-America Team

2015 Tyler Harvey

-- One of 31 players selected nationally 2017 Jacob Wiley

-- One of 30 players selected nationally 2018 Bogdan Bliznyuk

-- One of 40 players selected nationally

2021 Tanner Groves

-- One of 40 players selected nationally

#### **Inland Northwest Male Amateur** Athlete of the Year

2007 Rodney Stuckey

- Only the second time an EWU athlete earned the award (Scott Garske, football, 1973; Since then, J.C. Sherritt, football, won in 2010; Bo Levi Mitchell, football, won in 2011; Brandon Kaufrman, football, won in 2012; and Cooper Kupp, football, won in 2015

#### **USBWA Oscar Robertson National Player of the Week**

2015 Tyler Harvey

2016 Austin McBroom

2017 Jacob Wiley

#### Dick Vitale National Player of the Week

2017 Jacob Wiley

#### NCAA.com National Player of the Week

2017 Jacob Wiley

#### **College Sports Madness National** Mid-Major Player of the Week

2017 Jacob Wiley (2 times)

#### **Rivals.com National Freshman of** the Week

2006 Rodney Stuckey

#### **CBS SportsLine National** Freshman of the Week

2006 Rodney Stuckey

#### Compaq College Basketball Play of the Year Award

2000 Ryan Hansen

#### **NABC District 13**

#### Coach of the Year Award

2000 Steve Aggers

#### Collegeinsider.com Coach of the Year (Big Sky)

2001 Ray Giacoletti

#### All-Big Sky Conference

1990 David Peed

1998 Deon Williams

Karim Scott

Ryan Hansen

2002 Alvin Snow

Chris Hester

Alvin Snow

Chris Hester

#### First Team

Ronn McMahon

1991 Brian Sullivan

1993 Brad Sebree

1999 ShannonTaylor

2000 Deon Williams

2001 Chris White

Aaron Olson

2003 Marc Axton

2004 Marc Axton

Alvin Snow

**Brendon Merritt** 

2005 Marc Axton 2006 Rodney Stuckey

2007 Rodney Stuckey

Paul Butorac

2012 Cliff Colimon

2014 Tyler Harvey 2015 Tyler Harvey

Venky Jois

2016 Venky Jois Austin McBroom

2017 Jacob Wiley

2018 Bogdan Bliznyuk

2020 Mason Peatling

2021 Tanner Groves Kim Aiken Jr.

Australian VENKY JOIS had a school-record 1,803 points (13th in Big Sky Conference history) in his 122-game career, with 1,015 rebounds (third in school history, fifth in league history) and 240 blocked shots (school record and second all-time in the Big Sky behind the record of 247). He also broke school records his senior season (2015-16) for field goal accuracy (67.9) percent) and dunks (61), and also left as the school's career leader in games started (120), dunks (159), blocked shots per game (2.0) and free throws attempted (660). Another school record - for a total of 10 - was set during his junior campaign when he had 69 blocked shots (record 2.2 per game). Jois was only the third player at the time in the then 53-year history of the Big Sky Conference to have more than 1,600 points and 900 rebounds in his career. The only other players in league history to have more than 1,600 points and 900 rebounds are Larry Krystkowiak (Montana, 1983-86, 2,017 points, 1,105 rebounds, 3,122 total) and Steve Hayes (Idaho State, 1974-77, 1,933 points, 1,147 rebounds, 3,080 total). For total points/rebounds, Jois was fourth all-time with a total of 2.818. He earned All-Big Sky Conference honors all four years as an Eagle - first team as a junior and senior, and honorable mention as a sophomore and freshman. He was the league's Freshman of the Year in the 2012-13 season. He was also honored twice on the National Association of Basketball Coaches Association All-District 6 squad, earning first team honors as a junior and second team as a senior. He was also an All-Tournament choice at the the 2015 Big Sky Conference Tournament when Eastern won three games, including a comefrom-behind victory over host Montana to advance to the school's second NCAA Tournament.

Second Team

1989 David Peed

2008 Kellen Williams

2009 Benny Valentine

2011 Glen Dean

2017 Bogdan Bliznyuk

2019 Jesse Hunt Mason Peatling

2020 Jacob Davison

2022 Linton Acliese III Steele Venters

Third Team

2019 Jacob Davison

2020 Kim Aiken Jr.

Honorable Mention

1989 Ronn McMahon

1990 Brian Sullivan

Greg Trygstad

1995 Melvin Lewis

1997 Travis King

Karim Scott

1998 Shannon Taylor

Michael Lewis

1999 Deon Williams

2000 Chris White

2001 Jamal Jones 2002 Jason Lewis

2003 Brendon Merritt

2006 Deuce Smith Paul Butorac

2010 Glen Dean

2012 Collin Chiverton

2013 Venky Jois

2014 Venky Jois

2015 Drew Brandon

2018 Mason Peatling

Most Valuable Player

2004 Alvin Snow

2006 Rodney Stuckey

2017 Jacob Wiley

2018 Bogdan Bliznyuk

2020 Mason Peatling

2021 Tanner Groves

Defensive Player of the Year

2002 Alvin Snow

2021 Kim Aiken Jr.

Top Newcomer

1995 Melvin Lewis

2002 Chris Hester 2012 Collin Chiverton

Top Reserve

2021 Tyler Robertson

Freshman of the Year

2002 Marc Axton

2004 Matt Nelson

2006 Rodney Stuckey

2010 Glen Dean

2013 Venky Jois

2015 Bogdan Bliznvuk

2022 Ethan Price

Coach of the Year

1998 Steve Aggers

2000 Steve Aggers

2004 Ray Giacoletti

2015 Jim Hayford

2020 Shantay Legans

**BSC Tournament MVP** 

2004 Brendon Merritt

2015 Tyler Harvey

2021 Tanner Groves

**BSC All-Tournament** 

1990 Brian Sullivan

David Peed

2001 Chris White

Jamal Jones 2002 Chris Hester

Jason Lewis

2003 Marc Axton

Alvin Snow

Chris Hester

2004 Marc Axton

Alvin Snow

**Brendon Merritt** 

2006 Rodney Stuckey

2012 Cliff Colimon

2015 Tyler Harvey

Venky Jois

2017 Jacob Wiley 2018 Bogdan Bliznyuk

2019 Mason Peatling

Kim Aiken Jr.

2021 Tanner Groves

Jacob Groves

**BSC Players of the Week** 

1990 Ronn McMahon

David Peed

Brian Sullivan 1991 Dana Adams

Brian Sullivan

1992 Justin Paola

1993 Brad Sebree

1995 Melvin Lewis

1998 Shannon Taylor Karim Scott (2)

2000 Deon Williams

2001 Aaron Olson Chris White

Jamal Jones

2002 Alvin Snow

2003 Marc Axton

Alvin Snow (2)

**Brendon Merritt** 

2004 Marc Axton Alvin Snow

Brendon Merritt

2006 Rodney Stuckey (4)

2007 Rodney Stuckey (3)

2008 Kellen Williams

Adris DeLeon

2010 Brandon Moore

2012 Cliff Ederaine

Cliff Colimon 2013 Venky Jois

Martin Seiferth

2014 Tyler Harvey (2) Venky Jois

2015 Drew Brandon (3)

Tyler Harvey (3)

Venky Jois (2) 2016 Venky Jois

Austin McBroom

Felix Von Hofe

2017 Jacob Wiley (3) Bogdan Bliznyuk (2)

2018 Bogdan Bliznyuk (5)

2019 Jesse Hunt

Jacob Davison

2020 Mason Peatling (3) Jacob Davison (2)

2021 Tanner Groves (2)

Kim Aiken Jr. (2)

2022 Linton Acliese III (2)

**Academic Honors** 

**NABC Team Academic Excellence** 

2012-13 - Coach Jim Hayford

2013-14 - Coach Jim Havford

2014-15 - Coach Jim Hayford

2015-16 - Coach Jim Hayford 2016-17 - Coach Jim Hayford

2017-18 - Coach Shantay Legans

2018-19 - Coach Shantay Legans

2019-20 - Coach Shantay Legans

2020-21 - Coach Shantay Legans

2021-22 - Coach David Riley

- EWU has earned the award all 10 years it has existed

CoSIDA Academic All-America

**First Team** 

2015 Tyler Harvey

2020 Mason Peatling

Second Team

1982 Dave Henley

**Third Team** 

1981 Dave Henley 2007 Rodney Stuckey

CoSIDA Academic All-District VIII

2001 Aaron Olson

2002 Jason Humbert

2006 Rodney Stuckey

2007 Rodney Stuckey 2009 Benny Valentine

2015 Tyler Harvey

2016 Venky Jois

2020 Mason Peatling

**NABC Honors Court** 2008-09 Andy Genao, Benny Valentine

2012-13 Jordan Hickert, Kevin Winford

2013-14 Tyler Harvey, Daniel Hill,

Martin Seiferth

2014-15 Tyler Harvey, Daniel Hill,

Venky Jois, Fred Jorg 2015-16 Julian Harrell, Venky Jois

2016-17 Bogdan Bliznyuk, Julian Harrell, Mario Soto 2017-18 Cody Benzel, Bogdan Bliznyuk,

Grant Gibb, Ty Gibson,

With 115 3-pointers in his lone season as an Eagle, senior graduate transfer AUSTIN McBROOM finished No. 3 in Big Sky history at the time. McBroom had a 21.0 scoring average to rank as the fifth-best in school history at the time and his 692 total points were fourth. When including two previous collegiate stops, McBroom played in 130 games (76 as a starter) and had 257 career 3-pointers. McBroom came to EWU with 97 games and 45 starts worth of NCAA Division I experience at Saint Louis and Central Michigan. In his 130 career games, McBroom had per game averages of 23.6 minutes (3,062 total), 11.5 points (1,492), 2.4 assists (314), 2.0 rebounds (261), 0.8 steals (110) and 1.8 turnovers (238). His shooting overall, 40.0 percent from the 3-point arc (257-of-643), and 83.2 percent from the free throw line (313-of-376).





Benas Gricinuas, Jesse Hunt
2018-19 Steven Beo, Ty Gibson,
Jesse Hunt, Tyler Kidd,
Mason Peatling, Joshua
Thomas, Luka Vulikic
(7 were most in NCAA Division I)

2019-20 Kim Aiken Jr., Tanner Groves, Jack Perry, Mason Peatling 2020-21 Tanner Groves, Austin Fadal,

Michael Meadows, Jack Perry,
Casson Rouse, Jordan Veening

2021-22 Angelo Allegri, Imhotep George, Ellis Magnuson, Casson Rouse, Steele Venters

## V Foundation Comeback Award Finalist

2004 Brendon Merritt

#### NCAA Postgraduate Scholarship Award

2000 Ryan Hansen

#### Big Sky All-Academic

1988 Jeff Curtis, Mike King, Brian Sullivan1989 John Garrison, Brian Sullivan, Mike King

1990 Ronn McMahon, Brian Sullivan, John Garrison, Dan Dieffenbach

1991 Shawn DeLaittre, Kalu Dennis, John Garrison

1992 Shawn DeLaittre, Miguel Johnson, Justin Paola

1993 Troy LeBlanc, Donald Smith 1994 Carl Crider, Luke Egan,

Joshua Lewis, Brett Thompson 1995 Carl Crider, Adam Dean, Luke Egan,

Kevin Groves, Joshua Lewis

1996 Luke Egan, Kevin Groves

1997 Zac Claus, Karim Scott, Travis King

1998 Jason Humbert, Chris White, Zac Claus

1999 Alex Carcamo, Dennis Fitzgerald, Ryan Hansen, Marco Quinto, Darrell Walker

2000 Ryan Hansen, Aaron Olson2001 Clint Hull, Jason Humbert,Jason Lewis, Aaron Olson,

Chris White 2002 Marc Axton, Clint Hull, Jason Humbert, T.J. Williams

2003 Marc Axton, Danny Pariseau, T.J. Williams

2004 Eric Henkel, Matt Nelson, Danny Pariseau

2005 Jake Beitinger, Henry Bekkering, Eric Henkel, James Loe, Matt Nelson, Danny Pariseau, Tim Scheffler

2006 Henry Bekkering, Jake Beitinger, Matt Penoncello, Rhett Humphrey, Rodney Stuckey

2007 Rhett Humphrey, Brandon Moore, Matt Penoncello, Rodney Stuckey, Michael Taylor

2008 Gary Gibson

2009 Andy Genao, Gary Gibson,
Jeff Christensen, Benny Valentine
2010 Matthew Brunell, Glen Dean,

Jeffrey Forbes, Benny Valentine,

Kevin Winford

2011 Geoffrey Allen, Glen Dean, Cliff Ederaine, Rashano McRae, Kevin Winford

2012 Jordan Hickert, Tremayne Johnson, Kevin Winford

2013 Ivan Dorsey, Tyler Harvey, Jordan Hickert, Daniel Hill, Parker Kelly, Venky Jois, Frederik Jorg, Thomas Reuter, Kevin Winford

2014 Tyler Harvey, Daniel Hill, Venky Jois, Ognjen Miljkovic

2015 Bogdan Bliznyuk, Tyler Harvey, Venky Jois, Ognjen Miljkovic, Kyle Reid

2016 Bogdan Bliznyuk, Will Ferris, Ty Gibson, Julian Harrell, Jesse Hunt, Venky Jois

2017 Bogdan Bliznyuk, Ty Gibson, Jesse Hunt, Mason Peatling, Mario Soto, Luka Vulikic, Jacob Wiley

2018 Cody Benzel, Bogdan Bliznyuk, Ty Gibson, Benas Gricinuas, Jesse Hunt, Mason Peatling, Jack Perry

2019 Kim Aiken Jr., Austin Fadal, Ty Gibson, Tanner Groves, Jesse Hunt, Elijah Jackson, Tyler Kidd, Mason Peatling, Jack Perry, Luka Vulikic

2020 Kim Aiken Jr., Jacob Groves, Tanner Groves, **Ellis Magnuson**, Michael Meadows, Mason Peatling, Jack Perry, Tyler Robertson

2021 Kim Aiken Jr., Isaiah Amato, Austin Fadal, Tanner Groves, Jacob Groves, Ellis Magnuson, Michael Meadows, Jack Perry, Victor Radocaj, Tyler Robertson, Casson Rouse, Jordan Veening, Steele Venters

2022 Imhotep George, Casey Jones, Ellis Magnuson, Ethan Price

#### **NAIA Honors**

### NAIA All-America

First Team

1946 Irv Leifer 1947 Irv Leifer

1977 Ron Cox

Second Team

#### Second lear

1943 Irv Leifer

#### Third Team

1972 Randy Buss

1976 Ron Cox

1978 Paul Hungenberg

#### **Honorable Mention**

1969 Dave Lofton


1971 Randy Buss

1973 Dave Hayden 1974 Bernie Hill

1975 Ron Cox

1978 Gene Glenn

RON COX. who earned All-America recognition all four seasons he played basketball for Eastern, had his No. 30 jersey retired in ceremonies taking place March 8, 2014, at Reese Court in Cheney. Wash. Current **Detroit Piston** Rodney Stuckey is the only other Eastern player to have his jersey retired, and Cox's No. 30 now hangs next to No. 3. Formerly from nearby Coulee City, Wash., Cox played four seasons for the



Eagles from 1973-77. He had record totals of 1,741 points and 1,273 rebounds in leading Eastern to a 77-30 record and three Evergreen Conference titles. In his first two years playing for head coach Jerry Krause, the Eagles played in Memorial Fieldhouse along the East side of Washington Street. But the Special Events Center opened across the street in fall of 1975, and his final two seasons were played in the new facility (later additionally named Reese Court). In his senior season in 1976-77, Cox helped Eastern start a school-record 31-game home winning streak, which would continue until Dec. 8, 1978. Cox received his bachelor's degree at Eastern in 1978 and his master's degree in 1995. Drafted in the sixth round of the 1977 NBA draft by the Cleveland Cavaliers, a foot injury ended his professional career before it even started. Cox went on to a highly-successful high school coaching career which included 388 victories in 26 seasons. He retired from coaching, but returned to Lakeside High School as head coach for the 2015-16 season. He was inducted into the Eastern Athletics Hall of Fame in 1998, and the 1976-77



team which finished 25-4 was inducted in 2016. Cox was admitted to the Washington Interscholastic Activities Association Hall of Fame in 2011 and the Inland Northwest Hall of Fame in 2019. The 1976-77 team he played on was inducted into the Eastern Athletics Hall of Fame in 2016. He was honored in 2017 as Eastern's "Legend of the Game" as part of EWU's participation in the annual Legends Classic Basketball Tournament.



CHRIS WHITE earned first team All-Big Sky Conference honors as a senior in 2001 after helping Eastern to the championship game of the Big Sky Conference Tournament. He set a school record on Feb. 1. 2001, when he made all 10 of his field goal attempts against Montana State. He played 109 total games in his career, and made 55.1 percent of his shots.

1980 George Abrams

#### **TEAM AWARDS**

#### **Captains**

1938 Leonard "Pink" West

1939 Leonard "Pink" West

1940 Unknown

1941 Bob Stoelt

1942 Bob Stoelt

1943 Wayne Oleson

1944 Dick McLaren Ron Miller

1945 Jack Perrault

1946 Jack Roffler

1947 Unknown

1948 Georege Hering

1949 Dick Luft

1950 Dick Luft

1951 Dick Eicher 1952 Dale Stradling 1953 Don Minnich

1954 Farl Fnos

1955 Dick Edwards

1956 Bill Grahlman

1957 Bob Burkhart 1958 Kent Matheson

1959 Kent Matheson

1960 Doug Cresswell 1961 Unknown

1962 Ted Paterson

1963 Unknown

1964 Unknown

1965 Jim Tutton 1966 Ralph Sharp

1967 Unknown

1968 Wayne Gilman

1969 Jim Boxley

1970 Joe Bullock Dave Pounds

1971 Steve Barnett Ray Maggard

1972 Randy Buss Darryl Harris

1973 Dave Hayden Steve Hook

1974 Bernie Hite

1975 Randy Harris Bernie Hite

1976 John Alaniva Jeff McAlister

1977 Ron Cox **Fd Waters** 

1978 Gene Glenn Paul Hungenberg

1979 Terry Reed

1980 George Abrams Tony Barnett

Terry Reed 1981 George Abrams

1982 Dave Henley John Wade

1983 John Bell Melvin Bradley Matt Piper

1984 Melvin Bradley Jeff Reinland

1985 Melvin Bradlev

Tony Chrisman 1986 Leroy Dean

Rob Otis

1987 Greg Gaulding Dexter Griffen

1988 Kevin Sattler 1989 Nate Perkins

Ronn McMahon 1990 David Peed

Ronn McMahon Brian Sullivan

1991 Brian Sullivan John Garrison

1992 Kemo Patrick Miguel Johnson Dana Adams

1993 Austin Layton

1994 Brad Sebree 1995 Brett Thompson Carl Crider

1996 D'mitri Rideout

1997 Travis King

1998 Zac Claus

1999 Shannon Taylor

2000 Ryan Hansen Deon Williams Will Levy

Dennis Fitzgerald 2001 Chris White

Jamal Jones Aaron Olson

2002 Jason Lewis

Jason Humbert

2003 Chris Hester Keith Browne

T.J. Williams



Inducted into the Eastern Athletics Hall of Fame in 2005, DICK EDWARDS averaged 19.00 points in the 1953-54 season for a school record that stood for 18 years. He finished his three-year career with 1,214 points and a 15.77 average, a school record for 17 years. He held the school's career free throw percentage record (84.4 percent) for 60 years, and he owned the single season record (85.8 percent) for 47 years. Three times he was honored on the All-Evergreen Conference team. Named by the legendary Red Reese as one of the greatest basketball players he ever coached, Edwards was team MVP in both 1954 and 1955 and was team captain in 1955.

2004 Alvin Snow **Brendon Merritt** Gregg Smith Josh Barnard

2005 Marc Axton Khary Nicholas Jeremy McCulloch

Rachi Wortham 2006 Deuce Smith

2007 Paul Butorac Rodney Stuckey

2008 Kellen Williams

2009 Brandon Moore

2010 Brandon Moore Gary Gibson

2011 Kevin Winford Jeffrey Forbes

2012 Cliff Colimon Cliff Ederaine Laron Griffin

Tremayne Johnson

2014 Parker Kelly Venky Jois

2015 Parker Kelly Venky Jois

Tyler Harvey 2016 Venky Jois

Felix Von Hofe 2017 Bogdan Bliznyuk

Felix Von Hofe 2018 Bogdan Bliznyuk

Ty Gibson 2019 Cody Benzel

Ty Gibson Jesse Hunt 2020 Kim Aiken Jr. Jacob Davison

Mason Peatling Most Valuable Player

1953 Bill Ellis

1954 Dick Edwards

1955 Dick Edwards

1956 Bob Burkhart

1957 Bob Burkhart

1958 Kent Matheson

1959 Dick Koford

1960 Dick Koford

1961 Unknown

1962 Dave Danielson 1963 Unknown

1964 Unknown

1965 Vince Jarvis

1966 Unknown 1967 Unknown

1968 Unknown

1969 Dave Lofton

1970 Steve Barnett

1971 Randy Buss

1972 Randy Buss 1973 Dave Havden

1974 Bernie Hite

1975 Ron Cox

1976 Ron Cox

1977 Ron Cox

1978 Paul Hugenberg

1979 Emir Hardy

1980 George Abrams
1981 George Abrams
82-90 No Award
1991 Brian Sullivan
1992 No Award
1993 No Award
1994 No Award
1995 Melvin Lewis
1996 D'mitri Rideout
1997 Travis King
1998 Karim Scott
1999 Shannon Taylor
2000 Ryan Hansen
2001 Chris White
2002 Chris Hester

2004 Alvin Snow Brendon Merritt 2005 Marc Axton 2006 Rodney Stuckey 2007 Rodney Stuckey

2003 Chris Hester

2008 Kellen Williams 2009 Benny Valentine 2010 Glen Dean

2011 Glen Dean 2012 Cliff Colimon 2013 No Award

2014 No Award

2015 Tyler Harvey 2015 Tyler Harvey (offensive)

Venky Jois (defensive) 2016 Venky Jois 2017 Jacob Wiley

2018 Bogdan Bliznyuk 2019 Mason Peatling

2020 Mason Peatling 2021 Tanner Groves

Best Defender



RANDY BUSS was inducted into the Eastern Athletics Hall of Fame in 2015. Buss was a NAIA All-American and set five school records, including a scoring average of 25.2 points per game in the 1971-72 season. He had 1,399 points and 849 rebounds in three seasons.

1972 Mark Seil 1973 Dave Hayden 1974 Mark Seil 1975 John Alaniva 1976 John Alaniva 1977 Mike Heath 1978 Paul Hungenberg 1979 Terry Reed 1980 George Abrams 1981 Wayne Peterson 82-90 No Award 1991 Miguel Johnson 1992 Austin Layton 1993 Jason Steele 1994 Brad Sebree 1995 No Award 1996 No Award 1997 No Award 1998 Michael Lewis 1999 Tony McGee 2000 Deon Williams 2001 Jamal Jones 2002 Alvin Snow 2003 Alvin Snow 2004 Brendon Merritt 2005 Marc Axton 2006 Deuce Smith Matt Penoncello 2007 Paul Butorac 2008 Gary Gibson 2009 Matthew Brunell 2010 Jeffrey Forbes 2011 Cliff Ederaine 2012 Jeffrey Forbes

2013 No Award 2014 No Award 2015 No Award (MVP above)

2017 Jacob Wilev 2018 Mason Peatling 2019 Kim Aiken Jr.

2016 No Award

2020 Kim Aiken Jr.

2021 Kim Aiken Jr.

#### **Most Improved**

1991 Kalu Dennis 1992 Troy LeBlanc 1993 Brad Sebree 1994 Carl Crider 1995 Luke Egan 1996 No Award 1997 No Award 1998 Chris White 1999 Chris Johnson 2000 Aaron Olson 2001 Marco Quinto

2002 T.J. Williams 2003 Jeremy McCulloch

2004 Matt Nelson 2005 Deuce Smith 2006 Derek Risper

2007 Marcus Hinton 2008 Brandon Moore 2009 Andy Genao

2010 Mark Dunn 2011 Cliff Colimon 2012 Laron Griffin 2013 No Award

Inducted into the Eastern Athetics Hall of Fame in 2011, JACK "Rabbit" ROFFLER was a point guard during three of the most successful basketball seasons in school history (1943-44 through 1945-46). The 31-4 team from 1945-46 was inducted into the Hall of Fame in

2014 No Award 2015 Felix Von Hofe 2016 Jesse Hunt 2017 Ty Gibson 2018 Jacob Davison 2019 Kim Aiken Jr. 2020 Jack Perry 2021 Michael Meadows Jacob Groves

#### **Top Newcomer**

2015 Bogdan Bliznyuk 2016 Austin McBroom 2017 Mason Peatling 2018 Jack Perry 2019 Tyler Kidd 2020 Ellis Magnuson 2021 Steele Venters

#### **Most Inspirational**

1962 John Nugent 1969 Wavne Gilman 1970 Joe Bullock 1971 Darryl Harris 1972 Darryl Harris 1973 Bob Picard 1974 No Award 1975 No Award 1976 No Award 1977 Ron Cox 1978 Gene Glenn 1979 Joe Webb 1980 Dave Henley 1981 Matt Piper 82-90 No Award 1991 John Garrison 1992 Austin Lavton 1993 Donald Smith 1994 Donald Smith 1995 No Award 1996 No Award 1997 No Award 1998 Zac Claus

1999 Will Levy 2000 Dennis Fitzgerald 2001 Aaron Olson 2002 Jason Lewis 2003 T.J. Williams 2004 Khary Nicholas 2005 Khary Nicholas 2006 Neal Zumwalt 2007 Brandon Moore 2008 Kellen Williams 2009 No Award 2010 No Award 2011 Laron Griffin 2012 Laron Griffin 2013 No Award 2014 No Award 2015 Frederik Jörg 2016 Bogdan Bliznyuk 2017 Grant Gibb 2018 Grant Gibb 2019 Tanner Groves 2020 Tanner Groves 2021 Tanner Groves

#### **Scarlet Arrow** 1935 Rolland Helton

1936 Ran Danekas

1937 Lawrence Kerns 1938 Leonard "Pink" West 1939 Milo Gorton 1940 Bob Smith 1941 Ed Ulowetz 1942 Dave Hipskind 1943 Bill Lothspeich 1944 Jack Perrault 1945 Jack Perrault 1946 Irv Leifer 1947 George Gablehouse 1948 John Lothspeich

1949 Dick Luft 1950 Gene Burke

1951 Gene Kelley 1952 Don Minnich 1953 Dean Roffler

1954 Bill Ellis

1955 Ed Hill

1956 Dan Sherwood

1957 Ron Baines

1958 Al Keeler

1959 Doug Cresswell

1960 Doug Cresswell

1961 Unknown

1962 Unknown

1963 Unknown

1964 Unknown

1965 Jim Tutton

1966 Unknown



RYAN HANSEN (left) had the Compaq Play of the Year for his 55-foot game-winning shot versus Idaho State on Jan. 6, 2000.



Inducted into the Eastern Athletics Hall of Fame in 2014, JACK PERRAULT scored 507 points in the 1944-45 season for Eastern to rank second nationally. He held the school's single season scoring record for 26 years until it was broken by Randy Buss with 521 in 1970-71. Perrault lettered from 1942-45, and played in the NAIA Tournament three of those years (the tournament was not held in 1944). He helped lead Eastern to a 91-25 record (.784).

MASON PEATLING won the Big Sky Conference MVP award in the 2019-20 season after averaging a double-double in 20 league outings with averages of 18.5 points and 10.4 rebounds per game. He was also a first team All-District 6 selection by the National Association of Basketball Coaches (NABC). Honored three times on All-BSC teams, he was first team in 2019-20. and second team in 2018-19 when he also was picked for the Big Sky's All-Tournament team. He was honorable mention All-Big Sky as a sophomore in 2017-18. In addition, in 2019-20 he was a first team



12-13 7 7 .500 15.968

Academic All-America selection and EWU's recipient of the Big Sky-Scholar-Athlete Award after receiving both his bachelor's and master's degrees in business administration with a 3.97 grade point average. Peatling was on fire during the league season as a senior, closing with averages of 18.5 points on 56 percent shooting from the field, 10.4 rebounds, 3.8 assists, 1.7 blocked shots and 0.8 steals. He had 11 double-doubles in his last 15 games. Peatling was honored three times during the year as Big Sky Conference Player of the Week. He helped lead the Eagles to the outright Big Sky Conference title and their second-highest win total in 37 years as a NCAA Division I member with 23 victories. The school's 16 league triumphs were the most in their 33 years as a member of the Big Sky. He finished his career with 118 games played, 1,250 points, 725 rebounds, 112 blocked shots and a .555 field goal shooting percentage – all marks which rank in the top 12 in EWU history.

<b>EAGL</b>	FC	INI	RFI	FCF	COI	IRT
LACI	$\Gamma$	III	ŊГ	ГЭГ	COL	וחנ

year	VV	L	PCI.	Att.	Avg.	12-13 / / .500 15,968 1,141
75-76	11	3	.786			13-14 10 4 .714 16,926 1,209
76-77#	15	0	1.000			14-15 13 2 .867 28,867 1,924
77-78#	15	0	1.000			15-16 7 2 .778 22,717 1,747
78-79#	6	4	.600			16-17 15 1 .938 24,945 1,559
79-80	13	3	.813	13,999	875	17-18 11 1 .917 19,538 1,628
80-81	9	3	.750	10,550	879	18-19 10 4 .714 16,129 1,152
81-82	10	2	.833	14,032	1,002	19-20 13 2 .867 22,120 1,475
82-83	11	1	.917	11,232	936	20-21 7 2 .778 None due to Covid-19
83-84	2	7	.222	8,646	961	21-22 9 3 .750 14,392 1,199
84-85	11	5	.688	9,915	620	Totals 386 186 .675
85-86	15	1	.938	13,234	827	#Indicates span of 31-game winning streak lasting from Dec.
86-87	4	9	.308	7,387	568	1, 1976, to Nov. 27, 1978.
87-88	4	8	.333	9,583	799	
88-89	6	5	.545	16,422	1,493	SINGLE GAME
89-90	9	2	.818	25,988	2,363	SINGLE GAINE
90-91	8	5	.615	17,058	1,312	ATTENDANCE HIGHS
91-92	4	8	.333	21,064	1,755	Att. Opponent Date Result
92-93	5	6	.455	18,016	1,638	5,621 Idaho 3/1/90 L, 54-72
93-94	5	8	.385	17,261	1,328	5,426 Montana 3/4/00 L, 75-77
94-95	4	9	.308	18,431	1,418	
95-96	2	10	.167	16,194	1,350	and the second of the second o
96-97	5	8	.385	17,149	1,319	·
97-98	11	1	.917	15,757	1,313	4,615 Northern Ariz. 3/10/04 W, 71-59
98-99	7	6	.538	18,650	1,435	4,247 Weber State 3/9/04 W, 72-53
99-00	10	2	.833	25,373	2,114	4,240 Montana 2/8/03 W, 87-72
00-01	8	4	.667	29,116	2,426	4,131 Weber State 2/27/03 L, 64-67
01-02	8	3	.727	22,667	2,061	4,106 Weber State 2/4/00 W, 95-83
02-03	9	2	.818	29,098	2,645	3,617 Montana State 1/28/12 W, 69-52
03-04	11	1	.917	33,184	2,765	3,512 Montana 1/26/12 L, 60-74
04-05	5	6	.455	23,105	2,100	3,388 Idaho 2/20/93 L, 80-82
05-06	10	2	.833	27,032	2,253	3,385 Wash. St. 12/10/92 L, 59-80
06-07	10	3	.769	31,152	2,397	3,381 Idaho State 2/29/03 L, 63-65
07-08	8	5	.615	19,836	1,528	3,353 Montana St. 3/2/00 W, 84-69
08-09	9	5	.643	26,321	1,880	Note: Although considered neutral site games, Eastern's home
09-10	7	6	.538	20,331	1,565	games versus Gonzaga at the Spokane Arena had sell-out
10-11	8	6	.571	15,410	1,101	crowds of 11,000 (2002) and 12,000 (2004). Attendance figures
11-12	9	4	.692	29,720	2,286	prior to 1980 are incomplete.



# Yearly Statistical Champions vey 728 (23.1) 2020 Kim Aiken Jr.

					•		nampions				
SCOF	RING		2015 2016	Tyler Harvey Austin McBroom	728 (23.1) 692 (21.0)	2020 2021	Kim Aiken Jr. Kim Aiken Jr.	302 (9.7) 201 (8.4)	1993 1994	Brad Sebree Craig Stinnett	35 (1.3) 28 (1.1)
Year	Name	Points (Avg.)	2017	Bogdan Bliznyuk	701 (20.6)	2021	Angelo Allegri	226 (6.6)	1994	Brad Sebree	25 (1.1)
1935	Phil Rebensdorf	155 (6.5) 138 (7.3)	2018	Bogdan Bliznyuk	741*** (21.2)	LULL	7 tilgele 7 tilegil	220 (0.0)	1995	D'mitri Rideout	39 (1.6)
1936 1937	Leonard "Pink" West Ivan "Slim" Eustace	217 (10.3)	2019	Jesse Hunt	496 (14.6)	4001	0.70		1996	D'mitri Rideout	34 (1.4)
1937	Unknown	217 (10.3)	2020	Mason Peatling	340 (15.5) 571 (18.4)	ASSI	SIS		1997	Travis King	41 (1.6)
1939	Unknown		2020 2021	Jacob Davison Tanner Groves	412 (17.2)	Year	Name	Assists (Avg.)	1998 1999	Karim Scott Deon Williams	54 (2.0) 38 (1.4)
1940	Unknown		2022	Steele Venters	550 (16.7)	1968	Jim Boxley	53 (2.7)	2000	Jamal Jones	32 (1.2)
1941	Bob Stoelt	208 (12.9)			,	1969 1970	Dave Lofton	50 (2.5) 84 (3.5)	2001	Alvin Snow	43 (1.5)
1942 1943	Unknown Irv Leifer	383 (12.0)				1970	Joe Bullock Darryl Harris	168 (6.0)	2002	Alvin Snow	52 (1.8)
1944	Jack Roffler	288 (10.7)	KER	DUNDING		1972	Darryl Harris	149 (5.1)	2003	Alvin Snow	68 (2.2)
1945	Jack Perrault	507 (16.6)	Year	Name	Rebounds (Avg.)	1973	Davé Kalinowski	126 (5.0)	2004 2005	Alvin Snow Deuce Smith	49 (1.6) 37 (1.3)
1946	Irv Leifer	,	1951	Dick Eicher	436*** (16.1***)	1974	John Alaniva	75 (3.0)	2005	Rodney Stuckey	66 (2.2)
1947	Irv Leifer		1952	Unknown		4075	Rocky Hautink	74 (3.0)	2007	Rodney Stuckey	71 (2.4)
1948	Unknown	070 (40.0)	1953 1954	Unknown Unknown		1975 1976	Ed Waters Ed Waters	170 (8.1)	2008	Gary Gibson	35 (1.2)
1949 1950	Dick Luft Dick Eicher	276 (10.6) 423 (14.1)	1955	Unknown		1977	Ed Waters	292*** (10.8) 231 (11.0***)	2009	Benny Valentine	44 (1.5)
1951	Dick Eicher	454 (16.2)	1956	Unknown		1978	Terry Reed	138 (5.0)	2010	Alden Gibbs	29 (1.3)
1952	Unknown	()	1957	Bob Burkhart	221 (8.5)	1979	Terry Reed	103 (4.0)	2011 2012	Cliff Ederaine Cliff Colimon	29 (1.0) 52 (1.6)
1953	Unknown		1958	Unknown	0.40 (0.5)	1980	George Abrams	151 (5.0)	2012	Venky Jois	24 (0.9)
1954	Dick Edwards	475 (19.0)	1959 1960	Kent Matheson	246 (9.5)	1981	George Abrams	147 (5.4)	2014	Tyler Harvey	35 (1.1)
1955	Dick Edwards	444 (18.5)	1960	Unknown Unknown		1982 1983	Dave Henley Dean Maye	86 (3.2) 142 (5.3)	2015	Drew Brandon	61 (1.8)
1956 1957	Bob Burkhart Bob Burkhart	328 (12.6) 384 (14.8)	1962	Unknown		1984	Scott McKie	113 (4.3)	2016	Bogdan Bliznyuk	42 (1.2)
1958	Kent Matheson	396 (15.2)	1963	Unknown		1985	Melvin Bradley	88 (3.3)	2017	Bogdan Bliznyuk	36 (1.1)
1959	Kent Matheson	315 (12.1)	1964	Unknown		1986	Leroy Dean	153 (5.5)	2018	Bogdan Bliznyuk Mason Peatling	29 (0.8) 28 (0.9)
1960	Dick Koford	447 (17.2)	1965	Unknown	004 (40.0)	1987	Jerome Hall	106 (3.8)	2019	Tyler Kidd	34 (1.1)
1961	Unknown		1966 1967	Jack State Bill Bacon	361 (13.9) 327 (13.6)	1988	Gale Berry	79 (3.0)	2020	Kim Aiken Jr.	46 (1.5)
1962 1963	Unknown Unknown		1968	Dave Polk	195 (8.9)	1989 1990	Ronn McMahon Ronn McMahon	207 (6.9) 191 (6.6)	2021	Kim Aiken Jr.	32 (1.3) 39 (1.1)
1963	Unknown		1969	Al Gale	206 (8.2)	1991	Brian Sullivan	141 (5.2)	2022	Rylan Bergersen	39 (1.1)
1965	Unknown		1970	Randy Buss	215 (8.6)	1992	Dana Adams	89 (3.3)			
1966	Jack State	397 (15.3)	1971	Randy Buss	324 (11.6)	1993	Brad Sebree	97 (3.7)	BI OC	CKED SHOTS	
1967	Wayne Gilman	271 (11.3)	1972	Dave Hayden	364 (12.6)	1994	Brad Sebree	56 (2.9)			DI I (A )
1968	Jim Boxley	305 (15.3)	1973 1974	Dave Hayden Ron Cox	318 (13.3) 270 (10.8)	1995 1996	Carl Crider Travis King	83 (3.2) 85 (3.3)	<i>Year</i> 1980	Name Tony Barnett	Blocks (Avg). 9 (0.3)
1969 1970	Dave Lofton Steve Barnett	375 (18.8) 313 (12.5)	1975	Ron Cox	319 (12.8)	1997	Travis King	95 (3.7)	1981	Matt Peppers	37 (1.4)
1971	Randy Buss	521 (18.6)	1976	Ron Cox	328 (12.1)	1998	Deon Williams	164 (6.1)	1982	John Wade	23 (0.9)
1972	Randy Buss	595 (20.5)	1977	Ron Cox	356 (12.3)	1999	Deon Williams	146 (5.4)	1983	John Bell	14 (0.5)
1973	Dave Hayden	400 (16.7)	1978	Gene Glenn	218 (7.8)	2000	Deon Williams	98 (3.8)	1984	Dave Thompson	7 (0.3)
1974	Ron Cox	308 (13.3)	1979 1980	Emir Hardy Tony Barnett	204 (7.3) 214 (7.1)	2001	Jason Lewis	121 (4.3)	1985	Roosevelt Brown Rob Otis	10 (0.4)
1975 1976	Ron Cox Ron Cox	394 (15.8) 554 (20.5)	1981	Matt Peppers	143 (5.3)	2002 2003	Jason Lewis Alvin Snow	142 (4.7) 117 (3.8)	1986 1987	Dexter Griffen	18 (0.6) 34 (1.3)
1977	Ron Cox	485 (16.7)	1982	Don Garves	171 (6.3)	2004	Alvin Snow	90 (3.0)	1988	Kevin Sattler	8 (0.3)
1978	Paul Hungenberg	560 (20.0)	1983	John Bell	231 (8.9)		Brendon Merritt	90 (3.0)		Mike King	8 (0.3)
1979	Roger Boesel	353 (13.6)	1984	Paul Rutherford	141 (5.6)	2005	Danny Pariseau	119 (4.3)	1000	Nate Perkins	7 (0.4)
1980	George Abrams	355 (11.8)	1985 1986	John Randa John Randa	213 (7.9)	2006	Rodney Stuckey	123 (4.1)	1989	Nate Perkins	12 (0.4)
1981 1982	George Abrams Don Garves	376 (13.9) 382 (14.1)	1987	Nate Perkins	258 (9.2) 168 (7.0)	2007 2008	Rodney Stuckey Adris DeLeon	160 (5.5) 84 (3.1)	1990 1991	David Peed Kemo Patrick	27 (0.9) 18 (0.7)
1983	Matt Piper	373 (13.8)	1988	Mike King	154 (5.7)	2009	Benny Valentine	92 (3.1)	1992	Austin Layton	31 (1.1)
1984	Tony Chrisman	459 (17.7)	1989	Nate Perkins	174 (5.8)	2010	Glen Dean	133 (4.4)	1993	Austin Layton	28 (1.1)
1985	Tony Chrisman	398 (14.7)	1990	Greg Olson	178 (6.1)	2011	Glen Dean	97 (4.2)	1994	Rick Swanwick	26 (1.1)
1986	Roosevelt Brown	425 (16.3)		Greg Trygstad David Peed	171 (6.3) 177 (6.1)	2012	Cliff Colimon	160 (5.0)	1995 1996	Joshua Lewis	13 (0.6)
1987 1988	Dexter Griffen Kevin Sattler	352 (13.0) 405 (15.0)	1991	Kemo Patrick	187 (7.5)	2013 2014	Justin Crosgile Drew Brandon	66 (5.5) 152 (5.1)	1990	Adam Dean Kevin Lewis	14 (0.6) 23 (1.1)
1300	Gale Berry	404 (15.0)	1992	Austin Layton	187 (7.5) 208 (7.7)	2015	Drew Brandon	312 (4.7)	1998	Karim Scott	18 (0.7)
1989	David Peed	626 (20.9)	1993	Rick Swanwick	163 (6.3)	2016	Austin McBroom	121 (3.7)	1999	Chris White	23 (0.9)
1990	David Peed	498 (17.2)	1994	Craig Stinnett	158 (6.1)	2017	Bogdan Bliznyuk	136 (4.0)	2000	Chris White	34 (1.3)
1991	Brian Sullivan	434 (16.1)	1995	Rick Swanwick Melvin Lewis	152 (6.3) 229 (8.8)	2018 2019		137 (3.9) 112 (3.3)	2001	Jason Humbert T.J. Williams	21 (0.8) 26 (1.0)
1992	Miguel Johnson Carren Wilson	344 (12.7) 135 (13.5)	1996	Adam Dean	124 (5.0)	2019	Jesse Hunt Ellis Magnuson	129 (4.2)	2002 2003	Gregg Smith	18 (0.6)
1993	Brad Sebree	363 (14.0)	1997	Karim Scott	163 (6.3)	2021	Tyler Robertson	70 (3.0)	2003	Paul Butorac	12 (0.4)
1994	Brad Sebree	363 (14.0) 307 (16.2)	1998	Karim Scott	190 (7.0) 170 (6.3)	2022	Rylan Bergersen	147 (4.3)	2005	Deuce Smith	12 (0.4)
1995	Melvin Lewis	310 (11.9)	1999	Chris White	170 (6.3)		-		2006	Paul Butorac	51 (1.8)
1996	D'mitri Rideout	285 (11.4)	2000	Chris White	169 (6.3) 202 (7.2)	STEA	1.6		2007	Paul Butorac	29 (1.0) 20 (0.7)
1997 1998	Travis King Karim Scott	322 (12.4) 469 (17.4)	2001 2002	Chris White Chris Hester	137 (4.6)	STEA			2008 2009	Brandon Moore Brandon Moore	20 (0.7) 19 (0.6)
1999	Shannon Taylor	453 (16.8)	2003	T.J. Williams	137 (4.6)	Year	Name	Points (Avg.)	2010	Brandon Moore	26 (0.9)
2000	Rvan Hansen	334 (12.4)	2004	Alvin Snow	152 (5.1)	1980 1981	George Abrams George Abrams	54 (1.8) 57 (2.1)	2011	Tremayne Johnson	35 (1.2)
2001	Chris White	364 (13.0)	2005	Matt Nelson	137 (6.2)	1901	Wayne Petersen	57 (2.1) 57 (2.1)	2012	Cliff Ederaine	41 (1.3)
0000	Aaron Olson	275 (13.8)	2006	Paul Butorac	157 (5.4)	1982	Dave Henley	40 (1.5)	2013	Martin Seiferth	68 (2.2)
2002	Chris Hester	404 (13.5)	2007 2008	Paul Butorac Kellen Williams	187 (6.7) 248 (8.3)	1983	Dean Maye	50 (1.9)	2013 2014	Venky Jois Venky Jois	66 (2.4) 49 (1.6)
2003 2004	Chris Hester Alvin Snow	435 (13.5) 442 (14.7)	2009	Brandon Moore	204 (6.8)	1984	Scott McKie	40 (1.5)	2014	Venky Jois Venky Jois	69 (2.2)
2005	Marc Axton	454 (16.21)	2010	Brandon Moore	217 (7.5)	1985	Rob Otis Roosevelt Brown	27 (1.0)	2016	Venky Jois	56 (1.8)
2006	Rodney Stuckey	726 (24.2)	2011	Cliff Ederaine	223 (7.4)	1986	Leroy Dean	27 (1.2) 41 (1.5)	2017	Jacob Wiley	94*** (2 8***)
2007	Rodney Stuckey	712 (24.6***)	2012	Cliff Ederaine	235 (7.3)	1987	Jerome Hall	46 (1.6)	2018	Mason Peatling	37 (1.2)
2008	Kellen Williams	406 (13.5)	2013 2014	Venky Jois Venky Jois	252 (9.0) 247 (8.0)	1988	Gale Berry	29 (1.1)	2019	Jesse Hunt Mason Peatling	22 (0.6) 16 (0.7)
2009 2010	Benny Valentine Glen Dean	453 (15.1) 366 (12.2)	2014	Venky Jois Venky Jois	238 (7.7)	1989	Ronn McMahon	80 (2.7)		Kim Aiken Jr.	20 (0.7)
2010	Glen Dean	306 (12.2)	2016	Venky Jois	278 (8.7)	1990	Ronn McMahon	130*** (4.5***)	2020	Mason Peatling	46 (1.5)
2012	Cliff Colimon	527 (16.5)	2017	Jacob Wiley	309 (9.1)	1991	Brian Sullivan Kemo Patrick	53 (2.0) 51 (2.0)	2021	Tanner Groves	26 (1.1)
2013	Venky Jois	345 (12.3)	2018	Bogdan Bliznyuk Jesse Hunt	288 (6.8) 297 (8.7)	1992	Miguel Johnson	31 (1.1)	2022	Ethan Price	24 (0.7)
2014	Tyler Harvey	677 (21.8)	2019	JESSE MUIIL	231 (0.1)		•	` /	***\$chc	ool Record	

\*\*\*School Record



#### Coach 1903-04 ..... 0 2 Unknown 1904-05 .....0 Unknown 1905-06 ......3 N.E. Hinch 1906-07 ..... 4 3 Paul Lienau 1907-08 .....5 Paul Lienau Paul Lienau 1908-09 ......7 3 Seasons...... 16 10 .615 1911-12.....1 Unknown 1912-13 .....1 Albert Fertsch 1913-14 .....2 Λ Albert Fertsch 1914-15 .....6 Albert Fertsch 1915-16 ......2 1 Albert Fertsch 4 Seasons...... 11 2 .846 1919-20 .....9 2 Vin Eustis 1920-21 ..... 10 Vin Eustis 1921-22 ......18 4 Vin Eustis 1922-23 ..... 14 Vin Eustis 1923-24 ...... 16 Vin Eustis 1924-25 .....12 Vin Eustis 1925-26 ..... 13 5 Vin Eustis 1926-27 ..... 16 6 Vin Eustis 8 Seasons...... 108 43 .715 1927-28 ..... 14 6 A.C. Woodward 1928-29 .....6 A.C. Woodward 1929-30 .....6 14 A.C. Woodward 3 Seasons...... 26 29 473 1930-31 ..... 13 4 Red Reese 1931-32 ..... 12 Red Reese 1932-33 ......15 3 Red Reese 1933-34 ...... 18 Red Reese 3 1934-35 ..... 20 Red Reese 1935-36 ......16 Red Reese 1936-37 ..... 16 Red Reese 1937-38 ...... 16 Red Reese 1938-39 ......13 Red Reese 1939-40 .....8 Red Reese 1940-41 ..... 16 Red Reese 1941-42 ......20 7 Red Reese 1942-43 ..... 27 **Bob Brumblay** 1943-44 ......21 7 **Bob Brumblay** 1944-45 ..... 27 **Bob Brumblay** 3 Seasons.......75 17 .815 1945-46 ......31 Red Reese 1946-47 ......22 Red Reese 1947-48 ..... 16 12 Red Reese 1948-49 ..... 16 Red Reese 1949-50 .....23 Red Reese 1950-51 ......22 Red Reese 1951-52 .....8 18 Red Reese 1952-53 .....23 Red Reese 1953-54 ...... 9 16 Red Reese 1954-55 ...... 9 15 Red Reese 1955-56 ......12 14 Red Reese 1956-57 ......9 17 Red Reese 1957-58 ..... 12 14 Red Reese 1958-59 ..... 17 Red Reese 1959-60 ..... 11 15 Red Reese 1960-61 ......16 11 Red Reese 1961-62 ......15 12 Red Reese 1962-63 .....9 15 Red Reese 1963-64 ......7 Red Reese

31 Seasons..... 470 301

.610

### Year-by-Year/Coaches Records







Former Eastern Washington head coaches (clockwise from upper left): W.B. "RED" REESE, JERRY KRAUSE, STEVE AGGERS, JOHN WADE, BOB BRUMBLAY and BOB HOFMAN.







1965-65 9 1965-66 8 1966-67 6 <b>3 Seasons 23</b>	16 18 18 <b>52</b>	Ernie McKie Ernie McKie Ernie McKie .307
1967-688	17	Jerry Krause
1968-69 14	11	Jerry Krause
1969-70 8	18	Jerry Krause
1970-7116	12	Jerry Krause
1971-7222	7	Jerry Krause
1972-7315	10	Jerry Krause
1973-74 14	11	Jerry Krause
1974-75 17	8	Jerry Krause
1975-7621	7	Jerry Krause
1976-7725	4	Jerry Krause
1977-7820	8	Jerry Krause
1978-79 10	18	Jerry Krause
1979-8018	12	Jerry Krause
1980-8118	9	Jerry Krause
1981-82 19	8	Jerry Krause
1982-83 17	11	Joe Folda

#### NCAA Division I...

1983-84 4 1984-85 12 <b>17 Seasons 261</b>	15	, , , , , , , , , , , , , , , , , , , ,
1985-8620	8	Joe Folda
1986-875	23	Joe Folda
3 Seasons 42	42	.500





Former Eastern head coaches MIKE BURNS (left) and RAY GIACOLETTI, with NCAA coaching legends Don Monson (back left; Idaho/Oregon) and the late Jud Heathcote (back right; Michigan State) looking on.



JIM HAYFORD after EWU won the 2015 Big Sky Conference Tournament title to help EWU advance to the NCAA Tournament for the second time.



KIRK EARLYWINE originally hired future Eagle head coach SHANTAY LEGANS (directly behind Earlywine) to be an EWU assistant.

### EWU MEN'S BASKETBALL PROGRAM TOTALS

114 Seasons Overall - 2,771 games, 1,501 wins, 1,270 losses, .542

39 Seasons in NCAA Division I - 1,141 games, 506 wins, 635 losses, .443

35 Seasons in Big Sky - 569 games, 276 wins, 293 losses, .485

EWU as a Member of the Big Sky Conference . . .

				•		
	All C	Sames	Big .	Sky	Coach	Postseason
1987-88	6	21	2	14	Bob Hofman	
1988-89	8	22	5	11	Bob Hofman	
1989-90	18	11	11	5	Bob Hofman	BSC Tourn. CG
3 Seasons	32	54	18	30	.372 (.375 BSC)	
1990-91	11	16	5	11	John Wade	
1991-92		21	3	13	John Wade	
1992-93	6	20	3	11	John Wade	
1993-94	5	21	0	14	John Wade	
1994-95	6	20	2	12	John Wade	
5 Seasons	34	98	13	61	.258 (.176 BSC)	
1995-96	3	23	0	14	Steve Aggers	
1996-97		19	3	13	Steve Aggers	
1997-98		11	10	6	Steve Aggers	BSC Tourn. QF
1998-99		17	7	9	Steve Aggers	BSC Tourn, QF
1999-00		12	12	4	Steve Aggers	BSC Tourn. SF
5 Seasons		82	32	46	.383 (.410 BSC)	
2000-01	17	11	11	5	Ray Giacoletti	BSC Tourn, CG
2001-02		13	10	4	Ray Giacoletti	BSC Tourn, CG
2002-03		13	9	5	Ray Giacoletti	NIT/BSC Tourn, CG
2003-04		13	11	3		A Tourn./BSC CHAMPION
4 Seasons		50	41	17	.580 (.707 BSC)	
2004-05		20	5	9	Mike Burns	BSC Tourn. QF
2005-06		15	9	5	Mike Burns	BSC Tourn, SF
2006-07	15	14	8	8	Mike Burns	
3 Seasons	38	49	22	22	.437 (.500 BSC)	
2007-08	11	19	6	10	Kirk Earlywine	
2008-09		18	6	10	Kirk Earlywine	
2009-10		21	5	11	Kirk Earlywine	
2010-11		20	7	9	Kirk Earlywine	BSC Tourn, QF
4 Seasons	42	78	24	40	.350 (.375 BSC)	
2011-12	15	17	8	8	Jim Hayford	BSC Tourn. SF
2012-13		21	7	13	Jim Hayford	
2013-14		16	10	10	Jim Hayford	
2014-15	26	9	14	4		A Tourn./BSC CHAMPION
2015-16	18	16	10	8	Jim Hayford	CBI/BSC Tourn. QF
2016-17		12	13	5	Jim Hayford	CBI/BSC Tourn. SF
6 Seasons		91	62	48	.538 (.564 BSC)	
2017-18	20	15	13	5	Shantay Legans	CBI/BSC Tourn. CG
2018-19	16	18	12	8	Shantay Legans	BSC Tourn. CG
2019-20	23	8	16	4	Shantay Legans	BSC CHAMPION*
2020-21		8	12	3	Shantay Legans No	CAA Tourn./BSC TRN. CH.
4 Seasons	75	49	53	20	.605 (.726 BSC)	

David Riley

.529 (.550 BSC)

TBC/BSC Tourn, QF

2021/2015/2004 NCAA TOURNAMENT • 2003 NIT • 2018/2017/2016 CBI TOURNAMENT • 2021/2020/2015/2004/2000 BIG SKY CHAMPS

2021-22 ......18

1 Season.....18



### Team Records

\*\*\*Also Big Sky Conference record at the time

#### Games Played

S: 35, 2017 & 2015 & 1946

#### Games Won

S: 31, 1946

Consecutive: 27, 1946

#### **Games Lost**

S: 23, 1996 (2nd time)

Consecutive: 11, 1997

#### Home Games Won

S: 15, 2017 (4th time) Consecutive: 31, 1976-1978

#### **Overtime Periods**

S: 10 2017

#### **Points Scored**

\*\*\*146, 12/13/19 (Multnomah)

S: 2,820, 2015

#### **Combined Points Scored**

\*\*\*254, 2/4/17 (EWU 130, Portland State 124 - 3 OT)

#### **Points Per Game**

S: 90.0, 1972

#### Field Goals Attempted

G: 93, 12/13/19 (Multnomah) 2,275, 1972

Field Goals Made

59, 12/13/19 (Multnomah)

1,027, 1972

#### Field Goal Percentage

.725, 37-51, 11/19/14 (Walla Walla) .526, 983-1,869, 1977

#### 3-Point Goals Attempted

45, 11/9/18 (Oregon)

924, 2016

### 3-Point Goals Made

20, 1/28/16 (Portland State)

356, 2016

#### 3-Point Goal Percentage

.692, 9-13, 2/21/98 (Montana)

.400, 344-860, 2015

#### Free Throws Attempted

G: 49, 1/23/14 (Southern Utah)

791, 1972

#### Free Throws Made

G: 38, 1/23/14 (Southern Utah)

561, 2007

#### Free Throw Percentage (minimum 20 attempts)

G: .964, 27-28, 2/11/21 (Montana State)

.779, 448-575, 1980

#### Rebounds

G: 68, 12/15/21 (Multnomah)

1,532, 1967

### **Assists**

39, 12/13/19 (Multnomah) G.

S: 726, 1976

#### Turnovers

31, 11/28/95 (Washington)

537, 1987

#### Steals

23, 11//19 (Portland Bible) 23, 11/15/15 (George Fox)

476, 1977

#### Personal Fouls

723, 2012



JACOB WILEY (left) and BOGDAN BLIZNYUK combined for 90 points in EWU's 130-124 triple-overtime win over Portland State on Feb. 4, 2017, to easily set school and Big Sky Conference records. Their performance came just two points from the NCAA Division I mark of 92 set by Kevin Bradshaw (72) & Isaac Brown (20) for U.S. International (now Alliant International) vs. Loyala Marymount on Jan. 5, 1991. Interestingly, they combined for 68 (Bradshaw 37, Brown 31) in a 118-83 loss to Eastern on Feb. 2, 1991, and 39 the year before (Bradshaw 30, Brown 9) in a 102-93 victory over EWU on Dec. 21, 1989. When Bliznyuk and Wiley both scored 45 versus PSU, it was the first time in NCAA history two players have scored at least 45 points in the same game. Notre Dame had two players also score 90 on Feb. 23, 1970, in a 121-114 non-overtime win over Butler (Austin Carr with 50 and Collis James with 40). Loyola Marymount's Bo Kimble and the late Hank Gathers each scored 40 against Gonzaga in 1989, and the Bulldogs also had a 40-point scorer in that game, Doug Spradley. On Feb. 20, 1971, Idaho State's Willie Humes scored 58 points and MSU's Bill Brickhouse and Willie Weeks each scored 38 in a 105-92 Bobcat win, also in regulation.

#### **Blocked Shots**

\*\*\*16, 2/23/13 (Sam Houston State) G.

S: 176, 2013

### Individual Records

#### **Games Played**

138 Bogdan Bliznyuk, 2015-18

35 Bogdan Bliznyuk 2018 35 Ty Gibson 2018

35 Jack Perry 2018 35 Bogdan Bliznyuk 2015

#### **Games Started**

120 Venky Jois, 2013-16 35 Bogdan Bliznyuk 2018

#### Minutes Played

G: 53 Bogdan Bliznyuk, 2/4/17 (Portland State)

53 Jacob Wiley, 2/4/17 (Portland State) 53 Shannon Taylor, 1/16/99 (Weber State)

1,235 Austin McBroom, 2016

C: 4,271 Bogdan Bliznyuk, 2015-18

11 points/14 rebounds/10 assists Boadan Bliznyuk. 1/16/16 (Northern Arizona)

#### Points Scored

\*\*\*54 Mason Peatling, 12/13/19 (Multnomah) G٠

741 Bogdan Bliznyuk, 2018

\*\*\*2,169 Bogdan Bliznyuk, 2015-18

#### **Combined Points Scored**

\*\*\*90 - 45 Bogdan Bliznyuk & Jacob Wiley, 2/4/17 (Portland State)

1,395 - 701 Bogdan Bliznyuk & 694 Jacob Wiley, 2017

#### Points Scored in Back-to-Back Games

\*\*\*83 - Jacob Wiley 38, 2/2/17 (Sacramento State) & 45, 2/4/17 (Portland State)

#### **Points Per Game**

24.6 Rodney Stuckey, 2007

24.4 Rodney Stuckey, 2006-07

#### Field Goals Attempted

30 Mason Peatling, 12/13/19 (Multnomah) G.

529 Bogdan Bliznyuk, 2017

1,553 Bogdan Bliznyuk, 2015-18

#### Field Goals Made

24 Mason Peatling, 12/13/19 (Multnomah)

265 Bogdan Bliznyuk, 2018 265 Jacob Wiley 2017


776 Bogdan Bliznyuk, 2015-18

#### Field Goal Percentage

1.000, 10-10, Chris White, 2/1/01 (Mont. State)

.679, 220-324, Venky Jois, 2016

.644, 203-315, Martin Seiferth, 2013-14



DAVID PEED

#### 3-Point Field Goals Attempted

- G: 23 Kevin Winford, 12/4/10 (New Hope)
- S: 297 Tyler Harvey, 2015
- C: 657 Felix Von Hofe, 2014-17

#### 3-Point Field Goals Made

- G: 10 Tyler Harvey, 2/1/14 (Northern Colorado) 10 Kevin Winford, 12/4/10 (New Hope)
- S: \*\*\*128 Tyler Harvey, 2015
- C: 262 Felix Von Hofe, 2014-17

#### 3-Point Field Goal Percentage

- G: 1.000, 6-6, Marcus Hinton, 2/22/07 (Idaho State)
- S: .567, 17-30, Jeff Reinland, 1983
- C: .503, 75-149, Marco Quinto, 1999-02

#### Free Throws Attempted

- G: 21 Matt Piper, 12/28/82 (Humboldt State)
- S: 254 Rodney Stuckey, 2007
- C: 660 Venky Jois, 2013-16

#### Free Throws Made

- G: 20 Tyler Harvey, 1/23/14 (Southern Utah)
- S: 215 Rodney Stuckey, 2007
- C: 467 Bogdan Bliznyuk, 2015-18

#### Free Throw Percentage

- G: 1.000, 20-20, Tyler Harvey, 1/23/14 (So. Utah)
   1.000, 16-16, Jason Lewis, 1/27/01 (Weber State)
   1.000 10-10, Rylan Bergersen, 12/11/21 (North Dakota)
- S: .902, 166-of-184, Bogdan Bliznyuk, 2018
- C: .847, 316-373 Tyler Harvey 2013-15

#### **Consecutive Free Throws Made**

S: \*\*\*77 Bogdan Bliznyuk, 12/31/17 to 3/8/18 (also broke NCAA single season record)

#### Rebounds

- G: 28 Dave Hayden, 1/15/72 (Oregon Tech)
- S: 436 Dick Eicher, 1951
- C: 1,273 Ron Cox, 1974-77

#### Rebounds Per Game

- S: 16.1 Dick Eicher, 1951
- C: 12.0 Ron Cox, 1974-77

#### Assists

- G: 18 Ronn McMahon, 12/13/89 (UC-Irvine)
- S: 292 Ed Waters, 1976
- C: 763 Ed Waters, 1974-77

#### Assists Per Game

- S: 11.0 Ed Waters, 1977
- C: 8.4 Ed Waters, 1974-77

#### Turnovers

- G: 10 Rodney Stuckey, 12/29/05 (Boise State) 10 Jason Lewis, 11/24/01 (Minnesota)
- 10 Jerome Hall, 11/28/86 (Idaho)
- S: 145 Jerome Hall, 1987
- C: 355 Bogdan Bliznyuk, 2015-18

#### Steals

- G: 9 Ronn McMahon, 12/15/89 (Portland)
- S: 130 Ronn McMahon, 1990
- C: 225 Ronn McMahon, 1988-90

### Eastern's Triple-Double History

A total of 13 times in school history an Eagle has flirted with a triple-double (within a combination of three points/rebounds/assists). Here is the list, in addition to the lone triple-double in school history when Bogdan Bliznyuk had 11 points, 14 rebounds and 10 assists versus Northern Arizona on Jan. 16, 2016.

#### Triple-Doubles (1)

Bogdan Bliznyuk - 11 points, 14 rebounds, 10 assists (vs. Northern Arizona 1/16/16)

#### Within One Point/Rebound/Assist (6)

Bogdan Bliznyuk - 25 points, 9 rebounds, 9 assists (vs. Montana State 2/17/18

**Bogdan Bliznyuk -** 22 points, 9 rebounds, 11 assists (vs. Denver 11/26/16)

**Bogdan Bliznyuk -** 45 points, 10 rebounds, 9 assists (vs. Portland State 2/4/17)

Drew Brandon - 15 points, 9 rebounds, 10 assists (vs. Montana State 2/11/14)

Drew Brandon - 18 points, 9 rebounds, 10 assists (vs.

Idaho 1/31/15)

Drew Brandon - 10 points, 12 rebounds, 9 assists (vs

Within Two Points/Rebounds/Assists (2)

Texas Southern 11/14/14)

Jesse Hunt - 22 points, 12 rebounds, 8 assists (vs. Weber State 3/9/19)

**Drew Brandon -** 11 points, 8 rebounds, 13 assists (vs. North Dakota 1/24/15)

#### Within Three Points/Rebounds/Assists (6)

Rylan Bergersen - 13 points, 10 rebounds, 7 assists (vs. UC Davis 11/12/21)

Mason Peatling - 16 points, 14 rebounds, 7 assists (vs. Idaho State 3/5/20)

Mason Peatling - 21 points, 22 rebounds, 7 assists (vs. Northern Colorado 1/27/20)

**Bogdan Bliznyuk -** 16 points, 11 rebounds, 7 assists (vs. CSUN 12/17/17)

Justin Crosgile - 13 points, 8 rebounds, 9 assists (vs. Utah Valley 11/20/12)

Rodney Stuckey - 14 points, 7 rebounds, 10 assists (vs. Pacific Lutheran on 11/19/05)



FELIX VON HOFE set the school record for games played and broke EWU's 3-pointers made record in the final game of his career. Von Hofe moved up to sixth in career 3-pointers in the Big Sky Conference with 262, and broke the previous school record of 260 set by his former teammate Tyler Harvey from 2013-15. Von Hofe also broke the school record with 657 attempts (breaking Harvey's record of 602), and his percentage of .399 was 12th. Von Hofe was the 21st Eagle to join the 1,000-point club, and finished his career ranked 18th with 1,058 career points. Von Hofe came to Eastern from Melbourne. Australia, and attended Wesley College and the Australian Institute of Sport prior to coming to the United States.

#### Personal Fouls

- S: 130 Laron Griffin, 2012
- C: 364 Bogdan Bliznyuk, 2015-18

#### **Blocked Shots**

- G: 8 Martin Seiferth, 2/23/13 (Sam Houston St.)
- S: 94 Jacob Wiley, 2017 (record 2.8 per game)
- 2: 240, Venky Jois, 2013-16 (record 2.0 pg)

#### Dunks

- S: 61 Venky Jois, 2016
- C: 159 Venky Jois, 2013-16



### SINGLE SEASON TEAM & OPPONENT HIGHS & LOWS

Note: Statistical records are incomplete prior to the 1983-84 season when EWU moved to NCAA Division I. In some instances, statistics in some categories were not kept prior to that time. If different than the NCAA Division I marks, all-time records from available statistics are listed in () below the NCAA Division I record. Those marked with a ^ came during EWU's 2020-21 season which was limited to 24 games because of the Covid-19 pandemic

Category	EWU High	EWU Low	Opponent High	Opponent Low
Points	2,820 – 2015	1,695 – 1993	2,616 – 2016	1,893 – 2005 ^1,690 – 2021
Points Per Game	84.2 – 2007 (90.0 – 1972)	65.2 – 1993	82.6 – 2007	65.8 – 1986 (63.9 – 1982)
Scoring Margin	+8.1 – 2020 (+17.9 – 1977)	-12.5 – 1987		
Field Goals Made	977 – 2015 (1027 – 1972)	611 – 2005 (336 – 1949)	953 – 2016	647 – 2005 (634 – 1969) ^617 – 2021
Field Goal Attempts	2045 – 2015 (2275 – 1972)	1,385 – 1988	2071 – 2022	1,358 – 2001
Field Goal Percentage	.495/846x1,708 - 2007 (.526/983x1,869 - 1977)	.406/652x1,604 - 2008 (.351/602x1,717 - 1967)	.514/796x1,550 – 1984	.417/617x1,479 - 2021 (.330/532x1,610 - 1954)
3-Point FG Made	356 – 2016	74 – 1987	291 – 2019	102 – 1987
3-Point FG Attempted	924 – 2016	192 – 1987	867 – 2022	254 – 1987
3-Point FG Percentage	.400/344x860 - 2015	.308/102x331 - 1996	.420/144x343 - 1989	.314/166x529 - 2021
Free Throws Made	561 – 2007	306 – 1984	639 – 2012	381 – 1986 ^290 – 2021
Free Throws Attempted	762 – 2007 (791 – 1972)	415 – 1984	925 – 2012	559 – 1986 (455 – 1975) ^401 – 2021
Free Throw Percentage	.791/341x431 – 2021	.590/359x609 – 1987	. <b>754/478x634 – 2022</b> (.739/439x594 – 1979)	.654/384x587 – 1997
Rebounds	<b>1,247 – 2022</b> (1,532 – 1967)	729 – 1984	1,242 – 2013 (1,242 – 1972)	^827 – 2021 827 – 1996
Rebounds Per Game	38.3 – 2020 (59.7 – 1967)	28.0 – 1984	42.8 – 1991 (53.5 – 1969)	29.8 – 2001
Offensive Rebounds	429 – 1990	241 – 2002 ^182 – 2021	420 – 2013	234 - 1996 ^232 - 2021
Off. Reb. Per Game	14.8 -1990	7.6 – 2021	14.0 -1991	9.0 -1996
Rebounding Margin	+4.6 – 1986 (+10.8 – 1970)	-5.4 – 1987 (-11.4 – 1968)		
Assists	544 – 2020 (726 – 1977)	299 – 1993 (273 – 1970)	516 – 2015 (521 – 1980)	343 – 2005 (215 – 1971) ^278 – 2021
Assists Per Game	17.7 – 2007 (26.9 – 1976)	11.5 – 2008	17.4 – 1997 (18.1 – 1979)	11.1 – 2003 (7.7 – 1971)
Steals	336 – 1990 (476 – 1977)	129 – 1993 ^115 – 2021	260 – 2003	160 – 1993 (141 – 1980) ^138 – 2021
Steals Per Game	11.5 – 1990	4.6 – 2017	8.4 – 2003	5.5 – 2018 & 2015 (5.2 – 1982)
Blocked Shots	176 – 2013	34 – 1988	137 – 2010	55 – 1990 (35 – 1980) ^53 – 2021
Blocked Shots Per Game	5.7 – 2013	1.3 – 1988	4.6 – 2010	1.9 – 1990 (1.2 – 1980)
Turnovers	537 – 1987	365 – 2000 ^277 – 2021	542 – 1990 (568 – 1977)	341 – 2013 ^279 – 2021

Turnovers Per Game	19.2 – 1987	10.7 – 2015	18.6 – 1990 (19.6 – 1977)	10.6 – 2017
Turnover Margin	+4.14 – 1990	-4.9 – 1988		
Fouls	723 – 2012	499 – 1996 ^407 – 2021	665 – 2002	431 – 1996
Fouls Per Game	24.4 – 1992 (25.4 – 1966)	17.0 – 2021	22.1 – 2002	16.6 – 1996
Disqualifications	42 – 1992	8 – 2009	29 – 1990	5 – 2009



BOGDAN BLIZNYUK had the first triple-double in school history with 11 points, 14 rebounds and 10 assists in a 96-73 victory over Northern Arizona on Jan. 16, 2016. He made 4-of-12 shots from the field and both of his free throws, and also had three blocked shots. Not even Rodney Stuckey, former NBA guard, or former All-Big Sky point guard Drew Brandon, were able to register the rare feat. On nine occasions an Eastern player has flirted with a triple-double (within a combined total of three rebounds and/or assists), including four by Bliznyuk, three by Brandon and one each by Stuckey and Justin Crosgile.

#### **EAGLES CENTURY CLUB**

(Total of 78 Games With 100+ Points . . . 2015-16 and 2006-07 are the only seasons in 33 years as a member of NCAA Division I that Eastern has scored at least 100 points in four games. The overall record for 100-point performances is eight set in the 1970-71 season)

2.         2/4/17         Portland State         130-124           3.         11/15/15         George Fox         126-64           4.         1/20/69         Eastern Montana         124-94           5.         2/27/72         St. Martin's         120-77           12/22/71         Metropolitan State         120-70           7.         2/2/91         U.S. International         118-83           8.         2/8/86         U.S. International         116-82           9.         12/5/75         Montana Tech         115-58           12/6/76         Montana Tech         115-58           11.         12/30/80         Eastern Oregon         114-91           1/28/72         Alaska-Fairbanks         114-84           13.         1/28/16         Portland State         112-83           12/4/10         New Hope         112-41           12/29/99         Cascade College         112-86           16.         11/15/21         Walla Walla         111-71           1/12/76         Eastern Oregon         111-79           1/2/4/71         Carroll         111-79           1/2/4/70         St. Martin's         110-10           1/2/4/70         S	1.	12/13/19	Multnomah (also Big Sky Conference record)	·
3.         11/15/15         George Fox         126-64           4.         1/20/69         Eastern Montana         124-94           5.         2/27/72         St. Martin's         120-77           12/22/71         Metropolitan State         120-70           7.         2/2/91         U.S. International         118-83           8.         2/8/86         U.S. International         116-82           9.         12/5/75         Montana Tech         115-58           12/6/76         Montana Tech         115-58           11.         12/30/80         Eastern Oregon         114-91           1/28/72         Alaska-Fairbanks         114-91           1/28/72         Alaska-Fairbanks         112-83           12/4/10         New Hope         112-41           12/29/99         Cascade College         112-81           16.         11/15/21         Walla Walla         111-71           1/12/76         Eastern Oregon         111-75           12/4/71         Carroll         111-79           19.         11/27/06         Cal State Fullerton         110-100           12/4/70         St. Martin's         110-113           12/22/67         Alaska-Fairba			· · · · · · · · · · · · · · · · · · ·	
4.         1/20/69         Eastern Montana         124-94           5.         2/27/72         St. Martin's         120-77           12/22/71         U.S. International         118-83           8.         2/8/86         U.S. International         116-82           9.         12/5/75         Montana Tech         115-58           11.         12/30/80         Eastern Oregon         114-91           1/28/72         Alaska-Fairbanks         114-84           13.         1/28/16         Portland State         112-83           12/4/10         New Hope         112-41           12/29/99         Cascade College         112-86           16.         11/15/21         Walla Walla         111-71           1/12/76         Eastern Oregon         111-75           12/4/71         Carroll         111-79           19.         11/27/06         Cal State Fullerton         110-100           12/4/70         St. Martin's         110-101           12/22/17         Alaska-Fairbanks         110-72           22.         1/15/72         Oregon Tech         108-84           23.         11/5/19         Portland Bible         107-25           12/8/67				
5.         2/27/72         St. Martin's			•	
12/22/71         Metropolitan State         120-70           7.         2/2/91         U.S. International         118-83           8.         2/8/86         U.S. International         116-82           9.         12/5/75         Montana Tech         115-58           12/6/76         Montana Tech         115-58           12/6/76         Montana Tech         115-58           11.         12/30/80         Eastern Oregon         114-91           1/28/12         Alaska-Fairbanks         114-91           1/28/16         Portland State         112-83           12/4/10         New Hope         112-41           12/29/99         Cascade College         112-86           16.         11/15/21         Walla Walla         111-71           1/12/76         Eastern Oregon         111-75           12/4/71         Carroll         111-75           12/4/70         St. Martin's         110-100           12/4/70         St. Martin's         110-13           12/22/67         Alaska-Fairbanks         110-72           22.         1/15/72         Oregon Tech         108-84           23.         11/5/19         Portland Bible         107-25				
7.         2/2/91         U.S. International         118-83           8.         2/8/86         U.S. International         116-82           9.         12/5/75         Montana Tech         115-58           12/6/76         Montana Tech         115-58           11.         12/30/80         Eastern Oregon         114-91           1/28/72         Alaska-Fairbanks         114-84           13.         1/28/16         Portland State         112-83           12/4/10         New Hope         112-41           12/29/99         Cascade College         112-86           16.         11/15/21         Walla Walla         111-71           1/12/76         Eastern Oregon         111-75           12/4/71         Carroll         111-79           19.         11/27/06         Cal State Fullerton         110-10           12/4/70         St. Martin's         110-113           12/22/67         Alaska-Fairbanks         110-72           22.         1/15/72         Oregon Tech         108-84           23.         11/5/19         Portland Bible         107-25           12/8/67         Carroll         107-18           25.         1/14/16         S	] 5.			
8.       2/8/86       U.S. International       116-82         9.       12/5/75       Montana Tech       115-58         12/6/76       Montana Tech       115-58         11.       12/30/80       Eastern Oregon       114-91         1/28/72       Alaska-Fairbanks       114-84         13.       1/28/16       Portland State       112-83         12/4/10       New Hope       112-41         12/29/99       Cascade College       112-86         16.       11/15/21       Walla Walla       111-71         1/12/76       Eastern Oregon       111-75         12/4/71       Carroll       111-79         19.       11/27/06       Cal State Fullerton       110-100         12/4/70       St. Martin's       110-113         12/22/67       Alaska-Fairbanks       110-113         12/22/67       Alaska-Fairbanks       110-12         2.       1/15/72       Oregon Tech       108-84         2.3       11/5/19       Portland Bible       107-25         12/8/67       Carroll       107-25         12/8/67       Carroll       107-118         25.       1/14/16       Southern Utah       106-80	7		•	
9.       12/5/75       Montana Tech				
12/6/76       Montana Tech       115-58         11.       12/30/80       Eastern Oregon       114-91         1/28/72       Alaska-Fairbanks       114-84         13.       1/28/16       Portland State       112-83         12/4/10       New Hope       112-41         12/29/99       Cascade College       112-86         16.       11/15/21       Walla Walla       111-71         1/12/76       Eastern Oregon       111-75         12/4/71       Carroll       111-75         12/4/71       Carroll       110-100         12/4/70       St. Martin's       110-100         12/4/70       St. Martin's       110-113         12/22/67       Alaska-Fairbanks       110-72         22.       1/15/72       Oregon Tech       108-84         23.       11/5/79       Portland Bible       107-25         12/8/67       Carroll       107-118         25.       1/14/16       Southern Utah       106-80         11/2/89       Nevada (Reno)       106-115         2/15/80       Lewis Clark State       106-91         12/11/76       Whitworth       106-83         2/19/71       Oregon Tech <td< td=""><td></td><td></td><td></td><td></td></td<>				
11.       12/30/80       Eastern Oregon       114-91         1/28/72       Alaska-Fairbanks       114-84         13.       1/28/16       Portland State       112-83         12/4/10       New Hope       112-41         12/29/99       Cascade College       112-86         16.       11/15/21       Walla Walla       111-71         1/12/76       Eastern Oregon       111-75         12/4/71       Carroll       111-79         19.       11/27/06       Cal State Fullerton       110-100         12/4/70       St. Martin's       110-113         12/22/67       Alaska-Fairbanks       110-72         22.       1/15/72       Oregon Tech       108-84         23.       11/5/72       Oregon Tech       108-84         23.       11/5/72       Oregon Tech       107-25         12/8/67       Carroll       107-25         12/8/67       Carroll       107-25         12/8/67       Carroll       106-80         11/21/96       The Evergreen State       106-80         11/21/89       Nevada (Reno)       106-115         2/15/80       Lewis Clark State       106-91         12/14/76 <td< td=""><td>0.</td><td></td><td></td><td></td></td<>	0.			
1/28/72       Alaska-Fairbanks       114-84         13.       1/28/16       Portland State       112-83         12/4/10       New Hope       112-41         12/29/99       Cascade College       112-86         16.       11/15/21       Walla Walla       111-71         1/12/76       Eastern Oregon       111-75         12/4/71       Carroll       111-79         19.       11/27/06       Cal State Fullerton       110-100         12/4/70       St. Martin's       110-113         12/22/67       Alaska-Fairbanks       110-72         22.       1/15/72       Oregon Tech       108-84         23.       11/5/19       Portland Bible       107-25         12/8/67       Carroll       107-118         25.       1/14/16       Southern Utah       106-80         11/21/06       The Evergreen State       106-80         11/21/98       Nevada (Reno)       106-115         2/15/80       Lewis Clark State       106-91         12/17/6       Whitworth       106-70         1/16/76       Southern Oregon       105-84         2/2/173       Southern Oregon       105-86         1/2/18/61       L	11			
13.       1/28/16       Portland State       112-83         12/4/10       New Hope       112-41         12/29/99       Cascade College       112-86         16.       11/15/21       Walla Walla       111-71         1/12/76       Eastern Oregon       111-75         12/4/71       Carroll       111-79         19.       11/27/06       Cal State Fullerton       110-100         12/4/70       St. Martin's       110-113         12/22/67       Alaska-Fairbanks       110-72         22.       1/15/72       Oregon Tech       108-84         23.       11/5/19       Portland Bible       107-25         12/8/67       Carroll       107-118         25.       1/14/16       Southern Utah       106-80         11/21/06       The Evergreen State       106-65         1/1/2/89       Nevada (Reno)       106-115         2/15/80       Lewis Clark State       106-91         12/17/6       Whitworth       106-83         2/19/71       Oregon Tech       105-70         11/16/76       Southern Oregon       105-86         2/20/71       Southern Oregon       105-86         2/20/71       Souther	'''			
12/4/10       New Hope       112-41         12/29/99       Cascade College       112-86         16.       11/15/21       Walla Walla       111-71         1/12/76       Eastern Oregon       111-75         12/4/71       Carroll       111-79         19.       11/27/06       Cal State Fullerton       110-100         12/4/70       St. Martin's       110-113         12/22/67       Alaska-Fairbanks       110-72         22.       1/15/72       Oregon Tech       108-84         23.       11/5/19       Portland Bible       107-25         12/8/67       Carroll       107-118         25.       1/14/16       Southern Utah       106-80         11/21/06       The Evergreen State       106-65         1/12/89       Nevada (Reno)       106-115         2/15/80       Lewis Clark State       106-91         12/176       Whitworth       106-83         2/19/71       Oregon Tech       105-70         1/16/76       Southern Oregon       105-84         2/2/73       Southern Oregon       105-86         2/20/71       Southern Oregon       105-86         2/20/71       Southern Oregon <t< td=""><td>13</td><td></td><td></td><td></td></t<>	13			
12/29/99       Cascade College       112-86         16.       11/15/21       Walla Walla       111-71         1/12/76       Eastern Oregon       111-75         12/4/71       Carroll       111-79         19.       11/27/06       Cal State Fullerton       110-100         12/4/70       St. Martin's       110-113         12/22/67       Alaska-Fairbanks       110-72         22.       1/15/72       Oregon Tech       108-84         23.       11/5/19       Portland Bible       107-25         12/8/67       Carroll       107-118         25.       1/14/16       Southern Utah       106-80         11/21/06       The Evergreen State       106-65         1/12/89       Nevada (Reno)       106-115         2/15/80       Lewis Clark State       106-91         12/176       Whitworth       106-83         2/19/71       Oregon Tech       105-70         1/16/76       Southern Oregon       105-84         2/2/73       Southern Oregon       105-86         2/20/71       Southern Oregon       105-86         2/20/71       Southern Oregon       105-86         2/20/71       Southern Oregon	10.			
16.       11/15/21       Walla Walla       111-71         1/12/76       Eastern Oregon       111-75         12/4/71       Carroll       111-79         19.       11/27/06       Cal State Fullerton       110-100         12/4/70       St. Martin's       110-113         12/22/67       Alaska-Fairbanks       110-72         22.       1/15/72       Oregon Tech       108-84         23.       11/5/19       Portland Bible       107-25         12/8/67       Carroll       107-118         25.       1/14/16       Southern Utah       106-80         11/21/06       The Evergreen State       106-65         1/12/89       Nevada (Reno)       106-115         2/15/80       Lewis Clark State       106-91         12/11/76       Whitworth       106-83         2/19/71       Oregon Tech       105-70         1/16/76       Southern Oregon       105-84         2/2/73       Southern Oregon       105-86         2/20/71       Southern Oregon       105-86         2/20/71       Southern Oregon       105-85         12/18/61       Lewis Clark State       105-69         37.       Five Occasions			•	
1/12/76       Eastern Oregon       111-75         12/4/71       Carroll       111-79         19.       11/27/06       Cal State Fullerton       110-100         12/4/70       St. Martin's       110-113         12/22/67       Alaska-Fairbanks       110-72         22.       1/15/72       Oregon Tech       108-84         23.       11/5/19       Portland Bible       107-25         12/8/67       Carroll       107-118         25.       1/14/16       Southern Utah       106-80         11/21/06       The Evergreen State       106-65         1/12/89       Nevada (Reno)       106-115         2/15/80       Lewis Clark State       106-91         12/17/6       Whitworth       106-83         2/19/71       Oregon Tech       106-77         31.       2/14/76       Oregon Tech       105-70         1/16/76       Southern Oregon       105-84         2/2/73       Southern Oregon       105-86         2/20/71       Southern Oregon       105-86         2/20/71       Southern Oregon       105-85         12/18/61       Lewis Clark State       105-69         37.       Five Occasions	16.		· · · · · · · · · · · · · · · · · · ·	
12/4/71       Carroll				
19.       11/27/06       Cal State Fullerton       110-100         12/4/70       St. Martin's       110-113         12/22/67       Alaska-Fairbanks       110-72         22.       1/15/72       Oregon Tech       108-84         23.       11/5/19       Portland Bible       107-25         12/8/67       Carroll       107-118         25.       1/14/16       Southern Utah       106-80         11/21/06       The Evergreen State       106-65         1/12/89       Nevada (Reno)       106-115         2/15/80       Lewis Clark State       106-91         12/1/76       Whitworth       106-83         2/19/71       Oregon Tech       106-77         31.       2/14/76       Oregon Tech       105-70         1/16/76       Southern Oregon       105-84         2/2/73       Southern Oregon       105-86         2/20/71       Southern Oregon       105-86         2/20/71       Southern Oregon       105-85         12/18/61       Lewis Clark State       105-69         37.       Five Occasions       104         42.       Eight Occasions       103         50.       Six Occasions       1			· · · · · · · · · · · · · · · · · · ·	
12/4/70       St. Martin's       110-113         12/22/67       Alaska-Fairbanks       110-72         22.       1/15/72       Oregon Tech       108-84         23.       11/5/19       Portland Bible       107-25         12/8/67       Carroll       107-118         25.       1/14/16       Southern Utah       106-80         11/21/06       The Evergreen State       106-65         1/12/89       Nevada (Reno)       106-115         2/15/80       Lewis Clark State       106-91         12/1/76       Whitworth       106-83         2/19/71       Oregon Tech       106-77         31.       2/14/76       Oregon Tech       105-70         1/16/76       Southern Oregon       105-84         2/2/73       Southern Oregon       105-86         2/20/71       Southern Oregon       105-86         2/20/71       Southern Oregon       105-85         12/18/61       Lewis Clark State       105-69         37.       Five Occasions       104         42.       Eight Occasions       103         50.       Six Occasions       102         56.       Eight Occasions       101 <td>19.</td> <td>11/27/06</td> <td></td> <td></td>	19.	11/27/06		
12/22/67       Alaska-Fairbanks       .110-72         22.       1/15/72       Oregon Tech       .108-84         23.       11/5/19       Portland Bible       .107-25         12/8/67       Carroll       .107-118         25.       1/14/16       Southern Utah       .106-80         11/21/06       The Evergreen State       .106-65         1/12/89       Nevada (Reno)       .106-115         2/15/80       Lewis Clark State       .106-91         12/1/76       Whitworth       .106-83         2/19/71       Oregon Tech       .106-77         31.       2/14/76       Oregon Tech       .105-70         1/16/76       Southern Oregon       .105-84         2/2/73       Southern Oregon       .105-86         2/20/71       Southern Oregon       .105-86         2/20/71       Southern Oregon       .105-85         12/18/61       Lewis Clark State       .105-69         37.       Five Occasions       .104         42.       Eight Occasions       .103         50.       Six Occasions       .102         56.       Eight Occasions       .101		12/4/70		
22.       1/15/72       Oregon Tech       108-84         23.       11/5/19       Portland Bible       107-25         12/8/67       Carroll       107-118         25.       1/14/16       Southern Utah       106-80         11/21/06       The Evergreen State       106-65         1/12/89       Nevada (Reno)       106-115         2/15/80       Lewis Clark State       106-91         12/1/76       Whitworth       106-83         2/19/71       Oregon Tech       106-77         31.       2/14/76       Oregon Tech       105-70         1/16/76       Southern Oregon       105-84         2/2/73       Southern Oregon       105-86         2/20/71       Southern Oregon       105-86         2/20/71       Southern Oregon       105-85         12/18/61       Lewis Clark State       105-69         37.       Five Occasions       104         42.       Eight Occasions       103         50.       Six Occasions       102         56.       Eight Occasions       101		12/22/67	Alaska-Fairbanks	110-72
23.       11/5/19       Portland Bible       107-25         12/8/67       Carroll       107-118         25.       1/14/16       Southern Utah       106-80         11/21/06       The Evergreen State       106-65         1/12/89       Nevada (Reno)       106-115         2/15/80       Lewis Clark State       106-91         12/1/76       Whitworth       106-83         2/19/71       Oregon Tech       105-70         31.       2/14/76       Oregon Tech       105-70         1/16/76       Southern Oregon       105-84         2/2/73       Southern Oregon       105-84         2/20/71       Southern Oregon       105-86         2/20/71       Southern Oregon       105-85         12/18/61       Lewis Clark State       105-69         37.       Five Occasions       104         42.       Eight Occasions       103         50.       Six Occasions       102         56.       Eight Occasions       101	22.	1/15/72		
25.       1/14/16       Southern Utah       106-80         11/21/06       The Evergreen State       106-65         1/12/89       Nevada (Reno)       106-115         2/15/80       Lewis Clark State       106-91         12/1/76       Whitworth       106-83         2/19/71       Oregon Tech       105-70         31.       2/14/76       Oregon Tech       105-70         1/16/76       Southern Oregon       105-84         2/2/73       Southern Oregon       105-69         1/14/72       Southern Oregon       105-86         2/20/71       Southern Oregon       105-85         12/18/61       Lewis Clark State       105-69         37.       Five Occasions       104         42.       Eight Occasions       103         50.       Six Occasions       102         56.       Eight Occasions       101	23.	11/5/19		
11/21/06       The Evergreen State       106-65         1/12/89       Nevada (Reno)       106-115         2/15/80       Lewis Clark State       106-91         12/1/76       Whitworth       106-83         2/19/71       Oregon Tech       105-70         31.       2/14/76       Oregon Tech       105-70         1/16/76       Southern Oregon       105-84         2/2/73       Southern Oregon       105-69         1/14/72       Southern Oregon       105-86         2/20/71       Southern Oregon       105-85         12/18/61       Lewis Clark State       105-69         37.       Five Occasions       104         42.       Eight Occasions       103         50.       Six Occasions       102         56.       Eight Occasions       101		12/8/67	Carroll	107-118
1/12/89       Nevada (Reno)       106-115         2/15/80       Lewis Clark State       106-91         12/1/76       Whitworth       106-83         2/19/71       Oregon Tech       106-77         31.       2/14/76       Oregon Tech       105-70         1/16/76       Southern Oregon       105-84         2/2/73       Southern Oregon       105-69         1/14/72       Southern Oregon       105-86         2/20/71       Southern Oregon       105-85         12/18/61       Lewis Clark State       105-69         37.       Five Occasions       104         42.       Eight Occasions       103         50.       Six Occasions       102         56.       Eight Occasions       101	25.	1/14/16	Southern Utah	106-80
2/15/80       Lewis Clark State       106-91         12/1/76       Whitworth       106-83         2/19/71       Oregon Tech       106-77         31.       2/14/76       Oregon Tech       105-70         1/16/76       Southern Oregon       105-84         2/2/73       Southern Oregon       105-69         1/14/72       Southern Oregon       105-86         2/20/71       Southern Oregon       105-85         12/18/61       Lewis Clark State       105-69         37.       Five Occasions       104         42.       Eight Occasions       103         50.       Six Occasions       102         56.       Eight Occasions       101		11/21/06	The Evergreen State	106-65
12/1/76       Whitworth       106-83         2/19/71       Oregon Tech       106-77         31.       2/14/76       Oregon Tech       105-70         1/16/76       Southern Oregon       105-84         2/2/73       Southern Oregon       105-69         1/14/72       Southern Oregon       105-86         2/20/71       Southern Oregon       105-85         12/18/61       Lewis Clark State       105-69         37.       Five Occasions       104         42.       Eight Occasions       103         50.       Six Occasions       102         56.       Eight Occasions       101		1/12/89	Nevada (Reno)	106-115
2/19/71       Oregon Tech       106-77         31.       2/14/76       Oregon Tech       105-70         1/16/76       Southern Oregon       105-84         2/2/73       Southern Oregon       105-69         1/14/72       Southern Oregon       105-86         2/20/71       Southern Oregon       105-85         12/18/61       Lewis Clark State       105-69         37.       Five Occasions       104         42.       Eight Occasions       103         50.       Six Occasions       102         56.       Eight Occasions       101		2/15/80	Lewis Clark State	106-91
31.       2/14/76       Oregon Tech		12/1/76	Whitworth	106-83
1/16/76       Southern Oregon       105-84         2/2/73       Southern Oregon       105-69         1/14/72       Southern Oregon       105-86         2/20/71       Southern Oregon       105-85         12/18/61       Lewis Clark State       105-69         37.       Five Occasions       104         42.       Eight Occasions       103         50.       Six Occasions       102         56.       Eight Occasions       101		2/19/71	Oregon Tech	106-77
2/2/73       Southern Oregon       105-69         1/14/72       Southern Oregon       105-86         2/20/71       Southern Oregon       105-85         12/18/61       Lewis Clark State       105-69         37.       Five Occasions       104         42.       Eight Occasions       103         50.       Six Occasions       102         56.       Eight Occasions       101	31.	2/14/76	Oregon Tech	105-70
1/14/72       Southern Oregon       105-86         2/20/71       Southern Oregon       105-85         12/18/61       Lewis Clark State       105-69         37.       Five Occasions       104         42.       Eight Occasions       103         50.       Six Occasions       102         56.       Eight Occasions       101		1/16/76	Southern Oregon	105-84
2/20/71       Southern Oregon       105-85         12/18/61       Lewis Clark State       105-69         37.       Five Occasions       104         42.       Eight Occasions       103         50.       Six Occasions       102         56.       Eight Occasions       101		2/2/73	Southern Oregon	105-69
12/18/61       Lewis Clark State       105-69         37.       Five Occasions       104         42.       Eight Occasions       103         50.       Six Occasions       102         56.       Eight Occasions       101		1/14/72	Southern Oregon	105-86
37.       Five Occasions       104         42.       Eight Occasions       103         50.       Six Occasions       102         56.       Eight Occasions       101		2/20/71	Southern Oregon	105-85
42.       Eight Occasions       103         50.       Six Occasions       102         56.       Eight Occasions       101		12/18/61	Lewis Clark State	105-69
50.       Six Occasions	37.		Five Occasions	104
56. Eight Occasions	42.		Eight Occasions	103
— <del>— — — — — — — — — — — — — — — — — — </del>	50.		Six Occasions	102
64. 15 Occasions	56.		Eight Occasions	101
	64.		15 Occasions	100



#### POINTS SCORED

Mason Peatling Bogdan Bliznyuk Jacob Wiley Rodney Stuckey 5. 44 David Peed

6. 42 Tyler Harvey Adris DeLeon

8 41 Jacob Davison Bogdan Bliznyuk 40 Kevin Sattler

11 39 Jacob Davison Tyler Harvey Kevin Winford

14. 38 Linton Acliese III Jacob Wiley Jacob Wiley Venky Jois Venky Jois Tyler Harvey Rodney Stuckey

21. 37 Austin McBroom Tyler Harvey David Peed David Peed

Jacob Wiley Austin McBroom Tyler Harvey Rodney Stuckey Rodney Stuckey Marc Axton Aaron Olson Karim Scott Randy Buss

34. 35 Tanner Groves Bogdan Bliznyuk Austin McBroom Tyler Harvey Tony Chrisman Jeff Reinland

40 34 Jacob Davison Jacob Wiley Bogdan Bliznyuk Tyler Harvey Rodney Stuckey Rodney Stuckey David Peed David Peed Dick Eicher Randy Buss

Walt Hartman 51. 33 Jacob Wiley Austin McBroom Benny Valentine Marc Axton Shannon Taylor

Dick Edwards 57. 32 Rylan Bergersen Jesse Hunt Bogdan Bliznyuk Bogdan Bliznyuk Bogdan Bliznyuk Bogdan Bliznyuk Bogdan Bliznyuk Ognjen Miljkovic Dick Edwards Dick Edwards Dick Edwards

David Peed 70 31 Jacob Davison Bogdan Bliznyuk Bogdan Bliznyuk Seattle (12-4-16)

Multnomah (12-13-19) Portland State (2-4-17) Portland State (2-4-17) Northern Arizona (1-5-06) UC Irvine (12-13-88) Idaho (3-12-15) Northern Colorado (1-17-08) Northern Arizona (2-4-19) Sacramento State (2-1-18) Idaho State (2-11-88) North Dakota (12-8-19) Weber State (1-1-15) New Hope (12-14-10) Montana State (2-17-22) Idaho State (2-25-17) Sacramento State (2-2-17) Seattle 12-6-14 Eastern Oregon 11-30-14 Northern Colorado (2-1-14) Portland State (3-4-06) Northern Colorado (2-13-16) Northern Arizona (2-15-14) Nevada-Reno (1-12-89) Nevada-Reno (1-20-90) Weber State (1-14.17) Portland State (2-20-16) Southern Utah (1-23-14) Portland State (2-10-07) Montana (1-28-06) Cascade (12-1-04) Cascade (12-29-99) Cal Poly, SLO (11-25-97) Metropolitan State (12-22-71) Kansas (3-20-21) Portland State (3-8-18) North Dakota (2-11-16) Northern Colorado (1-22-15) Central Washington (2-26-85) Seattle Pacific (2-10-83) Montana (2-6-20) Montana State (1-28-17) Morehead State (12-13-16) Lewis-Clark State (12-22-14) Weber State (2-7-07) Boise State (12-29-05) Northern Arizona (1-14-89)

North Dakota (2-9-17) Davidson (12-9-15) Sacramento State (1-4-09) Gonzaga (12-21-04) Idaho State (2-25-98) Seattle Pacific (1-8-54) Omaha (12-4-21) UMKC (11-17-18) Southern Utah (3-9-18) Southern Utah (3-1-18) Weber State (3-10-17) Southern Utah (3-2-17) San Francisco (11-27-16) Bogdan Bliznyuk Bryant (11-21-16) Portland State (1-27-14) Puget Sound (2-20-54) Central Washington (2-6-54) Puget Sound (2-21-59) Idaho (2-5-89)

Southern Utah (1-16-21)

San Francisco (12-7-17)

Old Dominion (12-23-88)

Western Montana (1-2-71)

Colorado State (1951)

### Single Game Leaders



**MARC AXTON** 

82. 30

Tyler Harvey Tyler Harvey Glen Dean Benny Valentine Rodney Stuckey Chris Hester Shannon Taylor Dave Hayden Kevin Sattler

Linton Acliese III Jacob Davison Mason Peatling Cody Benzel Bogdan Bliznyuk Jacob Wiley Austin McBroom Rodney Stuckey Chris White Bob Burkhart Dick Koford Jim Boxley Dave Lofton Randy Buss Mark Seil

Steve Hook

Bernie Hite

California (12-19-15) Northern Colorado (2-27-14) Northern Arizona (2-16-11) Northern Colorado (1-15-09) Portland State (1-14-06) Idaho State (1-26-02) Valparaiso (12-12-98) Western Oregon (2-6-71) Western Baptist (12-15-87) Northern Arizona (1-1-22) Portland State (2-15-20) Southern Utah (1-25-20) Idaho State (3-7-19) Wyoming (12-12-17) Northern Arizona (1-19-17) Weber State (3-5-16) UC Riverside (12-10-05) Cal State Northridge (3-1-01) Carroll (12-15-56) College of Idaho (1-2-60) Lewis Clark State (2-24-68) Eastern Montana (1-20-69) Simon Fraser (2-16-70) Oregon Tech (1-15-72) Eastern Oregon (1-6-73) St. Martin's (12-18-74)

#### **FIELD GOALS MADE**

Mason Peatling 24 2. 18 Jacob Wiley David Peed

17 Jacob Davison 16 5. Karim Scott

Bogdan Bliznyuk 6. 15 Jacob Wiley Venky Jois Rodney Stuckey Aaron Olson Kevin Sattler David Peed David Peed

14. 14 Bogdan Bliznyuk Jacob Wiley Jacob Wilev Jacob Wiley Kevin Winford Rodney Stuckey Rodney Stuckey Adris Del eon Tony Chrisman Dick Edwards Rodney Stuckey Multnomah (12-13-19) [30] Portland State (2-4-17) [29] UC-Irvine (12-13-88) [27] North Dakota (12-8-19) [27] Cal Poly, SLO (11-25-97) [20] Sacramento State (2-1-18) [18] Weber State (1-14-17) [20] Eastern Oregon (11-30-14) [21] Northern Arizona (1-5-05) [21] Cascade (12-29-99) [18] Idaho State (2-11-88) [19] Nevada-Reno (1-12-89) [24] Nevada-Reno (1-20-90) [21] Portland State (2-4-17) [29] Sacramento State (2-2-17) [23] Montana State (1-28-17) [18] Northern Arizona (1-19-17) [16] New Hope (12-4-10) [27] Portland State (2-10-07) [22] Montana (1-28-06) [21] Northern Colorado (1-17-08) [28] Central Wash. (2-26-85) [19] Puget Sound (2-20-54) Portland State (3-4-06) [20]

#### FIELD GOALS ATTEMPTED

30 Mason Peatling 29 Bogdan Bliznyuk 3. Adris DeLeon Jacob Davison Jacob Davison Kevin Winford

David Peed 8. Jacob Davison Boqdan Bliznyuk Rodney Stuckey Rodney Stuckey Rodney Stuckey Deon Williams

14. 24 Bogdan Bliznyuk Justin Crosgile Collin Chiverton Roosevelt Brown David Peed

Multnomah (12-13-19) [24] Portland State (2-4-17) [14] Northern Colorado (1-17-08) [14] Southern Utah (1-16-21) [11] North Dakota (12-8-19) [17] New Hope (12-14-10) [14] UC-Irvine (12-13-88) [18] Boston College (11-20-19) [10] Seattle (12-4-16) [12] UC Santa Barbara (2-17-07) [11] Cal St. Fullerton (11-27-06) [11] Washington (11-24-06) [11] Weber State (1-16-99) [10] Northern Arizona (3-4-17) [9] Washington State (11-10-12) [9] Gonzaga (11-11-11) [8] Seattle (11-22-85) [10]

#### 3-POINT FIELD GOALS MADE

1. 10 Tyler Harvey Kevin Winford 3. Jacob Davison Tyler Harvey

Cody Benzel Felix Von Hofe Tyler Harvey Tyler Harvey Justin Crosgile Kevin Winford

Northern Colorado (2-1-14) [15] New Hope (12-4-10) [23] Southern Utah (1-16-21) [18] Northern Arizona (2-15-14) [16] Idaho State (3-7-19) [15] Denver (12-20-15) [14] Idaho (3-12-15) [12] Lewis-Clark State (12-22-14) [10] Idaho (12-6-12) [16] Idaho (11-27-10) [16]

Nevada-Reno (1-12-89) [15]

#### 3-POINT FIELD GOALS ATTEMPTED New Hope (12-4-10) [10]

Kevin Winford 23 1 2. 18 Jacob Davison 3. 17 Justin Crosgile Tyler Harvey Justin Crosgile Kevin Winford 15 Cody Benzel 15 Tyler Harvey

Southern Utah (1-16-21) [9] Washington State (11-10-12) [7] Northern Arizona (2-15-14) [9] Idaho (12-6-12) [8] Idaho (11-27-10) [8] Idaho State (3-7-19) [8] Northern Colorado (2-1-14) [10]

#### FREE THROWS MADE

Tyler Harvey 2. 17 Bogdan Bliznyuk Matt Piper 16 Bogdan Bliznyuk

Southern Utah (1-23-14) [20] Portland State (2-4-17) [20] Humboldt State (12-28-82) [21] Northern Arizona (1-18-18) [16]

- Jason Lewis Bogdan Bliznyuk 15 Rodney Stuckey
- 14 Chris White Ryan Hansen Kevin Groves Kevin Groves
- 12. 13 Bogdan Bliznyuk Austin McBroom Tyler Harvey Tyler Harvey

Weber State (1-27-01) [16] Southern Utah (3-2-17) [16] Sacramento State (1-25-07) [16] CS Northridge (3-1-01) [15] Weber State (1-22-00) [15] Cal Poly, SLO (12-30-94) [16] Sacramento St. (1-19-95) [16] Portland State (1-4-18) [13] Sacramento St. (2-18-16) [18] Southern Utah (2-22-14) [15] Northern Arizona (1-16-14) [13]

#### FREE THROWS ATTEMPTED

- Matt Piper 21 2 20 Bogdan Bliznyuk Tyler Harvey
- 18 Austin McBroom 5. 17 Brian Sullivan Jerome Hall
- 16 Bogdan Bliznyuk Bogdan Bliznyuk Rodney Stuckey Venky Jois Martin Seiferth Adris DeLeon Jason Lewis Kevin Groves

Kevin Groves

Humboldt State (12-28-82) [17] Portland State (2-4-17) [17] Southern Utah (1-23-14) [20] Sacramento St. (2-18-16) [13] Drake (12-7-90) [11] U.S. International (2-14-87) [8] Southern Utah (3-2-17) [16] Southern Utah (3-2-17) [15] Sacramento State (1-25-07) [15] Southern Utah (2-22-14) [9] CS Northridge (11-12-12) [11] Northern Colorado (1-17-08) [11] Weber State (1-27-01) [16] Cal Poly, SLO (12-30-94) [14]

Sacramento State (1-19-95) [14]

Oregon Tech (1-15-72)

Multnomah (12-13-19)

Seattle (11-9-19)

Whitman (11-17-09)

Walla Walla (11-19-13)

Idaho State (1-20-86)

Portland State (2-4-17)

CS Northridge (11-12-12)

Sacramento State (2-4-12)

Sacramento State (1-26-19)

Northern Colorado (1-27-20)

Lewis-Clark State (11-18-06)

Northern Colorado (2-28-13)

#### **REBOUNDS**

- Dave Hayden 28 Mason Peatling Kim Aiken Jr. Paul Butorac 5. 21 Martin Seiferth
- 6. 19 Kim Aiken Jr. Brandon Moore
- Martin Seiferth Cliff Ederaine John Randa
- 11. 17 Jesse Hunt Jacob Wiley Martin Seiferth Cliff Ederaine Andy Genao Kevin Lewis Melvin Lewis Rick Swanwick John Randa
- 20 16 Jesse Hunt Venky Jois Venky Jois Laron Griffin Melvin Lewis Kemo Patrick Nate Perkins John Randa
- 28 15 Tanner Groves Mason Peatling Kim Aiken Jr. Kim Aiken Jr. On 16 other occasions

New Hope (12-4-10) UC Irvine (11-19-08) Montana State (2-19-98) Cornell (12-3-94) Northern Arizona (1-27-94) Boise State (11-27-85) Idaho State (3-7-19) Denver (12-20-15) Weber State (3-7-15) Northwest Univ. (11-18-10) Boise State (2-11-95) Valparaiso (11-24-90) Nevado-Reno (1-12-89) Western Washington (2-21-85) Sacramento State (1-31-21) Northern Arizona (2-22-20) Portland State (1-4-20) North Dakota (12-8-19)

#### **ASSISTS**

Ronn McMahon UC-Irvine (12-13-88) 18 2 **Fd Waters** Oregon Tech (2-14-76) 17 Darryl Harris Oregon Tech (2-19-71) 4. Jamal Jones Cascade (12-29-99) Miami-Ohio (12-30-89) Ronn McMahon 13 Drew Brandon North Dakota (1-24-15) 6. 12 Drew Brandon Northern Colorado (2-1-14) Cal State Northridge (1-20-01) Jason Lewis Brian Sullivan Northern Ariz. (2-16-91) Idaho State (1-4-90) Ronn McMahon 11. 11 Ellis Magnuson Portland Bible (11-5-19)



Pictured from left at the 2015 NCAA Tournament are TYLER HARVEY, VENKY JOIS & PARKER KELLY.

Bogdan Bliznyuk Denver (11-26-16) Drew Brandon Drew Brandon Cliff Colimon Deon Williams Deon Williams Rodrick McClure Melvin Bradlev Leroy Dean Ronn McMahon

Ronn McMahon 23. 10 Luka Vulikic Bogdan Bliznyuk Austin McBroom Drew Brandon Drew Brandon Drew Brandon Justin Crosgile

Glen Dean Glen Dean Rodney Stuckey Rodney Stuckey Rodney Stuckey Rodney Stuckey Jason Lewis Brian Sullivan Ronn McMahon

Ronn McMahon Ronn McMahon Leroy Dean

U.S. International (2-8-86) Nevada-Reno (1-12-89) Northern Arizona (2-24-90) North Dakota St. (12-8-18) Northern Arizona (3-3-18) #Bogdan Bliznyuk Northern Arizona (3-8-16) George Fox (11-15-15) Idaho (1-31-15) Montana State (1-11-14) Walla Walla (11-19-13) USC Upstate (11-21-12) Portland State (1-30-10) Nevada (12-17-09) Idaho State (2-22-07) Weber State (1-27-07) Northern Colorado (1-4-07) Pacific Lutheran (11-19-05) Sacramento State (2-2-02) Valparaiso (11-24-90)

Central Washington (12-10-87)

Central Washington (11-29-89)

Drexel (12-17-88)

Montana (12-2-85)

Lewis-Clark State (12-22-14)

Cal State Northridge (1-5-98)

Seattle (12-6-14)

Linfield (12-8-11)

Portland State (2-4-99)

Santa Clara (12-17-96)

U.S. International (3-2-85)

#### **BLOCKED SHOTS**

Martin Seiferth 8 Venky Jois Martin Seiferth Venky Jois Martin Seiferth 6

Jacob Wiley Venky Jois Venky Jois Venky Jois Martin Seiferth Dexter Griffen

5 Mason Peatling Jacob Wiley Jacob Wiley Jacob Wiley Jacob Wiley Jacob Wiley Jacob Wiley

Sam Houston State (2-23-13) Idaho State (1-3-15) North Dakota (3-2-13) Northern Colorado (1-19-13) Cal State Northridge (11-12-12) San Francisco (11-27-16) Idaho (1-10-15) Idaho State (3-6-14) Sacramento State (1-12-13) Utah Valley (11-20-12) Idaho State (1-2-87) Southern Utah (1-25-20) Idaho (2-17-17) Idaho (12-30-16) Xavier (12-20-16) Seattle (12-4-16)

Jacob Wiley Venky Jois Venky Jois Garrett Moon Venky Jois Venky Jois Frederik Jörg Venky Jois Cliff Ederaine Brandon Moore Brandon Moore Paul Butorac Paul Butorac Jake Beitinger T.J. Williams T.I Williams Joshua Lewis Rick Swanwick David Peed

Seattle (11-23-15) Montanà (2-28-15) Sacramento State (2-12-15) Weber State (1-1-15) Indiana (11-24-14) Walla Walla (11-19-14) Southern Utah (2-16-13) Sacramento State (12-29-10) Whitman (11-17-090 Portland State (2-28-09) Lewis-Clark State (11-18-06) UC Riverside (12-10-05) Cal State Northridge (12-4-05) Weber State (2-23-02) Montana (1-11-02) Montana (2-4-95) Southern Utah (12-28-93) Miami-Ohio (12-30-89)

Portland (12-15-89)

Brigham Young (11-25-89)

Nevada (1-8-91)

Carroll (12-2-67)

Idaho (12-21-06)

Whitman (12-9-70)

Cal Poly (12-23-05)

Washington (12-14-02)

Cal Polv. SLO (11-25-97)

Linfield (11-11-16)

#### **STEALS**

Ronn McMahon 8 Brian Sullivan Ronn McMahon Jim Boxley Darryl Harris

Rodney Stuckey Rodney Stuckey Alvin Snow Karim Scott Ronn McMahon Ronn McMahon Ronn McMahon 13.

6 Drew Brandon Cliff Colimon Rodney Stuckey Alvin Snow Jamal Jones Karim Scott Jerome Hall Ronn McMahon Ronn McMahon Ronn McMahon

Ronn McMahon Ronn McMahon Ronn McMahon Ronn McMahon

Idaho State (3-2-89) Central Washington (11-29-89) Washington (12-13-89) Montana State (2-7-15) Washington State (12-3-11) Eastern Oregon (11-29-06) Montana State (1-11-03) Texas A&M CC (11-22-99) San Diego State (11-22-97) UT-Arlington (2-19-87) Youngstown State (12-29-87) Whitman (12-3-88) Montana (1-7-89)

Miami-Ohio (12-30-89) Idaho State (1-4-90) Northern Arizona (1-18-90) Idaho (3-1-90)

#Part of the first triple-double in school history (11 points, 14 rebounds, 10 assists)

Denver (11-26-16)

Seattle (11-22-16)



#### Season Statistical Leaders

Sco	rina		
1. 2.3. 4. 5. 6. 7. 8. 9.10. 11. 12. 13. 14. 15. 16. 17. 18. 19. 20. 21. 22. 22.	741 738 726 712 701 694 692 677 626 595 571 560 554 550 534 527 525 521 518 511 507 498 496 485	Bogdan Bliznyuk Tyler Harvey Rodney Stuckey Rodney Stuckey Bogdan Bliznyuk Jacob Wiley Austin McBroom Tyler Harvey David Peed Randy Buss Jacob Davison Paul Hungenberg Ron Cox Steele Venters Mason Peatling Cliff Colimon Venky Jois Randy Buss Venky Jois Linton Acliese III Jack Perrault David Peed Jesse Hunt Ron Cox	2018 2015 2006 2007 2017 2017 2016 2014 1989 1972 2020 2019 2012 2016 1971 2015 2022 1945 1990 2019

RONN McMAHON is one of the newest former men's basketball players to be inducted into the Eastern Athletics Hall of Fame. Honored in 2017, McMahon was one of the top point guards in NCAA Division I as a senior in the 1989-90 season when he helped Eastern to an 18-11 record and runner-up finishes in the Big Sky Conference regular season and tournament. His school records of 130 steals and 4.48 average in 1990, as well as his 3.52 career average, all still rank among the top performances in NCAA history.



Free Throws Attempted

254

225

196

192

190

184

184

183

2. 3. 4.

5.

6.

8.

Rodney Stuckey Rodney Stuckey

Bogdan Bliznyuk

Bogdan Bliznyuk

Austin McBroom

Jacob Wiley

Dick Koford

Randy Buss

2005

2022 1991

2011

1998

1983 2015

2021

2002 2001

1994

2017 2004

1992 2001

2012

2017 2020

2007

2006 2018

2017 2017

2014

2016

2015 1983

1972

1980

1954

2007

2006

2017

2017

1960

2018 2016

1972

<b>Sco</b> 1. 2.	ring Avera 24.55 24.20	<b>age</b> Rodney Stuckey Rodney Stuckey	2007 2006					
3.	23.06	Tyler Harvey	2015					
4.	21.84	Tyler Harvey	2014					
5.	21.17	Bogdan Bliznyuk	2018					
6. 7.	20.96 20.87	Austin McBroom David Peed	2016 1989					
7. 8.	20.67	Bogdan Bliznyuk	2017					
9.	20.52	Ron Cox	1976					
10.	20.52	Randy Buss	1972					
11.	20.41	Jacob Wiley	2017					
12.	20.00	Paul Hungenberg	1978					
13.	19.00	Dick Edwards	1954					
14.	18.75	Dave Lofton	1969					
15.	18.61	Randy Buss	1971					
16.	18.50	Dick Édwards	1955					
17.	18.4	Jacob Davison	2020					
18.	17.65	Tony Chrisman	1984					
Field	Field Goals Made							

		. ,	
Field	d Goals	Made	
1.	265	Bogdan Bliznyuk	2018
	265	Jacob Wiley	2017
3.	251	Bogdan Bliznyuk	2017
4.	250	Rodney Stuckey	2006
5.	246	David Peed	1989
6.	237	Ron Cox	1976
7.	230	Tyler Harvey	2015
8.	227	Rodney Stuckey	2007
	227	Randy Buss	1972
10.	220	Venký Jois	2016
	220	Paul Hungenberg	1978

8.	22 <i>1</i> 227	Rodney Stuckey Randy Buss	2007 1972
10.	220	Venky Jois	2016
	220	Paul Hungenberg	1978
Field	d Goals	Attempted	
1.	529	Bogdan Bliznyuk	2017
2.	510	Rodney Stuckey	2006
3.	502	Bogdan Bliznyuk	2018
4. 5.	501	Rodney Stuckey	2007
	500	David Peed	1989
6.	490	Tyler Harvey	2015
7.	488	Austin McBroom	2016
8.	465	Jacob Davison	2020
	465	Tyler Harvey	2014
10.	455	Dave Hayden	1972
11.	430	Cliff Colimon	2012
	430	David Peed	1990

Fiel (Mir	d Goal F	Percentage mpts Per Game)		10. <b>11.</b>	206 <b>198</b>	Marc Axton Steele Venters
1.	67.90	Venky Jois	2016	12.	196	Justin Paola
2. 3.	66.01 64.32	Ron Cox Jacob Wiley	1977 2017	13.	187 187	Kevin Winford Shannon Taylor
4.	64.00	Paul Butorac	2007			•
5.	63.37	Ron Cox	1976	3-Po	int Field	d Goal Percentage
6. 7.	62.35 61.96	Martin Seiferth Laron Griffin	2013 2012	1.	56.7	npt Per Game) Jeff Reinland
8.	61.83	Jeff McAlister	1976	2.	55.8	Bogdan Bliznyuk
9.	61.32	Ron Cox	1974	3.	50.0	Jack Perry
10.	61.05	Venky Jois	2015		50.0 50.0	Marco Quinto
11.	60.48	Mike Cranston	1980		50.0	Marco Quinto Carl Crider
3-P	oint Fiel	d Goals Made		7.	48.5	Ty Gibson
1.	128	Tyler Harvey	2015	8.	46.3	Josh Barnard
2.	115	Austin McBroom	2016	9. 10.	45.9 45.8	Carren Wilson Aaron Olson
3. 4.	109 105	Tyler Harvey Felix Von Hofe	2014 2016	11.	45.6 44.9	Parker Kelly
5.	103	Shannon Taylor	1999	12.	44.8	Cody Benzel
6.	96	Felix Von Hofe	2017	13.	44.8	Jack Perry
7.	88	Collin Chiverton	2012	Г	Th	Mada
8.	86	Steele Venters	2022	1.	Throws	
9.	<b>77</b> 77	<b>Angelo Allegri</b> Justin Paola	<b>2022</b> 1991		215 171	Rodney Stuckey Rodney Stuckey
11.	76	Kim Aiken Jr.	2020	2. 3.	166	Bogdan Bliznyuk
12.	76	Shannon Taylor	1998	4.	161	Bogdan Bliznyuk
13.	73	Marc Axton	2005	5.	159	Jacob Wiley
14.	67	Cody Benzel	2018	6. 7.	156 153	Tyler Harvey Austin McBroom
15.	66 66	Cliff Colimon Kevin Winford	2012 2011	7. 8.	150	Tyler Harvey
17.	65	Parker Kelly	2015	9.	145	Matt Piper
18.	64	Milan Stanojevic	2008	10.	141	Randy Buss
19.	61	Ty Gibson	2018	11. 12.	137	George Abrams
^ B		1 O I . A		12.	133	Dick Edwards

2015

2016

1999

2014

2017

2016

2020

2012

2022

2021/2015/2004 NCAA TOURNAMENT • 2003 NIT • 2018/2017/2016 CBI TOURNAMENT • 2021/2020/2015/2004/2000 BIG SKY CHAMPS

Tyler Harvey
Austin McBroom

Shannon Taylor

Tyler Harvey

Felix Von Hofe

Felix Von Hofe

Collin Chiverton

Angelo Allegri

Kim Aiken Jr.

3-Point Field Goals Attempts

286

264

252

250

248

229

217

2.

3.

4.

5.

6.

											NO 1
9. 10. 11.	181 180 176 176	Venky Jois Matt Piper Venky Jois Tyler Harvey	2016 1983 2015 2015	6. 7. 8. 9.	12.6 12.3 12.1 11.6 11.1	Dave Hayden Ron Cox Ron Cox Randy Buss Dave Hayden	1972 1977 1976 1971 1971	6. 7.	108 107 107 107 105	Ed Waters Cliff Ederaine Rodney Stuckey Darryl Harris Cliff Colimon	1976 2012 2006 1971 2012
Fre	e Throw	Percentage (		10.	11.1	Daverlaydell	1071				2012
		npts Per Game)	22.42	Assi				Bloc	ked Sh		
1.	90.22	Bogdan Bliznyuk	2018	1.	292	Ed Waters	1976	1.	94	Jacob Wiley	2017
2. 3.	90.00 89.87	Jeffrey Forbes Darren Cooper	2011 2002	2.	231	Ed Waters	1977	2.	69	Venky Jois	2015
4.	89.66	Tyler Harvey	2014	3. 4.	207 191	Ronn McMahon Ronn McMahon	1989 1990	3. 4.	68 66	Martin Seiferth Venky Jois	2013 2013
5.	89.47	Parker Kelly	2014	4. 5.	170	Ed Waters	1975	4. 5.	56	Venky Jois Venky Jois	2013
6.	86.32	Linton Acliese III	2022	6.	168	Darryl Harris	1971	6.	51	Paul Butorac	2006
7.	86.25	Aaron Olson	2001	7.	164	Deon Williams	1998	7.	49	Venky Jois	2014
8.	85.81	Dick Edwards	1954	8.	160	Drew Brandon	2015	8.	46	Mason Peatling	2020
9. 10.	85.71 85.45	Paul Hungenberg	1978 1985		160	Cliff Colimon	2012	9.	44	Martin Seiferth	2014
11.	85.44	Tony Chrisman Emerson Gordon	1976	NR	160 <b>129</b>	Rodney Stuckey	2007 <b>2020</b>	10. 11.	41 39	Cliff Ederaine Kim Aiken Jr.	2012 2020
12.	85.22	Tyler Harvey	2015	INIX	129	Ellis Magnuson	2020	12.	39 37	Mason Peatling	2020
13.	84.71	Paul Hungenberg	1977	Assi	sts Per	Game		12.	37	Matt Peppers	1981
14.	84.68	Steele Venters	2022	1.	11.0	Ed Waters	1977	14.	35	Tremayne Johnson	2011
15.	84.65	Rodney Stuckey	2007	2.	10.8	Ed Waters	1976	15.	34	Cliff Ederaine	2011
Dak				3.	8.1	Ed Waters	1975		34	Chris White	2000
1.	ounds 436	Dick Eicher	1951	4.	6.9	Ronn McMahon	1989		34	Dexter Griffen	1987
2.	364	Dave Hayden	1972	5. 6.	6.6 6.1	Ronn McMahon Deon Williams	1990 1998	Stea	lc		
3.	361	Jack State	1966	7.	6.0	Deon Williams Darryl Harris	1971	1.	130	Ronn McMahon	1990
4.	356	Ron Cox	1977	8.	5.5	Rodney Stuckey	2007	2.	80	Ronn McMahon	1989
5.	328	Ron Cox	1976	9.	5.4	Deon Williams	1999	3.	71	Rodney Stuckey	2007
6.	327	Bill Bacon	1967		5.4	George Abrams	1981	4.	68	Alvin Snow	2003
7.	324	Randy Buss	1971	_				5.	66	Rodney Stuckey	2006
8.	319 319	Randy Buss Ron Cox	1972 1975		overs	1	4007	6.	63	David Peed	1989
10.	318	Dave Hayden	1973	1. 2.	145 136	Jerome Hall Ronn McMahon	1987 1989	7. 8.	61 57	Drew Brandon	2015 1981
10.	310	Dave Hayden	1373	2. 3.	128	Jacob Wiley	2017	0.	57 57	George Abrams Wayne Peterson	1981
Reb	ounding	Average		3. 4.	119	Bogdan Bliznyuk	2017	10.	54	Kim Aiken Jr.	2020
1.	16.1	Dick Eicher	1951	5.	113	George Abrams	1980		54	Karim Scott	1998
2.	13.9	Jack State	1966			<b>J</b>			54	George Abrams	1980
3.	13.6	Bill Bacon	1967								
4.	13.3	Dave Hayden	1973						ls Per C		1000
5.	12.8	Ron Cox	1975					1.	4.48	Ronn McMahon	1990



Head coach JIM HAYFORD was 106-91 in six seasons as EWU's head coach, becoming the fastest to get to 100 victories in school history. He guided the Eagles to national postseason tournaments in his final three seasons at the helm. He is pictured at the 2015 NCAA Tournament press conference.

(right) The opening tip of Eastern's 2004 NCAA Tournament appearance against Oklahoma State.



10.	57 54 54 54	Wayne Peterson Kim Aiken Jr. Karim Scott George Abrams	2020 1998 1980
1. 2. 3. 4. 5. 6.	4.48 2.67 2.45 2.20 2.19 2.11 2.11 2.10	Ronn McMahon Ronn McMahon Rodney Stuckey Rodney Stuckey Alvin Snow George Abrams Wayne Petersen David Peed	1990 1989 2007 2006 2003 1981 1981
9. 10. <b>Pers</b> 1. <b>2.</b> 3. 4. 5. 6. 7. 8. 9.	2.04 2.00 sonal Fo 130 115 114 112 108 105 104 102 101 100 100	Kemo Patrick Karim Scott  Duls Laron Griffin Ethan Price Laron Griffin T.J. Williams Mason Peatling Bogdan Bliznyuk Mason Peatling Jacob Wiley Chris White Matt Nelson Austin Layton Dave Hayden	1991 1998 2012 2022 2011 2003 2020 2016 2018 2017 1999 2004 1992 1971



### **Career Statistical Leaders**

Gan 1.						i Statistical Lea					
	nes Playe	vd.		Peatli	na is only th	ne sixth player in school history	to have at least	6.	170	Shannon Taylor	1998-99
1			2015 12			d 1,000 points.	to navo at rouot		179	,	
	138	Bogdan Bliznyuk	2015-18	02016	bourius ari	u 1,000 points.		7.	171	Jeffrey Forbes	2010-13
2.	135	Cody Benzel	2016-19	0		(M: 45 O)		8.	164	Justin Paola	1990-92
3.	130	Ty Gibson	2016-19	Scor	ring Avei	rage (Min. 45 Games)		9.	153	Ty Gibson	2016-19
4.	128	Felix Von Hofe	2014-17	1.	24.37	Rodney Stuckey	2006-07	10.	150	Jack Perry	2018-21
				2.	18.62	Tyler Harvey	2013-15	10.			
5.	126	Parker Kelly	2012-15				1988-90		150	Bogdan Bliznyuk	2015-18
6.	123	Sir Washington	2015-18	3.	18.32	David Peed		12.	139	Kim Aiken Jr.	2019-21
7.	122	Venky Jois	2013-16	4.	17.06	Randy Buss	1970-72	13.	138	Jacob Davison	2018-21
8.	121	Jeffrey Forbes	2010-12	5.	16.42	Ron Cox	1974-77		138	Kevin Winford	2010-13
		•		6.	15.83	Shannon Taylor	1998-99		130	Reviii vviilioid	2010-13
9.	119	Marc Axton	2002-05		15.77	Dick Edwards	1953-55				
10.	118	Mason Peatling	2017-20	7.				3-Poir	nt Field	Goals Attempted	
	118	Alvin Snow	2001-04	8.	15.72	Bogdan Bliznyuk	2015-18	1.	657	Felix Von Hofe	2014-17
12.	117	Jesse Hunt	2016-19	9.	15.24	Roosevelt Brown	1985-86	2.	602	Tyler Harvey	2013-15
				10.	14.90	Brad Sebree	1993-94				
13.	116	Brandon Moore	2007-10	11.	14.78	Venky Jois	2013-16	3.	515	Parker Kelly	2012-15
14.	113	Jack Perry	2018-21					4.	504	Cody Benzel	2016-19
	113	Kevin Winford	2010-12	12.	14.57	Dave Hayden	1970-73	5.	499	Marc Axton	2002-05
	113	Paul Butorac	2004-07	13.	14.53	Karim Scott	1997-98	6.	465	Jeffrey Forbes	2010-13
	113	John Garrison	1987-91	14.	13.89	Steve Hook	1972-73	7.	451		1998-99
40				15.	13.75	Chris Hester	2002-03			Shannon Taylor	
18.	111	Brian Sullivan	1988-91					8.	436	Justin Paola	1990-92
19.	109	Jacob Davison	2018-21	16.	13.74	Cliff Colimon	2011-12	9.	432	Kim Aiken Jr.	2019-21
	109	Chris White	1998-01	17.	12.87	Dick Koford	1957-60	10.	409	Kevin Winford	2010-13
	109	Dave Henley	1979-82	18.	12.83	Steve Barnett	1970-71	11.	399	Ty Gibson	2016-19
00		,		19.	12.82	George Abrams	1980-81				
22.	108	Melvin Bradley	1982-85		12.22	Steele Venters		12.	397	Bogdan Bliznyuk	2015-18
23.	106	Ron Cox	1974-77	NR	12.22	Steele venters	2021-22	13.	396	Jacob Davison	2018-21
24.	104	Terry Reed	1977-80					14.	363	Jack Perry	2018-21
25.	100	Dave Hayden	1970-73	Field	d Goals <i>l</i>	Attempted				,	
20.	100	Dave Hayden	1370-73	1.	1,553	Bogdan Bliznyuk	2015-18	2-Dair	t Eiold	Goal Percentage	
0	01	1		2.	1,286	Dave Hayden	1970-73	3-F OII	1 Tielu	Guai Fercentage	
Gam	nes Start	ea						(Win.	1 Attem	npt Per Game)	
1.	120	Venky Jois	2013-16	3.	1,232	Venky Jois	2013-16	1.	50.3	Marco Quinto	1999-02
2.	107	Jeffrey Forbes	2010-12	4.	1,159	Ron Cox	1974-77	2.	44.8	Aaron Olson	2000-01
3.	101	,	2015-18	5.	1,118	Alvin Snow	2001-04		43.9		2006-07
		Bogdan Bliznyuk		6.	1,087	Jacob Davison	2019-21	3.		Rhett Humphrey	
4.	99	Marc Axton	2002-05		,			4.	43.6	Greg Gaulding	1986-87
	99	Brian Sullivan	1988-91	7.	1,066	Tyler Harvey	2013-15	5.	43.2	Steele Venters	2021-22
6.	96	Mason Peatling	2017-20	9.	1,017	Randy Buss	1970-72		43.2	Tyler Harvey	2013-15
7.	95	Alvin Snow	2001-04	9.	1,011	Rodney Stuckey	2006-07	7	42.9	, ,	2007-08
				10.	1,010	Marc Axton	2002-05	7.		Marcus Hinton	
8.	80	Parker Kelly	2012-15		960			8.	42.4	Jake Beitinger	2005-06
9.	75	Deon Williams	1998-00	11.	960	David Peed	1988-90	9.	42.2	Glen Dean	2010-11
10.	71	Brandon Moore	2007-10					10.	42.1	Dennis Fitzgerald	1999-00
11.	70	Kellen Williams	2006-08	Field	d Goals I	<b>Vlade</b>		11.	41.3	Jack Perry	2018-21
				1.	776	Bogdan Bliznyuk	2015-18				
12.	69	Jack Perry	2018-21					12.	40.8	Parker Kelly	2012-15
	69	Felix Von Hofe	2014-17	2.	729	Ron Cox	1974-77		40.8	Kevin Sattler	1987-88
14.	67	Jacob Davison	2018-21	3.	718	Venky Jois	2013-16	14.	40.3	Cody Benzel	2016-19
	67	Tyler Harvey	2013-15	4.	588	Dave Hayden	1970-73	15.	39.9	Felix Von Hofe	2014-17
40				5.	541	Randy Buss	1970-72				
16.	66	Kim Aiken Jr.	2019-21	6.	537	Alvin Snow	2001-04	16.	39.7	Shannon Taylor	1998-99
17	64	Ronn McMahon		Ο.			2001-04				
17.		1 tollil momanon	1989-90				0040 45			Made	
	63	Drew Brandon	1989-90 2014-15	7.	494	Tyler Harvey	2013-15	Free 1	hrows		
18.	63	Drew Brandon	2014-15		494 493	Mason Peatling	2013-15 2017-20		hrows		2015-18
18. Game	63 es started i		2014-15	7. 8.	493	Mason Peatling	2017-20	1.	467	Bogdan Bliznyuk	2015-18
18. Game	63	Drew Brandon	2014-15	7. 8. 9.	493 484	Mason Peatling Jacob Davison	2017-20 2019-21	1. 2.	467 386	Bogdan Bliznyuk Rodney Stuckey	2006-07
18. Game 1982-	63 es started 1 -83 season.	Drew Brandon was not recorded as a	2014-15	7. 8. 9. 10.	493 484 477	Mason Peatling Jacob Davison Rodney Stuckey	2017-20 2019-21 2006-07	1. 2. 3.	467 386 363	Bogdan Bliznyuk	2006-07 2013-16
18. Game 1982-	63 es started 1 -83 season.	Drew Brandon was not recorded as a	2014-15	7. 8. 9. 10. 11.	493 484 477 476	Mason Peatling Jacob Davison Rodney Stuckey Paul Hungenberg	2017-20 2019-21 2006-07 1975-78	1. 2.	467 386	Bogdan Bliznyuk Rodney Stuckey	2006-07
18. Game 1982-	63 es started 1 -83 season.	Drew Brandon	2014-15	7. 8. 9. 10.	493 484 477	Mason Peatling Jacob Davison Rodney Stuckey	2017-20 2019-21 2006-07	1. 2. 3.	467 386 363	Bogdan Bliznyuk Rodney Stuckey Venky Jois	2006-07 2013-16
18. Game 1982- Scor 1.	63 es started v -83 season. ring (100 2,169	Drew Brandon was not recorded as a  0-Point Club) Bogdan Bliznyuk	2014-15 statistic prior to the 2015-18	7. 8. 9. 10. 11.	493 484 477 476 444	Mason Peatling Jacob Davison Rodney Stuckey Paul Hungenberg Tony Chrisman	2017-20 2019-21 2006-07 1975-78	1. 2. 3. 4. 5.	467 386 363 317 316	Bogdan Bliznyuk Rodney Stuckey Venky Jois Randy Buss Tyler Harvey	2006-07 2013-16 1970-72 2013-15
18. Game 1982- Scor 1. 2.	63 es started v -83 season. ring (100 2,169 1,803	Drew Brandon was not recorded as a  0-Point Club) Bogdan Bliznyuk Venky Jois	2014-15 statistic prior to the 2015-18 2013-16	7. 8. 9. 10. 11.	493 484 477 476 444	Mason Peatling Jacob Davison Rodney Stuckey Paul Hungenberg Tony Chrisman	2017-20 2019-21 2006-07 1975-78	1. 2. 3. 4. 5.	467 386 363 317 316 283	Bogdan Bliznyuk Rodney Stuckey Venky Jois Randy Buss Tyler Harvey Ron Cox	2006-07 2013-16 1970-72 2013-15 1974-77
18. Game 1982- Scor 1. 2. 3.	63 es started v -83 season. ring (100 2,169 1,803 1,741	Drew Brandon was not recorded as a  0-Point Club) Bogdan Bliznyuk Venky Jois Ron Cox	2014-15 statistic prior to the 2015-18 2013-16 1974-77	7. 8. 9. 10. 11. 12.	493 484 477 476 444 d Goal Pe	Mason Peatling Jacob Davison Rodney Stuckey Paul Hungenberg Tony Chrisman	2017-20 2019-21 2006-07 1975-78	1. 2. 3. 4. 5. 6.	467 386 363 317 316 283 281	Bogdan Bliznyuk Rodney Stuckey Venky Jois Randy Buss Tyler Harvey Ron Cox Dave Hayden	2006-07 2013-16 1970-72 2013-15 1974-77 1970-73
18. Game 1982- Scor 1. 2.	63 es started v -83 season. ring (100 2,169 1,803	Drew Brandon was not recorded as a  0-Point Club) Bogdan Bliznyuk Venky Jois Ron Cox Tyler Harvey	2014-15 statistic prior to the 2015-18 2013-16 1974-77 2013-15	7. 8. 9. 10. 11. 12. Field (Min	493 484 477 476 444 d Goal Po 5 Atten	Mason Peatling Jacob Davison Rodney Stuckey Paul Hungenberg Tony Chrisman ercentage npts Per Game)	2017-20 2019-21 2006-07 1975-78 1982-85	1. 2. 3. 4. 5.	467 386 363 317 316 283	Bogdan Bliznyuk Rodney Stuckey Venky Jois Randy Buss Tyler Harvey Ron Cox Dave Hayden Marc Axton	2006-07 2013-16 1970-72 2013-15 1974-77 1970-73 2002-05
18. Game 1982- Scor 1. 2. 3.	63 es started v -83 season. ring (100 2,169 1,803 1,741	Drew Brandon was not recorded as a  0-Point Club) Bogdan Bliznyuk Venky Jois Ron Cox	2014-15 statistic prior to the 2015-18 2013-16 1974-77	7. 8. 9. 10. 11. 12. Field (Min 1.	493 484 477 476 444 d Goal Po 5 Atten 64.4	Mason Peatling Jacob Davison Rodney Stuckey Paul Hungenberg Tony Chrisman  ercentage npts Per Game) Martin Seiferth	2017-20 2019-21 2006-07 1975-78 1982-85	1. 2. 3. 4. 5. 6.	467 386 363 317 316 283 281	Bogdan Bliznyuk Rodney Stuckey Venky Jois Randy Buss Tyler Harvey Ron Cox Dave Hayden	2006-07 2013-16 1970-72 2013-15 1974-77 1970-73
18. Game 1982- Scor 1. 2. 3. 4. 5.	63 es started v -83 season. ring (100 2,169 1,803 1,741 1,564 1,550	Drew Brandon was not recorded as a  0-Point Club) Bogdan Bliznyuk Venky Jois Ron Cox Tyler Harvey Irv Leifer	2014-15 statistic prior to the 2015-18 2013-16 1974-77 2013-15 1942-47	7. 8. 9. 10. 11. 12. Field (Min	493 484 477 476 444 d Goal Po 5 Atten	Mason Peatling Jacob Davison Rodney Stuckey Paul Hungenberg Tony Chrisman ercentage npts Per Game)	2017-20 2019-21 2006-07 1975-78 1982-85 2013-14 1974-77	1. 2. 3. 4. 5. 6. 7. 8. 9.	467 386 363 317 316 283 281 263 259	Bogdan Bliznyuk Rodney Stuckey Venky Jois Randy Buss Tyler Harvey Ron Cox Dave Hayden Marc Axton Jacob Davison	2006-07 2013-16 1970-72 2013-15 1974-77 1970-73 2002-05 2018-21
18. Game 1982- Scot 1. 2. 3. 4. 5. 6.	63 es started v -83 season.  ring (100 2,169 1,803 1,741 1,564 1,550 1,461	Drew Brandon was not recorded as a  0-Point Club) Bogdan Bliznyuk Venky Jois Ron Cox Tyler Harvey Irv Leifer Dave Hayden	2014-15 statistic prior to the 2015-18 2013-16 1974-77 2013-15 1942-47 1970-73	7. 8. 9. 10. 11. 12. <b>Field (Min</b> 1. 2.	493 484 477 476 444 <b>d Goal Po</b> <b>. 5 Atten</b> 64.4 62.9	Mason Peatling Jacob Davison Rodney Stuckey Paul Hungenberg Tony Chrisman  ercentage npts Per Game) Martin Seiferth Ron Cox	2017-20 2019-21 2006-07 1975-78 1982-85 2013-14 1974-77	1. 2. 3. 4. 5. 6. 7. 8. 9.	467 386 363 317 316 283 281 263 259 256	Bogdan Bliznyuk Rodney Stuckey Venky Jois Randy Buss Tyler Harvey Ron Cox Dave Hayden Marc Axton Jacob Davison Dick Koford	2006-07 2013-16 1970-72 2013-15 1974-77 1970-73 2002-05 2018-21 1957-60
18. Game 1982- Scol 1. 2. 3. 4. 5. 6. 7.	63 es started v -83 season.  ring (100 2,169 1,803 1,741 1,564 1,550 1,461 1,438	Drew Brandon was not recorded as a  0-Point Club) Bogdan Bliznyuk Venky Jois Ron Cox Tyler Harvey Irv Leifer Dave Hayden Rodney Stuckey	2014-15 statistic prior to the 2015-18 2013-16 1974-77 2013-15 1942-47 1970-73 2006-07	7. 8. 9. 10. 11. 12. <b>Field</b> ( <b>Min</b> 1. 2. 3.	493 484 477 476 444 <b>d Goal Po</b> <b>. 5 Atten</b> 64.4 62.9 59.3	Mason Peatling Jacob Davison Rodney Stuckey Paul Hungenberg Tony Chrisman  ercentage npts Per Game) Martin Seiferth Ron Cox Paul Butorac	2017-20 2019-21 2006-07 1975-78 1982-85 2013-14 1974-77 2004-07	1. 2. 3. 4. 5. 6. 7. 8. 9.	467 386 363 317 316 283 281 263 259	Bogdan Bliznyuk Rodney Stuckey Venky Jois Randy Buss Tyler Harvey Ron Cox Dave Hayden Marc Axton Jacob Davison	2006-07 2013-16 1970-72 2013-15 1974-77 1970-73 2002-05 2018-21
18. Game 1982- Scol 1. 2. 3. 4. 5. 6. 7. 8.	63 es started v. 83 season.  ring (100 2,169 1,803 1,741 1,564 1,550 1,461 1,438 1,399	Drew Brandon was not recorded as a  0-Point Club) Bogdan Bliznyuk Venky Jois Ron Cox Tyler Harvey Irv Leifer Dave Hayden Rodney Stuckey Randy Buss	2014-15 statistic prior to the  2015-18 2013-16 1974-77 2013-15 1942-47 1970-73 2006-07 1970-72	7. 8. 9. 10. 11. 12. <b>Field (Min</b> 1. 2. 3. 4.	493 484 477 476 444 <b>d Goal Po</b> <b>. 5 Atten</b> 64.4 62.9 59.3 58.3	Mason Peatling Jacob Davison Rodney Stuckey Paul Hungenberg Tony Chrisman  ercentage npts Per Game) Martin Seiferth Ron Cox Paul Butorac Venky Jois	2017-20 2019-21 2006-07 1975-78 1982-85 2013-14 1974-77 2004-07 2013-16	1. 2. 3. 4. 5. 6. 7. 8. 9. 10.	467 386 363 317 316 283 281 263 259 256 245	Bogdan Bliznyuk Rodney Stuckey Venky Jois Randy Buss Tyler Harvey Ron Cox Dave Hayden Marc Axton Jacob Davison Dick Koford George Abrams	2006-07 2013-16 1970-72 2013-15 1974-77 1970-73 2002-05 2018-21 1957-60
18. Game 1982- Scol 1. 2. 3. 4. 5. 6. 7.	63 es started v -83 season.  ring (100 2,169 1,803 1,741 1,564 1,550 1,461 1,438	Drew Brandon was not recorded as a  0-Point Club) Bogdan Bliznyuk Venky Jois Ron Cox Tyler Harvey Irv Leifer Dave Hayden Rodney Stuckey	2014-15 statistic prior to the 2015-18 2013-16 1974-77 2013-15 1942-47 1970-73 2006-07	7. 8. 9. 10. 11. 12. <b>Field (Min</b> 1. 2. 3. 4. 5.	493 484 477 476 444 <b>d Goal Pe</b> <b>. 5 Atten</b> 64.4 62.9 59.3 58.3 58.2	Mason Peatling Jacob Davison Rodney Stuckey Paul Hungenberg Tony Chrisman  ercentage npts Per Game) Martin Seiferth Ron Cox Paul Butorac Venky Jois Adam Dean	2017-20 2019-21 2006-07 1975-78 1982-85 2013-14 1974-77 2004-07 2013-16 1995-96	1. 2. 3. 4. 5. 6. 7. 8. 9. 10.	467 386 363 317 316 283 281 263 259 256 245	Bogdan Bliznyuk Rodney Stuckey Venky Jois Randy Buss Tyler Harvey Ron Cox Dave Hayden Marc Axton Jacob Davison Dick Koford	2006-07 2013-16 1970-72 2013-15 1974-77 1970-73 2002-05 2018-21 1957-60
18. Game 1982- Scol 1. 2. 3. 4. 5. 6. 7. 8. 9.	63 es started v. 83 season.  ring (100 2,169 1,803 1,741 1,564 1,550 1,461 1,438 1,399 1,396	Drew Brandon was not recorded as a  0-Point Club) Bogdan Bliznyuk Venky Jois Ron Cox Tyler Harvey Irv Leifer Dave Hayden Rodney Stuckey Randy Buss Alvin Snow	2014-15 statistic prior to the 2015-18 2013-16 1974-77 2013-15 1942-47 1970-73 2006-07 1970-72 2001-04	7. 8. 9. 10. 11. 12. <b>Field (Min</b> 1. 2. 3. 4.	493 484 477 476 444 <b>d Goal Po</b> <b>. 5 Atten</b> 64.4 62.9 59.3 58.3 58.2 55.5	Mason Peatling Jacob Davison Rodney Stuckey Paul Hungenberg Tony Chrisman  ercentage npts Per Game) Martin Seiferth Ron Cox Paul Butorac Venky Jois Adam Dean Mason Peatling	2017-20 2019-21 2006-07 1975-78 1982-85 2013-14 1974-77 2004-07 2013-16 1995-96 2017-20	1. 2. 3. 4. 5. 6. 7. 8. 9. 10. 11. <b>Free</b> 7	467 386 363 317 316 283 281 263 259 256 245	Bogdan Bliznyuk Rodney Stuckey Venky Jois Randy Buss Tyler Harvey Ron Cox Dave Hayden Marc Axton Jacob Davison Dick Koford George Abrams	2006-07 2013-16 1970-72 2013-15 1974-77 1970-73 2002-05 2018-21 1957-60 1980-81
18. Game 1982- Scor 1. 2. 3. 4. 5. 6. 7. 8. 9. 10.	63 es started v. 83 season.  ring (100 2,169 1,803 1,741 1,564 1,550 1,461 1,438 1,399 1,396 1,365	Drew Brandon was not recorded as a  0-Point Club) Bogdan Bliznyuk Venky Jois Ron Cox Tyler Harvey Irv Leifer Dave Hayden Rodney Stuckey Randy Buss Alvin Snow Jacob Davison	2014-15 statistic prior to the 2015-18 2013-16 1974-77 2013-15 1942-47 1970-73 2006-07 1970-72 2001-04 2018-21	7. 8. 9. 10. 11. 12. <b>Field (Min</b> 1. 2. 3. 4. 5.	493 484 477 476 444 <b>d Goal Pe</b> <b>. 5 Atten</b> 64.4 62.9 59.3 58.3 58.2	Mason Peatling Jacob Davison Rodney Stuckey Paul Hungenberg Tony Chrisman  ercentage npts Per Game) Martin Seiferth Ron Cox Paul Butorac Venky Jois Adam Dean	2017-20 2019-21 2006-07 1975-78 1982-85 2013-14 1974-77 2004-07 2013-16 1995-96	1. 2. 3. 4. 5. 6. 7. 8. 9. 10. 11.	467 386 363 317 316 283 281 263 259 256 245 **Throws**	Bogdan Bliznyuk Rodney Stuckey Venky Jois Randy Buss Tyler Harvey Ron Cox Dave Hayden Marc Axton Jacob Davison Dick Koford George Abrams	2006-07 2013-16 1970-72 2013-15 1974-77 1970-73 2002-05 2018-21 1957-60 1980-81
18. Game 1982- Scor 1. 2. 3. 4. 5. 6. 7. 8. 9. 10. 11.	63 es started v. 83 season.  ring (100 2,169 1,803 1,741 1,564 1,550 1,461 1,438 1,399 1,396 1,365 1,338	Drew Brandon was not recorded as a  0-Point Club) Bogdan Bliznyuk Venky Jois Ron Cox Tyler Harvey Irv Leifer Dave Hayden Rodney Stuckey Randy Buss Alvin Snow Jacob Davison Dick Koford	2014-15 statistic prior to the 2015-18 2013-16 1974-77 2013-15 1942-47 1970-73 2006-07 1970-72 2001-04 2018-21 1957-60	7. 8. 9. 10. 11. 12. Field (Min 1. 2. 3. 4. 5. 7. 8.	493 484 477 476 444 <b>d Goal Po</b> <b>. 5 Atten</b> 64.4 62.9 59.3 58.3 58.2 55.5 55.1	Mason Peatling Jacob Davison Rodney Stuckey Paul Hungenberg Tony Chrisman  ercentage npts Per Game) Martin Seiferth Ron Cox Paul Butorac Venky Jois Adam Dean Mason Peatling Chris White	2017-20 2019-21 2006-07 1975-78 1982-85 2013-14 1974-77 2004-07 2013-16 1995-96 2017-20 1998-01	1. 2. 3. 4. 5. 6. 7. 8. 9. 10. 11. <b>Free</b> 1. 2.	467 386 363 317 316 283 281 263 259 256 245 <b>Throws</b> 660 556	Bogdan Bliznyuk Rodney Stuckey Venky Jois Randy Buss Tyler Harvey Ron Cox Dave Hayden Marc Axton Jacob Davison Dick Koford George Abrams  Attempted Venky Jois Bogdan Bliznyuk	2006-07 2013-16 1970-72 2013-15 1974-77 1970-73 2002-05 2018-21 1957-60 1980-81
18. Game 1982- Scol 1. 2. 3. 4. 5. 6. 7. 8. 9. 10. 11. 12.	63 es started v. 83 season.  ring (100 2,169 1,803 1,741 1,564 1,550 1,461 1,438 1,399 1,396 1,365 1,338 1,319	Drew Brandon was not recorded as a  0-Point Club) Bogdan Bliznyuk Venky Jois Ron Cox Tyler Harvey Irv Leifer Dave Hayden Rodney Stuckey Randy Buss Alvin Snow Jacob Davison Dick Koford Marc Axton	2014-15 statistic prior to the  2015-18 2013-16 1974-77 2013-15 1942-47 1970-73 2006-07 1970-72 2001-04 2018-21 1957-60 2002-05	7. 8. 9. 10. 11. 12. <b>Field (Min</b> 1. 2. 3. 4. 5. 7. 8. 9.	493 484 477 476 444 <b>1 Goal Po</b> <b>5 Atten</b> 64.4 62.9 59.3 58.3 58.2 55.5 55.1 55.0	Mason Peatling Jacob Davison Rodney Stuckey Paul Hungenberg Tony Chrisman  ercentage npts Per Game) Martin Seiferth Ron Cox Paul Butorac Venky Jois Adam Dean Mason Peatling Chris White Gene Glenn	2017-20 2019-21 2006-07 1975-78 1982-85 2013-14 1974-77 2004-07 2013-16 1995-96 2017-20 1998-01 1977-78	1. 2. 3. 4. 5. 6. 7. 8. 9. 10. 11. <b>Free</b> 1 1. 2. 3.	467 386 363 317 316 283 281 263 259 256 245 <b>Throws</b> 660 556 499	Bogdan Bliznyuk Rodney Stuckey Venky Jois Randy Buss Tyler Harvey Ron Cox Dave Hayden Marc Axton Jacob Davison Dick Koford George Abrams  Attempted Venky Jois Bogdan Bliznyuk Dave Hayden	2006-07 2013-16 1970-72 2013-15 1974-77 1970-73 2002-05 2018-21 1957-60 1980-81 2013-16 2015-18 1970-73
18. Game 1982- Scor 1. 2. 3. 4. 5. 6. 7. 8. 9. 10. 11.	63 es started v. 83 season.  ring (100 2,169 1,803 1,741 1,564 1,550 1,461 1,438 1,399 1,396 1,365 1,338	Drew Brandon was not recorded as a  0-Point Club) Bogdan Bliznyuk Venky Jois Ron Cox Tyler Harvey Irv Leifer Dave Hayden Rodney Stuckey Randy Buss Alvin Snow Jacob Davison Dick Koford	2014-15 statistic prior to the 2015-18 2013-16 1974-77 2013-15 1942-47 1970-73 2006-07 1970-72 2001-04 2018-21 1957-60	7. 8. 9. 10. 11. 12. Field (Min 1. 2. 3. 4. 5. 7. 8.	493 484 477 476 444 <b>d Goal Pc</b> <b>5 Atten</b> 62.9 59.3 58.3 58.2 55.5 55.1 55.0 54.8	Mason Peatling Jacob Davison Rodney Stuckey Paul Hungenberg Tony Chrisman  ercentage npts Per Game) Martin Seiferth Ron Cox Paul Butorac Venky Jois Adam Dean Mason Peatling Chris White Gene Glenn Nate Perkins	2017-20 2019-21 2006-07 1975-78 1982-85 2013-14 1974-77 2004-07 2013-16 1995-96 2017-20 1998-01 1977-78 1986-89	1. 2. 3. 4. 5. 6. 7. 8. 9. 10. 11. <b>Free</b> 1. 2.	467 386 363 317 316 283 281 263 259 256 245 <b>Throws</b> 660 556	Bogdan Bliznyuk Rodney Stuckey Venky Jois Randy Buss Tyler Harvey Ron Cox Dave Hayden Marc Axton Jacob Davison Dick Koford George Abrams  Attempted Venky Jois Bogdan Bliznyuk	2006-07 2013-16 1970-72 2013-15 1974-77 1970-73 2002-05 2018-21 1957-60 1980-81 2013-16 2015-18 1970-73 2006-07
18. Game 1982- Scol 1. 2. 3. 4. 5. 6. 7. 8. 9. 10. 11. 12.	63 es started v. 83 season.  ring (100 2,169 1,803 1,741 1,564 1,550 1,461 1,438 1,399 1,396 1,365 1,338 1,319	Drew Brandon was not recorded as a  0-Point Club) Bogdan Bliznyuk Venky Jois Ron Cox Tyler Harvey Irv Leifer Dave Hayden Rodney Stuckey Randy Buss Alvin Snow Jacob Davison Dick Koford Marc Axton	2014-15 statistic prior to the  2015-18 2013-16 1974-77 2013-15 1942-47 1970-73 2006-07 1970-72 2001-04 2018-21 1957-60 2002-05	7. 8. 9. 10. 11. 12. <b>Field (Min</b> 1. 2. 3. 4. 5. 7. 8. 9.	493 484 477 476 444 <b>d Goal Po</b> 5 <b>5 Atten</b> 62.9 59.3 58.3 58.2 55.5 55.1 55.0 54.8 54.8	Mason Peatling Jacob Davison Rodney Stuckey Paul Hungenberg Tony Chrisman  ercentage npts Per Game) Martin Seiferth Ron Cox Paul Butorac Venky Jois Adam Dean Mason Peatling Chris White Gene Glenn Nate Perkins Tony Chrisman	2017-20 2019-21 2006-07 1975-78 1982-85 2013-14 1974-77 2004-07 2013-16 1995-96 2017-20 1998-01 1977-78 1986-89 1982-85	1. 2. 3. 4. 5. 6. 7. 8. 9. 10. 11. <b>Free</b> 1 1. 2. 3.	467 386 363 317 316 283 281 263 259 256 245 <b>Throws</b> 660 556 499	Bogdan Bliznyuk Rodney Stuckey Venky Jois Randy Buss Tyler Harvey Ron Cox Dave Hayden Marc Axton Jacob Davison Dick Koford George Abrams  Attempted Venky Jois Bogdan Bliznyuk Dave Hayden	2006-07 2013-16 1970-72 2013-15 1974-77 1970-73 2002-05 2018-21 1957-60 1980-81 2013-16 2015-18 1970-73
18. Game 1982- Scol 1. 2. 3. 4. 5. 6. 7. 8. 9. 10. 11. 12. 13. 14.	63 es started v. 83 season.  ring (100 2,169 1,803 1,741 1,564 1,550 1,461 1,438 1,399 1,396 1,365 1,338 1,319 1,250 1,214	Drew Brandon was not recorded as a  0-Point Club) Bogdan Bliznyuk Venky Jois Ron Cox Tyler Harvey Irv Leifer Dave Hayden Rodney Stuckey Randy Buss Alvin Snow Jacob Davison Dick Koford Marc Axton Mason Peatling Dick Edwards	2014-15 statistic prior to the  2015-18 2013-16 1974-77 2013-15 1942-47 1970-73 2006-07 1970-72 2001-04 2018-21 1957-60 2002-05 2017-20 1953-55	7. 8. 9. 10. 11. 12. <b>Field (Min</b> 1. 2. 3. 4. 5. 7. 8. 9.	493 484 477 476 444 <b>d Goal Pc</b> <b>5 Atten</b> 62.9 59.3 58.3 58.2 55.5 55.1 55.0 54.8	Mason Peatling Jacob Davison Rodney Stuckey Paul Hungenberg Tony Chrisman  ercentage npts Per Game) Martin Seiferth Ron Cox Paul Butorac Venky Jois Adam Dean Mason Peatling Chris White Gene Glenn Nate Perkins	2017-20 2019-21 2006-07 1975-78 1982-85 2013-14 1974-77 2004-07 2013-16 1995-96 2017-20 1998-01 1977-78 1986-89	1. 2. 3. 4. 5. 6. 7. 8. 9. 10. 11. <b>Free</b> 7 1. 2. 3. 4. 5.	467 386 363 317 316 283 281 263 259 256 245 <b>Throws</b> 660 556 499 479 445	Bogdan Bliznyuk Rodney Stuckey Venky Jois Randy Buss Tyler Harvey Ron Cox Dave Hayden Marc Axton Jacob Davison Dick Koford George Abrams  Attempted Venky Jois Bogdan Bliznyuk Dave Hayden Rodney Stuckey Randy Buss	2006-07 2013-16 1970-72 2013-15 1974-77 1970-73 2002-05 2018-21 1957-60 1980-81 2013-16 2013-18 1970-73 2006-07 1970-72
18. Game 1982- Scol 1. 2. 3. 4. 5. 6. 7. 8. 9. 10. 11. 12. 13. 14. 15.	63 es started v. 83 season.  ring (100 2,169 1,803 1,741 1,564 1,550 1,461 1,438 1,399 1,396 1,365 1,338 1,319 1,250 1,214 1,191	Drew Brandon was not recorded as a  0-Point Club) Bogdan Bliznyuk Venky Jois Ron Cox Tyler Harvey Irv Leifer Dave Hayden Rodney Stuckey Randy Buss Alvin Snow Jacob Davison Dick Koford Marc Axton Mason Peatling Dick Edwards Paul Hungenberg	2014-15 statistic prior to the 2015-18 2013-16 1974-77 2013-15 1942-47 1970-73 2006-07 1970-72 2001-04 2018-21 1957-60 2002-05 2017-20 1953-55 1975-78	7. 8. 9. 10. 11. 12. <b>Field (Min</b> 1. 2. 3. 4. 5. 7. 8. 9. 10.	493 484 477 476 444 <b>d Goal Pc</b> 59.3 58.3 58.2 55.5 55.1 55.0 54.8 54.8 54.7	Mason Peatling Jacob Davison Rodney Stuckey Paul Hungenberg Tony Chrisman  ercentage npts Per Game) Martin Seiferth Ron Cox Paul Butorac Venky Jois Adam Dean Mason Peatling Chris White Gene Glenn Nate Perkins Tony Chrisman Tanner Groves	2017-20 2019-21 2006-07 1975-78 1982-85 2013-14 1974-77 2004-07 2013-16 1995-96 2017-20 1998-01 1977-78 1986-89 1982-85 2019-21	1. 2. 3. 4. 5. 6. 7. 8. 9. 10. 11. <b>Free</b> 7 1. 2. 3. 4. 5. 6. 6.	467 386 363 317 316 283 281 263 259 256 245 <b>Throws</b> 660 556 499 479 445 421	Bogdan Bliznyuk Rodney Stuckey Venky Jois Randy Buss Tyler Harvey Ron Cox Dave Hayden Marc Axton Jacob Davison Dick Koford George Abrams  Attempted Venky Jois Bogdan Bliznyuk Dave Hayden Rodney Stuckey Randy Buss Dick Eicher	2006-07 2013-16 1970-72 2013-15 1974-77 1970-73 2002-05 2018-21 1957-60 1980-81 2013-16 2015-18 1970-73 2006-07 1970-72 1948-51
18. Game 1982- Scol 1. 2. 3. 4. 5. 6. 7. 8. 9. 10. 11. 12. 13. 14. 15. 16.	63 es started v. 83 season.  ring (100 2,169 1,803 1,741 1,564 1,550 1,461 1,438 1,399 1,396 1,365 1,338 1,319 1,250 1,214 1,191 1,154	Drew Brandon was not recorded as a  0-Point Club) Bogdan Bliznyuk Venky Jois Ron Cox Tyler Harvey Irv Leifer Dave Hayden Rodney Stuckey Randy Buss Alvin Snow Jacob Davison Dick Koford Marc Axton Mason Peatling Dick Edwards Paul Hungenberg David Peed	2014-15 statistic prior to the  2015-18 2013-16 1974-77 2013-15 1942-47 1970-73 2006-07 1970-72 2001-04 2018-21 1957-60 2002-05 2017-20 1953-55 1975-78 1988-90	7. 8. 9. 10. 11. 12. <b>Field (Min</b> 1. 2. 3. 4. 5. 7. 8. 9.	493 484 477 476 444 <b>d Goal Po</b> 5 <b>5 Atten</b> 62.9 59.3 58.3 58.2 55.5 55.1 55.0 54.8 54.8	Mason Peatling Jacob Davison Rodney Stuckey Paul Hungenberg Tony Chrisman  ercentage npts Per Game) Martin Seiferth Ron Cox Paul Butorac Venky Jois Adam Dean Mason Peatling Chris White Gene Glenn Nate Perkins Tony Chrisman	2017-20 2019-21 2006-07 1975-78 1982-85 2013-14 1974-77 2004-07 2013-16 1995-96 2017-20 1998-01 1977-78 1986-89 1982-85	1. 2. 3. 4. 5. 6. 7. 8. 9. 10. 11. <b>Free</b> 7 1. 2. 3. 4. 5. 6. 7.	467 386 363 317 316 283 281 263 259 256 245 <b>Throws</b> 660 556 499 479 445 4421 409	Bogdan Bliznyuk Rodney Stuckey Venky Jois Randy Buss Tyler Harvey Ron Cox Dave Hayden Marc Axton Jacob Davison Dick Koford George Abrams  Attempted Venky Jois Bogdan Bliznyuk Dave Hayden Rodney Stuckey Randy Buss Dick Eicher Dick Koford	2006-07 2013-16 1970-72 2013-15 1974-77 1970-73 2002-05 2018-21 1957-60 1980-81 2013-16 2015-18 1970-73 2006-07 1970-72 1948-51 1957-60
18. Game 1982- Scol 1. 2. 3. 4. 5. 6. 7. 8. 9. 10. 11. 12. 13. 14. 15. 16. 17.	63 es started v. 83 season.  ring (100 2,169 1,803 1,741 1,564 1,550 1,461 1,438 1,399 1,396 1,365 1,338 1,319 1,250 1,214 1,191 1,154 1,138	Drew Brandon was not recorded as a  0-Point Club) Bogdan Bliznyuk Venky Jois Ron Cox Tyler Harvey Irv Leifer Dave Hayden Rodney Stuckey Randy Buss Alvin Snow Jacob Davison Dick Koford Marc Axton Mason Peatling Dick Edwards Paul Hungenberg David Peed Brian Sullivan	2014-15 statistic prior to the  2015-18 2013-16 1974-77 2013-15 1942-47 1970-73 2006-07 1970-72 2001-04 2018-21 1957-60 2002-05 2017-20 1953-55 1975-78 1988-90 1988-91	7. 8. 9. 10. 11. 12. <b>Field (Min</b> 1. 2. 3. 4. 5. 7. 8. 9. 10.	493 484 477 476 444 <b>1 Goal Po</b> 59.3 58.2 55.5 55.1 55.0 54.8 54.7 54.3	Mason Peatling Jacob Davison Rodney Stuckey Paul Hungenberg Tony Chrisman  ercentage npts Per Game) Martin Seiferth Ron Cox Paul Butorac Venky Jois Adam Dean Mason Peatling Chris White Gene Glenn Nate Perkins Tony Chrisman Tanner Groves Jeff McAlister	2017-20 2019-21 2006-07 1975-78 1982-85 2013-14 1974-77 2004-07 2013-16 1995-96 2017-20 1998-01 1977-78 1986-89 1982-85 2019-21	1. 2. 3. 4. 5. 6. 7. 8. 9. 10. 11. <b>Free</b> 7 1. 2. 3. 4. 5. 6. 7. 8.	467 386 363 317 316 283 281 263 259 256 245 <b>Fhrows</b> 660 556 499 479 445 421 409 406	Bogdan Bliznyuk Rodney Stuckey Venky Jois Randy Buss Tyler Harvey Ron Cox Dave Hayden Marc Axton Jacob Davison Dick Koford George Abrams  Attempted Venky Jois Bogdan Bliznyuk Dave Hayden Rodney Stuckey Randy Buss Dick Eicher Dick Koford Ron Cox	2006-07 2013-16 1970-72 2013-15 1974-77 1970-73 2002-05 2018-21 1957-60 1980-81 2013-16 2015-18 1970-73 2006-07 1970-72 1948-51 1957-60 1974-77
18. Game 1982- Scol 1. 2. 3. 4. 5. 6. 7. 8. 9. 10. 11. 12. 13. 14. 15. 16.	63 es started v. 83 season.  ring (100 2,169 1,803 1,741 1,564 1,550 1,461 1,438 1,399 1,396 1,365 1,338 1,319 1,250 1,214 1,191 1,154	Drew Brandon was not recorded as a  0-Point Club) Bogdan Bliznyuk Venky Jois Ron Cox Tyler Harvey Irv Leifer Dave Hayden Rodney Stuckey Randy Buss Alvin Snow Jacob Davison Dick Koford Marc Axton Mason Peatling Dick Edwards Paul Hungenberg David Peed	2014-15 statistic prior to the  2015-18 2013-16 1974-77 2013-15 1942-47 1970-73 2006-07 1970-72 2001-04 2018-21 1957-60 2002-05 2017-20 1953-55 1975-78 1988-90	7. 8. 9. 10. 11. 12. Field (Min 1. 2. 3. 4. 5. 7. 8. 9. 10. 12. 13. 3. 4. 5. 7. 8. 9. 10.	493 484 477 476 444 <b>d Goal Po</b> 59.3 58.2 55.5 55.1 55.0 54.8 54.8 54.7 54.3 <b>int Field</b>	Mason Peatling Jacob Davison Rodney Stuckey Paul Hungenberg Tony Chrisman  ercentage npts Per Game) Martin Seiferth Ron Cox Paul Butorac Venky Jois Adam Dean Mason Peatling Chris White Gene Glenn Nate Perkins Tony Chrisman Tanner Groves Jeff McAlister	2017-20 2019-21 2006-07 1975-78 1982-85 2013-14 1974-77 2004-07 2013-16 1995-96 2017-20 1998-01 1977-78 1986-89 1982-85 2019-21 1973-76	1. 2. 3. 4. 5. 6. 7. 8. 9. 10. 11. <b>Free</b> 7 1. 2. 3. 4. 5. 6. 7.	467 386 363 317 316 283 281 263 259 256 245 <b>Throws</b> 660 556 499 479 445 4421 409	Bogdan Bliznyuk Rodney Stuckey Venky Jois Randy Buss Tyler Harvey Ron Cox Dave Hayden Marc Axton Jacob Davison Dick Koford George Abrams  Attempted Venky Jois Bogdan Bliznyuk Dave Hayden Rodney Stuckey Randy Buss Dick Eicher Dick Koford	2006-07 2013-16 1970-72 2013-15 1974-77 1970-73 2002-05 2018-21 1957-60 1980-81 2013-16 2015-18 1970-73 2006-07 1970-72 1948-51 1957-60
18. Game 1982- Scol 1. 2. 3. 4. 5. 6. 7. 8. 9. 10. 11. 12. 13. 14. 15. 16. 17. 18.	63 es started v. 83 season.  ring (100 2,169 1,803 1,741 1,564 1,550 1,461 1,438 1,399 1,396 1,365 1,338 1,319 1,250 1,214 1,191 1,154 1,138 1,091	Drew Brandon was not recorded as a  0-Point Club) Bogdan Bliznyuk Venky Jois Ron Cox Tyler Harvey Irv Leifer Dave Hayden Rodney Stuckey Randy Buss Alvin Snow Jacob Davison Dick Koford Marc Axton Mason Peatling Dick Edwards Paul Hungenberg David Peed Brian Sullivan Tony Chrisman	2014-15 statistic prior to the  2015-18 2013-16 1974-77 2013-15 1942-47 1970-73 2006-07 1970-72 2001-04 2018-21 1957-60 2002-05 2017-20 1953-55 1975-78 1988-90 1988-91 1982-85	7. 8. 9. 10. 11. 12. <b>Field (Min</b> 1. 2. 3. 4. 5. 7. 8. 9. 10.	493 484 477 476 444 <b>d Goal Po</b> 5 <b>5 Atten</b> 62.9 59.3 58.2 55.5 55.1 55.0 54.8 54.8 54.7 54.3 <b>sint Field</b> 262	Mason Peatling Jacob Davison Rodney Stuckey Paul Hungenberg Tony Chrisman  ercentage npts Per Game) Martin Seiferth Ron Cox Paul Butorac Venky Jois Adam Dean Mason Peatling Chris White Gene Glenn Nate Perkins Tony Chrisman Tanner Groves Jeff McAlister	2017-20 2019-21 2006-07 1975-78 1982-85 2013-14 1974-77 2004-07 2013-16 1995-96 2017-20 1998-01 1977-78 1986-89 1982-85 2019-21 1973-76	1. 2. 3. 4. 5. 6. 7. 8. 9. 10. 11. <b>Free</b> 7 1. 2. 3. 4. 5. 6. 7. 8. 9.	467 386 363 317 316 283 281 263 259 256 245 <b>Fhrows</b> 660 556 499 479 445 421 409 406 373	Bogdan Bliznyuk Rodney Stuckey Venky Jois Randy Buss Tyler Harvey Ron Cox Dave Hayden Marc Axton Jacob Davison Dick Koford George Abrams  Attempted Venky Jois Bogdan Bliznyuk Dave Hayden Rodney Stuckey Randy Buss Dick Eicher Dick Koford Ron Cox Tyler Harvey	2006-07 2013-16 1970-72 2013-15 1974-77 1970-73 2002-05 2018-21 1957-60 1980-81 2013-16 2015-18 1970-73 2006-07 1970-72 1948-51 1957-60 1974-77 2013-15
18. Game 1982- Scol 1. 2. 3. 4. 5. 6. 7. 8. 9. 10. 11. 12. 13. 14. 15. 16. 17. 18. 19.	63 es started v. 83 season.  ring (100 2,169 1,803 1,741 1,564 1,550 1,461 1,438 1,399 1,396 1,365 1,338 1,319 1,250 1,214 1,191 1,154 1,138 1,091 1,084	Drew Brandon was not recorded as a  0-Point Club) Bogdan Bliznyuk Venky Jois Ron Cox Tyler Harvey Irv Leifer Dave Hayden Rodney Stuckey Randy Buss Alvin Snow Jacob Davison Dick Koford Marc Axton Mason Peatling Dick Edwards Paul Hungenberg David Peed Brian Sullivan Tony Chrisman Dick Eicher	2014-15 statistic prior to the  2015-18 2013-16 1974-77 2013-15 1942-47 1970-73 2006-07 1970-72 2001-04 2018-21 1957-60 2002-05 2017-20 1953-55 1975-78 1988-90 1988-91 1982-85 1949-51	7. 8. 9. 10. 11. 12.  Field (Min 1. 2. 3. 4. 5. 7. 8. 9. 10. 12. 13.  3-Po 1.	493 484 477 476 444 <b>d Goal Po</b> 59.3 58.2 55.5 55.1 55.0 54.8 54.8 54.7 54.3 <b>int Field</b>	Mason Peatling Jacob Davison Rodney Stuckey Paul Hungenberg Tony Chrisman  ercentage npts Per Game) Martin Seiferth Ron Cox Paul Butorac Venky Jois Adam Dean Mason Peatling Chris White Gene Glenn Nate Perkins Tony Chrisman Tanner Groves Jeff McAlister  Goals Made Felix Von Hofe	2017-20 2019-21 2006-07 1975-78 1982-85 2013-14 1974-77 2004-07 2013-16 1995-96 2017-20 1998-01 1977-78 1986-89 1982-85 2019-21 1973-76	1. 2. 3. 4. 5. 6. 7. 8. 9. 10. 11. <b>Free</b> 7 1. 2. 3. 4. 5. 6. 7. 8.	467 386 363 317 316 283 281 263 259 256 245 <b>Fhrows</b> 660 556 499 479 445 421 409 406	Bogdan Bliznyuk Rodney Stuckey Venky Jois Randy Buss Tyler Harvey Ron Cox Dave Hayden Marc Axton Jacob Davison Dick Koford George Abrams  Attempted Venky Jois Bogdan Bliznyuk Dave Hayden Rodney Stuckey Randy Buss Dick Eicher Dick Koford Ron Cox	2006-07 2013-16 1970-72 2013-15 1974-77 1970-73 2002-05 2018-21 1957-60 1980-81 2013-16 2015-18 1970-73 2006-07 1970-72 1948-51 1957-60 1974-77
18. Game 1982- Scol 1. 2. 3. 4. 5. 6. 7. 8. 9. 10. 11. 12. 13. 14. 15. 16. 17. 18. 19. 20.	63 es started v. 83 season.  ring (100 2,169 1,803 1,741 1,564 1,550 1,461 1,438 1,399 1,396 1,365 1,338 1,319 1,250 1,214 1,191 1,154 1,138 1,091 1,084 1,028	Drew Brandon was not recorded as a  0-Point Club) Bogdan Bliznyuk Venky Jois Ron Cox Tyler Harvey Irv Leifer Dave Hayden Rodney Stuckey Randy Buss Alvin Snow Jacob Davison Dick Koford Marc Axton Mason Peatling Dick Edwards Paul Hungenberg David Peed Brian Sullivan Tony Chrisman Dick Eicher Felix Von Hofe	2014-15 statistic prior to the  2015-18 2013-16 1974-77 2013-15 1942-47 1970-73 2006-07 1970-72 2001-04 2018-21 1957-60 2002-05 2017-20 1953-55 1975-78 1988-90 1988-91 1982-85 1949-51 2014-17	7. 8. 9. 10. 11. 12. <b>Field (Min</b> 1. 2. 3. 4. 5. 7. 8. 9. 10. 12. 13.	493 484 477 476 444 <b>d Goal Pc</b> 5 <b>5 Attern</b> 64.4 62.9 59.3 58.2 55.5 55.1 55.0 54.8 54.7 54.3 <b>int Field</b> 262 260	Mason Peatling Jacob Davison Rodney Stuckey Paul Hungenberg Tony Chrisman  ercentage npts Per Game) Martin Seiferth Ron Cox Paul Butorac Venky Jois Adam Dean Mason Peatling Chris White Gene Glenn Nate Perkins Tony Chrisman Tanner Groves Jeff McAlister  I Goals Made Felix Von Hofe Tyler Harvey	2017-20 2019-21 2006-07 1975-78 1982-85 2013-14 1974-77 2004-07 2013-16 1995-96 2017-20 1998-01 1977-78 1986-89 1982-85 2019-21 1973-76	1. 2. 3. 4. 5. 6. 7. 8. 9. 10. 11. <b>Free</b> 7 1. 2. 3. 4. 5. 6. 7. 8. 9. 10. 10.	467 386 363 317 316 283 281 263 259 256 245 <b>Throws</b> 660 556 499 445 421 409 406 373 371	Bogdan Bliznyuk Rodney Stuckey Venky Jois Randy Buss Tyler Harvey Ron Cox Dave Hayden Marc Axton Jacob Davison Dick Koford George Abrams  Attempted Venky Jois Bogdan Bliznyuk Dave Hayden Rodney Stuckey Randy Buss Dick Eicher Dick Koford Ron Cox Tyler Harvey Brandon Moore	2006-07 2013-16 1970-72 2013-15 1974-77 1970-73 2002-05 2018-21 1957-60 1980-81 2013-16 2015-18 1970-73 2006-07 1970-72 1948-51 1957-60 1974-77 2013-15
18. Game 1982- Scol 1. 2. 3. 4. 5. 6. 7. 8. 9. 10. 11. 12. 13. 14. 15. 16. 17. 18. 19. 20. 21.	63 es started v. 83 season.  ring (100 2,169 1,803 1,741 1,564 1,550 1,461 1,438 1,399 1,396 1,365 1,338 1,319 1,250 1,214 1,191 1,154 1,138 1,091 1,084 1,028 1,022	Drew Brandon was not recorded as a  0-Point Club) Bogdan Bliznyuk Venky Jois Ron Cox Tyler Harvey Irv Leifer Dave Hayden Rodney Stuckey Randy Buss Alvin Snow Jacob Davison Dick Koford Marc Axton Mason Peatling Dick Edwards Paul Hungenberg David Peed Brian Sullivan Tony Chrisman Dick Eicher Felix Von Hofe Jeffrey Forbes	2014-15 statistic prior to the  2015-18 2013-16 1974-77 2013-15 1942-47 1970-73 2006-07 1970-72 2001-04 2018-21 1957-60 2002-05 2017-20 1953-55 1975-78 1988-90 1988-91 1982-85 1949-51 2014-17 2010-13	7. 8. 9. 10. 11. 12. <b>Field (Min</b> 1. 2. 3. 4. 5. 7. 8. 9. 10. 12. 13. <b>3-Po</b> 1. 2. 3.	493 484 477 476 444 <b>d Goal Pc</b> 59.3 58.3 58.2 55.5 55.1 55.0 54.8 54.7 54.3 <b>sint Field</b> 262 260 210	Mason Peatling Jacob Davison Rodney Stuckey Paul Hungenberg Tony Chrisman  ercentage npts Per Game) Martin Seiferth Ron Cox Paul Butorac Venky Jois Adam Dean Mason Peatling Chris White Gene Glenn Nate Perkins Tony Chrisman Tanner Groves Jeff McAlister  I Goals Made Felix Von Hofe Tyler Harvey Parker Kelly	2017-20 2019-21 2006-07 1975-78 1982-85 2013-14 1974-77 2004-07 2013-16 1995-96 2017-20 1998-01 1977-78 1986-89 1982-85 2019-21 1973-76 2014-17 2013-15 2012-15	1. 2. 3. 4. 5. 6. 7. 8. 9. 10. 11. <b>Free</b> 7 1. 2. 3. 4. 5. 6. 7. 8. 9. 10. <b>Free</b> 10.	467 386 363 317 316 283 281 263 259 256 245 <b>Throws</b> 660 556 499 479 445 421 409 406 373 371	Bogdan Bliznyuk Rodney Stuckey Venky Jois Randy Buss Tyler Harvey Ron Cox Dave Hayden Marc Axton Jacob Davison Dick Koford George Abrams  Attempted Venky Jois Bogdan Bliznyuk Dave Hayden Rodney Stuckey Randy Buss Dick Eicher Dick Koford Ron Cox Tyler Harvey Brandon Moore	2006-07 2013-16 1970-72 2013-15 1974-77 1970-73 2002-05 2018-21 1957-60 1980-81 2013-16 2015-18 1970-73 2006-07 1970-72 1948-51 1957-60 1974-77 2013-15
18. Game 1982- Scol 1. 2. 3. 4. 5. 6. 7. 8. 9. 10. 11. 12. 13. 14. 15. 16. 17. 18. 19. 20.	63 es started v. 83 season.  ring (100 2,169 1,803 1,741 1,564 1,550 1,461 1,438 1,399 1,396 1,365 1,338 1,319 1,250 1,214 1,191 1,154 1,138 1,091 1,084 1,028	Drew Brandon was not recorded as a  0-Point Club) Bogdan Bliznyuk Venky Jois Ron Cox Tyler Harvey Irv Leifer Dave Hayden Rodney Stuckey Randy Buss Alvin Snow Jacob Davison Dick Koford Marc Axton Mason Peatling Dick Edwards Paul Hungenberg David Peed Brian Sullivan Tony Chrisman Dick Eicher Felix Von Hofe	2014-15 statistic prior to the  2015-18 2013-16 1974-77 2013-15 1942-47 1970-73 2006-07 1970-72 2001-04 2018-21 1957-60 2002-05 2017-20 1953-55 1975-78 1988-90 1988-91 1982-85 1949-51 2014-17	7. 8. 9. 10. 11. 12. Field (Min 1. 2. 3. 4. 5. 7. 8. 9. 10. 12. 13. 3-Po 1. 2. 3. 4.	493 484 477 476 444 <b>d Goal Pc</b> . <b>5 Atten</b> 64.4 62.9 59.3 58.3 58.2 55.5 55.1 55.0 54.8 54.8 54.7 54.3 <b>bint Field</b> 262 260 210 203	Mason Peatling Jacob Davison Rodney Stuckey Paul Hungenberg Tony Chrisman  ercentage npts Per Game) Martin Seiferth Ron Cox Paul Butorac Venky Jois Adam Dean Mason Peatling Chris White Gene Glenn Nate Perkins Tony Chrisman Tanner Groves Jeff McAlister  Goals Made Felix Von Hofe Tyler Harvey Parker Kelly Cody Benzel	2017-20 2019-21 2006-07 1975-78 1982-85 2013-14 1974-77 2004-07 2013-16 1995-96 2017-20 1998-01 1977-78 1986-89 1982-85 2019-21 1973-76	1. 2. 3. 4. 5. 6. 7. 8. 9. 10. 11. <b>Free</b> 7 1. 2. 3. 4. 5. 6. 7. 8. 9. 10. <b>Free</b> 10.	467 386 363 317 316 283 281 263 259 256 245 <b>Throws</b> 660 556 499 479 445 421 409 406 373 371	Bogdan Bliznyuk Rodney Stuckey Venky Jois Randy Buss Tyler Harvey Ron Cox Dave Hayden Marc Axton Jacob Davison Dick Koford George Abrams  Attempted Venky Jois Bogdan Bliznyuk Dave Hayden Rodney Stuckey Randy Buss Dick Eicher Dick Koford Ron Cox Tyler Harvey Brandon Moore	2006-07 2013-16 1970-72 2013-15 1974-77 1970-73 2002-05 2018-21 1957-60 1980-81 2013-16 2015-18 1970-73 2006-07 1970-72 1948-51 1957-60 1974-77 2013-15
18. Game 1982- Scol 1. 2. 3. 4. 5. 6. 7. 8. 9. 10. 11. 12. 13. 14. 15. 16. 17. 18. 19. 20. 21.	63 es started v. 83 season.  ring (100 2,169 1,803 1,741 1,564 1,550 1,461 1,438 1,399 1,396 1,365 1,338 1,319 1,250 1,214 1,191 1,154 1,138 1,091 1,084 1,028 1,022	Drew Brandon was not recorded as a  0-Point Club) Bogdan Bliznyuk Venky Jois Ron Cox Tyler Harvey Irv Leifer Dave Hayden Rodney Stuckey Randy Buss Alvin Snow Jacob Davison Dick Koford Marc Axton Mason Peatling Dick Edwards Paul Hungenberg David Peed Brian Sullivan Tony Chrisman Dick Eicher Felix Von Hofe Jeffrey Forbes	2014-15 statistic prior to the  2015-18 2013-16 1974-77 2013-15 1942-47 1970-73 2006-07 1970-72 2001-04 2018-21 1957-60 2002-05 2017-20 1953-55 1975-78 1988-90 1988-91 1982-85 1949-51 2014-17 2010-13	7. 8. 9. 10. 11. 12. <b>Field (Min</b> 1. 2. 3. 4. 5. 7. 8. 9. 10. 12. 13. <b>3-Po</b> 1. 2. 3.	493 484 477 476 444 <b>d Goal Pc</b> 59.3 58.3 58.2 55.5 55.1 55.0 54.8 54.7 54.3 <b>sint Field</b> 262 260 210	Mason Peatling Jacob Davison Rodney Stuckey Paul Hungenberg Tony Chrisman  ercentage npts Per Game) Martin Seiferth Ron Cox Paul Butorac Venky Jois Adam Dean Mason Peatling Chris White Gene Glenn Nate Perkins Tony Chrisman Tanner Groves Jeff McAlister  I Goals Made Felix Von Hofe Tyler Harvey Parker Kelly	2017-20 2019-21 2006-07 1975-78 1982-85 2013-14 1974-77 2004-07 2013-16 1995-96 2017-20 1998-01 1977-78 1986-89 1982-85 2019-21 1973-76 2014-17 2013-15 2012-15	1. 2. 3. 4. 5. 6. 7. 8. 9. 10. 11. <b>Free</b> 7 1. 2. 3. 4. 5. 6. 7. 8. 9. 10. <b>Free</b> 10.	467 386 363 317 316 283 281 263 259 256 245 <b>Throws</b> 660 556 499 479 445 421 409 406 373 371	Bogdan Bliznyuk Rodney Stuckey Venky Jois Randy Buss Tyler Harvey Ron Cox Dave Hayden Marc Axton Jacob Davison Dick Koford George Abrams  Attempted Venky Jois Bogdan Bliznyuk Dave Hayden Rodney Stuckey Randy Buss Dick Eicher Dick Koford Ron Cox Tyler Harvey Brandon Moore	2006-07 2013-16 1970-72 2013-15 1974-77 1970-73 2002-05 2018-21 1957-60 1980-81 2013-16 2015-18 1970-73 2006-07 1970-72 1948-51 1957-60 1974-77 2013-15

NO.
1000 05

											<b>'</b>		
2.	84.6	Steele Venters	2021-22	NR	256	Ellis Magnuson	2020-22		117	Melvin Bradley		1982-85	
3.	84.4	Dick Edwards	1953-55					11.	111	Jacob Davison		2018-21	
4.	84.0	Bogdan Bliznyuk	2015-18	Steal	S				111	George Abrams		1980-81	
5.	83.6	Aaron Olson	2000-01	1.	225	Ronn McMahon	1988-90						
6.	82.4	Paul Hungenberg	1975-78	2.	212	Alvin Snow	2001-04						
7.	82.2	Jamal Jones	2000-01	3.	146	Brian Sullivan	1988-91						
8.	80.6	Rodney Stuckey	2006-07	4.	137	Rodney Stuckey	2006-07						
9.	80.0	Tyler Kidd	2019-20	5.	126	Bogdan Bliznyuk	2015-18						
10.	79.6	Tony Chrisman	1982-85	6.	121	Venky Jois	2013-16						
11.	79.5	Marcus Hinton	2007-08	7.	120	Dave Henley	1980-82						
12.	79.4	Leroy Dean	1985-86	8.	119	Jeffrey Forbes	2010-13						
13.	79.1	Glen Dean	2010-11	9.	117	David Peed	1988-90						
	79.1	Danny Pariseau	2003-05										
D.L.													

Rebounds

1.	1273	Ron Cox	1974-77
2.	1139	Dave Hayden	1970-73
3.	1015	Venky Jois	2013-16
4.	858	Randy Buss	1970-72
5.	831	Bogdan Bliznyuk	2015-18
6.	725	Mason Peatling	2017-20
7.	690	Brandon Moore	2007-10
8.	620	Chris White	1998-01
9.	649	Kim Aiken Jr.	2019-21
10.	540	Laron Griffin	2010-12
11.	531	Jesse Hunt	2016-19
12.	527	Kellen Williams	2006-08
13.	526	Dave Pounds	1967-70
14.	510	Dick Koford	1957-60
Peatli	na is only tl	ne sixth player in school histo	ory to have at leas

525 rebounds and 1,000 points.

Rebounding Average

1.	12.0	Ron Cox	1974-77
2.	11.4	Dave Hayden	1970-73
3.	10.4	Randy Buss	1970-72
4.	9.8	Bill Bacon	1966-67
5.	9.8	Dick Koford	1957-60
6	8.7	Dave Danielson	1959-62
7.	8.6	John Randa	1985-86
8.	8.3	Venky Jois	2013-16
9.	7.9	Gene Glenn	1977-78
10.	7.6	Kim Aiken Jr.	2019-21
11.	7.4	Cliff Ederaine	2011-12
12.	7.1	Melvin Lewis	1995-96

#### **Blocked Shots**

1.	240	Venky Jois	2013-16
2.	112	Mason Peatling	2017-20
	112	Martin Seiferth	2013-14
4.	99	Paul Butorac	2004-07
5.	94	Jacob Wiley	2017
6.	87	Brandon Moore	2007-10
7	79	Chris White	1998-01
8.	75	Cliff Ederaine	2011-12
9.	70	Laron Griffin	2010-12
10.	59	Austin Layton	1992-93
8.	76	Kim Aiken Jr.	2019-21
9.	75	Cliff Ederaine	2011-12
10.	70	Laron Griffin	2010-12
11.	62	Tanner Groves	2019-21
12.	59	Austin Layton	1992-93
13.	57	Tremayne Johnson	2011-12

Assi	sts		
1.	763	Ed Waters	1974-77
2.	431	Ronn McMahon	1988-90
3.	277	Bogdan Bliznyuk	2015-18
4.	408	Deon Williams	1998-00
5.	356	Terry Reed	1977-80
6.	340	Brian Sullivan	1988-91
7.	338	Melvin Bradley	1982-85
8.	318	Alvin Snow	2001-04
9.	314	Darryl Harris	1971-72
10.	312	Drew Brandon	2014-15
11.	298	George Abrams	1980-81

### Legans Wins 73 Percent Versus Big Sky Competition in Four Years at the Helm

Shantay Legans was the 18th coach in Eastern history, and made history of his own in his four season at the helm before departing EWU for the head coaching position at Portland.

Legans, the 2019-20 Big Sky Conference Coach of the Year, closed his EWU career No. 4 in winning percentage in the 58-year history of the Big Sky Conference - second among those who coached at least four seasons. He was 53-20 in four seasons for a percentage of .726. He only ranks behind Phil Johnson (Weber State 1968-71, .886, 39-5), Kermit Davis (Idaho 1989-90, .813, 26-6) and Dick Motta (Weber State, 1963-68, .727, 40-15), and is ahead of Travis DeCuire (Montana 2014-present, .719, 92-36) and Ron Abegglen (Weber State, 1991-99, .717, 86-34).



Including Big Sky Conference Tournament games (7-2), Legans was 60-22 versus Big Sky Conference competition for a .732 winning percentage.

Overall, Legans is now 75-49 overall (.605) in four seasons. In school history, Ray Giacoletti (four seasons, 2000-04) ranks behind Legans in winning percentage overall (.580, 69-50) and is No. 2 in league games only (.707, 41-17). In Big Sky history, Legans is 20th all-time in the league (DeCuire is ahead of him at .628 and Weber State's Randy Rahe is at .621).

In league games in his four years at the helm, Legans directed EWU to 13, 12, 16 and 12 victories, His 41 league wins in his first three seasons is the best three-year stretch in school history. His four-year total of 53 is also the best all-time at EWU in 34 seasons in the league, as Eastern won at least 10 league games for the eighth-straight season. That only happened six times before in EWU's first 26 seasons as a member of NCAA

Legans led EWU to a final record of 23-8 overall and 16-4 in the league in the 2019-20 season. In the spring of 2020, Legans was selected to ESPN's "40 Under 40" list of the top NCAA Division I basketball coaches under the age of 40. He was selected No. 11 -- eighth among head coaches -- in the list of coaches ranked by achievement and potential. In the 2020-21 season, he was one of 25 finalists for both the Skip Prosser Man of the Year Award and the Ben Jobe Award, both chosen by Collegeinsider.com.

His 20 wins as a rookie coach in 2017-18 are the most by a first-year Eastern coach in EWU's NCAA Division I era, besting Ray Giacoletti with 17 in the 2000-01 season. Joe Folda also won 17 games in 1982-83 as an interim head coach during Eastern's rise from NAIA to NCAA Division I. Thus, you have to go back to the 1942-43 season when Bob Brumblay won 27 games in his debut season to find a rookie Eastern coach with more than 18 victories, which is also the only time it's happened.

Among the victories was a 67-61 triumph at Stanford to break EWU's 21-game losing streak versus Pacific-12 Conference foes. Interestingly, he played for California for three seasons from 2000-03 and the Bears lost to the Cardinal in all five meetings.

Legans was an Eastern assistant for eight years before becoming EWU's 10th coach at the NCAA Division I level. Legans spent six years on the staff of Jim Hayford, and two previous seasons under former head coach Kirk Earlywine. Legans was associate head coach under Hayford for the final three of those eight.



### SINGLE SEASON SUPERLATIVES

#### 400 Points / 200 Rebounds

Linton Acliese III	2022	511 points / 224 rebounds
Angelo Allegri	2022	412 points / 226 rebounds
Kim Aiken Jr.	2020	413 points / 302 rebounds
Mason Peatling	2020	534 points / 283 rebounds
Jesse Hunt	2019	497 points / 297 rebounds
Bogdan Bliznyuk	2018	741 points / 238 rebounds
Bogdan Bliznyuk	2017	701 points / 222 rebounds
Jacob Wiley	2017	694 points / 309 rebounds
Bogdan Bliznyuk	2016	422 points / 230 rebounds
Venky Jois	2016	525 points / 278 rebounds
Venky Jois	2015	518 points / 238 rebounds
Venky Jois	2014	415 points / 247 rebounds
Kellen Williams	2008	406 points / 248 rebounds
Ron Cox	1977	554 points / 356 rebounds
Mike Heath	1977	416 points / 212 rebounds
Ron Cox	1976	554 points / 328 rebounds
Dave Hayden	1972	475 points / 364 rebounds
Randy Buss	1972	595 points / 319 rebounds
Dave Hayden	1971	438 points / 312 rebounds
Randy Buss	1971	521 points / 324 rebounds
Dick Koford	1960	447 points / 289 rebounds
Dick Eicher	1951	454 points / 436 rebounds

#### 400 Points / 75 Assists

Rylan Bergersen Jacob Davison Mason Peatling Jesse Hunt Bogdan Bliznyuk Bogdan Bliznyuk Jacob Wiley Bogdan Bliznyuk Venky Jois Austin McBroom Tyler Harvey Tyler Harvey Venky Jois Cliff Colimon Benny Valentine Rodney Stuckey Rodney Stuckey Alvin Snow Alvin Snow Brian Sullivan David Peed Gale Berry Paul Hungenberg	2022 2020 2020 2019 2018 2017 2016 2016 2016 2015 2014 2012 2009 2007 2006 2004 2003 1991 1988 1978	448 points / 147 assists 571 points / 87 assists 496 points / 199 assists 496 points / 137 assists 741 points / 137 assists 701 points / 136 assists 694 points / 80 assists 422 points / 102 assists 525 points / 79 assists 692 points / 121 assists 783 points / 82 assists 677 points / 84 assists 415 points / 77 assists 527 points / 160 assists 453 points / 92 assists 712 points / 160 assists 726 points / 160 assists 726 points / 190 assists 442 points / 90 assists 442 points / 90 assists 434 points / 141 assists 626 points / 76 assists 404 points / 79 assists 500 points / 103 assists 514 points / 104 poin
Paul Hungenberg	1977	414 points / 114 assists
Ron Cox Dick Eicher	1977 1951	485 points / 89 assists 454 points / 104 assists

#### 400 Points / 100 Rebounds / 50 Assists

Angelo Allegri	2022	412 points / 226 rebounds / 50 assists
Rylan Bergersen	2022	448 points / 162 rebounds / 147 assists
Steele Venters	2022	550 points / 130 rebounds / 73 assists
Mason Peatling	2020	534 points / 283 rebounds / 99 assists
Jacob Davison	2020	571 points / 129 rebounds / 87 assists
Jesse Hunt	2019	496 points / 297 rebounds / 112 assists
Bogdan Bliznyuk	2018	741 points / 238 rebounds / 137 assists
Bogdan Bliznyuk	2017	701 points / 222 rebounds / 136 assists
Jacob Wiley	2017	694 points / 309 rebounds / 80 assists
Venky Jois	2016	525 points / 278 rebounds / 79 assists
Bogdan Bliznyuk	2016	422 points / 230 rebounds / 102 assists
Tyler Harvey	2015	783 points / 116 rebounds / 82 assists
Venky Jois	2015	518 points / 238 rebounds / 63 assists
Tyler Harvey	2014	677 points / 129 rebounds / 84 assists
Venky Jois	2014	415 points / 247 rebounds / 77 assists
Cliff Colimon	2012	527 points / 120 rebounds / 160 assists
Rodney Stuckey	2007	712 points / 135 rebounds / 160 assists
Rodney Stuckey	2006	726 points / 144 rebounds / 123 assists
Marc Axton	2005	454 points / 118 rebounds / 67 assists
Alvin Snow	2004	442 points / 152 rebounds / 90 assists
Chris Hester	2003	435 points / 152 rebounds / 56 assists
Alvin Snow	2003	419 points / 110 rebounds / 117 assists
Shannon Taylor	1998	402 points / 102 rebounds / 68 assists
Brian Sullivan	1991	434 points / 102 rebounds / 141 assists
David Peed	1990	498 points / 177 rebounds / 62 assists
David Peed	1989	626 points / 167 rebounds / 119 assists
Gale Berry	1988	404 points / 117 rebounds / 79 assists
Paul Hungenberg	1978	560 points / 116 rebounds / 103 assists
Paul Hungenberg	1977	414 points / 162 rebounds / 114 assists
Ron Cox	1977	485 points / 356 rebounds / 89 assists
Ron Cox	1976	554 points / 328 rebounds / 60 assists
Dick Eicher	1951	454 points / 436 rebounds / 104 assists

### Average 10.0 points / 8.0 Rebounds (all games)


•	•	. •
Tanner Groves	2021	17.3 points / 8.0 rebounds
Kim Aiken Jr.	2021	11.3 points / 8.4 rebounds
Kim Aiken Jr.	2020	13.3 points / 9.7 rebounds
Mason Peatling	2020	17.2 points / 9.1 rebounds
Jesse Hunt	2019	14.6 points / 8.7 rebounds
Jacob Wiley	2017	20.4 points / 9.1 rebounds
Venky Jois	2016	16.4 points / 8.7 rebounds
Venky Jois	2014	13.4 points / 8.0 rebounds
Venky Jois	2013	12.3 points / 9.0 rebounds
Kellen Williams	2008	13.5 points / 8.3 rebounds
Melvin Lewis	1995	11.9 points / 8.8 rebounds
John Bell	1983	13.3 points / 8.9 rebounds
Ron Cox	1977	16.7 points / 12.3 rebounds
Ron Cox	1976	20.5 points / 12.2 rebounds
Bernie Hite	1975	16.0 points / 8.6 rebounds
Ron Cox	1975	15.8 points / 12.8 rebounds
Ron Cox	1974	13.3 points / 10.8 rebounds
Dave Hayden	1973	16.7 points / 13.3 rebounds
Larry Meeks	1973	11.4 points / 9.0 rebounds
Randy Buss	1972	20.5 points / 11.0 rebounds
Dave Hayden	1972	16.4 points / 12.6 rebounds
Randy Buss	1971	18.6 points / 11.6 rebounds
,		1

Dave Hayden	1971	15.6 points / 11.1 rebounds
Steve Barnett	1971	13.1 points / 8.6 rebounds
Randy Buss	1970	11.3 points / 8.6 rebounds
Jack State	1966	15.3 points / 13.9 rebounds
Dave Danielson	1961	12.1 points / 10.3 rebounds
Dick Koford	1960	17.2 points / 11.1 rebounds
Bob Burkhart	1957	14.8 points / 8.3 rebounds
Dick Eicher	1951	16.8 points / 16.1 rebounds

### Average 10.0 points / 8.0 Rebounds (Big Sky Only)

p ,	
2021	13.1 points / 8.9 rebounds
2020	12.1 points / 9.0 rebounds
2020	18.5 points / 10.4 rebounds
2019	13.9 points / 9.5 rebounds
2017	24.6 points / 10.3 rebounds
2016	18.0 points / 9.1 rebounds
2014	14.0 points / 8.0 rebounds
2013	12.1 points / 8.7 rebounds
2012	11.0 points / 8.1 rebounds
1995	14.8 points / 9.8 rebounds
	2021 2020 2020 2019 2017 2016 2014 2013 2012

#### Average 10.0 Points / 3.0 Assists



TANNER GROVES scored a career-high 35 points in EWU's 93-84 loss to Kansas in the 2021 NCAA Tournament to end a honor-filled season for the 2017 graduate of Shadle Park High School in Spokane, Wash. A week earlier, he turned his regular season MVP into a tournament MVP honor as well, and he brought his brother along for the ride. The elder Groves was selected as the MVP of the Big Sky Conference Championship in Boise, Idaho, while sophomore Jacob Groves also earned All-Tournament accolades. It was the 12th time both MVP awards were won by the same person in the same season in the 42 years both awards have been presented. Tanner is the first since 2014 when Davion Berry from Weber State won both. And it only seemed appropriate for the brothers to headline the tournament since the team hotel and tournament headquarters in Boise was the Grove Hotel.

John Alaniva	1974	10.4 points / 3.0 assists
Steve Hook	1973	16.6 points / 3.3 assists
George Gamble	1971	12.3 points / 3.1 assists
Dick Eicher	1951	16.8 points / 3.9 assists

#### Average 10.0 Points / 4.0 Rebounds / 2.0 Assists

Rylan Bergersen Kim Aiken Jr. Jacob Davison Mason Peatling Jesse Hunt Bogdan Bliznyuk Bogdan Bliznyuk	2022 2021 2020 2020 2019 2018 2017	13.2 points / 4.8 rebounds / 4.3 assists 11.3 points / 8.4 rebounds / 2.0 assists 18.4 points / 4.2 rebounds / 2.8 assists 17.2 points / 9.1 rebounds / 3.2 assists 14.6 points / 8.7 rebounds / 3.3 assists 21.2 points / 6.8 rebounds / 3.9 assists 20.6 points / 6.5 rebounds / 4.0 assists
Bogdan Bliznyuk	2017	20.6 points / 6.5 rebounds / 4.0 assists
Jacob Wiley	2017	20.4 points / 9.1 rebounds / 2.4 assists
Bogdan Bliznyuk	2016	12.4 points / 6.8 rebounds / 3.0 assists
Venky Jois Tyler Harvey	2016 2015	16.4 points / 8.7 rebounds / 2.5 assists 21.8 points / 4.2 rebounds / 2.7 assists
ryici riarvey	2013	21.0 points / 4.2 160001103 / 2.1 assists

41.		
Drew Brandon	2014	10.4 points / 6.4 rebounds / 5.1 assists
Tyler Harvey	2014	21.8 points / 4.2 rebounds / 2.7 assists
Venky Jois	2014	13.4 points / 8.0 rebounds / 2.5 assists
Justin Crosgile	2013	14.7 points / 5.9 rebounds / 5.5 assists
Venky Jois	2013	12.3 points / 9.0 rebounds / 2.0 assists
Cliff Ederaine	2012	10.5 points / 7.3 rebounds / 3.0 assists
Rodney Stuckey	2007	24.6 points / 4.7 rebounds / 5.5 assists
Rodney Stuckey	2006	24.2 points / 4.8 rebounds / 4.1 assists
Marc Axton	2005	16.2 points / 4.2 rebounds / 2.4 assists
Marc Axton	2004	12.9 points / 4.6 rebounds / 2.6 assists
Alvin Snow	2004	14.7 points / 5.1 rebounds / 3.0 assists
Miquel Johnson	1991	11.0 points / 5.1 rebounds / 2.4 assists
David Peed	1990	17.2 points / 6.1 rebounds / 2.1 assists
David Peed	1989	20.9 points / 5.6 rebounds / 2.5 assists
Gale Berry	1988	15.0 points / 4.3 rebounds / 2.9 assists
Rob Otis	1986	13.4 points / 5.4 rebounds / 2.2 assists
John Bell	1983	13.3 points / 8.9 rebounds / 2.7 assists
John Wade	1982	11.7 points / 4.8 rebounds / 2.5 assists
Don Garves	1982	14.1 points / 6.3 rebounds / 2.2 assists
Tony Barnett	1980	11.7 points / 7.1 rebounds / 2.7 assists
Paul Hungenberg	1978	20.0 points / 4.1 rebounds / 3.7 assists
Paul Hungenberg	1977	14.3 points / 5.6 rebounds / 3.9 assists
Ron Cox	1977	16.7 points / 12.3 rebounds / 3.1 assists
Ron Cox	1976	20.5 points / 12.2 rebounds / 2.2 assists
John Alaniva	1975	10.8 points / 4.6 rebounds / 5.0 assists
John Alaniva	1974	10.4 points / 5.6 rebounds / 3.0 assists
Steve Barnett	1971	13.1 points / 8.6 rebounds / 2.6 assists
Dave Lofton	1969	18.8 points / 4.1 rebounds / 2.5 assists
Dick Eicher	1951	16.8 points / 16.1 rebounds / 3.9 assists
		1

#### **CAREER SUPERLATIVES**

#### 800 Points / 200 Rebounds

Kim Aiken Jr. Jacob Davison Mason Peatling Bogdan Bliznyuk Felix Von Hofe Tyler Harvey Venky Jois Parker Kelly Jeffrey Forbes Brandon Moore Rodney Stuckey Kellen Williams Alvin Snow Paul Butorac Marc Axton Chris Hester Brian Sullivan David Peed Don Graves Paul Hungenberg Ron Cox	2018-21 2017-21 2016-20 2014-18 2013-17 2012-15 2012-16 2011-15 2009-13 2006-10 2005-07 2005-08 2000-04 2003-07 2001-05 2001-03 1988-91 1987-90 1979-82 1975-78	877 points / 649 rebounds 1365 points / 348 rebounds 1250 points / 725 rebounds 2169 points / 831 rebounds 1058 points / 288 rebounds 1564 points / 293 rebounds 1803 points / 1015 rebounds 1006 points / 298 rebounds 1022 points / 313 rebounds 961 points / 690 rebounds 1438 points / 279 rebounds 1396 points / 426 rebounds 1396 points / 495 rebounds 1319 points / 488 rebounds 1319 points / 289 rebounds 1319 points / 359 rebounds 1138 points / 359 rebounds 1138 points / 359 rebounds 1154 points / 365 rebounds 1191 points / 365 rebounds 1741 points / 1273 rebounds
Nanuy Duss	1310-12	1999 Politis / 000 Tenoulius

#### 800 Points / 150 Assists

Jacob Davison	2017-21	1365 points / 179 assists
Mason Peatling	2016-20	1250 points / 176 assists
Bogdan Bliznyuk	2014-18	2169 points / 414 assists
Tyler Harvey	2012-15	1564 points / 197 assists
Venky Jois	2012-16	1803 points / 276 assists
Jeffrey Forbes	2009-13	1022 points / 225 assists
Rodney Stuckey	2005-07	1438 points / 283 assists
Marc Axton	2001-05	1319 points / 257 assists
Alvin Snow	2000-04	1396 points / 318 assists
Brian Sullivan	1988-91	1138 points / 278 assists
Don Graves	1979-82	890 points / 151 assists
Paul Hungenberg	1975-78	1191 points / 278 assists
Ron Cox	1974-77	1741 points / 222 assists

#### 1000 Points / 400 Rebounds / 100 Assists

Mason Peatling	2016-20	1250 points / 725 rebounds / 176 assists
Bogdan Bliznyuk	2014-18	2169 points / 831 rebounds / 414 assists
Venky Jois	2012-16	1803 points / 1015 rebounds / 276 assists
Marc Axton	2001-05	1319 points / 488 rebounds / 257 assists
Alvin Snow	2000-04	1396 points / 426 rebounds / 318 assists
Ron Cox	1974-77	1741 points / 1273 rebounds / 222 assists
Dave Hayden	1970-73	1457 points / 1139 rebounds / 107 assists

### Average 10.0 points / 8.0 Rebounds

Jacob Wiley	2016-17	20.4 points / 9.1 rebounds
Venky Jois	2012-16	14.8 points / 8.3 rebounds
Ron Cox	1974-77	16.4 points / 11.7 rebounds
Dave Hayden	1970-73	14.6 points / 11.4 rebounds
Randy Buss	1970-72	17.0 points / 10.5 rebounds

### Average 10.0 Points / 3.0 Assists

Rylan Bergersen	2021-22	13.2 points / 4.3 assists
Austin McBroom	2015-16	21.0 points / 3.7 assists
Bogdan Bliznyuk	2014-18	15.7 points / 3.0 assists
Drew Brandon	2013-15	10.0 points / 4.9 assists
Justin Crosgile	2012-13	14.7 points / 5.5 assists
Rodney Stuckey	2005-07	24.4 points / 4.8 assists
Cliff Colimon	2010-12	13.7 points / 3.6 assists
Glen Dean	2009-11	12.7 points / 4.3 assists
Deon Williams	97-98,99-00	11.5 points / 4.9 assists
Paul Hungenberg	1975-78	12.7 points / 3.0 assists

### Average 10.0 Points / 4.0 Rebounds / 3.0 Assists

Rylan Bergersen	2021-22	13.2 points / 4.8 rebounds / 4.3 assists
Bogdan Bliznyuk	2014-18	15.7 points / 6.0 rebounds / 3.0 assists
Drew Brandon	2013-15	10.0 points / 6.7 rebounds / 4.9 assists
Justin Crosgile	2012-13	14.7 points / 5.9 rebounds / 5.5 assists
Rodney Stuckey	2005-07	24.4 points / 4.7 rebounds / 4.8 assists





MASON PEATLING (left), JACOB DAVISON (center) and KIM AIKEN JR.

### **Eagles in National Postseason Tournaments**

In the 2021-22 season, Eastern made its eighth appearance in a national postseason tournament in school history. Eastern advanced to the NCAA Tournament in 2004, 2015 and 2021, were in the NIT in 2003 and played in three College Basketball Invitational (CBI) tournaments in 2016, 2017 and 2018. In 2022, they participated in The Basketball Classic. In the 2016 CBI, Eastern recorded its first win in a national postseason tournament as a member of Division I with a 79-72 home win over Pepperdine. The Eagles are now 1-8 in postseason national tournaments as a member of NCAA Division I, and 7-13 overall.

Eastern also played in the NAIA Championships (then known as NAIB) on five occasions, with a 6-5 record in appearances in 1942, 1943, 1945, 1946 and 1947. Before beating Pepperdine in 2016, Eastern's previous national tournament victory came on March 12, 1947, when Eastern – then known as the Eastern Washington College of Education Savages – beat Dakota Wesleyan 62-48. One year earlier, Eastern lost to Pepperdine before meeting the Waves again for the second time in hool history nearly 70 years to the day later in the CIT.

#### Here is a list of Eastern's all-time games in National Postseason Tournaments as a member of NCAA Division I (1-8) . . .

3/17/22 - The Basketball Classic - at Fresno State (Fresno, Calif.) - L, 74-83

3/20/21 - NCAA Tournament - #12 rank/#3 seed Kansas (Indianapolis, Ind.) - L, 84-93

3/13/18 - College Basketball Invitational - at Utah Valley (Orem, Utah) - L, 65-87

3/15/17 - College Basketball Invitational - at Wyoming (Laramie, Wyo.) - L, 81-91

3/21/16 - College Basketball Invitational - at Nevada (Reno, Nev.) - L, 70-85

3/16/16 - College Basketball Invitational - Pepperdine (Cheney, Wash.) - W, 79-72

3/19/15 - NCAA Tournament - #22 rank/#4 seed Georgetown (Portland, Ore.) - L, 74-84

3/19/04 - NCAA Tournament - #3 rank/#2 seed Oklahoma St. (Kansas City, Mo.) - L, 56-75

3/20/03 - National Invitation Tournament - at Wyoming (Laramie, Wyo.) - L, 71-78

#### Here is a list of Eastern's all-time games in the NAIA Tournament, which was then known as the National Association of Intercollegiate Basketball Tournament (6-5) . . .

3/13/47 - NAIB Tournament - Marshall (Kansas City, Mo.) - L, 48-56

3/12/47 - NAIB Tournament - Dakota Wesleyan (Kansas City, Mo.) - W, 62-48

3/11/47 - NAIB Tournament - Culver-Stockton (Kansas City, Mo.) - W, 51-48

3/14/46 - NAIB Tournament - Pepperdine (Kansas City, Mo.) - L, 42-46

3/13/46 - NAIB Tournament - Southeastern Oklahoma (Kansas City, Mo.) - W, 45-37

3/12/46 - NAIB Tournament - Louisiana Tech (Kansas City, Mo.) - W, 66-44

3/13/45 - NAIB Tournament - Doane - (Kansas City, Mo.) - L, 51-54

3/11/43 - NAIB Tournament - Southeast Missouri (Kansas City, Mo.) - L, 51-57 (ot)

3/10/43 - NAIB Tournament - St. Cloud State (Kansas City, Mo.) - W, 54-51

3/09/43 - NAIB Tournament - Valparaiso (Kansas City, Mo.) - W, 54-52



### **RECORD VERSUS OPPONENTS**


Air Force 1 1 1 1 1 0 0 1 0 0 1 1 1 12/12 Alson 0 1 1 1 0 0 0 0 0 1 1 1 12/12 Alsaka Anchorage 1 0 W1 0 0 10 0 0 0 0 1 1 12/28 Alsaka Anchorage 1 0 W1 0 0 10 0 0 0 1 1 12/28 Alsaka Anchorage 0 1 1 1 0 0 0 0 0 0 1 1 12/28 Alsaka Anchorage 0 2 1 2 0 0 0 2 0 0 0 2 1 12/28 Alsaka Anchorage 0 2 1 2 0 0 0 2 0 0 0 2 1 12/28 Belmont 1 0 W1 1 0 0 0 0 0 1 0 1 12/28 Belmont 1 0 W1 1 0 0 0 0 0 1 0 1 12/28 Belmont 1 0 W1 1 0 0 0 0 0 1 0 1 12/28 Belmont 1 0 W1 0 0 0 0 0 1 0 1 0 1 12/28 Boston College 0 1 1 1 0 0 0 0 0 1 0 1 0 1 12/28 Boston College 1 0 W1 0 0 0 0 0 0 1 0 1 0 11/22 Boston University 1 0 W1 0 0 0 0 1 0 1 0 1 12/28 Bryant 1 0 W1 0 0 0 0 0 0 1 0 1 12/28 Bryant 1 0 W1 0 0 0 0 0 0 1 0 1 12/28 Bryant 1 0 W1 0 0 0 0 0 0 1 0 1 12/28 Bryant 1 0 W1 0 0 0 0 0 0 1 0 1 12/28 Bryant 1 0 W1 0 0 0 0 0 0 0 1 0 1 12/28 Bryant 1 0 W1 0 0 0 0 0 0 0 1 0 1 12/28 Bryant 1 0 W1 0 0 0 0 0 0 0 1 0 1 12/28 Bryant 1 0 W1 0 0 0 0 0 0 0 1 1 11/24 Bryant 1 0 W1 0 0 0 0 0 0 0 1 0 1 12/28 Bryant 1 0 W1 0 0 0 0 0 0 0 0 1 1 12/28 Bryant 1 0 W1 0 0 0 0 0 0 0 0 1 1 12/28 Bryant 1 0 W1 0 0 0 0 0 0 0 0 1 1 12/28 Bryant 1 0 W1 0 0 0 0 0 0 0 0 1 1 12/28 Bryant 1 0 W1 0 0 0 0 0 0 0 0 1 1 12/28 Bryant 1 0 W1 0 0 0 0 0 0 0 0 1 1 12/28 Bryant 1 0 W1 0 0 0 0 0 0 0 0 0 1 1 12/28 Bryant 1 0 W1 0 0 0 0 0 0 0 0 0 1 1 12/28 Bryant 1 0 W1 0 0 0 0 0 0 0 0 0 1 1 12/28 Bryant 1 0 W1 0 0 0 0 0 0 0 0 0 0 1 1 12/28 Bryant 1 0 W1 0 0 0 0 0 0 0 0 0 0 0 0 0 0 0 0 0			NCA	AA Divisior	ı I				All-1	Time
Akron										Last Meeting
Alaska Anchorage			_							12/12/86
Austin Peay										
Arizona										12/28/02
Baylor										
Befmont										11/20/99
Baston College										11/26/19
Baston University	Boise State	5	28	L5	2-13	3-15	0-0	6	31	11/24/10
Braelley										11/20/20
Bryant										11/22/13
Butler										11/24/00
BYU (Brigham Young)										
Gal Poly (San Luis Obispo)         4         4         1.1         3-1         1-3         0-0         4         4         12/19           Gal State Northridge         12         9         W2         6-3         5-5         1-1         12         9         11/19           California         0         3         13         0-0         0-3         0-0         0         3         12/19/19           Carroll         1         0         W1         1-0         0-0         0-0         14         4         12/16            Carroll Washington         5         2         W3         5-2         0-0         0-0         75         93         12/19           Chicago State         1         2         12         1-0         0-1         0-1         1         2         12/22/10           Colorado         0         4         1.4         0-0         0-4         0-0         0-4         12/22/12           Colorado State         0         2         1.2         0-0         0-2         0-0         0-5         12/18/19           Concordía (Oregon)         2         0         W1         0-0         0-0         0-1         12/28/19 <td></td>										
Cal State Fullerton         2         4         W1         2-2         0-2         0-0         2         4         11/30/California           Cal State Northridge         12         9         W2         6-3         5-5         1-1         12         911/30/California           Carroll         1         0         W1         1-0         0-0         0-0         0-0         14         4         121/60/California           Casscade         4         0         W4         4-0         0-0         0-0         4         0         121/19/California           Colage of Idaho         1         0         W1         1-0         0-1         0-1         1         1         221/20-0         0-2         0-0         0         5         5         12/11/20-0         0-0         0         5         5         12/11/20-0         0         0         4         12/12/20-0         0         0         4         12/12/20-0         0         0         0         4         12/12/20-0         0         0         0         12/14/20-0         0         0         12/14/20-0         0         0         12/14/20-0         0         0         12/14/20-0         0         0										
Calista Northridge										
Carlolia	Cal State Northridge									
Carroll										12/19/14
Cascade										12/16/95
Chicago State										12/14/07
College of Idaho	Central Washington	5	2	W3	5-2	0-0	0-0	75	93	12/30/97
Colorado State         0         4         1.4         0.0         0.4         0.12/16/2           Colorado State         0         2         L2         0.0         0.2         0.0         0         5         12/6/9           Columbia         1         0         W1         0.0         0.0         0.0         4         1         12/6/9           Concordia (Oregon)         2         0         W2         2.0         0.0         0.0         4         1         12/30           Corneal         1         0         1         1.1         0.0         0.0         0.0         1         1.2/21/1           Cornell         0         1         1.1         0.0         0.0         0.0         1         1.2/21/1           Delware         0         1         1.1         0.0         0.0         0.0         1         1.2/21/1           Delaware State         1         0         W1         0.0         0.0         0.1         0.1         1.2/22/1           Deraul         0         1         1.1         0.0         0.0         0.1         1.2/13/1           Deraul         0         1         1.1	Chicago State								2	12/22/09
Colorado State										12/11/20
Columbia										12/8/21
Concordia (Oregon)         2         0         W2         2-0         0-0         0-0         4         1         12/30/Connecticut           Corban         1         0         1         1-0         0-0         0-1         0-0         0-1         1-2/28/Connel           Cornell         0         1         1.1         0-0         0-0         0-1         0         1         12/21/Connel           Davidson         0         1         1.1         0-0         0-0         0-1         0         1         12/21/Connel           Delaware         0         1         1.1         0-0         0-0         0-1         0         1         12/29/Connel           Delaware State         1         0         W1         0-0         0-1         0-0         1         0         12/20/Connel           Denver         3         3         W2         2-1         1-2         0-0         3         3         11/26/Connel           Derver         3         3         W2         2-1         1-2         0-0         0         1         12/719           Drexel         1         1         1         1         0         0 <t< td=""><td></td><td></td><td></td><td></td><td></td><td></td><td></td><td></td><td></td><td></td></t<>										
Connecticut										
Corban										
Cornell										
Davidson										
Delaware   State   Delaware   Delaware   State   Delaware   Delaware   State   Delaware   Delawar										
Delaware State										12/27/02
Denver										12/20/91
Drake		3	3	W2		1-2		3	3	11/26/16
Drexel	DePaul	0			0-0	0-1	0-0	0		1/21/85
Eastern   Illinois	Drake									12/7/90
Eastern Kentucky										12/17/88
Eastern Michigan										11/26/84
Eastern Oregon   3										11/22/17
Evergreen State         4         0         W4         4-0         0-0         0-0         4         0         12/22/1           Florida A&M         0         1         L1         0-1         0-0         0-0         0         1         2/18/2           Fresno State         0         2         L2         0-0         0-2         0-0         0         1         0         11/15/3           George Fox         1         0         W1         1-0         0-0         0-0         1         0         11/15/3           Georgia State         0         1         L1         0-0         0-0         0-1         0         1         11/20/3           Gonzaga         5         35         L25         2-12         2-18         1-5         52         82         12/21/1           Grambling State         1         0         W1         0-0         0-0         1-0         1         0         11/22/1           Hardiin-Simmons         1         0         W1         0-0         1-0         0-1         1         0         11/12/1           Hawaii         1         1         W1         0-0         1-0         0-1										
Florida A&M										
Fresno State										
George Fox         1         0         W1         1-0         0-0         0-0         1         0         11/15/           Georgetown         0         1         L1         0-0         0-0         0-1         0         1         3/19/15           Georgia State         0         1         L1         0-0         0-0         0-1         0         1         1/120/16           Gonzaga         5         35         L25         2-12         2-18         1-5         52         82         12/2/1           Grambling State         1         0         W1         0-0         0-0         1-0         1         0         11/12/2/1           Hawaii         1         0         W1         0-0         1-0         0-0         1         0         11/18/1           Hawaii Hillo         0         1         L1         0-1         0-0         0-0         0         1         11/18/1           High Point         1         0         W1         0-0         1-0         0-0         1         11/18/1           Hofstra         0         1         L1         0-0         0-0         0-1         0         1										
Georgetown         0         1         L1         0-0         0-0         0-1         0         1         3/19/1           Georgia State         0         1         L1         0-0         0-0         0-1         0         1         11/20/1           Gonzaga         5         35         L25         2-12         2-18         1-5         52         82         12/21/1           Grambling State         1         0         W1         0-0         0-0         1-0         1         0         11/22/1           Hardin-Simmons         1         0         W1         0-0         1-0         0-0         1         0         11/22/1           Hawaii         1         1         W1         0-0         1-0         0-0         1         4         11/12/2           Hawaii Hilo         0         1         L1         0-1         0-0         0-0         0         1         17/18/8           Hofstra         0         1         L1         0-0         0-0         0         0         1         12/29/9           Idaho         22         38         L1         12-16         9-18         1-4         34										11/15/15
Georgia State										3/19/15
Gonzaga										11/20/17
Hardin-Simmons		5	35	L25	2-12	2-18	1-5	52	82	12/21/19
Hawaii Hilo	Grambling State		0		0-0	0-0			0	11/22/96
Hawaii Hilo										2/14/84
High Point										11/19/11
Hofstra										
Idaho										
Idaho State										
Illinois										
Illinois-Chicago										11/14/08
Indiana		_	-					_		1010100
Number   N				W1						11/24/14
Kansas         0         2         L2         0-0         0-1         0-1         0         2         3/20/2 (Asnsas State)           La Salle         0         1         L1         0-0         0-3         0-0         0         3         12/16/2 (Asnsas State)           La Salle         0         1         L1         0-0         0-0         0-1         0         1         12/11/2 (Asnsas State)           Lewis-Clark State         2         0         W2         2-0         0-0         0-0         47         5         12/22/2 (Asnsas State)           Lill Brooklyn         1         0         W1         0-0         0-0         0-0         0-0         1         0         11/11/11/2 (Asnsas State)           Louisiana-Lafayette (SW La.)         0         1         L1         0-0         0-1         0-0         0         1         11/2/16/2 (Asnsas State)           Louisiana-Monroe (NE La.)         0         2         L2         0-1         0-1         0-0         0         1         12/29/2 (Asnsas State)           Marist         1         0         W1         0-0         0-0         0-1         0         1         12/29/2 (Asnsas State) <t< td=""><td></td><td>0</td><td>1</td><td>L1</td><td></td><td>0-1</td><td>0-0</td><td>0</td><td>1</td><td>12/5/03</td></t<>		0	1	L1		0-1	0-0	0	1	12/5/03
Kansas State         0         3         L3         0-0         0-3         0-0         0         3         12/16/           La Salle         0         1         L1         0-0         0-0         0-1         0         1         12/11/           Lewis-Clark State         2         0         W2         2-0         0-0         0-0         47         5         12/22/           Linfield         2         0         W2         2-0         0-0         0-0         0-0         2         0         11/11/           LIU Brooklyn         1         0         W1         0-0         0-0         1-0         1         0         11/12/           Louisiana-Lafayette (SW La.)         0         1         L1         0-0         0-1         0-0         0         1         12/16/           Louisiana-Monroe (NE La.)         0         2         L2         0-1         0-1         0-0         0         1         12/16/           Long Beach State         0         1         L1         0-0         0-0         0-1         0-1         0         1         12/29/           Marist         1         0         W1         0-0	Jackson State	0			0-0	0-0		0		12/23/09
La Salle         0         1         L1         0-0         0-0         0-1         0         1         12/11/Lewis-Clark State           Lewis-Clark State         2         0         W2         2-0         0-0         0-0         47         5         12/22/Levin 12/13/Levis-Clark State           Linfield         2         0         W2         2-0         0-0         0-0         2         0         11/11/Levis-Clark State           LiU Brooklyn         1         0         W1         0-0         0-0         0-1         0         1         0         11/12/Levis-Clark State           Louisiana-Lafayette (SW La.)         0         1         L1         0-0         0-1         0-0         0         1         12/16/Levis-Clark State           Louisiana-Monroe (NE La.)         0         2         L2         0-1         0-1         0-0         0         2         12/27/Levis-Clark State           Marist         1         0         W1         0-0         0-0         0-1         0         1         12/16/Minary State           Michigan State         0         1         L1         0-0         0-0         0-1         0         1         11/25/Minary State									2	3/20/21
Lewis-Clark State         2         0         W2         2-0         0-0         0-0         47         5         12/22/Linfield           Linfield         2         0         W2         2-0         0-0         0-0         2         0         11/11/Linfield           LIU Brooklyn         1         0         W1         0-0         0-0         0-0         1         0         11/123/Linfield           Louisiana-Lafayette (SW La.)         0         1         L1         0-0         0-1         0-0         0         1         12/16/Linfield           Louisiana-Monroe (NE La.)         0         2         L2         0-1         0-1         0-0         0         2         12/27/Linfield           Marist         1         0         W1         0-0         0-0         0-1         0         1         12/129/Michigan           Marquette         0         1         L1         0-0         0-0         0-1         0         1         11/23/Michigan           Michigan         0         1         L1         0-0         0-0         0-1         0         1         11/23/Michigan           Michigan State         0         1         L1										12/16/00
Linfield         2         0         W2         2-0         0-0         0-0         2         0         11/11/           LIU Brooklyn         1         0         W1         0-0         0-0         0-0         1-0         1         0         11/23/           Louisiana-Lafayette (SW La.)         0         1         L1         0-0         0-1         0-0         0         1         12/16/           Louisiana-Monroe (NE La.)         0         2         L2         0-1         0-1         0-0         0         1         12/16/           Long Beach State         0         1         L1         0-0         0-0         0-1         0         1         12/29/           Marist         1         0         W1         0-0         0-0         0-1         0         1         12/29/           Marquette         0         1         L1         0-0         0-0         0-1         0         1         11/23/           Miami (Ohio)         1         1         L1         1-0         0-1         0-0         1         1         12/10/           Michigan         0         1         L1         0-0         0-0										12/11/98
LIU Brooklyn         1         0         W1         0-0         0-0         1-0         1         0         11/23/           Louisiana-Lafayette (SW La.)         0         1         L1         0-0         0-1         0-0         0         1         12/127/           Louisiana-Monroe (NE La.)         0         2         L2         0-1         0-1         0-0         0-0         0-1         0         2         12/27/           Long Beach State         0         1         L1         0-0         0-0         0-1         0         1         12/29/           Marist         1         0         W1         0-0         0-0         0-1         0         1         12/19/           Miami (Ohio)         1         1         1         0-0         0-0         0-1         0         1         11/23/           Michigan         0         1         L1         0-0         0-0         0-1         0         1         11/23/           Michigan State         0         1         L1         0-0         0-1         0-0         0         1         11/23/           Misnississippi State         0         1         L1         0-0<										
Louisiana-Lafayette (SW La.)         0         1         L1         0-0         0-1         0-0         0         1         12/16/Log           Louisiana-Monroe (NE La.)         0         2         L2         0-1         0-1         0-0         0         2         12/27/Log           Long Beach State         0         1         L1         0-0         0-0         0-1         0         1         12/29/Log           Marist         1         0         W1         0-0         0-0         0-1         0         1         12/27/Log           Marquette         0         1         L1         0-0         0-0         0-1         0         1         11/23/Log           Miami (Ohio)         1         1         L1         1-0         0-1         0-0         1         1         12/10/Log           Michigan         0         1         L1         0-0         0-0         0-1         0         1         11/25/Log           Michigan State         0         1         L1         0-0         0-1         0-0         0         0         1         11/25/Log           Mississippi State         0         1         L1         0-0										
Louisiana-Monroe (NE La.)         0         2         L2         0-1         0-0         0         0         2         12/27/           Long Beach State         0         1         L1         0-0         0-0         0-1         0         1         12/29/           Marist         1         0         W1         0-0         0-0         0-1         0         1         12/79/           Marquette         0         1         L1         0-0         0-0         0-1         0         1         11/23/           Miami (Ohio)         1         1         L1         1-0         0-1         0-0         1         1         12/10/           Michigan         0         1         L1         0-0         0-0         0-1         0         1         11/25/           Minnesota         0         2         L2         0-0         0-2         0-0         0         0         1         11/25/           Mississippi State         0         1         L1         0-0         0-1         0-0         0         1         11/13/										
Long Beach State         0         1         L1         0-0         0-0         0-1         0         1         12/29/           Marist         1         0         W1         0-0         0-0         1-0         1         0         12/79/           Marquette         0         1         L1         0-0         0-0         0-1         0         1         1/23/           Miami (Ohio)         1         1         L1         1-0         0-1         0-0         1         1         12/10/           Michigan         0         1         L1         0-0         0-0         0-1         0         0         1         11/25/           Minnesota         0         2         L2         0-0         0-2         0-0         0         0         1         11/25/           Mississippi State         0         1         L1         0-0         0-1         0-0         0         1         11/25/										
Marist         1         0         W1         0-0         0-0         1-0         1         0         12/7/9           Marquette         0         1         L1         0-0         0-0         0-1         0         1         11/23/           Miami (Ohio)         1         1         L1         1-0         0-1         0-0         1         1         12/10/           Michigan         0         1         L1         0-0         0-0         0-1         0         1         11/23/           Michigan State         0         1         L1         0-0         0-1         0-0         0         1         11/25/           Minnesota         0         2         L2         0-0         0-2         0-0         0         2         11/26/           Mississippi State         0         1         L1         0-0         0-1         0-0         0         1         11/13/										
Marquette         0         1         L1         0-0         0-0         0-1         0         1         11/23/           Miami (Ohio)         1         1         L1         1-0         0-1         0-0         1         1         12/10/           Michigan         0         1         L1         0-0         0-0         0-1         0         1         11/25/           Michigan State         0         1         L1         0-0         0-1         0-0         0         1         11/25/           Minnesota         0         2         L2         0-0         0-2         0-0         0         2         11/26/           Mississippi State         0         1         L1         0-0         0-1         0-0         0         1         11/13/										12/7/91
Miami (Ohio)         1         1         L1         1-0         0-1         0-0         1         1         12/10/           Michigan         0         1         L1         0-0         0-0         0-1         0         1         11/125/           Michigan State         0         1         L1         0-0         0-1         0-0         0         1         11/25/           Minnesota         0         2         L2         0-0         0-2         0-0         0         0         1         11/26/           Mississippi State         0         1         L1         0-0         0-1         0-0         0         1         11/13/										11/23/05
Michigan State         0         1         L1         0-0         0-0         0-1         0         1         11/23/Michigan State           Michigan State         0         1         L1         0-0         0-1         0-0         0         1         11/25/Michigan State           Mississippi State         0         2         L2         0-0         0-2         0-0         0         0         1         11/26/Michigan State										12/10/90
Michigan State         0         1         L1         0-0         0-1         0-0         0         1         11/25/           Minnesota         0         2         L2         0-0         0-2         0-0         0         2         11/26/           Mississippi State         0         1         L1         0-0         0-1         0-0         0         1         11/13/										11/23/07
Minnesota         0         2         L2         0-0         0-2         0-0         0         2         11/26/           Mississippi State         0         1         L1         0-0         0-1         0-0         0         1         11/13/										11/25/00
	Minnesota	0		L2	0-0	0-2	0-0			11/26/08
					0-0	0-1	0-0	0		11/13/15
										12/16/88
										11/17/18
										1/29/22
Montana State 40 38 W1 25-12 13-26 2-0 48 47 2/17/2	Montana State	40	38	W1	25-12	13-26	2-0	48	47	2/17/22

Montana Tech	1	0	W1	1-0	0-0	0-0	4	1	12/1/87
Morehead State	1	0	W1	1-0	0-0	0-0	1	0	12/13/16
Multnomah	2	0	W2	2-0	0-0	0-0	2	0	12/15/21
Murray State	0	1	L1	0-0	0-0	0-1	0	1	12/18/87
Navy	0	1	L1	0-0	0-0	0-1	0	1	12/30/92
Nebraska	0	4	L4	0-0	0-4	0-0	0	5	12/18/10
Nebraska Omaha	2	0	W2	1-0	1-0	0-0	2	0	12/4/21
Nevada (Reno)	2	11	L6	1-4	1-6	0-1	2	12	11/9/21
New Hope	1_	0	W1	1-0	0-0	0-0	1	0	12/4/10
New Mexico	0	4	L4	0-0	0-4	0-0	0	5	11/12/07
North Dakota	6	6	W4	4-2	2-4	0-0	7	7	12/11/21
North Dakota State	0	1	L1	0-0	0-1	0-0	0	1	12/8/18
North Texas	0	1	<u>L1</u>	0-0	0-0	0-1	0	1_	12/4/93
Northern Arizona	42	36	W11		14-23		42	37	3/9/22
Northern Colorado	16	15	L1	10-4	6-10		17	15	3/10/22
Northern Kentucky	1	1	L1	1-0	0-1	0-0	1_	1	12/18/16
Northwest	5	0	W5	5-0	0-0	0-0	5	0	11/18/10
Northwestern	0	1	L1	0-0	0-1	0-0	0	1	11/14/16
Northwestern State	0	1	<u>L1</u>	0-0	0-0	0-1	0	1_	12/19/87
Oklahoma	0	1	L1	0-0	0-1	0-0	0	1_	11/21/03
Oklahoma State	0	1	L1	0-0	0-0	0-1	0	1	3/19/04
Old Dominion	1	0	W1	0-0	0-0	1-0	1_	0	12/23/88
Oregon	0	4	L4	0-0	0-4	0-0	0	4	12/7/20
Oregon State	0	2	L2	0-0	0-2	0-0	0	3	12/19/00
Pacific (Calif.)	1	0	W1	0-0	0-0	1-0	1	0	11/28/15
Pacific Lutheran	3	0	W3	3-0	0-0	0-0	37	41	12/16/11
Pacific University (Ore.)	2	0	W2	2-0	0-0	0-0	8	1	11/10/13
Pan American	0	1	L1	0-0	0-1	0-0	0	1_	2/16/84
Pepperdine	1	0	W1	1-0	0-0	0-0	1	1	3/16/16
Pitt	0	1	L1	0-0	0-1	0-0	0	1	12/11/15
Portland	7	9	L1	4-3	3-5	0-1	7	10	11/14/09
Portland Bible College	1	0	W1	1-0	0-0	0-0	1	0	11/5/19
Portland State	28	24	W5	18-8	9-15	1-1	29	27	3/5/22
U. of Providence (formerly Great Falls)	3	0	W3	3-0	0-0	0-0	3	0	12/20/17
Puget Sound	0	1	L1	0-1	0-0	0-0	33	36	12/9/93
Sacramento State	41	16	L1	25-4	14-12	2-0	41	16	2/26/22
Saint Joseph's	1	0	W1	0-0	0-0	1-0	1	0	11/15/01
Saint Louis	1	2	L1	1-0	0-1	0-1	1	2	11/13/19
Saint Martin's	2	0	W2	2-0	0-0	0-0	41	13	12/8/94
Saint Mary's	2	7	L5	2-0	0-7	0-0	2	7	12/15/20
Saint Peter's	0	1	L1	0-0	0-0	0-1	0	1	12/6/91
Sam Houston State	3	1	L1	2-0	1-1	0-0	3	1	12/16/14
Samford	1	0	W1	0-0	0-0	1-0	1	0	12/29/01
San Diego	2	4	L4	1-2	1-2	0-0	2	4	1/1/06
San Diego State	3	3	L1	1-0	1-3	1-0	3	3	12/20/03
San Francisco	3	3	L2	1-0	2-3	0-0	3	3	12/13/18
San Jose State	1	4	L2	1-1	0-3	0-0	1	4	12/12/10
Santa Clara	2	5	L3	0-2	2-3	0-0	2	5	11/23/12
Seattle	9	8	W1	6-2	3-6	0-0	16	11	11/9/19
Seattle Pacific	0	1	L1	0-1	0-0	0-0	19	17	1/28/87
Seton Hall	0	1	L1	0-0	0-1	0-0	0	1	12/22/13
Southern Methodist	0	1	L1	0-0	0-1	0-0	0	1	11/22/14
South Carolina State	1	1	L1	0-0	0-0	1-1	1	1	11/22/03
South Dakota	1	3	L2	1-0	0-2	0-1	1	3	12/10/17
South Dakota State	0	1	L1	0-1	0-0	0-0	0	1	12/18/18
Southern Illinois	0	1	L1	0-0	0-0	0-1	0	1	11/26/05
Southern Utah	16	9	L3	9-3	5-6	2-0	16	9	2/5/22
Stanford	1	1	L1	0-0	1-1	0-0	1	1	12/15/18
Stephen F. Austin	0		L1	0-0	0-0	0-0	0	1	12/4/92
Syracuse	0	1	L1	0-0	0-1	0-0	0	<del></del>	11/6/18
Texas	0	1	L1	0-0	0-1	0-0	0	<del></del>	11/17/16
Texas A&M-Corpus Christi	0	2	L2	0-1	0-1	0-0	0	2	12/4/99
Texas Arlington	3	0	W3	2-0	1-0	0-0	3	0	11/29/09
Texas Southern	1	0	W1	1-0	0-0	0-0	1	0	11/14/14
	0	1	L1	0-0	0-0	0-0	0	1	11/20/21
lexas State		1	L1	0-0	0-0	0-0	0	1	12/22/2
Texas State Texas Tech									
Texas Tech	0					0-0		7	11/12/21
Texas Tech UC Davis	0	2	L2	1-0	0-2	0-0	1 3	6	11/12/21
Texas Tech UC Davis UC Irvine	0 1 3	2 6	L2 L3	1-0 2-1	0-2 1-5	0-0	3	6	12/15/13
Texas Tech JC Davis JC Irvine JC Riverside	0 1 3 2	2 6 1	L2 L3 W2	1-0 2-1 1-0	0-2 1-5 1-0	0-0 0-1	3	6 1	12/15/13 11/15/07
Texas Tech UC Davis UC Irvine UC Riverside UC Santa Barbara	0 1 3 2 3	2 6 1 3	L2 L3 W2 L1	1-0 2-1 1-0 0-2	0-2 1-5 1-0 2-1	0-0 0-1 1-0	3 2 3	6 1 3	12/15/13 11/15/07 12/29/07
Texas Tech UC Davis UC Irvine UC Riverside UC Santa Barbara UCA	0 1 3 2 3 0	2 6 1 3	L2 L3 W2 L1 L1	1-0 2-1 1-0 0-2 0-0	0-2 1-5 1-0 2-1 0-1	0-0 0-1 1-0 0-0	3 2 3 0	6 1 3	12/15/13 11/15/07 12/29/07 12/14/11
Texas Tech UC Davis UC Irvine UC Riverside UC Santa Barbara UCLA UNLV	0 1 3 2 3 0	2 6 1 3 1 2	L2 L3 W2 L1 L1 L2	1-0 2-1 1-0 0-2 0-0 0-0	0-2 1-5 1-0 2-1 0-1 0-2	0-0 0-1 1-0 0-0 0-0	3 2 3 0	6 1 3 1 2	12/15/13 11/15/07 12/29/07 12/14/11 11/17/17
Texas Tech  JC Davis  JC Irvine  JC Riverside  JC Santa Barbara  JCLA  JNLV  JS International	0 1 3 2 3 0 0	2 6 1 3 1 2	L2 L3 W2 L1 L1 L1 L2 W1	1-0 2-1 1-0 0-2 0-0 0-0 4-0	0-2 1-5 1-0 2-1 0-1 0-2 0-2	0-0 0-1 1-0 0-0 0-0 0-0	3 2 3 0 0 4	6 1 3 1 2 3	12/15/13 11/15/07 12/29/07 12/14/11 11/17/17 2/2/91
Texas Tech JC Davis JC Ivine JC Riverside JC Santa Barbara JCLA JNLV JS International JSC (Southern California)	0 1 3 2 3 0 0 4	2 6 1 3 1 2 2	L2 L3 W2 L1 L1 L2 W1 L1	1-0 2-1 1-0 0-2 0-0 0-0 4-0 0-0	0-2 1-5 1-0 2-1 0-1 0-2 0-2 0-0	0-0 0-1 1-0 0-0 0-0 0-0 0-1	3 2 3 0 0 4 0	6 1 3 1 2 3 1	12/15/13 11/15/07 12/29/07 12/14/11 11/17/17 2/2/91 11/25/05
Texas Tech UC Davis UC Davis UC Irvine UC Riverside UC Santa Barbara UCLA UNLV US International USC (Southern California) USC Upstate	0 1 3 2 3 0 0 0 4 0	2 6 1 3 1 2 2 1 0	L2 L3 W2 L1 L1 L2 W1 L1 W1	1-0 2-1 1-0 0-2 0-0 0-0 4-0 0-0	0-2 1-5 1-0 2-1 0-1 0-2 0-2 0-0 0-0	0-0 0-1 1-0 0-0 0-0 0-0 0-1 1-0	3 2 3 0 0 4 0	6 1 3 1 2 3 1 0	12/15/13 11/15/07 12/29/07 12/14/11 11/17/17 2/2/91 11/25/05 11/21/12
Texas Tech JC Davis JC Davis JC Irvine JC Riverside JC Santa Barbara JCLA JNLV JS International JSC (Southern California) JSC Upstate JTSA (Texas-San Antonio)	0 1 3 2 3 0 0 4 0 1	2 6 1 3 1 2 2 2 1 0	L2 L3 W2 L1 L1 L2 W1 L1 W1 L1	1-0 2-1 1-0 0-2 0-0 0-0 4-0 0-0 0-0 0-0	0-2 1-5 1-0 2-1 0-1 0-2 0-2 0-0 0-0 0-1	0-0 0-1 1-0 0-0 0-0 0-0 0-1 1-0	3 2 3 0 0 4 0 1	6 1 3 1 2 3 1 0	12/15/13 11/15/07 12/29/07 12/14/11 11/17/17 2/2/91 11/25/05 11/21/12 2/18/84
Texas Tech UC Davis UC Ivrine UC Riverside UC Santa Barbara UCLA UNILV US International USC (Southern California) USC Upstate UTSA (Texas-San Antonio) Utah	0 1 3 2 3 0 0 4 0 1 0	2 6 1 3 1 2 2 1 0 1	L2 L3 W2 L1 L1 L2 W1 L1 W1 L1 L1	1-0 2-1 1-0 0-2 0-0 0-0 4-0 0-0 0-0 0-0 0-0	0-2 1-5 1-0 2-1 0-1 0-2 0-2 0-0 0-0 0-1 0-1	0-0 0-1 1-0 0-0 0-0 0-0 0-1 1-0 0-0	3 2 3 0 0 4 0 1 0	6 1 3 1 2 3 1 0 1 2	12/15/1; 11/15/07 12/29/07 12/14/17 11/17/17 2/2/91 11/25/05 11/21/12 2/18/84 11/24/17
Texas Tech JC Davis JC Ivine JC Riverside JC Santa Barbara JCLA JUNLY JS International JSC (Southern California) JSC Upstate JTSA (Texas-San Antonio) Jtah Jtah Valley	0 1 3 2 3 0 0 4 0 1 0	2 6 1 3 1 2 2 1 0 1 1 2	L2 L3 W2 L1 L1 L2 W1 L1 W1 L1 L1 L1	1-0 2-1 1-0 0-2 0-0 0-0 4-0 0-0 0-0 0-0 0-0	0-2 1-5 1-0 2-1 0-1 0-2 0-2 0-0 0-0 0-1 0-1	0-0 0-1 1-0 0-0 0-0 0-0 1-0 0-0 0-0 0-0	3 2 3 0 0 4 0 1 0	6 1 3 1 2 3 1 0 1 2 2	12/15/13 11/15/07 12/29/07 12/14/17 11/17/17 2/2/91 11/25/05 11/21/12 2/18/84 11/24/17 3/13/18
Texas Tech  JC Davis  JC Ivvine  JC Riverside  JC Santa Barbara  JCLA  JNLV  JS International  JSC (Southern California)  JSC Upstate  JTSA (Texas-San Antonio)  Jtah  Jtah Valley  Valparaiso	0 1 3 2 3 0 0 4 0 1 0 0	2 6 1 3 1 2 2 1 0 1 1 1 2	L2 L3 W2 L1 L1 L2 W1 L1 W1 L1 L1 L1 L1 L1 W2	1-0 2-1 1-0 0-2 0-0 0-0 4-0 0-0 0-0 0-0 0-0 1-0	0-2 1-5 1-0 2-1 0-1 0-2 0-2 0-0 0-0 0-1 0-1 0-1 0-0	0-0 0-1 1-0 0-0 0-0 0-0 1-0 0-0 0-0 0-1 2-0	3 2 3 0 0 4 0 1 0 0 1 0	6 1 3 1 2 3 1 0 1 2 2 2	12/15/13 11/15/07 12/29/07 12/14/11 11/17/17 2/2/91 11/25/05 11/21/12 2/18/84 11/24/17 3/13/18
Texas Tech UC Davis UC Ivrine UC Riverside UC Santa Barbara UCLA UNLV US International USC (Southern California) USC Upstate UTSA (Texas-San Antonio) Utah Utah Valley Valparaiso Virginia Tech	0 1 3 2 3 0 0 4 0 1 0 0 1 2	2 6 1 3 1 2 2 1 0 1 1 2 0	L2 L3 W2 L1 L1 L2 W1 L1 W1 L1 L1 L1 L1 L1 L1	1-0 2-1 1-0 0-2 0-0 0-0 4-0 0-0 0-0 0-0 1-0 0-0	0-2 1-5 1-0 2-1 0-1 0-2 0-2 0-0 0-0 0-1 0-1 0-1 0-0 0-0	0-0 0-1 1-0 0-0 0-0 0-1 1-0 0-0 0-0 0-1 2-0 0-1	3 2 3 0 0 4 0 1 1 0 0 1 3 0	6 1 3 1 2 3 1 0 1 2 2 0 1	12/15/13 11/15/07 12/29/07 12/14/11 11/17/17 2/2/91 11/25/05 11/21/12 2/18/84 11/24/17 3/13/18 12/12/98 11/21/07
Texas Tech UC Davis UC Irvine UC Riverside UC Santa Barbara UCLA UNILV US International USC (Southern California) USC (Southern California) USC (Upstate UTSA (Texas-San Antonio) Utah Utah Valley Valparaiso Virginia Tech Walla	0 1 3 2 3 0 0 4 0 1 0 0 1 2 0 0 5	2 6 1 3 1 2 2 1 0 1 1 2 0 1 1 0	L2 L3 W2 L1 L1 L2 W1 L1 L1 L1 L1 L1 L1 W2 L1 W5	1-0 2-1 1-0 0-2 0-0 0-0 4-0 0-0 0-0 0-0 0-0 1-0 0-0 0-0 5-0	0-2 1-5 1-0 2-1 0-1 0-2 0-2 0-0 0-0 0-1 0-1 0-1 0-0 0-0 0-0	0-0 0-1 1-0 0-0 0-0 0-1 1-0 0-0 0-1 2-0 0-1 0-0	3 2 3 0 0 4 0 1 0 0 1 3 0 5	6 1 3 1 2 3 1 0 1 2 2 0 1 0	12/15/13 11/15/07 12/29/07 12/14/11 11/17/17 2/2/91 11/25/05 11/21/12 2/18/84 11/24/17 3/13/18 12/12/98 11/21/07
Texas Tech UC Davis UC Ivine UC Riverside UC Santa Barbara UCLA UNLV US International USC (Southern California) USC Upstate UTSA (Texas-San Antonio) Utah Utah Valley Valparaiso Virginaia Tech Walla Walla Warner Pacific	0 1 3 2 3 0 0 4 0 1 0 0 1 2 0 0 5 1 1 1 1 2 0 0 1	2 6 1 3 1 2 2 1 0 1 1 2 0 1 1 0 0 0 0	L2 L3 W2 L1 L1 L2 W1 L1 L1 L1 L1 L1 L1 W2 L1 W5 W1	1-0 2-1 1-0 0-2 0-0 0-0 4-0 0-0 0-0 0-0 0-0 1-0 0-0 5-0	0-2 1-5 1-0 2-1 0-1 0-2 0-0 0-0 0-1 0-1 0-1 0-0 0-0 0-0	0-0 0-1 1-0 0-0 0-0 0-1 1-0 0-0 0-1 2-0 0-1 0-0 0-0	3 2 3 0 0 4 0 1 1 0 0 1 3 0 0 5 2	6 1 3 1 2 3 1 0 1 2 2 0 1 0 0	12/15/13 11/15/07 12/29/07 12/14/11 11/17/17 2/2/91 11/25/05 11/21/12 2/18/84 11/24/17 3/13/18 12/12/98 11/25/05 11/25/05 11/25/05
Texas Tech UC Davis UC Davis UC Irvine UC Riverside UC Santa Barbara UCLA UNLV US International USC (Southern California) USC Upstate UTSA (Texas-San Antonio) Utah Utah Valley Valparaiso Virginia Tech Walla Walla Warner Pacific Washington	0 1 3 2 3 0 0 4 0 1 0 0 1 2 0 0 5 1 1	2 6 1 3 1 2 2 1 0 1 1 2 0 1 0 0 0 0 0 0	L2 L3 W2 L1 L1 L2 W1 L1 W1 L1 L1 L1 L1 W2 L1 W5 W1 L12	1-0 2-1 1-0 0-2 0-0 0-0 0-0 0-0 0-0 1-0 0-0 0-0 5-0 1-0	0-2 1-5 1-0 2-1 0-1 0-2 0-0 0-0 0-1 0-1 0-0 0-0 0-0 0-0	0-0 0-1 1-0 0-0 0-0 0-1 1-0 0-0 0	3 2 3 0 0 4 0 1 1 0 0 1 3 0 5 5 2	6 1 3 1 2 3 1 0 1 2 2 2 0 1 0 0 0 1 1 0 0 0 0 0 0 0	12/15/13 11/15/07 12/29/07 12/14/11 11/17/17 2/2/91 11/25/05 11/21/12 2/18/84 11/24/17 3/13/18 12/12/98 11/21/07 11/15/83 12/4/19
Texas Tech UC Davis UC Davis UC Irvine UC Riverside UC Santa Barbara UCLA UNILV US International USC (Southern California) USC Upstate UTSA (Texas-San Antonio) Utah Utah Valley Valparaiso Virginia Tech Walla Walla Warner Pacific Washington Washington Washington	0 1 3 2 3 0 0 4 0 1 1 0 0 1 2 0 5 1 1 1 2	2 6 1 3 1 2 2 1 0 1 1 2 0 1 1 0 0 1 0 0 0 0 0 0	L2 L3 W2 L1 L1 L2 W1 L1 L1 L1 L1 L1 W2 L1 W5 W1 L12 W1	1-0 2-1 1-0 0-2 0-0 0-0 0-0 0-0 0-0 0-0 0-0 0-0 0	0-2 1-5 1-0 2-1 0-1 0-2 0-0 0-0 0-1 0-1 0-1 0-0 0-0 0-0	0-0 0-1 1-0 0-0 0-0 0-0 0-1 1-0 0-0 0-1 2-0 0-0 0-0 0-0 0-0 0-0 1-2	3 2 3 0 0 4 0 1 0 0 1 3 0 5 2 1 1 1	6 1 3 1 2 3 1 0 1 2 2 2 0 1 0 0 0 1 0 0 0 1 0 0 0 0	12/15/13 11/15/07 12/29/07 12/29/07 11/17/17 2/2/91 11/25/05 11/21/12 2/18/84 11/24/17 3/13/18 12/12/98 11/21/07 11/15/21 11/25/83 12/14/19 11/27/21
Texas Tech UC Davis UC Davis UC Irvine UC Riverside UC Santa Barbara UCLA UNLV US International USC (Southern California) USC Upstate UTSA (Texas-San Antonio) Utah Utah Valley Valparaiso Virginia Tech Walla Walla Warner Pacific Washington	0 1 3 2 3 0 0 4 0 1 0 0 1 2 0 0 5 1 1	2 6 1 3 1 2 2 1 0 1 1 2 0 1 0 0 0 0 0 0	L2 L3 W2 L1 L1 L2 W1 L1 W1 L1 L1 L1 L1 W2 L1 W5 W1 L12	1-0 2-1 1-0 0-2 0-0 0-0 0-0 0-0 0-0 1-0 0-0 0-0 5-0 1-0	0-2 1-5 1-0 2-1 0-1 0-2 0-0 0-0 0-1 0-1 0-1 0-0 0-0 0-0	0-0 0-1 1-0 0-0 0-0 0-1 1-0 0-0 0	3 2 3 0 0 4 0 1 1 0 0 1 3 0 5 5 2	6 1 3 1 2 3 1 0 1 2 2 2 0 1 0 0 0 1 1 0 0 0 0 0 0 0	11/25/05 11/21/12 2/18/84 11/24/17 3/13/18 12/12/98 11/21/07 11/15/21 11/25/83



Western Carolina	0	1	L1	0-0	0-1	0-0	0	1	12/14/15
Western Illinois	1	1	W1	1-0	0-1	0-0	1	1	1/6/86
Western Montana	2	0	W2	2-0	0-0	0-0	18	11	11/26/96
Western Washington	2	0	W2	2-0	0-0	0-0	99	60	2/19/86
Whitman	3	0	W3	3-0	0-0	0-0	29	7	11/17/09
Whitworth	6	1	W1	6-1	0-0	0-0	68	43	12/30/95
Wichita State	0	1	L1	0-0	0-1	0-0	0	1	11/20/04

Winthrop	1	0	W1	0-0	0-0	1-0	1	0	11/16/02
Wisconsin	0	1	L1	0-0	0-1	0-0	0	1	11/15/02
Wisconsin Green Bay	1	3	L1	1-1	0-2	0-0	1	3	11/16/18
Wyoming	0	3	L3	0-0	0-3	0-0	0	7	12/12/17
Xavier	0	1	L1	0-0	0-1	0-0	0	1	12/20/16
Youngstown State	0	1	L1	0-0	0-1	0-0	0	1	12/29/87



The 1976-77 "Screamin' Eagles" Men's Basketball team was inducted into the Eastern Athletics Hall of Fame in 2016. Under head coach JERRY KRAUSE, Eastern outscored opponents by an average of nearly 18 points per game on its way to a 25-4 record. Eastern came one victory from a berth to the NAIA Tournament after finishing as the NAIA District 1 Tournament runner-up for the second-straight season. Front Row (left to right): Program Assistant Dave Stocker, Tom Rife, Wayne Robinson, Paul Hungenberg, Vic White, Terry Pepple, Robert Gatlin, Ed Waters, Terry Reed, Coach Larry Hinshaw. Back Row: Head Coach Jerry Krause, Mike Heath, Ray Palmer, Ron Cox, Martin Harpole, Jeff Miller, Rick Piper, Jim Savage, Eugene Glenn, Coach Ron Raver.

#### Eagles in the Big Sky Tournament

• Eastern has made 19 Big Sky Conference Tournament appearances in 34 years as a member of the league, and has a record of 21-16 in its 37 games The Eagles are 2-0 in the first round, 7-6 in the quarterfinals, 9-4 in the semifinals and 3-6 in the championship. Before winning the 2015 title, Eastern hadn't appeared since the 2011-12 and 2010-11 seasons, which were EWU's first since 2006. The Eagles qualified for each tournament from 1998-2006



- Eastern won Big Sky Conference Tournament championships and appeared in the NCAA Tournament in 2021, 2015 & 2004. The Eagles have also advanced to the National Invitation Tournament in 2003 and the College Basketball Invitational in 2016 and 2017. Eastern registered the school's first NCAA Division I postseason win with a 79-72 victory over Pepperdine in the first round of the CBI in 2016.
- The Eagles rolled through the 2021 Big Sky Conference Tournament with a trio of victories, leading for a total of 108:19 out of 120 minutes (trailed for 8:25 and tied for 3:16). EWU led by as many as 12, 38 and 20 in the three wins, respectively.
- Eastern's 2014-15 squad won the title and advanced to the NCAA Tournament with a trio of victories in Missoula, Montana. Included was a come-from-behind 69-65 over the host Grizzlies in the championship game.
- Before beating Montana for the 2015 title, Eastern had ended its season with losses to the Grizzlies in appearances in 2012, 2006 and 2005.
- Although its streak of Big Sky tournament berths came to an end in the 2006-07 season, at the time Eastern was just the fifth school in league history to make nine-straight appearances in the Big Sky Conference Tournament. Eastern started the streak back in 1998 after making just one trip to the tourney in their first 10 seasons as a member of the conference. Interestingly, Montana's 77-69 victory over the Lumberjacks on Feb. 28, 2005, extended Eastern's streak and ended NAU's eight-season streak. Eastern's streak started in 1998 with an end-of-year victory at Montana. That "winner advance, loser eliminated" game ended Montana's 21-year streak.
- In 2011, Eastern's season came to an end with a 79-70 loss at Weber State in the quarterfinal round of the tournament. That came just three days after the Eagles stunned WSU on their home court 75-59 to end the regular season. Because of the upset, the Wildcats lost their chance at a first-round bye and had to face the Eagles again. In the rematch, WSU outscored EWU 46-25 in the second half as the Wildcats overcame a 12-point EWU halftime lead

and a 15-point deficit early in the second half.

• In 2013-14, the Eagles were 15-16 overall and missed the Big Sky Conference Tournament with a 10-10 league mark. Interestingly, Sacramento State was also 10-10, but secured the final bid because of a tiebreaker advantage over EWU, which dropped its final game of the season to Weber State 82-78

#### Here is a list of Eastern's all-time games in the Big Sky Tournament .

2022 -- Quarterfinal (Boise, Idaho) #6 seed vs. #3 Northern Colorado - L, 67-68 2022 -- First Round (Boise, Idaho) #6 seed vs. #11 Northern Arizona - W, 78-75

2021 -- Championship (Boise, Idaho) #2 seed vs. #5 Montana State - W, 65-55

2021 -- Semifinal (Boise, Idaho) #2 seed vs. #6 Montana - W, 78-50

2021 -- Quarterfinal (Boise, Idaho) #2 seed vs. #10 Northern Arizona - W, 66-60 2019 -- Championship (Boise, Idaho) #3 seed vs. #1 Montana - L, 62-68

2019 -- Semifinal (Boise, Idaho) #3 seed vs. #7 Southern Utah - W, 77-61 2019 -- Quarterfinal (Boise, Idaho) #3 seed vs. #6 Montana State - W, 90-84

2018 -- Championship (Reno, Nevada) #3 seed vs. #1 Montana - L, 65-82 2018 -- Semifinal (Reno, Nevada) #3 seed vs. #10 Southern Utah - W, 82-70

2018 -- Quarterfinal (Reno, Nevada) #3 seed vs. #6 Portland State - W, 78-72 2017 -- Semifinal (Reno, Nevada) #2 seed vs. #3 Weber State - L, 72-80

2017 -- Quarterfinal (Reno, Nevada) #2 seed vs. #7 Sacramento State - W, 89-70 2016 -- Quarterfinal (Reno, Nevada) #6 seed vs. #3 Idaho - L, 73-77

2016 -- First Round (Reno, Nevada) #6 seed vs. #11 Northern Arizona - W, 74-52

2015 - Championship (Missoula, Mont.) #2 seed vs. #1 Montana - W, 69-65

2015 - Semifinal (Missoula, Mont.) #2 seed vs. #3 Sacramento State - W, 91-83

2015 - Quarterfinal (Missoula, Mont.) #2 seed vs. #7 Idaho - W, 91-83 2012 - Semifinal (Missoula, Mont.) #4 seed vs. #1 Montana - L, 66-74

2012 – Quarterfinal (Cheney, Wash.) #4 seed vs. #5 Idaho State – W, 81-75 2011 - Quarterfinal (Ogden, Utah) - #6 seed vs. #3 Weber State - L, 70-79

2006 - Semifinal (Flagstaff, Ariz.) - #3 seed vs. #2 Montana - L, 71-73 (ot)

2006 - Quarterfinal (Cheney, Wash.) - #3 seed vs. #6 Portland State - W, 81-75 2005 - Quarterfinal (Missoula, Mont.) - #6 seed vs. #3 Montana - L, 48-58 2004 - Championship (Cheney, Wash.) - #1 seed vs. #2 Northern Ariz. - W, 71-59

2004 - Semifinals (Cheney, Wash.) - #1 seed vs. #5 Weber State - W, 72-53

2003 - Championship (Ogden, Utah) - #2 seed vs. #1 Weber State - L, 57-60 2003 - Semifinals (Ogden, Utah) - #2 seed vs. #4 Idaho State - W, 76-67

- Championship (Bozeman, Mont.) - #2 seed vs. #5 Montana - L, 66-70

2002 - Semifinals (Bozeman, Mont.) - #2 seed vs. #3 Weber State - W, 62-57 2001 - Championship (Northridge, Calif.) - #2 seed vs. #1 CS Northridge - L, 58-73 2001 - Semifinals (Northridge, Calif.) - #2 seed vs. #5 Northern Arizona - W, 58-53

2000 - Semifinals (Missoula, Mont.) - #2 seed vs. #3 Northern Arizona - L, 65-82

1999 - Quarterfinals (Ogden, Utah) - #6 seed vs. #3 Portland State - L, 74-80

1998 - Quarterfinals (Flagstaff, Ariz.) - #3 seed vs. #6 CS Northridge - L, 98-104 (ot)

1990 - Championship (Boise, Idaho) - #2 seed vs. #1 Idaho - L, 62-65



### Records Versus NCAA Division I Leagues

(through 2021-22, current league members only)

#### **America East Conference**

Bryant	1-0
Totals	1-0

 Eastern has not played Albany, Binghamton, Maine, Massachusetts-Lowell, New Hampshire, NJIT, UMBC, Vermont

#### **American Athletic Conference**

Memphis	0-0	(0-1, Pre-DI)
Southern Methodist	0-1	
147 111 01 1	0.4	

Wichita State 0-1

Totals 0-2 (0-1, Pre-D1)

 Eastern has not played Central Florida, Cincinnati, East Carolina, Houston, South Florida, Temple, Tulane, Tulsa

#### **Atlantic 10 Conference**

Davidson	0-1
La Salle	0-1
Saint Joseph's (PA)	1-0
Saint Louis	1-2
Totals	2-4

 Eastern has not played Dayton, Duquesne, Fordham, George Mason, George Washington, Loyola Chicago, Massachusetts, Richmond, Rhode Island, Virginia Commonwealth, St. Bonaventure

#### **Atlantic Coast Conference**

Boston College	0-1
Pitt	0-1
Syracuse	0-1
Virginia Tech	0-1
Totals	0-4

 Eastern has not played Clemson, Duke, Florida State, Georgia Tech, Louisville, Miami, North Carolina, North Carolina State, Notre Dame, Virginia, Wake Forest

#### **Atlantic Sun Conference**

Austin Peay	0-1
Eastern Kentucky	1-0
Totals	1-1

 Eastern has not played Bellarmine, Central Arkansas, Florida Gulf Coast, Jacksonville, Jacksonville State, Kennesaw State, Liberty, Lipscomb, North Alabama, North Florida, Queens, Stetson

#### **Big 12 Conference**

DIG 12 CUITER	
Baylor	0-2
Kansas	0-2
Kansas State	0-3
Oklahoma	0-1
Oklahoma State	0-1
Texas	0-1
Texas Tech	0-1
Totals	0-11

- Eastern has not played Iowa State, TCU, West Virginia

#### **Big East Conference**

1-0
0-1
0-1
0-1
0-1
0-1
0-1
1-6

 Eastern has not played Creighton, Providence, St. John's, Villanova

### **Big South Conference**

Totals	3-0
Winthrop	1-0
USC Upstate	1-0
High Point	1-0

 Eastern has not played Campbell, Charleston Southern, Gardner-Webb, Longwood, Presbyterian, Radford, UNC Asheville

#### **Big Ten Conference**

Totals	1-13	(0-1, Pre-DI)
Wisconsin	0-1	
Northwestern	0-1	
Nebraska	0-4	(0-1, Pre-DI)
Minnesota	0-2	
Michigan State	0-1	
Michigan	0-1	
lowa	0-1	
Indiana	1-1	

 Eastern has not played Maryland, Ohio State, Penn State, Purdue, Rutgers

#### **Big West Conference**

Cal Poly	4-4	
Cal State Fullerton	2-4	
Cal State Northridge	12-9	
Hawaii	1-1	(0-3 Pre-DI
Long Beach State	0-1	
UC Davis	1-2	
UC Irvine	3-6	
UC Riverside	2-1	
UC San Diego	0-0	(1-1, Pre-DI)
UC Santa Barbara	3-3	
Totals	28-31	(1-4, Pre-DI)

- Eastern has not played Cal State Bakersfield

#### **Colonial Athletic Association**

Delaware	0-1
Drexel	0-1
Hofstra	0-1
Totals	0-3

 Eastern has not played Charleston, Elon, Hampton, Monmouth, North Carolina A&T, North Carolina-Wilmington, Northeastern, Stony Brook, Towson, William & Mary

### **Conference USA**

Louisiana Tech	0-0	(1-0, Pre-DI)
North Texas	0-1	
UTSA	0-1	
Totals	0-2	(1-0, Pre-DI)
- Eastern has not pla	yed Charlotte,	Florida Atlantic,
Florida International,	Middle Tennes	see, Rice, UAB,
UTEP, Western Kenti	ucky	

#### Horizon League

Totals	2-5
Youngstown State	0-1
Northern Kentucky	1-1
Green Bay	1-3

 Eastern has not played Cleveland State, Detroit Mercy, IUPUI, Milwaukee, Oakland, Purdue Fort Wayne, Robert Morris, Wright State

#### Independents

Chicago State	1-2
Totals	1-2
- Eastern has not p	layed Hartford

#### Ivy League

Columbia	1-0
Cornell	0-1
Totals	1-1

- Eastern has not played Brown, Dartmouth, Harvard, Pennsylvania, Princeton, Yale

#### Metro Atlantic Athletic Conf.

Marist	1-0
Totals	1-0

 Eastern has not played Canisius, Fairfield, Iona, Manhattan, Mount St. Mary's, Niagara, Quinnipiac, Rider, Siena, St. Peter's

#### Mid-American Conference

Totals	1-3	(0-1, Pre-DI)
Miami (OH)	1-1	
Eastern Michigan	0-1	(0-1, Pre-DI)
Akron	0-1	

Totals 1-3 (0-1, Pre-DI)

– Eastern has not played Ball State, Bowling Green,
Buffalo, Central Michigan, Kent State, Northern Illinois,
Ohio, Toledo, Western Michigan

#### Mid-Eastern Athletic Conference

Delaware State	1-0
South Carolina State	1-1
Totals	2-1

Eastern has not played Coppin State, Howard,
 Maryland Eastern Shore, Morgan State, Norfolk State,
 North Carolina State

#### Missouri Valley Conference

Belmont	•	1-0
Bradley		1-0
Drake		1-0
Illinois-Chicago		0-1
Murray State		0-1
Southern Illinois		0-1

Valparaiso	2-0	(1-0, Pre-DI)
Totals	5-3	(1-0, Pre-DI)
		III' '- O(-1-

 Eastern has not played Evansville, Illinois State, Indiana State, Missouri State, Northern Iowa

#### **Mountain West Conference**

Air Force	1-1	
Boise State	5-28	(1-3, Pre-DI
Colorado State	0-2	(0-3, Pre-DI
Fresno State	0-2	(0-1, Pre-D1
Nevada (Reno)	2-11	(0-1, Pre-DI
New Mexico	0-4	(0-1, Pre-DI
San Diego State	3-3	
San Jose State	1-4	
UNLV	0-2	
Utah State	0-0	(2-2, Pre-DI
Wyoming	0-3	(0-4, Pre-DI
Totals	12-60	(3-15, Pre-DI

#### **Northeast Conference**

LIU Brooklyn	1-0
Totals	1-0

Eastern has not played Central Connecticut State,
 Farleigh Dickinson, Merrimack, Sacred Heart, St.
 Francis (BKN), St. Francis (PA), Stonehill, Wagner

### **Ohio Valley Conference**

Eastern Illinois	1-1
Morehead State	1-0
Southoast Missouri State	0.0

Southeast Missouri State 0-0 (0-1, Pre-DI) **Totals** 2-1 (0-1, Pre-DI)

Eastern has not played Arkansas-Little Rock,
 Lindenwood, SIU-Edwardsville, Southern Indiana,
 Tennessee-Martin, Tennessee State, Tennessee Tech

#### Pac-12 Conference

Arizona	0-2	
	v =	
California	0-3	
Colorado	0-4	
Oregon	0-4	
Oregon State	0-2	(0-1, Pre-D1)
Stanford	1-1	
UCLA	0-1	
USC	0-1	
Utah	0-1	(0-1, Pre-DI)
Washington	1-16	
Washington State	2-15	(10-41, Pre-D1)
Totals	4-50	(10-43, Pre-DI)

Eastern has not played Arizona State

#### **Patriot League**

Boston University	1-0
Navy	0-1
Totals	1-1

 Eastern has not played American University, Army, Bucknell, Colgate, Holy Cross, Lafayette, Lehigh, Loyola (MD)

#### Southeastern Conference

Mississippi State 0-1
Missouri 0-1
Totals 0-2

 Eastern has not played Alabama, Arkansas, Auburn, Florida, Georgia, Kentucky, LSU, Ole Miss, South Carolina, Tennessee, Texas A&M, Vanderbilt

#### **Southern Conference**

Samford	1-0
Western Carolina	0-1
Totals	1-1

 Eastern has not played Chattanooga, Citadel, East Tennessee State, Furman, Mercer, UNC Greensboro, Virginia Military, Wofford

#### **Southland Conference**

Northwestern State	0-1
Texas A&M-CC	0-2
Totals	0-3

 Eastern has not played Houston Baptist, Incamate Word, Lamar, McNeese State, New Orleans, Nicholls State, Southeastern Louisiana, Texas A&M-Commerce

#### **Southwestern Athletic Conference**

Florida A&M	0-1
Grambling State	1-0
Jackson State	0-1
Texas Southern	1-0
Totals	2-2

Eastern has not played Alabama A&M, Alabama
 State, Alcorn State, Arkansas-Pine Bluff, Bethune-Cookman, Mississippi Valley State, Prairie View A&M,
 Southern University

#### **Summit League**

Julillilli League	•	
Denver	3-3	
Kansas City (UMKC)	2-1	
Nebraska Omaha	2-0	
North Dakota	6-6	(1-1, Pre-D1)
North Dakota State	0-1	
South Dakota	1-3	
South Dakota State	0-1	
Western Illinois	1-1	
Totals	15-16	(1-1, Pre-D1)
- Fastern has not played	Oral Roberts or	St Thomas

 Eastern has not played Oral Roberts or St. Thomas (Minn.)

#### **Sun Belt Conference**

Georgia State	0-1
Louisiana-Lafayette	0-1
Louisiana-Monroe	0-2
Old Dominion	1-0
Texas State	0-1
Totals	1-5

 Eastern has not played Appalachian State, Arkansas State, Coastal Carolina, Georgia Southern, James Madison, Marshall, South Alabama, Southern Mississippi, Troy

> SIR WASHINGTON joined BOGDAN BLIZNYUK as EWU's winningest players in EWU's 35-year history as a member of NCAA Division I. They won 86 games overall and 50 in the Big Sky Conference, and led the Eagles to national postseason tournaments in four seasons.


#### West Coast Conference

TTOOL GOUGL		
Gonzaga	5-35	(47-47, Pre-D1)
BYU	0-3	
Loyola Marymount	0-0	(0-1 Pre-D1)
Pacific (Calif.)	1-0	
Pepperdine	1-0	(0-1, Pre-D1)
Portland	7-9	(0-1, Pre-D1)
Saint Mary's	2-7	
San Diego	2-4	
San Francisco	3-3	
Santa Clara	2-5	
Totals	23-66	(47-50, Pre-D1)

#### **Western Athletic Conference**

1100001117101110		. 01100
Seattle	9-8	(7-3, Pre-D1)
Sam Houston State	3-1	
Southern Utah	16-9	
Stephen F. Austin	0-1	
Texas-Arlington	3-0	
Utah Valley	1-2	
Totals	32-21	(7-3, Pre-D1)

Eastern has not played Abilene Christian, California
Baptist, Utah Tech, Grand Canyon, New Mexico State,
Tarleton, Texas Rio Grande Valley





## RECORD VERSUS OPPONENTS (Pre-Division I)

Opponent Alaska Fairbanks	W 16	L 4
Almira HS	1	0
BIOLA	1	0
Black Hills State	1	0
British Columbia	9	3
Brooks Coffee Shop (AAU)	1	0
Brownson Motors	2	0
UC San Diego	1	1
Cal Poly Ponoma	1	0
Cal State Los Angeles	3	<u>1</u>
California Baptist	1 2	1
Centrailia CC Chemawa Indian School	<u>2</u> 1	0
	2	1
Cheney AC (AAU) Cheney Firemen	1	0
Chico State	0	2
Claremont Mudd	1	0
Colfax AC (AAU)	0	<u> </u>
Colorado Mines	1	0
Concordia (MN)	1	0
Culver-Stockton	1	0
Dakota Wesleyan	1	0
Davenport HS	4	0
Desserts, The (AAU)	1	1
Doane	Ó	1
Eastern Montana	7	9
Ellensburg AC (AAU)	1	1
Ephrata Bombers (AAU)	11	0
EWU Alumni	1	0
Fairchild AFB	2	0
arragut	4	0
ort Lewis	0	
Fort Wright Hospital	6	1_
Garfield AC (AAU)		0_
Garfield HS	1	1
Green American Club (AAU)	1 1	0
Harley Davidson (AAU)	1	0
Hastings	3	0
Hat Freeman (AAU) House of David	<u>3</u> 1	0
Humboldt State	0	1
nland Empire Oilers (AAU)	1	0
lamestown	1	Ö
Jolly Roger Pirates	0	1
amont AC (AAU)	1	Ö
eavenworth (AAU)	1	0
_evitcch Sparklers (AAU)	4	0
Lewis and Clark	3	<u> </u>
Louisiana Tech	1	0
_oyola-Marymount	0	1_
ynden AC (AAU)	2	0
Macalester	0	
Mankato State	2 2 0	1_
Manlowe Freight (AAU)	2	0_
Marshall		
McCaw Hospital	3 1	0
McGavins		0
Medical Lake AC (AAU)	2	<u>2</u>
Medical Lake HS Memphis State		1
Metropolitan State	2	0
Minneapolis Globe Trotters	0	1
Minnesota-Morris	0	<del>-</del> †
Monitor AC (AALI)	1	0
Moorhead State (Minn.)	0	1
Noses Lake AFB	1	Ö
Mount Angel	1	Ö
National Pole (AAU)	1	Ö
North Idaho	4	0
North Pacific Dental School	4 2 1	0
Northern Michigan		0
Northwest Nazarene	5	3
Northwestern Business	1	<u> </u>
Oregon Tech	11	<u>5</u>
Pasadena	0	
Pasco Naval Flyers	1	1
Pendleton AFB	1	0
Phib Pacific	1	0
Point Loma Potlatch AC (AAU)	1 3	0
Proceer Dedagogues	<u>3</u> 1	<u>1</u>
Prosser Pedagogues Quincy AC (AAU)	1	0
Reardon AC (AAU)	2	1
Redlands	0	<del>-</del> †
Ritzville HS		0





The 1945-46 (top) and 1949-50 men's basketball teams have been inducted into the Eastern Athletics Hall of Fame (in 2003 and 2011, respectively). The '45-46 team was coached by RED REESE and led by IRV LEIFER, and both were inaugural members of the Hall. Eastern advanced to the quarterfinals of the NAIA Tournament and had a school-record 31 wins (31-4). The '49-50 team finished 23-7 and was also coached by Reese, who called the team "my best basketball club" despite just missing a berth in the NAIA Tournament.

Rocky Mountain	1	0
Roslyn AC (AAU)	1	0
St. Cloud State	1	1
St. John AC (AAU)	1	0
St. John's (MN)	1	0
Sandpoint Alumni	1	0
Scalers, The (AAU)	0	1
Seattle All-Stars (AAU)	0	1
Second Air Force	2	0
Silver Loaf (AAU)	2	0
Simon Fraser	13	5
Southeast Missouri State	0	1
Southeastern State	1	1
Southern Oregon	16	2
Spokane AC (ĀAU)	6	5
Spokane College	13	0
Spokane De Molay	1	0
Spokane Elks (AAU)	2	0
Spokane HS	2	1

Spokane University	16	4
Spokane YMCA (AAU)	16	1
Tacoma YMCA (AAU)	0	1
Thomas & Price Sparks	1	1
Utah State	2	2
Victoria	1	0
Washington Wood Preservers	1	0
Wenatchee Chiefs (AAU)	3	0
Western Fruit Express (ÁAU)	4	0
Western Oregon	15	1
Westmont	2	1
White Salmon AC (AAU)	3	0
Whittier	2	0
Willamette	1	3
Wisconsin-River Falls	1	0
Yakima American Legion (AAU)	2	0
Yakima Motocrats (AAU)	1	0
Yakima Veterans	0	1



### EWU's NCAA TOURNAMENT TEAMS

The 2003-04, 2014-15 and 2020-21 men's basketball teams advanced to the NCAA Tournament.

After a 3-9 start in 2004, Eastern won the Big Sky regular season title and hosted the tournament at Reese Court. The Eagles, coached by RAY GIACOLET-TI, rolled past Weber State and Northern Arizona before falling to Oklahoma State 75-56 in the Big Dance.

Eleven years later under JIM HAYFORD, Eastern was 26-9 and won the Big Sky Conference Tournament title by winning three games on back-to-back-to-back nights in Missoula Mont. In the title game, Eastern rallied from 11 points down with six minutes to play to stun host Montana 69-65. The Eagles, who earlier in the season snapped the nation's thirdlongest non-conference home court winning streak at 43 by beating Indiana, fell to Georgetown 84-79 in the NCAA Tourney.

In 2020-21, the Eagles rolled through the Big Sky Conference Tournament with a trio of victories, leading for a total of 108:19 out of 120 minutes (trailed for 8:25 and tied for 3:16). EWU led by as many as 12, 38 and 20 in the three wins, respectively. At the NCAA Tournament "bubble" in Indianapolis. Ind., the 14th-seeded Eagles led third-seeded Kansas for 20:47 compared to 18:07 for the Jayhawks, who were ranked 12th nationally in the Associated Press top 25 poll entering the game. Kansas led the final 8:46.



Front Row (left to right): Brett Weisner, Eric Henkel, Josh Barnard, Alvin Snow, Brendon Merritt, Marc Axton, Danny Pariseau, Henry Bekkering. Back Row: Head Coach Ray Giacoletti, Administrative Assistant Denny Humphrey, Assistant Coach Brandon Rinta, Josh Love, Matt Nelson, Paul Butorac, Gregg Smith, Jeremy McCulloch, Khary Nicholas, Assistant Coach Mike Score, Assistant Coach Carl Howell, Administrative Assistant Andy Hill.



Front Row (left to right): Daniel Hill, Nate Galgalo, Parker Kelly, Tyler Harvey, Bear Henderson, Will Ferris, Garrett Moon, Sir Washington, Drew Brandon, Cody Benzel. Back Row: Student Manager Thomas Moore, Athletic Trainer Kristin Barnett, Graduate Assistant Manager Chase Grabau, Assistant Coach David Riley, Assistant Coach Alex Pribble, Bogdan Bliznyuk, Kyle Reid, Venky Jois, Head Coach Jim Hayford, Frederik Jorg, Ognjen Miljkovic, Felix Von Hofe, Assistant Coach Shantay Legans, Director for Athletic Performance Amir Owens, Graduate Assistant Manager Adam Bennett, Graduate Student Manager Tyler Goldman, Student Manager R.J. Salib.



Front Row (kneeling): Tanner Groves, Casson Rouse, Tyler Robertson, Hailey Haukeli, Kim Aiken Jr., Jack Perry, Jacob Davison, Bobby Suarez, Thomas Moore. Back Row (left to right): Steven Aldridge, T.J. Lipold, Blake Fernandez, Jackson Clark, Shawn James, Jordan Veening, Ellis Magnuson, Jacob Groves, Austin Fadal, Victor Radocaj, Isaiah Amato, Steele Venters, Michael Meadows, Shantay Legans, David Riley.

# NCAA TOURNAMENT 2021 ... A week in the "bubble" in Indianapolis

- Big Sky Conference Tournament Champions
- A narrow, 93-84 loss to No. 3 seed Kansas in the first round of the NCAA Tournament at Indiana Farmers Coliseum
  - Final Record of 16-8 after 12-3 league finish











































# FOUR YEARS OF MEMORIES 2014-2018 . . . The most successful back-to-back-to-back-to-back seasons in Eastern's NCAA Division I History

- 2015 NCAA Tournament & Big Sky Regular Season & Tournament Champions
  - 2016 College Basketball Invitational & First Postseason Win as DI Member
  - 2017 & 2018 College Basketball Invitational & 4-Year Total of 86 Victories

































2021/2015/2004 NCAA TOURNAMENT • 2003 NIT • 2018/2017/2016 CBI TOURNAMENT • 2021/2020/2015/2004/2000 BIG SKY CHAMPS



#### All-Time Letterwinners

List with Jersey Number, Position, Hometown, Previous Schools

List with Jersey Number, Position, Homelic Key to School Abbreviations:

UW = University of Washington

WSU = Washington State University

CCS = Community Colleges of Spokane

NIC = North Idaho College

CCSF = City College of San Francisco

EUJC = Eastern Utah Junior College

LIP = Laurinburg Institute Prep

CSI = College of Southern Idaho

COS = College of Southern Idaho

COS = College of the Sequoias

LASW = Los Angeles Southwest College

WWCC = Walla Walla Community College

SICC = Southeastern Iowa CC

WYCC = Wenatchee Valley CC

LCCC = Lower Columbia CC

DVCC = Diablo Valley CC

SOCC = Southwestern Oregon CC

GWJC = Golden West JC

MPS = Monterey Peninsula College

CAC = Central Arizona College

LATT = Los Angeles Trade Tech

SCC = Saddleback CC

NDSU = North Dakota State

AIS = Australian Institute of Sport



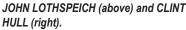
WAYNE GILMAN

AIS = Australian Inst UM = University of M				WATNE	GILWAN
LCSC = Lewis-Clark					
.,		5			
Name Abromo Goorgo	Years Lettered 1980, 81	N P 12 G	H 6-3	Hometown White Plains, N.Y.	High School/Previous College Woodlands HS
Abrams, George Acliese III, Linton	2022	20 F	6-6	Richmond, Calif.	Manuel HS (Texas) '16/Cabrillo College/
Aciicac III, Liittoii	2022	20 1	0 0	rtioninona, oaiii.	San Francisco State
Adams, Dana	1991, 92	24 G	6-5	Detroit, Mich.	Finney HS '88/Eastern Utah JC
Affholter, Andy	1982, 83	22 G	6-2	Toppenish, Wash.	Toppenish HS
Aiken, Kim Jr.	2019, 20, 21		F 6-7	Redlands, Calif.	East Valley HS '17
Alaniva, John Albrecht, Jeff	1974, 75, 76 1989	44 F 20 G	6-5 6-0	Colo. Springs, Colo. Snohomish, Wash.	Mitchell HS/Colorado State Univ. Juanita HS '88
Allbaugh, Jack	1928, 29	20 G	0-0	SHOHOHIISH, Wash.	Juanila HS 66
Allegri, Angelo	2022	13 F	6-7	Kansas City, Mo.	St. Thomas Aquinas HS '17/ UNC Greensboro
Allen, Dave	1976	52 C	6-9	Scapoose, Ore.	Idaho State Univ.
Allen, Geoffrey	2011	21 G	F 6-5	Los Angeles, Calif.	Pacific Hills HS '10
Allen, Joe	1962, 63, 64	44 C	6-6	Spokane, Wash.	
Allen, Randy	1974	24 G	5-11		0 1 10 11 11 110 100
Amato, Isaiah Anderson, Bertle	2021	4 G	6-5	Portland, Ore.	Central Catholic HS '20
Anderson, Chris	1935, 36, 37, 38: 1971	- 14 G	5_11	Chula Vista, Calif.	Southwestern JC
Anderson, Dick	1957	42 C	6-5	Zillah, Wash.	Coulin Coloni Co
Anderson, George	1968, 69	10 G	6-0	Chula Vista, Calif.	Southwestern JC
Andrews, Damon	1990	44 F	6-5	Cerritos, Calif.	Cerritos HS '85/Cerritos JC
Arlington, Jerry	1969	34 F	6-4	Carey, Ohio	Columbia Basin CC
Artis, Chris Ashley, Verne	1993, 94 1925	32 G	/F 6-4	East Chicago, Ind.	Andrean HS '92
Averill, Rich	1968	55 F	6-4	Walla Walla, Wash.	
Axton, Marc	2002, 03, 04, 05		6-7	Federal Way, Wash.	Foss HS '01
Bacon, Bill	1966, 67	43 P	6-6	Longview, Wash.	
Baines, Ron	1955, 56, 57	14 G	6-1	Omak, Wash.	
Banks, David	1986	30 F	6-6	Reseda, Calif.	Reseda HS '83/Sheridan JC
Bardwell, Chester Barnard, Josh	2004	23 G	6-5	Tacoma, Wash.	Bethel HS '99/Tacoma CC/UW
Barnett, Steve	1970, 71	4 F	6-5	Westminster, Colo.	Northwestern JC
Barnett, Tony	1980	32 F	6-6	Westminster, Colo.	University of Wyoming
Barnette, Duane	1967, 70, 71	34 G	6-1	Middletown, Ohio	Green River CC
Bartroff, Jack	1930	54 D	0.0	Managalal Wala	
Bayless, Bill Beiber, Larry	1966 1967, 68	54 P	6-3	Mansfield, Wash.	
Beitinger, Jake	2005, 06	32 F	6-8	Port Orchard Wash	South Kitsap HS '04
Bekkering, Henry	2005, 06	11 F	6-7	Taber, Alberta	W.R. Myers HS '03
Bell, John	1983	24 F	6-6	Portland, Ore.	Roosevelt HS
Belsby, Arne	1968	13 G	6-2	Amber, Wash.	Cheney HS
Benner, Harry	1927, 28	20.0	C 4	Caeliana Wash	Family IIC 114
Benzel, Cody Berger, Jon	2016, 17, 18, 19 1997, 98	20 G	6-4 6-8	Spokane, Wash. Stockton, Calif.	Ferris HS '14 Lincoln HS '93/Delta Col., Calif.
Bergersen, Rylan	2022	11 G	6-6	Boise, Idaho	Borah HS '17/BYU/Central Ark.
Berry, Gale	1988	22 G	6-6	Great Falls, Mont.	Great Falls HS '85/NIC
Biel, Bob	1957	20 G	6-0	Spokane, Wash.	
Bliznyuk, Bogdan		32 G	F 6-6	Lutsk, Ukraine	Todd Beamer HS '14
Blood Boersma, Bob	1937 1955	24 F	6-3	Quincy, Wash.	
Boesel, Roger	1978, 79	24 F	6-2	Brewster, Wash.	Brewster HS
,	,	0	J _	, 114011.	

Boxley, Jim	1968, 69 1967	22	G	6-0	Charleston, W. Va.	Santa Ana CC
Bozeman, Marion Bradley, Melvin	1982, 83, 84, 85			6-1	Chicago, III.	Westinghouse Vocational HS
Brandon, Drew Brewer, Holt	2014, 15 1948	22	G	6-4	Corona, Calif.	Santiago HS '10/Sierra Col. Ca.
Brite, Bill Broderick, BIII	1964, 65, 66, 67	55   32		6-5 6-2	Fairchild, Wash. Missoula, Mont.	North Idaho JC
Brodie, Connie	1969, 70 1950	25	F	6-0	Renton, Wash.	Notifi Idano 30
Brooks, Kevin Brown, Chris	1972 1974, 75	50 ( 34		6-8 6-4	Cheney, Wash. Colo. Springs, Colo.	Hood River Valley HS
Brown, Rocky	2011	2 1	F	6-6 6-4	Fresno, Calif.	Central HS '10 N. Phoenix HS '81/Scottsdale JC
Brown, Roosevelt Brown, Wayne	1924				Phoenix, Ariz.	
Browne, Keith Brunell, Matthew	2002, 03 2008, 09, 10	4   32	F F	6-5 6-8	Kent, Wash. Cheney, Wash.	Kent-Meridian HS '99/Tacoma CC Cheney HS '06/Big Bend CC
Bryan, Jay	1983, 84	32	F	6-6	Buffalo Lane, Minn.	Buffalo Lake HS
Bullock, Joe Burke, Gene	1969, 70 1948, 49, 50	12 12	С	6-4	White Plains, N.Y. Longview, Wash.	Northeastern Colo. JC
Burkhart, Bob Burnham, Elmer	1954, 55, 56, 57 1946	24	F	6-2	Spokane, Wash.	
Burns, Jack	1970	52	F	6-8	Longview, Wash.	University of Wash.
Burpee, Lloyd Burton, Lincoln	1924, 25 1981, 82, 83, 84	54	F	6-7	Othello, Wash.	Othello HS
Busch, Chris	2009	1	F	6-6	Oakland, Calif.	San Leandro HS '05/Merritt Col., Calif./Santa Rosa JC, Calif.
Buss, Randy	1970, 71, 72	42		6-5	Shannon, III.	
Butorac, Paul Byers, Arthur	1924, 25, 26	43 (	U/F	6-10	Medical Lake, Wash.	Medical Lake HS 02
Campbell, Carlos Campbell, Kevin	1994 1976	23 40		6-4 6-5	Colon, Panama City Spokane, Wash.	Sweet Water HS '90/Southwestern JC Shadle Park HS
Carcamo, Alex	1999	30		6-7	Los Angeles, Calif.	Hamilton HS '95/Santa Monica JC
Carlson, Carl Carter, Bryant	1934 1996		G	6-2	Milwaukee, Wisc.	Dominican HS '93/Cloud County CC
Cartmell, Dan Charles, Dan	1972 1972	24	G	5-11	Richland, Wash.	
Chase, Dale Childress, Aaron	1968	15		6-3	North Platte, Neb.	Shadle Park HS '90/CCS
Chiverton, Collin	1993 2012, 13	33 ( 24 )		6-4 6-6	Spokane, Wash. San Jose, Calif.	Archbishop Mitty HS '08/CCSF
Chrisman, Tony Christensen, Jeff	1982, 83, 84, 85 2009	50 (		6-9 6-5	Wallowa, Ore. Portland, Ore.	Wallowa HS Wilson HS '04/Lewis & Clark
Clark, James Clark, Quentin	1946 1946, 49					
Claus, Zac	1997, 98	21		6-2	Lincoln, Neb.	Southeast HS '93/Nebraska
Cleghorn, Jack Clifford, Joe	1967, 68 1934, 35, 36	35	G	5-10	Bellflower, Calif.	
Clift, Donald Coffman, Dave	1927, 28, 29 1981, 82	30 (	G	6-2	Broomfield, Colo.	Regis Jesuit HS
Colbert, Brian	1979	32	G	6-0	Zion, III.	Zion-Benton HS
Colimon, Cliff Cooper, Darren	2011, 12 2002	11 22		6-0 6-3	Brooklyn, N.Y. Portland, Ore.	Elizabeth HS, N.J. '07EUJC Benson HS '01
Coulter, Vern Cox, Ron	1956 1974, 75, 76, 77	30		5-11 6-6	Kalama, Wash. Coulee City, Wash.	Coulee City HS
Coyle	1929				200.00 2.00, 2.00	
Cramer, Roger Cranston, Mike	1967 1980, 81	42		6-8	Longview, Wash.	R.A. Long HS
Crawford, Vern Cresswell, Doug	1956, 57, 58 1959, 60	22	G	5-8	Corvallis, Ore.	
Crider, Carl Crisp, Clair	1994, 95	12	PG	6-1	Oakesdale, Wash.	Tekoa-Oakesdale HS '93
Curtis, Jeff	1922 1988	12	G	6-1	Deming, Wash.	Mount Baker HS '87
Danekas, Ray Danielson, Dave	1933, 34, 35, 36 1959, 60, 61, 62		С	6-6	Rosalia, Wash.	
Darnall, Ray Davis, Eric	1934 1971, 72	32	F	6-3	Spokane, Wash.	
Davis, Hank	1934	02		0 0	opokano, wasn.	
Davis, Harold Davis, James	1931, 32, 33 1925, 26, 27					
Davison, Jacob Day, Kenneth	2018, 19, 20, 21 1932	10	G	6-4	Long Beach, Calif.	Cantwell-Sacred Heart HS '16
Dean, Adam	1995, 96	44		6-8	Kent, Wash.	Kentwood HS '92/Green River CC
Dean, Glen Dean, Leroy	2010, 11 1985, 86	24		6-2	Seattle, Wash. Phoenix, Ariz.	Roosevelt HS '08/LIP East HS '82/Mesa JC
DeBoer, Roland DeJuan, Darcy	1959, 60 1939					
DeLaittre, Shawn	1991, 92	32		6-5	Simi Valley, Calif.	Simi Valley HS '88/L.A. Val. JC
DeLeon, Adris Demissie, Abebe	2008, 2009 2010	10 ( 24	F	6-5	Bronx, N.Y. Seattle, Wash.	Brandeis HS '04/CSI Rainier Beach HS '08
Demith, Tom Dennis, Kalu	1981 1991, 92	40 I		6-5 5-11	Chicago Heights, III. Seattle, Wash.	Bloom HS Chief Sealth HS '90
Dennis, Mike	1945		F	5-8	Omak, Wash.	J
Dickson, Robin	1932, 33, 34					

Dieffenbach, Dan	1989,	, 90			22		6-2	Edmonds, Wash.	Meadowdale HS '86/Edmonds CC
Dietrich, Dan Dix, Mal	1957 1948,	49.	50		24 14		6-2 5-9	Battle Ground, Wash Spokane, Wash	Lewis & Clark HS
Dodge, John	1952,				20			Chelan, Wash.	
Doe, Duwayne (Dewey)									
Dormaier Dorsey, Ivan	1937 2013				20	G	6-0	San Francisco, Calif.	Arch. Riordan HS '10/CCSF
Drayton, Ron	1966				11	G	5-10	Seattle, Wash.	
Dreschel, Elmer Dunn, Eddie	1939, 1948	,							
Dunn, Mark	2009,				42	F	6-8	Trafalgar, Ind.	Indian Crk. HS '06/Danville Area CC
Duvall, Garland	1927,				40	_	0.4		N
Dyer, Randy Ederaine, Cliff	1976 2011,				42 42		6-4 6-7	Eaton, Colo. Moreno Valley Calif	Northeastern JC, Colo. Canyon Springs HS '08/COS
Edwards, Dick	1953,		55		27		6-1	Spokane, Wash.	omy on opinings and our con-
Egan, Luke	1994,						6-7 6-5		Parade Col. HS '92/La Trobe U.
Eicher, Dick Eickerman, Ken	1948, 1975		50,	01	JJ	Г	0-0	Palouse, Wash.	
Eilmes, Ken	1961					_		<b>-</b>	
Eller, Bob Elliott, Homer	1953, 1931,		55,	56	22	G	6-0	Twisp, Wash.	
Ellis, Bill	1952,		54		32	Р	6-5	Malden, Mass.	
Enos, Earl	1953,				21		6-1	Portland, Ore.	
Erickson, Harry Erickson, Walter	1940, 1925,				3	G	5-8	Longview, Wash.	
Ervin, Ivan	1936,	, 37,							
Eustace, Ivan (Slim) Evers, Stan	1935, 1946		37,	38					
Evertsbusch, Fred									
Fadal, Austin	2019					G	6-4	Sam Ramon, Calif.	Monte Vista HS '17/Hillcrest Prep
Farrell, Mike Ferris, Will	1972 2016				20 15	_	6-1	Healdsburg, Calif. Bellevue, Wash.	Newport HS '14
Fiker, Art	1946					Č	6-3	Poulsbo, Wash.	
Fishback, John Fitzgerald, Dennis	1928				32	F	6-8	Castro Valley, Calif.	Castro Valley HS '96/Chabot JC
Folger, Lonny	1967	00			13			Bremerton, Wash.	odstro valicy 110 30/Onabot 00
Forbes, Jeffrey	2010,		12,	13				Federal Way, Wash.	Federal Way HS '09
Forney, Randy Fowler, Bill	1972 1929				22	r	6-4	Wenatchee, Wash.	
Frazier, Fletcher	1954				36		6-5	Vancouver, Wash.	
Frick, Bob Fullerton, Roy	1963 1966				50	F	6-1 6-6	Richland, Wash. Mountlake Terrace, V	lach.
Gablehouse, George			47,	48	50	Г	0-0	Wouldake Terrace, V	vasii.
Gale, Al	1969,				44		6-4	Denver, Colo.	Northeastern JC
Gamble, George Garcille, Trevor	1970, 1997	, / 1			20 10		6-3 6-10	Oak Harbor, Wash. Lake Charles, La.	Spokane Community College DeSoto County '93/Blinn Col.
Garrison, John	1988,	, 89,	90,	91	30	F	6-8	Mill Creek, Wash.	Cascade HS '86
Garves, Don Gatlin, Robert	1980, 1977	, 81,	82		32	F	6-6	Spokane, Wash.	Shadle Park HS
Gaulding, Greg	1986,					G	- 0	Dayton, Ohio	
Genao, Andy		. 87			14	U	5-9	Dayton, Onio	Patterson Co-op HS '82/NIC
0	2009				22	G/F	6-3	Bronx, N.Y.	Columbus HS '03/Prairie View A&M
George, Imhotep	2009 2022					G/F			Columbus HS '03/Prairie View A&M Meade HS '18/Allegany Col. (Md.)
Gibb, Grant	2022	, 18			22 25 12	G/F F G	6-3 6-8 6-5	Bronx, N.Y. Laurel, Md. Longview, Wash.	Columbus HS '03/Prairie View A&M Meade HS '18/Allegany Col. (Md.) /Tallahassee CC (Fla.) Mark Morris HS '15
Gibb, Grant Gibbs, Alden	2022 2017, 2010	, 18	10		22 25 12 10	G/F F G G	6-3 6-8 6-5 6-3	Bronx, N.Y. Laurel, Md. Longview, Wash. Brooklyn, N.Y.	Columbus HS '03/Prairie View A&M Meade HS '18/Allegany Col. (Md.) /Tallahassee CC (Fla.) Mark Morris HS '15 Canarsie HS '07/COS
Gibb, Grant Gibbs, Alden Gibson, Gary Gibson, Ty	2022 2017, 2010 2008, 2016,	, 18 , 09, , 17,		19	22 25 12 10 14	G/F F G G	6-3 6-8 6-5	Bronx, N.Y. Laurel, Md. Longview, Wash.	Columbus HS '03/Prairie View A&M Meade HS '18/Allegany Col. (Md.) /Tallahassee CC (Fla.) Mark Morris HS '15
Gibb, Grant Gibbs, Alden Gibson, Gary Gibson, Ty Giffen, Dan	2022 2017, 2010 2008, 2016, 1963	, 18 , 09, , 17,		19	22 25 12 10 14 2	G/F F G G G	6-3 6-8 6-5 6-3 6-1 6-3	Bronx, N.Y. Laurel, Md. Longview, Wash. Brooklyn, N.Y. Windsor, Ontario Issaquah, Wash.	Columbus HS '03/Prairie View A&M Meade HS '18/Allegany Col. (Md.) /Tallahassee CC (Fla.) Mark Morris HS '15 Canarsie HS '07/COS Washington HS '05/Miami Dade C.
Gibb, Grant Gibbs, Alden Gibson, Gary Gibson, Ty	2022 2017, 2010 2008, 2016,	, 18 , 09, , 17,	18,	19	22 25 12 10 14	G/F F G G G	6-3 6-8 6-5 6-3 6-1	Bronx, N.Y. Laurel, Md. Longview, Wash. Brooklyn, N.Y. Windsor, Ontario	Columbus HS '03/Prairie View A&M Meade HS '18/Allegany Col. (Md.) /Tallahassee CC (Fla.) Mark Morris HS '15 Canarsie HS '07/COS Washington HS '05/Miami Dade C.
Gibb, Grant Gibbs, Alden Gibson, Gary Gibson, Ty Giffen, Dan Giffen, Larry Giles, Fred Gilman, Ed	2022 2017, 2010 2008, 2016, 1963 1966 1935, 1934	, 18 , 09, , 17,	18, 37		22 25 12 10 14 2 31	G/F F G G G F	6-3 6-8 6-5 6-3 6-1 6-3	Bronx, N.Y. Laurel, Md. Longview, Wash. Brooklyn, N.Y. Windsor, Ontario Issaquah, Wash. Yakima, Wash.	Columbus HS '03/Prairie View A&M Meade HS '18/Allegany Col. (Md.) /Tallahassee CC (Fla.) Mark Morris HS '15 Canarsie HS '07/COS Washington HS '05/Miami Dade C. Issaquah HS '15
Gibb, Grant Gibbs, Alden Gibson, Gary Gibson, Ty Giffen, Dan Giffen, Larry Giles, Fred Gilman, Ed Gilman, Wayne	2017, 2010 2008, 2016, 1963 1966 1935,	, 18 , 09, , 17, , 36,	18, 37		22 25 12 10 14 2 31	G/F F G G G G	6-3 6-8 6-5 6-3 6-1 6-3	Bronx, N.Y. Laurel, Md. Longview, Wash. Brooklyn, N.Y. Windsor, Ontario Issaquah, Wash. Yakima, Wash.	Columbus HS '03/Prairie View A&M Meade HS '18/Allegany Col. (Md.) /Tallahassee CC (Fla.) Mark Morris HS '15 Canarsie HS '07/COS Washington HS '05/Miami Dade C. Issaquah HS '15
Gibb, Grant Gibbs, Alden Gibson, Gary Gibson, Ty Giffen, Dan Giffen, Larry Giles, Fred Gilman, Ed Gilman, Wayne Glanton, Anthony Glasgow, Gary	2022 2017, 2010 2008, 2016, 1963 1966, 1935, 1934 1966, 1988 1965	, 18 , 09, , 17, , 36,	18, 37		22 25 12 10 14 2 31	G/F F G G G G F	6-3 6-5 6-3 6-1 6-3 6-6	Bronx, N.Y. Laurel, Md. Longview, Wash. Brooklyn, N.Y. Windsor, Ontario Issaquah, Wash. Yakima, Wash.	Columbus HS '03/Prairie View A&M Meade HS '18/Allegany Col. (Md.) /Tallahassee CC (Fla.) Mark Morris HS '15 Canarsie HS '07/COS Washington HS '05/Miami Dade C. Issaquah HS '15
Gibb, Grant Gibbs, Alden Gibson, Gary Gibson, Ty Giffen, Dan Giffen, Larry Giles, Fred Gilman, Wayne Glanton, Anthony Glasgow, Gary Glendenning, Pat	2022 2017, 2010 2008, 2016, 1963 1966, 1934, 1966, 1988 1965, 1946	, 18 , 09, , 17, , 36,	18, 37		22 25 12 10 14 2 31 32 33	G/F F G G G G F G F	6-3 6-8 6-5 6-3 6-1 6-3 6-6 6-6 5-11	Bronx, N.Y. Laurel, Md. Longview, Wash. Brooklyn, N.Y. Windsor, Ontario Issaquah, Wash. Yakima, Wash. Springdale, Wash. San Francisco, Calif. Medical Lake, Wash.	Columbus HS '03/Prairie View A&M Meade HS '18/Allegany Col. (Md.) /Tallahassee CC (Fla.) Mark Morris HS '15 Canarsie HS '07/COS Washington HS '05/Miami Dade C. Issaquah HS '15
Gibb, Grant Gibbs, Alden Gibson, Gary Gibson, Ty Giffen, Dan Giffen, Larry Giles, Fred Gilman, Ed Gilman, Wayne Glanton, Anthony Glasgow, Gary	2022 2017, 2010 2008, 2016, 1963 1966, 1935, 1934 1966, 1988 1965 1946 1977,	, 18 , 09, , 17, , 36, , 67,	18, 37		22 25 12 10 14 2 31	G/F F G G G G F G F	6-3 6-5 6-3 6-1 6-3 6-6	Bronx, N.Y. Laurel, Md. Longview, Wash. Brooklyn, N.Y. Windsor, Ontario Issaquah, Wash. Yakima, Wash. Springdale, Wash. San Francisco, Calif.	Columbus HS '03/Prairie View A&M Meade HS '18/Allegany Col. (Md.) /Tallahassee CC (Fla.) Mark Morris HS '15 Canarsie HS '07/COS Washington HS '05/Miami Dade C. Issaquah HS '15
Gibb, Grant Gibbs, Alden Gibson, Gary Gibson, Ty Giffen, Dan Giffen, Larry Giles, Fred Gilman, Ed Gilman, Wayne Glanton, Anthony Glasgow, Gary Glendenning, Pat Glenn, Gene Goldwire, Alphonso Gordon, Emerson	2022 2017, 2010 2008, 2016, 1963 1966, 1935, 1988 1965, 1946 1977, 1986, 1976,	, 18 , 09, , 17, , 36, , 67,	18, 37		22 25 10 14 2 31 32 33 40 12 14	G/F F GGGG P GFG FGG	6-3 6-8 6-5 6-3 6-1 6-3 6-6 6-6 5-11 6-5 6-1 6-0	Bronx, N.Y. Laurel, Md.  Longview, Wash. Brooklyn, N.Y. Windsor, Ontario Issaquah, Wash.  Yakima, Wash.  Springdale, Wash. San Francisco, Calif. Medical Lake, Wash. Tacoma, Wash. Seattle, Wash. Denver, Colo.	Columbus HS '03/Prairie View A&M Meade HS '18/Allegany Col. (Md.) /Tallahassee CC (Fla.) Mark Morris HS '15 Canarsie HS '07/COS Washington HS '05/Miami Dade C. Issaquah HS '15
Gibb, Grant Gibbs, Alden Gibson, Gary Gibson, Ty Giffen, Dan Giffen, Larry Giles, Fred Gilman, Wayne Glanton, Anthony Glasgow, Gary Glendenning, Pat Glenn, Gene Goldwire, Alphonso Gordon, Emerson Gordon, John	2022 2017, 2010 2008, 2016, 1963 1966 1935, 1934 1966, 1988 1965 1946 1977, 1986 1976 1966	, 18 , 09, , 17, , 36, , 67,	18, 37		22 25 12 10 14 2 31 32 33 40 12	G/F F GGGG P GFG FGG	6-3 6-8 6-5 6-3 6-1 6-3 6-6 6-6 5-11 6-5 6-1	Bronx, N.Y. Laurel, Md.  Longview, Wash. Brooklyn, N.Y. Windsor, Ontario Issaquah, Wash.  Yakima, Wash.  Springdale, Wash. San Francisco, Calif. Medical Lake, Wash.  Tacoma, Wash. Seattle, Wash.	Columbus HS '03/Prairie View A&M Meade HS '18/Allegany Col. (Md.) /Tallahassee CC (Fla.) Mark Morris HS '15 Canarsie HS '07/COS Washington HS '05/Miami Dade C. Issaquah HS '15
Gibb, Grant Gibbs, Alden Gibson, Gary Gibson, Ty Giffen, Dan Giffen, Larry Giles, Fred Gilman, Ed Gilman, Ed Gilman, Wayne Glanton, Anthony Glasgow, Gary Glendenning, Pat Glenn, Gene Goldwire, Alphonso Gordon, Emerson Gordon, John Gorton, Milo Graffis, Kevin	2022 2017, 2010 2008, 2016, 1963 1935, 1934 1966, 1986, 1977, 1986 1976 1976 1976 1976 1976 1976 1976 197	, 18 , 09, , 17, , 36, , 67,	18, 37 68,	69	22 25 12 10 14 2 31 32 33 40 12 14 35 40	G/F F GGGG P GFG FGGG F	6-3 6-8 6-5 6-3 6-1 6-3 6-6 6-6 5-11 6-5 6-1 6-0 6-2 6-6	Bronx, N.Y. Laurel, Md.  Longview, Wash. Brooklyn, N.Y. Windsor, Ontario Issaquah, Wash.  Yakima, Wash.  Springdale, Wash. San Francisco, Calif. Medical Lake, Wash.  Tacoma, Wash. Seattle, Wash. Denver, Colo. Winthrop, Wash.  Oakesdale, Wash.	Columbus HS '03/Prairie View A&M Meade HS '18/Allegany Col. (Md.) /Tallahassee CC (Fla.) Mark Morris HS '15 Canarsie HS '07/COS Washington HS '05/Miami Dade C. Issaquah HS '15
Gibb, Grant Gibbs, Alden Gibson, Gary Gibson, Ty Giffen, Dan Giffen, Larry Giles, Fred Gilman, Ed Gilman, Wayne Glanton, Anthony Glasgow, Gary Glendenning, Pat Glenn, Gene Goldwire, Alphonso Gordon, Emerson Gordon, John Gorton, Milo Graffis, Kevin Grahlman, Bill	2022 2017, 2010 2008, 2016, 1963 1935, 1934 1966, 1986 1977, 1986 1976 1976 1976 1976 1976 1976 1976 197	, 18 , 09, , 17, , 36, , 67,	18, 37 68,	69	22 25 12 10 14 2 31 32 33 40 12 14 35 40 26	G/F F GGGG P GFG FGGG FC	6-3 6-8 6-5 6-3 6-1 6-3 6-6 6-6 5-11 6-5 6-1 6-0 6-2 6-6 6-6	Bronx, N.Y. Laurel, Md.  Longview, Wash. Brooklyn, N.Y. Windsor, Ontario Issaquah, Wash.  Yakima, Wash.  Springdale, Wash. San Francisco, Calif. Medical Lake, Wash. Tacoma, Wash. Seattle, Wash. Denver, Colo. Winthrop, Wash.  Oakesdale, Wash. Newport, Ore.	Columbus HS '03/Prairie View A&M Meade HS '18/Allegany Col. (Md.) /Tallahassee CC (Fla.) Mark Morris HS '15 Canarsie HS '07/COS Washington HS '05/Miami Dade C. Issaquah HS '15  Mary Walker Washington HS '86  Chief Sealth HS '85
Gibb, Grant Gibbs, Alden Gibson, Gary Gibson, Ty Giffen, Dan Giffen, Larry Giles, Fred Gilman, Ed Gilman, Ed Gilman, Wayne Glanton, Anthony Glasgow, Gary Glendenning, Pat Glenn, Gene Goldwire, Alphonso Gordon, Emerson Gordon, John Gorton, Milo Graffis, Kevin	2022 2017, 2010 2008, 2016, 1963 1935, 1934 1966, 1986, 1977, 1986 1976 1976 1976 1976 1976 1976 1976 197	, 18 , 09, , 17, , 36, , 67, , 78	18, 37 68,	69	22 25 12 10 14 2 31 32 33 40 12 14 35 40	G/F F GGGG P GFG FGGG FCC	6-3 6-8 6-5 6-3 6-1 6-3 6-6 6-6 5-11 6-5 6-1 6-0 6-2 6-6	Bronx, N.Y. Laurel, Md.  Longview, Wash. Brooklyn, N.Y. Windsor, Ontario Issaquah, Wash.  Yakima, Wash.  Springdale, Wash. San Francisco, Calif. Medical Lake, Wash.  Tacoma, Wash. Seattle, Wash. Denver, Colo. Winthrop, Wash.  Oakesdale, Wash.	Columbus HS '03/Prairie View A&M Meade HS '18/Allegany Col. (Md.) /Tallahassee CC (Fla.) Mark Morris HS '15 Canarsie HS '07/COS Washington HS '05/Miami Dade C. Issaquah HS '15  Mary Walker Washington HS '86  Chief Sealth HS '85
Gibb, Grant Gibbs, Alden Gibson, Gary Gibson, Ty Giffen, Dan Giffen, Larry Giles, Fred Gilman, Ed Gilman, Ed Gilman, Wayne Glanton, Anthony Glasgow, Gary Glendenning, Pat Glenn, Gene Goldwire, Alphonso Gordon, Emerson Gordon, John Gorton, Milo Graffis, Kevin Grahlman, Bill Griciunas, Benas Griffen, Dexter Griffin, Laron	2022 2017, 2010, 2008, 1966, 1935, 1934, 1966, 1977, 1986, 1976, 1	, 18 , 09, , 17, , 36, , 67, , 78 , 39 , 52, , 87 , 11,	18, 37 68, 53,	69	22 25 12 10 14 2 31 32 33 40 12 14 35 40 26 15 22 15	G/F F GGGG P GFG FGGG FCCGF	6-3 6-8 6-5 6-3 6-1 6-3 6-6 6-6 5-11 6-5 6-1 6-0 6-2 6-6 6-6 7-0 6-6 6-8	Bronx, N.Y. Laurel, Md.  Longview, Wash. Brooklyn, N.Y. Windsor, Ontario Issaquah, Wash.  Yakima, Wash.  Springdale, Wash. San Francisco, Calif. Medical Lake, Wash.  Tacoma, Wash. Seattle, Wash. Denver, Colo. Winthrop, Wash. Oakesdale, Wash. Newport, Ore. Silute, Lithuania Longview, Wash. Los Angeles, Calif.	Columbus HS '03/Prairie View A&M Meade HS '48/Allegany Col. (Md.) /Tallahassee CC (Fla.) Mark Morris HS '15 Canarsie HS '07/COS Washington HS '05/Miami Dade C. Issaquah HS '15  Mary Walker Washington HS '86  Chief Sealth HS '85  Oakesdale HS  Findlay Prep '13/UNC Charlotte R.A. Long HS '84/Spokane CC Manual Arts HS '07/LASW
Gibb, Grant Gibbs, Alden Gibson, Gary Gibson, Ty Giffen, Dan Giffen, Larry Giles, Fred Gilman, Ed Gilman, Wayne Glanton, Anthony Glasgow, Gary Glendenning, Pat Glenn, Gene Goldwire, Alphonso Gordon, John Gorton, Milo Graffis, Kevin Grahlman, Bill Griciunas, Benas Griffen, Dexter Griffin, Laron Gross, Trey	2022 2017, 2010 2008, 2016, 1963 1966, 1935, 1934, 1965, 1946 1977, 1986, 1976, 1988, 1975, 1951, 2018, 2010, 2020,	, 18 , 09, , 17, , 36, , 67, , 78 , 52, , 87	18, 37 68, 53,	69	22 25 12 10 14 2 31 32 33 40 12 14 35 40 26 15 22 15 21	G/F GGGG P GFG FGGG FCCGFG	6-3 6-8 6-5 6-3 6-1 6-3 6-6 6-6 5-11 6-5 6-1 6-0 6-2 6-6 6-6 6-6 6-6 6-6 6-6 6-6 6-6 6-6	Bronx, N.Y. Laurel, Md.  Longview, Wash. Brooklyn, N.Y. Windsor, Ontario Issaquah, Wash.  Yakima, Wash.  Springdale, Wash. San Francisco, Calif. Medical Lake, Wash.  Tacoma, Wash. Seattle, Wash. Denver, Colo. Winthrop, Wash. Oakesdale, Wash. Newport, Ore. Silute, Lithuania Longview, Wash. Los Angeles, Calif. Stockton, Calif.	Columbus HS '03/Prairie View A&M Meade HS '48/Allegany Col. (Md.) /Tallahassee CC (Fla.) Mark Morris HS '15 Canarsie HS '07/COS Washington HS '05/Miami Dade C. Issaquah HS '15  Mary Walker Washington HS '86  Chief Sealth HS '85  Oakesdale HS  Findlay Prep '13/UNC Charlotte R.A. Long HS '84/Spokane CC Manual Arts HS '07/LASW Edison HS '07
Gibb, Grant Gibbs, Alden Gibson, Gary Gibson, Ty Giffen, Dan Giffen, Larry Giles, Fred Gilman, Ed Gilman, Wayne Glanton, Anthony Glasgow, Gary Glendenning, Pat Glenn, Gene Goldwire, Alphonso Gordon, Emerson Gordon, John Gorton, Milo Graffis, Kevin Grahlman, Bill Griciunas, Benas Griffen, Dexter Griffin, Laron Gross, Trey Groves, Kevin Groves, Jacob	2022 2017, 2010 2008, 2016, 1963 1966, 1935, 1946 1977, 1986 1976 1977, 1986, 1975, 1975, 2018, 2010,	, 18 , 09, , 17, , 36, , 67, , 78 , 52, , 87 , 11, , 96 21	18, 37 68, 53,	69	22 25 12 10 14 2 31 32 33 40 12 14 35 40 26 15 22 15 21 33 33 33	G/F F GGGG P GFG FGGG FCCGFGF/F	6-3 6-8 6-5 6-3 6-1 6-3 6-6 6-6 5-11 6-5 6-1 6-6 6-6 7-0 6-6 6-8 6-6 6-6 7-0 6-6 6-6 7-0 6-6 6-7	Bronx, N.Y. Laurel, Md.  Longview, Wash. Brooklyn, N.Y. Windsor, Ontario Issaquah, Wash.  Yakima, Wash.  Springdale, Wash. San Francisco, Calif. Medical Lake, Wash.  Tacoma, Wash. Seattle, Wash. Denver, Colo. Winthrop, Wash. Oakesdale, Wash. Newport, Ore. Silute, Lithuania Longview, Wash. Los Angeles, Calif. Stockton, Calif. Suisan, Calif. Suisan, Calif. Spokane, Wash.	Columbus HS '03/Prairie View A&M Meade HS '18/Allegany Col. (Md.) /Tallahassee CC (Fla.) Mark Morris HS '15 Canarsie HS '07/COS Washington HS '05/Miami Dade C. Issaquah HS '15  Mary Walker Washington HS '86  Chief Sealth HS '85  Oakesdale HS  Findlay Prep '13/UNC Charlotte R.A. Long HS '84/Spokane CC Manual Arts HS '07/LASW Edison HS '07  De La Salle HS '93/Mt. Hood CC Shadle Park HS '19
Gibb, Grant Gibbs, Alden Gibson, Gary Gibson, Ty Giffen, Dan Giffen, Larry Giles, Fred Gilman, Ed Gilman, Ed Gilman, Ed Gilman, Gary Glandenning, Pat Glent, Gene Goldwire, Alphonso Gordon, Emerson Gordon, John Gorton, Milo Graffis, Kevin Grahlman, Bill Griciunas, Benas Griffen, Dexter Griffin, Laron Gross, Trey Groves, Kevin Groves, Jacob Groves, Tanner	2022 2017, 2010 2008, 2016, 1963 1966, 1935, 1944 1977, 1986 1977, 1986 1978 1979, 2018, 2010, 2008, 2010, 2008, 2010, 2019, 2020, 2	, 18 , 09, , 17, , 36, , 67, , 78 , 52, , 87 , 11, , 96 21 20, 2	18, 37 68, 53,	69	22 25 12 10 14 2 31 32 33 40 12 14 35 40 26 15 22 15 21 33 33 33 35 35 26 27 27 27 27 27 27 27 27 27 27 27 27 27	G/F F GGGG P GFG FGGG FCCGFGFG/F	6-3 6-8 6-5 6-1 6-3 6-6 6-6 5-11 6-5 6-1 6-6 6-2 6-6 6-8 6-9 6-7 6-6 6-8 6-7 6-7 6-7 6-7 6-7 6-7	Bronx, N.Y. Laurel, Md.  Longview, Wash. Brooklyn, N.Y. Windsor, Ontario Issaquah, Wash.  Springdale, Wash. San Francisco, Calif. Medical Lake, Wash.  Tacoma, Wash. Seattle, Wash. Denver, Colo. Winthrop, Wash. Oakesdale, Wash. Newport, Ore. Silute, Lithuania Longview, Wash. Los Angeles, Calif. Stockton, Calif. Suisan, Calif. Spokane, Wash. Spokane, Wash.	Columbus HS '03/Prairie View A&M Meade HS '18/Allegany Col. (Md.) /Tallahassee CC (Fla.) Mark Morris HS '15 Canarsie HS '07/COS Washington HS '05/Miami Dade C. Issaquah HS '15  Mary Walker Washington HS '86  Chief Sealth HS '85  Cakesdale HS  Findlay Prep '13/UNC Charlotte R.A. Long HS '84/Spokane CC Manual Arts HS '07/LASW Edison HS '07  De La Salle HS '93/Mt. Hood CC
Gibb, Grant Gibbs, Alden Gibson, Gary Gibson, Ty Giffen, Dan Giffen, Larry Giles, Fred Gilman, Ed Gilman, Wayne Glanton, Anthony Glasgow, Gary Glendenning, Pat Glenn, Gene Goldwire, Alphonso Gordon, Emerson Gordon, John Gorton, Milo Graffis, Kevin Grahlman, Bill Griciunas, Benas Griffen, Dexter Griffin, Laron Gross, Trey Groves, Kevin Groves, Jacob	2022 2017, 2010 2008, 2016, 1963 1966, 1935, 1946 1977, 1986 1976 1977, 1986, 1975, 1975, 2018, 2010,	, 18 , 09, , 17, , 36, , 67, , 78 , 52, , 87 , 11, , 96 , 21 , 20, 2	18, 37 68, 53,	69	22 25 12 10 14 2 31 32 33 40 12 14 35 40 26 15 22 15 21 33 33 33 35 35 26 27 27 27 27 27 27 27 27 27 27 27 27 27	G/F F GGGG P GFG FGGG FCCGFGF/F	6-3 6-8 6-5 6-3 6-1 6-3 6-6 6-6 5-11 6-5 6-1 6-6 6-6 7-0 6-6 6-8 6-6 6-6 7-0 6-6 6-6 7-0 6-6 6-7	Bronx, N.Y. Laurel, Md.  Longview, Wash. Brooklyn, N.Y. Windsor, Ontario Issaquah, Wash.  Springdale, Wash. San Francisco, Calif. Medical Lake, Wash.  Tacoma, Wash. Seattle, Wash. Denver, Colo. Winthrop, Wash. Oakesdale, Wash. Newport, Ore. Silute, Lithuania Longview, Wash. Los Angeles, Calif. Stockton, Calif. Suisan, Calif. Spokane, Wash. Spokane, Wash.	Columbus HS '03/Prairie View A&M Meade HS '18/Allegany Col. (Md.) /Tallahassee CC (Fla.) Mark Morris HS '15 Canarsie HS '07/COS Washington HS '05/Miami Dade C. Issaquah HS '15  Mary Walker Washington HS '86  Chief Sealth HS '85  Oakesdale HS  Findlay Prep '13/UNC Charlotte R.A. Long HS '84/Spokane CC Manual Arts HS '07/LASW Edison HS '07  De La Salle HS '93/Mt. Hood CC Shadle Park HS '19
Gibb, Grant Gibbs, Alden Gibson, Gary Gibson, Ty Giffen, Dan Giffen, Larry Giles, Fred Gilman, Ed Gilman, Wayne Glanton, Anthony Glasgow, Gary Glendenning, Pat Glenn, Gene Goldwire, Alphonso Gordon, John Gorton, Milo Graffis, Kevin Grahlman, Bill Griciunas, Benas Griffen, Dexter Griffin, Laron Gross, Trey Groves, Kevin Groves, Jacob Groves, Tanner Gruber, Joe	2022 2017, 2010 2008, 2016, 1963 1966, 1988 1977, 1986 1976 1975, 1951, 2018, 2010, 2020, 2020, 2020,	, 18 , 09, , 17, , 36, , 67, , 78 , 52, , 87 , 11, , 96 , 21 , 20, 2 , 48 , 26,	18, 37 68, 53, 12	69	22 25 12 10 14 2 31 32 33 40 12 14 35 40 26 15 22 15 21 33 33 33 35 35 26 27 27 27 27 27 27 27 27 27 27 27 27 27	G/F F GGGG P GFG FGGG FCCGFGF/F	6-3 6-8 6-5 6-1 6-3 6-6 6-6 5-11 6-5 6-1 6-6 6-2 6-6 6-8 6-9 6-7 6-6 6-8 6-7 6-7 6-7 6-7 6-7 6-7	Bronx, N.Y. Laurel, Md.  Longview, Wash. Brooklyn, N.Y. Windsor, Ontario Issaquah, Wash.  Springdale, Wash. San Francisco, Calif. Medical Lake, Wash.  Tacoma, Wash. Seattle, Wash. Denver, Colo. Winthrop, Wash. Oakesdale, Wash. Newport, Ore. Silute, Lithuania Longview, Wash. Los Angeles, Calif. Stockton, Calif. Suisan, Calif. Spokane, Wash. Spokane, Wash.	Columbus HS '03/Prairie View A&M Meade HS '18/Allegany Col. (Md.) /Tallahassee CC (Fla.) Mark Morris HS '15 Canarsie HS '07/COS Washington HS '05/Miami Dade C. Issaquah HS '15  Mary Walker Washington HS '86  Chief Sealth HS '85  Oakesdale HS  Findlay Prep '13/UNC Charlotte R.A. Long HS '84/Spokane CC Manual Arts HS '07/LASW Edison HS '07  De La Salle HS '93/Mt. Hood CC Shadle Park HS '19





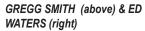



Hall, Vernon Hallett, Bill		19, 50, 51	21 ( 20 (		6-7 5-10	Oakland, Calif. Colfax, Wash.	Alameda HS '90
Hames, Ted Hancock, Bernie Hancuff, Bob Hannan, Dick	1926, 2 1953, 5 1957 1961, 6	57 <sup>°</sup>	28 10 (	G G	6-3 5-11 6-0	Pasco, Wash. Toppenish, Wash. Spokane, Wash	North Central HS
Hansen, Bob Hansen, Dave Hansen, Ryan Hardy, Emir	1963 1964, 6 1999, 0 1978, 7	00	12 ( 14 ( 44 (	G	6-1 6-2 6-6	Spokane, Wash. Leavenworth, Wash. Chicago, III.	Cascade HS '96/WWCC Bloom Township HS
Harper, Keith Harpole, Marty Harrell, Julian	1974 1977, 7 2016	78, 79	10 ( 54 I 0 (	G F G/F	5-10 6-10 6-5	Port Townsend, Wash Moses Lake, Wash. Los Angeles, Calif.	
Harris, Daryl Harris, Randy Hartman, Bob Hartman, Walt	1971, 7 1974, 7 1943 1958, 5		14 ( 32 (		6-2 6-1 5-9	Hackensack, N.J. Walla Walla, Wash. Coulee City, Wash.	Walla Walla CC, Wash.
Harvey, Tyler Hayden, Dave Hayden, Mo	2013, 1 1970, 7 1985		1 ( 30 ( 30 )	G C W	6-4 6-9 6-6	Torrance, Calif. Denver, Colo. University City, Mo.	Bishop Montgomery HS '11 University City/Weatherford
Hayes, Ed Heath, Mike Helton, Ron Henderson, Bear	1955 1977 1934, 3 2016	35	28 ( 11 I		6-6 6-6	St. John, Wash.  Missions Hills Calif	Village Christian HS '14
Hendricks, Gary Hendrickson, Paul Henkel, Eric	1948, 4		14 (			Anatone, Wash. Missoula, Mont.	Sentinel HS '03
Henley, Dave Hering, George Henry, Jaylen	1942, 4 2011, 1	2	34 I	F	6-2	Spokane, Wash.  Las Vegas, Nev.	Shadle Park HS  Cheyenne HS '10  Fort Medican HS '08/SICC
Hester, Chris Heutink, Rocky Hickert, Jordan Hill, Daniel	2002, 0 1973, 7 2012, 1 2013, 1	'4  3	5 I 14 ( 25 I 2 (	G F	6-3 6-0 6-9 5-9	Fort Madison, Iowa Everson, Wash. Bunbury, Australia Sydney, Australia	Fort Madison HS '98/SICC Nooksack Valley Bunbury HS '07/Neosho County CC Newington College HS '11
Hill, Ed Hinton, Marcus Hipskind, Dave	1953, 5 2007, 0 1939, 4	54, 55 08 10, 41, 42	7 (	G C	6-7 6-3 6-6	Mile City, Mont. Tacoma, Wash. Wenatchee, Wash.	Wilson HS '04/Centralia CC
Hite, Bernie Hoban, Wilfred Hoeft, Kermit Hollines, Harry	1973, 7 1929, 3 1945 1990	,	42 I	C	6-4 6-4	Kailua, Hawaii Vancouver, Wash.	Kamehameha HS
Holloway, Homer Holloway, Tom Hook, Steve	1930 1933, 3 1972, 7		42 I	F	6-4	Vancouver, Wash.	Clark CC
Hopley, Mike Howe, Fred Hudgens, Ken Huffman	1972 1921, 2 1986, 8 1929	22	20 (		6-2 6-3	Burlington, Wash. Elgin, III.	Elgin HS '83/Sheridan JC, Wyo.
Hull, Clint Huizinga, Tim Humbert, Jason	2001, 0 1987 1998, 9	9, 01, 02	34 i 52 (	С	6-2 6-8 6-9	Pateros, Wash. Bellevue, Wash. Salem, Ore.	Pateros HS '00 Sammamish HS '85 N. Salem HS '96/Chemeketa JC
Humphrey, Rhett Hungenberg, Paul Hunt, Jesse Hunter, Kareem		77, 78 17, 18, 19	20 ( 32 ( 34 I 24 I	G F	5-11 6-3 6-7 6-6	Cheney, Wash. Greeley, Colo. Geraldton, Australia Seattle, Wash.	Cheney HS '03/WVCC University HS Sir Francis Drake HS '15 Rainier Beach HS '97/Modesto JC
Jackson, Elijah Jarms, Dan Jarvis, Vince Jayne, Clarence	2019 1987, 8 1963, 6 1923		22 ( 50 ( 54 I	C/F	6-4 6-8 6-5	West Seattle, Wash. Cheney, Wash. Fruitvale, B.C.	Chief Sealth HS '18 Cheney HS '86
Johnson Johnson, Chris	1930 1999, 0	)1	54 (	С	6-10	Colo. Springs, Colo.	Thomas Doherty HS '98



( )									
Johnson, Miguel Johnson, Tremayne	1991				44 20		6-4 6-7	Richmond, Calif. Los Angeles, Calif.	Richmond HS '88/Contra Costa CC Artesia HS '07/LASW
Jois, Venky	2013	, 14,	15, 1	6		F	6-8 6-6	Boronia, Australia	Box Hill HS '11
Jones, Casey Jones, Leonard	1943								Wasatch Academy (Utah) '21
Jones, Jamal Jones, Robert	2000 1935		37, 3		23	G	6-0	Richmond, Calif.	El Cerrito HS '97/Santa Rosa JC
Jörg, Frederik Kalinowski, Dave	2013 1973				21 10		7-1 6-0	Korschenbroich, Germ. Pasco, Wash.	Gymnasium Eversten HS '12 Columbia Basin College
Karstetter, Jerry	1981				52	F	6-7 5-8	Spokane, Wash.	Central Valley HS
Kautz, Dave Keeler, Al		, 58,	59, 6	0		G	5-9	Merino, Colo. Entiat, Wash.	
Kelly, Gene Kelly, Lamont	1948 1985		50, 5		29 14		5-8 6-1	Chelan, Wash. Oakland, Calif.	St. Elizabeth HS
Kelly, Parker Kenney, Jim	2012 1966	, 13,	14, 1	5		G	6-4 6-3	Spokane, Wash. Otis Orchard, Wash.	Gonzaga Prep HS '11
Kerns, Lawrence	1935	, 36,	37						010 110 (1440) 111 1 00
Kidd, Tyler King, Mike	2019 1988				00 34		5-9 6-7	Seattle, Wash. Turlock, Calif.	O'Dea HS '14/Skagit Val. CC Hughson HS '82/Modesto JC
King, Travis Kirstein, Ken	1996 1966				20 44		5-11 5-11	Ephrata, Wash. Odessa, Wash.	Ephrata HS '93/WWCC
Koford, Dick	1957	, 58,	59, 6	0	52	F	6-4	Corvallis, Ore.	
Kramer, John Krayem, Omar	1956 2007				34 2		6-4 6-0	Coeur d'Alene, Ida. Modesto, Calif.	Modesto HS '04/LCCC
Landdeck, Mason Langdon, Joe	2022 1922				24	G	6-2	Zillah, Wash.	Desert Hills HS (Utah) '21
Lanier, Stan	1979				40		6-5	Federal Way, Wash.	
Lawrence, Ernest Layton, Austin	1976				34 00	F/C	6-4 6-6	Cleveland, Miss. San Francisco, Calif.	Howard County CC, Texas O'Connel HS '89/CCSF
Leach, Noble LeBlanc, Troy	1921 1992				44	F	6-6	San Francisco, Calif.	Riordan HS '88/Skyline CC
Lee, Don Lees, Whitney	1939		33						
Lefevre, Quim	1931 1922	, 23,							
Leifer, Bob Leifer, Irv	1943 1942		46, 4	17					
Levy, Will Lewis, Jason	1999 2001	, 00			3 14		6-8 6-3	Oakland, Calif. Eugene, Ore.	McClymonds HS '96/DVCC Churchill HS '98/SOCC
Lewis, Joshua	1994	, 95			44	G/F	6-6	Temecula Val., Calif.	Temecula Val. HS '91/GWJC
Lewis, Kevin Lewis, Melvin	1997 1995					C/F		Midwest City, Okla. Chicago, Ill.	Carl Albert HS '92/Kansas St. Martin Luther King HS '91/COS
Lewis, Michael Lincoln, Eddie	1997 2001					G/F G/F		Berkeley, Calif. Seattle, Wash.	Berkeley HS '93/MPC O'Dea HS '00
Lindow, Jim	1966				41 25	G	6-3	Spokane, Wash.	
Loe, James Lofton, Dave	2005 1969				20	G	6-0	Hillsboro, Ore. Argo, III.	Hillsboro HS '04 Northeastern Oklahoma JC
Logue, Bob Loofburrow, Jack	1950 2008				25 24		6-0 6-6	Renton, Wash. Yakima, Wash.	Eisenhower HS '06
Lothspeich, Bill Lothspeich, John	1943 1942		47 4	l8					
Luft, Dick	1947	, 48,	49, 5	0			6-2	Colfax, Wash.	
Lundeby, Doug Lynch, Bob	1968 1967				51		6-7	Walla Walla, Wash.	
Maggard, Ray Magnus, Wilbur	1970 1939				40	G/F	6-3	Lexington, Kentucky	Henry Clay HS/Southeastern JC
Magnuson, Ellis Maloney, Mike	2020 1969		22		55 14		6-2 6-3	Boise, Idaho Spokane, Wash.	Borah HS '19 Shadle Park HS
Manigo, Dorian	1993				23	G	6-1	San Francisco, Calif.	Riordan HS '90/Santa Monica JC
Manske, Rich Marcum, Orville	1964 1949				24	G	6-2	Selah, Wash.	
Masterman, Bob Matheson, Kent	1950 1957		59		32 50		6-5 6-4	Yakima, Wash. Corvallis, Ore.	
Maye, Dean McAlister, Jeff	1983				20 22	G	5-11 6-1	San Francisco, Calif.	Balboa HS '78
McBane, John	1974 1937		70					Spokane, Wash.	
McBroom, Austin	2016				5	G	6-0	Los Angeles, Calif.	Campbell HS '11/ Central Michigan/Saint Louis
McClure, Rodrick McCulloch, Jeremy	1997 2002		04. 0		15 15			Las Vegas, Nev. Ladvsmith. B.C.	Cimmaron Mem. HS '94/CAC Ladysmith HS '00
McCurdy, Paul McDougall, Don	1926 1956		,		34		6-2	Highline, Wash.	,
McFarland, John	1959					С	6-4	Dayton, Wash.	
McGee, Tony McGillivray, Willard	1998 1953		55, 5		10 30		6-2 6-4	Moreno Valley, Calif. Granite Falls, Wash.	Valley View HS '96/Naval Acad. Prep
McGuire, Mike McIntyre, Bob	1964 1954	, 65			42 30	F	6-3 6-4	Weippe, Idaho Spokane, Wash.	
McKay, Geremy	2017				40	F	6-7	Melbourne, Australia	Caulfield Grammar '13/Albany
McKie, Alex McKie, Scott	2000 1984				33 20	G/F G	6-4 6-3	Rancho Cucamonga, Ca. West Linn, Ore.	Alta Loma HS '97/Chaffey JC West Linn HS '80
McLaren, Dick McMahon, Ronn	1944 1989		48		10	G	5-9	Upland, Calif.	Upland HS '88/Utah Tech
	. 500	, 50				-			







McRae, Rashano	2011	21		12		6-7 6-2	Bronx, N.Y.	Western HS '07/Highland JC		
Meadows, Michael				25			Hollywood, Calif.	Canpbell Hall HS '18		
Meeks, Larry	1972,	13		44	F	6-4	Hackensack, N.J.	Northeastern JC		
Meinke	1957									
Mendham, Bob	1941,	42		8	G	6-1	Central Valley, Wash.			
Merritt, Brendon	2003, (	04		2	G	6-4	Tacoma, Wash.	Bellarmine Prep HS '99/Tacoma CC		
Miljkovic, Ognjen	2014,	15		0	F	6-7	Belgrade, Serbia	Bishop Montgomery HS '13		
Miller, Jeff	1977						-			
Miller, Ron	1944									
Miller, Theo	1922,	23								
Minnich, Don	1950,		53	24	G	6-0	Sunnyside, Wash.			
Mohamed, Abdullahi	,	0., 0.	-, 00	44		6-8	Seattle, Wash.	West Seattle HS '19		
Monasmith, Darwin		64		22		6-1	Kennewick, Wash.	Wood Coddio 110 10		
Moon, Garrett	2014,			33		6-5		Wallenberg HS '10/CCSF		
	2007, (		10				Graham, Wash.	Bethel HS '05		
Moore, Brandon				45	C/F	0-9	Gialialli, Wasii.	Detrier no 00		
Moore, Clive	1926, 2	21, 20	)		_	C 4	Data at Dissas Islands			
Moore, Rich	1961	04.00	,		F	6-4	Priest River, Idaho			
Moore, Wade	1923,	24, 28	3	•	_		0 11 1 0 11	D 1 D 110100 11		
Moss-Kelley, Stephen				3	F	6-5	Oakland, Calif.	Brophy Prep HS '96, Ariz.		
Mulligan, Rich	1972			52	F	6-3	Los Altos, Calif.			
Naslund, Sis	1939				_					
Nelson, Don	1957,		9	44	G	5-11	Lamont, Wash.			
Nelson, Gene	1964, (									
Nelson, Matt	2004, (	05		22	F	6-8	Issaquah, Wash.	Skyline HS '03		
Newman, Sean	1989,	90								
Nicholas, Khary	2004, (			44		6-7	Tacoma, Wash.	Foss HS '00/Tacoma Wash CC		
Nicolai, Bob	1939,	40, 41	1, 42	13	F	6-3	Garfield, Wash			
Niles, Wally	1968, (	69		24	F	6-3	Newark, III.	Joliet JC		
Nixon, Will	1983			44	F	6-7	Chicago, III.	Westinghouse Vocational HS		
Nugent, John	1959, (	60, 61	1,62		С	6-5	Spokane, Wash.	Rogers HS		
Nuno, Rico	2016			22	F	6-8	Half Moon Bay, Calif.	Half Moon Bay HS '14/DVC		
Odell, Jim	1949						•	-		
Oja, Vernon	1930									
Oleson, Wayne	1940,	41, 42	2, 43	5	F	5-9	Hoguiam, Wash.			
Olson, Don	1950	,		28	G	5-11				
Olson, Aaron	2000, 0	01		22	G	6-5		Stallys HS '96/Univ. of Victoria		
Olson, Greg	1989, 9	90		30	F	6-4	Oak Harbor, Wash.	Oak Harbor HS '86/Skagit Val.CC		
Otis, Rob	1985,			32	F	6-6	Gresham, Ore.	Barlow HS '81/Mt. Hood CC		
Palmer, Ray	1977				C/F	6-5	Los Angeles, Calif.	West Los Angeles JC		
Palmer, Roy	1988			20		6-1	San Francisco, Calif.	· ·		
Paola, Justin	1990,	91 92	)	22		6-6	Portland, Ore.	Lake Oswego HS '89		
Pariseau, Danny	2003,			12		5-11	Spokane, Wash.	Shadle Park HS '02		
Paski, Urho	1930	0 1, 00		12	•	0 11	oponano, maon.	Chadio Faik Fio 02		
Paterson, Ted	1959, (	60 6°	1 62		G	6-3	Moses Lake, Wash.			
Patrick, Kemo	1991,		1, 02	42		6-6	Los Angeles, Calif.	Crenshaw HS '87/Santa Monica JC		
Patterson, Eric	1985,			42		6-5	Pleasanton, Calif.	Amador Valley HS '82/Chabot JC		
Patterson, George				72		0-0	i ioasaiitori, Oalli.	Author valley 110 02/011ab00 JC		
	1959	00								
Payne Mason		10 10	2 20	1/	_	6-8	Molhourno Australia	Poscophills Collogo HS '16		
Peatling, Mason Peck, Harry	2017, 1930	10, 18	5, ZU	14	٢	0-0	weibourne, Australia	Beaconhills College HS '16		
reck, namy	1300									

ast Bremerton

											Car.
Peed, David	1989, 90	24 F	6-4	San Francisco, Calif.	Riordan HS '85/Skyline JC	Stautz, Al	1973, 74	20 G	/F 6-0	Bremerton, Wash.	East Bremerton
Peek, Scott		55 F			Elma HS '88	Steele, Jason		4 F		Los Angeles, Calif.	El Camino Real '89/COS
Penoncello, Matt		5 G/I		Moscow, Idaho	Moscow HS '04	Stinnett, Craig		33 F		Roseburg, Ore.	Sutherlin HS '91/Umpqua CC
Peppers, Matt		22 F	6-5	Chicago, III.	Cregier Vocational HS	Stoelt, Bob (Bottle)				Bothell, Wash.	
Pepple, Terry Perfect, Les	1977 1946, 50	24 F 10 F	6-4 6-3	Mercer Island, Wash. Twisp, Wash.		Stradling, Dale Strathy, Dave		22 G 34 G		Prosser, Wash. Seattle, Wash.	Shorecrest HS
Perkins, Nate	1986, 87, 88, 89			Hayward, Calif.	Hayward HS '84	Stromer, Bob		43 F		Pasco, Wash.Smith	SHOLECLESCLIS
Perrault, Jack	1942, 43, 44, 45	F	6-2	Toppenish, Wash.	,	Stuckey, Rodney		3 G		Kent, Wash.	Kentwood HS '04
Perry, Jack	2018, 19, 20, 21	11 G	6-2	Melbourne, Australia	Camberwell Grammar Sch. '16	Sullivan, Brian	1988, 89, 90, 91	14 G	6-4	Concord, Calif.	Clayton Valley HS '87
Petersen, Wayne (Sco		14 G	6-2	Richmond, Calif.	El Cerrito HS	Sutphin, Dan	1960, 61	C	6-4	Sunnyside, Wash.	
Peterson, Tom Picard, Bob	1985 1973	22 W 52 F		Spokane, Wash. Omak, Wash.	Shadle Park HS	Swank, Forest Swanwick, Rick	1921 1993, 94	42 C	6 10	Mission Violo Calif	Trabuco Hills HS '89/
Pickering, Jack	1924	JZ 1	0-5	Olliak, Wasii.		Swallwick, Nick	1990, 94	42 C	0-10	Mission Viejo, Calif.	Rancho Santiago JC, Calif.
Pierson, William	1930					Tarabochia, Jim	1966	51 G	/P 6-3	Seattle, Wash.	rtanono ountiago oo, ouni
Piper, Matt	1981, 82, 83, 85		6-6	Roy, Wash.	Bethel HS	Taylor, Jerry			6-5	Phoenix, Ariz.	Phoenix HS '80
Polanco, Richard		5 F	6-8	Dominican Rep.	Army-Navy Academy '17	Taylor, Michael			6-4	Brewster, Wash.	Brewster HS '06
Polk, Dave Porter, Curtis		40 C 32 G/I		Vancouver, Wash. Richmond, Calif.	Hudson's Bay El Cerrito HS '92/Dixie JC	Taylor, Shannon Thacker, Mike			6-3	Fresno, Calif. Spokane, Wash.	Bullard HS '95/Ventura JC Central Valley HS
Porter, Gene	1935, 37	JZ 0/1	0-0	McIlliona, Calli.	Li Gerrito 113 92/Dixie 30	Thompson, Brett		22 G		Davenport, Iowa	Bettendorf HS '91/Black Hawk CC
Pounds, Dave	1966, 67, 69, 70	50 F	6-8	Seattle, Wash.	Cleveland HS	Thompson, David		40 C		Milwaukie, Ore.	LeSalle HS '83
Price, Ethan	2022	10 F	6-10		lpswich BB Academy-Copleston HS 21	Thorington, Gene	1939				
Quinto, Marco	1999, 00, 01, 02	13 F	6-6	Bellevue, Wash.	Interlake HS '98	Tritle, Vern	,	23 C	6-4	Leavenworth, Wash.	
Raappana, Roy (Rip Randa, John	1985, 86	54 C	6-8	Surrey, B.C.	North Surrey HS '81/NIC	Trygstad, Greg Turner III, Eddie	1990 1997	53 C	/F 6-8	Pomona, Calif.	Claremont HS '96
Rapp, Ben	1930	010	0 0	ourroy, b.o.	Tional carroy flor cliffing	Tutton, Jim		10 G		Spokane, Wash.	
Ray, Cleodis	1969	54 C	6-7	Argo, III.	Casper Wyoming JC	Tyrell, Tom	1948			, ,	
Rebensdorf, Phil	1934, 35, 36					Ulowetz, Ed	1938, 39, 40, 41			Otis Orchards, Wash	
Reed Reed, Terry	1927 1977, 78, 79, 80	1/ C	5 10	Tacoma, Wash.	Wilson HS	Urquhart, Ron Valentine, Benny		21 G	5-11 5-7	Hoquiam, Wash. Omaha, Neb.	Omaha Central '05/Texas Tech
Reid, Kyle	. , ., .,	23 F	6-8	Los Angeles, Calif.	Bishop Montgomery HS '11/LATT	Veach, Dale	1948	5 6	i 5-1	Offidita, INED.	Offiana Central 05/ fexas fecti
Reinland, Jeff	1983, 84		6-2	Pomeroy, Wash.	Pomeroy HS '80	Venters, Steele		2 G	/F 6-7	Ellensburg, Wash.	Ellensburg HS '19
Reuter, Thomas	2013, 14	13 F			Theodor-Heuss Gym. HS '11	Von Hofe, Felix	2014, 15, 16, 17				Wesley College '12/AIS
Revak, Tony	1980	30 G		Hines, Ore.	University of Wyoming	Vulikic, Luka		13 G		Belgrade, Serbia	Svetozar Markovic Jagodina HS
Reynolds, Bobby Reynolds, Ed	1978 1941	12 PG 9 F	6-4	Colo. Springs, Colo. Spokane, Wash.	wasson HS	Wade, John Walker	1981, 82 1937	24 F	6-6	San Francisco, Calif.	Woodrow Wilson HS
Richardson, Ed		4 F	6-7	Chicago, III.	Simeon Voc. HS '91/Lon Morris JC	Walker, Darrell		20 G	6-0	Marysville, Wash.	Marys-Pilchuck HS '94/Everett CC
Richmond, Anthony	1990, 91, 92	34 F	6-7	Seattle, Wash.	Roosevelt HS '88	Washington, Sir	2015, 16, 17, 18	4 G	6-3	Las Vegas, Nevada	Clark HS '13
Rideout, D'mitri		3 G			Narbonne HS '91/Ventura Col.	Wasmund, Carl	1931, 32, 33				
Ridnour, Rob Risper, Derek	1975, 76 2006, 07		6-1 6-8	Spokane, Wash.	Shadle Park HS/Spokane CC Canyon Springs HS '03/SCC	Wasmund, Richard Waters, Ed	1931, 32, 33 1974, 75, 76, 77	12 0	6.2	Los Angeles, Calif.	
Roberts, Gary	1958, 59, 60, 61	711	0-0	Morerio valley, Calii.	Carryon opinings no 00/000	Watson, Rob			/F 6-3	Spokane, Wash	Lewis & Clark HS
Roberts, Vic	1959, 60					Wearne, Michael			6-2	Croydon, Australia	Box Hill HS '15
Robertson, Tyler	2020, 21	15 G/I			Box Hill Senior Secondary '19	Webb, Joe			6-1	Federal Way, Wash.	Federal Way HS
Roffler, Dean Roffler, Jack	1950, 51, 52, 53 1944, 45, 46	21 G F	5-8	Pine City, Wash. Pine City, Minn.		Werner, Frank West, Harold	1957 1927, 28	30 C	6-6	Spokane, Wash.	
Rouse, Casson		5 G	6-2	Lacey, Wash.	Timberline HS '18	West, Leonard (Pink)					
Rutherford, Paul		42 C	6-8	Reno, Nev.	Wooster HS '80	West, Mell	1935, 36				
Sale, Clyde (Chic) Sattler, Kevin		42 C/F	= 6 <sub>-</sub> 8	Spokane, Wash.	Gonzaga Prep '83/Spokane CC	Westrick, Vern White, Chris	1953, 60 1998, 99, 00, 01	21 F	6-9	Phoenix, Ariz,	Brophy Prep HS '97
Savage, Jim	1977, 78, 79	30 F	6-6	Port Orchard, Wash.		White, Vic	1978, 79	34 F		Colorado Springs, Colo.	Harrison HS
Scheffler, Tim		1 G		Lovell, Wyo.	Lovell HS '03/Northwest JC	Whitehill, Pat	1948, 49, 50, 51			Goldendale, Wash.	
Schereer, G.	1936		- 0			Widman, Ben		44 C		Rosalia, WA	Rosalia HS
Schmidt, Wayne Schorzman, Herman	1945 1937		5-8	Twisp, Wash.		Winford, Kevin Wiese, Mark	2010, 11, 12, 13 1986, 87	44 G		Anchorage, Alaska Anaheim, Calif.	Bartlett HS '08 Magnolia HS '84
Schreck, Carl	1939, 40					Wiley, Jacob			6-7	Newport, Wash.	Newport HS '12/UM/LCSC
Schuter, Randy	1973			Chula Vista, Calif.	Southwestern JC	Williams	1955			•	•
Scott, Karim		42 F		Fresno, Calif.	Westmoor HS '94/CCSF	Williams, Deon		5 G			Verbum Dei HS '96
Sebree, Brad Seiferth, Martin	1993, 94 2013, 14	12 PG 12 F		Kokomo, Ind. Berlin, Germany	Kokomo HS '90/Northwest Wyo. CC Max Taut School '10/Oregon	Williams, George Williams, Joe	1966, 67 1968		6-2	Reardan, Wash. Waukon, Iowa	
Seil, Mark	1972, 74	34 G/I		Issaguah, Wash.	Issaguah HS	Williams, Kellen		34 F		Seattle, Wash.	Franklin HS '03/Highline CC
Sharp, Ralph		13 G		St. John, Wash.		Williams, T.J.		30 F		Lake Stevens, Wa.	L. Stevens HS '98/Edmonds CC
Sherwood, Dan		28 G		Coulee Dam, Wash.		Wilson, Carren		3 G	6-2	Portland, Ore.	Jefferson HS '90/Colorado State
Sims, Al Sims, Mike	1968, 69 1996, 97, 98	30 F 23 F		Bryan, Texas Federal Way, Wash.	Columbia Basin, Big Bend CC	Womach, Raymond Wood, Dave	l 1930 1967				
Sledz, Uli	1979. 80	50 C	7-0	Gelsenkirchen, Germ		Woods, Alex		52 G	6-4	Spokane, Wash.	
Small, William	1978	42 G	6-5	Chicago Heights, III.	.o.m. o. maogto	Woods, Lowell	1963	02 0		oponano, rraom	
Smith, Adolphe	1926, 27			D 0.1	M/	Woodward, Bob	1012				
Smith, Allen		12 G		Denver, Colo.	Washington HS '88	Woodworth, Jim Wortham, Rachi	1943	20 0	E 10	Tacoma, Wash.	Essa HC '00/Tasama Wash CC
Smith, Deuce Smith, Donald	2005, 06 1993, 94	10 G 22 G		Oakland, Calif. Los Angeles, Calif.	Oakland Tech '02/Tyler JC Crenshaw HS '89/Santa Monica JC	Wright, Walter	2004, 05 1953	20 6	J-10	iacoma, vvaSII.	Foss HS '00/Tacoma Wash CC
Smith, Gerald	1922	0	J 2	go.oo, oani.		Wynstra, Henry	1921				
Smith, Gregg		42 C	6-10	Cottage Grove, Ore.	Cottage Grove HS '99/NDSU	Wynstra, Stanley	1922, 23, 24			B # 1.5	
Smith, Robert	1937, 38, 39, 40	0	6.2	Soloh Wash		Zumwalt, Neal	2006, 07	23 G	6-3	Portland, Ore.	Lincoln HS '03/Northeastern JC
Smith, Tom Snow, Alvin	1943, 45 2001, 02, 03, 04		6-3 F 6-2	Selah, Wash. Seattle, Wash.	Franklin HS '00						
Snyder, Roy	1923	J_ 0/1		osamo, rrasii.							
Soto, Mario	2017	42 G		Irvine, Calif.	Saddleback Val. Chr. HS '14/Concordia						
Speer, Jim	1955	23 G		Henderson, Colo.	Caphy HS '97/Claskamas CC						
Stahl, David Stannard, Gerald	1990, 91 1930	33 G	0-7	Oregon City, Ore.	Canby HS '87/Clackamas CC						
Stanojevic, Milan	2008, 09	30 G		Subotica, Serbia	HS of Econ. '05/Northwest Col.						
State, Jack	1965, 66	45 G/I	₽6-8	Spokane, Wash.							



### Alvin Snow Becomes Newest Legend Voted Into Hall of Fame

Groundbreaking former Eagle men's basketball player **ALVIN SNOW** became a member of the Eastern Athletics Hall of Fame in ceremonies which took place on Sept. 22, 2018, at EWU. He was Eastern's first basketball All-American at the NCAA Division I level – and the school's first Big Sky Conference MVP in the sport.

"Alvin was the first guy to buy into what we were doing here," said former EWU head caoch **RAY GIACOLETTI** of the four seasons they spent together at EWU from 2000-2004. "He was a mainstay here, and was kind of the heart and soul of our team. His versatility and all the things he contributed is what separated him from other players and earned him the honors he received."

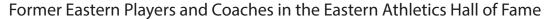
Bringing an incredible competitive fire and drive with him from Franklin High School in Seattle, Wash., Snow helped Eastern win 69 games with a NIT appearance in 2003 followed by the school's first Big Sky Conference Tournament title and NCAA Tournament berth in 2004. He had 1,396 points, 212 steals and 318 assists in 118 games as an Eagle and was one of just 17 players in league history (now 20) to win first team All-Big Sky honors three seasons. He was the league's MVP in 2004 when he earned honorable mention All-America honors, and was also the Big Sky 2002 Defensive Player of the Year.

"My time at Eastern was amazing," Snow said "On an individual, personal level, I had to learn to play the game a little differently than where I came from. So that prepared me for the professional level. And I'm grateful for that."

He played professionally for more than 10 years, and he works in Seattle is a player representative for Worldwide Sports Management. His mission is to carry out the tradition of his hometown and home state, while finding unique ways to help

kids and adults alike to push for greatness and elevate themselves and each other. He currently represents several former Big Sky players, including former Eagle Jacob Wiley, who played for the Brooklyn Nets of the NBA and the Long Island Nets of the NBA G League in 2017-18.

Snow credits his mother, Sherri Charleston, for being his inspiration throughout his life on and off the basketball court. Plus, he calls his son, Christian Snow, his motivation to "work daily towards becoming the greatest version of myself that I can."



Randy Buss (Athlete/Basketball) . . . Inducted Oct. 10, 2015.

Holt Brewer (Athlete/Track-Basketball) . . . Inducted Oct. 1, 2011.

Ron Cox (Athlete/Basketball) . . . Inducted Feb. 21, 1998. He was presented for induction by Ron Raver (former Eastern assistant basketball coach).

Dick Edwards (Athlete/Basketball) . . . Inducted Oct. 1, 2005.

Dick Eicher (Athlete/Basketball) . . . Inducted Feb. 21, 1998. He was presented for induction by Pat Whitehill (Eastern teammate of Eicher).

George Gablehouse (Athlete/Basketball and Contributor) . . . Inducted Oct. 10, 2009.

Wayne Gilman (Contributor and Athlete/Basketball) . . . Inducted Sept. 27, 2003. He was presented posthumously for induction by Don Van Lierop (former assistant under Gilman), and his wife Susan accepted on his behalf.

Gary Glasgow (Athlete/Baseball-Basketball & Contributor) . . . Inducted Oct. 10, 2015.

Jerry Krause (Contributor and Coach) . . . Inducted Oct. 1, 2005.

Irv Leifer (Athlete/Basketball) . . . Inducted in inaugural class on Oct. 5, 1996. He was presented for induction by Jack "Rabbit" Roffler (Eastern teammate of Leifer), and his brother, Clyde Leifer, accepted on his behalf.

Ronn McMahon (Athlete/Basketball) . . . Inducted Sept. 30, 2017

Jack Perrault (Athlete/Basketball) . . . Inducted Oct. 4, 2014

Ron Raver (Contributor and Coach/Tennis-Basketball Assistant) . . . Inducted Sept. 22, 2001. He was presented for induction by H. George Frederickson (former EWU president).

Red Reese (Coach/Basketball-Football-Track) . . . Inducted posthumously in the inaugural class on Oct. 5, 1996. He was presented for induction by John Lothspeich (Eastern player under Reese), and his son, John Reese, accepted on his behalf.

Jack "Rabbit" Roffler (Athlete/Basketball & Contributor) . . . Inducted Oct. 1, 2011.

Alvin Snow (Athlete/Basketball) . . . Inducted Sept. 22, 2018.

Ed Waters (Athlete/Basketball and Contributor) . . . Inducted Oct. 1, 2016.

Pat Whitehill (Athlete/Basketball-Track and Contributor) . . . Inducted Sept. 22, 2001. He was presented for induction by Ray Conrad (his Eastern roommate and teammate).

1945-46 Men's Basketball (Coach Red Reese)... The team finished 31-4, including a school record 27-game winning streak versus collegiate competition as Eastern won two games in the NAIA Tournament before falling to Pepperdine 46-42 in the quarterfinals. The team was presented for induction in 2003 by team member Jack "Rabbit" Roffler.

1949-50 Men's Basketball (Coach Red Reese) . . . When he retired, Red Reese called his 1949-50 team "my best basketball club." Eastern won its first Evergreen Conference title in the second year of the league's existence, finishing with a 13-1 record and 23-7 overall mark. The team was inducted on Oct. 1, 2011.

1976-77 Men's Basketball (Coach Jerry Krause) . . . The "Screamin' Eagles" had a historic 25-4 season under Hall of Fame Coach Jerry Krause and Hall of Fame players Ron Cox and Ed Waters, winning the Evergreen Conference title and coming a win away from a berth in the NAIA Tournament. The team was inducted on Oct. 1, 2016.

Also, John Lothspeich was honored on Sept. 29, 2007, with the first-ever EWU Athletics Hall of Fame Service and Contribution Award. Dick Hannan was honored in 2018.

# 2016-17 Eastern Washington University Men's

# Basketball

- 2016 CBI SECOND ROUND
- 2015 NCAA TOURNAMENT





