





BELMONT 20-20 (7-8 MVC) USI 16-24 (6-9 OVC)

APRIL 23 EVANSVILLE, IND. | USI BASEBALL FIELD

STORYLINES

PROBABLE STARTING PITCHERS

<u>Friday</u>

Belmont - Caleb Guisewite (Jr. / RHP): 1-0, 7 APP, 1 GS, 6.35 ERA, 11.1 IP, 5 K, 4 BB <u>USI</u> - Peyton Brown (Jr. / RHP): 0-1, 12 APP, 6 GS, 7.88 ERA, 24 IP, 20 K, 17 BB

SCOUTING REPORT: SOUTHERN INDIANA SCREAMING EAGLES

- USI is 16-24 in their second season as a member of the Ohio Valley Conference.
- Ren Tachioka leads the team with a .371 batting average in 30 games.
- Jack Ellis leads the team with seven home runs and is tied for second in RBI (24).
- Terrick Thompson-Allen leads the team with 18 multi-hit games.
- Head coach Tracy Archuleta is 560-375 in 18 years as the Screaming Eagles' skipper.

LAST SEASON'S MEETING

- The Bruins won last year's meeting on March 21st at E.S. Rose Park 6-3.
- Belmont scored three runs in the bottom of the eighth inning to secure the victory.
- Max Jones delivered a clutch single in the eighth that brought home two runs.
- Jeff Clarke had two hits in the game including a double.
- Jett Thielke picked up his third win of the season behind his three innings of work. He allowed two runs on three hits with five strikeouts.
- The Screaming Eagles stranded 11 runners on base in the game.

SOCIAL MEDIA







@belmontbaseball







SCHEDULE

FEBRUARY (6

16 17	EASTERN MICHIGAN	W, 4-3 W, 3-2
20	North Alabama	
23	#21 South Carolina	L, 1-8
24	#21 South Carolina	W, 11-2
25	#21 South Carolina	L, 1-12 / 8 inn.
27	Tennessee Tech	W, 9-8
	17 18 20 23 24 25	17 EASTERN MICHIGAN 18 EASTERN MICHIGAN (DH) 20 North Alabama 23 #21 South Carolina 24 #21 South Carolina 25 #21 South Carolina

MARCH (9-10)

111-11		(9-10)	
Friday	1	LITTLE ROCK	L, 1-2 / 10 inn.
Saturday	2	LITTLE ROCK	L, 3-5 / 14 inn.
Sunday	3	LITTLE ROCK	W, 6-2
Tuesday	5	LIPSCOMB	POSTPONED
Wednesday	6	KENNESAW STATE	L, 2-15 / 7 inn.
Friday	8	UAB	W, 9-6
Saturday	9	UAB	W, 11-3
Sunday	10	UAB	L, 3-7
Wednesday	13	UT MARTIN	W, 3-2
Friday	15	Indiana	W, 9-3
Saturday	16	Indiana	L, 10-15
Sunday	17	Indiana	L, 7-15
Tuesday	. 19	#3 Vanderbilt^	L, 1-3
Friday	22	UIC*	L, 6-8
Saturday	23	UIC*	W, 4-3
Sunday	24	UIC*	L, 4-7
Tuesday	26	#16 Alabama ^	L, 3-6
Thursday	28	Murray State*	W, 15-4
Friday	29	Murray State*	W, 14-4
Saturday	.30	Murray State*	W, 13-7

APRIL (5-7)

		(/		
Wednesda	y. 3	Lipscomb		W, 9-5
Friday	5	EVANSVILLE*		L, 2-3
Saturday	6	EVANSVILLE*		L, 3-8
Sunday	7	EVANSVILLE*		W, 12-0 / 7 inn.
Tuesday	9	AUSTIN PEAY		L, 5-13
Friday	12	Valparaiso*		W, 9-2
Saturday	13	Valparaiso*		L, 9-10
Sunday	14	Valparaiso*		W, 15-8
Tuesday	16	NORTH ALABAMA		W, 15-9
Friday	19	SOUTHERN ILLINOIS*		L, 6-7
Saturday	20	SOUTHERN ILLINOIS*		L, 3-7
Sunday	21	SOUTHERN ILLINOIS*		L, 1-11
Tuesday	23	Southern Indiana	6.pm.	USI Baseball Field
Friday	26	BRADLEY*	4 pm	E.S. Rose Park
Saturday	27	BRADLEY*	2 pm	E.S. Rose Park
Sunday	28	BRADLEY*	1 pm.	E.S. Rose Park

MAY

Friday	3	#25 Indiana State	* 5:30 pm	Bob Warn Field
Saturday	4	#25 Indiana State	* 1.pm	Bob Warn Field
Sunday	5	#25 Indiana State	* 12.pm	Bob Warn Field
Tuesday	7	Austin Peay	6.pm	Raymond C. Hand Park
Friday	10	MISSOURI STATE	* 4 pm	E.S. Rose Park
Saturday	11	MISSOURI STATE	* 2 pm	E.S. Rose Park
Sunday	12	MISSOURI STATE	* 1.pm	E.S. Rose Park
Tuesday	14	#3 Tennessee	4.pm	Lindsey Nelson Stadium
Thursday	16	Illinois State*	5 pm	Duffy Bass Field
Friday	17	Illinois State*	3.pm	Duffy Bass Field
Saturday	18	Illinois State*	1.pm	Duffy Bass Field
	21-26	MVC Tournament		Evansville, Indiana

- *- denotes Missouri Valley Conference games
- ^- denotes neutral site game

CAPS and bold-Home Games at Rose Park
ALL TIMES LISTED IN CENTRAL STANDARD TIME
All rankings are from D1Baseball.com at time of game

GENERAL INFORMATION

School	Belmont University
Location	Nashville, Tenn.
Founded	1890
Enrollment	8,532
Nickname	Bruins
Colors	Navy Blue, Red, and White
Affiliation	NCAA Division I
Conference	Missouri Valley Conference
President	Dr. Gregory Jones
Athletics Director	Scott Corley
Home Field	E.S. Rose Park
Capacity	500
Website	www.belmontbruins.com
Twitter	@BelmontBaseball
Instagram	@BelmontBaseball

TEAM HISTORY

2023 Overall Record	27-33
2023 MVC Record	10-17 (7th)
2023 Postseason	2-2
First Year of Program	1953 (1998 D1)
Conference Championships	3 (ASUN (2x), OVC)
Players in MLB Draft	43

ROSTER INFORMATION

Starting Position Players Retu	Irning/Lost	9/0
Starting Pitchers Returning/L	ost	3/1
Letterwinners Returning/Lost		26/6
Newcomers	8 (4 Freshmen, 4 Trans	fers)

COACHING STAFF

Head Coach	Dave Jarvis
Record at Belmont	757-698-2 (27th season)
Overall Record	1,081-850-2 (42nd season)
Asst. Head Coach/Pitching	A.J. Gaura (3rd season)
Asst. Coach / Recruiting Coord	. Jason Stein (1st season,
	9th overall at BU)
Director of Baseball Operations	Connor Sherwood
Director of Video and Analytics	Nathanel Rorie
Athletic Trainer	Prock Dottor

MEDIA RELATIONS

Baseball Contact	Carter Gledhill
Syverson's Email	carter.gledhill@bruins.belmont.edu
Gledhill's Cell Phone	847-313-8229
Media Relations Fax	(615) 460-5584
Mailing Address	Belmont Office of Athletics
	Athletic Media Relations
	1900 Belmont Blvd.
	Nashville, TN 37212

SERIES RECAP VS. SOUTHERN ILLINIOS (APRIL 19-21)

The Bruins were swept at home by the Salukis. It was the first time Belmont was swept in a three-game series since May 5-7, 2023 vs. UIC

- Jack Rando led the Bruins with five hits in 14 at-bats.
- Brodey Heaton had three RBI and drew a team-high six walks
- Landon Godsey posted a .375 batting average (3-for-8).
- Cade Granzow made two relief appearances.
- Will Pryor struck out 10 batters in five innings in his start on April 19. It was the most strikeouts for Pryor in a start since his 11 recorded on March 1 vs. Little Rock.
- The Bruins didn't hit a home run in three games. The Bruins were outhit 25-10 and posted a .230 team batting average.

BRUIN BULLETS

- Caleb Guisewite will make his second career start Tuesday against Southern Indiana. The junior made his first career start last week on April 16th vs. North Alabama. He tossed five innings, al-lowed six hits and three runs (two earned), recorded three strikeouts and walked no Lions.
- Brodey Heaton keeps his eyes set on becoming the program's all-time RBI leader. His 202 career RBI are the second most in program history. He needs 10 RBI to surpass Derek Wiley's ('09) 212 career RBI.
- Mason Landers leads the Bruins in hits (55), home runs (14), RBI (45) and slugging percentage (.669). Landers finds himself on the MVC statistical leaderboard in several categories. He ranks third in hits and RBI, tied for third in home runs and seventh in slugging percentage.
- Belmont has the best road record in the MVC (10-5, .667).
- The Bruins are batting .306 as a team on the road this season. Landers leads the team with a .463 batting average, 10 home runs and 32 RBI in 15 road games. Three other Bruins are batting above .300 away from E.S. Rose Park: Landon Godsey (.352), Sam Slaughter (.350) and Brodey Heaton (.333).
- Blake Barton and Jack Rando lead the Bruins with 16 hits in their last 10 games. The duo has combined for seven doubles, 20 RBI, and seven bases.
- Heaton has drawn a team-high 23 walks with 10 coming in his last 10 games.

GAME RECAP VS. NORTH ALABAMA (APRIL 16)

Belmont defeated North Alabama 15-9. The Bruins completed the season sweep over the Lions.

- Jack Rando had the best game of his career. The senior went 4-for-5 with two doubles, a triple, a two-run home run, four runs, and five RBI. He fell a single shy of the first cycle in program history. Rando doubled in the fourth, homered in the sixth, tripled in the seventh and doubled again in the eighth.
- Brodey Heaton recorded his second four-hit game of the season. Heaton hit a single, two doubles, and a two-run home run. He ended the night with four RBI.
- Sam Slaughter went 2-for-5 with a double and scored twice.
- Mason Landers' two-hit night extends his hit streak to 20 games.
- Blake Barton went 3-for-4 with two RBI and two runs.
- Michael Lareau had two hits and a home run.
- Caleb Guisewite made his first career start and earned the win. Guisewite allowed three runs, two earned, across five innings with three strikeouts.
- Ty Allen tossed a season-high three innings and fanned five Lions. His two earned runs were the first allowed this year.

SERIES RECAP VS. VALPARAISO (APRIL 12-14)

Belmont won the weekend series, 2-1, with wins on Friday and Sunday.

- Mason Landers finished the series with a .571 batting average, a 1.143 slugging percentage, and a .625 on-base percentage. Landers went 3-for-5 in Sunday's rubber match against Val-paraiso to extend his hit streak to 19 games.
- Blake Barton continues to thrive in the heart of the Belmont's lineup. The junior had eight hits during the week with six RBI
- Jeff Clarke hit three home runs in the series against Valparaiso with two in Saturday's game.
- Cade Granzow picked up the win in Friday's 9-2 win to improve to 3-1 on the season. Granzow tossed five innings in relief, allowed two hits, one earned run, and struck out six batters.

GAME RECAP VS. AUSTIN PEAY (APRIL 9)

Belont lost to Austin Peay 13-5.

- Blake Barton set a new career high with four hits. He drove in two runs as well.
- Pete Daniel, Landon Godsey, and Mason Landers recorded RBI
- Mason Landers extends his hit streak to 16 games.
- Caleb Guisewite threw a scoreless fourth inning with a strikeout.
- Ty Allen pitched two scoreless innings and allowed one hit.
- Hank Liss struck out two batters in a 1-2-3 ninth inning.

SERIES RECAP VS. EVANSVILLE (APRIL 5-7)

Evansville won the weekend series, 2-1.

- Michael Lareau and Blake Barton led the Bruins with four hits each in the series. Lareau set a season-high with three hits in Sunday's 12-0 win.
- Jack Rando hit two home runs in the series and knocked in four runs
- Joe Ruzicka threw a complete game shutout Sunday.
 Ruzicka allowed three hits and struck out three batters.
- Cade Granzow tossed four scoreless innings on April 5. He allowed two hits and struck out three hitters.

MVC HONORS FOR LANDERS

Mason Landers was named the MVC's Player of the Week for April 1. He dominated Murray State pitching, and helped the Bruins complete the road sweep. Landers posted a .462 batting average with a .500 on-base percentage. Landers led the team with three home runs, eight RBI, 15 total bases, and a 1.154 slugging percentage. Landers went 3-for-4 in Friday's 14-4 win, with two home runs, three runs, and four RBI. He capped off the series with another multi-hit game with two RBI, and a home run. He went 2-for-5 on Tuesday night with a triple against #16 Alabama. Landers was named the 44th third baseman in the D1Baseball top 50 third basemen Week Six ranking.

GAME RECAP VS. LIPSCOMB (APRIL 3)

Belmont defeated Lispcomb 9-5 in the Battle of the Boulevard.

- Blake Ciuffetelli earned his first win in a Belmont uniform.
 Ciuffetelli went four innings, allowed two runs on two hits, and tied his career-high with seven strikeouts. In his last three starts, Ciuffetelli has struck out 19 batters.
- Jack Rando went 2-for-4 with a grand slam in the second inning. It was the first Belmont grand slam since Blake Barton's on April 2, 2023, against Evansville.
- Mason Landers went 2-for-4 with two RBI and a solo home run. He now has 11 homers on the season.
- Sam Slaughter led off the game with a solo home run.

BRUINS BY POSITIONS

<u>C</u>

Blake Barton Heath Owen Kaden Wu Austin Krider Landon Godsey

INF

Brodey Heaton Sam Kirkpatrick Kaden Galason Max Jones Mason Landers Cade Rogers Pete Daniel Jack Rando Landon Godsey

LHP

Blake Ciuffetelli Jalen Borders Dominic Baratta Ethan Harden Phillip Pritchett **OF**

Michael Lareau Ty Allen Jeff Clarke Sam Slaughter Wyatt Fooks Max Blessinger Ethan Harden

RHP

Zach Hernandez Simon Tesh Caleb Guisewite Jordan Zuger Hank Liss Joe Ruzicka Jett Thielke Will Pryor Jake Timbes Bill Duby Cade Granzow Phillip Pritchett

NEWCOMERS

TRUE FRESHMEN (4)
Zach Hernandez
Ty Allen
Hank Liss

Pete Daniel

TRANSFERS (4)
Michael lareau
Blake Ciuffetelli
Landon Godsey
Bill Duby

CAPTAINS

Brodey Heaton Mason Landers Jalen Borders

TEAM COMPARISON

BELMONT	2024	NCAA RANK
20-20	W-L	RPI - 132
.266	AVG	202
368	н	135
.353	OB%	262
.435	SLG%	159
263	RUNS	145
67	2B	156
51	HR	78
47	SB	115
156	ВВ	219
6.18	ERA	167
7.9	K/9	196
5.41	BBA/9	217
.978	FLD	30
33	DP	36

NCAA Division I rank out of 295 teams)

OPPONENT COMPARISON

SIU	2024	NCAA RANK
16-24	W-L	
.278	AVG	
378	н	
.397	ОВ%	
.397	SLG%	
243	RUNS	
58	2B	
32	HR	
48	SB	
167	BB	
6.15	ERA	
8.26	K/9	
5.21	BBA/9	
.958	FLD	
32	DP	

NCAA Division I rank out of 295 teams

- Michael Lareau went 1-for-3 and scored twice.
- Jett Thielke returned to the bullpen for the Bruins. Thielke allowed one run
 on two hits, and fanned two Bisons in the fifth inning.
- Bill Duby and Hank Liss each tossed scoreless innings with a strikeout.
- Belmont improves to 36-22 all-time against Lipscomb.

SERIES RECAP VS. MURRAY STATE (MARCH 28-30)

- The Bruins swept Murray State on the road, to improve to 4-2 in MVC play.
 Belmont hit .407 as a team, scored 42 runs, totaled 51 hits, and smashed six home runs in the series.
- Sam Slaughter led the Bruins in the series with a team-high .533 batting average (8-for-15). He finished the series with six RBI.
- Brodey Heaton recorded his 226th career hit in his first at-bat during Thursday's game moving him to tenth all-time in career hits in program history. He finished the game with four hits and four RBI in the 15-4 victory. The first baseman went 7-for-14 with seven RBI during the series.
- Mason Landers continues to drive in runs for the Bruins. The senior led the team with eight RBI and three home runs, in the series against Murray State. Landers homered twice in Friday's 14-4 victory, and once in Saturday's series finale. He leads the team with ten home runs and 32 RBI on the season.
- Blake Barton led the team with ten hits in four games. He set a new career-high Saturday with four hits and scored three times.
- Will Pryor recorded another quality start on Thursday. The sophomore went six innings and struck out five Racers, as he improved his record to 3-1
- Dominic Baratta tossed a complete game in Friday's 14-4 win. Baratta allowed four runs and struck out five batters. Baratta is now 3-1 on the season.
- Cade Granzow struck out a career-high six batters in four shutout innings of relief work on Saturday.

GAME RECAP VS. #16 ALABAMA (MARCH 26)

Belmont lost to Alabama at Toyota Field, 6-3.

- Sam Slaughter hit a two-run home run.
- Blake Ciuffetelli went four innings, and allowed one run, on two hits. He set a new season-high and tied a career-high with seven strikeouts.
- Blake Barton led the Bruins at the plate with a season-high three hits.
- Mason Landers tripled.

TOP 25 OPPONENTS

Belmont plays five teams in the Top 25 rankings by D1baseball.com: #21 South Carolina (Feb. 23-25), #3 Vanderbilt (March 19), #16 Alabama (Mar. 26), #25 Indiana State (May 3-5) and #3 Tennessee (May 14). The Bruins are 1-4 this season against ranked opponents, after going 0-5 last season.

ARMY OF ARMS

Even with the departure of ace Andy Bean, the Bruins' pitching staff is setup for success in the 2024 season. Assistant head coach /pitching coach A.J. Gaura and the Bruins return 85% of their innings and strikeouts from last season. Belmont saw five different pitchers make five or more starts last season: Dominic Baratta (13), Joe Ruzicka (13), Jordan Zuger (11), Jalen Borders (5), and Will Pryor (4). The depth is similar in the bullpen, as Belmont returns key contributors Jett Thielke, Simon Tesh, and Jordan Zuger.

VETERAN LINEUP

Belmont returns all of their starting lineup and 92% of their at-bats from last year featuring seven seniors, led by first baseman Brodey Heaton. His power potential backed by 44 RBI and 10 home runs last season makes him Belmont's big-swing threat in the lineup. Belmont's most productive bat last season was in the hands of Mason Landers. The senior from Shelbyville, Tennessee led the team with a .277 batting average, 12 home runs, and 118 total bases.

WELCOME THE TRANSFERS

The Bruins welcome four transfers to the 2024 roster. Michael Lareau joins the Bruins after two seasons at Wabash Valley Community College. In 2023, he posted a .338 batting average, recorded 35 RBI, and totaled 51 runs. Lareau

^{*} leads MVC

[^] leads NCAA

^{*} leads ASUN

[^] leads NCAA

RETURNING BRUIN PRODUCTION

PCT OF INNINGS PITCHED RETURNING: 85.29% (447.1/524.2)

> PCT OF STRIKEOUTS RETURNING: 85.3% (418/483)

> > PCT OF HITS RETURNING: 93.28% (472/506)

PCT OF HOME RUNS RETURNING: 100% (49/49)

helped the Warriors to a 57-13 record and were runners-up in the NJCAA Division I World Series under a first-year head coach. Graduate student Blake Ciuffetelli reunites with former high school teammate Brodey Heaton, after spending four seasons at Southern Indiana. Last year, Ciuffetelli made 24 appearances and seven starts in the Screaming Eagles' inaugural Division I season. He set a new careerhigh with 48 strikeouts. Landon Godsey joins the Bruins after two years at Volunteer State Community College, in Gallatin, Tennessee. Godsey had a spectacular 2023 campaign at the plate hitting .368 in 55 games, including 68 hits, eight home runs, and 23 extra-base hits. The junior catcher/outfielder from Indianapolis busted on the scene with 31 hits in his first 22 games last season. Bill Duby is a graduate transfer from Western Kentucky, who joins the Bruins following a year away from baseball. Before his one season for the Hilltoppers in 2022, Duby pitched at Diablo Valley Community College for three seasons.

FRESH FACES

The Bruins add four freshmen to the roster for the 2024 season. Belmont adds a pair of position players, Ty Allen and Pete Daniel, and pitchers, Zach Hernandez and Hank Liss. Allen was a four-year varsity starter at Independence High School in Franklin, Tennessee. The twotime All-District and All-Midstate honoree recorded a .350 batting average, nine home runs, 24 doubles, and 76 RBI in his last two years of high school ball. He was selected by the Tennessee Baseball Coaches Association to represent Team Tennessee. Independence High School won both the district and regional championships twice during Allen's time, along with a state tournament appearance. Nashville native Pete Daniel was a two-time D-IIAA All-Region selection and multi-sport athlete at Ensworth High School (played varsity basketball). Righthanded pitcher Zach Hernandez, hailing from Fayetteville, Tennessee, attended Lincoln County High School. Hernandez earned All-District honors and helped Lincoln County secure a district championship. Hank Liss is the only freshman joining the Bruins from outside Tennessee. A native of Evanston, Illinois, Liss racked up an impressive resume at Evanston Township High School. He earned an IHSA All-

State selection, tossed three no-hitters, and helped the Wildkits win three conference and regional championships. Liss played travel ball for Top Tier North and led the pitching staff with the lowest ERA.

HOME GROWN

Fifteen Bruins hail from Tennessee: Zach Hernandez (Fayetteville), Simon Tesh (Knoxville), Sam Kirkpatrick (Franklin), Ty Allen (Franklin), Sam Slaughter (Symrna), Blake Barton (Franklin), Ethan Harden (Greenbrier), Jordan Zuger (Hendersonville), Will Pryor (Whitwell), Mason Landers (Shelbyville), Jake Timbes (Kingsport), Pete Daniel (Nashville), Jack Rando (Brentwood), and Cade Granzow (Franklin).

THE LEGEND OF JARVIS

Head coach Dave Jarvis enters his 27th season at the helm of the Belmont Baseball program. Jarvis is one of 16 active Division I coaches to record more than 700 career wins at their current university. He became the winningest coach in program history back in 2021 thanks to a pair of doubleheader wins on April 17 against Murray State. He passed Belmont legend Dave Whitten (1969-1997) for the all-time wins total in program history with 737 wins. With an 11-1 win over Middle Tennessee on Feb. 23, 2022 Dave Jarvis recorded his 1,000th career win (324 at Three Rivers College, 676 at Belmont). With an 8-2 win over Evansville on April 26, 2022, Jarvis notched his 700th win at Belmont, one of only 16 active coaches with 700+ Division I wins at their current school.

BRUIN ON THE WORLD STAGE

Former Belmont catcher Jamie Ritchie (2012-2014) was selected to Great Britain's national team roster for the 2023 World Baseball Classic, becoming the first Bruin to participate in the event. Ritchie has played for eight seasons in the minor leagues after being drafted in the 13th round of the 2014 MLB First-Year Player Draft by the Houston Astros. This past offseason, Ritchie signed a minor league deal with the Toronto Blue Jays.

BELMONT'S MLB CHAMPION

Former Belmont Baseball All-American Matt Beaty ('15) became the first Bruin alum to win a World Series title when he was a member of the Los Angeles Dodgers in 2020. The Dresden, Tenn. native is the second Belmont alum to win a World Championship in professional sports, with former Belmont Basketball player Ian Clark winning an NBA Championship in 2017 as a member of the Golden State Warriors. Beaty became the first Belmont player to play in a Major League Baseball game since Dwight Bernard in 1978, making his Major League debut on April 30, 2019. Beaty played for the San Diego Padres in 2022 and signed with the Kansas City Royals on January 10, 2023.

SINGING STARS

Not only has Belmont alumni made its name in the professional baseball ranks, but they have shined as stars off the field. Florida Georgia Line's Brian Kelley pitched for the Bruins from 2008-09, compiling 109 strikeouts. Judah Akers, the lead singer of Judah & The Lion, earned All-Atlantic Sun honors and was named the 2012 Atlantic Sun Tournament MVP to help Belmont to its second straight NCAA Tournament. Judah & The Lion performed on February 23 for Belmont's Homecoming.

FROM HERE TO ANYWHERE

Several of Belmont Baseball's alumni have gone onto success in coaching. Vanderbilt Football's head coach Clark Lea was a member of the Bruins in 2002, hitting .400 in his lone season. Packy Elkins now serves as the run production coach for the St. Louis Cardinals, where he played at Belmont from 2007-10 and hit .327 in his senior season. Grace Christian Academy's Brad Myers was inducted into the Tennessee Baseball Coaches Association Hall of Fame in January 2022. He played for Belmont from 1989-92.

2024 BELMONT BRUINS BASEBALL ROSTER



No.	Name	Pos.	B/T	Ht	Wt	CI	Hometown (Last S		
1	Michael Lareau	OF	L/L	6-3	200	R-SO	Allen Park, MI (Wabash		
2	Brodey Heaton	INF	R/R	6-5	265	GR	Newburgh, IN (Castle HS)		
3	Zach Hernandez	RHP	R/R	6-2	190	FR	Fayetteville, TN (Lincoln County HS)		
4	Simon Tesh	RHP	R/R	6-4	220	SO	Knoxville, TN (Christia		
5	Sam Kirkpatrick	INF	R/R	5-10	195	SR	Franklin, TN (Holy Cro	ss)	
6	Kaden Galason	INF	R/R	6-0	175	SO	Kathleen, GA (Houstor	n County HS)	
7	Ty Allen	OF	R/R	5-10	180	FR	Franklin, TN (Independ	lence HS)	
3	Jeff Clarke	OF	L/R	6-1	190	SR	Irving, TX (Fort Scott C	CC)	
)	Sam Slaughter	OF	L/R	6-1	200	SR	Smyrna, TN (Calhoun	CC)	
10	Blake Barton	С	R/R	6-0	190	JR	Franklin, TN (Grace Ch	ristian Academy)	
13	Ethan Harden	P/OF	R/L	6-0	180	R-SO	Franklin, TN (Battle Gr	ound Academy)	
14	Caleb Guisewite	RHP	R/R	6-2	205	JR	Greenbrier, TN (White	House Heritage HS)	
15	Max Jones	INF	R/R	6-2	210	SR	Pekin, IL (Illinois Centi		
17	Heath Owen	С	R/R	6-0	180	SO	Marietta, GA (Pope HS		
20	Wyatt Fooks	OF	R/R	6-0	195	R-FR	Hoschton, GA (Mounta		
22	Blake Ciuffetelli	LHP	R/L	5-11	185	GR	Newburgh, IN (Souther	-	
23	Jordan Zuger	RHP	R/R	6-3	205	JR	Hendersonville, TN (He		
24	Hank Liss	RHP	R/R	6-0	180	FR	Evanston, IL (Evanstor	•	
25	Joe Ruzicka	RHP	R/R	6-3	180	SO	Webster Groves, MO (• ,	
26	Jett Thielke	RHP	R/R	6-6	215	R-SR	Suamico, WI (Madison		
27	Will Pryor	RHP	R/R	6-2	205	SO	Whitwell, TN (Marion C	• ,	
28	Kaden Wu	C	R/R	5-11	200	R-FR	Mercer Island, WA (Me	* '	
29	Mason Landers	INF	R/R	6-1	195	SR	Shelbyville, TN (Shelby		
30	Landon Godsey	C/IF	R/R	6-0	190	JR	Indianapolis, IN (Volunteer State CC)		
31	Jake Timbes	RHP	R/R	6-2	165	SO	Kingsport, TN (Dobyns Bennett HS)		
32	Jalen Borders	LHP	R/L	6-7	240	R-SR	Alexandria, AL (Alexandria HS)		
33	Max Blessinger	OF	R/R	5-11	190	SR	La Crescenta, CA (Pasadena City College)		
34	Cade Rogers	INF	R/R	6-0	210	R-JR	Jonesboro, AR (Valley View HS)		
35	Bill Duby	RHP	R/R	6-3	200	GR	Orinda, CA (Western K		
36	Dominic Baratta	LHP	L/L	6-0	200	R-SR	Dunedin, FL (Eastern F		
37	Pete Daniel	INF	R/R	6-3	180	FR	Nashville, TN (Enswor	• ,	
39	Jack Rando	INF	R/R	5-8	175	SR	Brentwood, TN (Brenty	•	
10	Cade Granzow	RHP	R/R	6-3	225	JR	Franklin, TN (Auburn)	1000110)	
11	Austin Krider	C	R/R	5-9	170	R-JR		orida HS of Advanced Tec	
14	Philip Pritchett	LHP	L/L	6-1	190	R-FR	Indianapolis, IN (Frank		
	Coach:						Pronunciati	•	
			Jarvis (2			#6	Kaden Galason	GAL-uh-sun	
	lead Coach:		aura (3rd		•	#14	Caleb Guisewite	GUYS-white	
	ant Coach:		Stein (1		•	#20	Wyatt Fooks	rhymes with "books"	
Assista	ant Coach:	Will C	raig (1st	season)		#22	Blake Ciuffetelli	CHEW-fuh-tell-e	
						#23	Jordan Zuger	ZOO-ger	
Dir. of	Operations:	Conno	or Sherw	ood		#25	Joe Ruzicka	Rue-ZISS-kah	
	Video and Analytics:	Natha	nael Ror	ie		#26	Jett Thielke	TILL-key	
Athletic Trainer:		Brock Potter		#31	Jake Timbes	Tims			
	Relations:		Gledhill			#33	Max Blessinger	BLESS-in-jer	
viculd I	iveidii0119.	Carter	Giedrilli			#35 #26	Bill Duby	DUE-BEE	
Ca-4-	of Courtou Cloalbill of a	aladbill	huules b -	lmort!		#36 #40	Dominic Baratta Cade Granzow	Buh-ROT-uh	
Conta	ct Carter Gledhill at carter	•		iinont.ed	и	#40 #41	Austin Krider	Gran-zo CRY-dur	
	or 847-313-8229 for a	II media re	equests.			AHC	A.J. Gaura	GORE-uh	
						AC	Jason Stein	STEEN	



RADIO/TV ROSTER



Chase Katafias R-So. • OF • 6-3 Allen Park, Mich.



Brodey Heaton Gr. • INF • 6-5



Zach Hernandez Fr. • RHP • 6-2 Newburgh, Ind. Fayetteville, Tenn.



Tesh So. • RHP • 6-4 Knoxville, Tenn.

Simon



Sam Kirkpatrick Sr. • INF • 5-10 Franklin, Tenn.



Kaden Galason Fr. • INF • 6-0 Kathleen, Ga.



Allen Fr. • OF • 5-10 Franklin, Tenn.



Jeff Clarke Sr. • OF • 6-1 Irving, Texas



Slam Slaughter Sr. • OF • 6-1 Smryna, Tenn.



Barton Franklin, Tenn.



Harden Jr. • C • 6-0 R-So. • P/OF • 6-0 Franklin, Tenn.



Caleb Guisewite Jr. • RHP • 6-2 Greenbrier, Tenn.



Jones Sr. • INF • 6-2 Pekin, III.



Heath Owen So. • C • 6-0 Marietta, Ga.




Fooks R-Fr. • OF • 6-0 Hoschton, Ga.



Blake Ciuffetelli Gr. • LHP • 5-11 Newburgh, Ind. Hendersonville, Tenn.



Zuger Jr. • RHP • 6-3



Liss Fr. • RHP • 6-0 Evanston, III. Webster Groves, Mo.



Joe Ruzicka So. • RHP • 6-3



Jett 27 Thielke R-Sr. • RHP • 6-6 Suamico, Wisc.



Pryor So. • RHP • 6-2 Whitwell, Tenn.

Will



Wu R-Fr. • C • 5-11 Mercer Island, Wa.



Landers Sr. • INF • 6-1 Shelbyville, Tenn.




Landon Godsey Jr. • C/INF • 6-0 Indianapolis, Ind.



Timbes So. • RHP • 6-2 Kingsport, Tenn.



Jalen **Borders** R-Sr. • LHP • 6-7 Alexandria, Ala.



Max Blessinger Sr. • OF • 5-11 La Crescenta,



Rogers R-Jr. • INF • 6-0 Jonesboro, Ark.



Bill Duby Gr. • RHP • 6-3


Orinda, Calif.



Dominic Baratta R-Sr. • LHP • 6-1 Dunedin, Fla.



Daniel Fr. • INF • 6-3 Nashville, Tenn.



Rando Sr. • INF • 5-8 Brentwood, Tenn.



Cade Granzow Jr. • RHP • 6-3



Krider R-JR. • C • 5-9 Pensacola, Fla.



Pritchett R-FR. • LHP • 6-1 Indianapolis, Ind.



Jarvis



Pete

Gaura 27th Season PC 3rd Season



Jason Stein 1st Season. Belmont '01-'08



Will Craig 1st Season

HEAD COACH | DAVE JARVIS



CAREER | 1,081-850-2

Belmont (1998-present): >757-698-2<

Three Rivers (1985-93): >324-152<

2 NCAA Tournaments

4 Conference Championships

12 Conf. Tournament Appearances

27th Year at Belmont

29 Professional Baseball Players

Be	lm	or	1

TOTAL: 757-698-2

Season	W/L	Postseason
1998	23-21-1 (.522)	
1999	28-24 (.538)	
2000	27-25 (.519)	
2001	30-23 (.586)	
2002	22-30 (.423)	
2003	29-23 (.558)	Atlantic Sun Tournament
2004	31-23 (.574)	
2005	28-26 (.519)	
2006	24-31 (.436)	
2007	34-26 (.567)	Atlantic Sun Championship
2008	25-33 (.431)	Atlantic Sun Tournament
2009	29-29 (.500)	Atlantic Sun Tournament
2010	27-27 (.500)	
2011	38-26 (.594)	ASUN Champions, NCAA Regional
2012	39-24 (.619)	ASUN Champions, NCAA Regional
2013	38-20 (.655)	OVC Tournament
2014	24-30-1 (.445)	
2015	29-29 (.500)	OVC Tournament
2016	33-27 (.550)	OVC Tournament
2017	31-29 (.517)	OVC Tournament
2018	19-36 (.345)	
2019	27-30 (.474)	OVC Tournament
2020	14-3 (.824)	
2021	22-30 (.423)	
2022	39-20 (.661)	OVC Regular Season Champions
2023	27-33 (.450)	
2024	20-20 (.500)	

Entering his 27th season at the helm of Belmont's baseball program and 42nd year of coaching overall, head coach Dave Jarvis has cultivated a rich program that's seen success both on the field and in the classroom. Jarvis has led the Bruins since their inception as a NCAA Division I institution in 1998, leading Belmont to four conference championships and its two NCAA Tournament berths in 2011 and 2012.

As a coach, Jarvis has culminated an overall record of 1,061-830-2 in 35 years as a head coach and helped produce nine seasons in which the Bruins garnered 30 or more wins. The team constructed a program-best 39 wins during both the 2012 and 2022 seasons.

Not only has Jarvis lifted Belmont Baseball to new heights, but he is also in elite company in NCAA Division I baseball. Jarvis is one of just 16 active head coaches to record 700 or more Division I wins at their current school.

Jarvis has developed 29 players from Belmont who have gone on to play professional baseball, including current San Diego Padres infielder/outfielder Matt Beaty and 2022 MLB Draft pick Guy Lipscomb, who was selected No. 151 overall

by the Cleveland Guardians to become the highest draft selection in program history. In addition to his on-field success, Jarvis has helped his players excel in the classroom. Following the 2021-22 academic year, a league-high 30 Belmont baseball players were named to the OVC Commissioner's Honor Roll.

During the 2022 season, Belmont secured their first OVC Regular Season championship by finishing conference play with an 18-6 mark, tying the program record for both regular season wins (37) and total wins (39). The Bruins swept the conference's major awards, with Jarvis earning OVC Coach of the Year, Guy Lipscomb earning OVC Player of the Year, and Andy Bean taking home OVC Pitcher of the Year. On April 22-24, the Bruins swept Purdue on the road, the program's first-ever road sweep of a Power Five opponent.

The Bruins boasted one of the top defenses in the country in 2022, finishing 4th in NCAA Division I in fielding percentage (.983) with first baseman Brodey Heaton being named one of three finalists for the 2022 Rawlings Gold Glove Award, given annually to the top defender at each position. Guy Lipscomb turned in one of the best individual season in program history, setting program records for batting average (.406) and stolen bases (42) on the way to Third-Team All-American status and towards becoming the first player in NCAA Division I since 2011 to hit over .400 and steal at least 40 bags.

Lipscomb and Bean earned First-Team All-Conference honors while Heaton, Jalen Borders, and Kyle Brennan picked up Second-Team All-Conference recognition in 2022

Jarvis recorded his 1,000th career win on February 23, 2022 with an 11-1 victory over Middle Tennessee. On April 26, 2022, Jarvis picked up his 700th win at Belmont with an 8-2 victory at Evansville.

Jarvis developed 28 players from Belmont who have gone on to play professional baseball, including current Los Angeles Dodgers infielder/outfielder Matt Beaty. In addition to his on-field success, Jarvis has helped his players excel in the classroom. Following the 2019-20 academic year, 21 Belmont baseball players were named to the OVC Commissioner's Honor Roll.

The 2020 Belmont Bruins finished the season receiving votes in the final two weeks of the National Collegiate Baseball Writers Association Top 30 poll, posting the 17th-highest win-loss percentage in NCAA Baseball with an .824 mark. The Bruins were also 18th in the country in total home runs with 20.

In 2011, Belmont beat Oklahoma State and Troy in the Baton Rouge Regional, marking the first time in program history that the Bruins won an NCAA tournament game in any sport. Concluding the landmark season, Jarvis was named the TBCA College Coach of the Year. The previous year carved another program-best when Belmont started the season with a perfect 10-0 start.

Belmont toppled its first ranked opponent in 2001 when Jarvis' squad beat then-No. 13 ranked Georgia, who would be an eventual College World Series participant. Since then the Bruins have beaten multiple ranked opponents.

Jarvis fine-tuned his coaching ability with a nine-year stint as head coach at Three Rivers Community College in Poplar Bluff, Mo. from 1985-93. With Jarvis at the helm, the Raiders were consistently ranked in the National Junior College Athletic Association top 20 poll, highlighted by a No. 4 ranking in 1992.

Jarvis broke into NCAA Division I baseball as an assistant with Murray State in the fall of 1993. At Murray State, he was primarily responsible for the instruction of hitters and catchers as well as teaching base running skills. Jarvis also used his extensive junior college network to create a recruiting pipeline for the Racers.

He finished his playing career at Arkansas State as the starting catcher and team captain. The Missouri native earned a bachelor's degree in education and later received his master's in education, both at Arkansas State.

A dedicated family man, Jarvis has three sons, Jordan, Logan, and Jackson. The family resides in Franklin, Tenn.

COACHING STAFF



A.J. Gaura • Associate Head Coach / Pitching Coach

A.J. Gaura enters his first year as Belmont's assistant head coach, and third season as the Belmont pitching coach, after being introduced to the Bruins' staff on Jan. 3, 2022.

Gaura's first season in the dugout for the Bruins resulted in Belmont owning the best pitching staff in the Ohio Valley Conference, leading the league in ERA (4.59) with the runner-up nearly a full run behind (5.52). Belmont was also first in the conference in opponent batting average (.253), first in wins (39), first in saves (18), second in home runs allowed (60), and third in walks allowed (217).

With Gaura's guidance, the Bruins owned one of the best weekend rotations in the country, with OVC Pitcher of the Year Andy Bean and Second-Team All-Conference selection Jalen Borders bookending two-time OVC Preseason Pitcher of the Year Joshua South. Bean, Borders, and South were all in the top-10 in the Ohio Valley Conference in ERA, in the top-5 in opponent batting average, in the top-7 in innings pitched, and in the top-10 in strikeouts.

Under Gaura's tutelage, Bean earned Belmont's first-ever OVC Pitcher of the Year honor after going 9-1 with a 4.64 ERA and 75 strikeouts in 2022, to help lead the Bruins to their first OVC Regular Season Championship, winning the league with an 18-6 conference mark while tying the program-record for wins (39).

In the bullpen, reliever Kyle Brennan enjoyed a record-breaking year as the Bruin closer, finishing 4th in the country in saves (14) while breaking the program's all-time career record for saves (31). Gaura's efforts with reliever Dusty Baird resulted in the right-hander developing finishing the season on a scorching stretch that saw him allow just one run over his final 13 innings, before signing a professional contract with the Rocky Mountain Vibes of the Pioneer League.

A native of Suamico, Wisconsin, Gaura came to Belmont after three seasons as the pitching coach and recruiting coordinator at the University of Evansville.

In 2021, the Aces finished with a 28-27 overall record competing in the Missouri Valley Conference, their first winning season since 2014. That season, Gaura helped sophomore pitcher Shane Gray to one of the best pitching performances from an Ace in recent memory, coaching Gray to a spot on the All-MVC Second Team after he finished with a 2.84 ERA, the third best mark in the Missouri Valley Conference. Under Gaura, the Aces finished with a 4.82 team ERA in his first season in 2019, down from a 6.04 ERA mark the previous year.

Prior to arriving in Evansville, Gaura spent three seasons at national power Mississippi State, where he worked as a graduate assistant video coordinator in 2016 before being promoted to the Bulldogs' director of player development in 2017. In that role, Gaura was responsible for the organization of all on-campus recruiting, the scholarship and recruiting database, and video needs for both player development and advanced scouting.

Gaura's assistance in recruiting the 2018 and 2019 classes to Mississippi State resulted in both being ranked No. 4 in the nation by Perfect Game.

Prior to the 2018 season, Gaura became the Bulldogs' volunteer assistant and camp coordinator while also taking on the duties of catchers' coach and assistant pitching coach, helping Mississippi State take two out of three games from Vanderbilt in the Super Regional before winning two games at the College World Series in Omaha

Gaura graduated from Austin Peay in 2015 with a degree in business administration, helping the Governors to the OVC Championship in 2013 as a right-handed pitcher. Prior to arriving in Clarksville, Gaura pitched for Iowa Western Community College, where he was a part of the 2012 NJCAA Division I national championship team.

Upon his graduation in 2015, Gaura remained with the Austin Peay program in 2016 as a volunteer assistant/camp coordinator while earning his master's of science in management.

Gaura lives in Nashville with his wife. Rachel.



Jason Stein • Assistant Coach

Belmont University baseball head coach Dave Jarvis announced Aug. 22, 2023, the hire of Jason Stein to the position of assistant coach and recruiting coordinator.

Stein most recently as an assistant coach and recruiting coordinator at Middle Tennessee. He returns to Belmont having served on Jarvis' staff from 2001-08.

"We are excited to welcome Jason back to the Belmont coaching staff," Jarvis said. "He brings outstanding experience from several quality programs and conferences. He's seen the college game from every angle. Jason's teaching ability, energy and dedication to players will benefit our program."

Stein brings a wealth of experience and industry knowledge to the Bruin diamond, having spent over two decades in the college game.

In all, Stein has recruited and coached 45 Major League Baseball draft picks – including 12 former Bruins, most notably sixth-round selection Blake Owen.

Stein previously served as an assistant coach at Duke from 2015 to 2022, holding responsibilities such as hitting coach, third base coach, coaching infielders, coordinating the team's community service efforts, and managing the program's on-campus facilities.

In 2021, Stein helped the Blue Devils capture the program's first ACC Baseball Tournament Championship title in program history and their first conference title since 1961. While on the Blue Devil staff, Stein was a part of four NCAA Regional appearances and back-to-back NCAA Super Regional appearances in 2018 and 2019.

Before Duke, Stein was the head coach at Eastern Kentucky from 2008 to 2015. Stein earned Ohio Valley Conference Coach of the Year in 2012 after leading EKU to a share of the OVC regular season title.

Under Stein's direction, the Colonels regularly ranked in the top 10 nationally in home runs per game, ranking first in the nation in home runs per game with 1.22 per contest in 2012. EKU's 66 home runs tied for second-most in the nation. EKU belted 59 home runs and posted a .450 team slugging percentage in 2015.

During his first stint with the Bruins, Stein coached 24 All-Atlantic Sun Conference selections, including Carlo Testa who earned First Team honors as a starting pitcher and outfielder.

Stein earned two degrees at EKU. He graduated with a bachelor's degree in ornamental horticulture in 1997 and received his master's degree in sports administration in 1998. Stein posted a .334 career batting average; his .378 average in 1993 led the Ohio Valley Conference.

Stein and his wife Terri have five children (Ryker, Riley, Jaxton, Jacey and Kacen).

COACHING STAFF



Will Craig • Assistant Coach

Will Craig enters his first season as an assistant coach at Belmont University.

The highly decorated former first-round draft pick by the Pittsburgh Pirates will be a valuable asset in player development, and hitting instruction

A native of Johnson City, Tennessee, Craig attended Science Hill High School. He was drafted in the 37th round of the 2013 MLB Draft by the Kansas City Royals but chose to attend Wake Forest University in the fall.

From 2014-2016, Craig became one of the most decorated Deacons in program history. Over his collegiate career, Craig posted an average of .347 with 42 doubles, 37 homers, 160 RBIs and 108 walks through three seasons. He also excelled on the mound, holding a 6-4 career record. As a junior in 2016, Craig tallied a .379 average, 16 home runs and 66 RBIs and went 2-0 with a team-high nine saves and a 3.54 ERA, earning him unanimous All-American and D1Baseball's National Player of the Year honors as well as being named a Dick Howser Trophy Finalist and a Golden Spikes Award Semifinalist. During his sophomore season, Craig was named the 2015 ACC Player of the Year, the sixth Deacon to earn Player of the Year honors, and became just the fourth Demon Deacon to be named an All-American by five different outlets.

Craig made his debut for the Pirates on August 27, 2020, in against the St. Louis Cardinals. He appeared in two games for Pittsburgh during the shortened 2020 season. In 2021, Craig played in 18 games for the Pirates, with a .217 batting average, 13 hits, a home run, and three RBIs.

Craig was selected by the Pittsburg Pirates with the 22nd overall pick in the 2016 MLB Draft. He began his professional career with the West Virginia Bears of the New York-Penn League (Class A Short). He made his debut on June 17 against Mahoning Valley and went 1-for-4 with two strikeouts. He finished the season with a .280 batting average, 61 hits, two home runs, 23 RBIs, and a .774 on-base plus slugging. He hit his first professional home run on July 17 vs. Williamsport, and started 46 games at third base.

In 2017, he entered the season as Pittsburgh's ninth-best prospect, according to Baseball America. He spent the season with the Bradenton Marauder (Single-A) where he led all Florida State League first basemen in total chances (940), putouts (855), and assists (78). He was named to the Florida State League's mid-season All-Star team. A durable player, Craig ranked third among all Pirates farmhands in games played.

Craig's 2018 campaign with the Altoona Curve (Double-A) propelled his professional career to new heights. He was voted the team's MVP, and was named both a mid- and post-season All-Star for the Eastern League. He led the league in RBIs (102), which ranked fifth in all of minor league baseball. He became the second player in Altoona's history to reach triple digits in RBIS, and the first Pirates minor league to reach 100 RBIs and highest total since 2007. In addition to being ranked the 16th-best-prospect by MLB.com, Craig was named the "Best Defensive First Baseman" in the Eastern League by Baseball America. He later was named All-Arizona Fall League.

Craig joined the Indianapolis Indians (Triple-A) in 2019. He won his first Rawlings Minor League Gold Glove at first base after posting a .999 fielding percentage in 886 total chances (recorded 828 putouts and 57 assists) while making only one error in 111 games at first base. Craig's power showed with a career-high 23 home runs, and a team-high 78 RBIs; the highest single-season total for an Indians player since Brandon Moss in 2010. His home run total also ranked third-best among all Pirates minor leaguers. With 27 home runs before the All-Star Futures Game at Progressive Field in Cleveland.

After his time with the Pirates, Craig finished his playing career overseas in Korea with the Kiwoom Heroes. He made his KBO debut on August 13, 2021, against the Doosan Giants. In 61 games, Craig posted a .248 batting average, 12 doubles, 6 home runs, and 30 RBIs.

He returned to the United States in 2022 to finish his degree at Wake Forest and was an assistant coach for a team that made it to the College World Series. The Deacons went 54-12 and 22-7 in ACC play. After the conference tournament, Wake Forest won the Winston-Salem Regional, swept Alabama in the Winston-Salem Super Regional, and made it to the College World Series Finals before losing to LSU.

Craig lives with his wife. Morgan, and their dog. Clio

2024 STATISTICS



2024 Belmont Baseball Overall Statistics for Belmont (as of Apr 22, 2024) (All games Sorted by Batting avg)



Record: 20-20 Home: 10-13 Away: 10-5 Neutral: 0-2 MVC: 7-8

Player	avg	gp-gs	ab	r	h	2b	3b	hr	rbi	tb	slg%	bb	hp	so	gdp	ob%	sf	sh	sb-att	ро	а	е	fld%
29 LANDERS, Mason	.344	40-40	160	33	55	8	1	14	45	107	.669	15	2	22	4	.400	3	1	3-3	23	77	3	.971
9 SLAUGHTER, Sam	.343	38-35	143	33	49	7	0	5	28	71	.497	20	4	25	0	.437	0	0	13-18	58	3	1	.984
39 RANDO, Jack	.315	37-33	127	30	40	5	2	7	35	70	.551	19	7	28	1	.426	2	3	6-7	70	71	6	.959
2 HEATON, Brodey	.301	40-40	146	26	44	10	0	10	42	84	.575	23	4	35	1	.410	0	0	0-0	304	26	2	.994
30 GODSEY, Landon	.237	37-34	131	24	31	9	1	4	16	54	.412	15	4	28	1	.331	1	1	1-2	255	12	0	1.000
37 DANIEL, Pete	.210	39-38	143	26	30	9	0	1	9	42	.294	11	2	32	3	.274	1	0	0-1	54	112	10	.943
1 LAREAU, Michael	.186	36-33	102	23	19	4	0	3	11	32	.314	10	6	33	2	.294	1	1	4-5	91	1	0	1.000
33 BLESSINGER, Max	.184	30-26	103	14	19	2	2	2	12	31	.301	7	3	29	1	.257	0	0	5-6	35	1	1	.973
10 BARTON, Blake	.360	23-22	86	15	31	6	1	0	14	39	.453	6	1	15	0	.400	2	2	8-9	63	2	1	.985
8 CLARKE, Jeff	.254	27-15	63	10	16	1	0	3	12	26	.413	6	0	19	0	.314	1	2	1-1	7	0	0	1.000
20 FOOKS, Wyatt	.250	2-2	4	1	1	0	0	0	1	1	.250	1	0	0	0	.400	0	0	0-0	2	0	0	1.000
34 ROGERS, Cade	.235	10-3	17	4	4	2	0	0	3	6	.353	2	1	7	0	.350	0	0	1-1	2	0	0	1.000
15 JONES, Max	.234	27-21	77	10	18	2	0	1	11	23	.299	14	1	18	1	.359	0	0	0-2	14	35	2	.961
7 ALLEN, Ty	.150	13-6	20	4	3	1	0	0	0	4	.200	1	0	6	0	.190	0	0	1-1	7	0	1	.875
5 KIRKPATRICK, Sam	.133	15-5	30	3	4	1	0	0	5	5	.167	2	0	10	1	.188	0	0	2-2	11	13	2	.923
17 OWEN, Heath	.125	10-1	8	0	1	0	0	0	0	1	.125	0	1	3	0	.222	0	0	0-0	21	1	0	1.000
6 GALASON, Kaden	.120	24-6	25	7	3	0	0	1	4	6	.240	4	1	15	1	.258	1	0	2-3	12	0	2	.857
Totals	.266	40	1385	263	368	67	7	51	248	602	.435	156	37	325	16	.353	12	10	47-61	1044	376	32	.978
Opponents	.267	40	1350	260	360	68	10	54	242	610	.452	209	48	305	27	.380	16	13	36-48	1035	369	48	.967

LOB - Team (302), Opp (332). DPs turned - Team (33), Opp (20). IBB - Team (3), Barton 1, Heaton 1, Landers 1, Opp (1). Picked off - Lareau 1, Daniel 1, Slaughter 1, Barton 1.

(All games Sorted by Earned run avg)

Player	era	w-l	арр	gs	cg	sho	sv	ip	h	r	er	bb	so	2b	3b	hr	b/avg	wp	hp	bk :	sfa	sha
27 PRYOR, Will	4.41	3-2	10	10	0	0/0	0	51.0	46	26	25	33	58	9	1	5	.243	4	6	0	4	2
25 RUZICKA, Joe	6.13	3-4	10	10	1	1/0	0	47.0	39	32	32	35	35	9	2	3	.229	7	11	0	2	2
36 BARATTA, Dominic	7.35	3-3	12	7	1	0/0	o	45.1	57	43	37	23	31	11	1	6	.306	2	4	1	4	1
7 ALLEN, Ty	1.93	0-0	7	0	0	0/0	0	9.1	8	3	2	5	8	1	0	1	.216	1	0	0	0	0
31 TIMBES, Jake	2.16	2-0	3	3	0	0/0	0	16.2	14	5	4	4	8	4	0	1	.212	1	1	0	0	0
24 LISS, Hank	3.21	2-2	14	0	0	0/0	2	28.0	29	11	10	10	24	5	2	1	.271	1	4	1	1	0
40 GRANZOW, Cade	3.93	3-1	11	3	0	0/0	0	36.2	30	16	16	20	30	4	0	7	.231	3	1	0	1	1
35 DUBY, Bill	6.23	1-2	14	0	0	0/0	2	21.2	23	15	15	7	24	2	2	10	.267	2	1	0	0	0
14 GUISEWITE, Caleb	6.35	1-0	7	1	0	0/0	0	11.1	14	9	8	4	5	2	0	3	.318	2	1	0	1	1
26 THIELKE, Jett	6.35	0-0	3	0	0	0/0	1	5.2	6	4	4	4	7	0	0	0	.261	0	2	0	0	0
22 CIUFFETELLI, Blak	6.46	1-3	18	4	0	0/0	0	30.2	31	24	22	14	33	6	1	5	.256	1	7	1	1	1
23 ZUGER, Jordan	7.62	1-1	20	0	0	0/0	1	28.1	39	27	24	13	28	8	0	6	.322	5	2	0	1	3
3 HERNANDEZ, Zach	12.60	0-0	10	0	0	0/0	0	10.0	5	18	14	23	9	1	0	1	.147	3	4	0	1	2
4 TESH, Simon	13.50	0-0	1	0	0	0/0	0	2.2	5	4	4	2	1	1	0	2	.417	0	0	0	0	0
32 BORDERS, Jalen	54.00	0-2	5	2	0	0/0	0	3.2	14	23	22	12	4	5	1	3	.583	2	4	0	0	0
Totals	6.18	20-20	40	40	2	1/0	6	348.0	360	260	239	209	305	68	10	54	.267	34	48	3	16	13
Opponents	5.92	20-20	40	40	0	0/0	6	345.0	368	263	227	156	325	67	7	51	.266	30	37	1	12	10

PB - Team (3), Barton 3, Opp (9). Pickoffs - Team (2), Godsey 1, Baratta 1, Opp (4). SBA/ATT - Godsey (33-43), Pryor (6-12), Ruzicka (4-6), Granzow (3-5), Ciuffetelli (4-4), Guisewite (3-3), Timbes (2-3), Zuger (3-3), Baratta (3-3), Barton (2-3), Owen (1-2), Thielke (2-2), Hernandez (2-2), Liss (1-2), Tesh (1-1), Allen (1-1), Duby (1-1).

NON-CONFERENCE STATISTICS



2024 Belmora Baseball Overall Statistics for Belmont (as of Apr 22, 2024) (Non-MVC games only Sorted by Batting avg)



Record: 13-12 Home: 8-6 Away: 5-4 Neutral: 0-2 MVC: 0-0

Player	avg	gp-gs	ab	r	h	2b	3b	hr	rbi	tb	slg%	bb	hp	so	gdp	ob%	sf	sh	sb-att	ро	а	е	fld%
9 SLAUGHTER, Sam	.329	23-20	76	15	25	4	0	4	17	41	.539	13	4	15	0	.452	0	0	6-11	23	2	0	1.000
29 LANDERS, Mason	.320	25-25	100	18	32	4	1	7	21	59	.590	10	0	16	4	.382	0	1	2-2	10	50	2	.968
2 HEATON, Brodey	.283	25-25	92	16	26	5	0	7	20	52	.565	10	4	23	0	.377	0	0	0-0	195	16	2	.991
39 RANDO, Jack	.281	22-18	64	11	18	4	1	3	23	33	.516	14	4	16	0	.434	1	2	2-2	35	28	5	.926
30 GODSEY, Landon	.232	23-22	82	17	19	5	0	4	12	36	.439	12	4	18	1	.354	1	0	0-1	153	10	0	1.000
15 JONES, Max	.224	20-18	67	9	15	2	0	1	10	20	.299	12	1	16	1	.350	0	0	0-1	14	34	2	.960
1 LAREAU, Michael	.197	21-19	61	15	12	3	0	1	4	18	.295	4	4	18	1	.290	0	1	3-3	55	0	0	1.000
37 DANIEL, Pete	.186	25-24	86	18	16	3	0	1	5	22	.256	10	2	19	1	.286	0	0	0-1	38	71	7	.940
33 BLESSINGER, Max	.150	22-20	80	10	12	1	2	1	9	20	.250	6	1	23	1	.218	0	0	4-5	27	1	1	.966
10 BARTON, Blake	.382	10-9	34	4	13	1	0	0	6	14	.412	3	0	8	0	.421	1	0	4-4	40	1	1	.976
20 FOOKS, Wyatt	.250	2-2	4	1	1	0	0	0	1	1	.250	1	0	0	0	.400	0	0	0-0	2	0	0	1.000
8 CLARKE, Jeff	.231	13-5	26	3	6	0	0	0	4	6	.231	1	0	8	0	.259	0	1	0-0	7	0	0	1.000
34 ROGERS, Cade	.182	6-2	11	1	2	1	0	0	2	3	.273	0	0	6	0	.182	0	0	0-0	1	0	0	1.000
7 ALLEN, Ty	.167	11-6	18	4	3	1	0	0	0	4	.222	1	0	5	0	.211	0	0	1-1	7	0	0	1.000
17 OWEN, Heath	.167	8-1	6	0	1	0	0	0	0	1	.167	0	1	2	0	.286	0	0	0-0	18	1	0	1.000
6 GALASON, Kaden	.100	15-5	20	4	2	0	0	1	3	5	.250	3	0	12	1	.208	1	0	1-2	12	0	2	.857
5 KIRKPATRICK, Sam	.048	11-4	21	1	1	0	0	0	1	1	.048	2	0	10	1	.130	0	0	1-1	8	9	1	.944
Totals	.241	25	848	147	204	34	4	30	138	336	.396	102	25	215	11	.338	4	5	24-34	654	240	24	.974
Opponents	.265	25	845	171	224	44	6	35	161	385	.456	126	34	192	14	.378	12	10	26-36	648	224	32	.965

LOB - Team (189), Opp (202). DPs turned - Team (17), Opp (14). IBB - Team (1), Landers 1, Opp (1). Picked off - Daniel 1, Lareau 1.

(Non-MVC games only Sorted by Earned run avg)

Player	era	w-l	арр	gs	cg	sho	sv	ip	h	r	er	bb	so	2b	3b	hr	b/avg	wp	hp	bk	sfa	sha
27 PRYOR, Will	4.00	2-1	5	5	0	0/0	0	27.0	24	12	12	11	29	6	1	1	.250	4	3	0	3	1
25 RUZICKA, Joe	5.33	2-2	5	5	0	0/0	0	25.1	20	15	15	16	18	5	1	1	.215	3	6	0	1	1
31 TIMBES, Jake	2.16	2-0	3	3	0	0/0	0	16.2	14	5	4	4	8	4	0	1	.212	1	1	0	0	0
7 ALLEN, Ty	2.35	0-0	5	0	0	0/0	0	7.2	7	2	2	4	6	1	0	1	.233	1	0	0	0	0
24 LISS, Hank	2.37	2-0	10	0	0	0/0	1	19.0	15	6	5	6	17	2	2	1	.214	1	2	0	1	0
35 DUBY, Bill	2.57	1-1	9	0	0	0/0	2	14.0	8	4	4	5	16	1	0	3	.167	1	0	0	0	0
26 THIELKE, Jett	3.60	0-0	2	0	0	0/0	1	5.0	4	2	2	2	7	0	0	0	.211	0	2	0	0	0
36 BARATTA, Dominic	6.05	1-1	7	2	0	0/0	0	19.1	21	18	13	10	17	4	0	3	.273	0	4	0	3	1
14 GUISEWITE, Caleb	6.35	1-0	7	1	0	0/0	0	11.1	14	9	8	4	5	2	0	3	.318	2	1	0	1	1
40 GRANZOW, Cade	6.89	1-1	4	3	0	0/0	0	15.2	18	12	12	11	11	2	0	6	.305	2	0	0	1	1
22 CIUFFETELLI, Blak	7.30	1-3	13	4	0	0/0	0	24.2	27	22	20	10	29	3	1	5	.270	1	6	0	1	1
23 ZUGER, Jordan	9.17	0-1	13	0	0	0/0	1	17.2	29	19	18	8	18	7	0	4	.367	2	1	0	0	2
4 TESH, Simon	13.50	0-0	1	0	0	0/0	0	2.2	5	4	4	2	1	1	0	2	.417	0	0	0	0	0
3 HERNANDEZ, Zach	15.12	0-0	8	0	0	0/0	0	8.1	4	18	14	21	6	1	0	1	.143	3	4	0	1	2
32 BORDERS, Jalen	54.00	0-2	5	2	0	0/0	0	3.2	14	23	22	12	4	5	1	3	.583	2	4	0	0	0
Totals	6.40	13-12	25	25	0	0/0	5	218.0	224	171	155	126	192	44	6	35	.265	23	34	0	12	10
Opponents	5.00	12-13	25	25	0	0/0	2	216.0	204	147	120	102	215	34	4	30	.241	15	25	0	4	5

PB - Team (3), Barton 3, Opp (6). Pickoffs - Team (1), Godsey 1, Opp (2). SBA/ATT - Godsey (24-33), Pryor (2-7), Granzow (2-4), Ruzicka (3-4), Zuger (3-3), Ciuffetelli (3-3), Guisewite (3-3), Timbes (2-3), Hernandez (2-2), Thielke (2-2), Owen (1-2), Liss (0-1), Tesh (1-1), Duby (1-1), Allen (1-1), Baratta (1-1), Barton (1-1).

2024 RESULTS



2024 Belmont Baseball Game Results for Belmont (as of Apr 22, 2024) (All games)



Date	Opponent		Score	Inns	Overall	MVC	Pitcher of record	Attend	Time
Feb 16, 2024	EASTERN MICHIGAN	W	4-3	9	1-0-0	0-0-0	Pryor (W 1-0)	177	2:07
Feb 17, 2024	EASTERN MICHIGAN	W	3-2	9	2-0-0	0-0-0	Timbes (W 1-0)	187	2:17
Feb 18, 2024	EASTERN MICHIGAN-1	L	6-16	7	2-1-0	0-0-0	Borders (L 0-1)	187	2:40
Feb 18, 2024	EASTERN MICHIGAN-2	W	9-7	7	3-1-0	0-0-0	Duby (W 1-0)	197	2:20
Feb 20, 2024	at North Alabama	W	6-2	9	4-1-0	0-0-0	Ruzicka (W 1-0)	152	2:31
Feb 23, 2024	at #21 South Carolina	L	1-8	9	4-2-0	0-0-0	Pryor (L 1-1)	7108	2:36
Feb 24, 2024	at #21 South Carolina	W	11-2	9	5-2-0	0-0-0	Timbes (W 2-0)	8242	2:52
Feb 25, 2024	at #21 South Carolina	L	1-12	8	5-3-0	0-0-0	Borders (L 0-2)	6730	2:27
Feb 27, 2024	at Tennessee Tech	W	9-8	9	6-3-0	0-0-0	Liss (W 1-0)	202	2:35
Mar 01, 2024	LITTLE ROCK	L	1-2	(10)	6-4-0	0-0-0	Duby (L 1-1)	106	2:32
Mar 02, 2024	LITTLE ROCK	L	3-5	(14)	6-5-0	0-0-0	Baratta (L 0-1)	187	3:43
Mar 03, 2024	LITTLE ROCK	W	6-2	9	7-5-0	0-0-0	Ruzicka (W 2-0)	148	2:18
Mar 06, 2024	KENNESAW STATE	L	2-15	7	7-6-0	0-0-0	Granzow (L 0-1)	110	2:20
Mar 08, 2024	UAB	W	9-6	9	8-6-0	0-0-0	Liss (W 2-0)	118	2:48
Mar 09, 2024	UAB	W	11-3	9	9-6-0	0-0-0	Baratta (W 1-1)	137	2:38
Mar 10, 2024	UAB	L	3-7	9	9-7-0	0-0-0	Ruzicka (L 2-1)	218	2:22
Mar 13, 2024	UT MARTIN	W	3-2	9	10-7-0	0-0-0	Granzow (W 1-1)	182	2:12
Mar 15, 2024	at Indiana	W	9-3	9	11-7-0	0-0-0	Pryor (W 2-1)	1163	2:26
Mar 16, 2024	at Indiana	L	10-15	9	11-8-0	0-0-0	Zuger (L 0-1)	1476	2:57
Mar 17, 2024	at Indiana	L	7-15	9	11-9-0	0-0-0	Ruzicka (L 2-2)	1288	3:07
Mar 19, 2024	vs #3 Vanderbilt	L	1-3	9	11-10-0	0-0-0	Ciuffetelli (L 0-1)	2116	2:33
* Mar 22, 2024	UIC	L	6-8	9	11-11-0	0-1-0	Duby (L 1-2)	179	2:29
* Mar 23, 2024	UIC	W	4-3	9	12-11-0	1-1-0	Baratta (W 2-1)	238	2:12
* Mar 24, 2024	UIC	L	4-7	9	12-12-0	1-2-0	Ruzicka (L 2-3)	211	2:49
Mar 26, 2024	vs #15 Alabama	L	3-6	9	12-13-0	1-2-0	Ciuffetelli (L 0-2)	5062	2:49
* Mar 28, 2024	at Murray State	W	15-4	9	13-13-0	2-2-0	Pryor (W 3-1)	236	2:57
* Mar 29, 2024	at Murray State	W	14-4	7	14-13-0	3-2-0	Baratta (W 3-1)	284	2:14
* Mar 30, 2024	at Murray State	W	13-7	9	15-13-0	4-2-0	Granzow (W 2-1)	319	3:24
Apr 03, 2024	at Lipscomb	W	9-5	9	16-13-0	4-2-0	Ciuffetelli (W 1-2)	227	2:37
* Apr 05, 2024	EVANSVILLE	L	2-3	9	16-14-0	4-3-0	Pryor (L 3-2)	127	2:25
* Apr 06, 2024	EVANSVILLE	L	3-8	9	16-15-0	4-4-0	Baratta (L 3-2)	225	2:17
* Apr 07, 2024	EVANSVILLE	W	12-0	7	17-15-0	5-4-0	Ruzicka (W 3-3)	189	1:53
Apr 09, 2024	AUSTIN PEAY	L	5-13	9	17-16-0	5-4-0	Ciuffetelli (L 1-3)	103	2:59
* 04-12-24	at Valparaiso	W	9-2	9	18-16-0	6-4-0	Granzow (W 3-1)	110	2:40
* 04-13-24	at Valparaiso	L	9-10	9	18-17-0	6-5-0	Liss (L 2-1)	180	2:15
* 04-14-24	at Valparaiso	W	15-8	9	19-17-0	7-5-0	Zuger (W 1-1)	201	3:25
Apr 16, 2024	NORTH ALABAMA	W	15-9	9	20-17-0	7-5-0	Guisewite (W 1-0)	123	3:00
* Apr 19, 2024	SOUTHERN ILLINOIS	L	6-7	9	20-18-0	7-6-0	Liss (L 2-2)	122	2:50
* Apr 20, 2024	SOUTHERN ILLINOIS	L	3-7	9	20-19-0	7-7-0	Baratta (L 3-3)	192	2:49
* Apr 21, 2024	SOUTHERN ILLINOIS	L	1-11	9	20-20-0	7-8-0	Ruzicka (L 3-4)	168	2:41

^{* =} Conference game

⁽⁾ extra inning game

LAST 5 GAMES



2024 Belmont Baseball Overall Statistics for Belmont (as of Apr 22, 2024) (Last 5 Games Sorted by Batting avg)



Record: 2-3 Home: 1-3 Away: 1-0 MVC: 1-3

Player	avg	gp-gs	ab	r	h	2b	3b	hr	rbi	tb	slg%	bb	hp	so	gdp	ob%	sf	sh	sb-att	ро	а	е	fld%
2 HEATON, Brodey	.438	5-5	16	3	7	2	0	1	9	12	.750	7	0	0	0	.609	0	0	0-0	46	3	1	.980
39 RANDO, Jack	.435	5-5	23	8	10	3	2	1	7	20	.870	1	1	4	1	.462	1	0	0-0	13	13	1	.963
10 BARTON, Blake	.364	5-5	22	5	8	2	1	0	7	12	.545	1	0	4	0	.360	2	0	1-1	10	0	1	.909
29 LANDERS, Mason	.318	5-5	22	6	7	1	0	1	5	11	.500	4	0	2	0	.423	0	0	1-1	2	11	1	.929
30 GODSEY, Landon	.313	5-4	16	3	5	2	0	0	1	7	.438	3	1	1	0	.450	0	0	1-1	37	0	0	1.000
9 SLAUGHTER, Sam	.304	5-5	23	7	7	2	0	0	1	9	.391	4	0	2	0	.407	0	0	3-4	10	0	0	1.000
37 DANIEL, Pete	.238	5-5	21	0	5	2	0	0	2	7	.333	1	0	5	0	.261	1	0	0-0	6	22	1	.966
8 CLARKE, Jeff	.222	5-5	18	2	4	0	0	1	3	7	.389	3	0	9	0	.318	1	0	0-0	0	0	0	.000
1 LAREAU, Michael	.154	5-4	13	4	2	1	0	1	2	6	.462	3	2	2	1	.389	0	0	0-1	8	0	0	1.000
			ı													i							
15 JONES, Max	1.000	1-0	1	0	1	0	0	0	1	1	1.000	0	0	0	0	1.000	0	0	0-0	0	0	0	.000
33 BLESSINGER, Max	.667	1-1	3	1	2	1	0	0	0	3	1.000	1	0	0	0	.750	0	0	0-0	2	0	0	1.000
6 GALASON, Kaden	.000	3-1	2	1	0	0	0	0	0	0	.000	0	1	1	0	.333	0	0	0-0	0	0	0	.000
7 ALLEN, Ty	.000	1-0	1	0	0	0	0	0	0	0	.000	0	0	1	0	.000	0	0	0-0	0	0	0	.000
34 ROGERS, Cade	.000	1-0	1	0	0	0	0	0	0	0	.000	0	0	1	0	.000	0	0	0-0	0	0	0	.000
5 KIRKPATRICK, Sam	.000	1-0	1	0	0	0	0	0	0	0	.000	0	0	0	0	.000	0	0	0-0	0	0	0	.000
17 OWEN, Heath	.000	1-0	1	0	0	0	0	0	0	0	.000	0	0	0	0	.000	0	0	0-0	0	0	0	.000
Totals	.315	5	184	40	58	16	3	5	38	95	.516	28	5	32	2	.410	5	0	6-8	135	51	5	.974
Opponents	.303	5	188	42	57	12	1	9	36	98	.521	32	7	41	4	.419	2	1	2-2	132	48	5	.973

LOB - Team (50), Opp (53). DPs turned - Team (4), Opp (2). IBB - Team (1), Landers 1.

(Last 5 Games Sorted by Earned run avg)

Player	era	w-l	арр	gs	cg	sho	sv	ip	h	r	er	bb	so	2b	3b	hr	b/avg	wp	hp	bk	sfa	sha
14 GUISEWITE, Caleb	3.60	1-0	1	1	0	0/0	0	5.0	6	3	2	0	3	0	0	1	.316	1	0	0	0	0
23 ZUGER, Jordan	3.60	1-0	2	0	0	0/0	0	5.0	5	4	2	2	3	1	0	0	.263	2	0	0	1	1
27 PRYOR, Will	6.00	0-0	1	1	0	0/0	0	6.0	6	4	4	2	10	2	0	2	.250	0	1	0	0	0
25 RUZICKA, Joe	12.15	0-1	2	2	0	0/0	0	6.2	10	9	9	7	7	3	0	1	.357	2	2	0	1	0
3 HERNANDEZ, Zach	0.00	0-0	1	0	0	0/0	0	0.2	0	0	0	2	1	0	0	0	.000	0	0	0	0	0
40 GRANZOW, Cade	2.25	0-0	2	0	0	0/0	0	4.0	1	1	1	4	1	0	0	0	.077	0	1	0	0	0
7 ALLEN, Ty	4.91	0-0	2	0	0	0/0	0	3.2	5	3	2	2	6	1	0	1	.278	0	0	0	0	0
36 BARATTA, Dominic	6.75	0-1	1	1	0	0/0	0	4.0	6	4	3	4	2	0	0	0	.353	0	0	0	0	0
22 CIUFFETELLI, Blak	7.71	0-0	3	0	0	0/0	0	2.1	3	2	2	2	2	2	0	0	.300	0	1	1	0	0
35 DUBY, Bill	9.00	0-0	2	0	0	0/0	0	4.0	6	4	4	1	5	1	0	3	.333	0	1	0	0	0
24 LISS, Hank	9.00	0-1	1	0	0	0/0	0	2.0	4	2	2	1	0	2	0	0	.400	0	0	0	0	0
26 THIELKE, Jett	27.00	0-0	1	0	0	0/0	0	0.2	2	2	2	2	0	0	0	0	.500	0	0	0	0	0
32 BORDERS, Jalen	36.00	0-0	1	0	0	0/0	0	1.0	3	4	4	3	1	0	1	1	.500	0	1	0	0	0
Totals	7.40	2-3	5	5	0	0/0	0	45.0	57	42	37	32	41	12	1	9	.303	5	7	1	2	1
Opponents	7.16	3-2	5	5	0	0/0	2	44.0	58	40	35	28	32	16	3	5	.315	2	5	0	5	0

PB - Team (0), Opp (1). Pickoffs - Team (1), Baratta 1. SBA/ATT - Ciuffetelli (1-1), Baratta (1-1), Baratta (1-1), Godsey (1-1).

LAST 10 GAMES



2024 Belmont Baseball Overall Statistics for Belmont (as of Apr 22, 2024) (Last 10 Games Sorted by Batting avg)



Record: 4-6 Home: 2-5 Away: 2-1 MVC: 3-5

Player	avg	gp-gs	ab	r	h	2b	3b	hr	rbi	tb	slg%	bb	hp	so	gdp	ob%	sf	sh	sb-att	ро	а	е	fld%
10 BARTON, Blake	.400	10-10	40	7	16	4	1	0	10	22	.550	3	1	6	0	.435	2	1	3-4	25	1	1	.963
2 HEATON, Brodey	.394	10-10	33	9	13	2	0	3	16	24	.727	10	0	5	0	.535	0	0	0-0	83	4	1	.989
39 RANDO, Jack	.390	10-10	41	14	16	3	2	3	10	32	.780	5	2	5	1	.469	1	0	1-2	27	29	1	.982
29 LANDERS, Mason	.357	10-10	42	11	15	4	0	3	11	28	.667	5	0	7	0	.426	0	0	1-1	8	24	1	.970
9 SLAUGHTER, Sam	.295	10-10	44	13	13	2	0	1	4	18	.409	5	0	5	0	.367	0	0	6-7	17	0	0	1.000
30 GODSEY, Landon	.259	9-7	27	5	7	3	0	0	2	10	.370	3	1	2	0	.355	0	0	1-1	59	1	0	1.000
8 CLARKE, Jeff	.241	9-8	29	5	7	1	0	3	7	17	.586	4	0	12	0	.324	1	0	0-0	0	0	0	.000
1 LAREAU, Michael	.214	10-9	28	7	6	3	0	2	3	15	.536	3	2	9	1	.333	0	0	0-1	15	0	0	1.000
37 DANIEL, Pete	.179	10-10	39	0	7	2	0	0	3	9	.231	1	0	10	1	.195	1	0	0-0	13	33	2	.958
15 JONES, Max	.500	2-0	2	1	1	0	0	0	1	1	.500	1	0	0	0	.667	0	0	0-0	0	1	0	1.000
34 ROGERS, Cade	.286	4-2	7	3	2	1	0	0	1	3	.429	2	1	2	0	.500	0	0	0-0	1	0	0	1.000
33 BLESSINGER, Max	.231	5-3	13	2	3	1	0	1	3	7	.538	1	0	4	0	.286	0	0	0-0	4	0	0	1.000
5 KIRKPATRICK, Sam	.200	4-0	5	0	1	1	0	0	2	2	.400	0	0	0	0	.200	0	0	0-0	1	1	0	1.000
6 GALASON, Kaden	.000	5-1	4	1	0	0	0	0	0	0	.000	0	1	3	0	.200	0	0	0-0	0	0	0	.000
17 OWEN, Heath	.000	3-0	2	0	0	0	0	0	0	0	.000	0	0	1	0	.000	0	0	0-0	5	0	0	1.000
7 ALLEN, Ty	.000	2-0	2	0	0	0	0	0	0	0	.000	0	0	1	0	.000	0	0	0-0	0	0	1	.000
Totals	.299	10	358	78	107	27	3	16	73	188	.525	43	8	72	3	.382	5	1	12-16	261	98	7	.981
Opponents	.288	10	347	75	100	20	1	17	67	173	.499	60	11	73	13	.407	2	2	6-8	258	90	10	.972

LOB - Team (79), Opp (86). DPs turned - Team (13), Opp (4). IBB - Team (2), Landers 1, Barton 1.

(Last 10 Games Sorted by Earned run avg)

Player	era	w-l	арр	gs	cg	sho	sv	ip	h	r	er	bb	so	2b	3b	hr	b/avg	wp	hp	bk	sfa	sha
25 RUZICKA, Joe	5.93	1-1	3	3	1	1/0	0	13.2	13	9	9	11	10	4	0	1	.271	2	2	0	1	0
36 BARATTA, Dominic	11.77	0-2	3	3	0	0/0	0	13.0	24	18	17	8	6	5	0	3	.387	2	0	0	0	0
40 GRANZOW, Cade	2.00	1-0	3	0	0	0/0	0	9.0	3	2	2	5	7	0	0	1	.103	0	1	0	0	0
7 ALLEN, Ty	2.70	0-0	4	0	0	0/0	0	6.2	6	3	2	4	7	1	0	1	.222	0	0	0	0	0
14 GUISEWITE, Caleb	3.00	1-0	2	1	0	0/0	0	6.0	7	3	2	1	4	1	0	1	.304	1	0	0	0	0
27 PRYOR, Will	5.00	0-0	2	2	0	0/0	0	9.0	6	5	5	11	14	2	0	2	.182	0	2	0	0	0
23 ZUGER, Jordan	5.00	1-0	5	0	0	0/0	0	9.0	10	7	5	4	6	1	0	2	.286	3	0	0	1	1
35 DUBY, Bill	7.71	0-0	3	0	0	0/0	0	4.2	7	4	4	1	6	1	0	3	.333	0	1	0	0	0
24 LISS, Hank	9.00	0-2	3	0	0	0/0	0	5.0	9	5	5	2	4	3	0	0	.391	0	0	1	0	0
22 CIUFFETELLI, Blak	12.27	0-1	5	1	0	0/0	0	7.1	9	10	10	4	5	2	0	2	.300	0	2	1	0	0
3 HERNANDEZ, Zach	13.50	0-0	3	0	0	0/0	0	2.0	1	3	3	4	3	0	0	0	.167	1	2	0	0	1
26 THIELKE, Jett	27.00	0-0	1	0	0	0/0	0	0.2	2	2	2	2	0	0	0	0	.500	0	0	0	0	0
32 BORDERS, Jalen	36.00	0-0	1	0	0	0/0	0	1.0	3	4	4	3	1	0	1	1	.500	0	1	0	0	0
Totals	7.24	4-6	10	10	1	1/0	0	87.0	100	75	70	60	73	20	1	17	.288	9	11	2	2	2
Opponents	7.33	6-4	10	10	0	0/0	2	86.0	107	78	70	43	72	27	3	16	.299	6	8	0	5	1

PB - Team (0), Opp (2). Pickoffs - Team (1), Baratta 1. SBA/ATT - Godsey (5-6), Barton (1-2), Ruzicka (0-1), Ciuffetelli (1-1), Pryor (0-1), Liss (1-1), Allen (1-1), Guisewite (1-1), Zuger (1-1), Baratta (1-1).

2024 BATTING LEADERS



2024 Belmont Baseball Batting Leaders for Belmont (as of Apr 22, 2024) (All games)



Hitting minimums - 1 Games 75% of Games Pitching minimums - 1 Games 1.0 IP/Game

Batting avg 1. 29 LANDERS, Mason 2. 9 SLAUGHTER, Sam 3. 39 RANDO, Jack 4. 2 HEATON, Brodey 5. 30 GODSEY, Landon	.344 .343 .315 .301 .237	Slugging pct 1. 29 LANDERS, Mason 2. 2 HEATON, Brodey 3. 39 RANDO, Jack 4. 9 SLAUGHTER, Sam 5. 30 GODSEY, Landon	.669 .575 .551 .497 .412	On base pct 1. 9 SLAUGHTER, Sam 2. 39 RANDO, Jack 3. 2 HEATON, Brodey 4. 29 LANDERS, Mason 5. 30 GODSEY, Landon	.437 .426 .410 .400 .331
Runs scored 1. 9 SLAUGHTER, Sam 29 LANDERS, Mason 3. 39 RANDO, Jack 4. 37 DANIEL, Pete 2 HEATON, Brodey	33 33 30 26 26	Hits 1. 29 LANDERS, Mason 2. 9 SLAUGHTER, Sam 3. 2 HEATON, Brodey 4. 39 RANDO, Jack 5. 2 tied at	55 49 44 40 31	Runs batted in 1. 29 LANDERS, Mason 2. 2 HEATON, Brodey 3. 39 RANDO, Jack 4. 9 SLAUGHTER, Sam 5. 30 GODSEY, Landon	45 42 35 28 16
Doubles 1. 2 HEATON, Brodey 2. 37 DANIEL, Pete 30 GODSEY, Landon 4. 29 LANDERS, Mason 5. 9 SLAUGHTER, Sam	10 9 9 8 7	Triples 1. 33 BLESSINGER, Max 39 RANDO, Jack 3. 29 LANDERS, Mason 10 BARTON, Blake 30 GODSEY, Landon	2 2 1 1	Home runs 1. 29 LANDERS, Mason 2. 2 HEATON, Brodey 3. 39 RANDO, Jack 4. 9 SLAUGHTER, Sam 5. 30 GODSEY, Landon	14 10 7 5 4
Total bases		Walks		Hit by pitch	
1. 29 LANDERS, Mason 2. 2 HEATON, Brodey 3. 9 SLAUGHTER, Sam 4. 39 RANDO, Jack 5. 30 GODSEY, Landon	107 84 71 70 54	 2 HEATON, Brodey 9 SLAUGHTER, Sam 39 RANDO, Jack 29 LANDERS, Mason GODSEY, Landon 	23 20 19 15 15	 39 RANDO, Jack 1 LAREAU, Michael 2 HEATON, Brodey 9 SLAUGHTER, Sam 30 GODSEY, Landon 	7 6 4 4 4
Sac bunts		Sac flies		Stolen bases	
1. 39 RANDO, Jack 2. 10 BARTON, Blake 8 CLARKE, Jeff 4. 3 tied at	3 2 2 1	1. 29 LANDERS, Mason 2. 10 BARTON, Blake 39 RANDO, Jack 4. 5 tied at	3 2 2 1	1. 9 SLAUGHTER, Sam 2. 10 BARTON, Blake 3. 39 RANDO, Jack 4. 33 BLESSINGER, Max 5. 1 LAREAU, Michael	13 8 6 5 4
Cought steeling		Ctaal attampta		Stalon boso not	
Caught stealing 1. 9 SLAUGHTER, Sam 2. 15 JONES, Max 3. 7 tied at	5 2 1	Steal attempts 1. 9 SLAUGHTER, Sam 2. 10 BARTON, Blake 3. 39 RANDO, Jack 4. 33 BLESSINGER, Max 5. 1 LAREAU, Michael	18 9 7 6 5	Stolen base pct 1. 29 LANDERS, Mason 2. 39 RANDO, Jack 3. 33 BLESSINGER, Max 4. 1 LAREAU, Michael 5. 9 SLAUGHTER, Sam	1.000 .857 .833 .800 .722
Strikeouts		Grounded into DP		Total plate appearances	
 2 HEATON, Brodey 1 LAREAU, Michael 37 DANIEL, Pete 33 BLESSINGER, Max 2 tied at 	35 33 32 29 28	 29 LANDERS, Mason 37 DANIEL, Pete 1 LAREAU, Michael 7 tied at 	4 3 2 1	 29 LANDERS, Mason 2 HEATON, Brodey 9 SLAUGHTER, Sam 39 RANDO, Jack 37 DANIEL, Pete 	181 173 167 158 157
At bats		Games played		Game starts	
 1. 29 LANDERS, Mason 2. 2 HEATON, Brodey 3. 9 SLAUGHTER, Sam 37 DANIEL, Pete 5. 30 GODSEY, Landon 	160 146 143 143 131	1. 29 LANDERS, Mason 2 HEATON, Brodey 3. 37 DANIEL, Pete 4. 9 SLAUGHTER, Sam 5. 2 tied at	40 40 39 38 37	1. 29 LANDERS, Mason 2 HEATON, Brodey 3. 37 DANIEL, Pete 4. 9 SLAUGHTER, Sam 5. 30 GODSEY, Landon	40 40 38 35 34
Games as sub					
1. 6 GALASON, Kaden 2. 8 CLARKE, Jeff 3. 5 KIRKPATRICK, Sam 4. 17 OWEN, Heath 5. 2 tied at	18 12 10 9 7				

2024 PITCHING LEADERS



2024 Belmont Baseball Pitching Leaders for Belmont (as of Apr 22, 2024) (All games)



Hitting minimums - 1 Games 75% of Games Pitching minimums - 1 Games 1.0 IP/Game

		_			
Earned run avg		Opposing bat avg		Won-loss pct	
1. 27 PRYOR, Will	4.41	1. 25 RUZICKA, Joe	.229	1. 27 PRYOR, Will	.600
2. 25 RUZICKA, Joe	6.13	2. 27 PRYOR, Will	.243	2. 36 BARATTA, Dominic	.500
3. 36 BARATTA, Dominic	7.35	3. 36 BARATTA, Dominic	.306	3. 25 RUZICKA, Joe	.429
Wins		Losses		Saves	
=	2		1		2
1. 40 GRANZOW, Cade	3	1. 25 RUZICKA, Joe	4	1. 35 DUBY, Bill	2
27 PRYOR, Will	3	2. 36 BARATTA, Dominic	3	24 LISS, Hank	2
36 BARATTA, Dominic	3	22 CIUFFETELLI, Blake	3	23 ZUGER, Jordan	1
25 RUZICKA, Joe	3	4. 4 tied at	2	26 THIELKE, Jett	1
5. 2 tied at	2				
Innings pitched		Batters struck out		Appearances	
	E1 0		50		20
1. 27 PRYOR, Will	51.0	1. 27 PRYOR, Will	58	1. 23 ZUGER, Jordan	20
2. 25 RUZICKA, Joe	47.0	2. 25 RUZICKA, Joe	35	2. 22 CIUFFETELLI, Blake	18
3. 36 BARATTA, Dominic	45.1	3. 22 CIUFFETELLI, Blake	33	3. 24 LISS, Hank	14
		4. 36 BARATTA, Dominic	31	35 DUBY, Bill	14
		5. 40 GRANZOW, Cade	30	5. 36 BARATTA, Dominic	12
		o. 10 di li 112011, oddo	00	o. oo British irin, Boninino	
Oamaa atawaad		Camaa finiahad		Companies wellef	
Games started		Games finished		Games in relief	
1. 27 PRYOR, Will	10	1. 35 DUBY, Bill	10	1. 23 ZUGER, Jordan	20
25 RUZICKA, Joe	10	2. 24 LISS, Hank	8	2. 24 LISS, Hank	14
3. 36 BARATTA, Dominic	7	3. 7 ALLEN, Ty	5	35 DUBY, Bill	14
4. 22 CIUFFETELLI, Blake	4	4. 3 HERNÁNDEZ, Zach	4	22 CIUFFETELLI, Blake	14
5. 2 tied at	3	23 ZUGER, Jordan	4	5. 3 HERNANDEZ, Zach	10
5. 2 tied at	3	25 ZOGLII, Joidan	7	5. STILLINANDLZ, Zacii	10
14 (1) 1 1 1		- ·		112:1	
Wild pitches		Balks		Hit batters	
1. 25 RUZICKA, Joe	7	 36 BARATTA, Dominic 	1	 25 RUZICKA, Joe 	11
2. 23 ZUGER, Jordan	5	24 LISS, Hank	1	2. 22 CIUFFETELLI, Blake	7
3. 27 PRYOR, Will	4	22 CIUFFETELLI, Blake	1	3. 27 PRYOR, Will	6
4. 40 GRANZOW, Cade	3	,,,		4. 4 tied at	4
3 HERNANDEZ, Zach	3			4. 4 tiou at	7
3 HENNANDEZ, Zacii	3				
				D. 11. 00. 11. 11	
Intentional BB allowed		Runners picked off		Batters SO out looking	
 22 CIUFFETELLI, Blake 	1	 36 BARATTA, Dominic 	1	 22 CIUFFETELLI, Blake 	12
		30 GODSEY, Landon	1	27 PRYOR, Will	12
				3. 25 RUZICKA, Joe	11
				4. 24 LISS, Hank	9
					9
				35 DUBY, Bill	9
Sac bunts allowed		Sac flies allowed		Hits allowed	
 23 ZUGER, Jordan 	3	 36 BARATTA, Dominic 	4	 25 RUZICKA, Joe 	39
2. 27 PRYOR, Will	2	27 PRYOR, Will	4	2. 27 PRYOR, Will	46
25 RUZICKA, Joe	2	3. 25 RUZICKA, Joe	2	3. 36 BARATTA, Dominic	57
3 HERNANDEZ, Zach	2	4. 6 tied at	1	o. oo baaraan, boniino	07
		4. o ileu al			
5. 4 tied at	1				
Runs allowed		Earned runs allowed		Walks allowed	
1. 27 PRYOR, Will	26	1. 27 PRYOR, Will	25	 36 BARATTA, Dominic 	23
2. 25 RUZICKA, Joe	32	2. 25 RUZICKA, Joe	32	2. 27 PRYOR, Will	33
3. 36 BARATTA, Dominic	43	3. 36 BARATTA, Dominic	37	3. 25 RUZICKA, Joe	35
3. 30 DALLATTA, DOLLING	40	3. 30 DALIATTA, DOITHING	37	3. 23 HOZIONA, 30e	55
Doubles allowed		Triples allowed		Home runs allowed	
1. 27 PRYOR, Will	9	1. 27 PRYOR, Will	1	1. 25 RUZICKA, Joe	3
25 RUZICKA, Joe	9	36 BARATTA, Dominic	i	2. 27 PRYOR, Will	5
3. 36 BARATTA, Dominic		3. 25 RUZICKA, Joe	2	·	
3. 30 DANATTA, DUITIITIIC	11	3. 23 NULIUNA, JUB	2	3. 36 BARATTA, Dominic	6

2024 SEASON GAME HIGHS



2024 Belmont Baseball Season Game Highs for Belmont (as of Apr 22, 2024) (All games)



TEAM GAME HIGHS

Batting

At bats: 46 - vs Little Rock (Mar 02, 2024)

46 - at Murray State (Mar 28, 2024)

Runs scored: 15 - at Murray State (Mar 28, 2024)

15 - at Valparaiso (04-14-24)

15 - vs North Alabama (Apr 16, 2024)21 - at Murray State (Mar 28, 2024)

15 - at Murray State (Mar 28, 2024)15 - at Valparaiso (04-14-24)

Doubles: 6 - vs North Alabama (Apr 16, 2024)

Triples: 1 - (7 times)

Hits:

RBIs:

Home runs: 5 - vs Evansville (Apr 07, 2024)

Total bases: 35 - vs North Alabama (Apr 16, 2024)

Walks: 9 - vs Eastern Michigan (Feb 18, 2024)

Strikeouts: 16 - vs Little Rock (Mar 01, 2024)

Sac hits: 1 - (10 times)

Sac flies: 2 - at Murray State (Mar 28, 2024)

2 - at Valparaiso (04-14-24)

Stolen bases: 4 - vs Eastern Michigan (Feb 18, 2024)

4 - vs UAB (Mar 09, 2024)

4 - at Murray State (Mar 30, 2024)

Hit by pitch: 4 - at South Carolina (Feb 24, 2024)
Caught stealing: 2 - at North Alabama (Feb 20, 2024)

2 - at Tennessee Tech (Feb 27, 2024)

Runners LOB: 13 - vs Alabama (Mar 26, 2024 at Huntsville, Ala.)

13 - at Valparaiso (04-14-24)

Hit into DP: 3 - vs Little Rock (Mar 03, 2024)

Fielding

Putouts: 42 - vs Little Rock (Mar 02, 2024) Assists: 23 - vs Little Rock (Mar 02, 2024)

Errors: 3 - vs Eastern Michigan (Feb 17, 2024)

3 - vs Eastern Michigan (Feb 18, 2024)

Passed balls: 2 - vs Eastern Michigan (Feb 18, 2024)
DPs turned: 3 - at South Carolina (Feb 25, 2024)

3 - vs Evansville (Apr 07, 2024)

Pitching

Innings pitched: 14.0 - vs Little Rock (Mar 02, 2024)

Runs allowed: 16 - vs Eastern Michigan (Feb 18, 2024) Earned runs: 15 - vs Kennesaw State (Mar 06, 2024)

15 - at Indiana (Mar 17, 2024)

Walks allowed: 14 - at Indiana (Mar 17, 2024)
Strikeouts: 16 - vs Little Rock (Mar 01, 2024)

Hits allowed: 14 - vs Eastern Michigan (Feb 18, 2024)

14 - at Indiana (Mar 16, 2024)

Doubles allowed: 7 - vs Eastern Michigan (Feb 18, 2024)

Triples allowed: 2 - vs UIC (Mar 22, 2024)

2024 SEASON PLAYER HIGHS



2024 Belmont Baseball Season Game Highs for Belmont (as of Apr 22, 2024) (All games)



INDIVIDUAL GAME HIGHS

Batting

At bats: 7 - SLAUGHTER, Sam at Valparaiso (04-14-24)
Runs scored: 4 - SLAUGHTER, Sam at Valparaiso (04-14-24)
4 - RANDO, Jack vs North Alabama (Apr 16, 2024)

Hits: 4 - (6 times)

RBIs: 5 - JONES, Max at Tennessee Tech (Feb 27, 2024)

5 - RANDO, Jack vs North Alabama (Apr 16, 2024)

Doubles: 3 - HEATON, Brodey at Murray State (Mar 28, 2024)

Triples: 1 - (7 times)
Home runs: 2 - (4 times)

Total bases: 11 - RANDO, Jack vs North Alabama (Apr 16, 2024)
Walks: 3 - GODSEY, Landon at South Carolina (Feb 23, 2024)

3 - JONES, Max vs UAB (Mar 09, 2024)

3 - HEATON, Brodey vs Southern Illinois (Apr 20, 2024)

Strikeouts: 4 - LAREAU, Michael at Valparaiso (04-12-24)

Sac hits: 1 - (10 times)
Sac flies: 1 - (12 times)
Stolen bases: 2 - (5 times)

Hit by pitch: 2 - HEATON, Brodey at South Carolina (Feb 24, 2024)

2 - RANDO, Jack at South Carolina (Feb 24, 2024)

Caught stealing: 1 - (14 times)

Runners LOB: 6 - LAREAU, Michael vs Little Rock (Mar 03, 2024)

Fielding

Putouts: 16 - GODSEY, Landon vs Little Rock (Mar 01, 2024)

16 - HEATON, Brodey vs Little Rock (Mar 02, 2024)

16 - HEATON, Brodey vs UAB (Mar 09, 2024)

Assists: 8 - DANIEL, Pete vs Little Rock (Mar 02, 2024) Errors: 2 - RANDO, Jack at South Carolina (Feb 24, 2024)

Passed balls: 2 - BARTON, Blake vs Eastern Michigan (Feb 18, 2024)

Pitching

Innings pitched: 8.0 - RUZICKA, Joe vs Little Rock (Mar 03, 2024)

Runs allowed: 8 - CIUFFETELLI, Blake vs Austin Peay (Apr 09, 2024)
Earned runs: 8 - CIUFFETELLI, Blake vs Austin Peay (Apr 09, 2024)

Walks allowed: 9 - PRYOR, Will at Valparaiso (04-12-24)
Strikeouts: 11 - PRYOR, Will vs Little Rock (Mar 01, 2024)
Hits allowed: 10 - BARATTA, Dominic vs Evansville (Apr 06, 2024)

Doubles allowed: 3 - (4 times)

Triples allowed: 2 - DUBY, Bill vs UIC (Mar 22, 2024)

Homers allowed: 3 - GRANZOW, Cade at Tennessee Tech (Feb 27, 2024)

Wild pitches: 4 - PRYOR, Will vs UAB (Mar 08, 2024)
Hit batters: 3 - RUZICKA, Joe vs UAB (Mar 10, 2024)

3 - CIUFFETELLI, Blake at Lipscomb (Apr 03, 2024)

2024 MISCELLANEOUS STATS



2024 Belmont Baseball Miscellaneous Stats for Belmont (as of Apr 22, 2024) (All games)



Multiple Hit Games	2	3	4	5+	Total
29 LANDERS, Mason	11	6	-	-	17
9 SLAUGHTER, Sam	8	5	-	-	13
39 RANDO, Jack	7	2	2	-	11
30 GODSEY, Landon	8	1	-	-	9
2 HEATON, Brodey	4	2	2	-	8
37 DANIEL, Pete	5	2	-	-	7
10 BARTON, Blake	2	3	2	-	7
33 BLESSINGER, Max	5	-	-	-	5
1 LAREAU, Michael	3	1	-	-	4
8 CLARKE, Jeff	3	-	-	-	3
15 JONES, Max	-	2	-	-	2
5 KIRKPATRICK, Sam	1	-	-	-	1
TEAM	57	24	6	0	87

Multiple RBI Games	2	3	4	5+	Total
29 LANDERS, Mason	8	3	3	-	14
2 HEATON, Brodey	9	-	3	-	12
39 RANDO, Jack	6	1	1	1	9
9 SLAUGHTER, Sam	8	1	-	-	9
10 BARTON, Blake	3	-	1	-	4
30 GODSEY, Landon	1	2	-	-	3
33 BLESSINGER, Max	1	2	-	-	3
37 DANIEL, Pete	2	-	-	-	2
5 KIRKPATRICK, Sam	2	-	-	-	2
15 JONES, Max	1	-	-	1	2
1 LAREAU, Michael	1	-	1	-	2
8 CLARKE, Jeff	1	-	1	-	2
6 GALASON, Kaden	1	-	-	-	1
34 ROGERS, Cade	1	-	-	-	1
TEAM	45	9	10	2	66

Hitting Streaks	Longest	Current	Reached Base Streaks	Longest	Current
29 LANDERS, Mason	20	1	29 LANDERS, Mason	21	1
9 SLAUGHTER, Sam	11	1	10 BARTON, Blake	18	18
2 HEATON, Brodey	11	1	39 RANDO, Jack	18	-
30 GODSEY, Landon	6	-	2 HEATON, Brodey	13	9
10 BARTON, Blake	6	-	37 DANIEL, Pete	12	-
39 RANDO, Jack	6	-	15 JONES, Max	11	2
8 CLARKE, Jeff	6	-	30 GODSEY, Landon	11	-
15 JONES, Max	5	1	9 SLAUGHTER, Sam	11	9
37 DANIEL, Pete	5	-	33 BLESSINGER, Max	10	1
1 LAREAU, Michael	4	-	8 CLARKE, Jeff	6	-
33 BLESSINGER, Max	3	1	1 LAREAU, Michael	5	-
7 ALLEN, Ty	2	-	5 KIRKPATRICK, Sam	3	-
5 KIRKPATRICK, Sam	2	-	7 ALLEN, Ty	2	-
34 ROGERS, Cade	2	-	34 ROGERS, Cade	2	-
6 GALASON, Kaden	2	-	6 GALASON, Kaden	2	-
20 FOOKS, Wyatt	1	-	17 OWEN, Heath	2	-
17 OWEN, Heath	1	-	20 FOOKS, Wyatt	1	-

2024 MISCELLANEOUS STATS



2024 Belmont Baseball Miscellaneous Stats for Belmont (as of Apr 22, 2024) (All games)

LEADOFF:



Starting Lineup By Position (Team W-L record when starter)

•		•
PITCHER: 27 PRYOR, Will 25 RUZICKA, Joe 36 BARATTA, Dominic 22 CIUFFETELLI, Blake 31 TIMBES, Jake 40 GRANZOW, Cade 32 BORDERS, Jalen 14 GUISEWITE, Caleb CATCHER:	10 10 7 4 3 3 2	(5-5) (6-4) (3-4) (1-3) (2-1) (2-1) (0-2) (1-0)
30 GODSEY, Landon 10 BARTON, Blake 17 OWEN, Heath FIRST BASE:	33 6 1	(17-16) (2-4) (1-0)
2 HEATON, Brodey SECOND BASE:	40	(20-20)
39 RANDO, Jack 15 JONES, Max 5 KIRKPATRICK, Sam THIRD BASE:	29 8 3	(14-15) (4-4) (2-1)
29 LANDERS, Mason SHORTSTOP:	40	(20-20)
37 DANIEL, Pete 5 KIRKPATRICK, Sam LEFT FIELD:	38 2	(19-19) (1-1)
33 BLESSINGER, Max 10 BARTON, Blake 8 CLARKE, Jeff 7 ALLEN, Ty CENTER FIELD:	25 11 3 1	(13-12) (6-5) (1-2) (0-1)
1 LAREAU, Michael 6 GALASON, Kaden 20 FOOKS, Wyatt RIGHT FIELD:	33 6 1	(16-17) (4-2) (0-1)
9 SLAUGHTER, Sam 7 ALLEN, Ty 10 BARTON, Blake 33 BLESSINGER, Max DESIGNATED HITTER:	31 5 3 1	(15-16) (2-3) (3-0) (0-1)
15 JONES, Max 8 CLARKE, Jeff 39 RANDO, Jack 9 SLAUGHTER, Sam 34 ROGERS, Cade 10 BARTON, Blake 20 FOOKS, Wyatt 30 GODSEY, Landon	13 12 4 4 3 2 1	(8-5) (6-6) (2-2) (1-3) (1-2) (0-2) (1-0) (1-0)

Starting Lineup By Lineup Spot (Team W-L record when starter)

LEADOFF:		
9 SLAUGHTER, Sam	27	(13-14)
37 DANIEL, Pete	8	(4-4)
15 JONES, Max	3	(1-2)
5 KIRKPATRICK, Sam	2	(2-0)
2ND SPOT:		, ,
39 RANDO, Jack	22	(10-12)
30 GODSEY, Landon	15	(8-7)
33 BLESSINGER, Max	3	(2-1)
3RD SPOT:	3	(2-1)
	00	(45.40)
29 LANDERS, Mason	33	(15-18)
30 GODSEY, Landon	4	(4-0)
2 HEATON, Brodey	2	(0-2)
33 BLESSINGER, Max	1	(1-0)
CLEANUP:		
2 HEATON, Brodey	21	(12-9)
10 BARTON, Blake	8	(4-4)
15 JONES, Max	6	(3-3)
9 SLAUGHTER, Sam	3	(1-2)
29 LANDERS, Mason	2	
		(0-2)
5TH SPOT:		(= 0)
2 HEATON, Brodey	16	(7-9)
10 BARTON, Blake	7	(4-3)
29 LANDERS, Mason	5	(5-0)
39 RANDO, Jack	4	(1-3)
30 GODSEY, Landon	4	(0-4)
15 JONES, Max	3	(2-1)
33 BLESSINGER, Max	1	(1-0)
6TH SPOT:		(10)
	0	(A E)
8 CLARKE, Jeff	9	(4-5)
33 BLESSINGER, Max	9	(2-7)
37 DANIEL, Pete	8	(6-2)
15 JONES, Max	5	(3-2)
1 LAREAU, Michael	3	(2-1)
34 ROGERS, Cade	2 2	(1-1)
9 SLAUGHTER, Sam	2	(0-2)
39 RANDO, Jack	1	(1-0)
2 HEATON, Brodey	1	(1-0)
7TH SPOT:	•	(. 0)
37 DANIEL, Pete	14	(8-6)
10 BARTON, Blake	6	(3-3)
30 GODSEY, Landon	4	(1-3)
8 CLARKE, Jeff	4	(2-2)
9 SLAUGHTER, Sam	3	(2-1)
33 BLESSINGEŔ, Max	3	(1-2)
39 RANDO, Jack	2	(2-0)
7 ALLEN, Ty	1	(0-1)
34 ROGERS, Cade	1	(0-1)
5 KIRKPATRICK, Sam	1	(0-1)
15 JONES, Max	i	(1-0)
		(1-0)
8TH SPOT:	40	(5.7)
1 LAREAU, Michael	12	(5-7)
33 BLESSINGER, Max	6	(3-3)
30 GODSEY, Landon	5	(4-1)
7 ALLEN, Tý	5	(2-3)
39 RANDO, Jack	4	(2-2)
37 DANIEL, Pete	3	(1-2)
15 JONES, Max	3	(2-1)
8 CLARKE, Jeff	1	(1-0)
5 KIRKPATRICK, Sam	i	(0-1)
9TH SPOT		(0.1)
GIH SPOI		

2024 MISCELLANEOUS STATS



2024 Belmont Baseball Miscellaneous Stats for Belmont (as of Apr 22, 2024) (All games)



STARTERS SUMMARY

						Po	sition	1								Batti	ng Or	der			
Player	GS	р	С	1b	2b	3b	ss	If	cf	rf	of	dh	1st	2nd	3rd	4th	5th	6th	7th	8th	9th
2 HEATON, Brodey	40			40											2	21	16	1			
29 LANDERS, Maso	40					40									33	2	5				
37 DANIEL, Pete	38						38						8					8	14	3	5
9 SLAUGHTER, Sa	35									31		4	27			3		2	3		
30 GODSEY, Lando	34		33									1		15	4		4		4	5	2
1 LAREAU, Michael	33								33									3		12	18
39 RANDO, Jack	33				29							4		22			4	1	2	4	
33 BLESSINGER, M	26							25		1				3	1		1	9	3	6	3
10 BARTON, Blake	22		6					11		3		2				8	7		6		1
15 JONES, Max	21				8							13	3			6	3	5	1	3	
8 CLARKE, Jeff	15							3				12						9	4	1	1
27 PRYOR, Will	10	10																			
25 RUZICKA, Joe	10	10																			
36 BARATTA, Domi	7	7																			
6 GALASON, Kade	6								6												6
7 ALLEN, Ty	6							1		5									1	5	
5 KIRKPATRICK, S	5				3		2						2						1	1	1
22 CIUFFETELLI, BI	4	4																			
31 TIMBES, Jake	3	3																			
34 ROGERS, Cade	3											3						2	1		
40 GRANZOW, Cad	3	3																			
32 BORDERS, Jalen	2	2																			
20 FOOKS, Wyatt	2								1			1									2
17 OWEN, Heath	1		1																		1
14 GUISEWITE, Cal	1	1											.								





								Α	LLE	N, T	у													
Year	avg	gp-gs	ab	r	h	2b	3 b	hr	rbi	tb	sig%	bb	hbp	so g	qdp	ob%	sf	sh	sb-at	t p	0	а	е	fld%
2024	.150	13-6	20	4	3	1	0	0	0	4	.200	1	0	6		.190	0	0	1-1		7	0		.875
TOTAL	.150	13-6	20	4	3	1	0	0	0	4	.200	1	0	6	0	.190	0	0	1-1		7	0	1	.875
Year	era	w-l	арр	gs	cg	sho	sv	ij	o h	1	r er	bb	so	2b	3 b	hr	b	of I	bavg	wp h	bp	bk	sfa	sha
2024	1.93	0-0	7	0	0	0/0	0	9.1	1 8	}	3 2	5	8	1	0	1	4	2 .	.216	1	0	0	0	0
TOTAL	1.93	0-0	7	0	0	0/0	0	9.1	1 8	3	3 2	5	8	1	0	1	4	2	.216	1	0	0	0	0
							В	ARA	TTA	, Do	mini	С												
Year	avg	gp-gs	ab	r	h	2b	3 b	hr	rbi	tb	slg%	bb	hbp	so (gdp	ob%	sf	sh	sb-at	t p	0	а	е	fld%
2022	.000	0-0	0	0	0	0	0	0	0	0	.000	0	0	0	0	.000	0	0	0-0		1	4	1	.833
2023	.000	0-0	0	0	0	0	0	0	0	0	.000	0	0	0	0	.000	0	0	0-0		1	1	1	.667
2024	.000	0-0	0	0	0	0	0	0	0	0	.000	0	0	0	0	.000	0	0	0-0		1	2	1	.750
TOTAL	.000	0-0	0	0	0	0	0	0	0	0	.000	0	0	0	0	.000	0	0	0-0		3	7	3	.769
Year	era	w-l	арр	gs	cg	sho	sv	ij	o h	1	r er	bb	so	2b	3 b	hr	b	of I	bavg	wp h	bp	bk	sfa	sha
2022	4.26	3-2	22	2	0	0/1	1	44.	42	2 2	3 21	17	36	5	2	6	19:	3	.247	0	3	0	0	3
2023	5.06	4-5	14	13	0	0/1	0	64.0				32	46	17	2	6	29		.275	5	6	0	5	2
2024	7.35	3-3	12	7	1	0/0	0	45.1	57	4	3 37	23	31	11	1	6	21	8 .	.306	2	4	1	4	1
TOTAL	5.51	10-10	48	22	1	0/2	1	153.2	168	3 10	6 94	72	113	33	5	18	70	7	.277	7	13	1	9	6
								BAR	TON	I, B	lake													
Year	avg	gp-gs	ab	r	h	2 b	3 b	hr	rbi	tb	slg%	bb	hbp	so g	gdp	ob%	sf	sh	sb-at	t p	0	а	е	fld%
2022	.290	20-8	31	8	9	1	0	0	1	10	.323	5	0	6	2	.389	0	0	2-2	5	9	1	0 1	.000
2023		59-58	219	32	57	15	3	4		90	.411	26	1	35	6	.337	3	0	7-7	46		27		.984
2024		23-22	86	15	31	6	1	0	14	39	.453	6	1	15	0	400	2	2	8-9		3	2		.985
TOTAL		102-88		55	97	22	4	4		39	.414	37	2	56	8	.358	5		17-18			30		.986
							В	LES	SING	ER	R, Ma	X												
Year	ava	an-ae	ab	r	h	2b	3b	hr	rbi	tb	slg%	bb	hhn	so g	ndn	ob%	c f	e h	ch-at	t n		•	•	fld%
2023	avg	gp-gs 56-51	190	30	50	9	1	4		73	.384	17	2	41	3 3	.327	<u>sf</u> 2	4	sb-at 8-9	11	2	a 2		.975
2023		30-26	103	14	19	2	2	2	12	31	.301	7	3	29	1	.257	0	0	5-6		5	1		.973
TOTAL		86-77	293	44	69	11	3	6	32 1		.355	24	5	70	4	.302	2	4	13-1			3		.974
								D O D	<u> </u>	_	1 - 1													
								BOR	DEK	3 , .	Jaien													
Year	avg	gp-gs	ab	r	h	2b	3 b	hr	rbi	tb	slg%	b b	hbp	so g	gdp	ob%	sf	sh	sb-at	t p	0	а	е	fld%
2020	.000	0-0	0	0	-	-	0	-	0	0		0	0	•	0		•	0	0-0		2	2		.000
2021	.000	0-0	0	0	0	0	0	0	0	0	.000	0	0	0	0	.000	0	0	0-0		0	9		.900
2022	.000	0-0	0	0	0		0	0	0	0	.000	0	0	0	0	.000	0	0	0-0		3	16		.905
2023	.000	0-0	0	0	0		0	0	0	0	.000	0	0	0	0	.000	0	0	0-0		1	2		.750
TOTAL	.000	0-0	0	0	0	0	0	0	0	0	.000	0	0	0	0	.000	0	0	0-0		6	29	4	.897
Year	era	w-l	арр	gs		sho	sv	ij			r er		so		3b	hr			bavg	wp h	bp	bk	sfa	sha
2020	6.10	1-0	6	2	0	0/0	0	10.1			8 7		12		0	0	4		.188	3	6	0	0	1
2021	6.85		17	3	0	0/1	0	22.1				16	19		1	2	10		.272	3	3	0	1	3
2022	3.04		15	15	0	0/2	0	80.0					61	14	1	5	34		.247	5	5	1	5	7
2023	9.50		7	5	0	0/0	0	18.0					25		2		8		.301	2	2	0	1	0
2024	54.00		5	2	0	0/0	0	3.2					4		1	3	4		.583	2	4	0	0	0
TOTAL	6.16	6-8	50	27	0	0/3	0	134.	134	10	0 92	90	121	29	5	11	62	1	.272	15	20	1	7	11





							CI	UFF	ETE	LL	I, Bla	ke												
Year	avg	gp-gs	ab	r	h	2b	3b	hr	rbi	tb	slg%	bb	hbp	so	gdp	ob%	sf	sh	sb-at	tt	ро	а	е	fld%
2024	.000	0-0	0	0	0	0	0	0	0	0		0	0	0	0	.000	0	0	0-0		2	3	0	1.000
TOTAL	.000	0-0	0	0	0	0	0	0	0	0		0	0	0	0	.000	0	0	0-0		2	3		1.000
Year	era	w-l	арр	gs	cg	sho	sv	i	р	h	r e	r bl	o so	21	b 31	hr		bf	bavg	wp	hbp	bk	sfa	sha
2024	6.46	1-3	18	4	0	0/0	0	30.		1	24 22	2 14	1 33	(<u> </u>	5	14	14	.256	1	7	1	1	1
TOTAL	6.46	1-3	18	4	0	0/0	0	30.			24 22							14	.256	1	7		1	
								CL	AR	ΚE,	Jeff													
Year	avg	gp-gs	ab	r	h	2b	3b	hr	rbi	tb	slg%	bb	hbp	so	gdp	ob%	sf	sh	sb-at	tt	ро	а	е	fld%
2023		48-42	162	34	44	14	1	5	25	75		27	5	52	1	.392	0	1	8-8		91	0		.958
2024	.254	27-15	63	10	16	1	0	3	12	26	.413	6	0	19	0	.314	1	2	1-1		7	0	0	1.000
TOTAL	.267	75-57	225	44	60	15	1	8	37	101	.449	33	5	71	1	.371	1	3	9-9		98	0		.961
								DA	NIE	L, F	Pete													
Year	avg	gp-gs	ab	r	h	2b	3b	hr	rbi	tb	slg%	bb	hbp	so	gdp	ob%	sf	sh	sb-at	tt	ро	а	е	fld%
2024		39-38	143	26	30	9	0	1	9		.294	11	2	32	3	.274	1	0	0-1			112	10	.943
TOTAL		39-38	143	26	30	9	0	1	9		.294	11	2	32	3	.274	1	0	0-1			112		.943
								D	UB'	Y, E	Bill													
Year	avg	gp-gs	ab	r	h	2b	3b	hr	rbi	tb	slg%	bb	hbp	so	gdp	ob%	sf	sh	sb-at	tt	ро	а	е	fld%
2024	.000	0-0	0	0	0	0	0	0	0	0		0	0	0	0	.000	0	0	0-0		1	0		1.000
TOTAL	.000	0-0	0	0	0	0	0	0	0	0		0	0	0	0	.000	0	0	0-0		1	0		1.000
Year	era	w-l	арр	gs	cg	sho	sv	i	р	h	r e	r bl	so so	21	b 31	hr		bf	bavg	wp	hbp	bk	sfa	sha
2024	6.23	1-2	14	0	0	0/0	2	21.	2 2	3	15 15	5 7	24	2	2 2	10	ç	94	.267	2	1	0	0	0
TOTAL	6.23	1-2	14	0	0	0/0	2	21.	2 2	3	15 15	5 7	24	2	2 2	2 10	(94	.267	2	1	0	0	0
								FO	OKS	3, W	/yatt													
Year	avg	gp-gs	ab	r	h	2b	3 b	hr	rbi	tb	slg%	bb	hbp	so	gdp	ob%	sf	sh	sb-at	tt	ро	а	е	fld%
2024	.250	2-2	4	1	1	0	0	0	1	1	.250	1	0	0	0	.400	0	0	0-0		2	0	0	1.000
TOTAL	.250	2-2	4	1	1	0	0	0	1	1		1	0	0	0	.400	0	0	0-0		2	0		1.000
							G	ALA	ASO	Ν,	Kade	n												
Year	ava	gp-gs	ab	r	h	2b	3b	hr	rhi	th	slg%	hh	hhn	80	adn	ob%	e f	e h	sh-ai	++	ро	а	е	fld%
2023		15-3	14	2					0	4			0						1-1		6	8		.824
2023		24-6	25	7		•	0	1	4		.240		1			.258					12	0		.857
TOTAL		39-9					0	1			.256					.292					18			.839
							G	OD	SEY	′, L:	ando	n												
Voor	2112	an ac	ah	_		26							hhn		adr	oh 9/	c.f	c h	ch s		20	•	•	fl4%
Year		gp-gs									slg%													fld%
2024		37-34					1				.412		4			.331					255			1.000
TOTAL	.237	37-34	131	24	31	9	1	4	16	54	.412	15	4	28	1	.331	1	1	1-2	2	255	12	U	1.000





							(GRA	NZC	OW,	, Cad	е											
Year	avg	gp-gs	ab	r	h	2b	3b	hr	rbi	tb	slg%	bb	hbp	so	gdp	ob%	sf s	h sb-a	tt	ро	а	е	fld%
2023	.000	0-0	0	0	0	0	0	0	0	0		0	0	0	0	.000		0 0-0		2	3		.000
TOTAL	.000	0-0	0	0	0	0	0	0	0	0	.000	0	0	0	0	.000	0	0 0-0		2	3	0 1	.000
Year	era	w-l	арр	gs	cg	sho	sv	i	р	h	r e	r bk	so	2 b	3 b	hr	bf	bavg	wp	hbp	bk	sfa	sha
2023	8.34	1-2	15	0	0	0/0	0	22.	2 2	8	22 2	1 20) 14	7	0	2	120	.308	2	5	0	1	2
2024	3.93	3-1	11	3	0	0/0	0	36.	2 3	0	16 1	6 20	30) 4	0	7	153	.231	3	1	0	1	1
TOTAL	5.61	4-3	26	3	0	0/0	0	59.	1 5	8	38 3	7 40) 44	11	0	9	273	.262	5	6	0	2	3
							G	UIS	EW	TE,	, Cale	b											
Year	avg	gp-gs	ab	r	h	2b	3b	hr	rbi	tb	slg%	bb	hbp	so	gdp	ob%	sf s	h sb-a	tt	ро	а	е	fld%
2023	.000	0-0	0	0	0	0	0	0	0	0		0	0	0	0	.000		0 0-0		2	3		.000
TOTAL	.000	0-0	0	0	0	0	0	0	0	0		0	0	0	0	.000		0 0-0		2	3		.000
Year	era	w-l	арр	gs	cg	sho	sv	i	р	h	r e	r bk	so	2 b	3 b	hr	bf	bavg	wp	hbp	bk	sfa	sha
2022	6.43	0-0	8	0	0	0/0	0	7.	0	8	5	5 5	5 8	1	1	1	35	.276	0	1	0	0	0
2023	6.53	1-1	20	0	0	0/0	1	30.	1 3	9	27 2	2 13	3 32	2 8	1	6	148	.312	2	7	1	1	1
2024	6.35	1-0	7	1	0	0/0	0	11.	1 1	4	9	8 4	1 5	5 2	0	3	51	.318	2	1	0	1	1
TOTAL	6.47	2-1	35	1	0	0/0	1	48.	2 6	51	41 3	5 22	2 45	5 11	2	10	234	.308	4	9	1	2	2
								HAR	RDE	N, E	Ethar												
Year	avg	gp-gs	ab	r	h	2b	3b	hr	rbi	tb	slg%	bb	hbp	so	gdp	ob%	sf s	h sb-a	tt	ро	а	е	fld%
2022	.000	1-0	1	0	0	0	0	0	0	0	.000	0	0	0	0	.000		0 0-0		0	3		.000
2023	.250	45-39	132	17	33	7	0	2	13	46	.348	10	4	33	1	.318	2	1 4-6		45	6	2	.962
TOTAL	.248	46-39	133	17	33	7	0	2	13	46	.346	10	4	33	1	.315	2	1 4-6		45	9	2	.964
Year	era	w-l	арр	gs	cg	sho	sv	i	р	h	r e	r bk	so	2 b	3 b	hr	bf	bavg	wp	hbp	bk	sfa	sha
2022	3.14	1-1	8	0	0	0/0	0	14.	1 1	4	6	5 4	15	5 1	0	0	58	.275	0	2	0	0	1
2023	2.61	5-2	21	2	0	0/1	7	48.	1 2	8	16 1	4 12	2 43	3	0	3	182	.171	2	2	0	2	1
TOTAL	2.73	6-3	29	2	0	0/1	7	62.	2 4	2	22 1	9 16	5 58	3 4	0	3	240	.195	2	4	0	2	2
							ŀ	IEA	TON	I, B	rode	у											
Year	avg	gp-gs	ab	r	h	2b	3b	hr	rbi	tb	slg%	bb	hbp	so	gdp	ob%	sf s	h sb-a	tt	ро	а	е	fld%
2020	.239	17-17	67	11	16	1	0	1	10	20	.299	6	6	7	1	.346	2	0 1-3	1	23	6	2	.985
2021	.298	46-46	168	16	50	9	1	3	44	70	.417	21	4	38	5	.381	4	0 1-3	3	56	15	5	.987
2022	.325	59-59	243	42	79	19	4	13	62	145	.597	18	3	61	4	.376	2	0 9-1	1 5	16	28	2	.996
2023	.267	59-57	217	33	58	11	1	10	44	101	.465	27	2	50	3	.351	2	0 5-8	3	88	31	3	.993
2024	.301	40-40	146	26	44	10	0	10	42	84	.575	23	4	35	1	.410	0	0 0-0	3	04	26	2	.994
TOTAL	.294	221-219	841	128	247	50	6	37	202	420	.499	95	19	191	14	.374	10	0 16-2	5 16	87 1	106	14	.992
							Н	ERN	ΑN	DEZ	Z, Za	c h											
Year	avg	gp-gs	ab	r	h	2b	3b	hr	rbi	tb	slg%	bb	hbp	so	gdp	ob%	sf s	h sb-a	tt	ро	а	е	fld%
2024	.000	0-0	0	0	0	0	0	0	0	0	.000	0	0	0	0	.000	0	0 0-0		0	3	0 1	.000
TOTAL	.000	0-0	0	0	0	0	0	0	0	0	.000	0	0	0	0	.000	0	0 0-0		0	3	0 1	.000
Year	era	w-l	арр	gs	cg	sho	sv	i	р	h	r e	r bk	so	2 b	3 b	hr	bf	bavg	wp	hbp	bk	sfa	sha
2024	12.60	0-0	10	0	0	0/0	0	10.	0	5	18 1	4 23	3 9) 1	0	1	64	.147	3	4	0	1	2
TOTAL	12.60	0-0	10	0	0	0/0	0	10.	0	5	18 1	4 23		1	0	1	64	.147	3	4	0	1	2





								J(ONE	S, I	Max													
Year	ava	gp-gs	ab	r	h	2b	3b	hr	rbi	tb	slg%	hh	hbp	80	gdp	ob%	e f	sh	sb-at	t p	^	а		fld%
2023		27-23	75	10	14	2	0	0	2	16		21	2	22	3	.378	0	0	0-0		<u>6</u>	15		.000
2024		27-21	77	10	18	2	0	1	11	23		14	1	18	1	.359	0	0	0-2	14		35		.961
TOTAL		54-44	152	20	32	4	0	1	13	39		35	3	40	4	.368	0	0	0-2	2		50		.972
101712		0	.02					•								.000	·	Ů	0 2		•		-	.012
							KI	IRKI	PAT	RIC	K, Sa	m												
Year	avg	gp-gs	ab	r	h	2b	3b	hr	rbi	tb	slg%	bb	hbp	so	gdp	ob%	sf	sh	sb-at	t p	0	а	е	fld%
2023	.271	52-51	199	30	54	8	1	2	25	70	.352	8	5	26	2	.310	4	7	7-9	58	8 1	19	9	.952
2024	.133	15-5	30	3	4	1	0	0	5	5	.167	2	0	10	1	.188	0	0	2-2	1	1	13	2	.923
TOTAL	.253	67-56	229	33	58	9	1	2	30	75	.328	10	5	36	3	.294	4	7	9-11	69	9 1	32	11	.948
								KRI	DE	R, A	ustin													
Year	avg	gp-gs	ab	r	h	2b	3b	hr	rbi	tb	slg%	bb	hbp	so	gdp	ob%	sf	sh	sb-at	t p	0	а	е	fld%
2022	.000	2-0	2	0	0	0	0	0	0	0		0	0	1	0	.000	0	0	0-0		1	0		.000
2023	.000		2	0	0	0	0	0	0	0		0	0	1	0	.000	0	2	0-0	14		0		.000
TOTAL	.000		4	0	0	0	0	0	0	0		0	0	2	0	.000	0	2		1:		0		.000
							L	.AN	DEF	RS,∣	Maso	n												
Vaar	214	an an	ah	_	h	26	2 h	h.,	"h:	46	o l = 0/	h h	hhn		~ d n	a h 0/	۰,	a h	ah at		_	_		t1 4 0/
Year		gp-gs	<u>ab</u>	<u>r</u>		2b	3b	<u>hr</u>	rbi				hbp		gdp	ob%			sb-at			<u>a</u>		fld%
2021		24-21	75	9	16	6	0	3	13	31	.413	8	2	12	0	.306	0	0	1-1	2		3	1	.970
2022		32-22	96	14	26	8	0	0	11	34		7	0	18	2	.314	2	0	1-1		6	11	2	.895
2023		60-60	238	39	66	14	1	12		118		22	4	39	5	.345	3	0	1-2	5		96	8	.949
2024 TOTAL		40-40 156-143	160 569	33 95	55 163	8 36	1 2	14 29		107 290		15 52	2 8	22 91	4 11	.400 .350	3 8	1 1	3-3 6-7	2: 11	ა 0 1	77 87		.971 .955
							- 1	ΔR	FΔI	J M	ichae	<u> </u>												
										,	<u> </u>	•			l									
Year		gp-gs	<u>ab</u>	<u>r</u>	<u>h</u>	2b	3b	hr_			slg%		hbp		gdp	ob%			sb-at			<u>a</u>		fld%
2024		36-33	102	23 23	19	4	0	3	11	32		10	6	33	2	.294 .294	1	1	4-5	9		1		.000
TOTAL	.100	36-33	102	23	19	4	0	3	11	32	.314	10	6	33	2	.294	1	1	4-5	9	ı	1	UI	.000
								L	ISS	, На	nk													
Year	avg	gp-gs	ab	r	h	2b	3b	hr	rbi	tb	slg%	bb	hbp	so	gdp	ob%	sf	sh	sb-at	t p	0	а	е	fld%
2024	.000	0-0	0	0	0	0	0	0	0	0	.000	0	0	0	0	.000	0	0	0-0		1	5	0 1	.000
TOTAL	.000	0-0	0	0	0	0	0	0	0	0	.000	0	0	0	0	.000	0	0	0-0		1	5	0 1	.000
Year	era	w-l	арр	gs	cg	sho	sv		ip	h	r e	r bl	b so	2	b 3b	hr		bf	bavg	wp h	bр	bk	sfa	sha
2024	3.21	2-2	14	0	0	0/0	2	28	.0	29	11 10) 1(24	. ;	5 2	2 1	12	22	.271	1	4	1	1	0
TOTAL		2-2	14	0	0	0/0	2	28			11 10		24		5 2				.271	1	4	1	1	0
								0 V	N E N	۱, H	eath													
Year	ava	an-ae	ab	r	h	2b	3b	hr	rbi	th	slg%	hb	hbp	80	gdp	ob%	e f	s h	sb-at	t n	0	a	۵	fld%
2023	.250	gp-gs 3-1		1										2					0-0			_a ၁		.000
2023		3-1 10-1	4	0	1 1	0	0	0	0		.250 .125	2	0 1	3	0	.500 .222	0	0	0-0	10 2		2 1		.000
TOTAL		13-2	8 12	1	2		0	0	0		.167	2		5 5	0			0		3		3		.000
IOIAL	.107	13-2	12	- 1		U	U	U	U		.107	2	ı	3	U	.555	U	U	0-0	J	1	J	U	.000





							Р	RITC	HET	T, F	Phili	0												
Year	avg	gp-gs	ab	r	h	2b	3b	hr	rbi	tb s	slg%	bb	hbp	so g	ıdp	ob%	sf	sh	sb-at	t	ро	а	e_	fld%
								PR	YOR	, W	ill													
Year	avg	gp-gs	ab	r	h	2b	3b	hr	rbi	tb s	slg%	bb	hbp	so g	ıdp	ob%	sf s	sh	sb-at	t	ро	а	е	fld%
2023	.000	0-0	0	0	0	0	0	0	0	0	.000	0	0	0	0	.000	0	0	0-0		2	8	3	.769
2024	.000	0-0	0	0	0	0	0	0	0	0	.000	0	0	0	0	.000	0	0	0-0		4	1	0 1	1.000
TOTAL	.000	0-0	0	0	0	0	0	0	0	0	.000	0	0	0	0	.000	0	0	0-0		6	9	3	.833
Year	era	w-l	арр	gs	cg	sho	sv	ip	o h	ı	r er	bb	so	2b	3b	hr	b	f b	avg	wp	hbp	bk	sfa	sha
2023	4.22	4-2	19	4	0	0/1	0	59.2	2 60	34	28	21	58	12	1	8	264	1 .:	264	7	9	0	4	3
2024	4.41	3-2	10	10	0	0/0	0	51.0	46	26	25	33	58	9	1	5	234	1 .:	243	4	6	0	4	2
TOTAL	4.31	7-4	29	14	0	0/1	0	110.2	2 106	60	53	54	116	21	2	13	498	3 .	255	11	15	0	8	5
								RA	NDO	, Ja	ck													
Year	avq	gp-gs	ab	r	h	2b	3b	hr	rbi	tb s	slg%	bb	hbp	so g	ıdp	ob%	sf s	s h	sb-at	t	ро	а	е	fld%
2021		40-38	127	24	30	3	0	1			.283	20	4	32	4	.355	1	9	4-5			100		.961
2022	.162	30-9	37	4	6	0	0	0	5		.162	8	1	6	1	.313	2	0	2-3		34	37	1	.986
2023	.250	59-55	196	34	49	9	0	3	22 6	67	.342	25	5	36	2	.348	1	7	10-12	2 .	130	118	10	.961
2024	.315	37-33	127	30	40	5	2	7	35	70	.551	19	7	28	1	.426	2	3	6-7		70	71	6	.959
TOTAL	.257	166-135	487	92	125	17	2	11	75 17	79	.368	72	17	102	8	.368	6 1	19	22-27	7 :	305	326	24	.963
								ROG	ERS	, C	ade													
Year	avg	gp-gs	ab	r	h	2b	3b	hr	rbi	tb s	sla%	bb	hbp	so g	ıdp	ob%	sf s	sh	sb-at	t	ро	а	e	fld%
2023	.115	12-8	26	2	3	0	0	0	2		.115	3	0	6	0	.194	2	1	0-0	•	28	0		1.000
2024	.235	10-3	17	4	4	2	0	0	3		.353	2	1	7	0	.350	0	0	1-1		2	0		1.000
TOTAL		22-11	43	6	7	2	0	0	5		.209	5	1	13	0	.255	2	1	1-1		30	0		1.000
								RUZ	ZICK	A. J	oe													
Year	avg	gp-gs	<u>ab</u>	r	<u>h</u>	2b	_3b_	hr_			slg%	<u>bb</u>			iqb ∪	ob%			sb-at	<u>t </u>	po	a		fld%
2023 2024	.000	0-0 0-0	0	0	0	0	0	0	0		.000	0	0 0	0 0	0	.000	0	0	0-0 0-0		2	10 3		1.000 1.000
TOTAL	.000	0-0	0	0	0	0	0	0	0		.000	0	0	0	0	.000	0	0	0-0		5	13		1.000
v															•									
Year	era	w-l	app	gs		sho	sv_	ip			r er			2b	3b				avg		hbp			sha_
2023 2024	5.59 6.13	1-4 3-4	14 10	13 10	0 1	0/0 1/0	0	48.1 47.0		40 32		38 35	54 35	7 9	1 2		24 ² 220		281 229	7 7	10 11	1	2	
TOTAL	5.85		24	23		1/0	0	95.1			62								257					
							9	LAU																
								LAU		∟ I	Jan													
Year		gp-gs	ab	r		2b	3b				slg%	bb				ob%					ро	а		fld%
2023		52-44	154	24	40	13	0				.481	36	4	45		.410			6-12		57	1		.951
2024		38-35	143	33	49	7	0	5			.497	20	4	25		.437			13-18		58	3		.984
TOTAL	.300	90-79	297	57	89	20	0	12	57 14	45	.488	56	8	70	1	.423	1	0	19-30) .	115	4	4	.967





						TESH, Simon																	
Year	avg	gp-gs	ab	r	h	2b	3b	hr	rbi	tb s	slg%	bb ł	nbp	so g	ıdp	ob%	sf sl	h sb-a	tt	ро	а	е	fld%
2023	.000	0-0	0	0	0		0	0	0		.000	0	0	0	0	.000		0-0		2	4		.000
TOTAL	.000	0-0	0	0	0	0	0	0	0	0	.000	0	0	0	0	.000	0 (0-0		2	4	0 1	.000
Year	era	w-l	арр	gs	cg	sho	sv	ip	h		r er	bb	so	2b	3b	hr	bf	bavg	wp	hbp	bk	sfa	sha
2023	3.78	1-1	18	0	0	0/0	1	33.1	30	15	14	12	23	5	0	2	137	.248	1	2	1	1	1
2024	13.50	0-0	1	0	0	0/0	0	2.2	5	4	4	2	1	1	0	2	14	.417	0	0	0	0	0
TOTAL	4.50	1-1	19	0	0	0/0	1	36.0	35	19	18	14	24	6	0	4	151	.263	1	2	1	1	1
								THI	ELK	E, J	ett												
Year	avg	gp-gs	ab	r	h	2b	3b	hr	rbi	tb s	slg%	bb h	ıbp	so g	jd p	ob%	sf s	h sb-a	tt	ро	а	е	fld%
2023	.000	0-0	0	0	0	0	0	0	0	0	.000	0	0	0	0	.000	0 (0-0		0	7	0 1	.000
TOTAL	.000	0-0	0	0	0	0	0	0	0	0	.000	0	0	0	0	.000	0 (0-0		0	7	0 1	.000
Year	era	w-l	арр	gs	cg	sho	sv	ip	h		r er	bb	so	2b	3b	hr	bf	bavg	wp	hbp	bk	sfa	sha
2023	4.76	5-1	24	0	0	0/1	3	45.1	46	27	24	19	57	11	0	5	207	.257	4	4	0	2	3
2024	6.35	0-0	3	0	0	0/0	1	5.2	6	4	4	4	7	0	0	0	29	.261	0	2	0	0	0
TOTAL	4.94	5-1	27	0	0	0/1	4	51.0	52	31	28	23	64	11	0	5	236	.257	4	6	0	2	3
TIMBES, Jake																							
Year	avg	gp-gs	ab	r	h	2b	3b	hr	rbi	tb s	slg%	bb h	ıbp	so g	ıdp	ob%	sf s	h sb-a	tt	ро	а	е	fld%
2023	.000	0-0	0	0	0	0	0	0	0	0	.000	0	0	0	0	.000	0 (0-0		1	3	1	.800
2024	.000	0-0	0	0	0	0	0	0	0	0	.000	0	0	0	0	.000	0 (0-0		3	2	0 1	.000
TOTAL	.000	0-0	0	0	0	0	0	0	0	0	.000	0	0	0	0	.000	0 (0-0		4	5	1	.900
Year	era	w-l	арр	gs	cg	sho	sv	ip	h		r er	bb	so	2b	3b	hr	bf	bavg	wp	hbp	bk	sfa	sha
2023	7.33	0-1	16	0	0	0/1	0	23.1	24	22	19	19	23	3	1	6	113	.270	4	3	0	1	1
2024	2.16	2-0	3	3	0	0/0	0	16.2	14	5	5 4	4	8	4	0	1	71	.212	1	1	0	0	0
TOTAL	5.18	2-1	19	3	0	0/1	0	40.0	38	27	23	23	31	7	1	7	184	.245	5	4	0	1	1
								W	U, K	ade	n												
Year	avg	gp-gs	ab	r	h	2b	3b	hr	rbi	tb s	slg%	bb h	nbp	so g	jd p	ob%	sf sl	h sb-a	tt	ро	а	е	fld%
ZUGER, Jordan																							
Year	avg	gp-gs	ab	r	h	2b	3b	hr	rbi	tb s	sla%	bb h	nbp	so g	ıdp	ob%	sf s	h sb-a	tt	ро	а	е	fld%
2022	.000	0-0	0	0	0		0	0	0		.000	0	0	0	0	.000	0 (2	3		.000
2023	.000	0-0	0	0	0		0	0	0		.000	0	0	0	0	.000		0-0		4	4		.800
2024	.000	0-0	0	0	0		0	0	0		.000	0	0	0	0	.000		0-0		0	3		.000
TOTAL	.000	0-0	0	0	0		0	0	0		.000	0	0	0	0	.000		0-0			10		.889
Year	era	w-l	арр	gs	cg	sho	sv	ip	h		r er	bb	so	2b	3b	hr	bf	bavg	wp	hbp	bk	sfa	sha
2022	4.50			11	0	0/0	0	34.0				17	21	6	0	4	152		4	1	1	0	0
2023	8.05	2-6		11	1	0/0	0	50.1				13	35	16	2		230	.335	3	4	0	2	2
2024	7.62		20	0	0	0/0	1	28.1				13	28	8	0	6	140	.322	5	2	0	1	3
TOTAL	6.87			22	1	0/0	1	112.2				43	84	30	2			.317	12	7	1	3	5

THE LAST TIME...

// TEAM

	10.0
Shutout an Opponent	12-0 vs. Evansville (4///24)
Shutout Consec. Games	loledo x2. (2/19-2/20/22)
Was Shutout	5-0 vs Kansas (3/4/23)
Won 10+ Consec, Games	2/19/22-3/6/22
Won an Extra Innings Game	5-3 at Bradley (12) (5/19/23)
Lost an Extra Innings Game	3-5 vs. Little Rock (14) (3/2/24)
Won a 7-Inning Game	12-0 vs. Evansville (4/7/24)
Lost a 7-Inning Game 2	-15 vs. Kenneesaw State (3/6/24)
Completed a 3-game sweep	at Murray State (3/23-30/24)
Completed a 4-game sweep	vs. Lindenwood (3/17-3/19/23)
Swept a Conference Series	at Murray State (3/23-30/24)
Swept a 3-game series on the Roa	ad at Murray State (3/23-30/24)
Swept a Conference Series on Ro Swept a P5 Opponent	ad at Murray State (3/23-30/24)
Swept a P5 Opponent	at Purdue (4/22-4/24/22
Won a P5 series	vs. Kansas (3/3-3/5/23)
Won Both Games of a Doublehea	der at Evansville (4/2/23)
Got Swept	vs. Southern Illinois (4/19-21/24)
Scored 10+ Runs	(15) vs North Alabama (4/16/24)
Scored 15+ Runs	(15) vs North Alabama (4/16/24)
Scored 20+ Runs (21)	
Scored 30+ Runs	
Scored 10+ Runs in One Inning	
Scored 15+ Runs in One Inning	(20) at UT Martin (3/29/15)
Scored 20+ Runs in One Inning	(20) at UT Martin (3/29/15)
Scored 5+ Runs in Consec. Inning	s at Murray State (3/30/24)
Scored 5+ Runs in the B9	(5) vs. UT Martin (3/24/18)
Had 15+ Hits	(18) vs North Alabama (4/16/24)
Had 20+ Hits	(21) at Murray State (3/28/24)
Had 30+ Hits	(31) at UT Martin (3/29/15)
Hit 5+ Home Runs	(6) vs. UT Martin (2/19/23)
Hit 2+ Home Runs in One Inning	(2, T6) at Murray State (3/30/24)
Hit GS in Consecutive Games	at Evansville (4/1-4/2/23)
Had 3 Different Players Hit Home	
Had 5 Different Players Hit Home	
Allowed 10+ Runs and Won	
Drew 10+ Walks	
Had 5+ Doubles	
Had 10+ Doubles (10)	
Overcame a 5+ Run Deficit and W	on (7) vs. SIUE (5/26/22)
Had a Walk-Off Victory	vs. SIUF (5/26/22)
Threw a No-Hitter	
Threw a Perfect Game	
Allowed Less Than 3 Hits	(2) at Valparaiso (4/12/24)
Struck out 10+ Batters	
Struck out 15+ Batters	(16) vs. Little Rock (3/1/24)
Struck out 10+ Batters in 2 Conse	c Games vs CII (2/27/21)
Defeated a Top 5 Team	
Defeated a Top 10 Team	
Defeated a Top 25 Team 11-2	at #21 South Carolina (2/24/24)
	, at the 1.50 at 1.00 to the 1.2 ft. 2 ft.

// INDIVIDUAL

Hit 2+ Doubles J. Rando & B. Heaton vs. N. Alabama (4/16/24) Had 5+ RBI in a Game (5) Jack Rando vs. N. Alabama (4/16/24) Had 7+ RBI in a Game (7) B.Kocher vs. Murray St. (4/30/17) Had 5+ Hits in a Game (5) S. Kirkpatrick at Evansville (4/2/23) Had 2+ hits in an Inning (T7) M. Landers at Murray State (3/30/24) Stole 3+ Bases in a Game (4) S. Kirkpatrick at Evansville (4/2/23) Stole 4+ Bases in a Game (4) S. Kirkpatrick at Evansville (4/2/23) Had a 10+ Game Hit Streak (20) M. Landers (3/15-4/19/24) Had a 12+ Game Hit Streak (20) M. Landers (3/15-4/19/24) Had a 15+ Game Hit Streak (20) M. Landers (3/15-4/19/24) Had a 20+ Game On-Base Streak (27) M. Landers (3/26/23-2/16/24) Had 10+ Strikeouts in a Game (11) W. Pryor vs. Little Rock (4/1/24) Had 13+ Strikeouts in a Game (13) A. Bean at UT Martin (5/7/22) Had 25+ Strikeouts in a Game (26) C.Spain vs. CBC (4/13/79) Pitched a Complete Game (9-inn) A. Bean vs Illinois State (3/24/23) Pitched a Complete Game (7-inn) D. Baratta at. Murray State (3/29/24) Pitched a Shutout J. Ruzicka vs. Evansville (4/7/24) Pitched a No-Hitter Buckelew + Brody vs. UT Martin (4/5/14) Hit 2 Home Runs in a Game J. Clarke at Valparaiso (4/13/24) Hit 3 Home Runs in a Game D.Gardner vs. EIU (4/6/19) Hit a Grand Slam B. Heaton at Valparaiso (4/12/24) Hit a Walk-Off Home Run J. Behrends vs. EIU (5/14/22) Homered 2 Straight Games M. Landers & J. Clarke (4/13/24-4/14/24) Homered 3 Straight Games M. Landers (3/29/24 -4/5/24) Homered 4 Straight Games M. Landers (3/15/24 - 3/23/24) Homered 5 Straight Games M. Landers (3/15/24 - 3/23/24) Hit for the Cycle Scored 5+ Runs in a Game (5) T. Fullerton at UT Martin (3/29/15) 3+ Players Hit 2+ Home Runs (4) at UT Martin (3/29/15) 3+ Players Hit 2+ Doubles (3) vs. Fairleigh Dickinson (2/24/18) 5+ Players Hit a Double (5) at. Valparaiso (4/14/24) 2+ Players Draw 3+ Walks (2) vs. SIUE (3/19/21) 2+ Hits vs. Ranked Team (2) S. Slaughter vs. #3 Vanderbilt (3/19/24) Scored 3+ R vs. a Ranked Team (3) C. Shacklett at OLM (3/7/21) Hit a HR vs. a Ranked Team B. Heaton & L. Godsey (2/24/24) Hit a HR vs. a Power 5 Team M. Landers vs. #3 Vanderbilt (3/19/24) Hit 2 HR vs. a Power 5 Team (2) T. Crider at Purdue (4/22/22 Had 3+ RBI vs. a Power 5 Team (3) L. Godsey vs. #21 South Carolina (2/24/24) Had 4+ RBI vs. a Ranked Team N. Egli at Ga. Tech (3/5/17) Had 5+ RBI vs. a Power 5 Team W. Dodd vs. Vanderbilt (3/6/12) Had 3+ Hits vs. a Power 5 Team (3) Barton vs. #16 Alabama (3/26/23) Recorded 5+ K's vs. a Power 5 Team (7) B. Cuffetelili vs. #16 Alabama (3/26/24) Had 5+ K's vs. a Ranked Team (7) B. Cuffetelili vs. #16 Alabama (3/26/24) Had 8+ K's vs. a Power 5 Team (9) A. Bean vs. Kansas (3/3/23) Had 10+ K's vs. a Power 5 Team (11) D. King vs. NU (2/25/17) Stole 2+ Bases vs. a P5 Team (2) G. Lipscomb at No. 4 UT (5/18/21)

BRUINS BY THE NUMBERS

42

MLB Draft Selections in program history

39

Wins during 2022 season, tying the program record



Conference Championships



NCAA Tournament Appearances