Contents lists available at ScienceDirect

Progress in Particle and Nuclear Physics

journal homepage: www.elsevier.com/locate/ppnp





Review

Status and perspectives of neutrino physics

M. Sajjad Athar^a, Steven W. Barwick^b, Thomas Brunner^{c,d}, Jun Cao^e, Mikhail Danilov^f, Kunio Inoue^g, Takaaki Kajita^{h,*}, Marek Kowalski^{i,j}, Manfred Lindner^{k,*}, Kenneth R. Long¹, Nathalie Palanque-Delabrouille^{m,n}, Werner Rodejohann^k, Heidi Schellman^o, Kate Scholberg^p, Seon-Hee Seo^q, Nigel J.T. Smith^{d,r,s,*}, Walter Winter^j, Geralyn P. Zeller^t, Renata Zukanovich Funchal^u

^a Department of Physics, Aligarh Muslim University, Aligarh 202002, India

^b Department of Physics and Astronomy, University of California, Irvine, CA 92697, USA

^c Physics Department, McGill University, Montréal, Québec H3A 2T8, Canada

^d TRIUMF, Vancouver, British Columbia V6T 2A3, Canada

^e Institute of High Energy Physics, Chinese Academy of Sciences, Beijing 100049, China

f Lebedev Physical Institute of the Russian Academy of Sciences, 53 Leninskiy Prospekt, Moscow, 119991, Russia

^g Research Center for Neutrino Science, Tohoku University, Sendai 980-8578, Japan

h Research Center for Cosmic Neutrinos, Institute for Cosmic Ray Research (ICRR), The University of Tokyo, 5-1-5, Kashiwanoha,

Kashiwa, Chiba, 277-8582, Japan

ⁱ Institut für Physik, Humboldt-Universität zu Berlin, D-12489 Berlin, Germany

^j DESY, D-15738 Zeuthen, Germany

^k Max-Planck-Institut für Kernphysik, Saupfercheckweg 1, 69117 Heidelberg, Germany

¹Imperial College London, Department of Physics, London, United Kingdom

^m IRFU, CEA, Universite Paris-Saclay, F-91191 Gif-sur-Yvette, France

ⁿ Lawrence Berkeley National Laboratory, One Cyclotron Road, CA, 94720 Berkeley, USA

^o Department of Physics, Oregon State University, Corvallis OR, 97331, USA

^p Department of Physics, Duke University, Durham, NC, 27708, USA

^q Center for Underground Physics, Institute for Basic Science (IBS), 55, Expo-ro, Yuseong-gu, Daejeon, 34126, Republic of Korea

^r Department of Physics and Astronomy, Laurentian University, Sudbury, Ontario, P3E 2C6, Canada

^s SNOLAB, Lively, Ontario, P3Y 1M3, Canada

^t Fermi National Accelerator Laboratory, Batavia, IL 60510, USA

^u Instituto de Fisica, Universidade de Sao Paulo, C.P. 66.318, 05315-970 Sao Paulo, Brazil

ARTICLE INFO

Article history: Available online 1 February 2022

Keywords: Neutrino

ABSTRACT

This review demonstrates the unique role of the neutrino by discussing in detail the physics of and with neutrinos. We deal with neutrino sources, neutrino oscillations, absolute masses, interactions, the possible existence of sterile neutrinos, and theoretical implications. In addition, synergies of neutrino physics with other research fields are found, and requirements to continue successful neutrino physics in the future, in terms of technological developments and adequate infrastructures, are stressed.

© 2022 Elsevier B.V. All rights reserved.

Δ

Contents

1. Introduction.....

* Corresponding authors.

E-mail addresses: kajita@icrr.u-tokyo.ac.jp (T. Kajita), lindner@mpi-hd.mpg.de (M. Lindner), nsmith@triumf.ca (N.J.T. Smith).

https://doi.org/10.1016/j.ppnp.2022.103947 0146-6410/© 2022 Elsevier B.V. All rights reserved.



2.	5				
	2.1.	Introduction	7		
	2.2.	Reactor neutrinos			
		2.2.1. Introduction	8		
		2.2.2. Current status and open questions	9		
	2.2	2.2.3. Future outlook			
	2.3.	Accelerator neutrinos			
		2.3.1. Conventional beams			
	2.4.	Solar neutrinos			
	2.5.	Supernova neutrinos			
	2.6.	Atmospheric neutrinos			
	2.7.	High-energy astrophysical neutrinos			
		2.7.1. Introduction			
		2.7.2. Current status			
		2.7.3. Future outlook	21		
	2.8.	Geoneutrinos	22		
		2.8.1. Introduction			
		2.8.2. Current status			
		2.8.3. Future prospects			
	2.9.	Cosmological neutrinos			
		2.9.1. Introduction			
	2.10	2.9.2. Direct detection experiments			
3.	2.10.	Neutrino sources: Summary ino oscillations			
э.	3.1.	Introduction			
	3.2.	Atmospheric neutrino experiments			
	J.2.	3.2.1. Introduction			
		3.2.2. Measurement of θ_{23} and Δm_{32}^2			
		3.2.3. Measurement of the mass ordering			
		3.2.4. Projected oscillation measurements with atmospheric neutrinos			
		3.2.5. Possibilities with atmospheric neutrinos			
	3.3.	Solar neutrino experiments			
		3.3.1. Measurement of θ_{12} and Δm_{21}^2	30		
		3.3.2. Matter effects in solar neutrino oscillations	30		
		3.3.3. Projected oscillation measurements with solar neutrinos	31		
	3.4.	Reactor neutrino experiments			
		3.4.1. Measurement of θ_{12} and Δm_{21}^2			
		3.4.2. Measurement of θ_{13} and Δm_{ee}^2	33		
	2.5	3.4.3. Projected oscillation measurements with reactors			
	3.5.	Accelerator neutrino experiments			
		3.5.1. Measurement of θ_{23} and Δm_{32}^2			
		 3.5.2. Measurement of mass ordering and δ_{CP} 3.5.3. Projected oscillation measurements with accelerators 			
		3.5.4. Possibilities with accelerators			
	3.6.	Global fits			
	3.7.		41		
4.		ite masses	41		
	4.1.	Introduction	41		
	4.2.	Kinematic measurements of neutrino mass	43		
		4.2.1. Direct mass measurements with v_e	43		
		4.2.2. Direct mass measurements with v_{μ} and v_{τ}	44		
		4.2.3. Neutrino mass from supernova neutrino detection	44		
	4.3.	Neutrinoless double beta decay			
		4.3.1. General aspects			
		4.3.2. Experimental aspects			
	4.4.	$\begin{array}{c} \text{Cosmology.} \\ \text{A.1.} \text{Main quantum state approaches to constrain } \sum m \end{array}$			
		4.4.1. Main experimental approaches to constrain $\sum m_{\nu}$			
		4.4.2. Parameter degeneracies			
	4.5.	4.4.3. Upcoming and proposed experiments Theoretical interpretation and complementarity of approaches			
	4.5. 4.6.	Neutrino mass: Summary			
5.		ino interactions			
5.	5.1.	Introduction			
		5.1.1. Electron, muon and tau neutrinos			
	5.2.	Scattering from atomic electrons			

	5.3.	Neutrin	o interactions with nucleons	
		5.3.1.	Quasi-elastic scattering	
		5.3.2.	Cross sections and polarization observables in quasi-elastic processes	
		5.3.3.	Inelastic scattering	55
		5.3.4.	Deep inelastic scattering	57
	5.4.	Neutrin	o interactions with nuclei	58
		5.4.1.	Neutrino energy determination	58
		5.4.2.	Neutrino interaction rate determination	
		5.4.3.	Multi-nucleon correlation effects	
		5.4.4.	Final state interactions	
		5.4.5.	Random phase approximation and spectral functions	
		5.4.6.	Neutrino interactions in the few tens of MeV range	
		5.4.7.	Coherent elastic neutrino-nucleus scattering	
		5.4.8.	Ultra high energy neutrino cross sections	
		5.4.9.	Present and future experiments	
	5.5.		o interactions: Summary	
6.			neutrinos	
0.	6.1.		ction	
	6.1. 6.2.			
	0.2.		neutrinos and accelerators	
		6.2.1.	Current status	
	6.2	6.2.2.	Future prospects	
	6.3.		neutrinos and reactors	
		6.3.1.	Current status	
		6.3.2.	Future prospects	
	6.4.		neutrinos and other experiments	
		6.4.1.	Radioactive sources	
		6.4.2.	Neutrino mass experiments	
		6.4.3.	Solar and atmospheric neutrinos	
	6.5.		e sterile neutrinos and cosmology	
	6.6.	Global	fits	70
	6.7.	Searche	s for sterile neutrinos beyond eV	70
	6.8.	The nu	nber of neutrinos: Summary	72
7.	New t	echnolog	ies, cross-over to other science, and frameworks for neutrino physics	73
	7.1.		ction and community	
	7.2.		logies and capabilities	
	7.3.		ucture	
		7.3.1.	Supporting capabilities for the science at underground facilities	
		7.3.2.	Supporting capabilities for low background experiments	
		7.3.3.	Test beams for detector development and calibration	
	7.4.			
	7.5.		and societal benefits	
8.			itions	
0.	8.1.		g about sources	
	0.1.	8.1.1.	Better understanding the interior of the earth	
		8.1.1. 8.1.2.		
			Learning about the sun Learning about the death of massive stars	
		8.1.3.		
	0.0		Learning about the cosmos	
	8.2.	-	nergy neutrino astrophysics	
		8.2.1.	Neutrino production from cosmic-ray interactions	
		8.2.2.	Connection with electromagnetic radiation	
		8.2.3.	Multi-messenger source models	
		8.2.4.	Neutrinos and the origin and transport of the UHECRs	
		8.2.5.	Neutrinos from gravitational wave sources?	85
		8.2.6.	Astrophysical neutrinos and BSM physics	86
	8.3.	Theoret	ical implications of neutrino mass and lepton mixing	86
		8.3.1.	Dirac Or majorana neutrinos?	87
		8.3.2.	Origin of neutrino mass	88
		8.3.3.	Flavor symmetries	89
	8.4.	Connec	tions of neutrinos to beyond the standard model physics	
		8.4.1.	Flavor physics	
		8.4.2.	Dark matter	
		8.4.3.	The baryon asymmetry of the universe	
		8.4.4.	Unification	
	8.5.		neutrinos	
	8.6.		vysics in neutrino experiments	
	0.0.		Non-standard interactions	
		0.0.1.	THOI Standard Interactions	54

8.6.2.	Unitarity violation	94		
8.6.3.	Magnetic moments and other electromagnetic features	95		
8.6.4.	Other possibilities	96		
Declaration of competing interest				
Acknowledgments				
Appendix. Executive summary of the IUPAP report				
References				

Preamble: This review of the field of neutrino physics emerged from a report written by a panel on the request of IUPAP (International Union of Pure and Applied Physics). The mandate, the panel members and the report can be found on the web page of the panel at https://www.iupapneutrinopanel.org. The report is available at https://www.iupapneutrinopanel.org/wp-content/uploads/2021/10/IUPAP_Neutrino_Panel_Report.pdf and at https://iupap.org/who-we-are/internal-organization/commissions/c11-particles-and-fields/c11-reports/ on the web pages of IUPAP.

For completeness, the Executive Summary of the IUPAP report can be found at the end of this document.

1. Introduction

Neutrinos are very special particles which have led again and again to surprising and important discoveries, a number of which were recognized with Noble prizes. Neutrinos were theoretically invented in 1930 by Pauli to preserve energy– momentum conservation and their first experimental detection in 1956 by a team lead by Reines and Cowan at the Savannah River reactor was another landmark. Later it was found that three versions (flavors) exist, which was again a major discovery. Next, solar neutrinos showed oscillations on their way to Earth, which is a quantum mechanical effect, something usually only relevant on atomic scales. Neutrinos were found to have very tiny masses, which is so far the only solid evidence for particle physics beyond the Standard Model and has important consequences for structures in the Universe. There are numerous other topics where it is already known that neutrinos play an important role, but there are also very good reasons and maybe even indications that more surprising results may show up in the future.

Starting from what we know so far, namely three massive neutrinos which mix, one can organize neutrino research topics into two main directions: First, all known neutrino sources, artificial or natural, can be used to learn about the properties of neutrinos and their interactions. This leads to numerous unique and very important insights into the Standard Model of Particle Physics (SM) and into completely new physics Beyond the Standard Model (BSM). Second, neutrinos allow unique and important insights into the sources of neutrinos. Neutrinos from the Sun allow one, for example, to better understand in detail how stars work and evolve. The explosion of supernovae is another topic to which neutrinos can provide important contributions. Both of these main directions have various inter-dependencies and further connections to other fields. Neutrino physics unites thus a remarkably wide set of scientific communities. Besides astroparticle physics, particle physics, astronomy and cosmology, neutrino physics also has strong connections to nuclear physics, geology and even material science.

These two main directions might also be called the physics of and the physics with neutrinos. Regarding the physics of neutrinos, it is useful to summarize the parameters that govern neutrino physics. As all SM fermions, neutrinos come in three generations, that is, there are three flavor states v_e , v_μ and v_τ , which live together with their charged lepton counterparts e^- , μ^- and τ^- in weak interaction doublets. The neutrinos have well-defined quantum numbers under the SM gauge symmetries, which fix their interactions with the W and Z bosons of the electroweak interactions. Diagonalizing the mass matrices of leptons and neutrinos yields the three known charged lepton masses. In addition to those, three neutrino masses $m_{1,2,3}$ are present, corresponding to the mass states $v_{1,2,3}$. Another consequence of diagonalization is the existence of the PMNS matrix denoted here by U, which is the analogue of the CKM matrix in the quark sector; U implies, for instance, that the electron–neutrino is a linear combination of the three mass states, $v_e = U_{el}v_{l}$. For vanishing neutrino masses the PMNS matrix would be the identity matrix, because one can identify their interaction eigenstates with the corresponding mass eigenstates up to phase redefinition. The PMNS matrix contains three mixing angles, θ_{12} , θ_{13} and θ_{23} , plus a phase δ_{CP} responsible for CP violation. In case neutrinos are their own antiparticles, i.e. if they are Majorana fermions, two additional phases exist (denoted for instance by α and β), which only appear in lepton-number violating processes, and in particular do not influence neutrino oscillations.

These standard parameters are summarized in Table 1.1, together with the main methods and neutrino sources to determine them. One subtlety exists here, namely it is not clear whether the mass state that is mostly composed of the first-generation electron neutrino state is the heaviest or the lightest one. This is the question of the mass ordering, which can be normal or inverted. In the established notation of the field the normal mass ordering corresponds to $m_3 > m_2 > m_1$, or $\Delta m_{31}^2 > 0$, while the inverted mass ordering corresponds to $m_2 > m_1 > m_3$, or $\Delta m_{31}^2 < 0$. Here the notation normal and inverted compares the situation to the quark sector, in which the mass state which is mostly composed of the first-generation up-quark is the lightest one.

Apart from this standard paradigm of three massive (Majorana) neutrinos mixing with each other, more neutrino states may exist, which must be sterile, i.e. not participating in SM interactions except for via mixing with the active states. Additional parameters such as magnetic moments may exist, or neutrinos may participate in new interactions

Glossary	
AGN	Active Galactic Nucleus
BBN	Big Bang Nucleosynthesis
BSM	Beyond the Standard Model
СКМ	Cabibbo–Kobayashi–Maskawa matrix (quark mixing matrix)
CMB	Cosmic Microwave Background
CEvNS	Coherent Elastic Neutrino-Nucleus Scattering
CC	Charged Current
C.L.	Confidence Level
CNO	Carbon–Nitrogen–Oxygen
CP	Charge Parity
DM	Dark Matter
DSNB	Diffuse Supernova Neutrino Background
eV	electron Volt
GRB	Gamma Ray Burst
IBD	Inverse Beta Decay
IO	Inverse beta becay Inverted Mass Ordering
LMA	Large Mixing Angle
LBL	long baseline
LHC	Large Hadron Collider
LS	Liquid Scintillator
LFV	Lepton Flavor Violation
MO	Neutrino Mass Ordering
MSW	Mikheyev–Smirnov–Wolfenstein effect
NC	Neutral Current
NSI	Non-Standard Interactions
NO	Normal Mass Ordering
PMNS	Pontecorvo–Maki–Nakagawa–Saki matrix (lepton mixing matrix)
PMT	Photo Multiplier Tube
QE	Quasi-Elastic
RAA	Reactor Antineutrino Anomaly
R&D	Research and Development
SBL	very long baseline
SM	Standard Model
SN	Supernova
t	metric ton (tonne)
TPC	Time Projection Chamber
VSBL	Very Short Baseline
W	Watt
$P(\nu_{\alpha} \rightarrow \nu_{\beta})$	Neutrino oscillation probability
U _{αi}	PMNS matrix element, $\alpha = e, \mu, \tau, i = 1, 2, 3$
θ_{12}	Mixing angle mainly for solar and LBL reactor neutrinos
θ_{13}	Mixing angle mainly for SBL reactor and LBL accelerator neutrinos
θ_{23}	Mixing angle mainly for atmospheric and LBL accelerator neutrinos
Δm_{21}^2	Mass-squared difference mainly for solar and LBL reactor neutrinos
$\Delta m_{31/2}^{2}$	Mass-squared difference mainly for accelerator, atmospheric and SBL reactor neutrinos
$\delta_{\rm CP}$	(Dirac) CP Phase in neutrino oscillations

beyond the SM. Furthermore, the mechanism that generates neutrino mass may come with new particles, energy states and parameters, whose main methods of determination need to be discussed for each model individually.

Thus, the main questions of the physics of neutrinos relate to particle physics and address topics which can roughly be grouped as follows:

(Majorana) CP phases in neutrinoless double beta decay
Active neutrino mass eigenstates
Electron neutrino, SU(2)-partner of electron
Muon neutrino, $SU(2)$ -partner of muon
tauon neutrino, $SU(2)$ -partner of tauon
Hypothetical sterile neutrino
Mass of hypothetical sterile neutrino
Mass-squared difference involving sterile neutrino
Effective number of neutrino families in cosmology
Neutrinoless double beta decay $(A, Z) \rightarrow (A, Z + 2) + 2e^{-1}$

Table 1.1

Standard neutrino parameters, the main method(s) to determine them, the most important source(s) for the determination and the current status. Except the phases α and β (for the case of Majorana neutrinos), all unknown parameters are expected to be determined within the next 10 years.

Parameter	Main method(s)	Source(s)	Status	
θ ₁₂	Oscillations	solar, reactor	known	
θ_{23}	Oscillations	atmospheric, accelerator	known	
θ_{13}	Oscillations	reactor, accelerator	known	
δ _{CP}	Oscillations	accelerator	hints	
α, β	Rare processes	double beta decay	unknown	
$\Delta m_{21}^2 \\ \Delta m_{31}^2 $	Oscillations	reactor, solar	known	
$ \Delta m_{31}^2 $	Oscillations	reactor, accelerator, atmospheric	known	
Ordering (sgn Δm_{31}^2)	Oscillations	reactor, accelerator, atmospheric	hints	
m _{1,2,3}	Kinematics	β decay, cosmology	limits	

- What are the properties of the neutrinos? This includes "expected" properties, such as neutrino masses and mixings, the pattern and scale of the neutrino masses, the origin and nature of the neutrino mass terms, as well as BSM properties, such as possible magnetic moments. For example, the flavor structure of the SM leptons seems to be very distinct from that of quarks, which indicates fundamental differences which cannot be captured by the SM. A key question is if there is leptonic CP violation, as this may be an indicator for neutrinos playing a role in generating the observed baryon asymmetry of the Universe (baryo/leptogenesis). Another and possibly related question is whether neutrinos are Dirac or Majorana fermions, i.e., if lepton number is a conserved or violated symmetry of nature.
- How do neutrinos interact? On the SM side, the impact of nuclear physics is the main challenge here. Often the uncertainties of cross sections of neutrinos with the target material influence the precise determination of neutrino parameters. In turn, neutrino interactions can help to refine nuclear models. There are also possible new BSM interactions of neutrinos which are frequently described by effective four-fermion interactions (so-called "non-standard interactions"), which need to be tested and which may have phenomenological impact on the extraction of neutrino properties. Neutrino interactions can be also tested at extremely high (PeV to EeV) energies, where BSM effects may most naturally contribute, using astrophysical neutrinos.
- How many neutrino generations are there? Sterile neutrinos (neutrinos which are not participating in weak interactions), may exist at different energy scales with implications in cosmology (eV scales), as warm dark matter candidates (keV scales) or even in baryogenesis (GeV scales and beyond). Since there have been experimental indications for neutrinos at eV mass-scale in short-baseline experiments, and the existence of sterile neutrinos has profound implications for our understanding of particle physics, sterile neutrinos need to be further tested. It is also an interesting theoretical question if neutrinos can solve the remaining puzzles in particle physics, such as the dark matter problem.

The use of neutrinos with neutrinos, i.e., as probe of sources, can roughly be grouped as being sensitive to various extreme properties.

• Extreme distances: The role of neutrinos as messengers is probably most evident in astrophysics; examples are the detection of neutrinos from supernova 1987 A and of solar neutrinos, including the very recent confirmation of the existence of the carbon-nitrogen-oxygen fusion cycle in the Sun. Neutrinos can, however, see the Universe beyond our local environment, and are, in fact, the only known high-energy messengers which can directly penetrate through the whole Universe. In contrast, gamma-rays interact with the cosmic background radiation and charged cosmic rays are deflected by extragalactic magnetic fields. They are an indicator for the origin of the cosmic rays because they are produced in the interaction of cosmic rays with matter and radiation. While so far most of the electromagnetic signatures detected in astrophysics have been described by accelerated electrons and their radiation

processes, the origin of cosmic rays remains a mystery. Recent indications for neutrinos from jets in Active Galactic Nuclei and from the astrophysical phenomena accompanying the tidal disruption of massive stars approaching a black hole can be therefore interpreted as the first direct evidence for the origin of cosmic rays at PeV energies. Since ultra-high-energy cosmic rays interact with the cosmic background radiation, secondary neutrinos originating from such processes (frequently called "cosmogenic neutrinos") are an indicator for the composition of cosmic rays as well.

- Extreme environments: Apart from their role as messengers to study their sources, neutrinos and their properties govern the physics of astrophysical objects and even the whole Universe in a wide range of processes: they control the explosions of core-collapse supernovae, drive the winds from neutron star merger accretion disks, determine the ratio between protons and neutrons in astrophysical outflows which generate heavy elements, re-distribute energy in the formation of large-scale structure in the early Universe and are a key player in the primordial plasma and the formation of light elements. Because of the importance of neutrinos in such extreme environments, it is also natural to expect that astrophysical environments constrain potential BSM properties of neutrinos; prominent examples are cosmological constraints on neutrino mass and on the effective number of neutrinos constraining models with sterile neutrinos.
- Extreme past: The detection of primordial neutrinos (neutrinos that have decoupled from the primordial plasma in the early Universe), sometimes also referred to as "big bang neutrinos" or cosmic neutrino background), is therefore often perceived as the Holy Grail of neutrino (detection) physics. Detecting the effects of massive neutrinos in cosmological data sets is also probing physics at early times in the cosmological evolution.

The above attempt to classify the vast set of topics of neutrino physics unavoidably leaves some interesting topics out. For instance, by detecting neutrinos produced in radioactive decay chains of heavy elements found inside our planet, one can study the Earth's interior. The isotopes ²³⁸U and ²³²Th are especially interesting because they produce neutrinos beyond the inverse beta decay threshold. This information can be used to learn about the magnitude and distribution of the Earth's radioactivity — and may even be used for an independent determination of the Earth's age. On the other hand, neutrinos interact with Earth matter by coherent forward scattering affecting oscillations (MeV to GeV energies) and by increasing cross sections (beyond TeV energies), which can be used to study the interior of the Earth in terms of composition, density and structure. Another example is the use of neutrinos for nuclear non-proliferation, as the burning material of nuclear reactors can be tested via measurements of the neutrinos they emit.

This rough overview shows that neutrino physics is a very wide field which connects very different scientific communities with vastly different scientific techniques and methods. This includes a huge range of energies spanning over 30 orders of magnitude, distance scales ranging from thousands of Megaparsec down to 10^{-20} meters or even below, experiments with high event rates and a small number of events in huge experiments. Theoretical physics is here very important since it helps to combine results from completely different experiments, including non-neutrino experiments, into one coherent overall physics picture. The combination leads to very important tests of the SM and to very powerful searches for new BSM physics which often cannot be done by the individual experiments. Theory is also important in guiding experiments by calculating the expected signals of BSM scenarios and to point out detection strategies within one experiment or by the combination of different experiments.

Neutrino physics evolves in an exciting and promising way, but with a wide spectrum of technologies, growing detector sizes and time scales. In order to fully exploit the unique potential of neutrinos, coordination is needed. This review sketches the status quo of neutrino physics, points out future directions and recommendations on the need to balance different types and sizes of experiments and to make best use of resources by looking for synergies in R&D efforts and in large-scale experiments.

The structure of this document follows therefore an experiment-driven approach: We first discuss the sources of the neutrinos, along with their physics aspects, then we discuss neutrino oscillations and absolute neutrino masses, which are the main particle physics-oriented targets. We then come back to SM physics and discuss neutrino interactions including their nuclear physics aspects. The possible existence of light sterile neutrinos and their potential consequences is also discussed. The document includes also a discussion on new technologies and cross-over topics to other fields. In the end of the document we outline the physics implications of present and future results and their connection to various beyond-the-SM theories.

2. Physics of neutrino sources

Contributing additional authors: Stephen T. Dye (Hawaii Pacific U.), Livia Ludhova (RWTH Aachen and Forschungszentrum Jülich), Irene Tamborra (NBI), Christopher G. Tully (Princeton U.)

2.1. Introduction

Neutrinos are the 2nd most abundant particles after photons in the visible Universe, yet very hard to work with because they only interact very weakly. Reactors are in addition a very intense man-made source of electron antineutrinos ($\sim 2 \times 10^{20} \bar{\nu}_e$ per Giga-Watt thermal power, GW_{th}). The Earth can also be considered as a "natural" reactor emitting

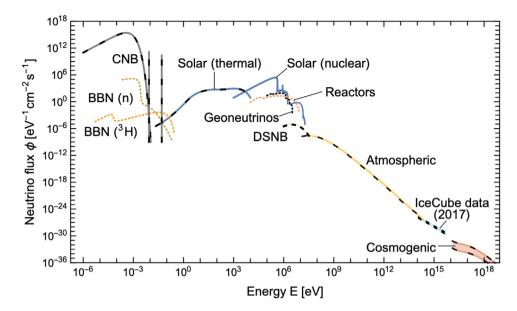


Fig. 2.1. Neutrino sources and corresponding energies and fluxes on Earth, taken from Ref. [1]. The abbreviations are Big Bang Nucleosynthesis (BBN), Cosmic Neutrino Background (CNB) and DSNB (Diffuse Supernova Neutrino Background). Nuclear solar neutrinos are produced by *pp* and CNO cycles, thermal solar neutrinos are produced from processes like bremsstrahlung or plasmon decay. See later sections for more on the various neutrino sources.

electron antineutrinos from beta decay of radioactive elements present in the mantle and core of the Earth. Electron neutrinos are produced in the core of the Sun through nuclear fusion processes and reach us in enormous numbers ($\sim 7 \times 10^{10} v_e/\text{cm}^2/\text{s}$). Detecting these neutrinos has allowed us to study the core of the Sun in real time together with photons produced in the past. Neutrinos play important roles in supernova (SN) bursts and can give an early warning to optical observations of SNe because the weakness of their interaction with matter allows them to escape the stellar envelope faster than photons. Even earlier alerts preceding both SN burst neutrinos and gravitational waves, may be possible for nearby SNe by detecting neutrinos from the Si-burning stage. Neutrinos from the diffuse supernova background (DSNB) have not yet been observed, but once detected with sufficient statistics could shed light on the cosmic evolution and the star formation rate in the Universe. Neutrinos produced in the early Universe can be also detected but are very challenging due to their very low energy.

Neutrinos are also produced in the upper atmosphere when cosmic rays interact with the atoms forming the Earth's atmosphere. The first observation of neutrino oscillation was achieved in 1998 by Super-Kamiokande using atmospheric neutrinos. Atmospheric neutrinos up to ~ 10 TeV act as background to neutrinos from astrophysical origin such as AGNs (Active Galactic Nuclei) and GRBs (Gamma Ray Burst). Such astrophysical neutrinos are produced in violent environments and provide a unique source of information on the acceleration mechanisms and origin of cosmic rays. So-called cosmogenic neutrinos are produced in the interaction of cosmic rays with the cosmic microwave background. Accelerator neutrinos are produced in similar processes as atmospheric neutrinos, and are nowadays the workhorse for the determination of unknown neutrino parameters. These artificial neutrino beams are targeted over up to 1000 km to huge detectors located underground.

Fig. 2.1 shows the sources of neutrinos and their fluxes vs. energies, demonstrating the vast amount of sources that can be probed by neutrino physics. In this chapter, the current status and future prospects on the physics of neutrino sources are discussed along with the relevant experiments.

2.2. Reactor neutrinos

2.2.1. Introduction

Reactor antineutrinos $(\bar{\nu}_e)^1$ were used to discover neutrinos in 1956. However, the reactor neutrino flux itself is still not fully understood, due to the well known anomalies observed in both its absolute flux and spectral shape.

In commercial light-water reactors, where low-enriched (3–5%)²³⁵U is used as fuel, there are four main isotopes, ²³⁵U, ²³⁹Pu, ²³⁸U, and ²⁴¹Pu, which contribute to the production of more than 99% $\bar{\nu}_e$ from beta decays in the decay chain of these isotopes' fission products. On average, each fission releases about 200 MeV energy [2,3] and produces six $\bar{\nu}_e$ with energy up to about 10 MeV.

¹ In this section, reactor antineutrinos will be called reactor neutrinos for brevity.

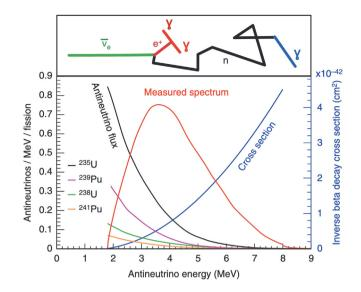


Fig. 2.2. Reactor neutrino fluxes for the four main isotopes (black, violet, green and orange), IBD cross section (blue) and corresponding measurable neutrino spectrum (red) from Ref. [6].

The reactor neutrino flux is calculated or simulated by using the following equation:

$$\Phi(E_{\nu}) = \frac{P_{\rm th}}{\sum_{i}^{\rm isotopes} f_i \times E_i} \sum_{i}^{\rm isotopes} f_i \times \phi_i(E_{\nu}), \qquad (2.1)$$

where P_{th} , f_i , E_i , and $\phi_i(E_v)$ represent, respectively, reactor thermal power, fission fraction of each isotope determined by reactor core simulation, energy released per fission, and neutrino spectrum of each fission isotope [4,5]. The fission fraction, f_i , changes as a function of time while the reactor thermal power P_{th} is usually kept constant unless they are turned off for fuel exchange or maintenance.

Fig. 2.2 illustrates reactor neutrino fluxes, the relevant cross section of inverse beta decay (IBD), and the corresponding reactor neutrino spectrum. Reactor neutrinos are usually detected through an IBD process, $\bar{\nu}_e + p \rightarrow e^+ + n$, and only neutrinos with energy larger than 1.8 MeV can participate in the IBD process. Once the IBD process occurs the positron carries away most of the original neutrino energy and the neutron scatters around until it is thermalized and then captured by a nucleus. Loading liquid scintillators with gadolinium (Gd) or other metals such as Li or Cd, significantly improves the neutron capture efficiency. The positron annihilates immediately producing a prompt signal, and the neutron captured by a H (Gd) nucleus produces a delayed signal of 2.2 MeV (~8 MeV). Depending on whether H or Gd capture the neutron, the average time of the delayed signal is different, ~200 µsec or ~28 µsec (for 0.1% Gd by weight), respectively.

The historical development of reactor neutrino experiments is found in Ref. [7]. Modern reactor neutrino experiments, Double Chooz, Daya Bay and RENO, in the mid 2000 started building two or more identical detectors at near and far sites to reduce systematic uncertainties, which was required to measure the at the time unknown smallest neutrino mixing angle θ_{13} . In 2012 the first discovery of non-zero θ_{13} was made by Daya Bay [8] and RENO [9], independently, with earlier indications from T2K [10], MINOS [11] and Double Chooz [12].

2.2.2. Current status and open questions

Neutrino oscillations have been very well understood by measuring so far the neutrino mixing parameters θ_{12} , θ_{23} , θ_{13} , Δm_{21}^2 and $|\Delta m_{31}^2|$ (see Section 3.1 for more details). Especially the measurement of a not too small θ_{13} using reactor neutrinos in 2012 has opened the possibility to measure CP violation in the lepton sector using the next generation of neutrino detectors currently being constructed. Detailed measurements of flux and shape of the emitted neutrino spectrum from reactors showed a discrepancy from the expected spectra. These discrepancies will be called here "reactor $\bar{\nu}_e$ flux anomaly" and "shape anomaly" (or "5 MeV excess"). In the following subsections these two well known anomalies are discussed. Understanding these two anomalies would lead to a better understanding of reactor neutrinos.

Absolute reactor flux anomaly. Until 2011, there had been a 3% deficit of the measured reactor neutrino flux compared to the predicted one in very short baseline (VSBL), i.e. <100 m, reactor neutrino experiments. In 2011 Mueller et al. [5] re-evaluated the prediction of reactor neutrino spectrum for the four main isotopes and found that the deficit has further increased to about 6%. Huber's independent re-evaluation also confirmed the result of [5] for ²³⁵U, ²³⁹Pu and ²⁴¹Pu isotopes, for averaged antineutrino energy spectra. Short-baseline, O(1 km), reactor neutrino experiments Daya Bay, Double Chooz and RENO have measured the absolute reactor neutrino flux using their near detectors and observed a flux deficit of

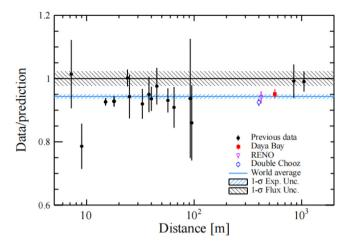


Fig. 2.3. The ratio of measured reactor antineutrino yield to the Huber–Mueller theoretical prediction as a function of the distance from reactor to detector. The blue shaded region represents the global average and its 1σ uncertainty.

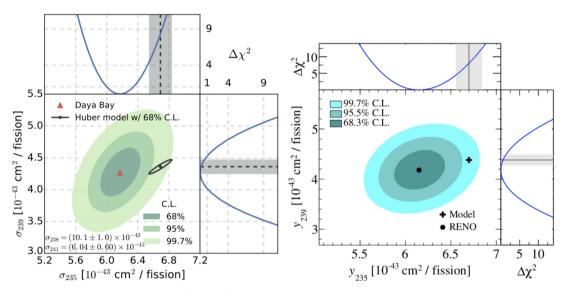
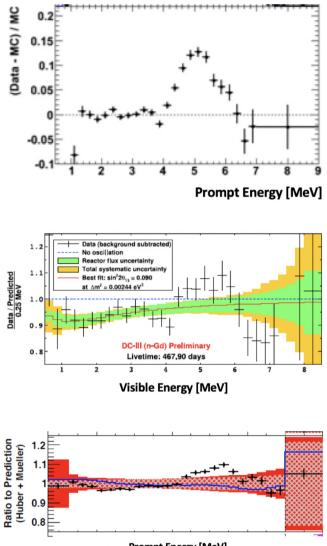


Fig. 2.4. IBD yield per fission from ²³⁵U vs. ²³⁹Pu by Daya Bay (left) and RENO (right) from Refs. [16,17], respectively.

 0.952 ± 0.014 (exp) [13], 0.925 ± 0.002 (stat) ± 0.010 (exp) [14] and 0.940 ± 0.001 (stat) ± 0.020 (syst) [15], respectively, in comparison with the Huber–Mueller model. All measurements share the same additional model uncertainty of ± 0.023 . This 6% deficit is called the reactor antineutrino anomaly (RAA), and one of the immediately suggested explanations was that it is caused by neutrino oscillations from active to eV-scale sterile neutrinos. The various hints and aspects of such sterile neutrinos are separately discussed in Section 6. A summary of measurements can be found in Fig. 2.3. Unlike past VSBL experiments, most of modern VSBL experiments use relative spectral shape distortion to search for eV-scale sterile neutrinos rather than absolute flux measurements.

Towards solving the flux anomaly, Daya Bay and RENO independently observed that the predicted IBD yield per fission from ²³⁵U is higher than the measured ones at 3σ levels (see Fig. 2.4). More precise measurements on the IBD yield per fission from ²³⁵U and ²³⁹Pu would be necessary to fully clarify the situation, even though the two independent experiments showed very similar results. In parallel, two new reactor neutrino flux calculations [18,19] were performed. However, the disagreement with measurement has not been resolved, as one model predicts more [18] and the other less [19] flux than that of H-M model. Recently a new measurement of the ratio of beta-spectra from ²³⁵U and ²³⁹Pu was presented [20], which is (1.054 ± 0.0002) times smaller than the ILL result used for predictions of the reactor antineutrino flux. This reduces the predicted antineutrino flux very close to the experimental results [20], and would mean that the basis of the RAA is in question.



Prompt Energy [MeV]

Fig. 2.5. The 5 MeV excess measurements in 2014 by RENO [21], Double Chooz [22] and Daya Bay [24] (from top to bottom).

Shape anomaly. The shape anomaly, or so-called the "5 MeV excess", was first reported by in 2014 [21–23]. Later in 2014 Dava Bay [24] also confirmed the 5 MeV excess compared to Huber–Mueller model (see Fig. 2.5). The origin of the excess. however, has not been fully identified yet. In 2014 it was also shown that the excess is correlated to the reactor thermal power [21-23], implying that this is very likely caused by reactor neutrinos unpredicted by the model. Recently, RENO and Daya Bay showed 3.2 σ [15] and 4σ [25] evidences of the correlation between the 5 MeV excess and the ²³⁵U flux.

Most of the VSBL reactor neutrino experiments (see Section 6.3) use research reactors, in which ²³⁵U is highly enriched. They are expected to nail down the correlation between the excess and ²³⁵U. Among the VSBL experiments, NEOS using a commercial reactor has clearly observed the excess for the first time in 2017, thanks to high statistics and good energy resolution. Recently, PROSPECT also showed the 5 MeV excess with increased data (total of 96 calendar days of reactor-ON data) and disfavored it being from only (no) 235 U at 2.4 (2.2) σ CL [26]. STEREO has released the first measurement [27] of the antineutrino energy spectrum from 235 U at the ILL reactor and found an excess of $12.1 \pm 3.4\%$ (3.5σ) at 5.3 MeV neutrino energy, which is a little bit lower in energy (0.5 MeV) than other experiments.

There have been many efforts to understand the "5 MeV excess" in the nuclear theory community by re-evaluating reactor neutrino flux and energy spectrum in two different methods: summation (or ab-initio) and conversion methods. A summation method is based on nuclear databases and sums up beta decay spectra from all possible fission products in the databases to obtain neutrino spectra [19,28]. A conversion method is based on the measured beta spectra from 235 U, 239 Pu, and 241 Pu fission at ILL in Grenoble, France in the 1980s and converts the beta spectra to neutrino spectra [4,5].

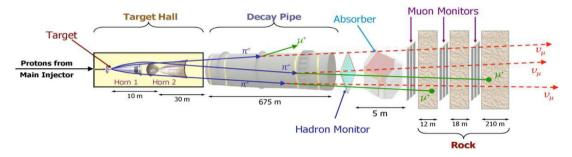


Fig. 2.6. The NuMI beamline at Fermilab as described in [30].

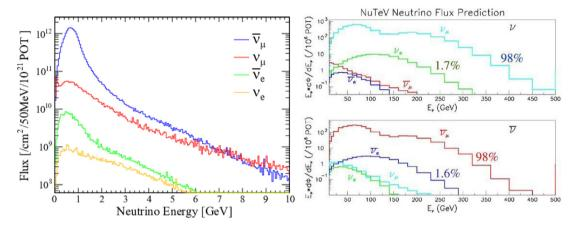


Fig. 2.7. Composition of the low energy T2K [31] (left) and high energy (800 GeV protons) TeV II neutrino beam [32] at Fermilab (right, the relative contribution to the flux is indicated).

The conversion method is known to be more precise but there is only a single measurement of the beta spectra at ILL. The Huber–Mueller model is also based on the conversion method for ²³⁵U, ²³⁹Pu, and ²⁴¹Pu isotopes.

Along with the other theoretical and experimental studies being performed by various groups, the International Atomic Energy Agency (IAEA) is also interested in understanding both the 5 MeV excess and the deficit of the absolute neutrino flux, and within 5 to 10 year-time scale better understanding of these anomalies is to be expected.

2.2.3. Future outlook

Double Chooz and Daya Bay have shut down in 2018 and December 2020, respectively, and RENO is taking data through 2021. More data and upcoming improved analyses of existing data will be useful to understand the two anomalies discussed in the previous section. The JUNO collaboration plans to install a 3 ton Gadolinium liquid scintillator (GdLS) detector with 4π photo-coverage of Silicon Photomultipliers (SiPMs) operating at -50° C at a very short baseline (30 m) from a reactor (4.6 GW_{th}) in the Taishan Nuclear Power Plant. This project is called JUNO-TAO (Taishan Antineutrino Observatory) or TAO, and its main goal is to measure the reactor neutrino spectrum very precisely with very good energy resolution, to understand the fundamental physics of the very complex beta decay processes in reactors, clarify the origin of the 5 MeV excess, as well as sterile neutrino search [29]. The energy resolution goal is <2% at 1 MeV, and its operation is expected to start in 2022.

Neutrino detectors can be also used for a non-proliferation purpose by detecting neutrinos from remote (un-)known reactors. Unlike other traditional nuclear monitoring methods, neutrino detectors provide no interference with reactors, and therefore monitoring can be done anytime, 24-hour year round. More details on the nuclear monitoring is described in Section 7.2.

2.3. Accelerator neutrinos

2.3.1. Conventional beams

Accelerator-based neutrino sources had their start in the early 1960s [33] and led to the discovery that the electron and muon neutrino are distinct particles. Most modern neutrino sources use the same basic concepts as those original experiments.² A beam of protons is aimed at a target and produces charged pions and kaons that are focused to create

² For a historical review please see Ref. [34].

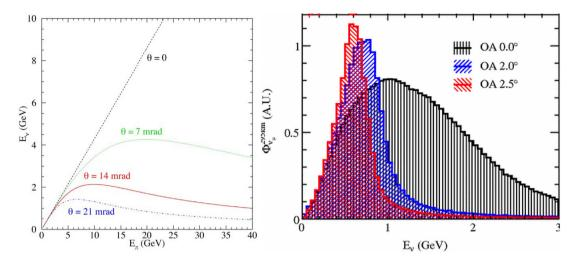


Fig. 2.8. Dependence of neutrino energy on pion energy and angle relative to the secondary beam axis for the NuMI beamline [35] (left). Energy spectra for the off-axis T2K [36] beamline (right). The on-axis spectrum is shown, along with the optimized off-axis distribution.

a collimated sign-selected beam which then enters a decay region where they decay to neutrinos and the appropriate lepton species. The remaining hadrons hit an absorber, while the muons are ranged out in rock or other material leaving a neutrino beam. Positive pion decays are dominated by 2-body decays to muon neutrinos (v_{μ}) and antimuons (μ^+), while negative pions produce antineutrinos (\bar{v}_{μ}) and muons (μ^-). Kaon and muon decays produce a small contamination of electron neutrinos. Fig. 2.6 shows the NuMI [30] beamline at Fermilab. Fig. 2.7 illustrates the composition of the pion-dominated low-energy T2K [31] antineutrino and the high-energy TeV II [32] neutrino beams created, respectively, by 30 and 800 GeV protons at J-PARC and Fermilab. In the TeV II beam a lower energy peak around 70 GeV due to pion decay is present. Kaons in the secondary beam produce a second peak in the muon neutrino distribution around 200 GeV as well as high energy electron neutrinos.

Most accelerator-based neutrino beams follow this same basic design and produce neutrino beams with energies between 0.5 GeV (J-PARC) and 500 GeV (TeV II). A maximum integrated flux is achieved by using the broad energy spectrum on-axis beam, while a narrower neutrino energy spectrum can be achieved by using an off-axis configuration that takes advantage of the Jacobian peak (see Fig. 2.8) in neutrino energy from decays transverse to the direction of motion.

An important variant is neutrino beams generated by stopping pions and kaons, often referred to as Decay At Rest (DAR), which produce a well-defined neutrino energy spectrum. This technique with low energy pion beams has been used to generate 30 MeV muon neutrinos by the LSND experiment at Los Alamos (LANSCE), KARMEN at ISIS (RAL) and at the SNS at Oakridge. Kaon DAR production of neutrinos was recently demonstrated [37] by parasitic use of the NuMI beam dump and the MiniBooNE detector located on the surface above the dump.

2.3.2. Novel neutrino beams

The conventional beams described above rely on the decay of pions and kaons, but other beta decay processes can produce neutrino beams as well. Muon storage rings, in principle, can produce intense and very well defined neutrino beams from the 3-body decay $\mu^- \rightarrow \bar{\nu}_e e^- \nu_{\mu}$. Decays of a monochromatic muon beam generated in the straight section of a muon storage ring result in very well defined neutrino spectra, see Fig. 2.9. Using this principle, high flux "neutrino factories" have been proposed [38–40] but await the development of cooled muon beams to be practical. A first step is the ν STORM [41,42] experiment recently proposed at CERN [42].

Radioactive ion storage rings have been proposed as a source of electron neutrino "beta-beams" [43,44], stopped ions have been proposed for an "IsoDAR" beam [45,46]. See also the end of Section 3.5.4 and Section 7.2 for a discussion.

2.4. Solar neutrinos

Solar neutrinos are emitted during the fusion of protons to helium nuclei taking place in the solar core. This fusion,

 $4p + 2e^- \rightarrow {}^4 \text{He} + 2\nu_e + 26.73 \text{ MeV},$

is the energy source of our star. The dominant fusion process is the *pp*-chain, while a small, order-1% fraction of solar energy is produced in the so-called CNO cycle.³ In the latter process, expected to be the dominant energy source for

³ Less important are neutrinos in the keV energy range produced from thermal processes such as bremsstrahlung, plasmon decay or pair emission, see Ref. [47].

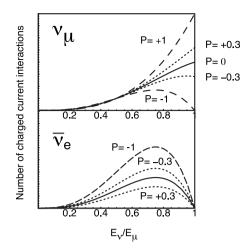


Fig. 2.9. Neutrino spectra from a 20 GeV muon storage ring. For a given muon polarization, *P*, the muon and electron neutrino spectra are fixed by the beam energy. *Source:* Taken from [38].

Table 2.1

Solar neutrino fluxes predicted by the Standard Solar Models B16-CS98 (High Metallicity) and B16-AGSS09met (Low Metallicity) [49] and as measured by various experiments in units of $cm^{-2} s^{-1}$ (with the exponential factor given in the last column). For the measured fluxes, the first error is statistical and the second error systematical.

Solar v	B16-GS98 (HZ)	B16-AGSS09met (LZ)	Measurement	Exp
pp-cycle				
рр	$5.98(1.0\pm0.006)$	$6.03(1.0\pm0.005)$	$6.1 \pm 0.5^{+0.3}_{-0.5}$ [50]	10 ¹⁰
⁷ Be	$4.93 (1.0 \pm 0.06)$	$4.50 (1.0 \pm 0.06)$	$\begin{array}{c} 4.99 \pm 0.11 \substack{+0.06 \\ -0.08} \\ 5.82 \pm 0.98 \\ [51] \end{array}$	10 ⁹ 10 ⁹
рер	$1.44(1.0\pm0.01)$	$1.46(1.0\pm0.009)$	$1.27 \pm 0.19^{+0.08}_{-0.12}$ [50]	10 ⁸
⁸ B	$5.46(1.0\pm0.12)$	$4.50(1.0\pm0.12)$	5.4 ±0.02± 0.1 [52]	10 ⁶
			$5.25 \pm 0.16^{+0.11}_{-0.13}$ [53]	10 ⁶
			$5.68^{+0.39}_{-0.41}^{+0.03}$ [50]	10 ⁶
			$5.95^{+0.75}_{-0.71}^{+0.28}_{-0.30}$ [54]	10 ⁶
hep	$7.98(1.0\pm0.30)$	$8.25(1.0\pm0.12)$	<23 (90% C.L.) [55]	10 ³
-			<150 (90% C.L.) [56]	10 ³
			<180 (90% C.L.) [57]	10 ³
CNO	$4.88(1.0 \pm 0.11)$	3.51(1.0 ± 0.11)	$7.0^{+3.0}_{-2.0}$ [58]	10 ⁸

stars at least 1.3 times heavier than the Sun, the fusion is catalyzed by the presence of heavier elements, namely carbon, oxygen, and nitrogen. Fig. 2.10 shows in its top part the schemes of the *pp*-chain and of the CNO cycle, while its lower part shows the energy spectrum of solar neutrinos. The flux of solar neutrinos is dominated by *pp* neutrinos (order of $10^{10} \text{ s}^{-1} \text{ cm}^{-2}$) having a continuous energy spectrum with a 420 keV endpoint. In the *pp*-chain, also mono-energetic ⁷Be (0.384 MeV and 0.862 MeV) and *pep* (1.44 MeV) neutrinos are produced, as well as ⁸B neutrinos characterized by lower flux (order of $10^6 \text{ s}^{-1} \text{ cm}^{-2}$) and a continuous energy spectrum extending up to about 15 MeV. Measurements of solar neutrinos interaction rates, with energy-dependent deficits with respect to solar model calculations, were the first hint of neutrino oscillations. For the history of solar neutrinos, see Ref. [48]. The determination of the relevant solar neutrino parameters is discussed in Section 3.3.

Solar neutrinos were first detected by radiochemical detection methods [59–61] revealing information about integral fluxes above a certain threshold. The technologies using water Cherenkov and liquid-scintillator detectors provide an opportunity to perform real-time precision spectroscopy of solar neutrinos. Table 2.1 summarizes solar neutrino fluxes as predicted by the Standard Solar Model (SSM) [49] compared to the existing measurements.

The most precise measurements of the *pp*, ⁷Be, and *pep* neutrinos are provided by Borexino (LNGS, Italy) [50] characterized by unprecedented levels of radiopurity of its liquid scintillator. High precision measurements of ⁸B neutrinos come from water Cherenkov detectors SNO (Sudbury, Canada) [53] and Super-Kamiokande (Kamioka, Japan) [52,62]. For the *hep* neutrinos with a very low expected flux only upper limits exist: the most stringent from SNO [55] is still about a factor of three higher than the expected SSM flux. Detection of neutrinos from the CNO fusion cycle is complicated due to the degeneracy of its spectral shape with those of ²¹⁰Bi contaminating the liquid scintillator and of *pep* solar neutrinos.

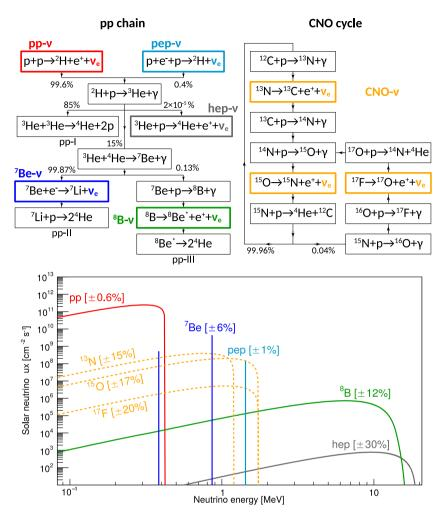


Fig. 2.10. Top: Nuclear fusion sequences occurring in the core of the Sun: schematic view of the *pp*-chain and the CNO cycle. Bottom: Solar neutrino energy spectrum with fluxes from [49]. The flux (vertical scale) is given in $\text{cm}^{-2} \text{ s}^{-1}$ MeV⁻¹ for continuous sources and in $\text{cm}^{-2} \text{ s}^{-1}$ for mono-energetic ones. *Source:* Taken from [50].

Additionally, the cosmogenic ¹¹C background from muon spallation further complicates the CNO solar neutrino detection. Borexino has recently observed for the first time CNO solar neutrinos with 5σ C.L. [58], as shown in Fig. 2.11. This was achieved through the upper-limit constraint on the ²¹⁰Bi contamination of the liquid scintillator, made possible thanks to an exceptional thermal stabilization of the detector achieved over five years.

Measurements of solar neutrinos are a source of information about the neutrino properties. They also provide a direct insight about the core of the Sun. The implications of solar neutrino measurements towards our understanding of neutrino oscillations are discussed in Section 3.3. These include determination of the θ_{12} mixing angle, Δm_{21}^2 mass splitting, study of the matter effects in the Sun (energy dependence of the survival probability) and during their journey while traversing through the Earth (day-night effect). Concerning solar physics, in the first place, neutrinos are the only direct evidence that indeed nuclear fusion is powering our closest star. In addition, by comparing the luminosity of photons and neutrinos emitted from the Sun, one may study the thermal equilibrium of the Sun on a time scale of 10⁵ years. This is the time it takes photons to escape from the solar core, while neutrinos can freely traverse the dense solar matter. Special attention is needed to understand the so-called "metallicity problem" in solar physics, where by metallicity we mean the solar abundances of elements heavier than hydrogen - an important input to the Standard Solar Models. The fact is that newer, more precise spectroscopy measurements of the solar photosphere yielded lower abundances of these elements, which spoiled the earlier agreement between the helioseismology measurements and the SSM predictions of the radial dependency of the speed of sound waves across the Sun. This argument is discussed in detail in [49], where also the SSM predictions for solar neutrino fluxes are given separately for low (LZ) and high (HZ) metallicity (see also Table 2.1). The metallicity influences the opacity of the Sun and consequently also the temperature in the core and the fusion rates. There is a sizeable difference of 9% and 19% between the HZ and LZ SSM predictions of 7 Be and 8 B fluxes, respectively. This fact is

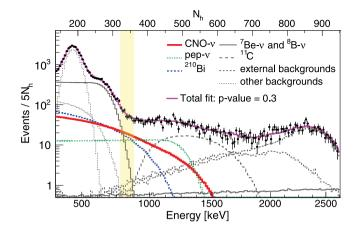


Fig. 2.11. Spectral fit of the Borexino Phase-III data that lead to the observation of solar neutrinos from the CNO cycle shown in red. Source: Taken from [58].

at the base of a slight preference toward HZ SSM reported by Borexino [50] (based on its measurement of both ⁷Be and ⁸B neutrinos, see Table 2.1), that weakens if global fits of all solar neutrino data are considered. The largest difference between the fluxes predicted by the LZ and HZ SSM results for the CNO cycle, which is directly catalyzed by heavy elements and amounts to about 32%. Thus, the Borexino observation of CNO solar neutrinos [58] paves the way towards the solution of this problem. Borexino might increase the precision of its CNO measurement, which is also among the scientific goals of SNO+ [63], currently filling its detector with liquid scintillator at SNOLAB in Sudbury, Canada. The future Jinping solar neutrino experiment [64] aims to perform precision spectroscopy of CNO neutrinos, taking advantage of its shielding against cosmic muons in the world's deepest laboratory located at Jinping in China. Detection of low flux hep neutrinos and collection of a high statistics low energy ⁸B neutrinos are the goals of next generation large volume detectors. [UNO [65], the 20 kton liquid scintillator detector under construction in south China, might be able to measure ⁸B neutrinos down to 2.5 MeV [66]. The future water-Cherenkov Hyper-Kamiokande detector plans 187 kton fiducial volume for detection of ⁸B neutrino and *hep* neutrinos [67]. Next generation experiments with novel techniques also aim at measuring solar neutrinos. THEIA [68] considers a few-tens-of-kton-scale detector filled with water-based liquid scintillator, combining the advantages of water (directional Cherenkov light) and liquid scintillator (high light yield) detectors. The two-phase liquid argon time projection chambers under development for direct Dark Matter WIMP searches (DarkSide-20k [69] and its long time-scale successor Argo) are also considered for solar neutrino spectroscopy [70]. The DARWIN [71] project aims at the realization of a future astroparticle observatory in Europe. While its main goal is the direct detection of dark matter in a sensitive time projection chamber using a multi-ton target of liquid xenon, it would also be capable of a precision spectroscopy of low-energy neutrinos, especially pp neutrinos [72] (see Section 3.3.3).

2.5. Supernova neutrinos

Core-collapse supernovae originate from the death of massive stars and are among the most powerful sources of neutrinos: about 10⁵⁸ neutrinos are emitted during the burst. This brilliant burst of neutrinos has been observed just once, in 1987 A. This core collapse of a blue supergiant in the Large Magellanic Cloud, about 55 kpc away from us resulted in a supernova and a ~10-second long burst of few-tens-of-MeV neutrinos observed in water Cherenkov and scintillator detectors [73–75]. The number of neutrino interactions seen was small, and the recorded neutrino events were primarily $\bar{\nu}_e$ seen via inverse beta decay; nevertheless the observation was sufficient to confirm our understanding of the general mechanism of core collapse.

Neutrinos play a fundamental role in supernovae, transporting energy and lepton number. According to our current understanding, the supernova explosion occurs through the delayed neutrino-driven explosion mechanism [76], i.e. neutrinos revive the stalled shockwave, triggering the explosion. Hydrodynamical simulations of supernovae have recently achieved the three-dimensional frontier [77]. However, despite the level of sophistication reached by neutrino transport, neutrino flavor mixing is not included in hydrodynamical simulations. In addition, magneto-hydrodynamical effects are yet to be explored.

Stellar core collapses are expected to happen a few times a century in the Milky Way, and perhaps twice as often within a MPc radius, including Andromeda and the Local Group. The next observed burst of neutrinos from a core collapse will bring a wealth of information about the astrophysics of core collapse. Because neutrinos carry information from deep inside the supernova thanks to the weakness of their interactions, we will learn about the explosion processes. The neutrino fluxes will track accretion-related phenomena and asymmetries, as well as the sloshing of material, the so-called "standing accretion shock instability" [78]. Neutrinos will also tell us about non-explosions — an unknown fraction of core

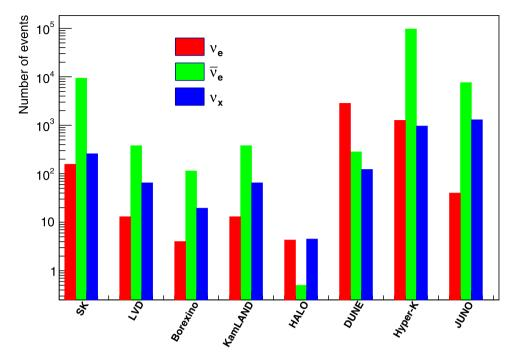


Fig. 2.12. Approximate predicted event counts for each flavor for several current and future detectors for an observed core-collapse burst at 10 kpc.

collapses fail to result in spectacular fireworks. Neutrinos will be emitted in similar numbers whether or not there is an eventual fizzle, with a sharp neutrino flux cutoff signaling the formation of a black hole [79].

Particle physics is in play also during the core collapse — neutrinos oscillate, which will modulate the flavor content emitted from the supernova. Furthermore, the neutrino density may be so high that neutrino–neutrino interactions come into play, resulting in complex, exotic non-linear effects on the flavor content. Our understanding of neutrino mixing in the source is preliminary [80–83] and subject of an active field of research. Neutrino–neutrino interactions are responsible for making the flavor evolution non-linear and, contrary to common intuition, neutrinos of different energies collectively oscillate to another flavor. In addition, the flavor evolution is crucially affected by the neutrino angular divergence. A recent development in the field concerns the possible occurrence of flavor conversions triggered by pairwise scattering of neutrinos among themselves [82,83]. If this should be the case, then it would be necessary to include neutrino flavor conversions in hydrodynamical simulations. The observed fluxes may depend strongly on the neutrino mass ordering [84], though currently the believe is that answering this question independently from terrestrial oscillation experiments is unlikely. The effects are also important for nucleosynthesis in the neutrino-driven supernova wind.

Beyond-the-SM particle physics can imprint itself on the signal. The existence of new particles would result in some fraction of energy emission into new degrees of freedom, which would modify the energy emission scale of the neutrino burst; the observed burst of 1987 A has resulted in a number of limits on exotic physics [85], and a future high-statistics observation will enable yet more stringent limits or possibly point the way to new physics. The observables that will give us a window on both core-collapse and particle physics associated with the event are the neutrino flavors and energy spectra as a function of time [80].

While gravitational-energy-powered core collapses are known signals a few times a century, other types of astrophysical events, such as Type I (thermonuclear) supernovae will emit neutrinos as well, although will need to be relatively near to be in range for neutrino detection [86,87].

Many detectors worldwide, most with an array of other physics goals, are sensitive to a core-collapse burst within at least a few tens of kpc range [88]. Fig. 2.12 shows a summary of approximate event counts expected in current and future large detectors. Current detectors are primarily sensitive to the $\bar{\nu}_e$ component of the burst, via inverse beta decay (IBD) on free protons as the dominant interaction channel. These include liquid scintillator detectors, such as KamLAND [89], LVD [90], Borexino [91], and Daya Bay [92]. Water Cherenkov detectors, like Super-Kamiokande, also have dominant sensitivity to $\bar{\nu}_e$ via IBD on free protons [93,94]. "Long-string" water Cherenkov detectors such as IceCube also have primary sensitivity to $\bar{\nu}_e$, but detect an integrated Cherenkov glow as a coincident single-photoelectron count rate increase, rather than detecting interactions as fully reconstructed events [95,96]. HALO observes supernova neutrino interactions via ejected final-state neutrons from charged-current $\bar{\nu}_e$ interactions on lead [97]. All of these detectors have subdominant neutrino interaction channels as well. Neutrino–electron elastic scattering is notable as a highly anisotropic interaction; detectors able to exploit the anisotropy (e.g., Cherenkov ring-imaging detectors) can use this interaction to point back to

a supernova. The future large-scale detectors planned for the next decade will enhance statistics and have richer flavor sensitivity. JUNO [65], at 20-kton scale, will increase the scintillator signal by a factor of ~20. The 374-kton Hyper-K detector [98] will provide vast statistics. Upgrades to IceCube, as well as KM3NeT [99], will also improve the time profile information. Notably, DUNE [100] in its 40 kton of LArTPCs (Liquid Argon Time Projection Chambers), will provide unique sensitivity to the v_e flavor, thanks to a relatively high charged-current cross section on argon nuclei. Smaller LArTPC detectors such as MicroBooNE [101] will have sensitivity as well. Furthermore, there are opportunities for more NC sensitivity, to the entire flavor profile, via elastic scattering (ES) interactions: scintillator detectors are sensitive to ES on protons, whereas a new generation of DM detectors (for example the 40-ton DARWIN [71,102]) will observe a burst of coherent elastic neutrino-nucleus scattering events (see Section 5.4.7). Neutral-current elastic scattering channels are not affected by uncertainties related to flavor conversion physics; therefore detectors sensitive to these channels will offer a complementary view with respect to other detection technologies. The observed energy distribution of recoils also gives information on the all-flavor neutrino spectrum as a function of time.

Nearly all supernova-neutrino detectors are located underground, in order to reduce the cosmic-ray backgrounds. However, some detectors on the surface will have sensitivity as well, e.g. NOvA [103].

The supernova neutrino burst is emitted promptly after core collapse, and therefore enables a potential early warning for the impending supernova, given that the first electromagnetic observations may not be possible for hours or longer. The Supernova Early Warning System (SNEWS) [104,105] is a world-wide network of neutrino detectors which will provide a fast warning to astronomers for a reported neutrino burst. Some pointing information may be available from the observed neutrino signal. The highest-quality pointing will likely be from anisotropic interactions; elastic scattering on electrons is the most promising [106], although other channels have some potential anisotropies as well [107–109]. Triangulation holds some promise for fast information, as well [110–112]. The prospects for multi-messenger astronomy with supernova neutrinos are excellent, too. Notably, the gravitational wave signal from a core-collapse signal will be prompt, and coincident detection with neutrinos should be possible [113] (and see Section 4.2.3 for a discussion on neutrino mass limits from supernova observations). An upgrade to SNEWS, SNEWS 2.0 [114] is currently underway, which will enhance multimessenger capabilities. High joint up-time and long-timescale running of large future supernova-burst-sensitive detectors will be of importance to increase the likelihood of capturing maximum information from a supernova burst.

Up to two or three supernovae may occur in our Galaxy per century, however, a supernova explodes every second somewhere in the Universe. Hence, another possible observable is the flux of all past explosions, the Diffuse Supernova Background (DSNB). Measuring the DSNB is challenging, but may give valuable information on the star formation rate in the Universe and on fundamental physics [115,116]. Recent developments point towards possible important effects on the DSNB signal coming from the presence of binaries and large theoretical uncertainties are currently linked to the supernova rate [117–119]. The Super-Kamiokande experiment has been enriched with gadolinium [120] and is expected to observe the DSNB flux [121]. Also, future experiments like DUNE, JUNO or Hyper-Kamiokande have interesting prospects for DSNB observation [119].

2.6. Atmospheric neutrinos

Atmospheric neutrinos provide a natural beam of high-energy neutrinos that can be used to probe neutrino properties. They are produced when primary cosmic ray protons and heavier nuclei interact with atoms from Earth's atmosphere, resulting in atmospheric air showers. These air showers contain large numbers of energetic charged pions and kaons, as well as heavier mesons, which produce neutrinos in their decay (for a review see e.g. [122]).

The pioneering experiments to observe atmospheric neutrinos were started in the mid-1960s. These experiments were carried out in the Kolar Gold Field mines in India and the East Rand Proprietary mine in South Africa. They were performed in extremely deep underground laboratories at the depth of about 8000 meters water equivalent to shield the experiments from the background of atmospheric muons. The next generation of atmospheric neutrino experiments began in the mid-1980s in Europe (NUSEX [123] and Frejus [124] detectors), USA (IMB-3 detector [125]), and Japan (Kamiokande [126] and later in 1990s Super-Kamiokande [127])

The so-called *conventional* atmospheric neutrinos arise from pion and kaon decay. The atmospheric neutrino spectrum peaks around a GeV, and at higher energies can be described by a power-law, which is steeper by $1/E_{\nu}$ than that of the primary cosmic ray spectrum (this is because above the critical energies of 115 (850) GeV, the pions (kaons) more likely interact before they decay). Current uncertainties arise from the less well constrained pion-to-kaon ratio, as well as uncertainties in the primary cosmic ray spectrum and composition. The flux of conventional atmospheric neutrinos has been observed over a large energy range, from sub-GeV to ~100 TeV [128,129], above which cosmic neutrinos start dominating the flux [130].

Neutrinos resulting from the decay of heavier mesons, containing charm or heavier quarks are called *prompt* neutrinos, as they originate from a prompt decay, and as a result the flux follows the primary cosmic ray spectrum more closely. The onset of the prompt component depends on the poorly constrained cross-section for forward charm production, which is being constrained from above by observing the high-energy part of the spectrum [130]. Interestingly, these uncertainties can be reduced through future accelerator experiments (see e.g. [131]).

Today, atmospheric neutrinos are being observed in large quantities, e.g. Super-Kamiokande has observed 40,000 atmospheric neutrino events above 100 MeV [129]. Above several tens of GeV, ANTARES and IceCube have also detected

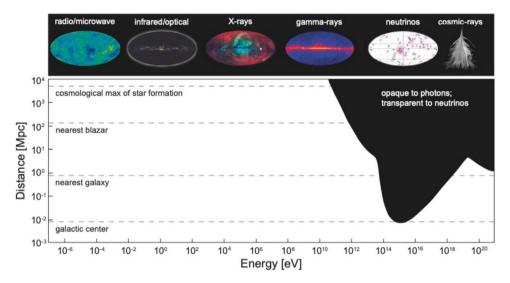


Fig. 2.13. Distance horizon at which the Universe becomes intransparent to electromagnetic radiation [139].

both the muon and electron atmospheric neutrino components [132], e.g. IceCube at the South Pole has already detected 800,000 muon-neutrino events [133] (with a contamination from cosmic neutrinos of not more than 1%).

Because the flux of atmospheric neutrinos is observable over five orders of magnitude in energy, and over a range of baselines, it provides an essential probe for the study of standard and non-standard neutrino properties. A milestone for neutrino physics was the detection of atmospheric neutrino mixing by Super-Kamiokande in 1998 [134], while today the mixing parameters θ_{23} and Δm_{32}^2 are being constrained also by neutrino beam experiments. In addition, tau neutrinos, which are not directly produced in the atmosphere in significant amounts, appear due to oscillations of atmospheric muon neutrinos. They have been recently observed by Super-Kamiokande [135] and IceCube-DeepCore [136]. The neutrino mass ordering also has an imprint on the atmospheric neutrino flux (most notable around 10 GeV for vertical directions). A new generation of atmospheric neutrino detectors, Hyper-Kamiokande [98], ORCA [137] and IceCube-Upgrade [138] is capable to observe mixing parameters, as well as the unique signature of the neutrino mass-ordering, due to significantly improved sensitivity.

2.7. High-energy astrophysical neutrinos

High-energy neutrinos escape energetic and dense astrophysical environments that are opaque to electromagnetic radiation. In addition, at PeV (10^{15} eV) energies, extragalactic space becomes opaque to electromagnetic radiation due to the scattering of high-energy photons (γ rays) on the cosmic microwave background and other radiation fields (see Fig. 2.13). This leaves neutrinos as the only messengers to search for the most extreme particle accelerators in the cosmos – the sources of the ultra-high-energy cosmic rays (UHECRs). These UHECRs reach energies of more than 10^{20} eV, which is a factor of 10^7 times higher than the most powerful man-made particle accelerators.

2.7.1. Introduction

Astrophysical neutrinos are produced from the interactions between cosmic rays and matter or radiation; they therefore trace the origin of cosmic rays. The dominant neutrino production modes are pp and $p\gamma$ interactions, where relativistic protons (or nuclei) interact with gas and radiation, respectively. The relative importance of these production modes depends on the gas or radiation (target) density, as well as the energy spectrum of the radiation. For pp interactions, one roughly obtains π^+ , π^- and π^0 in equal fractions, whereas $p\gamma$ interactions are at threshold dominated by the $\Delta(1232)$ -resonance

$$p + \gamma \to \Delta^+ \to \begin{cases} n + \pi^+ & \frac{1}{3} \text{ of all cases} \\ p + \pi^0 & \frac{2}{3} \text{ of all cases} \end{cases}$$
(2.2)

The pions decay via the usual weak decay chains such as

$$\pi^{+} \to \mu^{+} + \nu_{\mu} , \\ \mu^{+} \to e^{+} + \nu_{e} + \bar{\nu}_{\mu} ,$$
(2.3)

where in this standard picture $v_e : v_{\mu} : v_{\tau}$ are produced in the ratio 1:2:0 if neutrinos and antineutrinos are not distinguished. Flavor mixing (averaged neutrino oscillations), described by $P_{\alpha\beta} = \sum_i |U_{\alpha i}|^2 |U_{\beta i}|^2$, then is widely believed

to lead to a flavor composition close to 1:1:1 at detection; see [140] for a critical discussion. Unlike the charged cosmic rays, neutrinos are not deflected by magnetic fields on the way from the source to the Earth, but point back to their origin, thus providing for a smoking-gun signature of cosmic-ray acceleration. The physics implications regarding the relationship to multiple messengers are discussed in Section 8.2.

The scientific potential of using high-energy neutrinos for astronomy has been obvious for many decades, and yet, the path towards discovery was a stony one [141]. However, the technical problems were overcome and by now, the concept of open water/ice neutrino telescopes, that are sensitive from tens of GeV to beyond PeV energies, has been successfully demonstrated in several places world-wide: the Baikal collaboration deployed a first functional detector in lake-water [142], the ANTARES collaboration deployed the first successful undersea detector [143] and the AMANDA collaboration installed the first in-ice neutrino detector [144]. The detection principle is similar for all detectors: Cherenkov-light produced by charged particles – either background muons produced in air showers above the detector, or particles produced in a neutrino interaction – is recorded by a three-dimensional array of photomultiplier tubes (PMTs) contained in appropriate pressure-resisting glass housings. The arrival time allows reconstructing the direction of the particles (to better than a degree for muons), while the total number of photons recorded is used to reconstruct its energy. Arrival direction, energy and topology allows to distinguish background from neutrino-induced events. A more refined analysis is then needed to distinguish astrophysical neutrinos from atmospheric neutrinos.

In addition, the energy range accessible with neutrino observatories is being expanded into the EHE (Extremely High Energy) region (10¹⁸ eV) through a diverse range of technologies. Particle showers developing in the ice or the atmosphere produce a coherent signal at radio frequencies, that because of the longer attenuation length, can be detected over large distances. Through instrumenting natural ice with radio antennas, larger detection volumes compared to the optical regime are achievable, providing sensitivity beyond tens of PeV. Monitoring the atmosphere for Earth skimming atmospheric air showers using a range of giant air shower detection techniques, including radio but also Cherenkov radiation in the optical, is another cost effective method to expand the sensitivity at EHE energies.

Key scientific goals for current and future projects include:

- 1. Resolving the high-energy sky from TeV to EeV energies: What are the sources of high energy neutrinos detected by IceCube?
- 2. Understanding cosmic particle acceleration through multimessenger observation: This implies studying particle acceleration and neutrino emission from a range of multimessenger sources (e.g. AGN, GRBs, TDEs, SNe or kilonovae, see below and Section 8.2 for explanations). Constraints on the physics within these sources can also come from measurements of spectrum and flavor composition of the astrophysical neutrino flux.
- 3. Revealing the sources and propagation of the highest energy particles in the Universe: This includes extragalactic cosmic ray sources and their neutrino emission, as well as the propagation of cosmic rays through the measurement of cosmogenic neutrinos, extending well into the EHE range.
- 4. Identifying hadronic sources of cosmic rays in our galaxy, as well as detecting the high energy emission from hadronic cosmic rays propagation in our galaxy.
- 5. Probing fundamental physics with high-energy neutrinos: This entails the measurement of neutrino cross sections at high energies, searching for new physics affecting neutrino flavor mixing on cosmic baselines, and searches for heavy dark matter.

2.7.2. Current status

The South Pole is home to the currently largest operating neutrino detector. The IceCube detector, which was deployed between 2005 and 2010, consists of 86 strings with 5160 PMTs in total. The instrumented volume comprises a cubic kilometer and it is deployed between 1450 and 2450 m depth. It has collected neutrino induced events with up to 10 PeV in energy, corresponding to the highest energy elementary particles ever observed and opening new scientific avenues not just for astronomy but also for probing physics beyond the Standard Model of particle physics (see, e.g., [145]).

With the first detection of high-energy neutrinos of extraterrestrial origin in 2013 by the IceCube Neutrino Observatory [146], a new window to some of the most extreme parts of our Universe was opened. In the Northern Hemisphere, ANTARES, has been taking data since 2006. Despite its modest size (12 strings of 75 PMTs), and thanks to its excellent angular accuracy, it provides constraints on the origin of the high-energy cosmic neutrino flux measured by IceCube. Due to its location, ANTARES has also good visibility over a large part of the Galactic plane, e.g. see [147] for a joint search for point-like sources in the Southern sky.

The most compelling evidence for a neutrino point source to date is the detection of one neutrino event (IC-170922 A) in spatial and temporal coincidence with an enhanced γ -ray emission state of the blazar TXS 0506+056 [148]. Evidence for another period of enhanced neutrino emission from this source, in 2014/15, was revealed in a dedicated search in the IceCube archival data [149]. The individual chance probabilities of the blazar-neutrino association and the observed excess in the IceCube data alone are each at a significance level of $3 - 3.5\sigma$.

Additional events of a similar nature are required to provide definitive statements about the production mechanism of neutrinos in blazars. At the same time, it is becoming increasingly clear that γ -ray blazars cannot explain the majority of astrophysical neutrinos observed by IceCube: the number of observed coincidences is smaller than expected if compared to the total number of cosmic neutrino events [148,150]. Further, a comparison of the full set of IceCube neutrinos with

a catalog of γ -ray blazars does not produce evidence of a correlation and results in an upper bound of ~30% as the maximum contribution from these blazars to the diffuse astrophysical neutrino flux below 100 TeV [151]. Accordingly, a blazar population responsible for the whole astrophysical neutrino flux would have to be appropriately dim in gamma-rays (see, e.g. [152–154]). Empirical correlations between some astrophysical neutrinos and specific blazar populations have, for example, been proposed for radio-bright blazars [155,156] and intermediate/high frequency-peaked BL Lacs [157].

Apart from the association with a γ -ray blazar, a neutrino from the Tidal Disruption Event (TDE) AT2019dsg has been observed very recently [158], which points towards another (probably sub-dominant) source population producing astrophysical neutrinos; it is therefore likely that several source populations contribute to the diffuse astrophysical neutrino flux. Another widely considered candidate source of extragalactic neutrinos are γ -ray bursts (GRBs); because of their short duration atmospheric backgrounds can be efficiently reduced for this transient population, yielding perhaps the best sensitivity in IceCube. Similar to blazars, the non-detection of neutrinos in spatial and temporal coincidence with GRBs over many years has placed a strict upper bound of 1% for the maximum contribution from observed GRBs to the diffuse flux observed by IceCube [159]. In spite of individual source associations, the distribution of astrophysical neutrinos in the sky is largely consistent with isotropy to date (see Fig. 2.14), implying that the dominant contribution to the astrophysical neutrino flux is of extragalactic origin. However, a contribution of neutrinos from Galactic sources, such as supernova remnants, or a diffuse component from interactions between Galactic cosmic rays and gas will lead to anisotropies as interesting targets for instruments more sensitive to the Southern hemisphere.

Independent evidence for astrophysical neutrinos comes from different detection channels, including shower-like events [160], events that start inside the instrumented volume [161], through-going events [162], as well as first candidates for "double-bang" tau-neutrino events [163] that are not expected to be produced in the atmosphere through conventional channels. The ANTARES Collaboration also has reported a mild excess of high-energy neutrinos that is not significant by its own [164].

While the collective significance for the cosmic origin of the neutrinos has reached a level that is beyond any doubt, a decade of IceCube data taking has demonstrated the rarity of the measurements; e.g., only two tau neutrino candidates [165] and one electron antineutrino candidate at the Glashow resonance of 6.3 PeV [166] have been observed to date. Clearly, much larger statistics are needed to exploit the full potential of all-flavor neutrino astronomy.

At EeV-energies, a number of experiments has been searching for neutrinos from cosmic sources and neutrinos produced in the propagation of cosmic rays through the Universe. So far, only upper-limits have been reported. The experiments include the ground based cosmic air shower observatory AUGER [167], the balloon borne experiment ANITA [168] (which has, however, observed interesting anomalous events [169]), or experiments operating on the surface or at shallow depth of the Antarctic ice sheet (ARA [170] and ARIANNA [171]). IceCube has also set limits in the energy range [172]. Besides their scientific value in limiting the flux of highest-energy neutrinos, the experiments serve as important technology path-finder missions for a series of next generation detectors.

2.7.3. Future outlook

Given the limited statistics that IceCube collects at the very highest energies, the identification of counterparts requires very long integration time. Furthermore, the moderate angular resolution of $\sim 0.5^{\circ}$ for muon neutrinos and $\sim 10^{\circ}$ for electron and tau neutrinos (so-called cascade-like events) make identification of neutrino point sources currently very challenging. Consequently, the initial association of cosmic neutrinos with the first extragalactic objects has been an essential step, however, the sources for the bulk of the cosmic neutrino flux observed by IceCube remain to be resolved using instruments with much higher size and improved properties. The list of well motivated candidates is long: transient sources such as Gamma Ray Bursts (GRBs), TDEs, or steady sources, such as Active Galactic Nuclei (AGN) or Starburst galaxies, for example.

Furthermore, more elaborate multi-messenger studies which combine information from various observatories, ranging from γ rays, via X-rays to the UV, optical and radio bands, and including gravitational waves, are pointing the way for more associations of high-energy neutrinos with their sources; see Section 8.2 for a more theoretical perspective.

To reach the goals mentioned above and in Section 2.7.1, work for a new generation of instruments is ongoing. In the PeV energy range, the KM3NeT and Baikal-GVD detectors, under construction in the Mediterranean sea and in Lake Baikal respectively, target a similar size as the one from IceCube and will complement IceCube in terms of sky coverage [99,173], and will provide for comparable numbers of astrophysical neutrinos. Construction of KM3NeT has started. The effort is distributed over two sites, one on the French coast named KM3NeT-ORCA, focusing on lower energy neutrinos (10 GeV) and the other one called KM3NeT-ARCA focusing on the energy regime of IceCube. As of today (summer 2021), 6 strings of ORCA and further 6 strings of ARCA have been deployed and are operational. Completion of KM3NeT is expected for 2026.

The construction of the Baikal-GVD detector was started in 2016. The current (summer 2021) effective volume of the detector for cascade events in the energy range 100 TeV – 10 PeV is about 0.4 km³. In this energy range, first cascade-events, candidates for neutrino events of astrophysical origin, have been detected already [174]. By 2024, the effective volume of the detector that is already funded is expected to reach about 0.7 km³. The plan is to further extend the effective volume in the years after, reaching a volume of up to 1.5 km³.

Another site in the northeast Pacific Ocean, 200 kilometers off the Canadian coast, was recently optically qualified [175]. The 2.6 kilometers deep site is being explored to host the Pacific Ocean Neutrino Experiment (P-ONE) [176], a neutrino telescope that will be based at an existing underwater facility (Ocean Network Canada).

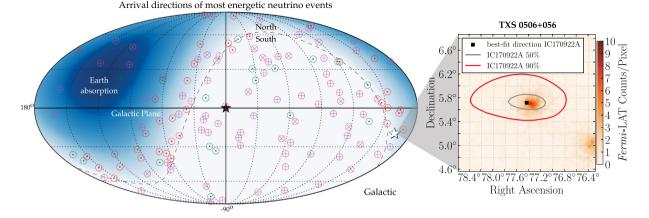


Fig. 2.14. The current sky map of highly energetic neutrino events detected by IceCube. Shown are upgoing track events [130,187], the high-energy starting events (HESE) and cascades [161,188,189], and additional track events published as public alerts [190]. The distribution of the events is largely isotropic. The location of the first compelling neutrino source, blazar TXS 0506+056, is marked with a star. Shown in the inset are the related *Fermi Large Area Telescope* (LAT) measurements of the region centered on TXS 0506+056 from September 2017 [148]. The uncertainty ellipses of the IceCube neutrino event IC-170922 A are shown for reference.

A number of projects are also being developed targeting the EeV-energy range. These include the detection of neutrino interactions in the ice using their radio signature (ARIANA200 [177], RNO-G [178]), or the search for tau neutrinos which are just skimming the Earth, interacting near the surface, so that the tau lepton can escape the dense environment to decay in the atmosphere. Such upgoing air shower events can be observed using air Cherenkov and fluorescence telescopes (POEMMA [179], TRINITY [180]) or using again their radio signature (GRAND [181], BEACOM [182]). These project will have the sensitivity to probe the leading models. Finally, entirely new detection methods are being developed, such as the detection of EeV neutrinos via the radio echo signature [183].

IceCube-Gen2, a proposed wide-band neutrino observatory (MeV–EeV) that employs two complementary detection technologies for neutrinos — optical and radio, will provide order of magnitude improved event rates of astrophysical neutrinos in the PeV range and five times the sensitivity to point sources compared to IceCube and for the first time provide a comparative sensitivity in the EHE range [184]. Construction of its low-energy core has already started as part of the IceCube Upgrade project [185] that is a smaller realization of the PINGU concept [186]. The completion of the IceCube-Gen2 construction is foreseen for 2032.

2.8. Geoneutrinos

2.8.1. Introduction

Geoneutrinos are antineutrinos produced by natural radioactivity in the Earth [191]. Most geoneutrinos come from the decay of ⁴⁰K and relatively smaller contributions come from the decays of ²³²Th and ²³⁸U. Together these three nuclear isotopes account for more than 99% of the heat generated by Earth's radioactivity. The distribution of radiogenic heating between the crust, mantle, and core gives unique insights about the formation and evolution of Earth. The direct connection between geoneutrinos and radiogenic heating makes antineutrino detectors important instruments for geophysical research.

The geoneutrino generating elements (K, Th, U) are lithophilic, according to the Goldschmidt classification. They exhibit geochemical affinity for the Earth's outer rocky crust and mantle layers but not for the metallic core. Their distributions, which are not fully known, throughout these silicate layers smooths over the effect of neutrino oscillations on the geoneutrino fluxes. An average oscillation probability provides an accuracy at the level of a few percent [192], which is comparable to the uncertainties in the oscillation parameters. For comparison, these uncertainties are small compared with those introduced by the geological modeling. Assessments of the concentrations of K, Th, and U in the largely inaccessible rocky layers of the Earth typically come with non-Gaussian uncertainties at the level of tens of percent. These uncertainties carry through to the predicted geoneutrino fluxes. Geoneutrino flux measurements, with their statistical and systematic uncertainties presently at the level exceeding 10%, fail to inform on neutrino oscillations and other neutrino properties.

Predictions of the fluxes of geoneutrinos, originating from terrestrial ⁴⁰K, ²³²Th, ²³⁸U, along with other less important nuclear isotopes, began to appear in the scientific literature about a decade after the discovery of the neutrino [193]. Successive refinements [194–196], including geothermal, seismic, and geochemical constraints, converged on a reference model [197,198]. The general conclusion is that geoneutrino fluxes are largest over continents and smallest over ocean basins. A less prominent result is a slightly softer energy spectrum over continents than over ocean basins. This is due to a higher ratio of Th to U in continental crust than in the mantle. Interestingly, the difference could be the imprint of

M.S. Athar, S.W. Barwick, T. Brunner et al.

Table 2.2

Geoneutrino measurements at Japan	[204] an	d Italy [205] compared with a	a model prediction [198].
-----------------------------------	----------	--------------	-------------------	---------------------------

	Japan			Italy		
	$\phi_{ m U}\pm1\sigma$	$\phi_{ m Th}\pm1\sigma$	$Th/U \pm 1\sigma$	$\phi_{ m U}\pm1\sigma$	$\phi_{ m Th}\pm 1\sigma$	$Th/U \pm 1\sigma$
Measurements	$1.79^{+0.60}_{-0.57}$	$2.00^{+1.19}_{-1.19}$	$5.3^{+6.0}_{-3.6}$	$1.9^{+1.1}_{-0.8}$	$4.7^{+2.2}_{-2.0}$	-
Model prediction	$3.47\substack{+0.65\\-0.53}$	$3.03^{+0.67}_{-0.43}$	$4.11^{+1.19}_{-0.86}$	$4.34^{+0.96}_{-0.75}$	$4.23^{+1.26}_{-0.80}$	$4.59^{+1.45}_{-1.17}$

biological activity [199]. Estimates of the geoneutrino fluxes from the crust take inputs from physics for decay rates, from seismology for mapping the densities and locations of the various Earth layers [200], and from geochemistry for assessing the concentrations of the nuclear isotopes in these Earth layers. The uncertainties are largest ($\sim 20\%$) on the concentrations and smallest on the decay rates ($\sim 1\%$). Typically, there are separate estimates of the fluxes from the near-field and the far-field crust. Improving the accuracy and uncertainty of these estimates is an area of active research [201].

The energy spectra of geoneutrinos emitted from K, Th, and U [202] are known at the level of $\sim 1\%$. These spectra clearly show the endpoint energies of the many contributing nuclear beta decays. Only four of these decays, two each in the ²³²Th (²²⁸Ac, ²¹²Bi) and ²³⁸U (^{234m}Pa, ²¹⁴Bi) series, have endpoint energy above the 1.806 MeV threshold for inverse beta decay of the free proton. Antineutrinos from ⁴⁰K and the ²³⁵U series, with the exception of a very rare decay (²¹⁵Bi), have maximum energy below this threshold. The cross sections for inverse beta decay of free protons [203] and elastic scattering off atomic electrons, are known at the percent level or better, see Section 5. Electron elastic scattering has no threshold energy, providing sensitivity to geoneutrinos from ⁴⁰K. Sensitivity through inverse beta decay of nuclear targets other than hydrogen is possible [194] but requires further detector development.

Information from geoneutrinos on the amounts and spatial distributions of K, Th, and U in Earth comes from comparing measurements at various locations. Comparisons of measured rates, spectral shapes, and directions of observed signals are possible. Time variation of geoneutrino measurements at a given location is discounted due to the constancy of decay rates and the exceedingly slow relative motion between Earth reservoirs. The challenges for geoneutrino observations include reducing measurement errors, detecting K, and developing sensitivity to the directions of the geoneutrinos, all of which contribute in constraining the geological models. Missing tests include measuring surface variation of the magnitudes (rate) and the relative contributions (spectral shape) of the geoneutrino fluxes, as well as assessing the roles of K, Th, and U in radiogenic heating in the mantle and the core.

2.8.2. Current status

There are measurements of the geoneutrino fluxes from Th and U at Japan by KamLAND [204] and at Italy by Borexino [205]. Both detectors efficiently ($\sim 80\%$) record geoneutrino interactions by inverse beta decay on free protons in scintillating liquid. After subtraction of well studied sources of background, measurements resolve the energies, but not the directions, of the interacting geoneutrinos. The KamLAND measurement, which results from an exposure of 7.2×10^{32} proton-years, rejects the zero signal hypothesis from Th and U at 1.68σ and 3.15σ , respectively. The Borexino measurement, which results from an exposure of 1.3×10^{32} proton-years, rejects the zero signal hypothesis from Th as well as U at $\sim 2.4\sigma$. The measurements of KamLAND and Borexino, which clearly demonstrate the detection of geoneutrinos from Th and U, are compared with predictions from a reference model in Table 2.2. Although differences in the relative strengths of the fluxes from continental crust and the mantle at different locations lead to predicted surface variations in the geoneutrino fluxes, the measurements from KamLAND and Borexino agree within uncertainties.

Resolution of the geoneutrino fluxes from the mantle, leading to estimates of global heating due to radioactivity, follow from further analysis of the measurements [206]. Due to the lithophilic nature of K, Th, and U, the reference model specifies that the geoneutrino fluxes originate in the crust and mantle only. The standard analysis respects this guidance, making the mantle contributions simply the differences between the calculated total fluxes and the estimated fluxes from the crust. At underground locations the reference model predicts larger geoneutrino fluxes with uncertainties that impede resolution. The standard analysis constraints the shape of the measured energy spectrum to conform to the cosmochemical value of Th/U = 3.9 [207]. This constraint, which is due to the limited statistics of the measurements, reduces the reported uncertainties and brings the calculated fluxes of the observed Th and U geoneutrinos into agreement with the reference model.

The present observations of the geoneutrino fluxes from Th and U by KamLAND and Borexino are outstanding scientific achievements. They represent decades-long efforts to build and operate detectors capable of real-time monitoring of the heat generated by global radioactivity. The initial assessments of radiogenic heating benefit from reference model constraints. Resolving the geoneutrino fluxes from the mantle with more model-independent analyses requires greater exposures and more favorable detector locations than afforded by the existing measurements. The challenges remaining for future geoneutrino observations include detecting the flux from K and gaining more direct sensitivity to fluxes from the mantle and possibly the core. Each of these may be met by measuring the directions of the geoneutrino fluxes [208].

2.8.3. Future prospects

The existing geoneutrino measurements come from detectors with an impressive record of advancing knowledge of neutrino oscillations and solar fusion. Several upcoming neutrino detectors, which are motivated by fundamental questions in physics and astrophysics, forecast sensitivity to geoneutrinos. The sitting of these neutrino detectors is motivated by access to overburden to reduce background due to cosmic rays and often by proximity to nuclear power reactors for an intense source of antineutrinos. These underground locations optimize the ability to perform the physics and astrophysics experiments rather than those enabled by geoneutrino measurements. The deep mines and tunnels beneath high mountains are typically in geologically complex regions with corresponding challenges in estimating the geoneutrino fluxes from the crust. Nonetheless, the upcoming detectors are planning to perform geoneutrino measurements.

One detector nearing operation with reported sensitivity to geoneutrinos is SNO+ [209]. This is the former Solar Neutrino Observatory in Sudbury, Canada, reconfigured to search for neutrinoless double beta decay, see Section 4.3. The detector site is one of the deepest in the world, greatly reducing cosmogenic sources of background. Unlike KamLAND and Borexino, it is located well inside a continent with the prediction of strong geoneutrino fluxes from the crust. Using a target mass of 780 tons of scintillating liquid, the expected rate of recorded geoneutrino interactions is about 20 per year, assuming 80% detection efficiency. Using these values, it would take about eight years of detector operation to accumulate the measurement precision afforded by the 165 recorded interactions already reported by KamLAND [204]. It is not clear if the precision of the SNO+ geoneutrino flux measurements over this period would provide evidence of surface variation. The error bars of the projected SNO+ measurements could still overlap with those of the KamLAND and Borexino measurements. There is certainty that the geoneutrino Th/U measurement from SNO+ over this period finds no disparity with those from KamLAND and Borexino.

Another detector, which plans to begin operation within the next several years and with reported sensitivity to geoneutrinos, is JUNO [65]. This is a new detector, carefully situated about 53 km from several nuclear reactor complexes to maximize sensitivity to the neutrino mass ordering. The detector site in South China is near the continental shelf and offers an overburden of \sim 2000 meters of water equivalent (m.w.e.), making it similar in shielding to the KamLAND site. The distinguishing characteristics of JUNO are its size and sensitivity. At 20 kton of scintillating liquid it is about 25 times larger than SNO+ and the projected detector resolutions are unprecedented. Without question, the world sample of recorded geoneutrino interactions more than doubles after one year of operation of the JUNO detector. The main obstacle in measuring the geoneutrino fluxes is accurate knowledge of the reactor antineutrino rate and spectrum. Even with perfect subtraction of the reactor antineutrinos and with the superb precision projected by the unprecedented size and sensitivity of JUNO, the site location may be geologically too similar to Japan to provide evidence of surface or spectral variation of the geoneutrino fluxes compared alongside the measurements of KamLAND, Borexino, and SNO+.

There are several detectors under consideration that hold promise of measuring geoneutrino fluxes significantly (>1 σ) different from the KamLAND and the high statistics future JUNO measurements. This promise stems from the proposed multi-kton target masses for the needed exposures and the deep continental locations for the predicted strong crust fluxes. It appears less likely that measurements of Th/U by these detectors would be significantly different from the JUNO measurement. A detector with 10 kton of scintillating liquid is planned at Baksan, which is a very deep site (4760 m.w.e.) beneath the Caucasus mountains [210]. The proponents predict a 10% measurement of Th/U. A detector with 3 kton of scintillating liquid is planned at Jinping, which is an extremely deep site (6720 m.w.e.) in central China [211]. The proponents predict a ~25% measurement of Th/U with an exposure of ~12 kton-y. A detector with 50 kton of waterbased scintillating liquid is suggested for the Homestake Mine, which is a deep site, 4300 m.w.e., in the Black Hills of South Dakota [68]. Assessment of the subdominant mantle fluxes expected at the Baksan, Jinping, and Homestake sites entails subtracting the model-dependent estimates of the larger crust fluxes from the measured total fluxes.

Resolving geoneutrino fluxes with different values of Th/U to study any variation across the planet requires very large detector exposures at distinct locations. Measurements with a precision of about 5% are desirable to constrain model predictions. Comparing measurements made near thick continental crust with those made over thin oceanic crust in the deep ocean would be a very favorable scenario [212]. A high statistics assessment of the mantle fluxes at an oceanic site would be relieved of model dependencies associated with existing assessments at continental sites. While there are suggestions for deploying antineutrino observatories in the deep ocean, underwater locations do not offer compelling advantages to foreseeable physics and astrophysics experiments with sensitivity to geoneutrino fluxes.

Geoneutrino research anticipates benefits from advances in detector technology. The capability of resolving the geoneutrino fluxes through their directions is emerging from the joint physics and astrophysics quest to measure CNO solar neutrinos [213]. Adding direction information reduces sources of isotropic background, gaining sensitivity to signal from the source. Several efforts are underway for selectively collecting the directional Cherenkov light in scintillating liquid [211,214]. The potential for improving the identification of inverse beta decay and reducing background is apparent with a novel detector using a dense array of optical fibers immersed in opaque scintillating liquid [215].

There are excellent prospects for continued development of geoneutrino research, leading to greater understanding of the magnitude and distribution of Earth's radioactivity. New detectors in Canada and China are expected to soon begin augmenting the ongoing flux measurements from Japan and Italy. Proposed multi-kton detectors in central China and the Caucasus mountains hopefully move forward. They would contribute substantially to demonstrating surface variation of the geoneutrino fluxes from Th and U. Advanced detection techniques are poised to enable measurement of geoneutrino source directions, leading to the rich reward of resolving geoneutrino fluxes from K and the mantle.

2.9. Cosmological neutrinos

2.9.1. Introduction

At a red-shift of roughly 10 billion, nearly half of the total energy density of the Universe was in the form of neutrino kinetic energy, according to the Standard Cosmology Model. After decoupling from the thermal bath of the hot Big Bang at under 1 s, Big Bang neutrinos, also known as the Cosmic Neutrino Background ($C\nu B$) or relic neutrinos, have continued to influence the Hubble expansion and rates of large-scale structure formation during over 13.7 billion years to the present day. Due to the finite mass splittings measured through flavor oscillations, an important transition from relativistic to non-relativistic energies is believed to have already transpired for at least two massive states of the neutrinos. As a result, the $C\nu B$ is the largest known source of non-relativistic neutrinos.

Despite the unequivocal importance of neutrinos in shaping the expansion of the Universe, there is no present-day evidence that the $C\nu$ B neutrinos continue to pervade all of space with a predicted average number density of 336 particles per cubic centimeter, assuming three flavors of light neutrinos and making no assumptions on whether the neutrino is distinct from the antineutrino. Indirect hints of its existence are discussed in Section 8.1.4. The experimental effort on detecting the $C\nu$ B is being advanced on two fronts. One is through a new generation of precision cosmology measurements to detect the sub-percent fraction of the critical energy density from massive neutrinos, and the second is through the development of direct detection methods based on neutrino capture on β -decaying nuclei.

2.9.2. Direct detection experiments

Several methods to detect relic neutrinos have been proposed. Most of them have estimated sensitivities many orders of magnitude too low to detect relic neutrinos. However, one of them – neutrino capture on β -decaying nuclei, looks conceivable with major improvements in the detection techniques. The idea was suggested by Weinberg [216] for massless neutrinos. Cocco et al. [217] have noticed that for massive neutrinos the energy of the electrons from the neutrino capture process exceeds the maximum energy in the β -decay by about two neutrino masses. Therefore, the separation of the neutrino capture process from the overwhelming background from usual β -decays would be feasible with an extremely good energy resolution of about 50 meV or even better. Effects of zero-point motion of tritium atoms absorbed to graphene or other materials were recently discussed in Refs. [218,219], they may challenge the observation of light relic neutrinos.

The capture rate of Majorana neutrinos is twice as large as for Dirac neutrinos [220], but this effect is degenerate with potential relic neutrino clustering, which however would enhance the rate [221]. To illustrate the challenging nature of an observation, note that in the currently world-leading neutrino mass experiment KATRIN the rate of capture of relic neutrinos on tritium is of order 10^{-6} yr⁻¹. Nevertheless, the PTOLEMY collaboration [222] performs active R&D [223] in order to demonstrate the feasibility of such a goal. The possibility to detect the neutrino capture on β -decaying nuclei using correlations between the neutrino direction and the spin of the β -decaying nucleus was discussed recently [224,225]. Results of the relic neutrino searches could also be sensitive to physics beyond the SM, like sterile neutrinos or neutrino decays [220].

2.10. Neutrino sources: Summary

There are many natural sources of neutrinos: the early Universe, Earth, the Sun, the atmosphere, supernovae, or other astrophysical sources as violent and as far away as Active Galactic Nuclei. Weak interactions imply that neutrinos can travel long distances and large densities, giving access to environments which cannot be tested otherwise. If other probes are accessible, neutrinos provide valuable complementary information. One particular field where this clearly shows is high-energy astrophysics where a combination of various cosmic ray messengers including neutrinos and recently gravitational waves as well allows to identify the sources where particles are accelerated to energies exceeding any terrestrial source.

Using those sources we have also learned how our star and others produce energy. Still many open issues remain, like the role of neutrinos in cosmological structure formation or in supernova explosions, the amount of metallicity of the Sun, or the distribution of radioactive heat production within the Earth. Such studies are accompanied by human-made sources like nuclear reactors and accelerators. Neutrinos from such artificial sources have been, are, and will be used to unveil fundamental properties of the neutrino, but also for more mundane applications like understanding nuclear fission, including safe-guarding.

While over more than 70 years great progress has been made in neutrino physics, from the discovery of the neutrinos from a reactor over understanding the basic of lepton mixing to the discovery of astrophysical neutrino sources, we have not still fully understood physics behind all these sources. Many fundamental properties of neutrinos remain unclear, too. Some guaranteed sources of neutrinos such as relic neutrinos from the early Universe or past supernovae have never been detected mainly due to technical challenges. Recent R&D developments make us confident that those will be overcome, and the resulting discovery of additional neutrino sources will further complement our understanding of the Universe on various scales, and in the future may be used to learn further about fundamental physics.

3. Neutrino oscillations

Contributing additional authors: Silvia Pascoli (Durham U.), Raymond R. Volkas (ARC, CoEPP), Roger A. Wendell (Kyoto U. and Kavli IPMU)

3.1. Introduction

If neutrinos have mass it is conceivable that their flavor changes periodically with distance over energy while they propagate. The huge mass differences of charged fermions and quarks (which in addition almost immediately hadronize) makes neutrinos the only elementary fermions where such oscillations can be observed. Such neutrino-flavor oscillations are triggered by non-zero masses as well as by a non-trivial Pontecorvo–Maki–Nakagawa–Sakata (PMNS) lepton mixing matrix [226–228], which is the analogue of the Cabibbo–Kobayashi–Maskawa (CKM) matrix of the quark sector [229–231]. Neutrino oscillations were discovered by the Super-Kamiokande collaboration in 1998 [134] and by the SNO collaboration in 2001 [232]. Thus, the existence of neutrino oscillations reveals that neutrinos have mass and that lepton flavors mix.

Oscillations among the three Standard Model neutrino flavors are readily described in terms of the mixing of three mass eigenstates, v_i , i = 1, 2, 3. The probability, $P(v_{\alpha} \rightarrow v_{\beta})$, that a neutrino created in an eigenstate of flavor α and which travels through a vacuum is detected in flavor state β is given by [233]:

$$P(\nu_{\alpha} \to \nu_{\beta}) = \sum_{i,j} U_{\alpha i} U_{\beta i}^* U_{\alpha j}^* U_{\beta j} \exp\left[-i\frac{\Delta m_{ji}^2}{2}\frac{L}{E}\right].$$
(3.1)

Here *E* is the neutrino energy, *L* is the distance between source and detector, and $\Delta m_{ji}^2 = m_j^2 - m_i^2$. The first observations of neutrino oscillations exploited muon neutrinos produced in the cosmic-ray bombardment of the Earth's atmosphere and the electron neutrinos produced in nuclear processes in the Sun. These observations, subsequently confirmed using neutrinos produced in nuclear reactors and at accelerator facilities, established that the three-flavor oscillations of Eq. (3.1) can be described to a good approximation by two, decoupled oscillations. The first, describing the oscillations of atmospheric muon neutrinos, is characterized by a large mass-squared difference and a mixing angle that is approximately 45°. The second, describing the oscillations of solar electron neutrinos, is characterized by a small mass-squared splitting and a large (~35°) mixing angle. These observations allow the unitary PMNS matrix, *U*, to be parameterized in terms of three mixing angles, θ_{ii} and one phase parameter δ_{CP} :

$$U = \begin{pmatrix} 1 & 0 & 0 \\ 0 & c_{23} & s_{23} \\ 0 & -s_{23} & c_{23} \end{pmatrix} \begin{pmatrix} c_{13} & 0 & s_{13}e^{-i\delta_{CP}} \\ 0 & 1 & 0 \\ -s_{13}e^{i\delta_{CP}} & 0 & c_{13} \end{pmatrix} \begin{pmatrix} c_{12} & s_{12} & 0 \\ -s_{12} & c_{12} & 0 \\ 0 & 0 & 1 \end{pmatrix}.$$
(3.2)

Here $c_{ij} = \cos \theta_{ij}$ and $s_{ij} = \sin \theta_{ij}$; θ_{23} is referred to as the "atmospheric mixing angle" as it determines at leading order the oscillations of atmospheric muon neutrinos while θ_{12} is referred to as the solar mixing angle as it is used, at leading order, to describe the oscillations of solar electron neutrinos. The mixing angle θ_{13} is small, accounting for the approximate decoupling of the atmospheric and solar oscillations. For Majorana neutrinos there are two additional phases ("Majorana phases"), which can be put in a diagonal phase matrix to the right⁴ of Eq. (3.2). See Section 4.3 for a discussion.

The evaluation of the oscillation probabilities requires that the product of U with its Hermitian conjugate be evaluated. Such a calculation yields terms in the expression for the oscillation formulæthat depend on $\sin \delta_{CP}$ and for which the sign differs depending on whether the expression is for the oscillation of neutrinos or antineutrinos. Therefore, if $\sin \delta_{CP} \neq 0$, CP invariance is violated in neutrino oscillations. Two additional phases that might arise if neutrinos are Majorana particles cannot be measured in neutrino-oscillation experiments and are omitted from Eq. (3.2). We will discuss them in Section 4.3. Since a hierarchy in the mass-squared splittings $\Delta m_{21}^2 \ll |\Delta m_{31}^2|$ is present, which neutrino oscillation observations have revealed, the two-flavor case is in many cases a reasonable approximation and nicely illustrates the features of oscillations. That probability reads for flavor changes

$$P(\nu_{\alpha} \to \nu_{\beta \neq \alpha}) = \sin^2 2\theta \sin^2 \frac{\Delta m^2 L}{4E}, \qquad (3.3)$$

where θ and $\Delta m^2 = m_2^2 - m_1^2$ are the only mixing angle and mass-squared difference, respectively, in this case.

Neutrinos that pass through matter may interact with its constituents. The probability for incoherent inelastic scattering is very small. However, coherent scattering is dominated by events in which very little energy is transferred between the incident neutrino and the target particle. As a result, the coherent-scattering amplitude is strongly peaked for neutrinos that continue to propagate in the forward direction. Since the scatter is coherent, i.e. the quantum numbers of the final state are the same as those of the initial state, the scattered neutrino wave can interfere with the unscattered wave. The effect of this interference may be expressed in the form of an effective matter potential that causes observable variations in the rate of neutrino oscillations. The oscillation probabilities for neutrinos passing through matter are therefore modified from the vacuum probabilities given by Eqs. (3.1), (3.3). In the two-flavor limit from Eq. (3.3) the probability takes the same form, but with parameters θ and Δm^2 changed to θ_m and Δm_m^2 , taking into account the matter effects. In particular, for constant matter density one finds

$$\sin^2 2\theta_m = \frac{\sin^2 2\theta}{(A/\Delta m^2 - \cos 2\theta)^2 + \sin^2 2\theta},\tag{3.4}$$

⁴ The original "symmetrical" parametrization gives each individual rotation a phase [234] and provides slightly more insight when discussing lepton number violating processes [235].

where $A = 2\sqrt{2}G_F N_e E$ with N_e the electron number density. The size of the matter effect depends on the density and composition of the medium and on the oscillation parameters. In particular, the matter effect may be exploited to determine the octant of the mixing angles and the sign of the mass-squared differences. Moreover, the matter effect is different for neutrinos and antineutrinos because for the latter A changes sign. The difference between the oscillation probabilities of neutrinos and antineutrinos that arises from the matter effect must be taken into account in searches for CP-invariance violation.

Neutrino oscillations are studied using both terrestrial and astrophysical sources of neutrinos. The oscillation channels that can be studied using a particular source are determined by the neutrino-energy spectrum. Atmospheric neutrinos are produced in the decay of mesons created when cosmic rays strike the upper atmosphere, see Section 2.6. The atmospheric-neutrino flux contains $\nu_{\mu}^{(-)}$ and $\nu_{e}^{(-)}$ in a ratio of approximately 2 : 1, which decreases with energy as the muons do not decay. The effective baseline at which the effect of oscillation is observed is a function of the zenith angle of the neutrino-production point. The atmospheric neutrino energy spectrum falls with energy, providing a measurable flux at energies in excess of 10 GeV. As a result, atmospheric neutrinos allow oscillation effects to be studied over a wide range of energies and baselines. The dominant oscillation channel, $\nu_{\mu} \rightarrow \nu_{\tau}$ – indirectly tested by the disappearance of muon neutrinos – was key to the discovery of neutrino oscillations. This channel constrains the parameters θ_{23} and $|\Delta m_{31}^2|$.

Solar neutrinos are produced through fusion processes in the core of the Sun, see Section 2.4. A variety of fusion and decay processes result in an electron–neutrino energy spectrum that drops sharply for energies above ~20 MeV. The measurement of the solar neutrino flux and its energy dependence has been critical for the establishment of the three-neutrino mixing paradigm, where the adiabatic neutrino flavor conversions between the Sun's core and "surface" are governed by the so-called MSW-effect [236,237]. The parameters that are constrained are mainly θ_{12} and Δm_{21}^2 , where for the latter the sign was established to be positive.

The decay of unstable fission products produced in the core of a nuclear reactor, see Section 2.2, produces an intense flux of reactor antineutrinos with an energy spectrum that runs from a few keV to several MeV. A detector placed at an appropriate baseline (from ~1 km to ~100 km) from the core is able to make precise measurements of the oscillation parameters θ_{13} , θ_{12} and $|\Delta m_{31}^2|$. Reactor neutrino experiments provide the most precise measurement of the smallest mixing angle, θ_{13} .

Accelerator neutrino beams are produced from the decay of mesons generated when high-energy proton beams strike nuclear targets, see Section 2.3. Magnetic focusing at the target is used to select the sign of the secondary meson beam and to direct it to a decay channel. If negative mesons are selected a neutrino beam dominated by muon neutrinos is produced; a beam dominated by muon antineutrinos is produced if positive mesons are selected. Such beams have been used to constrain a variety of the parameters that determine the mixing matrix *U*.

Three-flavor mixing allows neutrino oscillations to be described using six parameters: three mixing angles (θ_{12} , θ_{13} and θ_{23}), two independent mass splittings (Δm_{21}^2 and Δm_{32}^2 , or Δm_{31}^2), and one CP phase (δ_{CP}). The measurements made using astrophysical and terrestrial sources have been combined in global fits (see Section 3.6) to determine the values for all the mixing angles and Δm_{21}^2 as well as the magnitude of Δm_{32}^2 . The value of the CP-invariance violating phase, δ_{CP} , and the sign of Δm_{32}^2 are not known, though first hints have emerged.

The formalism outlined above is able to describe the majority of data on neutrino oscillations. Looking beyond the determination of the parameters, it will be important to establish whether the model is correct as a description of nature. To do this requires redundant and precise measurements of θ_{23} , the degree to which it differs from $\pi/4$, θ_{13} , and θ_{12} . Ideally, the precision of these measurements will approach that with which the CKM matrix elements are known. Such measurements will be important to establish deviations from the three-neutrino-mixing paradigm, test the unitarity of the neutrino-mixing matrix and other new physics effects, and to seek relationships between the parameters that govern neutrino oscillations and those that govern quark mixing.

The quantum mechanical treatment of neutrino oscillations induces correction terms to the standard probability formula (3.1), see e.g. [238]. This is associated to the separation of the wave packets associated to the mass eigenstates. In the correct treatment (reviews on the subtle quantum mechanical issues are [239,240]), one takes into account that a produced flavor neutrino is described by neutrinos having different masses, thus their corresponding wave packets move with different speed. If those two packets do not overlap anymore, the oscillation pattern is lost. The correction term is given by $\exp\{-(L\Delta m^2/(4\sqrt{2}E^2\sigma))^2\}$, where σ is the width of the wave packets, defined by properties of the source and detector. The correction term suppresses the oscillatory pattern. For reactor neutrinos with $E \sim MeV$, the relevant leading mass-squared difference is $2 \cdot 10^{-3} eV^2$. Assuming a wave packet uncertainty governed by the size of the decaying nucleus of 10 fm, implies that $\Delta m^2/(4\sqrt{2}E^2\sigma) \simeq 30$ m, which is very close to the distance in actual reactor neutrino experiments. Therefore, current experiments are close to observing effects caused by decoherence, and therefore test fundamental quantum mechanics with neutrinos, or test our understanding of neutrino oscillations [241,242].

3.2. Atmospheric neutrino experiments

3.2.1. Introduction

The wide variety of both energies and baselines available in the atmospheric neutrino data enables sensitivity to a variety of oscillation effects. This variability was key to the discovery of oscillations with this source, which was best described by two-neutrino mixing ($\nu_{\mu} \rightarrow \nu_{\tau}$) at $L/E \approx 450$ km/GeV. Indeed, atmospheric neutrinos provided the first

Table 3.1

Summary of atmospheric neutrino mixing measurements from atmospheric neutrino experiments.

Experiment	$\sin^2\theta_{23}$	$ \Delta m_{32}^2 $ [10 ⁻³ eV ²]
Antares [244]	$0.50^{+0.2}_{-0.19}$	$2.0^{+0.4}_{-0.3}$
IceCube [245]	$0.51\substack{+0.07 \\ -0.09}$	$2.31\substack{+0.11 \\ -0.13}$
Super-Kamiokande (Super-K) [246]	$0.588^{+0.031}_{-0.064}$	$2.50^{+0.13}_{-0.20}$

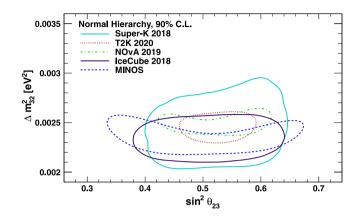


Fig. 3.1. Neutrino mixing parameter measurements from both atmospheric (Super-Kamiokande [246] and IceCube [245]) and accelerator (T2K [247], NOvA [248], and MINOS [30]) neutrino experiments.

indication of disappearance consistent with the L/E dependence characteristic of neutrino oscillations [134,243]. With the subsequent discovery of mixing between all active neutrino flavors it is now clear that atmospheric neutrinos are also sensitive to the neutrino mass ordering via matter effects at low energies and to a lesser extent to δ_{CP} . Furthermore, the large range of L/E available to atmospheric neutrinos has made them a useful probe of exotic scenarios (classified by a different oscillatory behavior, e.g. LE^n dependence) and the ability to observe oscillation-induced ν_{τ} in their flux gives unique access to deviations from unitarity in the mixing matrix. The status of each of these topics is reviewed in the following pages.

3.2.2. Measurement of θ_{23} and Δm_{32}^2

Atmospheric neutrino oscillations are dominated by transitions driven by a phase and amplitude governed by Δm_{32}^2 and θ_{23} , respectively. The signal manifests as the disappearance of upward-going muon-like interactions and the subsequent appearance of tau-like interactions when the latter can be reconstructed. Fig. 3.1 shows current constraints on these mixing parameters for both atmospheric and long-baseline accelerator neutrino measurements. Since atmospheric measurements have no a priori knowledge of the incoming neutrino direction, one must infer it using an event's interaction products. The parameters extracted from atmospheric data are consistent with accelerator neutrino measurements which nowadays provide better precision. A summary of oscillation parameter measurements from atmospheric neutrinos is shown in Table 3.1.

Two important points should be noted. First, atmospheric neutrino oscillations have been observed at the neutrino telescopes Antares and IceCube. Not only does this provide additional constraints on mixing with a higher energy threshold than Super-K and beam experiments, but it also serves as a proof-of-concept for oscillation studies proposed at upgrades of these facilities. Second, due to enhanced oscillation effects for neutrinos traversing the Earth, atmospheric neutrino measurements bring additional sensitivity to the θ_{23} octant. At present all measurements are consistent with maximal mixing, though Super-K has a weak ($\approx 1\sigma$) preference for the second octant.

3.2.3. Measurement of the mass ordering

At energies between two and ten GeV, upward-going neutrinos that traverse the Earth's core and mantle experience enhanced oscillation effects due to their interaction with matter along their trajectory. However, the enhancement is present only for neutrinos if the mass ordering is normal and only for antineutrinos if the ordering is inverted. Assuming normal ordering, an increase in the $\nu_{\mu} \rightarrow \nu_{e}$ appearance probability and a suppression of the $\nu_{\mu} \rightarrow \nu_{\mu}$ survival probability are expected for these neutrinos.

Since there are both neutrinos and antineutrinos in the atmospheric flux, experiments are sensitive to the ordering via modulations in the rate of both upward-going electron-like and muon-like events. For Super-K, although its energy threshold is sufficiently small (\approx 100 MeV) and it has a 22.5 kton fiducial volume, it suffers for statistics at O(1) GeV energies and above. Indeed, the flux at these higher energies is nearly three orders of magnitude smaller than that at

Table 3.2

Summary of sensitivity to the neutrino mass ordering (MO) with atmospheric neutrino experiments. Here values assuming $\sin^2 \theta_{23}$ is close to 0.5 are used for all experiments other than ORCA (ICAL-INO), which assumes 0.56 (marginalized over its 3σ range). The number of years of operation to achieve the listed sensitivity is presented in the column headed "Years".

Experiment	MO Sensitivity (σ)	Years
DUNE [109]	4.0	10
Hyper-Kamiokande [98]	3.0	10
ICAL-INO [252]	3.0	10
KM3NeT/ORCA [137]	4.4 NO (2.3 IO)	3
IceCube Upgrade [138]	3.8 NO (1.8 IO)	6

600 MeV. IceCube, in contrast, has a considerably larger volume, but a higher threshold (5 GeV in DeepCore [249]) that cuts into the region between two and 10 GeV, where mass ordering-sensitive matter effects are largest. There are additional challenges in separating v_e charged current interactions from v_x neutral current interactions, meaning there are larger backgrounds in its appearance sample. Both experiments suffer from an inability to cleanly distinguish neutrinos from antineutrinos, though Super-K has demonstrated some ability to do so statistically [246].

In spite of these challenges both experiments have attempted measurements of the mass ordering. Super-K data indicate a weak preference for the normal ordering, rejecting the inverted ordering by between 81.2% and 96.7%, depending upon assumptions about the other oscillation parameters [246], with an expected sensitivity of between $1 \sim 1.8\sigma$. On the other hand, IceCube measurements with three years of DeepCore data showed a similarly mild preference (53.3%) for the normal ordering. Though its sensitivity is only $0.45 - 0.65\sigma$ [249], this represents an important proof-of-principle for IceCube's future physics searches. Due to weak degeneracies between θ_{23} and the mass ordering, the sensitivity of these experiments is expected to improve with stronger constraints on the mixing angle, in particular. Measurements of atmospheric v_{μ} disappearance serve this purpose, though accelerator neutrino experiments place tighter bounds on the range of θ_{23} . Indeed, the Super-K sensitivity was shown to improve by 0.2σ when constrained with only a fraction of the currently-available T2K data [246].

3.2.4. Projected oscillation measurements with atmospheric neutrinos

Though each of the measurements presented above will continue at existing facilities, they will likely be superseded by next-generation experiments. In the following only constraints from atmospheric neutrinos are presented. Several experiments are anticipating combined measurements with beam or reactor data to improve sensitivity overall, but they are not considered here.

In terms of atmospheric neutrino mixing, IceCube Upgrade is expected to achieve roughly 20% precision on the value of Δm_{31}^2 [250], making it comparable to current long-baseline experiments. After three years of operation the KM3NeT/ORCA project can determine this parameter to better than 4% and distinguish the θ_{23} octant at 2σ if $|\sin^2\theta_{23} - 0.5| > 0.06$. Hyper-Kamiokande (Hyper-K), the next-generation water Cherenkov experiment in Kamioka, will be able to resolve the θ_{23} octant at the same level within 10 years for $|\sin^2\theta_{23} - 0.5| > 0.07$ [98]. Both Super-K [135] and IceCube [136] have observed oscillation-induced ν_{τ} events and these measurements will be extended at their successor experiments. In terms of the normalization of the ν_{τ} cross section, Hyper-K expects better than 15% [98] sensitivity and IceCube Upgrade better than 10% [250] after one year of operation. KM3NeT/ORCA can place a 7% constraint on the normalization with three years of data [137].

Atmospheric neutrino measurements will a have strong impact on our understanding of the neutrino mass ordering. These measurements are expected to include both muon-like and electron-like interactions and are summarized in Table 3.2. In the table $\sin^2 \theta_{23}$ is mostly assumed to be near 0.5 for comparison purposes, though the sensitivity of these experiments typically improves (degrades) for larger (smaller) values. Combining atmospheric measurements with other approaches to the mass ordering such as JUNO are expected to improve the situation further [138,251].

3.2.5. Possibilities with atmospheric neutrinos

Atmospheric neutrinos have been used successfully to test a variety of oscillation scenarios and have placed stringent limits on several types of mixing beyond the standard PMNS framework. Indeed, ANTARES [244], IceCube [253], and Super-Kamiokande [254], have all searched for sterile neutrinos with this source and the latter two have placed tight constraints on Lorentz-violating oscillations (cf. [255,256], respectively). These searches are expected to be continued and expanded upon with the next-generation of experiments.

Besides observations of oscillation effects from known neutrinos, the large span of energies and distances (thus a varying matter profile) of atmospheric neutrinos make them ideal probes of non-standard neutrino physics, such as sterile neutrinos or non-standard neutrino interactions, see Sections 8.6 and 6.4.3. Often their effects are mostly independent from those expected from the mass ordering and CP-violation. These measurements (e.g. [257–259]) are therefore complimentary to the future long-baseline neutrino program where these effects can be largely degenerate [260,261].

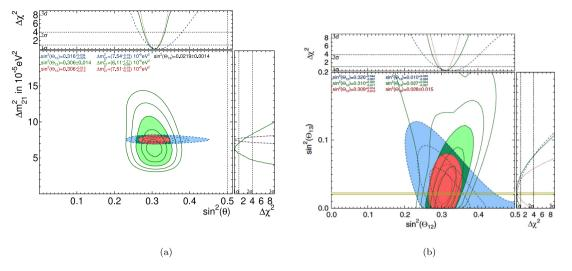


Fig. 3.2. Allowed regions for the neutrino oscillation parameters from all solar neutrino data (green), KamLAND (Kamioka, Japan) reactor antineutrino data (blue), and the combined result (red). The filled regions give the 3σ C.L. results, the other contours shown are at the 1 and 2σ C.L. (for the solar analyses also 4 and 5σ C.L.). (a) Allowed regions for Δm_{21}^2 vs $\sin^2 \theta_{12}$ [52]. (b) Allowed contours of $\sin^2 \theta_{13}$ vs $\sin^2 \theta_{12}$ [62]. The yellow band is the $\sin^2 \theta_{13}$ measurement from reactor neutrino data [263].

3.3. Solar neutrino experiments

Solar neutrinos are powerful probes of both the Sun and the properties of the neutrino. The energy spectra and fluxes of solar neutrinos, as predicted by the Standard Solar Model (SSM) as well as measured by neutrino experiments, are discussed in Section 2.4. In this section we present the solar neutrino measurements from the point of view of oscillation physics. These measurements have the best sensitivity to constrain the so-called solar mixing angle θ_{12} and, to a lesser degree, the Δm_{21}^2 mass splitting, as it is shown in Section 3.3.1. Assuming the validity of the SSM predictions for solar neutrino fluxes, the electron-neutrino survival probability (P_{ee}) of solar neutrinos can be measured for different solar neutrino species and energy ranges from below 1 MeV up to about 15 MeV. In the dense solar matter, solar neutrinos undergo the process of adiabatic flavor conversion described by the MSW mechanism [237,262] predicting a strong energy dependence for P_{ee} and a transition from the so-called vacuum to the matter-dominated region. Deviations from this model, especially in the transition region at around 3 MeV, could indicate the presence of new physics beyond the Standard Model. The current status of measurements of P_{ee} for solar neutrinos as well as direct observation of the Earth's matter effects will be discussed in Section 3.3.2. The latter effect leads to the regeneration of the electron flavor during the passage of neutrinos through the Earth during the night. This effect has a particular sensitivity to Δm_{21}^2 .

3.3.1. Measurement of θ_{12} and Δm_{21}^2

The currently allowed regions for the oscillation parameters based on the solar-neutrino data compared to that based on the KamLAND reactor antineutrino data, as well as the respective combined result, are shown in Fig. 3.2. The high-precision measurements of ⁸B solar neutrinos by Super-K [52,62] and SNO [54] dominate the combined fit to all solar neutrino data. In part (a), the figure shows the parameter space for Δm_{21}^2 versus sin² θ_{12} . Some tension at the level of 2σ between the solar neutrino and reactor antineutrino measurements of the solar mass splitting Δm_{21}^2 was previously reported [62], stemming from the Super-Kamiokande measurement of the day/night asymmetry for ⁸B neutrinos (Section 3.3.2). This tension has recently strongly reduced (Fig. 3.2(a)) thanks to the updated Super-Kamiokande analysis, as it was reported at the Neutrino 2020 conference [52]. Solar neutrinos have only a very mild sensitivity to the θ_{13} mixing angle, as it is shown in Fig. 3.2(b).

3.3.2. Matter effects in solar neutrino oscillations

The measured interaction rates of pp, ⁷Be, pep, and ⁸B solar neutrinos (see Section 2.4) can be used to infer the electron neutrino survival probability at different energies. Assuming the high-metallicity⁵ SSM fluxes (see [49] and Table 2.1), Borexino obtained the electron–neutrino survival probabilities for each solar-neutrino component, as it is shown in Fig. 3.3(a) [50]. Borexino provides the most precise measurement of P_{ee} in the low energy region, below 1.5 MeV, where flavor conversion is vacuum-dominated. At higher energies above 5 MeV, where flavor conversion is dominated by the matter effects in the Sun, the Borexino results are in agreement with the high-precision measurements performed by

 $^{^{5}}$ We recall that metallicity means the relative abundance of heavy elements to that of hydrogen in the Sun.

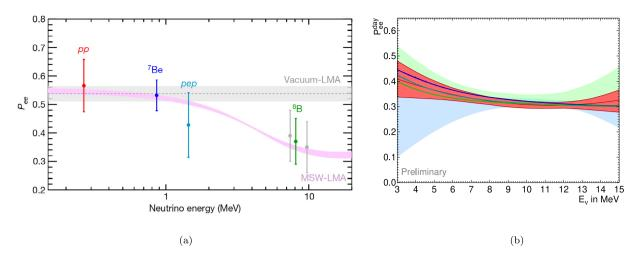


Fig. 3.3. Electron neutrino survival probability P_{ee} as a function of their energy. (a) Data points represent the Borexino results, in which the error bars include experimental and theoretical uncertainties. The pink band is the $\pm 1\sigma$ prediction of the MSW mechanism in matter, while the gray band is the case of vacuum-only oscillation. LMA label in the figure stands for the Large Mixing Angle, the current best-fit solution for solar oscillation parameters. From [50]. (b) Allowed survival probability 1σ band from the combined ⁸B solar neutrino data of Super-Kamiokande and SNO (red). The pastel colored bands are the separate Super-Kamiokande (green) and SNO (blue) fits. The solid lines are the MSW predictions using particular oscillation parameters resulting from the fit: to all solar data (green), all solar + KamLAND data (blue), to Super-Kamiokande and SNO data (robin egg blue). Taken from [52].

Super-Kamiokande [52,62] and SNO [53]. Borexino is the only experiment that can simultaneously test neutrino flavor conversion both in the vacuum and in the matter-dominated regime and disfavors the vacuum only oscillation hypothesis at 98.2% C.L. Fig. 3.3(b) shows the recently updated [52] survival probability above 3 MeV for ⁸B solar neutrinos as measured by Super-Kamiokande and SNO.

During the night, while the Sun is below the horizon, solar neutrinos are crossing the Earth on their passage towards the detector. Thus the matter density of the Earth affects solar neutrino oscillations through the MSW mechanism and leads to an enhancement of the v_e flavor content during the nighttime. As a consequence, the rate of events measured via the neutrino elastic scattering off an electron, predominantly sensitive to electron flavor, increases at night. This is often called a "day/night effect" resulting in an asymmetry between the experimental rates observed during the day and at night. This effect is energy dependent and according to the current knowledge of the oscillation parameters, expected to be of some importance only for the high energy part of ⁸B solar neutrinos. Defining Φ_D (Φ_N) as the day (night) flux with zenith angle $\cos \theta_z < 0$ (> 0), the asymmetry is defined as ($\Phi_D - \Phi_N$)/ $\frac{1}{2}(\Phi_D + \Phi_N)$. An extended maximum likelihood fit to the amplitude of the solar zenith angle variation of the neutrino–electron elastic scattering rate in Super-Kamiokande results in a day/night asymmetry of (-3.3 ± 1.0 (stat) ± 0.5 (syst))% [62], where the SK-IV phase contributes (-3.6 ± 1.6 (stat) ± 0.6 (syst))% [62]. At Neutrino 2020, Super-Kamiokande reported an updated value for SK-IV of (-2.1 ± 1.1 (stat))% [52], with the systematic error and combination with other SK phases still ongoing. Borexino excluded the day–night asymmetry for 0.867 MeV ⁷Be solar neutrinos [264] ($A = 0.001 \pm 0.012$ (stat) ± 0.007 (syst)), in agreement with the prediction of the MSW solution for neutrino oscillations.

3.3.3. Projected oscillation measurements with solar neutrinos

Solar neutrinos have a well established position among the scientific goals of the running, future, as well as next generation experiments. Borexino has recently reported the first observation of neutrinos from the CNO fusion cycle [58]. This experimentally confirms the existence of this process in nature, which is extremely important for our understanding of stellar physics. Super-Kamiokande is working on the final analysis of all SK-IV phase data, that could improve the precision concerning the observed day–night asymmetry and the low-energy part of the ⁸B spectrum. SNO+, a successor of the SNO experiment in Sudbury, Canada, has the main goal to measure neutrinoless double beta ($0\nu\beta\beta$) decay using the liquid scintillator loaded with ¹³⁰Te. Thanks to its depth (nearly 6000 m.w.e.) and a relatively big volume (780 ton, 3 times more than Borexino), it has a large potential in solar neutrino physics [63]. The experiment is currently filling the detector with liquid scintillator, after a phase with pure water during which ⁸B neutrinos above 5 MeV have been observed [54]. Before loading the scintillator with ¹³⁰Te, a period of several months of data taking has the potential to provide precise low-energy solar neutrino spectroscopy, the extent of which will be dictated by the final levels of the radiopurity reached. During the several years long ¹³⁰Te phase, only the ⁸B neutrinos will be measured, possibly down to about 2.5 MeV. Coming back to low-energy solar neutrino physics after the $0\nu\beta\beta$ phase, is among the open possibilities.

JUNO is the next generation liquid scintillator detector under construction in Jiangmen, China that has its main goal determination of the neutrino mass ordering with reactor antineutrinos (Section 3.4.3). In spite of its relatively shallow

depth of about 700 m, thanks to a huge mass of 20 kton and extremely high energy resolution of 3% at 1 MeV, it has also a potential in solar neutrino physics [65]. In particular, measurement of ⁸B neutrinos down to a unprecedented 2 MeV energy threshold might be feasible [66]. Combined with high achievable statistics, JUNO will be able to perform precision tests of the transition region of P_{ee} , a measurement of the day-night asymmetry, and consequently, determination of the θ_{12} and Δm_{21}^2 parameters. JUNO will be the only experiment able to determine these parameters both with solar as well as reactor neutrinos (Section 3.4). The future linping neutrino experiment [64] plans to deploy a 2 kton target for precision solar neutrino physics in the world's deepest underground laboratory located in China. The project aims to use new detection techniques, for example the slow liquid scintillator. This could enable a separation of the Cherenkov and scintillation light, what would significantly help in background suppression utilizing directionality of the Cherenkov light, while keeping the high light yield of about 500 photoelectrons per MeV. Further tests of the P_{ee} transition region with high statistics would however require a larger target mass, possibly using multi-modular neutrino detectors. The proposed THEIA [68] detector collaboration also plans to exploit Cherenkov light to observe particle direction while having excellent energy resolution and low threshold with a next generation, few-tens-of-kton-scale detector using water-based liquid scintillator. Additional improvement might be possible by loading the scintillator with, for example ⁷Li, that would enable the measurement of solar neutrinos in addition to elastic scattering using charged current interactions. Another possible technique for precision solar spectroscopy could be based on two-phase liquid argon time projection chambers [70]. This technique is under development for direct Dark Matter WIMP searches within the DarkSide-20k [69] collaboration at LNGS in Italy. Argo, its long-time scale successor planned to be located at SNOLAB, is conceived to accumulate an exposure of 1000 ton yr, free of backgrounds other than that induced by coherent scattering of neutrinos. Thus, Argo would also enable precision measurements of solar neutrino fluxes, representing the "neutrino floor" for the Dark Matter searches. DARWIN as a two-phase xenon detector will also observe neutrinos from the Sun [71]. Precise observations of pp and ⁷Be neutrinos will be possible, allowing the measurement of the v_e survival oscillation probability at low energies and contributing to distinguishing the low and high metallicity scenarios [72].

3.4. Reactor neutrino experiments

The flux and spectrum of reactor antineutrinos have been extensively studied, and are described in Section 2.2. The inverse β -decay (IBD) reaction, $\overline{\nu}_e + p \rightarrow n + e^+$, which has the largest cross section in the few-MeV range and incomparable power to reject backgrounds with coincidence of prompt-delayed signals, is the classical channel to detect reactor antineutrinos with liquid scintillator (LS). Roughly, the event rate without oscillation is ~1 (ton-GW_{th}·day)⁻¹ at 1 km distance from the reactor, where ton is the unit of the target mass of the liquid scintillator and GW_{th} is the unit of the thermal power of the reactors. The reactor antineutrino survival probability in vacuum can be written as [265]

$$P_{\bar{\nu}_e \to \bar{\nu}_e} = 1 - \sin^2 2\theta_{13} \left(\cos^2 \theta_{12} \sin^2 \Delta_{31} + \sin^2 \theta_{12} \sin^2 \Delta_{32} \right) - \cos^4 \theta_{13} \sin^2 2\theta_{12} \sin^2 \Delta_{21}, \tag{3.5}$$

where $\Delta_{ij} = \Delta m_{ij}^2 L/(4E) = (m_i^2 - m_j^2)L/(4E)$, in which *L* is the baseline and *E* is the antineutrino energy. Note that from this expression one can define a mass splitting $|\Delta m_{ee}^2|$, which can be safely approximated as $\cos^2 \theta_{12} \Delta m_{31}^2 + \sin^2 \theta_{12} \Delta m_{32}^2$ at baselines of O(1 km).

Due to the low energy, the oscillation effect can only be observed via the disappearance of electron antineutrinos. CPinvariance violation, which is only present in the appearance channel, cannot be measured directly with reactor neutrinos. For the same reason, it does not rely on unknown parameters thus has advantages in precision measurements of relevant oscillation parameters. Therefore, reactor experiments are complementary to accelerator, atmospheric and solar neutrino oscillation experiments. The combination of these measurements can significantly improve our knowledge of physics of neutrino oscillation.

3.4.1. Measurement of θ_{12} and Δm_{21}^2

KamLAND observed neutrino oscillation with reactors for the first time in 2002 [89]. It detects antineutrinos from more than 50 reactors at an average baseline of ~180 km with a 1-kton LS detector. The measurement allowed the determination of the Large Mixing Angle (LMA) MSW solution of the solar neutrino problem. In particular, the solar mass-splitting Δm_{21}^2 was determined to high precision. The latest results from three-flavor neutrino oscillation analyses with constraints from solar and short-baseline reactor neutrino experiments are [266]

$$\tan^2 \theta_{12} = 0.436^{+0.029}_{-0.025}, \quad \Delta m^2_{21} = 7.53 \pm 0.18 \times 10^{-5} \text{ eV}^2.$$

Reactor neutrino flux and spectrum models have been found to deviate in recent measurements, i.e. the rate deficit and the shape anomalies discussed in Section 2.2. However, the impact to the above measurements is found to be very small. The value of θ_{12} is consistent with the solar neutrino results, while Δm_{21}^2 differs from the Super-K measurement $\Delta m_{21}^2 = 4.8^{+1.5}_{-0.8} \times 10^{-5} \text{ eV}^2$ [62] and the SNO measurement $\Delta m_{21}^2 = 5.6^{+1.9}_{-1.4} \times 10^{-5} \text{ eV}^2$ [53] by about 2σ . The tension on Δm_{21}^2 between solar and reactor measurements is an interesting topic for future oscillation experiments and could in fact be explained by new physics. Recent Super-Kamiokande data seems however to weaken this tension considerably [52].

Table 3.3

Measurements and projected ultimate precision on $\sin^2 2\theta_{13}$ and $|\Delta m_{ee}^2|$. Data are taken from Refs. [270–272]. The ultimate precision is estimated with current systematics and increased statistics to the end of the operation.

	$\sin^2 2\theta_{13}$		$ \Delta m_{ee}^2 $ [×10 ⁻³ eV ²]	
	Current	Ultimate	Current	Ultimate
Daya Bay	0.0856 ± 0.0029	$\sim 2.7\%$	$2.522^{+0.068}_{-0.070}$	$\sim 2.1\%$
Double Chooz	0.102 ± 0.012	${\sim}10\%$	NA	NA
RENO	0.0892 ± 0.0063	${\sim}6.9\%$	2.74 ± 0.12	$\sim 4.5\%$

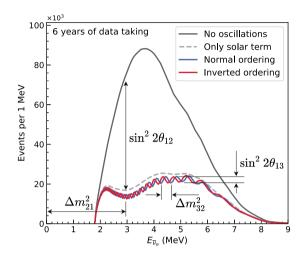


Fig. 3.4. Expected energy spectrum of reactor antineutrinos in JUNO. The black curve shows the un-oscillated spectrum. The dashed curve shows the spectrum assuming $\theta_{13} = 0$. The blue and red curves correspond to expected spectra for normal and inverted mass ordering, respectively. The features in the spectrum reflecting the sensitivity in oscillation parameters are demonstrated. *Source:* Taken from Ref. [273].

3.4.2. Measurement of θ_{13} and Δm_{ee}^2

The negative results of the CHOOZ [267] and Palo Verde [268] experiments, at a baseline of ~ 1 km from reactors, demonstrated that atmospheric neutrino oscillations do not involve electron neutrinos and set an upper limit of $\sin^2 2\theta_{13} < 0.12$ at 90% C.L. Proposed in the early 2000s, Daya Bay [8], Double Chooz [269], and RENO [9] determined that θ_{13} is non-zero in 2012. All three experiments detect reactor antineutrinos with LS detectors of fiducial masses of tens of tons by near-far relative measurements, with the far detector(s) at a baseline of ~ 1 km. The measurements of θ_{13} and $|\Delta m_{ee}^2|$ (see comment after Eq. (3.5)) by Daya Bay, Double Chooz, and RENO are listed in Table 3.3. The fit results on Δm_{32}^2 are also reported by Daya Bay and RENO for normal and inverted mass ordering.

Thanks to the near-far relative measurement, the deviation of reactor neutrino flux and spectrum model has negligible impact on the θ_{13} and $|\Delta m_{ee}^2|$ measurements.

3.4.3. Projected oscillation measurements with reactors

The JUNO experiment [273] is located in Jiangmen in southern China, at equal distance of \sim 53 km to the Yangjiang power plant (six 2.9 GW_{th} cores) and Taishan power plant (two 4.6 GW_{th} cores and another two to be built). The detector is located at 700 m underground and consists of 20 kton liquid scintillator viewed by 17,612 20-inch photomultiplier tubes (PMTs) and 25,600 3-inch PMTs. The energy resolution is designed to be <3% at 1 MeV, driven by its main physics goal to determine the neutrino mass ordering [274,275].

The neutrino mass ordering can be revealed using the oscillation interplay between Δm_{31}^2 and Δm_{32}^2 [265]. As shown in Fig. 3.4, see also Eq. (3.5), the difference in the multiple oscillation cycles in the oscillated spectra can be used to determine the neutrino mass ordering, with a sensitivity of $3 - 4\sigma$ in 6 years by JUNO [65]. Note that the mass ordering is measured with vacuum oscillation with reactor neutrinos, while accelerator and atmospheric experiments measure it by matter effects. When combining the measurements from the reactor, accelerator, and atmospheric experiments, the interplay in the vacuum oscillation, the matter effects, and the difference in the Δm^2 measurements will provide a robust determination and a significantly boosted sensitivity [251,276,277]. JUNO will also measure 3 out of 6 neutrino mixing parameters to a precision of better than 1% and a 4th to 10%, as demonstrated in Fig. 3.4, while its science endeavor will extend beyond particle physics, covering astrophysics, Earth science, and cosmology. JUNO started the civil construction in 2015 and expects to start data-taking in 2023.

JUNO is anticipated to operate for more than 20 years. The relative precision of $\sin^2 \theta_{12}$, $|\Delta m_{32}^2|$ and $|\Delta m_{21}^2|$ is shown in Fig. 3.5, where the vertical orange, black, and blue dashed lines correspond to 100 days, 6 years, and 20 years of JUNO

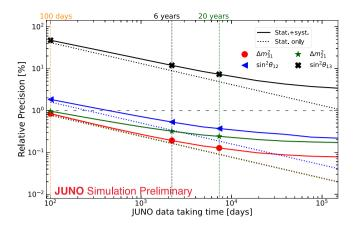


Fig. 3.5. Sensitivity of oscillation parameters by JUNO. The vertical orange, black, and blue dashed lines correspond to 100 days, 6 years, and 20 years of JUNO data taking, respectively. The dotted curves show the statistics-only sensitivities and the solid lines show the sensitivities with projected JUNO systematics and backgrounds. *Source:* Taken from [279].

Table 3.4

Projected relative precision of oscillation parameter measurements by JUNO [279].

	Mass Ordering	$ \Delta m_{32}^2 $	Δm^2_{21}	$\sin^2 \theta_{12}$	$\sin^2 \theta_{13}$
6 years of data	$3-4\sigma$	~0.2%	~0.3%	~0.5%	~12%
PDG2020		1.4%	2.4%	4.2%	3.2%

data taking, respectively. The dotted curves show the statistics-only sensitivities and the solid lines show the sensitivities with projected JUNO systematics and backgrounds. At 53 km baseline, JUNO also has certain sensitivity to $\sin^2 \theta_{13}$, as shown in Fig. 3.5. The projected relative precision of oscillation parameters is also listed in Table 3.4, comparing with the current knowledge [278]. Inputs from JUNO-TAO [29] have been considered in these evaluations to avoid the model dependence due to the reactor antineutrino flux and spectrum anomalies and lack of knowledge on the fine structure in the spectrum (see Section 2.2).

Strong motivation might emerge to further improve the precision of oscillation parameters, e.g. if hints of broken unitarity are found by future experiments. Reactor neutrino experiments could continue playing important roles. In a JUNO-like detector, statistics dominates the precision of $|\Delta m_{32}^2|$ since the sensitivity comes from the multi-cycle oscillation pattern in the observed spectrum. The precision can be improved to below 0.1% with a moderate increase of exposure. Measurement of the solar oscillation parameters $\sin^2 \theta_{12}$ and $|\Delta m_{21}^2|$ relies on precise understanding of the reactor neutrino flux and spectrum shape, in addition to the statistics. A better model prediction of the spectrum including the spent fuel and non-equilibrium contributions, or implementing dedicated near detector(s), could significantly improve the precision. Precision of these 3 parameters can be improved by a factor of 2–3 to below 0.1% with current technology. Daya Bay has a target mass of 80 ton at the oscillation maximum. At larger exposure, shape distortion will dominate the $\sin^2 \theta_{13}$ sensitivity. The precision could be improved by a factor of 3 or more with a kton-scale detector. The precision foreseen by JUNO will allow unitarity tests on the first row of the PMNS matrix on the percent-level [280]. Since the upper limit on the half-life of neutrinoless double beta decay for the inverted mass ordering depends strongly on θ_{12} [281], the experiment will have ramifications for this process as well, see Section 4.3.

3.5. Accelerator neutrino experiments

Neutrino oscillations cause the flavor-composition of a neutrino beam to evolve as it travels from source to detector. Muon neutrinos dominate the flux of neutrino beams produced from meson decay at proton-accelerator facilities, see Section 2.3. The evolution of the flavor composition of the flux may therefore be described in terms of the "survival" probability, $P_{\nu_{\mu} \rightarrow \nu_{\mu}}$, that a muon-neutrino produced at the source is detected as a muon-neutrino, and the "appearance" probability, $P_{\nu_{\mu} \rightarrow \nu_{\chi}}$ that a neutrino undergoes the transition $\nu_{\mu} \rightarrow \nu_{\chi}$. The "atmospheric parameters", θ_{23} and Δm_{32}^2 , may be extracted from measurements of the disappearance channel. The search for CP-invariance violation and the determination of the mixing angle θ_{13} requires the measurement of the ν_e appearance channel.

Important contributions to the measurement of the atmospheric parameters have been made by the MINOS experiment. The MINOS experiment was a magnetized iron-scintillator tracking calorimeter placed on the axis of the neutrino beam produced by the 120 GeV Main Injector at Fermilab. The "NuMI" beam line is able to produce neutrino beams over a wide range of energies. Most of the MINOS data were taken in a low-energy configuration which delivered a relatively

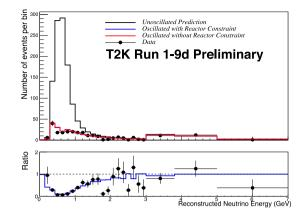


Fig. 3.6. Neutrino energy spectrum measured using the Super-K detector (top). The data (solid points) are compared to the expected distribution in the absence of oscillations (black histogram) and the distribution that results when the best-fit values for θ_{23} and Δm_{32}^2 are used. The ratio of the measured spectrum to the unoscillated spectrum is shown in the lower panel. The blue line shows the expectations of the best-fit spectrum. *Source:* Taken from Ref. [278].

broad neutrino spectrum peaked at 3 GeV. Today, the accelerator-based experiments most sensitive to the parameters θ_{23} and Δm_{32}^2 are NOvA and T2K. The T2K experiment exploits the 30 GeV proton beam from the J-PARC Main Ring to create

a ${\stackrel{i}{\nu}}_{\mu}$ beam that illuminates the SK water-Cherenkov detector. The distance from the source of the J-PARC neutrino beam to SK is 295 km. The beam is directed such that the SK detector samples the flux at an angle of 2.5° from the beam axis. This arrangement was chosen to position the peak of the neutrino-energy spectrum at 0.6 GeV, which corresponds to the position of the first oscillation maximum at the 295 km baseline. The NOvA experiment operates at a distance of 810 km from the source of the NuMI beam. The NuMI beamline is configured such that the NOvA detector samples the beam at an angle of 0.84° from the beam axis. This produces a peak in the neutrino-energy spectrum at approximately 2 GeV, which corresponds to the first oscillation maximum at 810 km. Each long-baseline (LBL) neutrino-oscillation experiment exploits a detector placed close enough to the source to measure the neutrino flux before the flavor composition of the beam since the (anti)muon-neutrino beam produced from meson decay contains a small contamination of other neutrino flavors, mostly (anti)electron neutrinos.

3.5.1. Measurement of θ_{23} and Δm_{32}^2

The parameters θ_{23} and Δm_{32}^2 may be extracted from the shape of the neutrino energy spectrum measured at the far detector in LBL experiments for which the baseline exceeds ~250 km. An example of such a spectrum, taken from the T2K experiment, is shown in Fig. 3.6. The position of the oscillation minimum on the "Reconstructed neutrino energy" axis is sensitive to $|\Delta m_{32}^2|$, while the depth of the minimum is sensitive to θ_{23} . The parameters θ_{23} and Δm_{32}^2 extracted from fits to the data obtained by the T2K and NOvA collaborations are compared with those obtained by Super-K and IceCube in Fig. 3.1. The various determinations are broadly consistent.

3.5.2. Measurement of mass ordering and δ_{CP}

The determination of the parameters θ_{13} and δ_{CP} requires the measurement of electron–neutrino appearance in a muon-neutrino beam. The CP-invariance violation arising from δ_{CP} must be distinguished from that which arises due to the matter effect. This can be accomplished by exploiting the differences in the modulations of the four oscillation probabilities: $P_{\nu_{\mu} \to \nu_{e}}$, $P_{\bar{\nu}_{\mu} \to \bar{\nu}_{e}}$, $P_{\nu_{e} \to \nu_{\mu}}$ and $P_{\bar{\nu}_{e} \to \bar{\nu}_{\mu}}$. Both the NOvA and T2K collaborations exploit the particle-identification capabilities of their detectors to partition their data into four samples enriched in events corresponding to the four disappearance and appearance channels. The oscillation parameters θ_{13} and δ_{CP} are determined in a likelihood fit that takes into account the constraints imposed by near-detector measurements, the far-detector simulation, and matter effects. Two fits are performed; one assuming normal mass ordering; the second assuming inverted ordering. The values of the oscillation parameters extracted in this way are summarized in Fig. 3.7. Both the T2K and the NOvA collaborations present their results as allowed regions in the $\sin^2 \theta_{23} - \delta_{CP}$ plane. The T2K collaboration presents its results for δ_{CP} in the range $-\pi \leq \delta_{CP} < \pi$ while the NOvA collaboration presents its data over the range $0 \leq \delta_{CP} < 2\pi$. When the inverted ordering is assumed, neither collaboration finds allowed solutions inside the 1 σ confidence level; at the 2σ and 3σ confidence levels, the regions allowed by the two collaborations overlap.⁶ When normal ordering is assumed, both collaborations find solutions within the 1σ confidence level. The T2K data show a clear preference for $\delta_{CP} \approx -\frac{\pi}{2}$ (maximal CP-invariance violation); CP-conserving values of $\delta_{CP} = 0$, π being ruled out at the 95% confidence level [247].

⁶ Also new data by NOvA with a 50% increase in neutrino data does not show any significant difference to T2K [282].

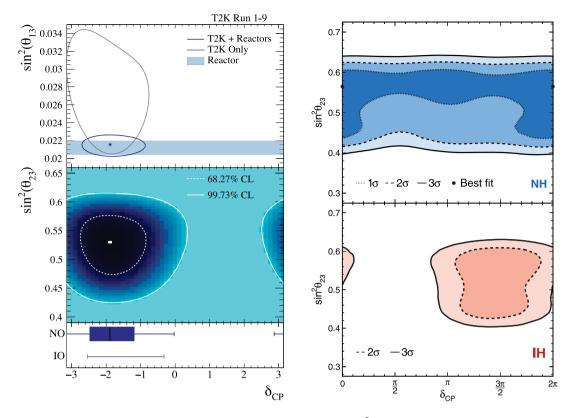


Fig. 3.7. Left panel: The top plot shows 68.27% confidence-level allowed regions in the $\sin^2 \theta_{13} - \delta_{CP}$ plane assuming normal ordering. The result using T2K data only is shown using the solid light blue line. When the T2K data are combined with the reactor-neutrino constraint on θ_{13} (shown as the light-blue shaded band) the allowed region is delineated by the solid dark blue line and the best-fit point is shown as the dark-blue star. The middle plot shows the 68.27% (dashed white line) and 99.73% (solid white line) confidence-level allowed regions in the $\sin^2 \theta_{23} - \delta_{CP}$ plane assuming normal ordering for T2K data combined with the reactor-neutrino constraint on θ_{13} . The bottom plot shows 68.27% (dark-blue shaded region) and 99.73% (horizontal error bar) δ_{CP} confidence intervals using T2K data combined with the reactor θ_{13} constraint for both normal and inverted ordering. Taken from Ref. [247] Right panel: The top plot shows the 1σ , 2σ , and 3σ allowed regions in the $\sin^2 \theta_{23} - \delta_{CP}$ plane assuming normal ordering using NOvA data. The best-fit point is shown by the black markers lying on the $\delta_{CP} = 0$, 2π axes. The bottom plot shows the 2σ and 3σ allowed regions in the $\sin^2 \theta_{23} - \delta_{CP}$ plane assuming inverted ordering. Taken from Ref. [248].

3.5.3. Projected oscillation measurements with accelerators

Data taking at T2K will benefit from the incremental upgrades of the J-PARC Main Ring. The upgrade of the main magnet power supply will reduce the cycle time by almost a factor of two by 2022. Second harmonic RF will also be installed so that the beam power on target will increase above 700 kW in 2022. Incremental upgrades to the RF system will bring the power on target to 1 MW by 2025 and 1.3 MW by 2028. Improvements to the beam will be complemented by upgrades to the near detectors designed to reduce the systematic uncertainties in the oscillation analysis below 4%. Gadolinium salts will be added to the water in the Super-K detector to enhance its neutron-detection capability. A second phase of the experiment (T2K-II) will exploit the upgraded beam and detectors until 2027 to search for CP-invariance violation with a sensitivity of 3σ in case of maximal CP-invariance violation.

NOvA will continue to take data until 2026. Improvements to the NuMI beam will allow the accumulation of equal proton-on-target exposures using neutrino and antineutrino beams. The results of test beam measurements will be combined with improved analysis techniques at the near and far detectors to enhance the oscillation analysis. In the absence of CP-invariance violation, NOvA data alone will provide sensitivity to the mass ordering at the 2–3 σ confidence level by 2025. If the present preference for maximal CP-invariance violation with $\delta_{CP} \simeq -\frac{\pi}{2}$ is confirmed, NOvA data will allow the mass ordering to be determined at the 4–5 σ level. The sensitivity to the mass ordering is below the 1 σ level if $\delta_{CP} \sim \frac{\pi}{2}$.

To take the program beyond the reach of the T2K and NOvA experiments requires large, high-precision data sets. Two experiments have been initiated to deliver such measurements: the Deep Underground Neutrino Experiment (DUNE) served by the Fermilab Long Baseline Neutrino Facility (LBNF) and the Hyper-K experiment served by the J-PARC neutrino beam. The primary oscillation-physics goals and projected timescales for the two experiments are similar. The complementary of the two experiments [283] rests on key differences in their specification. Hyper-K will be sited 295 km from J-PARC, while DUNE will be located 1300 km from Fermilab. With these baselines, the energy at which the first

oscillation maximum occurs is different: ~600 MeV for Hyper-K and ~3 GeV for DUNE. Hyper-K will be located at an off-axis angle of 2.5°, yielding a narrow neutrino-energy spectrum peaked at ~600 MeV with a high signal-to-background ratio in the critical $v_{\mu} \rightarrow v_{e}$ channel. DUNE will be located on-axis so that the beam with which it will be illuminated will have a broad energy spectrum, peaked at ~3 GeV, which will allow the second oscillation maximum to be studied.

The Hyper-K and DUNE detectors are each designed to achieve optimal performance given their beams. Hyper-K will use a water Cherenkov detector since the technique is proven for the detection of neutrino interactions up to \sim 1 GeV where low multiplicity channels such as quasi-elastic and resonant single-pion production dominate. Thanks to scalability and cost effectiveness of the water Cherenkov technique, Hyper-K will feature a far detector of 260 ktons, more than 8 times larger than its predecessor, SuperKamiokande. DUNE will exploit the high granularity and fine tracking capabilities of the liquid-argon time-projection chamber (LAr-TPC) technology, which allows the reconstruction of the more complex events resulting from neutrino interactions at energies \gtrsim 2 GeV. The fully exclusive reconstruction of the final state will enable enhanced resolution on neutrino energy. DUNE will deploy four LAr-TPCs of 10 ktons each.

Matter effects in the long-baseline program at Hyper-K will be small and neutrino-oscillation effects such as asymmetries in the neutrino and antineutrino oscillations will be dominated by "vacuum" effects such as CP-invariance violation. Indeed, Hyper-K features very large sensitivity to CP-asymmetry thanks to the huge mass of the far detector, enabling very large statistics for the electron-(anti)neutrino appearance. Matter effects will be instead significant for DUNE, allowing a detailed study of related phenomena and the resolution of the mass ordering at 5σ for all possible values of δ_{CP} after 7 years of running. The deep underground location of both experiments permits detailed studies of atmospheric neutrinos to be made over a large range of energies and baselines. The study of the atmospheric-neutrino sample is a complementary probe of the oscillation physics, as discussed in Section 3.2.4.

The sensitivity to CP-invariance violation of the DUNE and Hyper-K experiments is summarized in Fig. 3.8, assuming known mass ordering (and normal ordering). The evolution of DUNE sensitivity takes into account the staging in three years of the installation of the far detector modules and an initial beam of 1.2 MW, upgraded to 2.4 MW after 6 years of data-taking. A combined uptime and efficiency of the accelerator complex and beamline of 56% is assumed. The evolution of Hyper-K sensitivity considers a beam of 1.3 MW as a function of 'Snowmass years', corresponding to 32% availability of the beam.

In case of maximal CP-asymmetry ($\delta_{CP} = -\frac{\pi}{2}$) Hyper-K can establish CP-invariance violation at the 3σ (5σ) confidence level after less than 1 (3) years of operation. In case of non-maximal violation, Hyper-K reaches in 5 years 5σ sensitivity to CP-invariance violation for 50% of all values of δ_{CP} and 3σ sensitivity to CP-invariance violation for 70% of all values of δ_{CP} . In case of maximal CP-asymmetry DUNE can establish CP-invariance violation at the 3σ (5σ) confidence level after 4 (8) years of operation. In case of non-maximal violation, 5σ sensitivity to CP-invariance violation is obtained with DUNE for 50% of δ_{CP} values after approximately 10-years of running; after 13 years 3σ sensitivity is reached over 70% of all values of δ_{CP} .

Beyond the establishment of mass ordering and CP-invariance violation, DUNE and Hyper-K feature a long-term physics program of precision measurements of oscillation parameters, inside and beyond the standard PMNS paradigm. An unprecedented control of systematic uncertainties, due to detector effects and modeling of neutrino-nucleus interactions, will be needed. For instance, in case of maximal CP-invariance violation, in order to meet the target precision on δ_{CP} of better than 20 degrees, a control of about 1% on the scale of neutrino energy reconstruction is needed. The comparison and, eventually, combination of DUNE and Hyper-K will be crucial to meet this challenge and to have a robust cross-check of possible biases due to systematic effects. This is made possible by the different detector technology, energy reconstruction technique and nuclear effects at play in the two experiments. Finally, it is worth mentioning that the standard parametrization of neutrino oscillations assumes minimal three-flavor scenario, standard matter effects and standard neutrino production and detection. Establishing the fundamental properties of neutrino oscillation in a more general (model-independent) paradigm, will require measurements on a large range of the ratio baseline over energy (L/E), as can be provided only by the combination of multiple experiments.

3.5.4. Possibilities with accelerators

An upgrade of the 2 GeV ESS linac has been proposed to deliver an average power of 10 MW to be shared between neutrino and neutron production [284,285]. A neutrino beam with a mean energy of 0.4 GeV could be produced to illuminate a megaton-scale underground water-Cherenkov detector located 540 km from the ESS at the second oscillation maximum where the effect of CP-invariance violation is approximately three times larger than at the first oscillation maximum. The low neutrino-beam energy reduces the background from inelastic scattering. Assuming a tenyear exposure with five years running time in neutrino mode and five years in antineutrino mode, CP-invariance violation could be established with a significance of 5σ over more than 70% of all values of δ_{CP} and with an error in the measurement of the phase of less than 8 degrees for all values of δ_{CP} .

The next generation of accelerator-based neutrino-oscillation experiments, DUNE and Hyper-K, will demonstrate detection techniques that are at once extremely precise and capable of instrumenting enormous sensitive volumes. These techniques represent the culmination of many years of innovation and development. By contrast, the neutrino-beam production techniques that will serve DUNE and Hyper-K are incremental developments of that pioneered at CERN in the 1960s. Each exploits a Van der Meer horn which was first used to focus pions produced using protons extracted from the Proton Synchroton. Such horn-focused beams have been used at CERN, ANL, BNL, FNAL, IHEP, KEK, and J-PARC, first to

CP Violation Sensitivity

12 DUNE Sensitivity (Staged) All Systematics 75% of Normal Ordering hoie $\sin^2 2\theta_{13} = 0.088 \pm 0.003$ 10 θ_m = 0.580 unconstra $-\pi/2$ $\sin(\delta_{\rm CP}) = 0$ exclusion $\left(\sqrt{\Delta\chi^2}\right)$ $-\pi/4$ R 5 = \∆X² Statistics only Improved syst. (v_e/v_e xsec. error 2.7%) T2K 2018 syst. (v_e/\overline{v}_e xsec. error 4.9%) 5 6 7 8 9 10 Hyper-K preliminary HK Years (2.7E21 POT 1:3 v:v) 8 10 12 14 2 4 6 True normal ordering (known) Years $\sin^2(\theta_{13}) = 0.0218 \sin^2(\theta_{23}) = 0.528 |\Delta m_{32}^2| = 2.509\text{E-3}$

Fig. 3.8. Left panel: DUNE sensitivity to CP-invariance violation (i.e. $\delta_{CP} \neq 0$ or π) for the case when $\delta_{CP} = -\frac{\pi}{2}$ and for 50% and 75% of all possible true δ_{CP} values, as a function of time. The normal mass ordering is assumed. The width of the band shows the impact of applying an external constraint on $\sin^2 2\theta_{13}$. Taken from Ref. [109]. Right panel: Hyper-K sensitivity to CP-invariance violation for $\delta_{CP} = -\frac{\pi}{2}$ and $\delta_{CP} = -\frac{\pi}{4}$ as a function of time. The normal mass ordering is assumed. The width of the band shows the impact of systematic uncertainties.

establish the quark-parton model and the Standard Model, and then to study neutrino oscillations and to search for new phenomena such as the existence of sterile neutrinos.

The neutrino flux produced by conventional, horn-focused, meson-decay beams is contaminated with neutrino flavors other than the dominant $\stackrel{(-)}{\nu_{\mu}}$ contribution. The presence of such contamination produces systematic uncertainties and systematic biases in the extraction of the oscillation parameters. LBL experiments manage these systematic effects using sophisticated near detectors to constrain the unoscillated neutrino flux and detailed measurements of the particle spectra produced in the proton-target interaction.

To reach the precision required to determine whether the three-neutrino-mixing model is a good description of nature and to study the unitarity of the neutrino-mixing matrix is likely to require novel neutrino beams in which the composition of the neutrino flux and its energy spectrum are both precisely known. Two possible routes to the production of such beams are presently under study. The first exploits intense muon beams of low emittance to produce neutrino beams with equal fluxes of electron- and muon-neutrinos. The charge-to-mass ratio of the muon makes it possible to optimize such a "neutrino factory" so that the neutrino-beam energy is matched to a particular choice of detector technology and source-detector distance. The feasibility of the implementation of the "Neutrinos from Stored Muons", *v*STORM, facility at CERN has been established in the context of the Physics Beyond Colliders study group [42]. *v*STORM has the potential to provide definitive, %-level measurements of neutrino-nucleus scattering, exquisitely sensitive searches for light sterile neutrinos, and to provide a test bed for the development of the technologies required to deliver a multi-TeV muon collider. An alternative approach, being studied by the ENUBET collaboration, is to tag the electron or positron produced in kaon decay to produce a tagged electron-neutrino beam in which the decay kinematics is used to estimate the energy of each \overline{v}_e . ENUBET is the subject of an EU-funded design study.

An interesting proposal is the use of tagged neutrino beams, where the muon from the meson decay is detected in coincidence with the distant neutrino interaction. This technique has been explored many times but has historically run into the technical challenge of detecting the right meson decay out of the billions needed to produce a single neutrino interaction. A letter of interest has been submitted for the P2O experiment [286] which would use a tagged neutrino beam originating at Protvino at the KM3Net/ORCA detector. The extremely large size of the KM3Net detector would allow a lower beam intensity, which combined with advances in tracking technology could allow efficient tagging of the initial decays.

3.6. Global fits

The combination of data from different experiments plays a crucial role in constraining the oscillation parameters. Solar neutrino experiments, namely radio-chemical ones, Super-Kamiokande, SNO and Borexino, and the long-baseline reactor neutrino experiment KamLAND probe the $v_e \rightarrow v_e$ disappearance channel, whose oscillation probability is controlled by Δm_{21}^2 , θ_{12} and θ_{13} . In particular, they provide the most precise determination of Δm_{21}^2 and θ_{12} . Reactor neutrino experiments, Daya Bay and at sub-leading level RENO and Double CHOOZ, test the electron antineutrino disappearance

Table 3.5

Oscillation parameters from a fit of the global data as of July 2020, version NuFit-5.0. The results in the lower (upper) sections are obtained (without) including atmospheric neutrino data from Super-Kamiokande. Note that $\Delta m_{3\ell}^2 = \Delta m_{31}^2 > 0$ for NO and $\Delta m_{3\ell}^2 = \Delta m_{32}^2 < 0$ for IO. *Source*: Taken from Refs. [287,288].

		Normal Ordering (best fit)		Inverted Ordering ($\Delta \chi^2 = 2.7$)	
		bfp $\pm 1\sigma$	3σ range	bfp $\pm 1\sigma$	3σ range
	$\sin^2 \theta_{12}$	$0.304^{+0.013}_{-0.012}$	$0.269 \rightarrow 0.343$	$0.304^{+0.013}_{-0.012}$	$0.269 \rightarrow 0.343$
	$\theta_{12}/^{\circ}$	$33.44_{-0.75}^{+0.78}$	$31.27 \rightarrow 35.86$	$33.45_{-0.75}^{+0.78}$	$31.27 \rightarrow 35.87$
	$\sin^2 \theta_{23}$	$0.570\substack{+0.018\\-0.024}$	$0.407 \rightarrow 0.618$	$0.575^{+0.017}_{-0.021}$	$0.411 \rightarrow 0.621$
	$\theta_{23}/^{\circ}$	$49.0^{+1.1}_{-1.4}$	$39.6 \rightarrow 51.8$	$49.3^{+1.0}_{-1.2}$	$39.9 \rightarrow 52.0$
with sut CV stars a having data	$\sin^2 \theta_{13}$	$0.02221\substack{+0.00068\\-0.00062}$	$0.02034 \rightarrow 0.02430$	$0.02240\substack{+0.00062\\-0.00062}$	$0.02053 \rightarrow 0.02436$
without SK atmospheric data	$\theta_{13}/^{\circ}$	$8.57^{+0.13}_{-0.12}$	$8.20 \rightarrow 8.97$	$8.61^{+0.12}_{-0.12}$	$8.24 \rightarrow 8.98$
	$\delta_{\mathrm{CP}}/^{\circ}$	195^{+51}_{-25}	107 ightarrow 403	286^{+27}_{-32}	192 ightarrow 360
	$\frac{\Delta m^2_{21}}{10^{-5} \text{ eV}^2}$	$7.42\substack{+0.21 \\ -0.20}$	6.82 ightarrow 8.04	$7.42^{+0.21}_{-0.20}$	$6.82 \rightarrow 8.04$
	$\frac{\Delta m_{3\ell}^2}{10^{-3} \text{ eV}^2}$	$+2.514^{+0.028}_{-0.027}$	$+2.431 \rightarrow +2.598$	$-2.497\substack{+0.028\\-0.028}$	-2.583 ightarrow -2.412
		Normal Ordering (best fit)	Inverted Ordering	$(\Delta \chi^2 = 7.1)$
		bfp $\pm 1\sigma$	3σ range	bfp $\pm 1\sigma$	3σ range
	$\sin^2 \theta_{12}$	$0.304^{+0.012}_{-0.012}$	$0.269 \rightarrow 0.343$	$0.304\substack{+0.013\\-0.012}$	$0.269 \rightarrow 0.343$
	$\theta_{12}/^{\circ}$	$33.44_{-0.74}^{+0.77}$	$31.27 \rightarrow 35.86$	$33.45\substack{+0.78\\-0.75}$	$31.27 \rightarrow 35.87$
	$\sin^2 \theta_{23}$	$0.573^{+0.016}_{-0.020}$	$0.415 \rightarrow 0.616$	$0.575\substack{+0.016\\-0.019}$	$0.419 \rightarrow 0.617$
	$\theta_{23}/^{\circ}$	$49.2^{+0.9}_{-1.2}$	$40.1 \rightarrow 51.7$	$49.3_{-1.1}^{+0.9}$	$40.3 \rightarrow 51.8$
	$\sin^2 \theta_{13}$	$0.02219\substack{+0.00062\\-0.00063}$	$0.02032 \rightarrow 0.02410$	$0.02238\substack{+0.00063\\-0.00062}$	$0.02052 \rightarrow 0.02428$
with SK atmospheric data	$\theta_{13}/^{\circ}$	$8.57^{+0.12}_{-0.12}$	$8.20 \rightarrow 8.93$	$8.60^{+0.12}_{-0.12}$	$8.24 \rightarrow 8.96$
	$\delta_{\rm CP}/^{\circ}$	197^{+27}_{-24}	$120 \rightarrow 369$	282^{+26}_{-30}	193 ightarrow 352
	$\frac{\Delta m^2_{21}}{10^{-5} \text{ eV}^2}$	$7.42\substack{+0.21 \\ -0.20}$	6.82 ightarrow 8.04	$7.42^{+0.21}_{-0.20}$	$6.82 \rightarrow 8.04$
	$\frac{\Delta m_{3\ell}^2}{10^{-3} \text{ eV}^2}$	$+2.517^{+0.026}_{-0.028}$	$+2.435 \rightarrow +2.598$	$-2.498\substack{+0.028\\-0.028}$	-2.581 ightarrow -2.414

channel with a probability dependent on Δm_{31}^2 , and, sub-dominantly, on Δm_{21}^2 . These experiments also give the best measurements of θ_{13} . Long baseline accelerator neutrino experiments, mainly T2K, NOvA and MINOS, measure both the $\nu_{\mu} \rightarrow \nu_{\mu}$ disappearance and the $\nu_{\mu} \rightarrow \nu_{e}$ appearance oscillation probabilities in the neutrino and antineutrino modes. These oscillations are driven by Δm_{31}^2 , θ_{32} and θ_{13} , with sub-leading but important effects due to the mass ordering (normal or inverted, NO or IO) and δ_{CP} . This is the main source of information on the mass ordering (MO) and on the violation of the leptonic CP symmetry, especially when combined with the reactor-neutrino constraint on θ_{13} . Atmospheric neutrino data is sensitive to the same parameters but in different combinations, providing a synergy in extracting their values. Super-Kamiokande and IceCube-DeepCore are the most important sources of information, with some contribution by ANTARES.

The main results on the oscillation parameters are reported in Table 3.5 and Fig. 3.9, taken from [287,288]. Two independent analyses by Refs. [289,290] and Refs. [291,292] find similar results, using data available up to May 2020. In the solar sector, the mass-squared difference Δm_{21}^2 is known at better than 3% (at 1σ) mainly thanks to KamLAND reactor antineutrino data. θ_{12} is also precisely determined at around 2%. As discussed in Section 3.3.1, a mild tension between the value of Δm_{21}^2 obtained by KamLAND and other solar-neutrino experiments has been reduced with the inclusion of the latest Super-Kamiokande Phase IV results [52,287,288]. Overall, the data show a very good consistency and allow a very precise determination of the oscillation parameters in the solar sector.

The best-known angle is θ_{13} whose 1σ error is smaller than 2%, thanks to the reactor data and in particular Daya Bay. The angle θ_{23} is the least known. Its value is constrained to be very close to maximal (see Table 3.5) but the octant is not yet determined at high significance. There is a mild preference for the second octant, arising from some tension in the values of θ_{13} between accelerator and reactor neutrino data, that is reduced for relatively large θ_{23} .

The value of Δm_{31}^2 (Δm_{32}^2) for NO (IO) is known to better than 2% (at 1 σ) but its sign remains undetermined. All experiments, both using accelerator and atmospheric neutrinos, provide consistent results for the value of the mass-squared difference. The preference for NO, which was around the $\sim 3\sigma$ level prior to the summer 2020 NOvA and T2K data, has significantly decreased to around $\sim 1.6\sigma$ (without Super-Kamiokande atmospheric neutrino results) [287,288]. Exploiting matter effects in long-baseline neutrino oscillations, T2K is better compatible with NO and $\delta_{CP} \sim 3\pi/2$ while NOvA data is better fitted with NO and $\delta_{CP} \sim \pi/2$ or IO and δ_{CP} close to $3\pi/2$. The combination of the two would point towards IO and $\delta_{CP} \sim 3\pi/2$. Once reactor neutrino experiments are included, using the complementarity between the

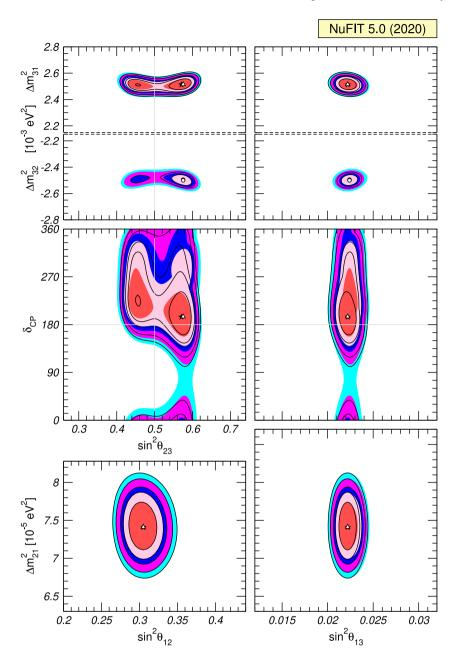


Fig. 3.9. Allowed values of the oscillation parameters at 1σ , 90%, 2σ , 99%, 3σ C.L. (2 dof). Each panel shows the two dimensional projection after marginalization with respect to the undisplayed parameters. In the lower 4 panels, the results are minimized with respect to the mass ordering. Colored regions (black contour curves) do not (do) include Super-Kamiokande atmospheric neutrino data. *Source:* Taken from [287,288], version NuFit-5.0.

electron and muon neutrino disappearance channels, a preference for NO arises. It is expected that atmospheric neutrino data can somewhat strengthen this conclusions, but the latest Super-Kamiokande results have not been included yet in a global fit [287,288].

Data also show some hints in favor of leptonic CP violation with $\delta_{CP} > 180^\circ$. The key information comes from the T2K and NOvA appearance channels combined with the precise measurement of θ_{13} from reactors. Global analyses disfavor CP conservation for $\delta_{CP} = 0$ at above 2σ for both mass orderings and for $\delta_{CP} = \pi$ at a smaller significance for NO. In particular, recent T2K results have provided further hints in favor of CP violation, with both CP conserving values $\delta_{CP} = 0$ and $\delta_{CP} = \pi$ excluded at 95% C.L. [247]. For IO, both T2K and NOvA point towards maximal CP violation at $\delta_{CP} \sim 3\pi/2$. For NO, which is mildly preferred as discussed above, the tension between these two experiments broadens the allowed

range of δ_{CP} and shifts its best-fit value towards $\delta_{CP} \sim \pi$, weakening the previous hints of CP-violation. These conclusions are evolving as new data from accelerator neutrino experiments becomes available.

It should be noted that new physics beyond the 3-neutrino mixing scheme, e.g. non-standard interactions and nonunitarity of the mixing matrix, could affect the results discussed above, see Section 8.6. Future even more precise data will be able to shed further light on these issues.

3.7. Neutrino oscillations: Summary

Neutrinos oscillate which implies that leptons mix in analogy to quarks. This means that neutrinos have non-vanishing rest masses, which requires at least one new particle species beyond the ones in the standard model.

The large mixing angles and the tiny mass-squared differences made it possible that neutrino oscillations were observed. At the same time, these properties are surprising from a theoretical point of view, as the charged leptons and the quarks have huge mass differences, and quarks mix with small to tiny angles. While the leading aspects of lepton mixing are clear by now, one close-to-maximal, one large, one small mixing angles, there is much to do. The mass ordering and the CP phase remain to be determined, though first interesting hints have emerged. Experimentally, large scale facilities are required to determine unknown and precisely measure known neutrino parameters. The physics potential of these large experiments reaches beyond pure neutrino physics.

The fact that the different neutrino experiments, ranging from measurements of solar or atmospheric neutrinos to reactor or accelerator neutrinos, and spanning many orders of magnitude in energy and distance, can be combined in a common framework, is far from trivial. Further checking whether the three-neutrino paradigm can indeed describe all available and future data, or of new physics modifies the parameters at some level, is crucial. This requires in particular different and complementary approaches using different energies and baselines. Answering those open questions has many ramifications in neutrino physics, particle physics, and beyond. It will contribute to understanding what is beyond the standard model.

4. Absolute masses

Contributing additional author: Kathrin Valerius (KIT)

4.1. Introduction

Neutrinos are massless particles in the Standard Model. The straightforward extension of the SM to introduce neutrino masses similar to the charged lepton masses is the addition of right-handed (SM singlet) neutrino fields; Yukawa interactions will then lead to Dirac neutrino masses after electroweak symmetry breaking (EWSB). This ansatz is, however, perceived to be unsatisfactory by the neutrino theory community for two reasons: a) it does not explain why the absolute neutrino mass scale is at least a factor one million smaller than that of the other SM fermion masses, and b) the SM symmetries do not forbid other, so-called Majorana mass terms for the newly introduced right-handed neutrino fields. These masses are not bounded from above by the Higgs vacuum expectation value and thus expected to take values much larger than the top quark mass. Taking the Majorana mass terms into account, leads (after integrating out the heavy masses) to effective light Majorana neutrino masses at an absolute neutrino mass scale $m_{\nu} \simeq m_D^2/M_R$; here m_D is the scale of the electroweak symmetry breaking and $M_R \gtrsim 10^{14}$ GeV the scale of the heavy Majorana neutrinos (where the constraint on M_R is inferred from the current bounds on the absolute neutrino mass scale). This mechanism is established as the see-saw mechanism (type I) [293-296]; it is attractive because it describes the smallness of neutrino mass, has a potential connection to leptogenesis (cf. Section 8.4.3), and may even imply a relationship to a scale unifying the electroweak and strong forces. Light neutrino masses then emerge as the mass eigenstates of the effective light Majorana mass matrix, and the PMNS matrix U is obtained as the relative rotation between the left-handed charged lepton and neutrino fields (which the charged current couples to); see Section 8.3.3 for theoretical implications of the PMNS matrix. In the meanwhile, many different versions of the see-saw mechanism have been studied which include one or more new fields; the simplest alternatives are the type-II [234,297–301] and type-III [302] see-saw mechanism including a triplet scalar and a triplet fermion, respectively; most of these lead to effective light Majorana neutrino masses. There are however many more mechanisms, Section 8.3.1 and Section 8.3.2 discuss general aspects and implications.

Recall that the absolute neutrino masses emerge from the theory as mass eigenstates of the effective light neutrino mass matrix. While neutrino oscillation experiments can measure the mass-squared splittings among these and even the ordering of the masses, they cannot access the absolute neutrino mass scale, which corresponds to the overall normalization of that mass matrix. Neutrino oscillations imply lower bounds for the sum of the neutrino masses of 0.06 eV and 0.10 eV for the normal and inverted orderings, respectively, while the current upper bounds are ≤ 1 eV using different methods. If the sum of the neutrino masses is close to the lower bound, we speak of a hierarchical mass scheme with the lightest neutrino mass closer to (or equal to) zero compared to both mass splittings. If it is close to the upper bound, we speak of degenerate neutrino masses, because the splittings $|\Delta m^2| \ll m^2$ are small compared to the masses. Neutrino mass ordering and mass scale are important indicators for theoretical models, because the underlying structure of flavor

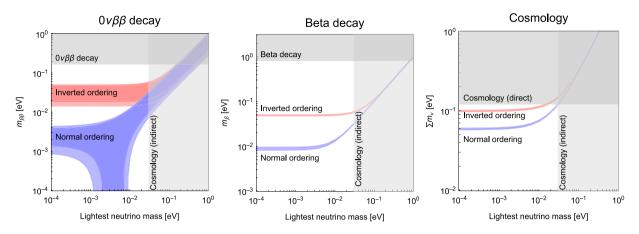


Fig. 4.1. Experimentally observable combinations of neutrino mass in neutrinoless double beta decay $(0\nu\beta\beta)$, beta decay, and cosmology (panels) as a function of the lightest neutrino mass. Dark-colored shadings refer to the uncertainties of the Majorana phases only, whereas light colored shadings include the current oscillation parameter uncertainties (parameters varied within their 3σ regions taken from Ref. [287], NuFit 5.0. Current bounds (upper gray-shaded regions) are taken from KamLAND-Zen [303] (90% CL, conservative nuclear matrix element), KATRIN [304] (90% CL), and Planck [305] (95% C.L., CMB lensing and galaxy clustering, incl. BAO) for $0\nu\beta\beta$, beta decay, and cosmology, respectively. The right gray-shaded areas are indirect bounds from cosmology, derived from the direct bound in the right panel (for the normal ordering).

in the Lagrangian describing neutrino mass will be very different in the normal hierarchical, inverted hierarchical, and degenerate cases, see Section 8.3.3.

If the neutrino mixing matrix, mass ordering and mass-squared splittings are fixed, the absolute neutrino mass scale can be parameterized by one remaining free parameter. A frequent choice is the lightest neutrino mass m, which can be either m_1 (normal ordering) or m_3 (inverted ordering). This parameter is, however, not directly accessible to experiments or observations, as discussed in detail in this section. Focusing on three active neutrinos, the three most prominent experimentally accessible combinations of neutrino mass are described as follows:

Cosmological tests of neutrino mass are sensitive to the sum of the neutrino masses

$$\sum m_{\nu} = m_1 + m_2 + m_3 \,. \tag{4.1}$$

Beta decay experiments sensitive to the endpoint probe the incoherent sum of the neutrino masses coupling to the electron flavor

$$m_{\beta} \equiv \sqrt{|U_{e1}|^2 m_1^2 + |U_{e2}|^2 m_2^2 + |U_{e3}|^2 m_3^2}.$$
(4.2)

Neutrinoless double beta decay experiments test the combination

$$m_{\beta\beta} \equiv \left| U_{e1}^2 m_1 + U_{e2}^2 m_2 + U_{e3}^2 m_3 \right| \tag{4.3}$$

if the light neutrinos have Majorana masses. Note that for Majorana neutrinos, the mixing matrix carries two additional phases, the so-called Majorana phases often denoted by ϕ_1 and ϕ_2 (or α_1 and α_2). They do not influence neutrino oscillations [306,307], and can for instance be included by writing $U_{e2}^2 = |U_{e2}|^2 e^{i\phi_1}$ and $U_{e3}^2 = |U_{e3}|^2 e^{i\phi_2}$, where $|U_{e2,3}|^2$ can be parameterized as in Eq. (3.2). They can have a strong impact on the prediction of $m_{\beta\beta}$.

If the existing information on masses and mixings from neutrino oscillations is applied to Eqs. (4.1) to (4.3), these combinations can be expressed in terms of the lightest neutrino mass m. We therefore show the experimentally observable combinations of neutrino mass in $0\nu\beta\beta$, beta decay, and cosmology as a function of the lightest neutrino mass in Fig. 4.1. The current oscillation parameter uncertainties (denoted by the light-colored shadings) are already so small that extremely good predictions for the observables as a function of m can be made. Only for $0\nu\beta\beta$ the uncertainties are much larger and come from the (unknown) Majorana phases (dark colors).

The results depend in all cases on the mass ordering, as is most obvious in the right panel for m = 0, where the limits discussed earlier are recovered. The most complicated case is $0\nu\beta\beta$, where cancellations are possible for the normal ordering in the appropriate range of m. Note that the horizontal gray-shaded regions in Fig. 4.1 are current direct experimental bounds on the observables on the vertical axes, while the vertical bound on m is indirectly derived from the right panel from the bound on $\sum m_{\nu}$ (where the gray-shaded areas meet); it will obviously depend somewhat on the mass ordering. From any panel, it can be read off that $m \gg 0.1$ eV corresponds to the degenerate regime in which the observable is proportional to m and the impact of the mass ordering is negligible. For m < 0.1 eV, there are substantial differences in the observables; we will discuss the direct correlations between the observables at the end of this section after explaining in detail the various approaches to gain insight into the mass of neutrinos.

Table 4.1

Overview of current and upcoming experimental approaches in direct kinematic mass measurements using β^- -decay of molecular and atomic tritium or electron capture in¹⁶³Ho. Most experiments are taking a phased approach towards improving sensitivity on the neutrino mass. – *) The PTOLEMY project is intended to become a tritium-based observatory for cosmic relic neutrinos. Its potential to probe neutrino masses is currently being investigated.

Decay type	Project	Staged goals and projected timelines
β^- -decay of ${}^3\mathrm{H}_2$	KATRIN	First 2 science runs (2019), $m_{\beta} < 0.8 \text{ eV}$ (90% C.L.) [304] Data-taking for 0.2 eV sensitivity (2019–2024) R&D on differential read-out and novel source concepts Detector upgrade for keV-sterile ν search (>2025)
IC of ^{83m} Kr β^- -decay of ³ H ₂ β^- -decay of ³ H ₂ β^- -decay of ³ H	Project 8	Phase I: demonstration of CRES technique (2014–2016) [308] Phase II: tritium demonstrator (2015–2020) Phase III: large-volume CRES demonstrator, atomic source develop. (R&D ongoing, starting 2023 for 3–5 eV sensitivity) Phase IV: atomic source (R&D ongoing, starting 2024 for 40 meV sensitivity)
v_e capture on ³ H	PTOLEMY	R&D stage, target m_{β} sensitivity <100 meV*
EC of ¹⁶³ Ho	ECHo	ECHo-1k: Medium-sized array (\sim 100 detectors) First science run (2018), $m_{\beta} < 150$ eV (95% C.L.) [309] Data-taking for 10–20 eV sensitivity (2019–2020) ECHo-100k: Large array (\sim 12000 detectors) Production phase, starting 2021 for 1–2 eV sensitivity
EC of ¹⁶³ Ho	HOLMES	Short-term (2020–2021): Medium-sized array (\sim 100 channels) for 10–20 eV sensitivity Medium-term (2021–2023): Increase number of deployed arrays (\sim 1000 channels) for 1–2 eV sensitivity

4.2. Kinematic measurements of neutrino mass

4.2.1. Direct mass measurements with v_e

A largely model-independent way to access the absolute neutrino mass scale in a laboratory measurement is offered by precision kinematics measurements of weak decays. The imprint of the effective electron-based neutrino mass m_β , see Eq. (4.2), consists both of a reduction of the kinematic endpoint ($E_0 - m_\beta$) and of a spectral shape modification close to the endpoint. The latter is the signature more readily exploited by experiments.

Current experimental efforts are focused on two nuclides which are particularly suitable in terms of their half-life (accessible event rate), spectral range (low kinematic endpoint), and isotopic availability: the β^- emitter tritium (³H) and the electron capture isotope ¹⁶³Ho (see Table 4.1). The two approaches are highly complementary due to the widely different experimental techniques they rely on. Interestingly, they allow to address $m_{\beta}(v_e)$ and $m_{\beta}(\bar{v}_e)$ independently, which are expected to be identical in the case of CPT conservation. Since both methods are based on relativistic energy-momentum conservation, the experimentally accessible observable in either case is the squared mass m_{β}^2 , which illustrates the difficulty in gaining an extra order of magnitude in sensitivity on the neutrino mass. We note here that in principle, such kinematic experiments can also be used for a lab-based direct search for sterile neutrinos (essentially by expanding Eq. (4.2) to a fourth neutrino mass state and its corresponding mixing matrix entry). This will be discussed in Section 6.4.2.

Tritium beta-decay. For tritium-based experiments, the spectroscopic method utilizing an electrostatic retardation spectrometer with magnetic adiabatic collimation to maximize angular acceptance (MAC-E filter) [310,311] has yielded the most stringent bounds obtained thus far (see [312-315] for a comprehensive review). The KATRIN experiment exploits the full reach of this technology both in terms of its high-luminosity gaseous tritium source $(10^{11} \text{ decays per second})$ and dimensions of the high-resolution spectrometer (10 m diameter), which allows a highly precise measurement of the β -decay spectrum with low systematic uncertainties. In its four-week first neutrino-mass run, KATRIN has achieved an upper limit of 1.1 eV (90% C.L.) [316], followed by a second measurement campaign that was the first ever to have sub-eV sensitivity. The limit of 0.9 eV was combined with the first neutrino-mass run to achieve an upper limit of 0.8 eV (90% C.L.) [304]. KATRIN will continue data-taking for a total of \sim 1000 measurement days to reach its design sensitivity of 0.2 eV (90% C.L.) [317]. Because of its unprecedented statistics measuring a super-allowed decay, the KATRIN experiment is also sensitive to eV-scale light sterile neutrinos [318] (see Section 6.4.2) and other BSM physics. A program to search for keV-scale sterile neutrinos with the TRISTAN detector upgrade [319] is in the R&D phase. The option of turning the integral spectrum measurement of the high-pass MAC-E filter into a differential measurement by adding time-of-flight information is also being investigated [320,321]. Another possible improvement is related to the fact that a MAC-E filter collects low-energy electrons, released by several background processes within its large volume, and accelerates them to the focal-plane detector. Such low-energy electrons, which cannot be differentiated energy-wise by the detector, typically have much smaller transverse energies or incident angles. R&D on developing a novel "active transverse energy filter" (aTEF) detector for KATRIN is on-going.

The technology used in KATRIN cannot easily be pushed further since the windowless gaseous tritium source is already nearly opaque to electrons. This limitation is circumvented by a new approach proposed in [322] which employs the cyclotron radiation emitted by electrons stored in a magnetic trap for a non-destructive measurement of the β -decay spectrum via radiofrequency detection. A successful proof-of-principle of the cyclotron radiation emission spectroscopy (CRES) technique has been performed by Project 8 using monoenergetic internal conversion (IC) electrons from^{83m}Kr [308], and, subsequently, spectroscopic information was acquired for first β -electrons from a small volume containing gaseous tritium. In future project phases, an open receiver array encompassing a large source volume is foreseen in order to obtain neutrino-mass sensitivity at the 3–5 eV scale [323]. Moreover, R&D work has started towards the development of an atomic tritium source which holds the promise to surpass the fundamental sensitivity limitation (around 100 meV) due to the population of excited molecular final states. An effort to combine a large-scale CRES detector with an atomic tritium source to reach eV neutrino mass sensitivity is under investigation. Explorative studies of techniques to approach the hierarchical mass scale are under way, either using trapped tritium atoms (as proposed by Project 8) or quasi-atomic sources on substrates (as discussed, for instance, for the PTOLEMY study [324]). A sensitivity of ~ 40 meV, as envisioned for Project 8, would cover the inverted mass ordering range (see Fig. 4.1), and a null result of m_{β} at that level would point towards the normal hierarchy.

Electron capture in ¹⁶³ *ho.* An alternative path towards kinematic neutrino-mass determination through electron capture (EC) in ¹⁶³Ho was opened in the 1980s [325]. More recently, substantial progress in the development of cryogenic microcalorimeters has kindled major incentives leading to a new generation of holmium-based neutrino-mass experi-ments: ECHo [326] and HOLMES [327]. The required amount of ¹⁶³Ho nuclei is produced through neutron irradiation and subsequent purification of the source material. In the two experiments, the source nuclei are implanted into two different types of cryogenic detectors: ECHo has already successfully demonstrated the acquisition of high-resolution EC spectra with arrays of holmium-implanted Metallic Magnetic Calorimeters (MMC) [328,329], whereas the HOLMES technology is based on Transition Edge Sensors (TES) [330] which have been shown to exhibit excellent detector properties in characterization measurements prior to implantation with holmium. Among the challenges in setting up a large-scale neutrino-mass experiment of eV- to sub-eV sensitivity are the control of the pile-up fraction, key detector characteristics such as energy resolution and signal rise time of implanted calorimeters, and the operation and multiplexed read-out of large detector arrays on the order of tens of thousands of individual detectors to acquire sufficient event statistics. These challenges are being addressed by current experiments, with near-term goals targeting a sensitivity around 10-20 eV. Towards the medium-term goal of approaching the 1–2 eV benchmark, the two collaborations have developed different concepts for leveraging array size (i.e., number of channels) against activity load of individual detectors. New ideas with the aim of reaching sub-eV sensitivities of 200 meV or even beyond are being investigated for future stages of calorimetric arrays. Next to further developments on the experimental methods, obtaining an improved model of the calorimetric EC spectrum, including both the theoretical spectral shape [309,331,332] and the detector response, is of vital importance for inference of the neutrino mass.

Outlook. With several experiments now operational and more projects in preparation (cf. Table 4.1), direct neutrino mass search is entering a decisive phase. The next years are about to bring the scientific return of long-standing development work. The reach of current, proven technologies extending present-day sensitivity by a factor of 5 down to \sim 200 meV forms the foundation for progressive, novel ideas which promise even further improvement by another order of magnitude.

4.2.2. Direct mass measurements with v_{μ} and v_{τ}

Direct mass measurements of ν_{μ} and ν_{τ} are performed using $\pi \rightarrow \mu + \nu_{\mu}$ and $\tau \rightarrow n\pi + \nu_{\tau}$ decays. These decays are sensitive to the incoherent sum of the neutrino masses coupling to the muon and tau flavors like in Eq. (4.2). The best limits on the masses of ν_{μ} and ν_{τ} are 0.19 MeV [278] and 18.2 MeV [333], respectively. In the case of ν_{μ} , a near surface muon beam was used in order to reduce the energy losses in the target material and to determine very precisely the μ^+ momentum in the π^+ decay. The limit on the ν_{μ} mass was obtained using the measured value of the muon momentum and known masses of π^+ and μ^+ . In the case of ν_{τ} , the 5 and 6 pion τ decays with large invariant masses of the multi-pion system provided the strongest limits on the ν_{τ} mass. Considerable improvements on the ν_{τ} mass accuracy can be made by the Belle II and BES III experiments mainly because of larger statistics, better multi-pion invariant mass resolution especially in case of BES III, and good energy-scale determination. It should be noted that in all known scenarios those masses are very close to the electron neutrino mass from beta-decay.

4.2.3. Neutrino mass from supernova neutrino detection

Another possible kinematic method for learning about the neutrino absolute mass scale is via detection of a burst of neutrinos from a core-collapse supernova. More detailed information about supernova neutrinos can be found in Section 2.5; in short, the core collapse of a massive star will yield an intense flash of neutrinos of all flavors with energies from a few to a few tens of MeV, over a few tens of seconds. The detectable range for current large neutrino detectors is approximately the Milky Way (tens of kpc); next-generation detectors such as Hyper-K will observe a handful of neutrino events from Andromeda, \sim 700 kpc away. The idea for constraining neutrino mass is that neutrino propagation over the very long distance from a supernova will result in an energy-dependent time delay with respect to propagation at *c*

according to Δt [s] = 0.515 (m_{ν} [eV]/ E_{ν} [MeV])² D [kpc] for distance to the supernova D. Over Galactic distances, given current experimental limits on the absolute neutrino mass scale, the expected kinematic delay is much smaller than the spread of emission times from the supernova, making it a challenge to extract information about neutrino mass. The time spread of the observed $\bar{\nu}_e$ burst from SN1987 A 55 kpc away, about 13 s, enabled some of the best mass limits of the era, $m_{\nu} < 20$ eV [85] (improved with updated analysis to around 6 eV [334,335]). Although it will be hard to compete with KATRIN's final expected sensitivity, nevertheless some information may be extracted with high-statistics and low energy thresholds of the next core-collapse supernova burst, with expected sensitivity down to around the eV scale [336–338]. Possible improvements to this measurement could result from a sharp emission cutoff of neutrino luminosity due to formation of a black hole [339] or the coincident observation of a gravitational wave burst [340]; both of these would help set a t_0 for relative delay and would improve the constraints.

4.3. Neutrinoless double beta decay

One of the most interesting questions in neutrino physics concerns the character of the neutrinos, i.e. whether these fermions are Majorana or Dirac particles. The necessity of performing sophisticated experiments to determine the Majorana nature of neutrinos lies in the V - A structure of weak interactions. This implies that the difference of Dirac and Majorana neutrinos is of order m_{ν}/E on the amplitude level, where m_{ν} is the neutrino mass and E the energy scale of the process. Indeed, all other processes in principle sensitive to the Majorana nature of light neutrinos, like Z decays in neutrino pairs or neutrino–antineutrino oscillations, are not suited to probe the Majorana nature. Another difference is given by the fact that for Dirac neutrinos the right-handed neutrinos are independent particles (in contrast to Majorana neutrinos, where they are related). Hence, these species would contribute to the relativistic number of degrees of freedom, see Section 4.4.1. However, the smallness of neutrino mass implies that they do not thermalize in the early Universe and thus contribute in negligible amounts.

4.3.1. General aspects

Neutrinoless double beta decay $(0\nu\beta\beta)$ is one of the most sensitive probes for physics beyond the Standard Model of Particle Physics. In this decay mode, two beta particles are emitted in the final state but no neutrino,

$$(Z, A) \to (Z+2, A) + 2e^{-}.$$
 (4.4)

Here, the atomic number *Z* changes by two units while the mass number *A* remains unchanged. Such a decay violates lepton number conservation, which is an accidental symmetry in the SM, by two units and would imply that the neutrino is a Majorana particle [341]. Equivalent decay modes in neutron-deficient nuclei are $0\nu\beta^+\beta^+$, $0\nu EC EC$ (double Electron Capture), and $0\nu\beta^+EC$. However, in $\beta^+\beta^+$ and β^+EC decays the *Q*-value is reduced by $4m_e$ and $2m_e$, respectively, which results in slower decay rates. The reduced *Q*-value, i.e., emitted energy, further limits the sensitivity of experiments since the background rate typically increases for decreasing energies (see, e.g., [342] for a review of *EC EC*, including the resonant option). Therefore, the decay mode presented in Eq. (4.4) is generally preferred in searches for lepton number violation.

An observation of $0\nu\beta\beta$ would have far-reaching implications for our understanding of the Universe: it would be the first observation of a fundamental particle with properties that are completely different from all other known fermions. Lepton number violation in weak decays could help explain the observed matter–antimatter imbalance in our Universe [343], as most ideas to suppress neutrino mass or explain the matter–antimatter asymmetry of the Universe predict lepton number violation, see Sections 8.3.1, 8.3.2 and 8.4.3. Furthermore, an observation of $0\nu\beta\beta$ could, depending on the underlying physics, allow the extraction of the effective neutrino mass $m_{\beta\beta}$ (see Eq. (4.3)) and has ramifications on particle physics and possibly cosmology.

Neutrinoless double beta decay can only occur in isotopes that undergo Standard-Model allowed $2\nu\beta\beta$ decay. This is a second-order weak process that can only occur if single- β decay is energetically forbidden or highly suppressed as in ⁴⁸Ca. Thirty-five $\beta\beta$ decay isotopes have been identified [346], of which \approx 10 are considered for $0\nu\beta\beta$ searches due to their availability and $\beta\beta$ endpoint energies above 2 MeV. The latter is essential for a potential signal-of-interest to lie above most naturally occurring backgrounds.

The arguably best-motivated scenario studied in the literature is the light-Majorana exchange mechanism (see, e.g., [344] and references therein). In this theoretical model the effective Majorana neutrino mass $m_{\beta\beta}$ can be extracted from the decay rate of the transition

$$\Gamma^{0\nu} = g_A^4 \, G_{0\nu} |M_{0\nu}|^2 \left(m_{\beta\beta} \right)^2, \tag{4.5}$$

where $G_{0\nu}$ is the phase-space factor which is calculated using Dirac wave functions [347,348] and g_A is the axial-vector coupling for free nucleons. The crucial nuclear matrix element (NME) is given by $M_{0\nu}$; it is calculated in various theoretical frameworks. Reviews of such frameworks and calculations of the associated NMEs are presented, e.g., in [345,349,350]. However, when comparing NMEs calculated in different frameworks their values vary by factors of a few depending on isotope and method. The situation is illustrated in Fig. 4.2 and discussed in detail in, e.g., [345]. The relatively large spread in values suggests that underlying models are incomplete and missing certain features. The discrepancy between different NMEs directly translates into a spread in limits on the effective neutrino mass extracted from experimental half-life limits making a direct comparison between experiments based on their reached mass limits problematic. Furthermore, following

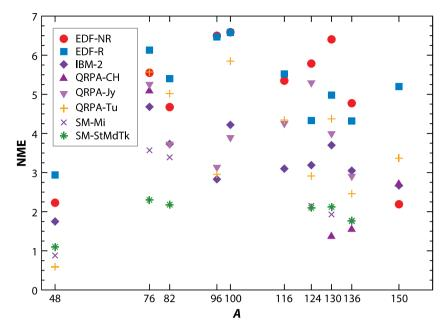


Fig. 4.2. Nuclear Matrix Elements (NMEs) calculated in different theoretical models for $0\nu\beta\beta$ isotopes under investigation by current experiments. For these calculations an unquenched $g_A = 1.27$ has been used. Figure reproduced from [344], original figure and references can be found in [345]. Abbreviations: EDF – energy-density functional; IBM – interacting boson model; QRPA – quasi-particle random-phase approximation; SM – Shell Model.

an observation of $0\nu\beta\beta$, the uncertainties in NMEs will limit the precision at which $m_{\beta\beta}$ can be known. However, with the increase in computational power and progress in nuclear theory, the situation is expected to improve. Especially recent progress in first-principle calculations in light- and medium-mass nuclei [351] offers an interesting novel approach to calculating $0\nu\beta\beta$ decay NMEs for all isotopes of interest. Increasingly helpful are also the approaches undertaken by the lattice community [352].

Another open question in nuclear theories describing $\beta\beta$ is whether the weak axial-vector coupling strength g_A is quenched as has been observed in β decays, or not. In the description of β and $2\nu\beta\beta$ decays, g_A is quenched by a factor q to calculate an *effective* value of g_A as $g_A^{eff} = q g_A^{free}$ in order to reproduce experimental values, with $g_A^{free} = 1.27$ being the free-nucleon axial-vector coupling measured in neutron beta decay. The quenching factor q significantly impacts the reach of experimental $0\nu\beta\beta$ searches as g_A enters Eq. (4.3) at the fourth power. The situation is discussed in detail in [353] and references therein. There are arguments that the quenching factor in $0\nu\beta\beta$, which has a larger momentum scale as β and $2\nu\beta\beta$ decays, is closer to 1.

4.3.2. Experimental aspects

In direct $0\nu\beta\beta$ searches, the energy of the emitted electrons is measured in calorimeter-type detectors. No neutrinos are emitted in the process and all energy is carried away by the two electrons. A positive $0\nu\beta\beta$ signal will manifest itself as a peak in the energy spectrum at the $\beta\beta$ decay endpoint energy $Q_{\beta\beta}$. The region of interest (ROI) where experiments search for an excess of events is chosen based on the detector energy resolution ΔE at $Q_{\beta\beta}$. The sensitivity of an experiment depends on the actual number of $0\nu\beta\beta$ events detected in this ROI. Background events in the ROI limit a detector sensitivity, which scales according to

$$T_{1/2}^{0\nu} \propto \begin{cases} a M \epsilon t & \text{with no background,} \\ a \epsilon \sqrt{\frac{M t}{B \Delta E}} & \text{with background.} \end{cases}$$
(4.6)

Here *M* is the mass of source deployed, *a* is the abundance of the $\beta\beta$ decaying isotope, *t* is the measuring time, ϵ is the detection efficiency, and *B* is the background index, which is typically quoted in events/keV/kg/yr in the ROI. The sensitivity in conventional counting experiments scales linearly with observation time *t* in an experiment with no background in the ROI, while it improves with $\sqrt{t/B}$ in experiments with background events in the ROI. However, in large monolithic detectors the spectrum is extracted by a simultaneous fit of the data in energy, event multiplicity, and event location within the detector volume. This approach studies the signal as a function of the depth within the detector [354]. As a result the background index is no longer a good measure of sensitivity in these detectors.

A worldwide search for $0\nu\beta\beta$ is ongoing in several isotopes. Groups are pursuing different detector technologies which are influenced by the isotope under investigation and its availability. Natural abundance and the ability to enrich an

Table 4.2

Comparison of current experimental limits of $0\nu\beta\beta$ searches in different isotopes. Limits are given at the 90% C.L. Fields with (–) indicate where values are not provided in the listed reference. $^{\circ}$ is the natTeO₂ exposure and † lists the complete xenon dissolved in scintillator. For comparison, the limit from the direct measurement of m_{β} is shown as well.

	Exposure	Sensitivity (×10 ²⁵ yr)	$T^{0\nu}_{1/2} \ (imes 10^{25} m yr)$	$m_{\beta\beta}$	Experiment
	$(kg \times yr)$			(eV)	
⁴⁸ Ca	13.5	1.8×10^{-3}	$> 5.8 \times 10^{-3}$	<3.5-22	ELEGANT VI [360]
	127.2	18	>18	<0.08-0.18	GERDA [355]
⁷⁶ Ge	26.0	4.8	>2.7	<0.20-0.43	Majorana Demonstrator [361]
⁸² Se	5.29	$5.0 imes 10^{-1}$	$>$ 3.5 \times 10 ⁻¹	<0.31-0.64	CUPID-0 [362]
⁹⁶ Zr	(-)	(-)	$>9.2 imes 10^{-4}$	<7.2-19.5	NEMO-3 [363]
¹⁰⁰ Mo	1.17	(-)	$> 1.5 \times 10^{-1}$	<0.31-0.54	CUPID-Mo [364]
¹¹⁶ Cd	(-)	(-)	$> 2.2 \times 10^{-2}$	<1.0-1.7	Aurora [365]
¹²⁸ Te	(-)	(-)	$> 1.1 \times 10^{-2}$	(-)	Arnaboldi et al. [366]
¹³⁰ Te	1038.4 ^{\circ}	2.8	>2.2	<0.09-0.31	CUORE [367]
¹³⁶ Xe	504^{\dagger}	5.6	>10.7	<0.06-0.17	KamLAND-Zen [303]
AC	234.1	5.0	>3.5	<0.09-0.29	EXO-200 [368]
¹⁵⁰ Nd	0.19	(-)	$> 2.0 \times 10^{-3}$	<1.6-5.3	NEMO-3 [369]
³ H	β -endpoint meas	surement		$m_{eta} < 0.8$	KATRIN [304]

isotope are crucial factors in the selection of the target isotope, along with achievable background levels and energy resolution. While there is no obvious isotope of choice to search for $0\nu\beta\beta$, experiments aim to maximize their discovery potential by optimizing the parameters in Eq. (4.6). Current experiments typically reach half-life sensitivities on the order of $10^{25} - 10^{26}$ years depending on the isotope under investigation as well as the detection technology (see Table 4.2). The most stringent limits on $T_{1/2}^{0\nu}$ are 1.8×10^{26} years [355] and 1.1×10^{26} years [303] in ⁷⁶Ge and ¹³⁶Xe, respectively, translating into limits on the effective Majorana neutrino mass of 0.07–0.16 eV (⁷⁶Ge) and 0.06–0.17 eV (¹³⁶Xe). The global limit as well as parameter space disfavored by $\beta\beta$ experiments is shown in Fig. 4.1. In the parametrization of $m_{\beta\beta}$ versus lightest mass *m*, current experiments exclude the degenerate region. Planned upgrades to current experiments, such as SNO+ Phase I, SuperNEMO, LEGEND-200 and KamLAND-Zen800, aim to probe into the horizontal parameter band of the inverted ordering in Fig. 4.1. However, in order to completely probe the parameter space allowed in the inverted ordering, next-generation detectors with sensitivities close to or exceeding 10^{28} years are required. Several experiments are being prepared in order to probe the parameter space allowed in the inverted ordering including LEGEND-1000 (⁷⁶Ge), CUPID (¹⁰⁰Mo), AMORE (¹⁰⁰Mo), SNO+ Phase II (¹³⁰Te), JUNO (¹³⁶Xe), KamLAND2-Zen (¹³⁶Xe), nEXO (¹³⁶Xe), NEXT HD (¹³⁶Xe), and PANDAX 1k (¹³⁶Xe).

Future multi-ton dark matter direct detection experiments using xenon as target material automatically contain a considerable amount of ¹³⁶Xe (natural isotopic abundance $\approx 8.9\%$), which allows for $0\nu\beta\beta$ searches with predicted sensitivities on the order of 10^{26} years (LUX [356] and PandaX [357]) to 10^{27} years (DARWIN [358]). This is one of the interesting connections of dark matter and neutrino experiments. However, it should be pointed out that the latter experiments are designed to maximize the sensitivity to dark matter interactions. These experiments focus on reducing backgrounds that would mimic dark matter interactions. Thus, the predicted $0\nu\beta\beta$ half life sensitivity is less than that of next-generation $\beta\beta$ decay experiments, e.g., DARWIN deploying 50 tons of natural xenon has a predicted sensitivity of 2.4×10^{27} years [358], while the projected sensitivity of nEXO deploying 5 tons of xenon enriched in ¹³⁶Xe is 9.2×10^{27} years (90% C.L.) [354]. In addition, the timescale to deploy DARWIN is different from next-generation $\beta\beta$ decay experiments, which are anticipated to start construction within the next years. While the most sensitive next-generation experiments will probe the complete parameter space allowed in the inverted mass ordering, they will also explore a large fraction of the parameter space in a normal mass ordering scenario. In [359] the discovery probabilities of several experiments are calculated for both mass orderings. The authors predict a discovery probability of more than 50–60% for normal ordering and searches in the isotopes ⁷⁶Ge (LEGEND-1000), ¹³⁰Te, and ¹³⁶Xe (nEXO). The predicted discovery potential for inverted ordering is more than 80% in the aforementioned isotopes.

Neutrinoless double beta decay experiments are inherently difficult. Backgrounds must be reduced as much as possible and irreducible backgrounds must be thoroughly studied and understood. While the sensitivity of an experiment improves with increased energy resolution, energy alone will not be sufficient in next-generation experiments to claim a discovery. It will be crucial to also demonstrate that the observed signal at $Q_{\beta\beta}$ is inconsistent with observed backgrounds. At least two experiments are required to unambiguously demonstrate observation of $0\nu\beta\beta$ and several technological developments should be pursued in parallel by the global community. While current and next-generation experiments are focusing on maximizing their discovery potential, tracking calorimeters are required to study the underlying physical principles driving $0\nu\beta\beta$ once an observation has been made.

The purity and low background rates of double beta decay experiments also allow to search for a variety of exotic processes, including axions, Majorons, low mass dark matter, exotic nuclear decay or electron decay [370]. Also precision studies of $2\nu\beta\beta$ are sensitive to new physics [371–373].

The projected final sensitivity of next generation experiments is $10^{27} - 10^{28}$ years. Depending on isotope and selected NME this sensitivity calculates to effective Majorana neutrino masses ranging from $m_{\beta\beta} \approx 5 - 20$ meV. Experiments will reach their final sensitivity in the second half of the decade 2030 – 2040. However, despite the discovery potential of next generation experiments, even larger multi-tonnes detectors and technological breakthroughs (see Section 7.2) may be required to observe $0\nu\beta\beta$ in less favorable scenarios. These experiments should aim for sensitivities of $m_{\beta\beta} \approx 1$ meV, as discussed, e.g., in [374,375].

4.4. Cosmology

Cosmology provides one of the most promising avenues to constrain the sum of the neutrino masses in the next decade, thanks to the impact of neutrinos on cosmological observables. Massive neutrinos alter the expansion history of the Universe in a peculiar way. At early times, they are relativistic and contribute as a radiation term. They later become non-relativistic, at a redshift that depends on their mass, and they contribute to the Universe expansion as a hot dark matter component. The most notable feature of massive neutrinos, however, is the imprint they leave on the evolution of matter perturbation at late times. On scales smaller than their free-streaming length, a size comparable to the particle horizon at the epoch when the neutrinos become non-relativistic, the large thermal velocities of neutrinos prevent them from falling into the gravitational potential wells of overdensities. The growth of matter perturbations is therefore suppressed and matter clustering exhibits a step-like power suppression proportionally to the sum of the neutrino masses. On larger scales, in contrast, neutrinos cluster just like cold dark matter would. This distinctive imprint allows cosmological probes to constrain the sum of the neutrino masses, in particular when combining information from large and small scales. Hence, cosmic microwave background (CMB) data used jointly with large-scale structure (LSS) data offer a unique approach on the sum of the neutrino masses. Current cosmological observations already provide the tightest bounds on $\sum m_{\nu}$ and next-generation surveys are aiming at moving from upper bounds to the first clear measurement of $\sum m_{\nu}$.

As the upper bounds are now approaching the 0.1 eV mass range, thus strongly disfavoring quasi-degenerate neutrinos [376], it could seem relevant to account for neutrino mass hierarchies allowed by neutrino oscillation results [291]. As mentioned in Section 4.1, three different mass hierarchy scenarios can be considered: the normal hierarchy, the inverted hierarchy, and the degenerate case where the three neutrino species equally share the total mass $\sum m_{\nu}$. It has been shown that the amplitude of the matter power spectrum shifts by 0.2% at most between these three cases [377], below the level of sensitivity of current and next-generation experiments. Massive neutrinos have a larger impact on smaller scales. These are probed with Lyman- α forest flux power-spectrum measurements, where the various mass-hierarchy scenarios produce even smaller differences [378]. Neutrino hierarchy can therefore be neglected in cosmological studies, and assuming that cosmology only constraints $\sum m_{\nu}$ is a good approximation.

4.4.1. Main experimental approaches to constrain $\sum m_{\nu}$

Promising experimental approaches to a detection of $\sum m_{\nu}$ in the next decade are summarized below (from [379,380]). Most current bounds are obtained by allowing for massive neutrinos on top of the six-parameter Λ CDM model parameterized by the densities in baryons ω_b and in cold dark matter ω_c , the angular scale of the sound horizon at electron–proton recombination θ_s , the amplitude A_s and scalar index n_s of primordial fluctuations, and the redshift of reionization z_{reio} . We discuss more general models in Section 4.4.2.

CMB alone: CMB alone is not an ideal probe of neutrino masses since all three neutrino flavors are still relativistic at the time of neutrino decoupling. Including polarization information, notably on small scales, in addition to temperature helps in tightening the constraints. Current 95% C.L. upper bounds on $\sum m_{\nu}$ are in the 0.26–0.54 eV range depending on the actual choice of CMB data set [305].

CMB lensing: CMB photons are deflected by intervening structures. The deflection angle is proportional to the integrated distribution of matter along the line of sight. CMB lensing is thus probing scales in the quasi-linear regime, where structure growth is still linear and easier to model than for smaller scales where one needs to resort to higher-order perturbation theory or numerical simulations. Crucial information lies in large angular scale *E*-mode polarization data, which today constraint the sum of the neutrino masses at the level of $\sum m_{\nu} < 0.24 \text{ eV}$ [305].

Galaxy clustering: Galaxies reside in massive halos and can therefore probe the scale-dependent impact of neutrinos on structure formation [381]. Galaxy surveys measure clustering at smaller redshifts than achievable with CMB lensing, making these two approaches highly complementary. Combined, CMB lensing and galaxy clustering tighten the limit to $\sum m_{\nu} < 0.12 \text{ eV}$ [305]. A complementary approach is to consider the combination of galaxy clustering, type IA supernaovae and CMB temperature and polarization data, which pushes the limit to $\sum m_{\nu} < 0.09 \text{ eV}$ [382]. To fully benefit from next-generation LSS spectroscopic surveys, however, we must improve our modeling of the effect of neutrinos on non-linear scales with dedicated *N*-body simulations.

Cluster counts: Massive neutrinos impact the abundance and properties of dark matter halos, well correlated with massive clusters. Cluster counts as a function of mass and redshift can therefore constrain $\sum m_{\nu}$ [383]. The main drawback

of this approach is due to the complex nature of clusters. The uncertain halo mass function prevents this method from being competitive today. If systematics can be reduced, however, it provides an independent handle on neutrino mass.

Lyman- α **forest:** The absorption of the light from background quasars by intervening hydrogen produces a characteristic absorption feature in quasar spectra, dubbed Lyman- α forest. It carries unique information on small scales, where the matter power spectrum is maximally suppressed by massive neutrinos. Combined with CMB temperature and polarization data, this method currently provides one of the most stringent upper bounds, $\sum m_{\nu} < 0.11 \text{ eV}$ [384], although tightening it further with similar data is a challenge because of the extensive hydrodynamical simulations that are required for a proper modeling of the intergalactic medium. The tightest limit to date, $\sum m_{\nu} < 0.09 \text{ eV}$, is obtained when considering in addition CMB lensing and galaxy clustering data [384].

4.4.2. Parameter degeneracies

The sum of the neutrino masses has non-trivial correlations with several of the parameters describing the cosmological model, even in the simple Λ CDM scenario. The main correlation is between $\sum m_{\nu}$ and the optical depth of reionization τ (or equivalently the redshift of reionization, assuming quasi-instantaneous reionization). It affects all results derived from a combination of CMB and LSS data, since the constraint relies upon a measurement of the primordial fluctuation amplitude A_s in order to infer the power suppression induced by massive neutrinos. Because CMB surveys constrain $A_s e^{-2\tau}$, the improved determination of τ that next-generation surveys will provide, thanks to a better measurement of large-scale *E*-modes, is crucial. Given current sensitivity on the optical depth $\sigma(\tau) = 0.007$ from the Planck CMB data [305], an optimal combination of next-generation CMB and LSS measurements can potentially reach a 4σ detection of neutrino mass, assuming minimal normal mass ordering, with $\sigma(\sum m_{\nu}) \sim 15$ meV.

Another source of uncertainty is the degeneracy between $\sum m_{\nu}$ and parameters that govern the evolution of the Universe. The best example is the dark energy equation-of-state parameter w. Except for early dark-energy models, most extensions to Λ CDM can be parameterized as $w = w_0 + (1 - a)w_a$, where a is the scale factor, related to redshift by a = 1/(1+z). Because most of the effect of dark energy occurs at small redshift, LSS data and tomographic measurements, both relevant in the 0 < z < 3 redshift range in particular, will help in disentangling the effects of $\sum m_{\nu}$ and w(z). Varying dark energy is expected to loosen the determination of $\sum m_{\nu}$ by a factor about 1.5 to 2.0. For exotic modifications of cosmology or general relativity it is often not known yet how the neutrino mass limits would change.

The degeneracy between $\sum m_{\nu}$ and the effective number of relativistic species N_{eff} has long been a source of concern. With the advent of the Planck survey, however, this issue is now solved [305]. With Planck data alone, N_{eff} is constrained to $N_{\text{eff}} = 2.92 \pm 0.37$, in agreement with the standard model prediction $N_{\text{eff}} = 3.044$ [385–387]. Including lensing and BAO measurements only slightly modifies the limit to $N_{\text{eff}} = 2.99 \pm 0.34$. Allowing for N_{eff} to float at the same time as the sum of the neutrino masses does not alter the determination of $\sum m_{\nu}$ by more than a few percent, and the combined result is very close to the one on either N_{eff} or $\sum m_{\nu}$ alone. Big Bang Nucleosynthesis (BBN), the generation of light elements in the early Universe, is also sensitive to the number of relativistic species [388]. Current constraints from are in the $N_{\text{eff}} = 3-4$ range, and thus consistent with values obtained from late-Universe observables.

We should note that besides degeneracies, also new physics related in particular to neutrinos can modify limits on their mass. Examples are neutrino decay [389,390] or exotic scenarios in which neutrino mass varies with time [391].

4.4.3. Upcoming and proposed experiments

The next decade is rich in surveys aiming at unveiling the nature of dark energy. These same projects will provide the ingredients to obtain a detection of $\sum m_{\nu}$ at a 3 to 4σ level.

On the LSS side, we highlight three main surveys. The Dark Energy Spectroscopic Instrument (DESI) will measure BAO over at sub-percent-level precision out to z = 1.85, providing unique data on galaxy clustering at low redshift [392,393]. DESI began operations in December 2020 and is expected to run its main survey from mid 2021 to mid 2026. It is the first survey running that should reach this precision. The Euclid satellite, with a launch scheduled for 2022, is designed to provide 1% accuracy on galaxy clustering and weak shear observables.

On the CMB side, the LiteBIRD experiment, currently in phase A, will provide large-scale polarization information [394]. The ground-based CMB-S4 project, with a smaller sky coverage but a much better resolution than LiteBIRD, should reach an unprecedented sensitivity to CMB lensing [395]. Other projects, more ambitious but less advanced in the approval process, are already under discussion. This is the case for projects like the CORE-M5 satellite project that would reach both goals (polarization and lensing) at once [396]. None of those projects has been approved yet.

4.5. Theoretical interpretation and complementarity of approaches

A direct comparison of the experimental observables is shown in Fig. 4.3 together with the corresponding bounds on the respective quantities (gray-shaded regions). If a signal is found, it will lead to a fit region in this parameter space which can be directly inferred from the observables. In the standard picture (effective light Majorana neutrino masses and self-consistent measurements) the fit has to lie within the colored regions; see discussion below. Currently the strongest bound on neutrino mass comes from cosmology, with a sensitivity close to be able to rule out the inverted mass ordering. Here we highlight the complementarity of the different approaches, especially pointing out that the cosmological measurements need to be confirmed by direct tests of neutrino mass.

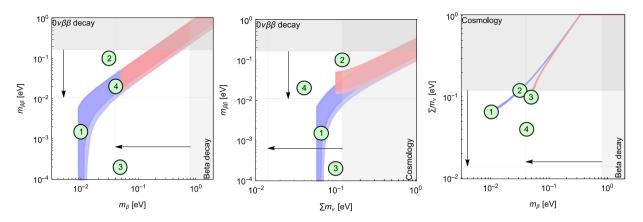


Fig. 4.3. Correlations between experimentally observable combinations of neutrino mass in $0\nu\beta\beta |m_{ee}|$, beta decay m_{β} , and cosmology $\sum m_{\nu}$. Darkcolored shadings refer to the uncertainties of the Majorana phases only, whereas light colored shadings include the current oscillation parameter uncertainties; see Fig. 4.1 for references and descriptions of bounds. Future projected exemplary bounds are indicated with arrows and taken from nEXO [354] (90% C.L., one middle case of nuclear matrix element, 10 years), Project 8 [323] (90% C.L., phase IV), and an optimal combination of next-generation CMB and LSS surveys [379] (95% C.L.) for $0\nu\beta\beta$, beta decay, and cosmology, respectively. The different scenarios corresponding to the marked disks are discussed in the main text.

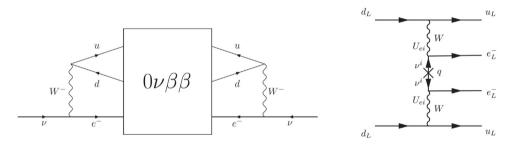


Fig. 4.4. Left panel: Black box theorem, illustrated. The existence of a (lepton number) effective operator leading to $0\nu\beta\beta$ implies loop-generated Majorana neutrino masses from this diagram. Right panel: the standard mass mechanism for Majorana neutrino masses leads to $0\nu\beta\beta$ decay; it is one possible decomposition of the effective operator in Eq. (4.7). *Source:* Figures taken from Refs. [397,398].

As far as neutrinoless double beta decay is concerned, its measurement is mainly driven by the question about the nature of neutrino mass and whether lepton number is violated, see Section 8.3.1 for a detailed discussion. In this respect, the interpretation of the decay in terms of neutrino mass is less straightforward than suggested so far. The observation of $0\nu\beta\beta$ decay can be interpreted in terms of an effective lepton-number-violating operator of dimension nine

$$\mathcal{O} \propto \bar{u}\bar{u} \, dd \, \bar{e}\bar{e}$$
,

(4.7)

whose completion (fundamental theory) at high energies is a priori unknown.

It has been demonstrated that this operator always implies Majorana neutrino masses ("black box theorem" [341]), generated by the diagram shown in the left panel of Fig. 4.4 by inserting Eq. (4.7) into the box. However, as discussed in Ref. [399], this four-loop black-box diagram itself generates radiatively only mass terms which are many orders of magnitude too small to explain neutrino masses, which means that translating an observed rate of neutrinoless double beta decay into neutrino mass would then be potentially misleading.

On the other hand, if the neutrinos are Majorana particles, the diagram in the right panel of Fig. 4.4 will inevitably lead to $0\nu\beta\beta$ decay (if there are no cancellations from the Majorana phases). The standard interpretations of $0\nu\beta\beta$ decay in terms of neutrino mass typically rely on the assumption of its *exclusiveness* driving it, meaning that this diagram is the leading contribution to Eq. (4.7).

So what other mechanisms could lead to $0\nu\beta\beta$ decay, i.e., the operator in Eq. (4.7)? For example, a systematic analysis has been performed in Ref. [397], where all tree-level decompositions (fundamental theories) leading to Eq. (4.7) have been identified.⁷ While more than ten options have been discussed in well-motivated models in the literature before (such as *R*-parity violating SUSY, left-right-symmetric, and leptoquark models), even more possibilities exist; some of these may be tested at the LHC [400]. The fact that lepton-number-violating TeV-scale physics is currently testable can

⁷ Note that BSM loop contributions may also have a larger contribution to $0\nu\beta\beta$ decay than Fig. 4.4, left panel.

be understood by the simple estimate of the $0\nu\beta\beta$ amplitude being $\propto G_F^2 m_{\beta\beta}/q^2$, with $q^2 \simeq (100 \text{ MeV})^2$ the energy scale of the process (virtual neutrino momentum). For heavy particle exchange at energy scales Λ much higher, the amplitude of the d = 9 operator-induced transition must be proportional to $G_F^2 v^4 / \Lambda^5$. This numerically corresponds to the $0\nu\beta\beta$ amplitude order of magnitude-wise for $\Lambda = \mathcal{O}(\text{TeV})$, which is in the range currently getting testable by the LHC. Note that realistic extensions of the Standard Model typically have several possible diagrams for $0\nu\beta\beta$, left-right symmetric theories being one example [398]. In this sense, searches for $0\nu\beta\beta$ provide constraints on a large number of models and parameters. Moreover, TeV-scale lepton number violation has dramatic consequences for leptogenesis, as any lepton asymmetry generated at high energies is washed out by such interactions in the early Universe [401,402].

All possibilities (including the standard mass mechanism) leading to $0\nu\beta\beta$ decay have in common that they require new fields and lepton number violation, i.e., physics beyond the Standard Model. As a consequence, while the discovery of $0\nu\beta\beta$ decay will imply the discovery of physics beyond the Standard Model, the interpretation in terms of neutrino mass is only one (arguably the best-motivated) possibility. Only the combination with other direct and indirect mass measurements will reveal a self-consistent picture, which means that the detected neutrino mass is compatible with the colored regions in Fig. 4.3 to establish credibility in the Majorana mass mechanism.

We highlight the importance of different complementary approaches to measure neutrino mass in Fig. 4.3, where also selected experimental bounds of future potential experiments are shown for illustration (arrows), and we assume for this discussion that the discovery reach is similar. In all cases, in principle, the inverted mass ordering can be excluded with a high enough sensitivity in the future. Several exemplary scenarios are depicted, see marked disks in the different panels:

- 1. **Majorana neutrinos with normal hierarchy and small** $0\nu\beta\beta$ mass. Neutrino mass is probably found by cosmology; the $0\nu\beta\beta$ lifetime is too long to be measured because of cancellations from the Majorana phases.
- 2. **Non-standard** $0\nu\beta\beta$ **signal, normal ordering.** Will lead to an inconsistency between cosmological neutrino mass measurement and $0\nu\beta\beta$ (middle panel), whereas the scenario is consistent with the colored region in the right panel (beta decay-cosmology). Points towards discovery of new physics driving $0\nu\beta\beta$.
- 3. **Dirac neutrino masses with inverted hierarchy.** No signal in $0\nu\beta\beta$, consistent measurement between cosmology and beta decay (right panel). Here the Dirac nature of neutrino mass can be inferred, as Majorana neutrinos would be seen in $0\nu\beta\beta$.
- 4. **Majorana neutrinos, unknown systematics in cosmology, normal ordering.** Here the scenario leads to a consistent result between $0\nu\beta\beta$ and beta decay (left panel), whereas the cosmology result does not match (other panels). This would point to non-standard cosmology beyond Λ CDM.

From these examples it is clear that different complementary techniques are needed to probe the absolute mass scale of the neutrinos and the nature of neutrino mass, as the most important discoveries will be made by inconsistencies in these measurements. In most of the above chosen examples (except for example 1) two of the techniques produce a consistent result, whereas one measurement is in contradiction. Without a "tie-breaker", it will not be possible to identify the origin of such an inconsistency. While cosmological tests of neutrino mass appear to have extremely good sensitivity, the direct test of neutrino mass and $0v\beta\beta$ decay provide a straightforward path to neutrino mass and its nature. Finally, note that the case of one massless neutrino can be falsified by future experiments.

In summary, the determination of neutrino mass from neutrinoless double beta decay relies on the assumption of Majorana neutrinos and the dominance of the diagram in which those are mediating the decay. The neutrino mass from cosmology depends on the validity of the underlying model. Direct searches are the most model-independent way to determine neutrino mass. All methods need to be pursued. Consistency of different measurements would be a spectacular confirmation of the standard neutrino paradigm, whereas inconsistencies may have dramatic consequences for particle physics or cosmology.

4.6. Neutrino mass: Summary

Tests of the absolute neutrino mass scale and the nature of neutrino mass are currently being pursued by three avenues: kinematic measurements, neutrinoless double beta decay experiments, and cosmological measurements. These approaches are complementary in the sense of testing different combinations of neutrino mass eigenstates depending on the parameter space they can access. Kinematic measurements are the most direct test of neutrino mass regardless of its nature; however, testing very small mass scales is challenging and requires detectors with sub-eV energy resolution. Neutrinoless double beta decay experiments are searching for lepton-number violation in weak interactions to determine whether neutrinos are so-called Majorana particles, i.e., their own antiparticles. An observation of this decay may test the absolute scale of the neutrino masses and the nature of the neutrino mass term. Nuclear matrix element uncertainties affect the translation of lifetime into neutrino mass, which implies that measurements with different isotopes are required. Cosmological tests of neutrino mass currently provide the most stringent bounds on neutrino mass; the extraction depends on astrophysical and cosmological models and is sensitive to different types of systematics and parameter degeneracies. Establishing a self-consistent picture of neutrino mass will therefore require all three techniques.

Significant progress has been achieved in improving current experiments and the development of next generation experiments. Kinematic measurements are at the verge of pushing the sensitivity below 1 eV with the goal of achieving sub-100-meV sensitivities. Current neutrinoless double beta decay experiments reach halflife limits of $10^{25} - 10^{26}$ years

which convert to limits on the effective Majorana neutrino mass on the order of 100s meV, depending on isotope and nuclear matrix element. Next generation experiments are being developed with the goal of reaching sensitivities of 10²⁸ years or down to the few-meV level in mass space. Neutrinoless double beta decay and kinematic measurements are extremely challenging experiments. However, the community has been developing technological solutions to push sensitivities beyond the 100-meV level. Over the next 10–15 years experiments will probe the complete parameter space of the inverted mass ordering and a large fraction of the parameter space in a normal ordering scenario. On a similar time scale, limits from cosmology are expected to reach sensitivities in which a measurement is guaranteed, if our standard theories on neutrinos and cosmology are correct.

5. Neutrino interactions

5.1. Introduction

Neutrino interactions span a very wide energy range, from elastic scattering of very low energy neutrinos off electrons, nucleons, and nuclei, which can become a significant background for dark matter searches, to ultra-high energy neutrinos which can scatter off cosmic microwave background neutrinos. It is a very rich field of study and there are several distinct kinematic regions, defined by energy thresholds and resolving power. Based on this, the various processes are classified as:

- **Coherent elastic neutrino-nucleus scattering:** This process was recently observed experimentally and can occur at any energy but dominates at lower energies. Its hallmark is the detection of a very low energy nuclear recoil. See Section 5.4.7.
- **Elastic scattering from atomic electrons:** Such processes have a much smaller but more well-known cross section than that for scattering off nucleons or nuclei, hence are commonly used as a standard candle for neutrino flux determinations and/or BSM searches. See Section 5.2.
- **Scattering from individual nucleons:** Neutrinos can also scatter off individual nucleons, either elastically, quasielastically, or leading to the production of a resonant state. There are multiple processes possible with numerous final state topologies. See Section 5.3.
- Scattering from partons: Such deep inelastic scattering (DIS) processes begin to dominate when the momentum transfer Q reaches the strong interaction scale $\lambda \simeq 300$ MeV.

These neutrino cross sections generally scale with lab energy as:

$$\sigma(E_{\nu}) \propto \frac{S_{CM}}{(M_{W/Z}^2 \pm Q^2)^2},$$
(5.1)

where s_{CM} is the center-of-mass energy squared ($\sim 2 mE_{\nu}$ if the target mass is neglected, where *m* the mass of the target, E_{ν} is the neutrino energy), $M_{W/Z}$ is the mass of the exchanged boson, and Q^2 is the momentum-transfer squared. The \pm corresponds to *t*-channel scattering and *s*-channel annihilation. For $|Q| \ll M_W$, the cross section grows with energy but at very high energies it falls as $|Q^2|$ grows. Fig. 5.1 illustrates the charged current (CC) inclusive neutrino cross section (σ_{CC}/E_{ν}) as a function of neutrino energy E_{ν} [278]. It should be noted that at the very highest energies (not shown), neutrino absorption by the cosmic neutrino background via the process $\nu + \overline{\nu} \rightarrow Z$ is possible. See [403] for a discussion of the relevant energy scale $\sim 10^{12}$ GeV (depending on the neutrino masses), where these effects become important.

5.1.1. Electron, muon and tau neutrinos

c

Electron-type neutrinos are mainly produced in nuclear beta decay in reactors, in the Earth's core, and in fusion reactions in the Sun, while most accelerator neutrino beams originate from light meson decays and are produced as muon neutrinos. Neutrino mixing effects lead to transformations between species but our ability to tag flavor depends on the presence of a charged-current neutrino interaction where the charged lepton in the final state can be identified. This leads to limitations on detectability due to leptonic mass thresholds. For the simplest charged current scattering process $\nu_{\ell} + n \rightarrow \ell^- + p$, the requirement that the center-of-mass energy squared accommodate the final state particles,

$$s = (m_{\ell} + m_{p})^{2}$$

$$(m^{2} - m^{2}) + m^{2} + 2m_{\mu}m_{\ell}$$
(5.2)

$$E_{\nu} \ge \frac{(m_p - m_n) + m_{\ell} + 2m_p m_{\ell}}{2m_n},$$
(5.3)

leads to an energy threshold of ~100 MeV for muon-neutrino interactions and ~3.5 GeV for tau neutrinos. Due to these thresholds, only electron–neutrino appearance can be detected in solar and reactor experiments. Appropriate oscillation lengths for detecting the transformations of muon and tau neutrinos are therefore higher, with $L \ge 50-100$ km necessary to reach an oscillation minimum. Despite the difficulties imposed by the high energy threshold, DONUT was the first experiment to observe tau neutrinos [404] and more recently, the OPERA collaboration [405] reported their final results on the appearance of 10 tau neutrinos in a muon-neutrino beam with energies ranging from 5 to 30 GeV in 2018. Very

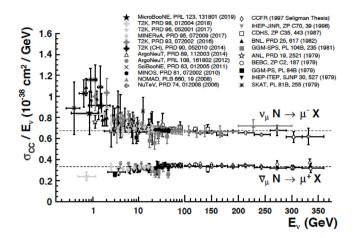


Fig. 5.1. Neutrino inclusive cross sections scaled by neutrino energy from [278]. Quasi-elastic processes dominate at very low energies while partonic processes take over at higher energies.

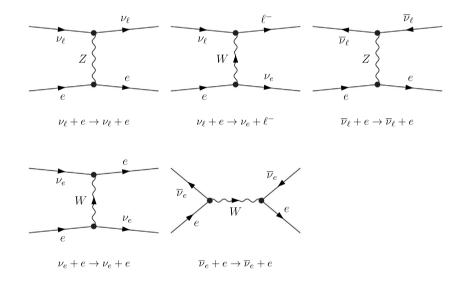


Fig. 5.2. Feynman diagrams for neutrino electron scattering. The top row shows diagrams that are possible (although possibly kinematically not allowed) for all neutrino species while the bottom row shows the different diagrams for electron neutrinos and antineutrinos that lead to differential matter effects.

high-energy astrophysical tau-neutrino interactions are detectable in the IceCube experiment [136] as extended cascade from the neutrino scatter and subsequent decay of the tau lepton. Tau-neutrino interactions and oscillations remain, however, a largely unexplored topic for future experiments.

We begin our discussion of neutrino cross sections with the cross sections for scattering off free electrons (Section 5.2), then free nucleons (Section 5.3), followed by the complications that arise due to nuclear effects (Section 5.4).

5.2. Scattering from atomic electrons

All flavors of neutrinos can interact with atomic electrons via neutral current interactions, while electron neutrinos have additional charged current diagrams (shown in Fig. 5.2) which lead to matter effects when neutrinos traverse dense media. This leads to the matter effects observed in neutrino mixing as discussed in Section 3.

With the advent of high intensity neutrino beams such as the Fermilab NuMI beam, event rates for the process $\nu_{\mu} + e^- \rightarrow \nu_{\mu} + e^-$ are now high enough to provide a statistically significant standard candle based solely on this pure electroweak process. As an example, the MINER ν A experiment recently reported a measurement of this process in the 1–20 GeV region which resulted in a cross section measurement with 3% accuracy and considerable improvement in the neutrino flux prediction for the experiment [406].

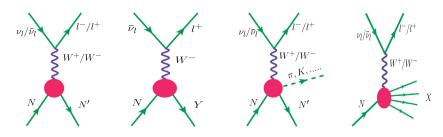


Fig. 5.3. Feynman diagrams representing (from left to right) (a) QE, (b) CC meson, (c) CC pion and kaon production, and (d) DIS processes. In the case of NC-induced processes, the final state lepton $\ell^-(\ell^+)$ and exchange boson W^{\pm} are replaced by $\nu_{\ell}(\bar{\nu}_{\ell})$ and Z, respectively.

5.3. Neutrino interactions with nucleons

Due to the need for higher event statistics, modern neutrino experiments use heavier nuclear targets (C, O, Ar, Fe), although there are historical low-statistics data on hydrogen and deuterium [278] that provide information on single nucleon interactions. Interactions on heavy nuclei then combine the physics of single nucleon interactions with nuclear effects that will be discussed in Section 5.4.

Neutrinos and antineutrinos interact with free nucleons through the following processes induced by charged currents (CC) and neutral currents (NC):

• Quasi-elastic (QE) and elastic scattering: Neutrinos and antineutrinos (where $\ell = e, \mu, \tau$), interact with a nucleon through:

$$\nu_{\ell}/\bar{\nu}_{\ell}(k) + N(p) \longrightarrow \ell^{-}/\ell^{+}(k') + N'(p'), \qquad N, N' = n, p \text{ (CC)}, \tag{5.4}$$

and
$$\nu_{\ell}/\bar{\nu}_{\ell}(k) + N(p) \longrightarrow \nu_{\ell}/\bar{\nu}_{\ell}(k') + N(p')$$
 (NC), (5.5)

leading to a nucleon final state in the $\Delta S = 0$ sector (see Fig. 5.3a). In the strangeness sector, meson final states are possible. Such reactions are constrained by the $\Delta S = \Delta Q$ and flavor-changing neutral current rules leading to CC reactions induced by antineutrinos (Fig. 5.3b), i.e.:

$$\bar{\nu}_{\ell}(k) + N(p) \longrightarrow \ell^{+}(k') + Y(p'), \qquad \qquad Y = \Lambda, \Sigma^{0}, \Sigma^{-}.$$
(5.6)

In each case, the quantities in parentheses represent the four momenta of the corresponding particles.

- Inelastic scattering (IE): In CC and NC inelastic processes, single (Fig. 5.3c) and multiple mesons are produced in the reactions subject to the absence of flavor-changing neutral currents. A list of such reactions is given in Table 5.1.
- Deep inelastic scattering (DIS): CC and NC DIS processes (Fig. 5.3d) are represented by the same reactions as in Eq. (5.6) except with the replacement that N, N' are now instead a jet of hadrons rather than a single nucleon in the final state.

We will next go into more detail on each of these possible nucleon-level scattering processes.

5.3.1. Quasi-elastic scattering

Quasi-elastic scattering events are commonly used in the analysis of accelerator-based and atmospheric neutrino oscillation measurements. The transition matrix element for such processes as given in Eqs. (5.4)-(5.6), can be simply written as

$$\mathcal{M} = a \frac{G_F}{\sqrt{2}} \left[\bar{u}(k')\gamma_{\mu}(1\pm\gamma_5)u(k) \right] \left[\bar{u}(p')\left(V^{\mu} - A^{\mu}\right)u(p) \right],$$
(5.7)

where the Cabibbo angle θ_C enters through factors $a = \cos \theta_C (\sin \theta_C)$ in the strangeness conserving (changing) processes, and

$$\begin{split} \bar{u}(p')V^{\mu}u(p) &= \bar{u}(p') \left[\gamma^{\mu}f_{1}^{NB}(Q^{2}) + i\sigma^{\mu\nu}\frac{q_{\nu}}{M+M_{B}}f_{2}^{NB}(Q^{2}) \right. \\ &+ \frac{2 q^{\mu}}{M+M_{B}}f_{3}^{NB}(Q^{2}) \right] u(p), \\ \bar{u}(p')A^{\mu}u(p) &= \bar{u}(p') \left[\gamma^{\mu}\gamma_{5}g_{1}^{NB}(Q^{2}) + i\sigma^{\mu\nu}\frac{q_{\nu}}{M+M_{B}}\gamma_{5}g_{2}^{NB}(Q^{2}) \right. \\ &+ \frac{2 q^{\mu}}{M+M_{B}}g_{3}^{NB}(Q^{2})\gamma_{5} \right] u(p), \end{split}$$
(5.8)

Table 5.1

Charged- and neutral-current-induced inelastic processes. Here N, N' represent proton and neutron, $Y = \Lambda, \Sigma$ represents the hyperons, $K = K^+, K^0$ represents the kaons, $\overline{K} = K^-, \overline{K}^0$ represents the antikaons and $\ell = e, \mu$ represents the leptons.

S. No.	CC induced $\nu(\bar{\nu})$ reactions	NC induced $v(\bar{v})$ reactions
1.	$ u_\ell(ar u_\ell) + N \longrightarrow \ell^-(\ell^+) + N' + \pi$	$\nu_{\ell}(\bar{\nu}_{\ell}) + N \longrightarrow \nu_{\ell}(\bar{\nu_{\ell}}) + N' + \pi$
2.	$\nu_{\ell}(\bar{\nu}_{\ell}) + N \longrightarrow \ell^{-}(\ell^{+}) + N' + n\pi$	$ u_{\ell}(\bar{\nu}_{\ell}) + N \longrightarrow \nu_{\ell}(\bar{\nu}_{\ell}) + N' + n\pi $
3.	$ u_\ell(ar u_\ell) + N \longrightarrow \ell^-(\ell^+) + N' + \eta$	$ u_\ell(ar u_\ell) + N \longrightarrow u_\ell(ar u_\ell) + N' + \eta$
4.	$\nu_{\ell}(\bar{\nu}_{\ell}) + N \longrightarrow \ell^{-}(\ell^{+}) + Y + K$	$\nu_l(\bar{\nu}_\ell) + N \longrightarrow \nu_\ell(\bar{\nu}_\ell) + Y + K$
5.	$ u_{\ell}(\bar{\nu}_{\ell}) + N \longrightarrow \ell^{-}(\ell^{+}) + N' + K(\bar{K}) $	$\bar{\nu}_l + N \longrightarrow l^+ + Y + \pi$

where *B* represents a nucleon *N* or a hyperon Y, *M* and *M_B* are the masses of the initial nucleon and final baryon; q_{μ} is the four-momentum transfer with $Q^2(=-q^2) \ge 0$, while $f_1^{NB}(Q^2)$, $f_2^{NB}(Q^2)$ and $f_3^{NB}(Q^2)$ are the weak vector, magnetic and induced scalar form factors and $g_1^{NB}(Q^2)$, $g_2^{NB}(Q^2)$ and $g_3^{NB}(Q^2)$ are the axial vector, induced tensor (also known as weak electric) and pseudoscalar form factors, respectively [407]. *T* invariance implies that $f_{1-3}(Q^2)$ and $g_{1-3}(Q^2)$ are real. In the absence of second class currents, i.e., assuming *T*- and *G*-invariance, $f_3^{NB}(Q^2) = 0$ and $g_2^{NB}(Q^2) = 0$. The hypothesis of a conserved vector current (CVC), which follows from the assumption that weak vector currents along with the EM current form an isotriplet, implies that $f_{1,2}^{np}(Q^2) = f_{1,2}^p(Q^2) - f_{1,2}^n(Q^2)$. The vector form factors for the nucleons $f_{1,2}$ are given in terms of EM form factors $f_{1,2}^p(Q^2)$ and $f_{1,2}^{n}(Q^2)$ which in turn are expressed in terms of the Sachs electric ($G_E^{p,n}(Q^2)$) and magnetic ($G_M^{p,n}(Q^2)$) form factors of the nucleons. Information from charged lepton scattering can be used to constrain the vector form factors while the axial form factors are more easily accessible in neutrino data. For details, please see Refs. [408,409].

Historically, the axial vector form factor $g_1(q^2)$ has been parameterized as a dipole given by

$$g_1^{np}(Q^2) = \frac{g_A(0)}{\left(1 + \frac{Q^2}{M_A^2}\right)^2},\tag{5.9}$$

where the axial charge $g_A(0) = 1.267 \pm 0.003$ and the axial dipole mass $M_A = 1.026 \pm 0.021$ GeV is the world average value [410]. Even if its asymptotic behavior at high Q^2 is the one predicted by perturbative QCD, the dipole ansatz is not theoretically well founded. Alternative representations have been therefore developed such as the z-expansion, based on the analytic properties of strong interactions [411]. The partially conserved axial current (PCAC) assumes that the divergence of the axial current is given in terms of a pion field, i.e. $\partial_{\mu}A^{\mu}(x) = C_{\pi}\phi_{\pi}(x)$ implying that $g_3(Q^2) = \frac{2Mg_1(Q^2)}{m_{\pi}^2 + Q^2}$.

5.3.2. Cross sections and polarization observables in quasi-elastic processes

The cross sections associated with quasi-elastic scattering are calculated using the matrix element given in Eq. (5.7). There are many resulting observations made: total cross sections (σ), the energy and angular distributions of the final state particles, as well as the double differential cross sections for the charged lepton and the nucleon in the final state. If the processes given in Eq. (5.4) take place with a nucleon bound inside a nucleus, note that nuclear medium effects are then very important. These nuclear medium effects play an important role in the final state composition, in interpreting the experimental results, and in the determination of M_A in nuclear target data. It has been also observed that the quasielastic hyperon production induced by antineutrino scattering can give significant contribution to the pion production arising due to the hyperon decay and is comparable to the pions arising due to Δ decay in nuclear targets in the sub-GeV energy region relevant for atmospheric and accelerator experiments being performed to study neutrino oscillation phenomenon [408,412–414].

It has also been suggested [408,409] that polarization measurements of the baryon in the final state can give important information about the various form factors as has been found in the case of electron–proton scattering. Moreover, a determination of all the form factors including $f_3(q^2)$ and $g_2(q^2)$ would also help to study the status of *G* and *T*-invariance in the weak interaction. Notwithstanding the experimental difficulties in measuring the nucleon polarization in quasi-elastic reactions as it would involve a double scattering experiment, it is possible to make such polarization measurements in the case of $\bar{\nu} + N \rightarrow e^+ + Y$, $Y \rightarrow N\pi$ reactions. Those are self analyzing by performing measurements on the polarization observables and asymmetries in the angular distribution of final nucleons and pions. The taus produced in charged current $\nu_{\tau}(\bar{\nu}_{\tau})$ interactions are polarized and this tau polarization affects the distributions of its decay products used in identifying charged current and neutral current events. Theoretical estimates and the feasibility of measuring these observables have been recently discussed in the literature along with the implications in determining the various form factors [408,409].

5.3.3. Inelastic scattering

Above the QE scattering region the region of inelastic scattering starts with the excitation of the Δ resonance followed by excitation of increasingly higher mass resonant states. These resonances sit atop a continuum of non-resonant π production that starts at hadronic system mass-squared $W^2 = p' \cdot p' = (M + m_\pi)^2$ (Fig. 5.4). The generic Feynman diagrams describing these reactions are shown in Fig. 5.5, where one vertex is the weak vertex describing the weak interactions of

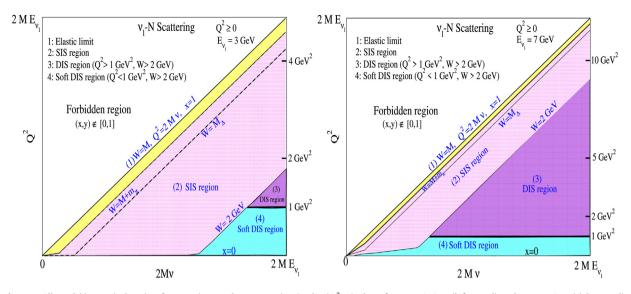


Fig. 5.4. Allowed kinematical region for neutrino-nucleon scattering in the (Q^2, v) plane for $E_v = 3$ GeV (left panel) and $E_v = 7$ GeV (right panel). The square of the invariant mass is defined as $W^2 = M_N^2 + 2M_N v - Q^2$ with nucleon mass M_N and energy transfer v. The inelasticity is defined as $y = \frac{v}{E_v} = \frac{(E_v - E_l)}{E_v}$ and the forbidden region in terms of x and y is then defined as $x, y \notin [0, 1]$. The elastic limit is $x = \frac{Q^2}{2M_N v} = 1$ and the shallow inelastic scattering (SIS) region is defined as the region for which $M_N + M_\pi \le W \le 2$ GeV and $Q^2 \ge 0$ covering both non-resonant and resonant meson production. The DIS region is defined as the region for which $Q^2 \ge 1$ GeV² and $W \ge 2$ GeV, and the soft DIS region is defined as $Q^2 < 1$ GeV² and $W \ge 2$ GeV. Notice the yellow band $(M_N < W < M_N + M_\pi)$, where we do not expect anything from neutrino-nucleon scattering. However, this region becomes important when the scattering takes place with a nucleon within a nucleus due to the multi-nucleon correlation effect. In the yellow band process like photon emission is possible. Soft DIS region is also nothing but the SIS region. The boundaries between regions are not sharply established and are indicative only.

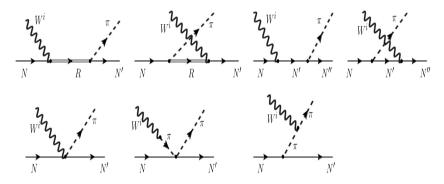


Fig. 5.5. Feynman diagrams contributing to the hadronic current corresponding to $W^i N \to N'(N'')\pi^{\pm,0}$, where $(i = \pm)$ for charged-current processes and $(W^i \equiv Z; i = 0)$ for neutral current processes with N, N', N'' = p or n. The first row (left to right) represents *s*- and *u*-channel diagrams for the resonance production, and the nucleon pole terms and the second row shows the contact, pion pole and pion-in-flight term.

leptons with $W^{\pm}(Z)$ bosons, while the second vertex is a mixed vertex describing the weak interaction of nucleons and the strong interactions of the meson-baryon system described by a phenomenological Lagrangian consistent with the symmetries of the strong interaction or by an effective Lagrangian motivated by the symmetries of QCD like the chiral symmetry. This resonant plus non-resonant π production region transitions leads directly into the DIS region (Fig. 5.4), where the interactions occur on quarks, at a kinematically defined regions for most experiments as $W \ge 2.0$ GeV and $Q^2 \ge 1$ GeV² and this kinematical cut is adhoc and in most of the experimental analyses the region $W \ge 2.0$ GeV and $Q^2 \ge 1$ GeV² are considered to be the safe DIS region. The non-resonant pion production region as well as the region with $W \ge 2.0$ GeV and $Q^2 \le 1$ GeV² is the intriguing kinematic region now referred to as the shallow-inelastic scattering (SIS) region. In this transition region, the principle of quark-hadron duality can be very effectively used to connect the DIS cross section to the cross section in the resonance region, which states that the nucleon structure functions at low Q^2 , averaged over a certain energy are similar to the structure functions of DIS processes at higher Q^2 averaged over the same energy. Thus, for a given energy, the structure functions in the transition region can be equivalently described either by the inelastic or DIS structure functions with appropriate evolution from low to high Q^2 [415].

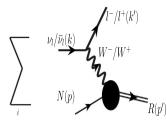


Fig. 5.6. Diagrammatic representation of resonance excitations for the charged current induced $\nu_{\ell}(\bar{\nu}_{\ell}) + N \rightarrow \ell^{-}(\ell^{+}) + R$ process, where *R* represents the different resonances contributing to the hadronic current.

The nucleon resonances which are excited in the inelastic reactions (shown in Fig. 5.6) are characterized by their mass, parity, spin and isospin and are represented by the symbol $R_{IJ}(M_R)$, where *R* is the name of the resonance given on the basis of its orbital angular momentum, i.e., L = 0, 1, 2 and named *S*, *P*, *D*, etc., showing its parity, M_R is the mass while *I* and *J* specify their isospin and spin quantum numbers. Near the threshold region of single pion production, the $P_{33}(1232)$ resonance is dominant while at higher energies the resonances such as the $P_{11}(1440)$, $S_{11}(1535)$, $D_{13}(1520)$ and $P_{13}(1720)$, lying in the second and third resonance regions, become increasingly important [415–417].

Weak pion production has been studied for a long time and the various calculations are based on (i) dynamical models with dispersion theory, (ii) quark models with higher symmetry such as SU(6), and (iii) phenomenological Lagrangians for the interaction of mesons with nucleons and higher resonances. In most of the models, the vector form factors in the resonance sector are determined in terms of the helicity amplitudes, which are extracted from real and/or virtual photon scattering experiments. Information on the axial vector form factors is scarce, therefore, the PCAC hypothesis is generally used to obtain this contribution. The strong coupling at the meson–baryon-resonance vertex is obtained using the branching ratio and the partial decay width of the resonance decaying into the meson–baryon mode.

In recent times, many calculations have been performed in the isobar model with or without explicitly taking into account the final state interaction of the pion–nucleon state. The existing experimental data on the single pion production process from (almost) free nucleons are available only from the bubble chamber experiments performed almost 40 years ago at ANL and BNL with deuteron and hydrogen targets. The ANL and BNL results differ with each other by about 30–40%. Reanalysis of these data has resulted a better agreement between these two data sets [418]. Nevertheless, it has been strongly felt that it is important to have a good understanding of the basic inelastic processes on nucleon targets as current and future neutrino oscillation experiments are being performed using medium to heavy nuclear targets and neutrino-nucleon scattering cross sections serve as an important input in all the Monte Carlo generators. The (anti)neutrino induced single kaon production [419,420], eta production [421] and associated particle production [422,423] have also been studied recently.

In recent times, many calculations have been performed in the isobar model with or without taking into account non-resonant contributions. Unitarity, which is absent in tree level amplitudes, can be accounted for perturbatively using chiral perturbation theory [424] but this approach is applicable only close to threshold. It can also be approximately restored by imposing Watson's theorem [425]. Ultimately, it can be implemented dynamically by solving the Lippmann–Schwinger equation in coupled channels for the meson–baryon system. This is the approach followed by the dynamically coupled channel (DCC) model to achieve a unified description of weak production of $N\pi$, $N\pi\pi$, $N\eta$ and *YK* final states with invariant masses $W \leq 2$ GeV [426].

5.3.4. Deep inelastic scattering

For inclusive neutrino and antineutrino induced deep inelastic scattering (DIS) processes on free nucleons (Fig. 5.3), the differential cross section is calculated in a quark parton model using the assumption of approximate Bjorken scaling. The differential scattering cross section in terms of the Bjorken scaling variables x and y is given by:

$$\frac{d^2\sigma_N}{dxdy} = \frac{G_F^2 M E_\nu}{\pi} \bigg[y \bigg(xy + \frac{m_\ell^2}{2E_\nu M} \bigg) F_1 + \bigg(1 - y - \frac{Mxy}{2E_\nu} - \frac{m_\ell^2}{4E_\nu^2} \bigg) F_2 \pm \bigg(xy(1 - \frac{y}{2}) - y \frac{m_\ell^2}{4ME_\nu} \bigg) F_3 + \bigg(xy \frac{m_\ell^2}{2ME_\nu} + \frac{m_\ell^4}{4M^2 E_\nu^2} \bigg) F_4 - \frac{m_\ell^2}{2ME_\nu} F_5 \bigg],$$
(5.10)

where +(-) corresponds to neutrino (antineutrino)-nucleon scattering. In the limit that the lepton mass $m_{\ell} \rightarrow 0$, only the F_{1-3} structure functions contribute. In the limit of high Q^2 and energy transfer ν , such that the Bjorken variable $x = \frac{Q^2}{2M\nu} \rightarrow$ constant, the nucleon structure functions become a function of the dimensionless variable x only, and $F_1(x)$ and $F_2(x)$ satisfy the Callan–Gross relation $F_2(x) = 2xF_1(x)$. Through the explicit evaluation of the nucleon structure functions, one may write them in terms of the parton distribution functions (PDFs) viz. u(x), d(x), etc., which provide information about the momentum distribution of the partons within the nucleon, and are given by:

$$F_{2}^{CC}(vp) = 2x[d+s+\bar{u}+\bar{c}]; \quad xF_{3}^{CC}(vp) = 2x[d+s-\bar{u}-\bar{c}],$$

M.S. Athar, S.W. Barwick, T. Brunner et al.

$$F_2^{\text{CC}}(\bar{\nu}p) = 2x[u+c+\bar{d}+\bar{s}]; \quad xF_3^{\text{CC}}(\bar{\nu}p) = 2x[u+c-\bar{d}-\bar{s}].$$
(5.11)

If one assumes isospin symmetry, u and d quark distributions are swapped for a neutron target and expressions of the cross section for neutrino and antineutrino DIS are obtained. The effect of various perturbative and nonperturbative QCD corrections on the free nucleon structure functions $F_{i=1-3}$ have been studied in the literature such as target mass corrections, higher twist effects, etc. and emphasis has been made to understand their implications in the determination of nuclear structure functions [427]. Historically, thanks to the ability to separate quark and antiquark flavors, neutrino interactions on nuclear targets played an important role in the early development of parton distributions. Limitations due to the presence of nuclear effects at the 10–20% level have led to neutrino data being deemphasized in modern fits intended for proton–proton scattering experiments; pA data sets from the LHC at CERN have led to renewed interest in these nuclear parton distributions. See Ref. [428] for a recent comparison of pA and neutrino data.

An important feature is that through neutrino (antineutrino) scattering on nucleons, quarks and antiquarks can be directly probed which is not possible in the case of electromagnetic interactions. In this case, the cross sections for neutrino and antineutrino scattering off free protons in the four flavor scheme are obtained as:

$$\frac{d^2\sigma^{\nu p}}{dxdy} = \frac{G_F^2 sx}{\pi} \left(d(x) + s(x) + (1 - y^2)(\bar{u}(x) + \bar{c}(x)) \right),$$
(5.12)

$$\frac{d^2\sigma^{\nu p}}{dxdy} = \frac{G_F^2 sx}{\pi} \left(\bar{d}(x) + \bar{s}(x) + (1 - y^2)(u(x) + c(x))\right)$$
(5.13)

whereby neutrino data can be used, for example, to extract the strange and charm quark PDFs.

5.4. Neutrino interactions with nuclei

Most neutrino oscillation experiments rely on massive detectors to achieve the target mass necessary to detect sizeable statistics of neutrino interactions over large distances. Although there is some data from hydrogen bubble chambers [429], most detectors use heavier materials such as scintillator (CH), water (H₂O), iron (Fe) or noble liquids (Ar). As a result, the nucleon phenomenology described above must be expanded to include the effects of interactions within a complex nucleus. To perform precision neutrino oscillation measurements, we must also understand the flavor (e, μ , τ) and weak-charge (ν , $\overline{\nu}$) dependence of neutrino interaction rates and how the determination of the neutrino energy and the measured scattering rates depends on those parameters.

5.4.1. Neutrino energy determination

For neutrino oscillation measurements, a good understanding of the initial neutrino energy in charged current interactions is required. This can be estimated in two ways: first by summing the total energy (leptonic and hadronic) exciting the nucleus and second, in the special case of quasi-elastic scattering, by using the final state lepton kinematics to estimate the incoming lepton energy via two-body kinematics. This presumes that the initial nucleon is at rest.

In the first case, most of the final state hadrons need to be detected and a good physics model is needed to correct for any missed particle (in particular neutrons and K_L) and additional intrinsic differences between neutrino and antineutrino scattering, where the final state has differing fractions of easily detected particles such as protons and charged pions and harder to detect particles such as K_L and neutrons. At low energies, where final state multiplicities are low, these effects can be very large, while at very high energies, most of these differences in the final state can be expected to cancel.

For a subset of events, namely those with a quasi-elastic signature $(v + n \rightarrow \ell + p \text{ or } \overline{v} + p \rightarrow \ell + n)$ with no recoil energy aside from a proton or neutron, a kinematic estimate of the neutrino energy can be made, namely

$$E_{\nu(\overline{\nu})}^{\text{QE}} \simeq \frac{M_{n(p)}^2 - (M_{p(n)} - E_b)^2 - M_{\ell}^2 + 2(M_{p(n)} - E_b)E_{\ell}}{2(M_{p(n)} - E_b - E_{\mu} + P_{\ell}\cos\theta_{\ell})},$$
(5.14)

where E_{ν}^{QE} is the estimated neutrino energy, M_n and M_p are the neutron and proton masses, M_{ℓ} , p_{ℓ} , E_{ℓ} and θ_{ℓ} represent the final state lepton kinematics and E_b is a binding energy of order 10's of MeV. Both of these methods of neutrino energy estimation rely on detailed nuclear models to obtain the precise predictions needed for modern oscillation experiments, as detailed below.

5.4.2. Neutrino interaction rate determination

In order to determine neutrino oscillation parameters, the final state neutrino flavor must be identified. In theory, this relies only on detecting the final state charged lepton, but for each target nucleus, detector technology and neutrino flavor, the final state signatures require unique selection criteria which depend on a large number of model parameters. Ref. [430] lists some of the factors that must be considered in optimizing experimental sensitivity to oscillations. They include nuclear corrections to quasi-elastic scattering (1p1 h), the presence of correlated nucleon effects (2p2h), resonance production of final state pions, high-*W* inelastic scatters in which the nucleon breaks up, and final state interactions (FSI) in which the outgoing hadronic particles interact in the nucleus and have their type or kinematics altered. For recent summaries of the impact of nuclear effects on neutrino interaction predictions and hence neutrino oscillation measurements, please see [431,432].

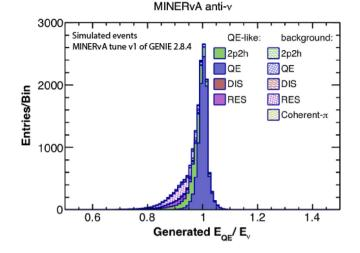


Fig. 5.7. Ratio of reconstructed to true antineutrino energy in quasi-elastic interactions, illustrating the effects of resonance production and 2p2h effects. Pure quasi-elastic scattering is spread out by Fermi motion while most other effects decrease the reconstructed energy. The solid regions represent interactions where the final state contains no additional pions while the hatched regions contain additional low energy pions that were below detection threshold. This shows the extent to which such effects need to be accounted for in order to obtain an accurate neutrino energy estimate. The effects can be sizeable.

Over the past two decades, improvements in detector technology and increased statistical power have been accompanied by neutrino-nucleus interaction event generators of increasing sophistication and accuracy, including GENIE [433], NuWro [434], NEUT [435], and GiBUU [436]. These models now incorporate a wide range of nuclear effects, including short range interactions, long range screening effects, and final state interactions. The simplest models start with a Relativistic Fermi Gas (RFG) treatment where the nucleus is modeled as a simple potential well populated by neutrons and protons [437]. RFG models predict a velocity distribution for the nucleons inside the nucleus and hence an intrinsic spread E_{ν}^{QE} around the true E_{ν} . Fig. 5.7 shows a GENIE [433] prediction at particle level for the ratio of the kinematic estimate to true neutrino energy E_{ν}^{QE}/E_{ν} in antineutrino events in the 2–6 GeV region. Pure quasi-elastic events are smeared by Fermi motion but centered on the correct value of E_{ν} . Almost all other nuclear effects result in an underestimate of the neutrino energy if E^{QE} is used to estimate the energy for candidate quasi-elastic scattering events.

Continued improvement in the underlying interaction models, for both nuclei and nucleons, and in event generators which implement those models will remain an extremely important component of all neutrino measurements, from oscillations to astrophysics.

5.4.3. Multi-nucleon correlation effects

There is now substantial evidence from both elastic electron scattering [438] and quasi-elastic neutrino scattering [439–442] that a significant proportion of neutrino interactions involve scattering from correlated nucleon pairs. This process is alternately described as a 2p2h (2-particle 2-hole) or MEC (Meson Exchange Current) process. Fig. 5.8 illustrates this process schematically while Fig. 5.9 shows contributing diagrams. In Fig. 5.7 events from this process are shown to give an underestimate of the true neutrino energy due to the failure of the 2-body scattering assumption. A significant body of theoretical work in recent years has led to improved calculations of such multi-nucleon effects [431,443–451].

5.4.4. Final state interactions

In nuclei, the products of the initial scatter must traverse the nuclear material. This can lead to rescattering, production, or absorption of final state hadrons, and results in a final state that differs from the one that would be expected from the initial neutrino-nucleon interaction. As one example, Fig. 5.10 illustrates the way in which final state interactions of pions from neutrino-induced resonance production can mimic the 2-body signature of quasi-elastic scattering if a pion is absorbed in the target nucleus. In addition, Fig. 5.11 shows a comparison of charged pion production data from the MINERvA experiment [452] with modern models [433,434,436] that highlights the need to include final state interaction effects.

5.4.5. Random phase approximation and spectral functions

Other effects include screening effects at low momentum transfer squared, where the neutrino probe fails to fully resolve the individual nuclei. These can be modeled using a Random Phase Approximation (RPA) [453,454] which provides a more accurate prediction of accelerator and atmospheric neutrino scattering at low Q^2 and is also of importance in double beta-decay matrix element calculations [455].

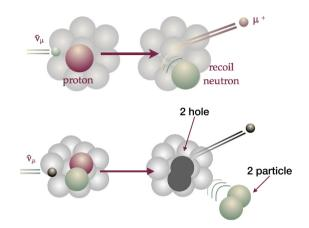


Fig. 5.8. Illustration of a standard charged current process where an antineutrino interacts with a single proton and produces a recoil neutron (top) and a 2p2h process where the antineutrino interacts quasi-elastically with an *np* pair in the nucleus producing a two nucleon final state (bottom). Credit C. Patrick.

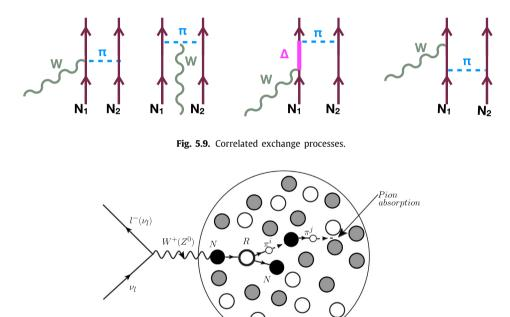


Fig. 5.10. Illustration of the effects of final state interactions. In this case, a neutrino interaction has produced a heavy resonance, which decays to a nucleon and pion, the pion is absorbed within the nucleus, mimicking a quasi-elastic interaction signature.

5.4.6. Neutrino interactions in the few tens of MeV range

The neutrino energy regime from a few MeV up to around 100 MeV is relevant for detection of solar and supernova burst neutrinos and for the low-energy tail of the atmospheric neutrino flux. Reactor neutrinos and neutrinos from pion decay at rest fall in this range as well. In this regime, neutrinos will interact with nuclei via charged and neutral current interactions, perhaps changing Z but not leading to a nuclear breakup. Below 100 MeV, only charged current interactions of v_e and \bar{v}_e flavors are kinematically accessible. The final-state e^{\pm} are observable for CC interactions, and if the final-state nucleus is left in an excited state, then there is potentially observable de-excitation debris (e.g., gamma rays or ejected nucleons) for both CC and NC interactions. The inverse beta decay CC interaction on the simplest nucleus, a free proton $(\bar{v}_e + p \rightarrow n + e^+)$, is very well understood theoretically. However, for other nuclei, the interaction cross sections and differential final-state distributions tend to be highly dependent on the nuclear structure of initial and final states; there are considerable theoretical uncertainties. There are very few measurements of cross sections in this energy range in the literature. There are existing measurements of CC interactions of v_e on ${}^{12}C$ [456,457], ${}^{127}I$ [458] and Fe [459], and measurement of CC and NC *d* breakup (reviewed in [460]) and NC excitation of ${}^{12}C$ [461] in this energy regime, but little

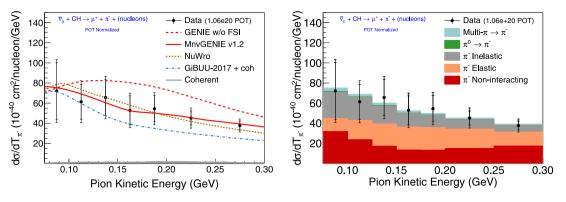


Fig. 5.11. Differential cross sections of charged pions from the MINER ν A experiment at neutrino energies ~4 GeV. The plot on the left compares the data (solid points) to predictions from GENIE, NuWro, and GiBUU. The plot on the right shows the components in the GENIE model compared to the data. The difference between the red-dashed (no-FSI) and solid red (MINER ν A) curves suggests a substantial FSI effect. *Source:* Taken from Ref. [452].

else. A program of measurements on nuclei relevant for supernova neutrino detectors – in particular, ¹⁶O, ¹²C, ⁴⁰Ar, and Pb – is needed. Knowledge of neutrino interaction cross sections on other nuclei is also of value for understanding of nuclear structure and BSM searches.

Neutrinos from pion decay at rest are well suited to measurements of these cross sections. If positive pions produced by proton collisions on a nuclear target are stopped in a dense material, they decay at rest, producing, per pion, a ν_{μ} , a $\bar{\nu}_{\mu}$ and a ν_e with a well understood energy spectrum extending to about 50 MeV (half the mass of the muon). If the pions are produced by a pulsed beam, the time distribution can also be well known. The stopped-pion neutrino spectrum overlaps significantly with the expected neutrino spectrum from a supernova burst. Existing and future sources have excellent potential for improved understanding of neutrino interactions in the few tens of MeV range. Current stopped-pion sources in use for neutrino physics include the SNS [462], JSNS [463], and Lujan [464]; possible sources in future are the ESS [465], CSNS [466] and DAE δ ALUS [467].

Neutrino cross sections in the energy range from about 50 MeV to a few hundred MeV are perhaps even more poorly understood than those for few-tens-of-MeV interactions. There are few near-term prospects for well-understood neutrino sources. Beta beams are a possibility, although the necessary technology does not currently exist.

5.4.7. Coherent elastic neutrino-nucleus scattering

Coherent elastic neutrino-nucleus scattering (CEvNS) is a process in which a neutrino scatters elastically with an entire nucleus, leaving it intact; the only significant observable from this process is the tiny recoil energy imparted to the nucleus [468–470]. The differential cross section with respect to nuclear recoil *T* is

$$\frac{d\sigma}{dT} = \frac{G_F^2 M}{4\pi} \left(1 - \frac{MT}{2E_\nu^2} \right) \left((1 - 4\sin^2\theta_W) Z - N \right)^2,\tag{5.15}$$

where *M* is the nuclear mass. If the coherence condition is not fulfilled, both *Z* and *N* are modified with nuclear form factors. For reactor neutrinos, coherency is near-exact and those are ~ 1 . The cross section is relatively large, scaling as the square of the weak charge of the nucleus, which is proportional to $(N - 4 \sin^2 \theta_W Z)^2$. Because the weak mixing angle is $\sim 1/4$, the proton contribution *Z* to the weak coupling is small, and so the interaction rate scales as N^2 , where *N* is the number of neutrons in the nucleus. A nuclear form factor $F^2(Q)$, which is a function of the 4-momentum transfer *Q*, modulates the rate, suppressing it for $Q \gg 1/R$, where *R* is the nuclear radius. For neutrino energies less than about 50–100 MeV for medium-size nuclei, this low-*Q* CE*v*NS process dominates. The maximum recoil energy of the nucleus is $T \sim 2E_v^2/M$, where *M* is the nuclear mass; this translates to keV-scale recoils for reactor neutrino energies, and to tens of keV scale recoils for stopped-pion neutrino energies. Detecting these tiny recoils is a technical challenge.

Studies of CE ν NS offer a window into (beyond-the)-Standard-Model physics. If high enough precision can be reached (percent level), the Weinberg angle could be determined at low momentum transfer [471], or the nuclear neutron distribution and neutron rms radius could be measured [472]. The difference of the latter to the proton rms radius is called neutron skin and influences for instance the neutron star equation of state, which links CE ν NS to gravitational waves. Because the uncertainties on the nuclear form factor are small (at the few percent level), any deviation from the Standard Model expectation in the expected observables (rate, recoil spectrum and angular distribution as a function of *N* and *Z*) could point to new interactions, mediators, or new particles in the final state [473–476]. An anomalous neutrino magnetic moment could turn up in the spectrum as an upturn at low nuclear recoil energy [471,477]. The low energy scale of the process allows to distinguish several new physics scenarios which give the same effect in higher-energy oscillation experiments. Furthermore, it offers a new probe of sterile neutrino oscillations [478].

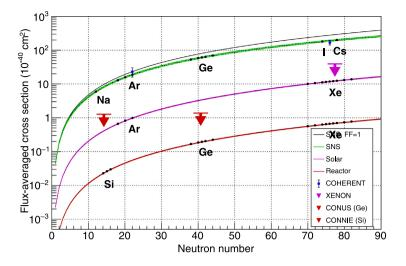


Fig. 5.12. CE ν NS cross section as a function of the number of neutrons in a nucleus, averaged over the stopped-pion neutrino spectrum (green, above), the solar ⁸B spectrum (magenta) and the reactor spectrum >0.1 MeV (red, below). The black line represents the flux-averaged cross section for unity form factor; colored lines include the effect of the nuclear form factor. Indicated also by black dots are several isotopes for which there are existing experiments. The blue points with error bars indicate measurements by COHERENT [479,480]. The magenta arrow shows the upper limit from XENON1T [491] and the red arrows show the upper limits from CONNIE [484] and CONUS [483].

CEvNS is also a new flavor-blind tool for observations of natural neutrinos – the Sun, supernovae, geoneutrinos. It is a background for searches for both natural and accelerator-produced dark matter, so understanding of its cross section matters for these searches. Finally, thanks to its relatively large cross section, CEvNS is conceivably useful for nuclear reactor monitoring.

In 2017, the COHERENT experiment made the first measurement of the CE ν NS process in Na-doped CsI crystals using the neutrinos from the Spallation Neutron Source [479]. In 2020, COHERENT made the first CE ν NS measurement in Ar [480]. COHERENT plans measurements of CE ν NS on Ge and NaI in the near future, and possibly additional targets. The Coherent Captain Mills experiment is planning to make use of the Los Alamos Lujan facility [481], and the European Spallation Source [465] offers high power but less sharply pulsed beam. Fig. 5.12 summarizes measurements.

The frontier for future CE ν NS experiments is at low recoil energy. For the \sim 30 MeV neutrinos from stopped-pion decay, tens-of-keV nuclear recoils are relatively accessible. However for reactor neutrinos, the required thresholds are less than 1 keV, and in that experimental regime, achieving good signal to background is technically very challenging in spite of high reactor fluxes. Nevertheless, a number of experimental collaborations deploying diverse low-thresholds technologies are taking on this challenge. These include CONUS [482,483], CONNIE [484], Ricochet [485], RED [486], MINER [487], Nu-Cleus [488], NuGEN [489], and NEON [490]. As for dark matter experiments, precise knowledge of the detector response for nuclear recoils is important.

5.4.8. Ultra high energy neutrino cross sections

At energies above ~ 1 TeV, neutrino interactions are dominated by the DIS contribution and thew Q² dependence of both the weak boson propagator and the structure functions come into play yielding a decrease in the neutrino cross section σ_{CC}/E_{ν} as E_{ν} increases. Predictions of the neutrino cross section above 10 GeV rely on structure functions evaluated using global fits to parton distribution functions. While there are no direct measurements of the neutrino-nucleon cross section above $E_{\nu} \sim 350$ GeV, the parton distribution functions in the relevant (x, Q^2) ranges are well constrained and there is widespread agreement in predictions of the cross section for $E_{\nu} \leq 10^7 - 10^8$ GeV [492–500]. At even higher neutrino energies, small-x extrapolations of the parton distribution functions are less constrained. For example, with Standard Model perturbative QCD evolution of the parton distribution functions and $E_{\nu} = 10^{11}$ GeV, the neutrino–nucleon scattering cross section is uncertain by a factor of ~ 4 [496,497]. Allowing non-perturbative QCD evolution [501] can increase the range of predictions at the same neutrino energy to a factor of ~ 10 , as shown in Ref. [502], for example.

What are the prospects for measurements of ultra high energy neutrino cross sections? The angular-dependent atmospheric and astrophysical neutrino-induced event rates in the IceCube Neutrino Observatory [503] depend on the cross section through neutrino flux attenuation in the Earth and neutrino interactions in or near the detector [504]. These data allow an extraction of the neutrino–nucleon cross section [145,505] and inelasticity distribution [506] in the TeV-PeV neutrino energy range. Cosmic sources of ultra high energy neutrinos potentially provide fluxes of neutrinos with energies up to $E_{\nu} = 10^{12}$ GeV, where neutrino-induced horizontal air showers and tau-neutrino-induced upward air showers may allow for neutrino cross section measurements [507,508]. A first Glashow resonance electron-antineutrino candidate at 6.3 PeV has been reported by IceCube [509]. A summary of current and proposed ground-based and space-based neutrino

Table 5.2

Recent neutrino cross section experiments, their beam energies, and nuclear targets.

Experiment	Neutrino Energies	Neutrino Target	Websites
ArgoNeuT	1-20 GeV	Ar	t962.fnal.gov
COHERENT	< 50 MeV	Na, Ar, Ge, Cs, I	COHERENT
K2K	0.2-3 GeV	water, scintillator	K2K
MiniBooNE	0.2-3 GeV	liquid scintillator	MiniBooNE
MicroBooNE	0.2-3 GeV	Ar	MicroBooNE
MINERvA	1.5-20 GeV	scintillator, He, C, Fe, Pb	MINERvA
MINOS	3–50 GeV	Fe	MINOS
NOvA	0.8-4 GeV	liquid scintillator	NOvA
SciBooNE	0.2-3 GeV	liquid scintillator	SciBooNE
T2K INGRID	0.2–10 GeV	scintillator	T2K
T2K ND280	0.2-10 GeV	water and scintillator	T2K

detectors for ultra high energy neutrinos appears in Ref. [502]. At the LHC, experiments proposed to be positioned along the beam line for BSM searches will intercept large numbers of muon and electron neutrinos and antineutrinos from pions and kaons [510–512], and all three neutrino flavors from charm hadron decays [510,513]. The FASER ν experiment [514], for example, would produce neutrino cross section measurements that bridge the energy gap between accelerator-based neutrino and IceCube measurements.

5.4.9. Present and future experiments

Neutrino cross section on protons (and deuterium) were historically measured in bubble chamber experiments prior to 1990 [278,460]. These measurements have been highly influential on understanding the basic physics of neutrino–nucleon scattering due to their ability to fully reconstruct most of the final state. Since 1990, most neutrino experiments have emphasized cross section measurements relevant to neutrino oscillations; concentrating on high statistics, energies in the 0.2–10 GeV energy range and on target nuclei best suited for short and long-distance neutrino oscillation experiments. Table 5.2 summarizes the cross section experiments that have been published recently. Modern neutrino cross section experiments such as ArgoNeuT, MicroBooNE, MINERvA, MiniBooNE, NOvA, and T2K now have data samples with hundreds of thousands of neutrino interactions in quasi-elastic and meson final state channels. These high statistics measurements have led to increasing refinement of model parameters. In the future, additional high statistics neutrino-nucleus scattering data on argon is expected from ICARUS, SBND, and the DUNE near detector. Precise determination of the cross sections of neutrinos with target material are absolutely necessary to precisely determine neutrino parameters, and to probe physics beyond the standard neutrino picture.

5.5. Neutrino interactions: Summary

Predictions for the rates and topologies of neutrino interactions with matter are a crucial component in many current investigations within nuclear and astroparticle physics. Ultimately, we need to precisely understand neutrino-matter interactions to enable progress in high priority physics including neutrino oscillations, supernova dynamics, and BSM searches. Such improved understanding must in tandem include theoretical calculations of neutrino processes within a nuclear environment as well as dedicated experimental measurements to verify such predictions across wide energy ranges and varying nuclei.

Over the past decade, notable advances have been made on both the theoretical calculations and experimental measurements of neutrino-nucleus scattering. However, neutrino-nucleus interaction uncertainties remain a limiting factor in many neutrino oscillation searches at both short and long distances. Experiments using heavier nuclear targets to increase their signal yields have to contend with the presence of significant nuclear effects impacting neutrino interaction rates, particle kinematics, and observed final states. Uncertainties in both the neutrino interaction cross sections and associated nuclear effects must be understood to maximize the sensitivity of an experiment to neutrino oscillations, interpret a supernova neutrino burst observation, and to uncover possible BSM physics in neutrinos. Continued progress on both the theoretical and experimental fronts is crucial for the success of our endeavors in all of these areas. The future is bright with such efforts underway using electron and neutrino scattering probes, encompassing multiple theoretical approaches, and spanning a wide kinematic range with a variety of nuclear targets.

6. The number of neutrinos

6.1. Introduction

Sterile neutrinos are singlets of the SM gauge group. Since they do not couple directly to the gauge bosons they can only participate in weak interactions through mixing with active neutrinos. The mass and number of these hypothetical particles are unconstrained by theory, so in spite of any theoretical prejudice, they can be fairly light. The quest for light sterile neutrinos, in the sub-eV–eV mass scale range, has been motivated by a series of low energy anomalies which cannot be accounted for by the standard three-neutrino framework. These involve SBL experiments with neutrinos from accelerators, nuclear reactors and radioactive sources.

The LSND anomaly, is the 3.8 σ excess of events compatible to $\bar{\nu}_e$ appearance in a $\bar{\nu}_\mu$ beam observed by the LSND experiment [515], the *MiniBooNE anomaly*, is the 4.8 σ excess of electron-like events in the MiniBooNE experiment observed in both ν_μ and $\bar{\nu}_\mu$ beams [516], the *reactor antineutrino anomaly*, is the ~6% deficit (a 3 σ effect) of $\bar{\nu}_e$ in reactor SBL (<100 m) experiments resulting from the re-evaluation of the reactor antineutrino flux [4,517] (although there are some doubts about the validity of this hint, see Section 2.2) and, finally, the *gallium anomaly*, is the deficit of about 15% (a 2.5 σ effect) in the observed neutrino count rate in the calibration runs with radioactive sources of the Ga solar neutrino experiments GALLEX/GNO and SAGE [518]. Very recently BEST [519] confirmed the gallium anomaly. The deficit becomes larger (20 ± 5%) and has a larger significance.

Regardless of the different sources, baselines and energy ranges of these experiments, all of the above results can be understood individually via short-baseline neutrino oscillations driven by $\Delta m_{SBL}^2 \sim 1 \text{ eV}^2$, a substantially higher scale than the solar (Δm_{21}^2) and atmospheric $(|\Delta m_{32}^2|)$ ones. So the oscillation interpretation requires a fourth neutrino mass eigenstate to account for this new (higher) mass-squared difference.

On the other hand, the Large Electron–Positron collider result on the *Z* invisible decay width established that there are only three light neutrinos, with masses lower than $m_Z/2$ and SM couplings to this particle [520]. This implies that if there is a fourth light neutrino, it must be sterile in nature having no direct couplings to the SM bosons.

The simplest implementation of this idea of adding an extra massive state to the neutrino mass spectrum to solve the SBL anomalies and still provide a good flavor oscillation solution to the solar and atmospheric data. The PMNS matrix is now a 4 × 4 matrix, new parameters of interest are a new mass denoted m_4 , and PMNS matrix elements $U_{\alpha 4}$, with $\alpha = e, \mu, \tau$. In the usual parametrization, in particular, $|U_{e4}| = \sin \theta_{14}$. It comes down to two basic schemes: the (2+2) and the (3+1) schemes. The (2+2) scheme, where two groups of mass eigenstates, one accounting for the solar and one for the atmospheric neutrino data [521]. The (3+1) scheme, however, remains a viable possibility. In the (3+1) scheme there are four possible mass spectra, depending on the mass ordering. Here the three (mostly) active mass eigenstates can account for the solar and atmospheric neutrino data in the usual way and the (mostly) sterile mass eigenstate can be used to explain the anomalies. It turns out that due to the dominance of the large $\Delta m_{3BL}^2 \approx \Delta m_{41}^2 \gg \Delta m_{21}^2$, $|\Delta m_{32}|$ the survival and the oscillation probabilities for SBL experiments become effectively two-neutrino highly correlated probabilities, which in particular implies that $\nu_{\mu} \rightarrow \nu_{e}$ appearance will result in both $\nu_{e} \rightarrow \nu_{e}$ and $\nu_{\mu} \rightarrow \nu_{\mu}$ disappearance, making it non-trivial to both satisfy the SBL anomalies and the negative results from disappearance experiments; see Section 6.6. That is why different global analyses including the available data, while they may differ on the conclusions about the degree of disagreement, seem to indicate tension between appearance and disappearance SBL data in this scenario.

Non-oscillation experiments that aim to determine the absolute neutrino mass scale [318] and whether neutrinos are Dirac or Majorana particles [398], can also independently help to constrain the parameter space spanned by Δm_{41}^2 and U_{e4} .

Neutrino properties leave also observable imprints in cosmological observations. Cosmological data can be complementary to laboratory experiments by placing limits on the sum of neutrino masses and the number of relativistic light degrees of freedom. Both seem to currently challenge the sterile neutrino needed to solve the anomalies. Non-standard effects [522,523] may, nevertheless, reduce sterile neutrino production in the early Universe evading some of these limits.

The existence of light sterile neutrinos is still an open question and some of the aforementioned SBL anomalies may have some other physical origin,⁸ thus they must continue to be vigorously scrutinized by experiments.

6.2. Sterile neutrinos and accelerators

6.2.1. Current status

Across history, there have been multiple searches for the existence of sterile neutrinos using accelerator-based neutrino sources and studying both v_e appearance and v_{μ} disappearance oscillation signatures (see Table 6.1). Two experiments have observed anomalous signals. The first is the LSND experiment which searched for neutrino oscillations using neutrinos from a stopped pion source at Los Alamos National Laboratory in the mid to late 1990s. Using the inverse beta decay process, LSND observed a 3.8σ excess of \overline{v}_e events that to this day remains unexplained [515]. One should note that the KARMEN experiment, using a similar setup, found no evidence for \overline{v}_e appearance [526], though a combination with LSND still allows parameter space [527].

More recently, the MiniBooNE experiment has likewise reported 4.7 σv_e and 2.7 σv_e event excesses after analyzing its complete data set after ~ 15 years of operations [516,528]. The MicroBooNE [529] experiment at Fermilab uses the same neutrino source as MiniBooNE, but a different and more capable detector technology, a liquid argon TPC, will be probing the source of the excess of events seen in MiniBooNE. Results from MicroBooNE using a variety of analysis strategies and multiple neutrino interaction modes are expected soon.

⁸ Moreover, statistical issues may lead to an over-interpretation of the results [524,525].

Table 6.1

Past and currently operating accelerator-based short-baseline neutrino experiments. In this list, LSND and MiniBooNE are the two accelerator-based neutrino experiments which have observed signals, both in appearance mode.

Experiment	Baseline [m]	Target Material	Mode
CCFR	715, 1116	iron, scintillator	ν_{μ} , $\overline{\nu}_{\mu}$ disappearance
CDHS	130	solid scintillator	v_{μ} disappearance
KARMEN	17.7	liquid scintillator	$\overline{\nu}_e$ appearance
LSND	30	liquid scintillator	$\overline{\nu}_e$ appearance
MicroBooNE	470	liquid argon	<i>v_e</i> appearance
MiniBooNE	541	mineral oil	v_e, \overline{v}_e appearance
MiniBooNE/SciBooNE	100, 540	solid scintillator, mineral oil	v_{μ} , \overline{v}_{μ} disappearance
MINOS, MINOS+	1040, 734 k	solid scintillator	v_{μ} , \overline{v}_{μ} disappearance
NOMAD	625	solid scintillator	v_e appearance
NOvA	1000, 809 k	solid scintillator	NC disappearance
T2K	280,	multiple sub-detectors,	NC disappearance,
	295 k	water Cherenkov	$v_e \& v_\mu$ disappearance

Table 6.2

Future planned and proposed accelerator-based short-baseline neutrino experiments that will search for sterile neutrinos.

Experiment	Baseline [m]	Target Material	Mode
IsoDAR	16	liquid scintillator	$\overline{\nu}_{e}$ interactions
JSNS ²	24	liquid scintillator	$\overline{\nu}_e$ appearance
vSTORM	TBD	TBD	v_e , \overline{v}_e appearance & v_μ , \overline{v}_μ appearance
SBN	110, 470, 600	liquid argon	v_e appearance, v_μ disappearance

Both the LSND and MiniBooNE observations were made in the appearance mode. Interestingly, none of the acceleratorbased short-baseline neutrino experiments (including MiniBooNE itself [530]) have observed the v_{μ} disappearance signature that one would expect to observe as the muon neutrinos oscillate to electron neutrinos through a sterile neutrino state. This includes the non-observation of v_{μ} disappearance from CCFR, CDHS, MiniBooNE, MINOS, MINOS+, NOvA, and T2K (see Table 6.1). Recently, there has been a large body of theoretical work that attempts to collectively explain the experimental measurements by invoking additional BSM physics including heavy sterile neutrinos, dark portals, new scalar bosons, and hidden sector physics [531,532]. Such mechanisms tend to lead to more complex final states (for example, e^+e^- pairs as opposed to a single electron or positron), some of which could be observed in current and future liquid argon-based neutrino experiments.

6.2.2. Future prospects

There is more to come on the accelerator-based sterile neutrino front, as summarized in Table 6.2. While MicroBooNE is currently operating, it will soon be accompanied by two additional liquid argon detectors (SBND and ICARUS) as part of the Short-Baseline Neutrino (SBN) program at Fermilab [533]. This is the first time that a series of liquid argon TPCs will have been positioned on the same beamline to study neutrino oscillations. The ICARUS detector is currently being commissioned at Fermilab following an extensive refurbishment at CERN. The SBND detector is currently under construction and will sit closest to the Fermilab Booster neutrino source. Data from the SBND near detector to constrain the un-oscillated neutrino flux, MicroBooNE (with its head start), and ICARUS (with its large mass and longer baseline) will work together to fully address the sterile neutrino phase space suggested by the LSND and MiniBooNE anomalies.

In addition, the JSNS² [534] experiment, which is aiming to provide a direct test of LSND, is about to start operations at J-PARC in Japan using a detector filled with gadolinium loaded liquid scintillator exposed to a beam of neutrinos from muon decay at rest. Future probes of sterile neutrinos will also be possible in the DUNE [535] and Hyper-K [536] near detectors with extremely high statistics given the intensities of their planned neutrino beams. Next-generation sterile neutrino searches are also in the planning and include concepts using a high intensity ⁸Li beta-decay-at-rest antineutrino source (IsoDAR [45,46]) and neutrinos uniquely created from the decay of muons confined within a storage ring (ν STORM [41]).

6.3. Sterile neutrinos and reactors

As discussed in Section 2.2, the 6% flux deficit compared to the new prediction in 2011 [5] is called reactor antineutrino anomaly (RAA), and was suggested to be due to active-to-sterile neutrino oscillation at an eV-scale with best-fit values of $\Delta m_{41}^2 = 2.4 \text{ eV}^2$ and $\sin^2 2\theta_{14} = 0.14$ [517]. Recent developments of this particular hint and the current discussion on its validity can be found in Section 2.2.2. As discussed in previous sections, evidence of the eV-scale sterile neutrinos was also observed in accelerator-based (LSND [537], MiniBooNE [538]) experiments and also in calibration measurements of radio-chemical solar neutrino experiments (GALLEX, SAGE).

Table 6.3

Comparison of the current VSBL reactor neutrino experiments [541]. – *) The main purpose of NuLat, CHANDLER and iDREAM is to monitor reactors by observing neutrinos from the reactors.

Experiment	Power [MW _{th}]	Baseline [m]	Target mass or volume	Target material	Segmentation
NEOS	2800	24	$\sim 1 m^3$	GdLS	No
DANSS	3100	11-13	1 m ³	PS (Gd layer)	quasi-3D
Neutrino-4	100	6-12	1.8 ton	GdLS	2D
PROSPECT	85	7-12	4 ton	⁶ LiLS	2D
SoLid	72	6-9	1.6 ton	PS (⁶ Li layer)	3D
STEREO	57	9-11	2.4 m^3	GdLS	2D
NuLat*	any	any	0.9 ton	⁶ LiPS	3D
CHANDLER*	any	any	\sim 1 ton	PS (⁶ Li layer)	3D
iDREAM*	3100	20	1 m ³	GdLS	No

6.3.1. Current status

Uncertainties from each VSBL experiment from the '80s and the '90s were large. To reduce these uncertainties in measurements and to have better understanding of the unexpected "5 MeV excess", many VSBL experiments have been created to take data. Table 6.3 summarizes the VSBL experiments currently operating or being prepared. NuLat and CHANDLER [539,540] are mainly for nuclear non-proliferation and currently in R&D. Among these VSBL reactor neutrino experiments, NEOS, STEREO, Neutrino-4 and PROSPECT are based on liquid scintillators while the others on plastic scintillator. NEOS and DANSS detect neutrinos from commercial reactors while the others from research reactors, i.e. they use a ²³⁵U enriched neutrino source. PROSPECT and NEOS have the best energy resolution, 4.5% and 5%, respectively while the others have values larger than 10%. Only NEOS has a homogeneous detector while the others are segmented (2D or 3D), i.e. better for background rejection.

All the VSBL experiments perform model-independent analyses, and so far no significant evidence for eV-scale sterile neutrino was observed from these experiments. NEOS' [542] spectral shape divided by Daya Bay's showed an oscillation pattern indicating possibly a sterile neutrino at 2.5σ but further reduction of systematic uncertainty is needed to claim it.

Neutrino-4 [543] claimed observation of sterile neutrinos with best-fit values of $\Delta m_{41}^2 \simeq 7 \text{ eV}^2$ and $\sin^2 2\theta_{14} \simeq 0.4$. However, the statistical significance of the result was only 2.8σ . Moreover, the Neutrino-4 analysis method was questioned in Refs. [544–547]. Neutrino-4 replied to these critical comments on their analysis [548,549] and addressed recently two of them [550]. A more accurate treatment of energy resolution resulted in the reduction of the significance from 2.8σ to 2.5σ . With increased data sample the significance of the signal reached 2.9σ . The MC-based statistical analysis employed now by Neutrino-4 reduced the significance of the signal from 2.9σ to 2.7σ . The obtained fit results of $\Delta m_{41}^2 = 7.3 \pm 1.17 \text{ eV}^2$ and $\sin^2 2\theta_{14} = 0.36 \pm 0.12_{\text{stat}}$ are in tension with limits obtained by Daya Bay, Bugey-3 and RENO (see for example [551]), where the limits are obtained by taking into account the large uncertainties of the predictions for the antineutrino flux from reactors. However, the very recent BEST results [519] favor large Δm_{41}^2 and large $\sin^2 2\theta_{14}$ in agreement with the Neutrino-4 best-fit values, see Section 6.4.1. The Neutrino-4 results are also in tension with limits obtained by PROSPECT [26]. A comparison of the Neutrino-4 result with other experiments was done in Ref. [552]. The Neutrino-4 claim can be tested by upgraded DANSS [553] and PROSPECT [554]. Currently Neutrino-4 is constructing a new detector with 3 times better sensitivity in comparison with the existing one [550]. Therefore, the situation with the Neutrino-4 relation with the Neutrino-4 results are also in tension with the Neutrino-4 claim can be tested by upgraded DANSS [553] and PROSPECT [554]. Currently Neutrino-4 is constructing a new detector with 3 times better sensitivity in comparison with the existing one [550]. Therefore, the situation with the Neutrino-4 claim will be clarified in 3–4 years.

Both DANSS [555,556] and NEOS excluded the RAA best-fit values at 5σ and 4.6σ , respectively. Recent PROSPECT results using 96 calendar days of reactor-ON data [26] showed no evidence of sterile neutrinos and also disfavored the RAA best-fit at 2.5 σ . Recent STEREO [557] result using 179-day reactor-ON data rejects the RAA at more than 99.9% C.L.

6.3.2. Future prospects

Recently, NEOS has finished its phase-II data-taking in October 2020, and their new results would be available in 2021 or 2022 with 500-day reactor-ON data, covering a full fuel cycle, with two sets of reactor-OFF data (before and after the reactor-ON period) for background subtraction. Neutrino-4 will upgrade their detector (Neutrino-6) with a pulse shape discrimination capability. DANSS will continue to take data until Spring 2022 to cover one more reactor-OFF period and will upgrade the spectrometer in 2022 in order to improve the energy resolution. PROSPECT plans to de-construct, repair and upgrade their detector because of an unacceptable number of non-functioning PMTs. PROSPECT is expected to redeploy the detector after its upgrade (PROSPECT-II) for additional years of data taking. STEREO collected 334-days reactor-ON data and finished data taking. SoLid has collected 196 (146)-day reactor-ON (OFF) data since 2018 and is expected to release new results hopefully soon.

6.4. Sterile neutrinos and other experiments

6.4.1. Radioactive sources

Radioactive ⁵¹Cr and ³⁷Ar neutrino sources have been used for the calibration of the Ga-Ge solar neutrino experiments GALLEX [558,559] and SAGE [560,561]. Using ⁷¹Ge production by neutrinos from the sources through the charged current

reaction ⁷¹Ga(v_e , e^{-})⁷¹Ge, the observed event rate was only 0.88 ± 0.05 of the expected one [561]. This so-called gallium anomaly could be explained by oscillations of electron neutrinos into sterile ones with mass-squared difference around eV² [562]. In order to test this hypothesis, the BEST experiment used recently a ⁵¹Cr source of a huge activity of 3 MCi placed inside a 50-ton liquid Ga target split into two nested volumes [563,564]. The ratios of the measured and expected rate were $R_{in} = 0.791 \pm 0.05$ and $R_{out} = 0.766 \pm 0.05$ for the inner and outer detector volumes, respectively [519]. These results are consistent with the gallium anomaly, and fitting all source experiments gives $R = 0.80 \pm 0.05$, which can be estimated to be a 4 to 5 σ excess [519,565]. This could be interpreted as oscillation of electron neutrinos into sterile ones with large mixing and $\Delta m_{41}^2 > 1 \text{ eV}^2$ (the BEST best-fit values are $\Delta m_{41}^2 = 3.3 \text{ eV}^2$ and sin² 2 $\theta_{14} = 0.42$). A large fraction of sterile neutrino parameter space preferred by BEST including the best-fit point is already excluded by the DANSS, NEOS, PROSPECT and STEREO experiments. The BEST results are also in tension with the Daya Bay, Bugey-3 and RENO limits [551] even at large Δm_{41}^2 . On the other hand, the BEST results are in a perfect agreement with the Neutrino-4 best-fit point [550], see Section 6.3.1.

A ⁶⁵Zn source was proposed for the next round of sterile neutrino searches at the BEST-2 experiment [566]. A ¹⁴⁴Ce source [567,568] was considered for sterile neutrino searches at the CeLAND [569] and SOX [570] experiments. Unfortunately both experiments have not been performed. However the technology of the source production was developed and can be used in the future. For instance, a possibility to use a ¹⁴⁴Ce source for sterile neutrino searches at Jinping laboratory is considered [571]. Radioactive sources can be used not only for the sterile neutrino searches but also for other goals. For example a 5 MCi ⁵¹Cr source was proposed [572] for studies of the coherent elastic neutrino–nucleus scattering that can be sensitive to new physics, see Section 5.4.7. Another proposal was to put a ⁵¹Cr source in a liquid xenon dark matter detector in order to test for new physics in neutrino–electron scattering [573]. Several experiments study the electron capture process for measurements of the electron neutrino mass and the search for sterile neutrinos in the keV range using ¹⁶³Ho, ¹³¹Cs, and ⁷Be isotopes [326,574–576].

6.4.2. Neutrino mass experiments

Sterile neutrinos of eV-scale also influence observables related to neutrino mass. The interplay with cosmological neutrino mass determinations is discussed in Section 6.5. For direct mass experiments, the relevant quantity is now a sum of four terms

$$m_{\beta}^2 = \sum_{i=1}^4 |U_{ei}|^2 m_i^2 \,, \tag{6.1}$$

that is, a sterile neutrino mixing with the electron neutrino would manifest itself as a distortion of the spectrum of the β -decay electrons, leading to a kink-like signature. It is important that the same sterile neutrino mixing as the one responsible for the reactor and gallium anomalies is probed here. The KATRIN experiment has used the same data set that lead to the groundbreaking neutrino mass limit of 1.1 eV [316] to look for this feature [318] (see also [577] for a phenomenological study). The result is seen in Fig. 6.1, which compares the 95% C.L. limits with various other sterile neutrino probes. KATRIN improves the exclusion of DANSS, PROSPECT, and STEREO reactor spectral ratio measurements for mass-squared differences larger than 10 eV²; reactor and gallium anomalies are constrained for $100 < \Delta m_{41}^2 < 1000 \text{ eV}^2$. The Neutrino-4 hint of large active–sterile mixing is at the edge of the current exclusion. Also shown in the figure is the expected 5-year sensitivity, which will improve the global sensitivity further. Assuming the smallest neutrino mass to be close to zero, a comparison with neutrinoless double beta decay is also made in the figure. Indeed, if neutrinos are Majorana particles, sterile neutrinos modify the effective mass (see Section 4.3) to

$$m_{\beta\beta} = \left| \sum_{i=1}^{4} U_{ei}^2 m_i \right|. \tag{6.2}$$

The limit of about 0.2 eV on the effective mass in the three-neutrino picture applies directly to the case of eV-scale sterile neutrinos. Both approaches, direct neutrino mass searches and neutrinoless double beta decay, are again testing quite similar parameter ranges.

Interestingly, the "sterile contribution" $m_4|U_{e4}|^2$ to the effective mass is about the same order as the one of the active neutrinos in the inverted hierarchy case. Therefore, both terms could cancel each other due to the presence of various Majorana phases [398]. This could imply that for the inverted hierarchy the effective mass can be very small, while for the normal hierarchy it is large. This is the opposite situation compared to the standard 3-neutrino interpretation.

These considerations and limits assume of course that the sterile neutrino is heavier than the active ones. The opposite case, a very light sterile neutrinos separated from three eV-scale active neutrinos is in principle also possible, but highly unlikely given the cosmological and terrestrial limits.

6.4.3. Solar and atmospheric neutrinos

The (2+2) scheme can explain the SBL anomalies and does not suffer from the appearance–disappearance tension present in the (3+1), but it is incompatible with the solar and atmospheric neutrino data [521], so it has been discarded. The (3+1) scheme can be easily made compatible with the solar and atmospheric data, as long as v_4 is essentially sterile

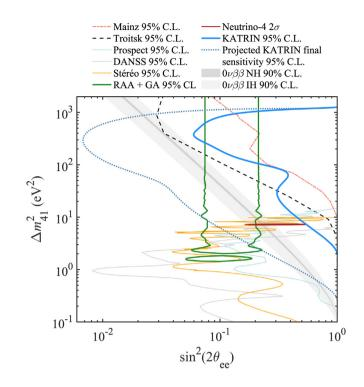


Fig. 6.1. KATRIN'S 95% C.L. constraints on sterile neutrino parameters in comparison with fits to the reactor and gallium anomalies, as well as with dedicated reactor neutrino experiments looking for sterile neutrinos. A comparison to neutrinoless double beta decay is also made. *Source:* Taken from Ref. [318].

and the other three mass eigenstates behave like in the standard three neutrino framework and are essentially active, i.e. $|U_{\alpha 4}|^2 \ll 1, \alpha = e, \mu, \tau$.

Solar neutrino experiments may, however, be sensitive to an even lighter sterile state. Although the standard LMA-MSW [236,237] has been believed to be for almost 20 years the solution to the solar neutrino problem, some tensions remain. The best-fit value of Δm_{21}^2 preferred by KamLAND [578], which controls the value of the global fits for this parameter, has been consistently somewhat higher than the one preferred by all the solar neutrino oscillation experiments combined [287]. The LMA-MSW solution for the value of Δm_{21}^2 indicated by KamLAND predicts a low energy upturn in the ⁸B energy spectrum not observed by SNO [53], Borexino [579] or Super-Kamiokande [62], as well as a slightly smaller day-night asymmetry than observed by Super-Kamiokande. This tension has decreased the level of significance from 2.2 σ to 1.14 σ , after the latest Super-Kamiokande solar neutrino result, which indicates a smaller day-night asymmetry and a slightly more pronounced upturn [580]. This problem is still, however, not completely settled yet. It has been suggested that a super-light sterile neutrino at the Δm^2 scale of $O(10^{-5}) \text{ eV}^2$ could explain the suppression of the upturn [581,582]. A precise measurement of the solar neutrino spectrum in the transition region could help to address this problem. The JUNO experiment, which will soon measure Δm_{21}^2 with a precision of a few per mill, can also search for sterile neutrinos at this Δm^2 scale using reactor neutrinos [65].

The search for sterile neutrinos with eV-scale mass splittings can be effectively carried out using atmospheric neutrinos in the GeV to TeV range. The power to constrain sterile mixing parameter space comes from the large amount of matter that neutrinos traverse when propagating through the Earth. Resonant disappearance of muon antineutrinos targets primarily Δm_{41}^2 (position of resonance) vs. θ_{24} (depth of deficit). Recent results by ANTARES, IceCube and Super-Kaomikande have provided constraints on a large range of parameters utilizing both GeV [244,583,584] and TeV energies [253,585]. There is also limited sensitivity to one of the three CP violating phases that are present if one sterile neutrino exists [244].

Studying atmospheric neutrinos does not just allow for a sensitive probe of the parameter space, it also comes with very different systematic uncertainties compared to other probes. The signature of sterile neutrinos in atmospheric neutrinos is generally at higher energies, reducing the impact of uncertainties due to the cross-sections and other nuclear effects/backgrounds. Therefore, for a convincing sterile neutrino discovery one would really want to see it in multiple probes, including atmospheric neutrinos (in a similar way as the historic solar neutrino deficit was not sufficient to establish neutrino oscillations).

6.5. eV-scale sterile neutrinos and cosmology

Cosmology data is sensitive to a possible existence of sterile neutrinos through the effective number of neutrino families N_{eff} . In the standard case of three species only, corresponding to the three active left-handed neutrinos, $N_{\text{eff}} = 3.044$ [385–387], where the excess from a value of 3 comes from a small reheating of the cosmic neutrino background by the e^+e^- annihilations that occur sufficiently close in time to neutrino decoupling to slightly affect the neutrino temperature. The neutrino temperature T_{ν} is commonly defined relative to the photon temperature T_{ν} by the relation

$$T_{\nu} = \left(\frac{4}{11}\right)^{1/3} T_{\gamma} \,. \tag{6.3}$$

The extra energy density is instead absorbed into the definition of $N_{\rm eff}$, via

$$\rho_{\nu} = N_{\rm eff} \frac{7\pi^2}{120} T_{\nu}^4. \tag{6.4}$$

where ρ_{ν} is the total neutrino energy density in the radiation-dominated era. Any value of N_{eff} in excess of the standard model value would indicate the contribution of additional relativistic relics such as sterile neutrinos.

The total energy density ρ_{tot} of the Universe at any given time dictates the expansion rate H(t) through $H^2(t) = 8\pi G_N \rho_{tot}/3$, where G_N is the Newton constant. In the radiation-dominated era, this translates into

$$H^{2}(t) = \frac{8\pi G_{N}}{3} (\rho_{\gamma} + \rho_{\nu}).$$
(6.5)

Thus any observation that is affected by the expansion rate at early times will directly constrain N_{eff} . The main two cosmological epochs that are sensitive to sterile neutrinos are therefore Big-Bang Nucleosynthesis (BBN) and the emission of the cosmic microwave background (CMB).

At later epochs, the exact timing of which depends on the particle mass, sterile neutrinos eventually become nonrelativistic. They will then contribute to the expansion rate of the Universe but not to the clustering on small scales since they will have free-streamed out of gravitational potential wells during the fraction of the Universe history when they were relativistic. The existence of sterile neutrinos can therefore also be constrained at late times by studying the clustering properties of the Universe on small scales. These constraints, however, are mostly relevant in the case of keV-sterile neutrinos, that we discuss in Section 8.4.2 on neutrinos as dark matter.

To contribute as $\Delta N_{\text{eff}} = 1$ to the effective number of neutrinos, the additional species would have to be thermally produced in the early Universe through oscillations with active neutrinos, such that both active and sterile neutrinos end up with the same temperature T_{ν} , although with a different normalization of the phase-space distribution [586]. The oscillation production is enhanced with larger mixing angles or shorter oscillation periods due to larger Δm^2 . Additional radiation does not need to be fully thermalized, however, in which case it could contribute with $\Delta N_{\text{eff}} < 1$.

Given the current best estimates of their mass (~1 eV) and mixing angle between the active and the sterile neutrino states ($\sin^2 2\theta \ge 10^{-3}$), sterile neutrinos associated with the SBL anomalies would be fully thermalized, hence contributing $\Delta N_{\text{eff}} = 1$. The expansion rate of the Universe prior to BBN would thus be increased (cf. Eqs. (6.4) and (6.5)), enhancing the neutron-to-proton ratio at the onset of BBN. Since this ratio fixes the abundances of the light elements, the measurement in particular of the abundances of ⁴He and deuterium impose interesting constraints on the effective number of neutrino families. Because BBN predictions for fixed N_{eff} depend on a single parameter, the baryon-to-photon ratio, the determination of N_{eff} from BBN exhibits some degeneracy with the baryon density. Current constraints from BBN are in the $N_{\text{eff}} = 3 - 4$ range, and thus cannot rule out fully thermalized sterile neutrinos.

The speed-up of the expansion rate of the Universe caused by additional radiation also impacts CMB measurements via the determination of the sound horizon at recombination. The data from Planck therefore also constrain $N_{\rm eff}$. Using its most conservative choice of priors, the Planck collaboration obtained the following bounds, $N_{\rm eff} < 3.3$ and $m_{\rm eff} < 0.65$ eV (95% C.L.), using the "TT,TE,EE+lowE" Planck data combined with lensing and BAO [305]. Here, $m_{\rm eff}$ is an effective sterile neutrino mass defined as $m_{\rm eff} = 94.1 \,\Omega_{\rm sterile} h^2$ eV, with $\Omega_{\rm sterile}$ the contribution to the energy density relative to the critical one and $h = H_0/100 \,\mathrm{km \, s^{-1} \, Mpc^{-1}}$ the re-scaled Hubble parameter. In the case of a thermally-distributed sterile neutrino, this parameter is related to the true mass by $m_{\rm eff} = (\Delta N_{\rm eff})^{3/4} m_4$.

The tightest result comes from the combination of BBN and CMB that provides a constraint on N_{eff} in the 2.9–3.0 range with an uncertainty $\sigma(N_{\text{eff}}) \sim 0.3$ (see the white paper [587] for a detailed review on the cosmological impact of eV sterile neutrinos). Such a constraint on N_{eff} is incompatible with a fully thermalized light sterile neutrino as currently favored by the best-fit parameters of short-baseline experiments. In addition, a thermalized light sterile neutrino in the eV mass range is too heavy to be compatible with the CMB constraint. These cosmological constraints can be alleviated in some BSM models in which, for instance, the sterile neutrino couples to a new light pseudoscalar degree of freedom [588]. Such models provide a good fit to BBN and CMB temperature data, even reducing the tension on the value of the expansion rate H_0 between early and late-time measurements. The inclusion of CMB polarization data, however, constraints the sterile neutrino mass to be less than 1 eV in this scenario. A global fit to cosmology data and short-baseline experiments only allows for a narrow window around 1 eV.

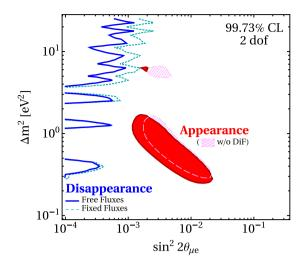


Fig. 6.2. Appearance versus disappearance data for the relevant mixing parameters $\sin^2 2\theta_{e\mu} = 4|U_{e4}U_{\mu4}|$ and Δm_{41}^2 at 99.73% C.L. for 2 dof. Disappearance data using free reactor fluxes (solid) or fixed reactor fluxes (dashed) are used. The allowed parameters are to the left of the dark and light blue lines. The shaded contours in red (pink hatched) are the allowed parameters from appearance data including (excluding) decay-in-flight LSND results.

Source: Taken from Ref. [590].

6.6. Global fits

We have seen in the previous sections that a variety of hints towards the existence of light eV-scale sterile neutrinos exists. All those hints need to be incorporated in a global fit, in analogy to the standard three-flavor pattern discussed in Section 3.6. The fits by different groups largely agree with each other [589–591].

With a fourth neutrino, the PMNS matrix is a 4×4 matrix that contains six mixing angles and three CP phases relevant for oscillations (three additional phases appear for Majorana neutrinos). Obviously, determining all those parameters would be a huge undertaking which would require a large number of different experiments.

The main hints stem from $v_e \rightarrow v_e$ disappearance and $v_\mu \rightarrow v_e$ appearance, as well as many constraints exist on $v_\mu \rightarrow v_\mu$ disappearance. In the relevant L/E regime for an eV-scale $\Delta m_{st}^2 = \Delta m_{41}^2$, unitarity implies that if $v_e \rightarrow v_e$ disappearance and $v_\mu \rightarrow v_e$ appearance exists, then $v_\mu \rightarrow v_\mu$ disappearance must exist. This argument is independent of the number of sterile neutrinos (there could be more than one), and leads to strong tensions in the global fits. The probabilities, in the relevant limit in which the large sterile mass-squared difference dominates, read

$$P(\nu_{\alpha} \to \nu_{\beta}) = 1 - \sin^2 2\theta_{\alpha\alpha} \sin^2 \Delta_{41}, \qquad P(\nu_{\alpha} \to \nu_{\beta}) = \sin^2 2\theta_{\alpha\beta} \sin^2 \Delta_{41}, \tag{6.6}$$

where $\Delta_{41} \equiv \Delta m_{41}^2 L/4E$, $\sin^2 2\theta_{\alpha\alpha} \equiv 4|U_{\alpha4}|^2(1-|U_{\alpha4}|^2)$ and $\sin^2 2\theta_{\alpha\beta} \equiv 4|U_{\alpha4}|^2|U_{\beta4}|^2$. To be more specific, $P(v_e \rightarrow v_e)$ depends on $|U_{e4}|$, $P(v_{\mu} \rightarrow v_{\mu})$ on $|U_{\mu4}|$, and $P(v_{\mu} \rightarrow v_e)$ on $|U_{e4}U_{\mu4}|$. The tension is displayed in Fig. 6.2, where the two regions according to appearance and disappearance have very little overlap. It is independent of the assumed reactor flux, and also on which data set one excludes in the fit: the *p*-value that appearance and disappearance data agrees never exceeds 10^{-5} [590] (see also [589]). The inclusion of extra sterile states may alleviate some of this tension [590,592,593], but the latest result from IceCube further discards some regions of these solutions [585], see Section 6.4.3. The obvious solution to this issue is to conjecture that one (or both) sets of results are not reliable. Individual fits to appearance and disappearance and solution to this issue is to conjecture that one (or both) sets of results are not reliable. Individual fits to appearance and disappearance and disappearance and disappearance and disappearance and disappearance and disappearance data are therefore useful. The results of such a fit are seen in Fig. 6.3.

It is also possible to fit the oscillation experiments including cosmology data [595,596], or with β decay data, which is shown in Fig. 6.4. One identifies a tension between the active–sterile oscillations indicated by the reactor flux deficit and the combined tritium and reactor spectral-ratio measurements. Since all these aspects are in flux, it is too early to take this very seriously. However, it shows the interplay of different approaches to the problem, which will be central in the coming years, when the issue of sterile neutrinos will be hopefully settled. Regarding cosmology, the analysis of data should keep the effective number of relativistic degrees of freedom N_{eff} , or its difference $\Delta N_{\text{eff}} = N_{\text{eff}} - 3.044$, into account. As expected, cosmology data does not allow an eV-scale sterile neutrino (recall though the possibility to allow this via new physics mentioned in Section 6.5), though for smaller masses (which cannot explain the reactor flux deficit) present experiments reach parts of parameter space to which cosmology data is currently not sensitive.

6.7. Searches for sterile neutrinos beyond eV

Sterile neutrinos may exist at various scales, see Section 8.5, and one can search for them in a variety of ways. Their mass may lie below or above the eV-scale, with most activity dealing with the case of heavier sterile neutrino masses.

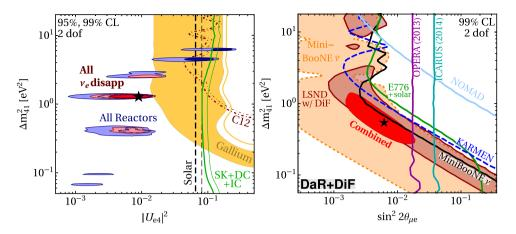


Fig. 6.3. Fit results on sterile neutrinos using only $\nu_e \rightarrow \nu_e$ disappearance (left) and $\nu_{\mu} \rightarrow \nu_e$ appearance (right). *Source:* Taken from Ref. [590].

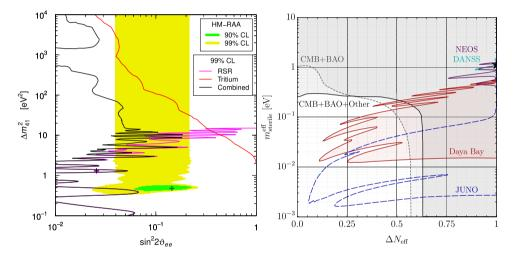


Fig. 6.4. The left plot shows in green and yellow the 90% and 99% C.L. areas coming from the reactor flux deficit solution, while the pink line shows the result of an analysis of reactor experiments with spectral ratio measurements (RSR). A combination of Mainz, Troitsk and KATRIN tritium experiments is seen in red, which can be combined with the RSR fit to the black line. Taken from Ref. [577]. Here $\sin^2 2\theta_{ee} = 4|U_{e4}|^2(1 - |U_{e4}|^2)$. The right plot shows constraints in the plane of ΔN_{eff} and sterile neutrino mass from reactor experiments, including prospects of the future JUNO project. Taken from [594].

This includes even masses around the TeV-scale, where they would be produced at colliders [597]. Lower mass neutrinos below GeV are usually searched for in decays of mesons, where instead of the usual active neutrinos, sterile neutrinos are emitted. In all searches, the mass of the sterile neutrino and its mixing with the active neutrinos of flavor e, μ or τ is constrained. The effect of such neutrino changes both the overall rate and the energy distribution in a non-trivial manner [598,599]. The search for those particles also includes astrophysical observations, cosmological constraints, electroweak precision tests, or neutrinoless double beta decay, if the sterile neutrinos are Majorana particles. A summary of various limits, taken from [600], can be found in Fig. 6.5.

An interesting regime is the one of masses around a few keV, where neutrinos become attractive warm dark matter candidates, see Section 8.4.2. Noteworthy approaches to search for those particles are the TRISTAN detector upgrade for KATRIN (β decay of tritium) [319], the BeEST experiment (electron capture of ⁷Be implanted into superconducting tunnel junction quantum sensors) [576] or HUNTER (electron capture of ¹³⁷Cs in a magneto-optical trap) [602]. Indeed, BeEST has already obtained the best laboratory mixing limits in the range between 100–800 keV, planing to improve these limits by 3 orders of magnitude in the next 5 years. The use of quantum sensors and atom/ion traps for searches of new physics related to neutrino is promising, see also Section 7.2, and may eventually reach the cosmologically interesting range of mixing angles below ~10⁻⁵.

Another noteworthy scenario is related to "resonant leptogenesis", see Section 8.4.3. In principle one can arrange sterile neutrinos to be almost degenerate in mass, which enhances the CP asymmetry in their decay and arrange leptogenesis at

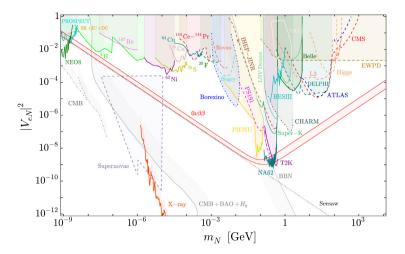


Fig. 6.5. Constraints on the mass of a sterile neutrino and its mixing with electron neutrinos from a variety of astroparticle and particle physics searches. Source: Taken from [600].

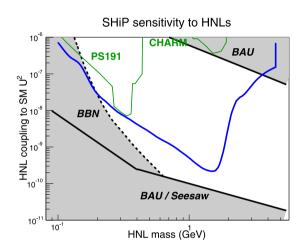


Fig. 6.6. The white region displays mass and mixing of sterile neutrinos, here called HNL (Heavy Neutral Lepton), which can lead to successful resonant leptogenesis. Green lines are constraints from past experiments, the blue line is the expected sensitivity of SHiP. *Source:* Taken from [601].

GeV-scale temperatures. Fig. 6.6 shows the possible parameter space of the " ν MSM" [603] and the experimental sensitivity of the SHiP experiment [601].

6.8. The number of neutrinos: Summary

Various hints for the existence of light eV-scale sterile neutrinos exist, originating from neutrinos from nuclear reactors, accelerators and radioactive sources. It is likely that not all of those hints are correct. Nevertheless, the long-standing nature of the hints and the lack of fully convincing other explanations of the experimental anomalies has lead to an active pursue of dedicated experiments looking for sterile neutrinos. Furthermore, every neutrino (not necessarily oscillation) experiment has sensitivity on such particles as well, providing complementary information. Moreover, renewed interest in the calculation of nuclear reactor fluxes has arisen. Sterile neutrinos can easily be motivated by theoretical considerations, but essentially always their mass is much larger in such scenarios. Hence, a confirmation of their existence would have strong consequences for model-building.

If those particles are verified, the overall mass of neutrinos is increased by at least the square-root of the Δm^2 associated to the apparent sterile neutrino oscillations. This has impact on neutrino mass experiments and measurements. Direct searches such as KATRIN start to provide competitive constraints on the scenario, as well as neutrinoless double beta decay experiments, in case the sterile neutrinos are Majorana particles. Cosmology strongly disfavors the existence of sterile neutrinos, both from the overall mass-scale, as well as the number-of-neutrino point of view. If confirmed in

terrestrial experiments, sterile neutrinos as motivated by the above mentioned anomalies would require rather non-trivial modifications of early Universe cosmology.

Within the next few years the question on whether eV-scale sterile neutrinos exist, is expected to be answered.

7. New technologies, cross-over to other science, and frameworks for neutrino physics

7.1. Introduction and community

Neutrino physics covers a huge spectrum of experimental, technological and theoretical aspects. It is therefore not surprising that one can identify sub-communities with connections to many other scientific and technological topics in neutrino physics and to other fields of science. In particle physics these are groups coming from high energy physics, doing experiments with beams and using corresponding detector technologies. Groups with a nuclear physics background tend to work with neutrinos at lower energies where very different methods and technologies are used. A third sub-group comes from astrophysics, where neutrinos are important, for example for the evolution of stars and for supernovae. Yet another sub-group comes from cosmology, clearly again with very different techniques and requirements. A final sub-group are theorists who often tie some or all of the other groups together into a global picture of neutrino physics.

We list in this section a number of the these diverse technologies and methods to indicate directions which are important for the future of neutrino physics. We touch on many relevant topics, but note that we do not claim that this list is complete. Note also that the ordering or length of the text does not express any preference. Instead this compilation should be seen as directions which all are very interesting and deserve in principle to be further improved due to their valuable potential. Some technologies are more mature or exist and can be/are more or less realized, while others need more R&D. These topics are listed in the **"Technologies and Capabilities"** subsection. Another direction can be called scientific **"Infrastructure"** which is important for the often spacial environments where experiments are performed.

It is important to keep in mind that – as in the past – new ideas will emerge which can change the landscape significantly. We would like to emphasize therefore the importance of an adequate level of flexible R&D funds. Similarly theory support is very important since it unites the vastly different experimental efforts and since it comes up with new ideas which trigger exciting new experimental projects.

Decisions for the most promising big or small experimental projects requires continuous careful scientific discussions and a balancing of the effort to gain ratio by the world-wide community. At the same time one must keep the lead times of big projects in mind. Good international cooperation and coordination is therefore very important for best science results by making best use of resources for developments, for R&D efforts, for experiments with similar goals and for shared infrastructure facilities.

7.2. Technologies and capabilities

• Accelerator neutrinos: In 1961 the first true neutrino beam was created at CERN using the Van der Meer horn to focus pions produced in the bombardment of a solid target by protons extracted from the PS. Such horn-focused beams have been used at CERN, ANL, BNL, FNAL, IHEP, KEK, and J-PARC, first to establish the quark-parton model and the Standard Model, and then to study neutrino oscillations and to search for new phenomena such as the existence of sterile neutrinos. Future exploration of the nature of neutrino flavor using neutrino-beams produced by accelerator facilities will continue to exploit the technique pioneered at CERN.

The Deep Underground Neutrino Experiment (DUNE) [604–608] in the US and the Tokai-to-Hyper-Kamiokande (Hyper-K) [609–612] experiment in Japan will use horn-focused pion beams produced using proton-beam powers in excess of 1 MW to search for the violation of CP invariance in the neutrino sector. The high-flux beams illuminating the large DUNE and Hyper-K detectors will allow very large data sets to be accumulated. Projections of the rate at which data will be collected indicate that the statistical error will be reduced to the percent level by 2028–30.

The Short Baseline Neutrino (SBN) program at Fermilab will be served by the horn-focused Booster Neutrino beam. Over the coming half decade, the SBND, MicroBooNE, and ICARUS experiments will place make stringent tests of the consistency of the three-neutrino mixing paradigm and explore the anomalous results reported in the study of short-baseline neutrino oscillations reported elsewhere in this report.

• Systematic uncertainties on beam neutrino fluxes, their flavor composition and neutrino cross-sections impact future neutrino experiments, Hyper-K and DUNE. Thus, precise measurements of the beam neutrino fluxes and neutrino cross-sections (1% level) are necessary to maximize the sensitivity of the next generation of long-baseline experiments, and to take the next step in sensitivity.

Precision CP phase measurements would, in particular, be greatly improved by facilities and detectors to directly measure the interaction cross sections of electron–neutrinos and electron antineutrinos. Existing experiments mainly use muon neutrino beams with small electron neutrino components and electron neutrino cross section predictions rely on low-statistics measurements and extrapolation from muon neutrino scattering results. These measurements can be done in muon decay rings by *v*STORM [613] or in instrumented decay tunnels by ENUBET [614].

The muon decay ring is a facility to provide a muon beam and a test bed for accelerator and detector technology. At ν STORM, the flavor composition of the neutrino beam is known and its energy spectrum may be determined

precisely, courtesy of advanced detector techniques, using the storage-ring instrumentation. It would be the first neutrino-beam facility to be based on a stored muon beam and will provide a test-bed for the development of the technologies required for a multi-TeV muon collider and/or a neutrino factory. It will also serve the nuclear physics community by providing a unique 100% polarized probe of flavor-dependent collective effects in nuclei.

Optimization for electron neutrino measurements will require different beam tune and detectors designed to sign analyze electrons. ENUBET will be the first "monitored neutrino beams" by monitoring the leptons in the decay tunnel at the single particle level. In particular, the use of an instrumented decay channel to constrain the energy of electron–neutrinos produced in kaon decays will be studied.

• Detectors for precision neutrino oscillation: Neutrino oscillation experiments, for both measurement of three-flavor oscillation parameters, including a CP phase, as well as searches for sterile neutrinos, require a neutrino source and one or more detectors. Detector technologies for existing and planned neutrino oscillation experiments are diverse, ranging from fine-grained low-threshold detectors for very-short baseline reactor experiments, to hundred-ton-scale tracking time projection chambers for short-baseline oscillation experiments, to large, homogeneous liquid volumes of tens-of-kiloton scale, for long-baseline beams. For oscillation experiments, one needs to measure neutrino energy and flavor with high statistics and resolution. This requires generically a well-understood, high-intensity source, coupled with a high-mass, high-performance detector.

In general, one needs fine granularity that enables precision reconstruction of the neutrino interaction final state, in order to tag the interacting neutrino's flavor and determine neutrino energy with high resolution. Especially above the hundreds of MeV range, systematic uncertainties in oscillation parameter determination may eventually be dominated by understanding of neutrino interaction cross sections. Therefore, well-understood neutrino beams and detectors that enable measurements of these cross sections will be a vital component of a future program.

- Novel techniques to search for sterile neutrino searches are also tried using beam-neutrinos produced by muon decay at rest (DAR) in JSNS² [615] and by ⁸Li beta decay in IsoDAR [616] where ⁸Li is formed mostly by ⁷Li capturing neutron produced by proton beam striking a beryllium target. Neutrinos produced from the world's most intense proton source would allow to explore leptonic CP violation and the neutrino mass ordering in ESSnuSB [617].
- Improved detectors for MeV events: For rare phenomena searches such as neutrinoless double beta decay, low radioactivity material for shielding and sensor apparatus material have been important. In addition, high-sensitivity underground searches now require thorough understanding of muon spallation and its products. These experiments require measurements of detailed production cross section and shower propagation for a useful background estimation. Muon beam experiments should be conducted systematically for relevant nuclei for this purpose. Isotope enrichment and purification of detector materials have been vigorously studied for better signal to noise ratio, and these should be extended for much larger mass aiming at several tens of ton target material. Future large mass detectors will naturally require large area and high quantum efficiency photon sensors for good energy resolution. This will also require capability of particle identification (e.g. Timepix-based detectors) and directional information for a reliable discovery and for understanding underlying physics.
- Improvement in photon sensor technologies: For several decades, photomultiplier tubes (PMTs) have been the working horse in neutrino- and dark matter detectors, e.g., in aforementioned large-scale water-Cherenkov detectors. PMTs have been tremendously improved over the years and have potential for future improvements to further increase their performance in specialized applications such as ultra-low-background experiments or cryogenic environments. PMTs are being developed where the dynode structure is replaced by either a multi-channel plate detector or by a silicon-based electron-to-digital converter. These developments aim at increasing the performance and reducing the cost of the integrated detection system. However, to date conventional PMTs remain the photosensors of choice for large volume neutrino detectors. This is not just because of the cost advantages per photo-sensitive area but also due to lower noise associated with PMTs and their demonstrated long-term stability. At the same time, the trend to ever larger PMTs has stopped and instead applications with larger numbers of medium sized PMTs (3-4 inch), that can be produced in large quantities for modest costs, have become more frequent. In water-Cherenkov neutrino detectors, several of these smaller PMTs are typically arranged in a transparent pressure sphere pointing in different directions, providing the advantage of additional spacial or directional information. With an increase in target volume in future neutrino detectors, and thus an increase in sensitivity, large areas within the detector volume must be covered with PMTs. Thus, further development of low-cost photo-sensors and corresponding readout electronics is required.

In certain applications, such as noble-gas neutrino detectors, Silicon PhotoMultipliers (SiPMs) are becoming the devices of choice. Their intrinsic low radioactivity, low bias voltage of typically less than 100 V, high gain of 10^5-10^6 , and gain stability towards temperature and bias fluctuations gives them a competitive edge compared to PMTs and avalanche photodiodes. Especially when operated inside cryogenic, liquid noble-gas detectors, their dark count rate and correlated noise are at sufficiently low levels, effectively enabling single-photon counting. The sensitivity of SiPMs to vacuum-ultra-violet photons has improved over the years to photon-detection efficiencies (PDEs) of more than 15% at 175 nm [618], the scintillation wavelength in liquid xenon [619]. Their PDE to 128 nm scintillation photons in liquid argon still remains insufficient for direct photon detection, thus wavelength shifters are required to shift the wavelength towards the visible range where SiPM PDE peaks. Further development to increase the PDE in the ultra-violet spectral range should be pursued for future application of SiPMs in liquid

noble-gas detectors. Next-generation experiments require SiPM coverages of several square meters to be covered by SiPMs. This necessitates the integration of SiPMs, which are on the order of 1 cm² in area, into larger modules and development of readout electronics that can be placed in close proximity to the SiPM modules in order to reduce cabling. The placement of SiPMs and readout electronics in liquid noble-gas detectors puts constraints on the acceptable power consumption in order to prevent boiling and the creation of bubbles. Due to the placement inside the detector volume, low radioactivity levels are required for these cryogenic electronics. Readout electronics, such as low radioactive cryogenic ASICS, and integrated SiPM modules should be developed further. Low radioactive SiPM modules including cryogenic readout electronics will transform light detection in noble-gas neutrino and dark matter detectors if large areas can be covered at a moderate cost. Development of fast timing electronics may enable additional topological suppression of background events in liquid noble gas detectors, such as in xenon [620], and should be pursued.

- Better and novel neutrino sources: Radioactive sources are very compact and powerful sources of (anti)neutrinos with well known spectra. They can be used in various studies for example in sterile neutrino searches, investigations of coherent neutrino-nucleus scattering, and searches for new phenomena in neutrino–electron scattering. Radioactive ⁵¹Cr and ³⁷Ar neutrino sources have already been used for the calibration of the Ga-Ge solar neutrino experiments GALLEX and SAGE. A ⁵¹Cr source of huge activity of 3 MCi was successfully produced and used by the BEST experiment in searches for sterile neutrinos. The technology of a ¹⁴⁴Ce source production was developed for sterile neutrino searches. High activity ⁶⁵Zn and ¹⁷⁰Tm sources are also being considered by the BEST collaboration [519]. The development and production of radioactive sources require close cooperation between fundamental science and the nuclear power industry.
- Reactors as strong neutrino sources: Nuclear power reactors are one of the strongest neutrino sources which allow very interesting experiments. Access to very promising sites close to strong reactor cores requires close cooperation with the industry operating nuclear power plants. Such sites have, however, very strong limitations for the allowed technologies and access (both safety). This requires special low background techniques which is acceptable for a given site. Proximity to the reactor core gives more flux, while it often excludes most liquids, cryogenic equipment and special gases. Technologies which are compatible with the requirements should be further developed.
- Nuclear safeguarding: neutrino detectors are potentially useful for nuclear safeguarding applications. A recent study [621] has evaluated the potential, coming to the conclusion that while for many existing reactors, current IAEA safeguards are sufficient, there are possible use cases for neutrino monitoring associated with advanced reactors. Other possibilities identified in Ref. [621] include: future nuclear deals involving cooperative monitoring or verification, non-destructive assay of spent nuclear fuel [622], and post-accident response. Technology development is desirable for these use cases.
- Continued development of noble liquid detection technologies: Liquid Argon Time projection chambers (LArTPC's) have come of age as large scale detectors for accelerator based neutrino experiments. Current devices rely upon wire or pad based multi-view 1-dimensional readout for the coordinates perpendicular to the drift direction. Truly 3-D detectors using full 2-D pixel readout have been developed and now being deployed, for example in ArgonCube [623] and the future DUNE near detector [624].

Large LArTPC's pose significant technical challenges due to the need for high electric fields (500 V/cm) over many meters in a high purity cryogenic environment. These experiments rely on sophisticated high volume filtration systems, which lead to bulk motion in the active medium and requires constant monitoring. High voltage systems need to be robust against sparking and capable of dealing with very large stored energies. Detector electronics may need to be placed in high voltage regions, which is leading to the development of optical methods for power delivery and signal transmission. See [625] for a very recent overview of current LArTPC technology. Continue development of these vital engineering technologies will be required as LArTPC detectors grow from the 1 kT (ProtoDUNE) to the 10–20 kT (DUNE) scale.

Noble liquids allow also very powerful low background neutrino experiments. The operation and construction of such detectors employs technologies which have significant overlap with direct dark matter detection experiments based on noble liquids. In neutrino physics these experiments aim especially at neutrinoless double beta decay of xenon ¹³⁶Xe, either enriched or with a natural abundance of 9% in xenon TPCs, both liquid and gaseous. 3-D event reconstruction in the TPC allows to select the cleanest inner part of the liquid xenon as active volume, while an outer layer acts as further shielding aiming at completely suppressing background events.

This has been demonstrated in the liquid xenon TPC of the EXO-200 experiment where 2-D drifted electrons were read out by two wire planes [626]. Ionization readout tiles with orthogonal metal charge-collection strips [627,628] are being developed for full 3-D event reconstruction in the nEXO liquid xenon TPC. The $2\nu\beta\beta$ background is, however, intrinsic and cannot be removed by 3-D event reconstruction. Therefore R&D is being performed to identify the ¹³⁶Ba daughter isotope as a clear indicator for the ¹³⁶Xe-decay [629]. Recent progress has been made in the identification of individual Ba atoms [630], and Ba⁺ [631] and Ba⁺⁺ [632] ions. These developments should be pursued along with the challenging developments of techniques to extract barium from the detector volume. In a nEXO-style detector with only $2\nu\beta\beta$ decays contributing counts to the region of interest, the sensitivity would increase by a factor of 3–4 compared to the projected nEXO sensitivity [354].

Another route is to look for neutrinoless double beta decay of natural xenon ¹³⁶Xe in the DARWIN project [633]. The purpose of this detector which uses a dual phase liquid xenon TPC is primarily to look for dark matter. The 50

tonnes of natural xenon contain about 4.5 tonnes of ¹³⁶Xe which allows to search in addition to dark matter for neutrinoless double beta decay with an interesting sensitivity [71]. Such a detector would also be sensitive to solar neutrinos [72] and neutrinos from galactic supernovae.

Scintillation light from noble gases can provide fast timing and enhanced low energy trigger capabilities. An extensive program studying light emission from Ar and Xe, with Xe doping of large volume Ar detectors, or H2 (or D2) doping of large Xe detectors are promising technologies to get more out of a given size of these experiments.

- New scintillator technologies: Liquid scintillator detectors with photomultipliers (PMTs) on the outside have been a work-horse technology in neutrino physics for several decades. This can and should be further improved by developments of improved scintillators with better optical properties, better radiopurity, improved stability and light yield combined with further improved PMTs or novel optical sensors. Growing detector sizes lead, however, to a number of challenges which warrant in addition new developments to meet the functional, cost, reliability and environmental requirements. An example is a water based liquid scintillator detector [634], currently in a R&D phase. Another example is wax-like scintillator [635] which allows high and stable loading without being an environmentally more difficult liquid. This may be important for future experiments on neutrinoless double beta decay aiming at the normal mass hierarchy. The wax-like scintillator additionally warrants the development of new readout technologies, e.g. based on optical fibers [215].
- Low energy low threshold detectors: Low energy neutrinos lead to events with low recoil energy (electron or nucleus scatters) which requires detectors with lowest possible threshold. Coherent scattering at low energies and very high neutrino fluxes at reactors allow interesting experiments to test coherent scattering and to search for new physics. An example is germanium PPC detector technology, for which the threshold has already been demonstrated for kilogram-size ultra low background detectors at a few hundred eV levels (see e.g. [636]). These detectors can and should be further improved. Even lower thresholds are studied for other materials, such as cryogenic bolometers [637].
- Water Cherenkov detectors have a long history of success and are able to scale to very large sizes. Here improvements in photon detector technology, for low cost, high quantum efficiency, and fast timing, could have a major impact on the cost and efficiency of future larger detectors such as Hyper-K. Adding at sub-percent level gadolinium to the water will improve searching for proton decay and supernova relic neutrinos. Adding liquid scintillator to water will improve energy resolution and threshold, and R&D studies on water-based liquid scintillator techniques are in progress. Water Cherenkov technology will continue to play an important role from exploring fundamental properties of neutrinos and neutrino astronomy to its application to nuclear monitoring at a remote distance. The potential of water Cherenkov technology would be maximized when combined with advanced technologies in photon detection, background tagging and light yield increase.
- Much larger detector for cosmogenic and astrophysical neutrinos (including radio detection techniques): Cubickilometer sized neutrino detectors are required to observe cosmic neutrino flux at PeV (10¹⁵ eV) energies, however, for exploring cosmic neutrinos with EHE (10¹⁸ eV) energies, the required sensitive volume needs to increase by 1–2 orders of magnitudes. For these highest energies, open water/ice Cherenkov neutrino detectors are surpassed by radio detectors as a more economic technological choice.
- Advancing R&D on high resolution techniques for separating relic neutrino capture from β-decay endpoint electrons: Development of RF tracking methods to dynamically select endpoint electrons through cyclotron emission radiation, new electromagnetic filter methods to transport endpoint electrons to cryogenic microcalorimeters and target substrates that maintain the intrinsic energy separation at the endpoint due to neutrino mass.
- Metallic magnetic calorimeters (MMCs) are low temperature detectors being operated at milli-kelvin temperatures. They are characterized by very good energy resolution, excellent linearity and a fast detector response and they can be further improved for future experiments. They are composed by an absorber, suitable for a particular application, which is tightly connected to a paramagnetic temperature sensor, typically Au:Er or Ag:Er sitting in a static magnetic field. The sensor, in turn, is weakly connected to a thermal bath kept at constant temperature. When a particle deposits energy in the absorber, the temperature of the detector slightly increases leading to a change of magnetization of the sensor which is then detected as a change of magnetic flux in a suitable pick-up coil. Low noise large bandwidth readout is achieved by using the two-stage SQUID scheme. Recently the concept of microwave SQUID multiplexing has been adapted for the readout of large MMC arrays, only slightly decreasing the single channel readout performance.

MMCs are already used in a large variety of experiments. In general, quantum sensing in neutrino experiments using also transition edge sensors (TES) or superconducting tunnel junctions (STJ) remains a promising technology. In the field of Neutrino Physics, MMCs have been selected for the ECHo experiment aiming at the neutrino mass scale by analyzing the endpoint region of the electron capture spectrum of ¹⁶³Ho, and for the AMoRE experiment developed for the search of neutrinoless double beta decay in ¹⁰⁰Mo. Thanks to the very good performance which was already achieved both for very tiny detectors, as the one used in ECHo, and for macroscopic detectors, as the one used in AMoRE, as well as to the possibility to adapt the design and particle absorber material, MMCs can be further optimized to meet the requirements of new applications in neutrino physics. For example, a natural extension of the technology developed for the AMoRE experiment, would be to apply small scintillating crystals of different chemical composition for the measurement of coherent neutrino nucleus scattering.

- Atomic tritium: Experimental systematic effects and theoretical uncertainties associated with molecular tritium limit the targeted sensitivity of current neutrino mass experiments to 0.1–0.2 eV. The beta decay of tritium molecules not only adds a significant broadening (of $\sim 0.4 \text{ eV}$) to the measured endpoint, which corresponds to a limit of the possible energy resolution, but also shifts it by about 8 eV [638,639]. Since this constrains the neutrino mass sensitivity of any tritium-based direct measurement, it motivates the transition from molecular to atomic tritium sources. Technical challenges are the generation of atomic tritium, subsequent cooling it down to K to mK ranges to make it accessible for spectroscopy, while preventing its recombination at any surfaces. Future experimental approaches for precision physics from tritium beta-decay investigations (e.g., determination of the neutrino mass with 40 meV sensitivity or the search for relic neutrinos) will depend on reliable infrastructures to supply atomic tritium sources and beams with high throughput, while complying with the very stringent upper limits on remaining traces of tritium molecules as well as maintaining purity, and long-term stability. Indeed, for future experiments based on atomic tritium the processing will be even more challenging as the generation of a purely atomic tritium beam requires additional stages such as dissociation and beam cooling which reduces the ratio of fiducial tritium activity in the source vs. the amount of employed tritium. Furthermore, atomic tritium is more chemically active than the molecular form which also increases the impurity generation rates. Therefore, specialized tritium processing facilities are required to cope with the expected high total throughput of tritium. Thinking further, future experiments involving high-intensity neutrino sources from several 100 g of bound tritium need facilities for the safe preparation of these ultra-strong sources. The scientific measurements may then take place at a different location with a tritium handling license – which therefore reduces the demand for permanent tritium processing compared to neutrino mass experiments.
- Simulation tools for future projects: Larger and more complex neutrino projects tend to be more costly than previous experiments and require decades to build and operate. It is therefore very important to develop tools which are able to simulate and assess a project's potential as realistically as possible. An example is the GLoBES [640] simulation package which was developed for neutrino beam experiments and where all relevant properties of the source and of a realistic detector are encoded in a general language. This allows to vary assumed parameters in order to optimize projects. This and similar tools for other applications become more important and should be systematically supported.

Detector simulation codes such as Geant4 [641], FLUKA [642] and MARS [643], will continue to play an important role, as they allow precision simulation of particle interactions at energies ranging from eV to TeV. These codes are used at all phases of an experiment, from initial beam line and detector design to final extraction of precision parameters. Additional simulated physics processes will continue to be needed as well as continuous efficiency improvements in the codes themselves. These codes were mainly developed for particle physics and now have very broad impact in fields ranging from Mars exploration to proton therapy.

Neutrino interaction simulation codes, as discussed in Section 5 will also continue to improve as more data constrains the existing models.

- Reconstruction tools, machine learning: the reconstruction of neutrino properties from complex interaction final states recorded by fine-grained detectors requires sophisticated algorithms. Neutrino experiments also often face the challenging problem of sifting subtle neutrino signals from overwhelmingly large backgrounds. In both of these cases, machine-learning algorithms can be effectively deployed. For some real-time applications, such as for triggering, such fast machine-learning algorithms can be implemented on FPGAs.
- Improved data management and readout technologies: As neutrino detectors have grown in size and in spatial resolution, the data volumes they generate have grown. Interest in low energy-threshold physics such as supernovae and solar neutrinos means that aggressive zero-suppression is unwise. For example, the existing ProtoDUNE and MicroBooNE LATTPC detectors generate 100–200 MB of data for a single readout, with lossless compression only gaining a factor of three reduction. A single 5 ms readout of a DUNE far detector module is 2–6 GB in size while a full supernova readout over 100 s would generate 100–400 TB of data. Data volumes from large water-based detectors are smaller but not by orders of magnitude. Raw signals from wires and photo-detectors need to be identified as energy depositions and then combined to form interactions. The raw size of the data unfortunately requires that data be split up for processing and then combined once energy deposits have been found. At that point novel pattern recognition algorithms take over.

These sophisticated high precision event reconstruction algorithms are CPU intensive. These problems are well suited to the effective use of the latest hardware (CPU, GPU and FPGA accelerators) and software technologies (deep learning, graph neural net, complex-valued neural net etc.) but will require substantial development due to the unique geometry and event size in neutrino interactions. Overall the computational needs for an individual neutrino experiment are not as large as those for LHC experiments, but the novel computational "shape" of the problem, with large data volumes needing to be held in memory at the same time, or distributed and recombined after processing, requires new algorithmic development.

Once events have been reconstructed, extraction of neutrino oscillation parameters in the presence of large numbers of uncertainties is equally challenging computationally. For example, the NOvA parameter extraction [248] has relied on the supercomputer facilities at NERSC.

Neutrino experiments are now collaborating with other large experiments via the High Energy Physics Software Foundation (HSF) [644] in the development of common tools for managing and reconstructing the data from HEP

experiments. Examples include the adoption of Rucio [645] for file management, large scale databases for calibration and data description and the use of worldwide computing grid capabilities. This collaborative work will have impact across the field of HEP and in nuclear physics and astrophysics.

7.3. Infrastructure

7.3.1. Supporting capabilities for the science at underground facilities

Neutrino detectors that study natural processes and sources often require low radio-background construction, and ultra-low radioactive environments to observe the rare and weak signals from the neutrino interactions. To provide the latter ultra-quiet environment requires shielding from cosmic radiation and local radioactivity, which point to hosting such detectors deep underground. This is a similar requirement within the search for Galactic dark matter, and so the neutrino and dark matter communities share similar problems in creating ultra-quiet environments.

A network of deep underground labs have been established around the world for both neutrino and dark matter studies in physics, and a growing list of additional science objectives that require this quiet environment. The greatest constraint on background levels is currently being placed by neutrinoless double-beta decay systems, to prevent cosmogenic activation of isotopes that might lead to background events in the region of interest. As tonne-scale, or larger, detectors are developed, either greater depth of better veto and shielding systems are required. Currently there are two facilities below 2 km depth in the world, and several shallower facilities developing shielding strategies. To shield local radiation also requires effective and usually active shielding, such as large water-Cherenkov or liquid scintillator veto systems, which can also be tasked as test facilities where full scale systems may need to be deployed for background assays.

In addition to the physical environment, underground laboratories are enhancing their support for additional services and systems, such as liquid noble and cryogenic systems, safety and environmental control, accessibility and logistics, and project management.

To facilitate the delivery of the scientific program, collaboration and sharing of best-practice between the facilities would be strongly encouraged. This should include an audit of available and accessible underground cavities and halls, which should be assessed against the community plans; to ensure the facilities can provide appropriate space for future projects. This will require an optimization between depth, scale, location and capability.

7.3.2. Supporting capabilities for low background experiments

Many low energy neutrino experiments have very low event rates and it is therefore of out-most importance to further improve techniques or to develop new technologies to identify and mitigate natural radioactivity. Facilities for γ , α and Rn screening have already remarkable capabilities, but their sensitivity should be further improved. An example is the work towards a new generation of GeMPI detectors with even better sensitivity as the existing ones. The growing number of bigger neutrino detectors (together with larger direct dark matter detection experiments) require also an enlarged capacity of screening facilities. The gamma screening program must be accompanied by complementary direct radon emanation measurements, which are extremely sensitive to surface impurities. High sample throughput rates as well as strict reproducibility can be achieved by an automated system as pioneered in [646]. Inductively Coupled Plasma Mass Spectrometry (ICP-MS) is another important supporting technology since it is complimentary to gamma screening and can achieve excellent sensitivity for long-lived isotopes like ²³⁸U, ²³²Th, and ⁴⁰K. In addition promising new directions could be realized, like a counting facility with low background comparable to that of real neutrino detectors. One example is a large liquid-scintillator detector that counts radiations from test samples immersed in it. It can evaluate surface alpha- beta-, gamma-rays, and neutron emission from the samples. It is important to share measurement time and results inside the community. Another aspect concerns improved techniques to optimally avoid re-contamination by cosmogenic activation, Radon-plate-out or other contamination. This requires adequate underground storage capabilities at institutes where detector components are produced and in some cases a supply of Radon free air. Furthermore new low background shielding and vetoing technologies like optimized graded shieldings should be further developed. This allows inside the shield conditions which correspond to deeper underground locations. This added "virtual depth" leads to more flexibility for detector locations and allows to make optimally use of existing underground laboratory space and the available infrastructure in each location.

In addition to screening capabilities, underground production, manufacture and storage of low background materials are becoming increasingly important. Underground copper production and machining has been established by the neutrino community as a viable operation, and will be expanded by several facilities. Production of low background target material is also being developed in many underground laboratories, and extraction of low background material where viable, such as underground argon as a low ³⁹Ar background shield or dark matter target. Finally, once material has been produced or procured, underground storage is required to prevent additional cosmogenic activation — this requires coordination between underground facilities, although does not need to be at great depths to facilitate shielding.

7.3.3. Test beams for detector development and calibration

Precision measurements of neutrino properties require the development of novel detector techniques and precision calibration of detector components. Experiments worldwide depend crucially on test beam programs. Examples include

- The neutrino-specific CERN Neutrino platform, which has hosted the DUNE prototypes and performed testing of the BabyMIND detector for T2K.
- The use of the Linac Coherent Light Source at SLAC to demonstrate the scattering of radio waves from the interactions of high energy particles [183] as an alternative method of detecting neutrino interactions in very large volumes of ice.
- The invaluable work at test facilities worldwide to characterize detectors with beams of known particles. Charged particle beams in the difficult to achieve sub-GeV energy range are especially valuable.

Test beam studies benefit the neutrino program but also benefit and contribute to efforts across multiple other fields. Improved data on interactions is fed back into physics models such as Geant4 [641] and FLUKA [642] with benefits to neutrino physics, collider experiments, nuclear physics, space science and medicine.

7.4. Theory

Revealing the secrets of nature, i.e., developing a coherent physics picture, requires an intense interaction between theory and experiment. The wide range and interdisciplinary character of neutrino physics is reflected in the theory community both topic-wise and methodology-wise. While parts of neutrino physics theory share common characteristics with particle physics or astrophysics, asking the right questions at the right time has been especially important in the past and to develop the field (including experimental approaches) further — similar to other theoretical disciplines in astroparticle physics. The pillars of neutrino physics theory are:

- **Particle physics phenomenology:** Combination of the vastly different experimental information in a global picture, interpretation, and guidance of experiments into directions where especially exciting results may show up. This combined information does not only include neutrino experiments, but also other fields such as searches for charged lepton or quark flavor violation, collider or astroparticle physics and cosmology. Examples are neutrino oscillation studies and global fits, connections of neutrinoless double beta decay results with the baryon asymmetry of the Universe, the simultaneous explanation of neutrino mass and dark matter in concrete models, or collider tests of neutrino mass mechanisms.
- **Physics BSM model building:** Taking the results of neutrino physics and other experiments into account to construct new theoretical models for particle physics. This includes the connection with adjacent disciplines through new particles, interactions and energy scales. Examples are Grand Unified Theories being able to explain maximal atmospheric mixing, combining flavor with CP symmetries to explain near-maximal CP violation, linking the anomalous magnetic moment of the muon with neutrino mass models, or linking the stability of dark matter particles with the conservation of lepton number.
- **Interdisciplinary approaches:** Identification, exploitation and application of methods and results from nuclear physics, geophysics, astrophysics and other disciplines for neutrino physics. Examples are the prediction of precise reactor neutrino spectra, the computation of neutrino-nucleus cross sections, the interpretation of georeactor hypothesis in terms of expected geoneutrino fluxes, and the prediction of atmospheric neutrino fluxes from cosmic-ray interactions, interpretation of neutrino data in terms of source physics, such as solar models.
- **Astrophysical multi-messenger modeling:** Study of the acceleration, propagation and interactions of the cosmic rays, which are the primaries for the astrophysical neutrino production. Astrophysical multi-wavelength models including neutrino production and hadronic signatures in the electromagnetic spectrum. Phenomenological interpretation of the astrophysical observed neutrino flux in terms of different source classes and its characteristics. Identification of the production sites of astrophysical neutrinos in individual cases and development of macroscopic source models.

The above examples illustrate that a development of the field of neutrino physics requires substantial theory support owing the complexity, range and interdisciplinary character of the field.

7.5. Impact and societal benefits

As often the case in physics, fundamental research can have surprising hands-on applications with societal benefits. Examples are the discovery and utilization of X-rays, things like nuclear energy, solar energy, computer tomography scans, magnetic resonance imaging, positron emission tomography, semiconductors, superconductors, low temperature and high vacuum technologies, the worldwide web, electronic communication, grid and cloud computing, data science and machine learning, etc. have emerged from fundamental research. It is difficult to envisage daily life and international business

without those developments. Predicting which next future technological breakthrough will emerge from fundamental physics is nearly impossible, but it is likely to happen as we push to more and more sophisticated technologies for our research projects. Many smaller developments happen on a daily basis in the word-wide neutrino physics community. Thereby we, most often involuntarily, pay back to the public which funds our endeavours.

An important output to society from neutrino physics is highly qualified personnel which are sought after by high-tech industry. Young scientists working in neutrino experiments are trained in cutting-edge technologies such as cryogenic engineering, photodetectors, electronic systems, mass spectronomy, firmware programming, micro-machining, nano-tools, clean-room technology, big data analysis or machine learning, to name a few. Those are highly marketable and transferable skills, leading to application in high-tech industries, data science and artificial intelligence, health care, education, finance, natural resources exploration and many more. Often there is direct partnering with industry partners to develop the highly sensitive devices we need, and a large number of spin-off companies are founded. A survey of the over 1000 highly qualified personnel that were members of the SNO collaboration, as an example, including students, scientists, post-doctoral fellows, technicians, and engineers, showed that about 19% have gone on to technical positions in industry, 23% to academic positions in research fields other than underground science, 49% to higher positions in underground science research, and 9% to other positions.

Probing neutrinos requires highly sensitive detection techniques. This leads to several possibilities for applications. One can monitor the production of weapons-grade plutonium in nuclear detectors, which is obviously helpful in non-proliferation of nuclear weapons and monitoring of nuclear reactors for nuclear safety. Understanding better the reactor neutrino flux will make possible a more efficient use of nuclear energy. Further developments of detectors for radioactivity have been used for better security measures at airports or freight terminals. A particular example, among the many, is given by SiPMs mentioned in Section 7.2 above. Those allow for single photon sensitivity with sub-nanosecond timing, and this possible in a robust and compact packaging with little energy consumption. Applications range from quantum cryptography (which rely on single photon transmission), single photon emission computed tomography, or single photon measurements of UV scattering, fluorescence or absorption to detect traces of smoke or specific molecules to monitor environmental hazards or give early warning on forest fires. Applications of neutrino and astroparticle detectors to medical technology are also manifold, ranging from developments of semiconductor-based dosimeters to dynamical X-ray imaging with photon counting and particle tracking pixel detectors.

Neutrino physics contributes also to many other fields of science. Improvements in detectors and capabilities needed for neutrino studies have made it possible to scan archeological artefacts ranging from Napoleon's hair (checking with neutron activation if he was poisoned with arsenic), to dating wine through measurement of various nuclear-test created isotopes, to the study of ancient pyramids (probing cavities with muon tomography). Other scientific fields that benefited from neutrino physics are geology by the additional information from geoneutrinos, mining through the possible detection of ore bodies, oil and minerals with neutrino tomography, and marine biology by the presence of sensitive detectors at the bottom of the ocean. Atmospheric science benefited from capabilities to detect traces of miniscule amounts of radioactive materials, such as ¹³³Xe, stemming from the Fukushima Daiichi nuclear disaster. All this comes on top of the obvious parallels with dark matter research such as low background techniques, which have been frequently mentioned in this document. The synergy between neutrino physics and deep underground science is also strong, with many deep underground facilities being developed primarily for the large neutrino (or dark matter) detector systems, which allows additional convergence research to be undertaken, such as low radiation genetics studies, astrobiology and sub-surface biosphere studies, and tests of fundamental physics properties.

We should stress here as well the benefits of international cooperation and supporting science in regions other than Europe, North America or Asia. The broadening to a world-wide level is good tradition in particular in high-energy physics and has brought many fruitful results, and exceptional talents to the field. It has contributed to peaceful cooperation of scientists from many competing countries and cultures.

The fascinating properties of neutrinos are furthermore an ideal example to interest students and pupils in fundamental physics, make them study physics and thus keep the field going for decades to come. The open questions remaining in neutrino studies act as an attractor for those interested in solving some of the most challenging questions in contemporary physics, the active nature of this field being evidenced by two Nobel Prize awards in the last 20 years. The intriguing quantum mechanical foundations of neutrino oscillations, the many connections the light neutrinos may have with the cosmos, the incredible number of hardly interacting neutrinos around us, the huge distances they travel basically unperturbed and the spectacular experimental facilities deep underground or in the sea and ice will continue to attract bright minds and will thus be beneficial for the whole fields of physics, cosmology and astrophysics. This will also keep the steady flux of technological breakthroughs from fundamental research constant. Moreover, in combination with the fast developments in our field we will keep attracting the brightest and motivated minds, who may prefer this over doing for instance R&D for future colliders taking data decades from now.

Our understanding of the Universe will increase with more and more understanding of neutrinos and their properties. They influence the creation of light and heavy elements in the early Universe or in stellar explosions, and they might even be responsible for the existence of matter as such in the Universe. The physics that generates neutrino mass will necessarily be part of whatever theory will be the next Standard Model of particle physics. Further understanding neutrinos, hopefully also in combination with other breakthroughs in physics and cosmology, will further clarify how the cosmos works and what our role in it is, thus answering the most fascinating questions humanity dealt with.

8. Physics implications

Neutrino physics has already led to a number of remarkable discoveries. By summarizing in this section the main topics for the future, we would like to express our vision that the field has excellent potential for more exciting discoveries and advances.

There are two main directions: One is the use of neutrinos as probes into sources which are otherwise not accessible. Especially in astrophysics and cosmology, neutrinos can convey unique information from a variety of dense and/or other hidden places of our Universe, where they were produced. Neutrinos will thus allow us to learn about these sources and will improve our understanding of the most extreme environments in which neutrinos can propagate.

The other direction is the great potential of neutrinos to study central questions of fundamental physics in a unique way. The fact that neutrinos are massive is indeed the first physics Beyond the Standard Model (BSM). Explaining neutrino mass and lepton mixing is thus expected to be deeply connected to whatever theory will eventually replace the SM of particle physics. These masses can be explained in different ways, and unraveling the correct mechanism and how it connects to many other topics will be a very exciting task for the future. This new understanding may also help to understand how fermion masses arise, why three generations of quarks and leptons exist or perhaps why more fermions such as sterile neutrinos should exist. The specific answers to these questions have many interesting connections to high energy physics and astroparticle physics. The important questions include the question of whether neutrinos are Dirac or Majorana particles, and more generally, whether lepton number is violated. Neutrinos are very sensitive to new effects, and can probe energy scales that are comparable to, or above, the reach of current and future colliders. Another route is the connection to dark matter, or more generally to dark sectors. There are also very important connections of neutrinos to cosmology, for example to the understanding of the baryon asymmetry or of the formation and development of structure in the Universe.

The following sections expand on the connections of neutrinos to broader questions in fundamental physics, astrophysics and cosmology in more detail. Various possibilities of new neutrino physics beyond the usual standard paradigm are also discussed.

8.1. Learning about sources

Neutrinos can be used as messengers to learn about their sources. The production of heat in the Earth's interior by natural radioactivity can be tested by the radioactive decays from ²³²Th and ²³⁸U, which produce neutrinos with energy above the inverse beta decay threshold. The absorption of TeV neutrinos and the oscillations of GeV neutrinos depend on the density of matter, which means that information on the density and structure of the Earth can be obtained by, for example, measuring the fluxes of atmospheric neutrinos as a function of path through the Earth's matter. Neutrinos also probe the nature of processes in the interior of the Sun, such as the contribution of the CNO fusion cycle, which is sub-dominant for a solar-mass star but which dominates for the majority of stars in the Universe. Neutrinos also play an important role in the dynamics of core-collapse supernovae, which means that they can be used to test our understanding of the explosion mechanism. An interesting target of future detectors is the contribution to a diffuse neutrino flux from all supernovae over the history of the Universe, which depends on the distribution of the sources. Neutrinos can also be used to study the cosmos at extremely early times via the potential (and challenging) detection of primordial neutrinos.

8.1.1. Better understanding the interior of the earth

The present observations of the geoneutrino fluxes from the ²³²Th and ²³⁸U chains by KamLAND and Borexino are outstanding scientific achievements. It is significant that the experimental results are compatible with geophysical estimates of the flux, which, however, have a large uncertainty. First constraints on the amount of heating from the Earth's interior caused by radioactivity has been established by detectors that originally aimed at probing fundamental neutrino properties. The heat caused by radioactivity drives plate tectonics, and neutrino physics can provide information on this interplay which would be otherwise inaccessible. Using the chondritic ratio for the ²³²Th and ²³⁸U abundances, one may even extract the age of Earth. Further verification that mantle and crust are the sources of geoneutrinos, as predicted by most models, will require more exposure, technological advances, and different sites than the present ones. Further measurements of the distribution and the overall magnitude of the heat provided by geoneutrinos are long-term goals of this area of research.

The Earth's interior can be also studied using externally produced neutrinos, such as atmospheric neutrinos. There are two approaches in the literature: *Neutrino absorption tomography* and *neutrino oscillation tomography*; see [647] for a review. Neutrino absorption tomography uses the fact that the neutrino cross section increases with energy; the absorption length becomes comparable to the Earth's diameter at about 40 TeV. Consequently, the absorption of neutrinos along their straight paths through Earth can be used to study the density profile of Earth in a manner to the similar to the X-ray tomography technique; see e.g. Ref. [648] for tomography using atmospheric neutrinos. The main limitations of absorption tomography are the relatively low statistics at these very high neutrino energies regardless of the source class, and the increase of cross-section uncertainties at high energies.

In contrast, neutrino *oscillation* tomography uses matter effects in neutrino oscillations at energies in the GeV range (for atmospheric neutrinos); see e.g. [649,650]. Matter effects are primarily sensitive to the electron density, which can be

translated into the matter density if the composition (actually the ratio Z/A) is known, or can in fact be used to study the composition of matter traversed, such as of the Earth's core. An interesting effect in neutrino oscillation tomography is that the Hamiltonians for different matter density layers do not commute, which means that additional information beyond the simple column density is imprinted in the energy spectrum. While the statistics in the GeV range for atmospheric neutrinos is generally better for this approach, the main limitations are parameter degeneracies, detector threshold effects, and directional uncertainties (which are especially relevant if one wants to study the inner core of the Earth).

In both tomography approaches, a precision competitive with seismic wave tomography or other geophysical approaches is not expected; however, neutrinos measure different quantities than these approaches. Apart from tomography using atmospheric neutrinos, many other sources have been proposed (such as solar neutrinos, astrophysical neutrinos or neutrino beams), see e.g. [647]. For example, a new dedicated neutrino beam experiment may even measure the density (or corresponding composition variable) of the Earth's inner core at the percent level [651]. Since such an experiment, however, requires significant new technology and dedicated investment, the approaches using atmospheric neutrinos seem to be the most promising at this point.

8.1.2. Learning about the sun

Solar neutrinos represent an invaluable means to study neutrino properties as well as to learn about the interior of our Sun. Historically, detection of solar neutrinos was the first to hint towards the existence of neutrino oscillations. Today, we study the effects of dense matter, both in the Sun as well as in the Earth, on the electron-flavor survival probability of neutrinos, searching for neutrino properties and interactions beyond those included in the SM. Solar neutrinos are the only direct probe of hydrogen fusion processes powering the Sun. Currently, precision spectroscopy of solar neutrinos from the *pp* chain fusion has been performed by Borexino for all species and by Super-Kamiokande for ⁸B neutrinos. Recently, Borexino has verified the existence of the CNO fusion cycle, contributing with about 1% of the total solar energy. The CNO cycle dominates for more massive stars, which are, in fact, more abundant in the Universe. Thus, this measurement allows for the study of the primary mechanism for the conversion of hydrogen into helium in stars. Future experiments aim to further improve precision of solar neutrino measurements, that in the case of CNO neutrinos can help to solve the long-standing problem of solar metallicity, e.g. solar abundances of elements heavier than helium.

8.1.3. Learning about the death of massive stars

Neutrinos are key particles in core-collapse supernovae, which mark the death of massive stars. With the dawn of the multi-messenger era, neutrinos offer very exciting prospects to learn about the yet mysterious supernova physics. At the same time, supernovae are unique laboratories to study particle physics under extreme conditions.

As described in Section 2.5, the flash of neutrinos accompanying a core-collapse supernova in the Milky Way or its immediate neighborhood will provide an unprecedented view in neutrinos of the hidden processes underlying the collapse, the formation of a compact remnant (neutron star or black hole) and the subsequent supernova explosion. The energy, time and flavor profile of the neutrinos, observable in multiple detectors worldwide, contains signatures of astrophysical mechanisms underlying the dramatic event. Neutrinos, together with gravitational waves, carry information about the physics of the pre-explosion dynamics, such as hydrodynamical instabilities, as well as rotation and black hole formation [652–654]. The observed neutrino burst can also be used to optimize the time window for gravitational wave searches and locate to the supernova in the sky [113,655]. In addition, the long timescale signal of neutrinos emitted during the cooling phase carries information about the neutron star physics and possibly its equation of state [79,656]. In order to maximize our chances to extract precious information from the next nearby supernova burst, these concepts will be better explored in the near future, as a growing sample of supernova simulations becomes available.

Because of the uncertainties on the flavor conversion physics and degeneracies with the supernova properties itself (e.g., its mass, nuclear equation of state), the neutrino signal from the next nearby explosion may not provide clear insight on the neutrino mass ordering and mixing parameters. Non-standard physics scenarios could greatly modify the expected neutrino signal [657–664]. Furthermore, the fact that the emergence of the neutrino burst from the stellar envelope precedes the electromagnetic signatures by hours or longer means that the detection of the neutrino burst can provide an early alert of a core-collapse signal in multiple messengers, increasing the astronomical community's ability to harvest data from the supernova's early photon signals.

Another unsolved problem revolves around the nucleosynthesis occurring in supernovae [665,666]. Current simulations report relatively proton-rich environments, leaving room for a light rapid neutron capture process only. As physics linked to magneto-hydrodynamics will be treated consistently with neutrino transport, the amount of heavy elements that can be produced in supernovae may need to be reassessed, also in the light of an improved understanding of neutrino mixing.

Finally, high energy neutrinos (with O(10-100) TeV energy) are expected to be produced from freely expanding supernova ejecta interacting with the circumstellar medium. The diffuse emission of high-energy neutrinos should constitute about 10% of the diffuse background currently observed by the IceCube Neutrino Observatory; however the non-detection of neutrinos from targeted searches already allows constraints on the fraction of shock energy channeled into protons [667–670].

Coincident observation of supernova burst neutrinos with other signals on different time scales – gravitational waves, later high-energy neutrinos, electromagnetic radiation in all wavelengths – will provide rich information for both particle physics and astrophysics in the multimessenger community.

8.1.4. Learning about the cosmos

The cosmic neutrino background (CvB, see Section 2.9) has only been studied indirectly so far, through the impact that this bath of relic neutrinos has on the cosmic microwave background or on the growth of late-time structures. Most of these efforts lead to a measurement of the effective number of relativistic neutrino species in agreement with the canonical value of 3.044, with less than 10% uncertainty, thus confirming the existence of the CvB [305]. As is often the case for indirect approaches, these measurements, however, are model-dependent: the results and the uncertainties vary with the exact assumptions that are made. A different approach has recently led to the detection of a subtle phase shift of the acoustic oscillations caused by the CvB. This shift comes from the fact that in the early Universe neutrinos propagate at nearly the speed of light, faster than sound waves in the hot plasma of baryons and photons [671,672]. This phase shift cannot be mimicked by other properties of the primordial plasma, and its detection confirms the existence of a cosmic neutrino background at the predicted temperature of T = 1.95 K [672].

The PTOLEMY project offers an interesting prospect for the first *direct* detection of the $C\nu B$ [324], providing possibly the first model-independent confirmation of its existence. Furthermore, while the properties of the $C\nu B$ are theoretically expected to be very similar to those of the cosmic microwave background, a direct detection would provide a unique confirmation of our cosmological model at an epoch when the Universe was only about one second old (compared to about three minutes at the epoch of Big-Bang nucleosynthesis and 380,000 years when the cosmic microwave background was emitted).

On the issue of neutrino masses, a measurement of $\sum m_{\nu}$ would fix the amount of power suppression on small scales caused by the free-streaming of massive neutrinos. As a consequence, studies of other particles that could have a similar impact on the growth of structures, such as warm dark matter particles (bosonic or fuzzy dark matter, thermal relics, keV sterile neutrinos), would be facilitated.

8.2. High-energy neutrino astrophysics

The detection of astrophysical neutrinos beyond TeV energies has opened a new way to test the origin of cosmic rays, which are the primaries needed for the production of the neutrinos. Recent discoveries of a diffuse flux from astrophysical neutrinos and by the association of neutrinos to individual astrophysical objects have lead to a new field, which is perhaps best described as "high-energy neutrino astrophysics". Its nature is different from conventional particle-physics-oriented neutrino physics as astrophysical scenarios themselves carry a lot of freedom and uncertainty. Its current mainstream therefore pertains to the domain of multi-messenger astrophysics, combining the information from neutrinos, cosmic rays, electromagnetic radiation and also gravitational waves to maximally exploit the information from the sources, the Universe between the sources and Earth through the transport of these messengers, and BSM physics. Here we put a strong focus on the multi-messenger perspective, which is particularly important in this field.

8.2.1. Neutrino production from cosmic-ray interactions

Cosmic rays (protons or nuclei) are frequently assumed to be accelerated to power law spectra $dN/dE \propto E^{-\alpha}$ by processes such as Fermi shock acceleration with a spectral index $\alpha \simeq 2$; these spectra are also called "non-thermal" spectra, in contrast to "thermal" spectra which are peaked at a characteristic energy. In *pp* interactions, the target gas is typically non-relativistic, which leads to neutrino spectra described by the same power law as the primaries $\propto E^{-\alpha}$. In $p\gamma$ interactions, the target radiation is (always) relativistic and may follow a power law $dN/dE \propto E^{-\beta}$ itself if it is generated by non-thermal primaries, such as from synchrotron radiation off co-accelerated electrons. In that case, the neutrino spectrum $dN/dE \propto E^{-\alpha+\beta-1}$ emerges in the Δ -resonance approximation, which only follows the primary spectrum if $\beta \simeq 1$. Therefore, the physics of $p\gamma$ sources is typically more complicated, and the frequently used assumption of an E^{-2} neutrino spectrum does not hold; see [673] for a more detailed discussion.

In many practical cases (such as for AGN) one has a photon spectral index $\beta > 1$ in the relevant energy range (see below), which means that the neutrino spectrum in $E^2 dN/dE$ is strongly peaked with a peak determined by the maximal neutrino energy. Since to leading approximation the pion takes about 20% of the primary proton energy in the above interactions, and each pion decays into four leptons in Eq. (2.3), one has $E_{\nu,peak} \simeq 1/4 \times 0.2 E_{p,max} \simeq 0.05 E_{p,max}$ as the neutrino peak energy. This simple example illustrates how the observed neutrino energy directly traces the primary cosmic ray energy. The astrophysical neutrino detection can therefore be used a) as direct evidence for cosmic ray acceleration in the source, and b) as a tracer of the primary cosmic ray energy. An exception to this principle are sources with strong magnetic fields, in which the maximal neutrino energy does not follow the maximal primary energy because beyond a critical energy the pions and muons in Eq. (2.3) lose energy by synchrotron radiation faster than they can decay. In that case, the critical energy determines the maximal neutrino energy and can be only used as a lower limit for the primary cosmic ray energy; GRB neutrinos related to the prompt phase of the emission represent an example for which this is the case.

As indicated earlier, astrophysical neutrinos are typically expected to be produced in the ratio $v_e : v_{\mu} : v_{\tau}$ of 1 : 2 : 0 from the pion decay chain; deviations are possible if different production modes (such as neutron decays or kaon decays) are at work, or if the secondary muons (e.g. the ones in Eq. (2.3)) synchrotron-cool faster in magnetic fields than they can decay, see [674] for a review. Different ratios of π^+ and π^- at the sources are expected to leading order for pp and $p\gamma$ interactions (see Eq. (2.2)), respectively, leading to different ratios of neutrinos and antineutrinos at the source, and (after

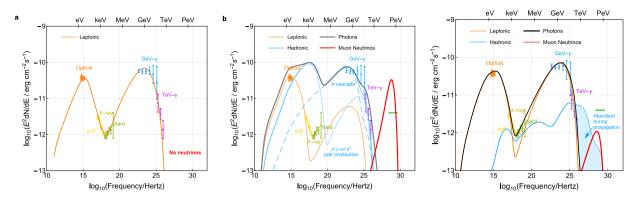


Fig. 8.1. Examples for theoretical models describing the electromagnetic spectrum and neutrino associated with a gamma-ray flare of the AGN blazar TXS 0506+056 in 2017; observed data points from different wavelength bands are labeled. The left panel shows a purely leptonic model, which can describe the electromagnetic data but which does not produce neutrinos (orange curve). The middle panel shows a lepto-hadronic model in which the second hump is produced by the pion cascade accompanying the neutrinos (hadronic components: blue curves, leptonic components: orange curve). The neutrino flux (red curve) is significant and can describe the observation (estimated by the green-dashed line), but the hadronic components overshoot the X-ray data. The right panel shows a lepto-hadronic model which can describe both the electromagnetic and neutrino data: the two humps are dominated by the leptonic components (orange curve), whereas X-ray and TeV gamma ray-data constrain the hadronic contribution (blue curve), thus constraining the neutrino flux (red curve). *Source:* Figure taken from [678].

flavor mixing) at detection. This particular feature may be tested by the Glashow resonance $\bar{\nu}_e + e^- \rightarrow W^- \rightarrow$ anything at around 6.3 PeV, which is sensitive to electron antineutrinos only; one such event has been recently discovered [509]. Note, however, that in practice additional production processes have to be taken into account for the hadronic $p\gamma$ interactions, which lead to substantial π^- production.

8.2.2. Connection with electromagnetic radiation

First of all, both pp and $p\gamma$ interactions lead to π^0 production (see e.g. Eq. (2.2)), which pre-dominantly decay by

$$\pi^0 \xrightarrow{98.8\%} \gamma + \gamma . \tag{8.1}$$

These gamma rays have energies $E_{\gamma} \simeq 1/2 \times 0.2 E_p \simeq 0.1 E_p$ because two gamma rays are produced from a pion which carries about 20% of the initial proton energy. For TeV – PeV neutrinos, these gamma-ray energies are of a similar magnitude, an important secondary indicator for the neutrino production typically limiting the models indirectly. For example, for *pp* sources transparent to gamma rays, the emission feeds into the extragalactic gamma-ray background limiting the spectral index of the neutrino flux [675,676]. If, on the other hand, the source is sufficiently compact, as it might be expected for efficient p_{γ} neutrino producers, the gamma rays will be re-processed inside the source, which means that gamma rays may not be expected from such a source [677]. These conclusions, however, are derived using assumptions for the diffuse astrophysical neutrino flux and do not necessarily apply to individual sources.

Another interesting question for $p\gamma$ interactions is that of the target photon energy the cosmic rays interact with; it can be shown that E_X [keV] $\simeq 0.01 \Gamma^2/(E_\nu$ [PeV]) is the relevant target photon energy at the Δ -resonance for interactions with internal radiation in a source traveling with Doppler factor Γ towards the observer. For sources such as AGN and TDE jets, $\Gamma \simeq 10$ is a typical estimate, which means that cosmic rays producing PeV neutrinos typically interact with X-rays in the keV-range; X-ray monitoring is therefore important to learn about the neutrino production. The origin of these photons depends on the source class and model: typical examples are synchrotron radiation from co-accelerated electrons, a more complicated combination of radiation processes, or external (re-processed) accretion disk radiation (in which case Γ cancels and E_X [keV] $\simeq 0.01/(E_\nu$ [PeV])).

8.2.3. Multi-messenger source models

So far, the most prominent detection of high energy neutrinos from a single source may be the AGN blazar TXS 0506+056; here we use the 2017 neutrino observation [148] as an example to illustrate the multi-messenger physics implications of the neutrino observation, see Fig. 8.1. The neutrino arrived during a flaring state of the blazar, illustrated by the data available from different instruments (labeled data points). The more detailed physics question is in that case: what can we learn from the detection of the neutrino about the radiation processes in the source?

Apparently, the electromagnetic spectrum needs to be described over many decades of energy, where data in certain regions are sparse. While a purely leptonic model (left panel) depends on few parameters only (such as luminosity and the size of the region, which determine the target density, magnetic field, and properties of the injected electron spectrum), no neutrinos are produced. If, on the other hand, cosmic ray protons are accelerated in the source, additional processes are at work which may describe features of the electromagnetic spectrum [679], and which require additional parameters

(such as the baryonic loading and the properties of the cosmic ray injection spectrum). For example, the gamma rays co-produced with the neutrinos in Eq. (8.1) will feed into the electromagnetic cascade in the source and may describe the second hump (see Fig. 8.1, middle panel); the accompanying neutrino flux is at a similar level (red curve). It seems, however, difficult to reconcile this hypothesis without effects showing up in the dip at X-ray energies and at TeV energies (where, however, attenuation in the extragalactic background radiation is at play). It was therefore concluded that the hadronic processes must be sub-dominant in this case, see e.g. [678,680,681] (and the right panel of Fig. 8.1), and that X-ray and TeV electromagnetic data are important indicators for the hadronic emission; see also [682] for the source PKS 1502+106.

The challenge of the electromagnetic cascade accompanying the neutrino production is also actively being discussed in the context of the 2014/15 neutrino flare of TXS 0506+056 [149]. While efficient neutrino production typically comes together with gamma-ray suppression for compact sources and some re-processing [152,683], details depend on the compactness and parameters of the source and require a full electromagnetic modeling [684]. It is, however, clear that re-processed gamma rays typically show up at lower energies, unless they leave the source and are absorbed in the background light. Astrophysical considerations also take into account the available power in the source, which in many cases exceeds the standard expectations from accretion theory. This can be an indicator either for more complicated multi-zone neutrino production models, or for new astrophysical processes such as AGN blazars undergoing super-Eddington accretion during hadronic flares.

Note that beyond neutrinos from AGN, very recently neutrinos from TDE have been observed [158]. In that case, a star is disrupted by the tidal forces of a black hole, and the remaining debris is partially accreted by the black hole; here the physics is very different and much less understood, see e.g. [685–687] for possible neutrino production sites. These examples illustrate on the one hand the complexity of hadronic emission models and their tight interplay with astrophysics; on the other hand, they indicate that recent results in neutrino astronomy drive a newly emerging discipline of neutrino astrophysics.

8.2.4. Neutrinos and the origin and transport of the UHECRs

In spite of the evidence for individual neutrino-source associations with AGN and TDE, the observed diffuse neutrino flux may still not be dominated by these source classes since conceptual arguments (such as stacking searches, limits from the non-observation of multiplets, or the shape of the observed spectrum) point towards different dominant source classes or possibly even multiple contributions. A particular field of interest is the possible connection to UHECRs beyond about 10⁹ GeV, as these are expected to be powered by very luminous or very abundant sources.

A famous example is the Waxman–Bahcall bound [688], asking the question about how high the neutrino flux would be if the UHECR energy was efficiently converted into astrophysical neutrinos. Interestingly, the derived neutrino flux is close to current observations in terms of magnitude; however, as discussed earlier, $E_{\nu} \simeq 0.05 E_p$, which means that the UHECR and neutrino energies differ by several orders of magnitude in energy. Current power-law fits of the astrophysical neutrino spectrum disfavor such a direct connection as the observed neutrino spectrum is much softer than E^{-2} [689], whereas the UHECR extrapolation relies on an E^{-2} spectrum. This may imply that the neutrino spectrum is not a simple power law, or that the source contains strong magnetic fields; see below.

Apart from neutrinos produced in the astrophysical source, secondary neutrinos are produced during UHECR propagation by Eq. (2.2) from interactions with the cosmic background radiation, such as the cosmic microwave background. This "cosmogenic" neutrino flux in the EeV range follows the UHECR energy directly and is expected at higher energies e.g. relevant for radio-detection experiments; its level is an indicator for the presence of light element fraction in UHECRs [690] at the neutrino highest energies, and a possible indicator for high-redshift cosmic background light at lower energies. Note that for some source classes the source neutrino flux at EeV energies may even "outshine" the cosmogenic flux even if the source describes UHECR data; see e.g. [691] for AGN.

In recent years, progress has been made to theoretically describe the observed UHECR spectrum and composition, while at the same time predicting the source and cosmogenic neutrino fluxes for many different source classes. Here we show one example for a population of low-luminosity GRBs in Fig. 8.2: The upper panel shows the diffuse source neutrino flux (blue curve), which is peaked at around PeV energies – as it is typical for GRB neutrino fluxes. Here the cosmogenic neutrino flux (gray curve) is comparatively low because the UHECR observables (lower panels) prefer a heavy composition at the highest energies. In this example, the radiation density in the source controls the nuclear disintegration and the neutrino production inside the source at the same time; the appearance of light elements below the cosmic ray ankle ($E \leq 10^{18.6}$ eV), which are needed to describe UHECR data in that range, is therefore directly correlated with the neutrino flux. This is just one modern example for the implementation of the Waxman–Bahcall paradigm, where in this case the magnetic field effects on the secondary pions and muons break the correlation between the UHECR and the neutrino energies; an example where the neutrino spectrum follows the UHECR spectrum more closely can be found in [692], more statistics on the neutrino spectrum can help to discriminate such options.

8.2.5. Neutrinos from gravitational wave sources?

Neutrinos produced in connection to gravitational wave sources, such as the binary neutron star merger GW170817, which has been so far the best motivated source for neutrino detection, see [694–696], have also been searched for [697,698]. Dedicated computations however show that the expected neutrino fluence from the associated short GRB must not have been larger than about 10^{-4} of the instruments' sensitivities [699]. While gravitational wave sources are being monitored with neutrinos and an association would be ground-breaking, no neutrinos in coincidence with gravitational waves have been found so far [700].

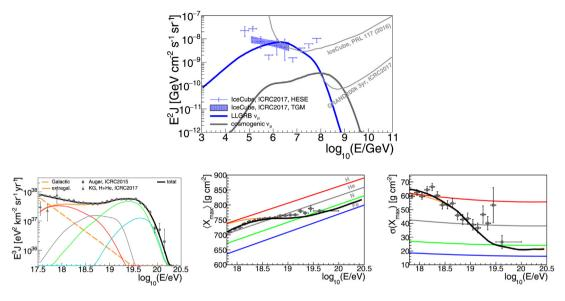


Fig. 8.2. Neutrino (upper panel) and cosmic-ray (lower panels) observables for a low-luminosity GRB model describing both neutrinos and cosmic rays at the highest energies. The neutrino panel shows both the neutrino fluxes from the source (blue curve) and the cosmic ray propagation (gray curve) for that model. The cosmic ray curves (colors in lower panels) correspond to the mass groups indicated in the middle panel. *Source:* Taken from [693].

8.2.6. Astrophysical neutrinos and BSM physics

Finally, we would like to highlight that astrophysical neutrinos can also test BSM physics, thanks to the extreme distances, production environments, and energies; see Fig. 8.3 for a summary. These mechanisms can be classified in two different dimensions: they may affect the neutrino arrival directions, neutrino spectrum, neutrino arrival times, or the flavor composition. The BSM effect may be at work at production, during propagation or at detection. An example is neutrino lifetime (leading to neutrino decay, if short enough), which can also be regarded as one of the unknown properties of the neutrinos for which only lower limits exist, see Section 8.6.4; over large distances, neutrino decay may be tested by changing the flavor composition, whereas it may also show up in the energy spectrum at low energies; it is questionable if changes in the arrival directions may be detectable in this case.

8.3. Theoretical implications of neutrino mass and lepton mixing

Neutrino mass is tiny, which generically is interpreted as being caused by some suppression mechanism. Possibly connected to that is the question of whether neutrinos are Dirac or Majorana particles, i.e., whether lepton number is conserved or violated. Lepton number is an accidental global symmetry in the SM, which is hard to realize in theories beyond the SM. Along these lines, it is fair to say that the vast majority of models predicts neutrinos to be Majorana particles. This would mean that there is another source of fundamental mass generation in Nature besides the SM Higgs mechanism. The violation of lepton number that is implied by Majorana fermions will have another set of deep consequences in terms of conservation of global symmetries or the creation of matter in the Universe. Checking this prediction via observation of neutrinoless double beta decay is the only realistic possibility, but still very challenging. Apart from the character of neutrino mass, its value has a guaranteed impact on the global structure of the Universe, the magnitude of which remains to be explored by future measurements. Identifying the precise mechanism of neutrino mass generation is possible by identifying the various new features that it typically brings along, such as new particles or new energy scales. The most straightforward mechanism is the type I seesaw mechanism, which naively works at close-to-GUT scales, but can be arranged to work at more testable energies. Many other mechanisms have been proposed and can typically be arranged in theories beyond the SM. Often the mechanisms work at low scales, allowing tests at colliders or with lepton flavor violation searches.

The peculiar pattern observed for the three PMNS mixing angles, with θ_{12} and θ_{23} being large while θ_{13} is small (but not tiny), is in strong contrast to the CKM matrix pattern. This difference poses intriguing questions on the origin of the flavor structure of fermions. It remains an open question as to whether the apparent mixing patterns reflect some deeper theoretical principle such as a broken flavor symmetry, or whether the patterns are purely random or "anarchic". The relationship, if any, between the PMNS and CKM matrices is also unknown. These issues are a major concern in the literature. Among the countless examples in the literature, many flavor symmetry models predict the same

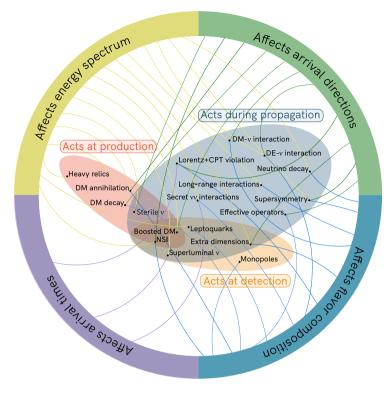


Fig. 8.3. Possible mechanisms for BSM physics testable with astrophysical neutrinos. *Source:* Figure taken from [701].

mixing parameters. Precision beyond that expected for future experiments will not likely help much in distinguishing models. Which models are favored can be influenced by other arguments, such as simplicity, minimality, the possibility of incorporating quark mixing or to compatibility with GUTs. The nature of CP-violating phases is a related theoretical challenge, with ramifications for cosmology, as well as for particle physics *per se*. The current indications for a Dirac phase in the vicinity of $-\pi/2$ invite further thoughts of flavor symmetries, while the existence or not of CP-violating Majorana phases remains undetermined; see Section 8.3.1. Observation of lepton number violation and CP violation would have fundamental cosmological impact, as those may lead to the generation of a baryon asymmetry. In the most straightforward picture, the observations would provide circumstantial evidence of leptogenesis as the origin of the observed baryon asymmetry of the Universe.

This subsection deals with details of these fundamental issues, which are triggered by the results of neutrino physics.

8.3.1. Dirac Or majorana neutrinos?

As mentioned above, Dirac neutrinos imply the conservation of lepton number, which in the SM is an accidental global symmetry. Typically, additional symmetries are necessary in theories beyond the SM to keep lepton number conserved. The situation resembles that for dark matter, where often a symmetry that stabilizes the dark matter particle needs to be introduced. General considerations in quantum gravity lead to the claim that global symmetries are not conserved. An unbroken local symmetry could be chosen in analogy to QED, in which the electric charge is conserved. However, the gauge coupling associated with lepton number would need to be extremely tiny in order to obey existing experimental limits. Of course, lepton number could be violated by 3 or 4 units, i.e. neutrinos would be Dirac particles, but processes which violate lepton number by 3 or 4 units would exist. In fact, non-perturbative SM processes relevant for leptogenesis (see Section 8.4.3), or more generally baryogenesis, do violate lepton (and baryon) number by three units. In general, the violation of lepton and/or baryon number is crucial for our ideas for the generation of the baryon asymmetry of the Universe. Moreover, Grand Unified Theories do generically predict Majorana neutrinos, e.g. the violation of lepton number. This is on equal footing with the prediction of baryon number violation (that is, proton decay); therefore, baryon number and lepton number violation are not separate questions.

The Majorana nature of light neutrinos necessarily implies further terms in the overall particle physics Lagrangian, and in particular implies new particles, parameters and energy scales. Determining those, also with the help of experiments beyond pure neutrino physics, such as direct searches at colliders or via lepton flavor violating processes, may teach us valuable lessons on the correct BSM approach. Eventually, the question of the neutrino nature needs to be answered experimentally, via observation (or perhaps nonobservation) of neutrinoless double beta decay $(0\nu\beta\beta)$. Avogadro's number is the only way to beat the $(m_\nu/E)^2$ suppression of observables that can distinguish Majorana from Dirac neutrinos, leading to multi-100-kg experiments searching for $0\nu\beta\beta$. Nuclear physics uncertainties remain a potential problem in precision physics of $0\nu\beta\beta$. The nuclear community has been intensifying its attack on the problem, and indeed the field is understood much better than a decade ago. An observation with at least two different isotopes, preferably with two different measurement techniques, is needed in order to provide convincing evidence for lepton number violation and Majorana neutrinos.

All in all, the consequences of pinning down the neutrino nature would be fundamental, ranging from particle physics, to the fate of global symmetries, and to cosmology.

8.3.2. Origin of neutrino mass

Where do tiny neutrino masses come from? The most simple possibility would be to add right-handed neutrinos to the SM particle content, and thus create a Dirac mass term m_D for neutrinos in analogy to all other fermions of the SM. The Yukawa coupling would be at least six orders of magnitude smaller than the one for the electron. While this is the same hierarchy as for the third-generation top quark and the first-generation electron Yukawa, the point is that this strong hierarchy affects particles in the same $SU(2)_L$ doublet, for each generation: up- and down quarks have only a mild, if any, mass hierarchy, while electrons and electron neutrinos have a mass ratio of 10^{-6} or below.

Therefore, some suppression mechanism is required. Connected to that, the gauge symmetries of the SM allow a bare mass term for the right-handed neutrinos, M_R . "Bare" denotes here a mass term not connected to the SM Higgs mechanism, which gives mass to all other particles in the SM. This mass term is thus not bounded from above by perturbativity of couplings, thus can be arbitrarily high. Moreover, it is a Majorana mass term. Via the coupling of the right-handed neutrinos with the left-handed ones through the Dirac mass, the Majorana character is passed to the light neutrinos. In addition, light neutrinos have a mass given by m_D^2/M_R and thus are suppressed for all three generations. This is the type I seesaw mechanism [293–296,702].

The lessons of this most simple mechanism are that

- (i) new particles exist, in this case, right-handed neutrinos.
- (ii) a new energy scale exists. Recall that the SM possesses only a single energy scale.
- (iii) a new property exists, in this case the violation of lepton number due to the Majorana nature of the light neutrinos.
- (iv) the mass of the light neutrinos is inversely proportional to the energy scale related to their origin.

In addition, the new particles often come with additional interactions of their own, for instance caused by a gauge symmetry related to the difference of baryon minus lepton number (B - L), left–right symmetry, etc. This and the above features are almost generic for the countless mechanisms that have been proposed to generate neutrino mass. These features allow testing and distinguishing of the mechanisms.

For the type I seesaw, the naive picture implies that $M_R \sim m_D^2/m_\nu \sim v^2/m_\nu \gtrsim 10^{14}$ GeV, and a mixing of the right-handed neutrinos with the charged current of order $m_D/M_R \simeq \sqrt{m_\nu/M_R}$, which implies little hope of testability. However, m_D and M_R are matrices, allowing for cancellations. In addition, simple variants and modifications of the type I seesaw exist, that allow even more flexibility. For instance the type II [234,297–301] or III mechanisms [302] are other options, which introduce scalar and fermion triplets, respectively. More involved scenarios such as inverse [703–705] or linear [706–708] seesaws have additional singlet fermions and more than one new energy scale.

Loop mechanisms are the second-most popular way to generate neutrino masses. Examples are the Zee model [709] or the "scotogenic" model [710], which work at one-loop, or the Zee–Babu model [711,712] at two-loop order. Again, new particles are introduced, mostly scalars, but also fermions. The loop-suppression of neutrino mass allows for more easily testable scenarios at colliders or using lepton flavor violating processes, Higgs physics or anomalous magnetic moments of charged leptons.

Another way to lower the scale of neutrino mass and of lepton number violation is to apply the 't Hooft naturalness argument, which states that a parameter is small when the symmetry of the theory is enlarged in its absence. In our case, the symmetry is lepton number and the parameter is the scale of lepton number violation or neutrino mass generation.

A different perspective to the origin of neutrino mass is the SM Effective Field Theory (SMEFT) framework, which treats BSM physics as a perturbation series of non-renormalizable effective operators made from SM fields and suppressed by powers of a new physics scale Λ . It turns out that the lowest-order perturbation is a unique, lepton number violating operator (called Weinberg operator [713]), suppressed by one power of Λ and leading to Majorana neutrino masses after electroweak symmetry breaking. The theory producing this effective operator (the so-called "ultraviolet completion" at higher energies to make it a renormalizable theory) is, however, not unique: there are three possibilities to generate this operator from tree-level diagrams, which are the three types of seesaw mechanism mentioned earlier. In this language, neutrino mass can also be generated by operators of higher dimension than 5 (7, 9, 11, ...), which lowers the suppression scale Λ , possibly to straightforwardly testable values. In the literature, different construction principles to more sophisticated neutrino mass models are being used, such as from lepton number violating effective operators (e.g. Refs. [714,715]) or from a systematic decomposition of SMEFT operators (e.g. Refs. [716,717]).

Thus, there are various ways for testable neutrino mass generation mechanisms. They can be distinguished by their different particle content, energy scales, couplings to SM particles and predictions for neutrino parameters. Identifying them will be of crucial importance to understand particle physics beyond the SM.

8.3.3. Flavor symmetries

Unless a flavor symmetry or some other constraining structure is imposed, the mixing angles and CP-violating phase(s) in the PMNS matrix U are arbitrary parameters, in analogy to their CKM cousins. However, the measured values of the mixing angles in particular of the PMNS matrix with θ_{23} close to maximal, do encourage speculations about a deeper flavor structure, which possibly could eventually help to solve the long-standing mystery of quark-lepton family replication. In this sense, the information that oscillation experiments have been collecting so far has triggered an enormous amount of theoretical activity which brought new insights to flavor physics. See Refs. [718–721] for comprehensive reviews of flavor symmetries.

A flavor symmetry puts the weak fermion singlets or doublets of different generations in certain multiplets of a new symmetry group G_f . The latter is subsequently broken in order to explain the non-degenerate charged lepton masses. The breaking leads to different conserved subgroups of G_f in the charged lepton and the neutrino sectors, which ultimately leads to non-trivial U. The understanding that fermion mixing may be caused by the conservation of different subgroups of a larger flavor symmetry group is one of the potential lessons learned.

The value of θ_{12} can give insight on which flavor symmetry one could apply. Commonly considered special cases are (a) *tribimaximal mixing* which has $\sin^2 \theta_{12} = \frac{1}{3}$, (b) *bimaximal mixing* which has $\sin^2 \theta_{12} = \frac{1}{2}$, (c) *hexagonal mixing* which has $\sin^2 \theta_{12} = 1/4$, and (d) *golden ratio mixings*, which have $\tan \theta_{12} = 1/\phi$ (or $\sin^2 \theta_{12} = 0.28$) or $\cos \theta_{12} = \phi/2$ (or $\sin^2 \theta_{12} = 0.35$), where $\phi = (1 + \sqrt{5})/2$. These patterns are typically derived from discrete or finite flavor symmetry groups, which may have their origins as discrete subgroups of continuous flavor groups such as SO(3) and SU(3) or products thereof, where the "3" is mandated by the observed threefold family replication. Examples include S_4 , A_4 , A_5 , D_N , $\Sigma(2N^2)$, $\Sigma(3N^3)$, $\Delta(3N^2)$, $\Delta(6N^2)$. We refer to the reviews [719–722] for references to the large original literature. It is also possible to use Abelian U(1) symmetries. The most studied example is the (anomaly-free) difference of muon and tau flavors [723–726], $L_{\mu} - L_{\tau}$. Gauging and breaking the symmetry is necessary, leading to a massive Z' boson of interest for the anomalous magnetic moment of the muon. Extending the symmetry to the quark sector is possible, which introduces the option to explain *B*-physics anomalies [727,728]; see Section 8.4.4.

The CKM matrix is famously not very different from the unit matrix, with the largest mixing angle (the Cabibbo angle θ_C) being about 0.23 and the others one to two orders of magnitude smaller. Its zeroth order form can be interpreted as the unit matrix, with higher-order corrections yielding in particular the Cabibbo angle. Its value is in fact close to θ_{13} , which makes an overall picture, in which θ_C and θ_{13} appear as effects of corrections, quite appealing.

Given the expected precision on the oscillation parameters discussed in Section 3, it will be possible to rule out classes of models (e.g. hexagonal mixing from tribimaximal mixing). However, some of the schemes will not be distinguishable, e.g. tribimaximal mixing and the golden ratio scheme with $\cos \theta_{12} = \varphi/2$, see e.g. [729]. This is true also when correlations to model parameters are included, which concerns the often-studied "sum-rules" (see e.g. Ref. [719,730–733]) such as $\sin^2 \theta_{12} = 1/3 + \zeta \sin^2 \theta_{13} \cos \delta_{CP}$, with ζ a real parameter predicted by the model. Other sum-rules, in particular those relating neutrino masses and Majorana phases with each other [734–736], suffer in addition from the various ways neutrino mass observables and their correlations are modified by possible new physics or smeared by theoretical uncertainties, cf. Section 4.5. Nevertheless, the determination of the absolute neutrino mass scale and the mass ordering is very important for ruling out models. The flavor structure of the neutrino mass matrix is very different for normal hierarchy, inverted hierarchy, or quasi-degeneracy. In addition, corrections to models are highly unlikely to change the normal hierarchy into the inverted one.

An interesting class of flavor symmetries are those that non-trivially combine transformations between families with CP transformations, the obvious motivation being to constrain the CP violating phases in the PMNS matrix, especially the Majorana phases. A generalized CP symmetry [737–740] is introduced, which is then combined with a given flavor symmetry. Typically, predictions for the CP phases, including the Majorana ones, are obtained, leading to testable signatures in neutrino oscillation and neutrinoless double beta decay experiments. A large number of special cases have been analyzed in the literature, with useful summaries provided in the reviews of Refs. [720,721,741].

A more recent development [742] has been the idea of using non-linearly realized flavor symmetries known as *modular symmetries*, a structure that has its origins in supersymmetry and string theory. Modular symmetries are extended mathematical structures under which the coupling constants are functions of a chiral superfield τ called the *modulus*. Requiring modular invariance leads to the coupling constants having to transform in a certain way, thus greatly constraining the form of the theory, and is able to constrain the neutrino masses in addition to the PMNS parameters [720,721]. A vigorous activity in this area akin to the conventional model building discussed above is ongoing. The number of free parameters in such models is much smaller, at least for simple ones, than for the conventional models, but this comes with the price of requiring fundamental and hard-to-verify features like higher dimensions, high scale supersymmetry, and string theory. Nevertheless, it is an exciting development (see e.g. Refs. [743–747]), though the same comments regarding the possibilities to distinguish models as for conventional flavor symmetries apply here as well.

Overall, the field of flavor symmetries is still very active and boosted mainly by neutrino data. In the future, it will be quite possible to distinguish classes of models, but many different scenarios exist that lead to very similar, and thus experimentally indistinguishable, predictions. Various corrections to model predictions are possible (vacuum misalignment, renormalization, etc.), often depending on independent and inaccessible energy scales. Moreover, by slightly modifying models, the predictions can be adjusted to new data. Measuring neutrino parameters as precisely as possible is nevertheless a necessity in order to gain further insight. However, improving beyond the currently foreseen values is likely not to be helpful in flavor model building, but rather (in analogy to the CKM sector) for testing new physics scenarios, as discussed in Section 8.6.

8.4. Connections of neutrinos to beyond the standard model physics

Neutrinos are linked to many aspects of particle physics. For each aspect, there are countless examples which cannot all be covered here. Instead, we give a few popular and illuminating examples. More often than not, the various BSM aspects are interconnected with each other, so the separation made in this section is somewhat arbitrary.

Within models, the violation of lepton flavor in the neutrino sector can directly or indirectly transfer to the chargedlepton sector. If models incorporate the quark sector, then the plethora of tests of meson decays can be linked. More often than not, dark matter candidates exist in a model responsible for neutrino mass. The baryon asymmetry of the Universe is another field with frequent connections to neutrino mass. The parameters that we measure within neutrino physics provide another set of information on grand unified theories; in fact, neutrino mass is a typical prediction of such theories, even for less-unified theories such as left-right symmetry, and provides motivation for them. All these theoretical connections are accompanied by experimental connections, such as the neutrino background to dark matter direct detection experiments, or searches for proton decay in neutrino oscillation experiments. Furthermore, astrophysical neutrinos can be used to test neutrino properties in extreme environments or over large distances.

8.4.1. Flavor physics

Neutrino oscillations show that neutral-lepton flavor violation exists. Via loops the charged-lepton sector violates flavor as well, though, due a GIM-suppression, only at negligible level [748]. This means, however, that observation of charged-lepton flavor violation (cLFV) implies observation of new physics beyond neutrino mass. A plethora of possible processes exists. The limits (in particular on the $e - \mu$ sector) are so strong that they correspond to new energy scales exceeding the LHC center-of-mass energy [749,750]. All models generating neutrino mass imply cLFV at tree or loop level, and experimental limits are often the strongest constraints on neutrino mass models. While collider limits apply mostly to the energy scale, flavor observables provide information on the flavor structure in particular, thus offering complementary information. Additional bounds to test models come from lepton flavor universality, Higgs decays, charged-lepton magnetic or electric dipole moments. There are models in which the rates of cLFV are given by the neutrino parameters (plus an energy scale) and models in which parameters not directly measurable by oscillations govern the rates. An example for a direct connection is the type II seesaw model, in which the rates for decays like $\mu \rightarrow e\gamma$ scale like $|(m_{\nu})_{e\mu}|^2$ and for $\mu \rightarrow 3e$ like $|(m_{\nu})_{e\mu}|^2$ [751]. Here m_{ν} is the neutrino mass matrix that can be reconstructed with existing and future measurements of neutrino parameters.

Future limits are expected to further constrain in particular low scale neutrino mass models. Leading here will be MEG-2 (for $\mu \rightarrow e\gamma$ [752]), Mu3e (for $\mu \rightarrow 3e$ [753]), Mu2e and COMET (for $\mu - e$ conversion [754,755]), but also tau-sector decays will be very important.

Combining lepton with quark flavor is of interest for theories unifying quarks and leptons. Interestingly, long-standing anomalies in the *B*-meson sector may be connected to neutrino physics. This concerns mainly the decay $B \rightarrow K^* \mu \mu$ and the ratio of $B \rightarrow K \mu \mu$ and $B \rightarrow Kee$. It is possible to extend the neutrino-motivated $L_{\mu} - L_{\tau}$ gauge symmetry to the quark sector in order to explain such $b \rightarrow s \mu \mu$ anomalies [727,728]. Another explanation applies leptoquarks [756,757], which can generate neutrino mass radiatively [758]. This is just one example of the possible connections of neutrinos to more general flavor physics.

8.4.2. Dark matter

Just as for neutrino mass, the presence of dark matter [305] is a clear proof of physics beyond the standard model, though it is so far without direct verification in laboratories. The standard paradigm of Dark Matter (DM) is that a Weakly Interacting Massive Particle (WIMP) interacted with the thermal SM plasma in the expanding Universe until the interaction could no longer keep up with the expansion: the DM particles "freeze out". Massive neutrinos are WIMPs in the true sense of the word. However, their small mass would lead to freeze-out when they are highly relativistic, and their free-streaming would erase structures in a way that is incompatible with observations should they be the only constituent of the dark matter of the Universe. Neutrinos would thus be "hot dark matter". Structure formation considerations require that DM be cold or warm, but rule out pure hot dark matter scenarios.

Heavier neutrinos with masses of around 100 GeV are good candidates, but their Yukawa interaction with leptons and the Higgs would lead to immediate decay. Switching off this coupling with a symmetry would remove them from their role in seesaw neutrino mass generation, and also require additional interactions to produce them in the thermal plasma.

An intermediate case is neutrinos of mass in the keV range (see [759] for a review), which could be produced via oscillations with active neutrinos early on in the history of the Universe. A keV neutrino can be part of the seesaw mechanism generating a very tiny active neutrino mass. In order not to exceed the DM abundance, keV sterile neutrinos should have a small mixing with the SM sector ($\theta^2 \sim 10^{-8}$). They never reach thermal equilibrium and hence contribute to the number of relativistic degrees of freedom as $\Delta N_{\text{eff}} < 1$, which allows them to evade the constraint on N_{eff} established by BBN and CMB measurements (see discussion in Section 6.5). An upper bound on the mass of a keV sterile neutrino is provided by the absence of detection in X-ray searches looking for a diffuse signal from the radiative decay of the sterile neutrino. For non-resonantly produced sterile neutrinos [760], this limit is of the order of 4 keV. For resonant production modes, where the neutrino density is enhanced in the presence of a lepton–antilepton asymmetry at the epoch of production [761], this limit can be increased to about 50 keV depending on the active–sterile interaction

strength [762,763]. Becoming non-relativistic in the radiation-dominated era, keV neutrinos would behave as warm dark matter (see [764,765] for reviews), alleviating some of the drawbacks on galactic scales of the more commonly considered cold dark matter scenario (absence of a visible galactic cusp, small number of detected galactic satellites compared to simulations, etc.). This DM candidate has recently attracted renewed attention as an unidentified line at around 3.5 keV in the X-ray spectra of galaxy clusters [766] and Andromeda [767] may arise from the decay $\nu_s \rightarrow \nu_{\alpha}\gamma$ of a 7-keV neutrino into an active one and a photon. The DM origin of the line is however subject to criticism [768,769]. Furthermore, keV sterile neutrinos would smooth out density fluctuations below their free-streaming scale, a signature that small-scale clustering analyses use to constrain the existence of such particles. The tightest bounds on keV neutrinos are currently provided by Lyman- α forest surveys. Constraints on non-resonantly produced sterile neutrinos are now in the 20–30 keV mass range [770–772], closing the window for such particles as a major constituent of the dark matter. The case for resonantly-produced keV sterile neutrinos is less clear-cut, with current limits in light tension [773] with the debated sterile neutrino interpretation of the 3.5 keV emission.

Within neutrino mass models, often a DM particle exists. A popular example is the "scotogenic" neutrino mass model, where right-handed neutrinos are prohibited with a Z_2 symmetry from having a Majorana mass term, but, with the help of additional scalar particles, can generate a Majorana neutrino mass via one-loop diagrams. The same Z_2 symmetry stabilizes the lightest particle of the scenario, which is therefore a DM candidate [710]. There are also approaches where the DM-stabilizing Z_2 symmetry is used to forbid Majorana mass terms in general, and hence is connected to the Dirac nature of neutrinos [774].

Neutrinos are also helpful to indirectly probe dark matter, if it decays or annihilates into neutrinos. Atmospheric neutrino experiments or neutrino telescopes are sensitive to this signature, which above several GeV of energy is essentially background-free. Those experiments were not constructed with the aim of studying DM particles, but nevertheless provide highly valuable information on them. The DM-generated neutrino flux can come from DM particles accumulated in the Earth or Sun, or from the galactic halo, which introduces uncertainties when integrating the DM density along the line of sight (the so-called *J*-factor). See Ref. [775] for an overview.

Another connection of neutrinos to DM is provided by the "neutrino floor" [776]. Coherent elastic neutrino-nucleus scattering (CEvNS, see Section 5.4.7) of unshieldable solar and atmospheric neutrinos with \sim MeV energies will create a background of nuclear recoils in the keV-regime. This background is not distinguishable event by event from the direct detection signal that future experiments such as DARWIN [71] aim to measure, caused by the scattering of non-relativistic DM particles with masses above \sim GeV. The neutrino floor then corresponds approximately to a number of neutrino events larger than the number of DM events with similar recoil spectra. In principle, ways to get below the neutrino floor exist [777–781], for example, via direction-sensitive detectors; however, going beyond the neutrino floor will be challenging. Interestingly, new interactions of neutrinos can significantly enhance the neutrino floor [782]. Thus, understanding CEvNS with dedicated experiments, as well as solar and atmospheric neutrino fluxes, is of great importance. Finally, we stress again the experimental similarities of dark matter direct detection and neutrino experiments, as discussed in Section 7.

8.4.3. The baryon asymmetry of the universe

The PMNS matrix has up to three CP-violating phases. The Dirac phase is the analogue of the CKM CP-violating phase and it can be measured in neutrino oscillation experiments. If neutrinos are Majorana particles, the two additional CP phases cancel out in the oscillation probabilities, but affect other observables such as the neutrinoless double-beta-decay rate. For seesaw models that feature additional, usually very massive, neutral fermions, there will in general be additional CP-violating phases affecting the decays of the heavy neutral fermions into leptons and Higgs bosons. This is important for leptogenesis driven by out-of-equilibrium heavy neutral lepton decays above the electroweak phase transition [343].

Leptogenesis has received great attention because it can naturally take place in seesaw models and has been shown to be able to explain the observed baryon asymmetry of the Universe. It can be implemented in different ways, depending on the underlying neutrino mass model. In the simplest case of type I seesaw models, it readily satisfies the three Sakharov conditions: (i) lepton number is violated by the heavy Majorana masses; (ii) several CP-violating phases can be present in the Yukawa coupling between heavy neutrinos and the Higgs; (iii) the departure from equilibrium is guaranteed by the expanding Universe. At very high temperatures, the heavy Majorana neutrinos are in thermal equilibrium with the rest of the plasma due to their Yukawa interactions and decouple after the temperature drops below their mass. In the presence of CP violation, their decays generate a lepton asymmetry which is converted into a baryon asymmetry by SM sphaleron processes. In fact, essentially all scenarios that generate neutrino mass have the option to generate the baryon asymmetry of the Universe [783]. Leptogenesis is possible even if neutrinos are Dirac particles [784]. Various aspects of leptogenesis in and beyond the standard scenario are summarized in Refs. [785–789].

The current experimental preference for a nonzero Dirac phase as outlined in Section 3.1 is an encouraging sign for the existence of new sources of CP violation in nature, as is required for all theories of baryogenesis. The connection with leptogenesis is a very important one, as it could, in principle at least, shed light on the nature of leptonic CP-violation. Unless special flavor structures are imposed, all of these phases are free parameters, whose origin is as much of a mystery as are the fermion masses and lepton and quark mixing angles. As indicated above, most models of neutrino masses contain a larger number of parameters than those measurable, and in particular more CP-violating phases. Consequently, in a completely model-independent way, it is not possible to draw a direct link between the value of δ_{CP} and the baryon asymmetry.

However, models which aim to explain the values of neutrino masses and of the mixing structure we observe have a reduced number of parameters and can present a direct connection between the two. It is therefore possible to make some more general statements in specific neutrino mass models. In the widely studied case of the type I seesaw at scales slightly below 10^{12} GeV, it can be shown (by setting to zero all other phases) that the δ_{CP} phase can be the origin of the observed baryon asymmetry [790–792], and it is also possible in extended see-saw models [793]. This would represent the terrestrial discovery of a parameter that is essential for very early-Universe cosmology. Alternatively, if the Dirac phase, depending on its value, could be proven to be inadequate, then that would point to the existence of additional phases, which could well have a leptonic origin.

Within type I seesaw models, leptogenesis is not necessarily a high energy phenomenon. It is possible to bring down the scale of the heavy neutrino masses down to GeV-scale [794–796]. This requires typically an extreme closeness of right-handed neutrino masses ("resonant leptogenesis"), and allows testability for instance in SHiP [797] (see also [798]). As mentioned in Section 4.5, high scale leptogenesis is not possible when there is TeV-scale lepton number violation on an observable level; hence it is falsifiable [401].

One can conclude that, generically, the observation of lepton number violation (e.g. neutrinoless double beta decay) and of CP violation in long-baseline neutrino oscillation experiments and/or possibly neutrinoless double beta decay would provide circumstantial evidence (not a proof!) in favor of thermal high scale leptogenesis as the origin of the baryon asymmetry of the Universe. Certain very constrained scenarios allow for testing all parameters related to leptogenesis in terrestrial experiments. Generically, mechanisms for neutrino mass generation come quite often together with new particles and CP phases, thus entertaining the possibility of generating the baryon asymmetry of the Universe. Testability requires model building input, but the search for low energy lepton number and CP violation is crucial to test our ideas on lepto- and baryogenesis, and will help in favoring neutrino-mass-related baryogenesis scenarios over other ones.

8.4.4. Unification

Neutrinos do not exist isolated from the other particles of the SM. They live with charged leptons in an SU(2) doublet. In Grand Unified Theories (GUTs), neutrinos live additionally with quarks in GUT multiplets. Furthermore, mechanisms to generate small neutrino mass introduce new particles that can influence other particles of the SM as well. Among the many examples, we focus on the type I seesaw mechanism with right-handed singlet neutrinos, discussing several aspects of unification. Starting with supersymmetry, scalar partners of the singlet neutrinos are called sneutrinos, and inherit lepton number violating properties. If one of the sneutrinos is the lightest supersymmetric particle, it is a DM candidate, see e.g. [799]. In many supersymmetric frameworks, the Dirac mass matrix within the type I seesaw mechanism is the main source for lepton-flavor-violating decays mediated by SUSY particles, and is typically observable for not-too-large SUSY scales. In this case, one is able to reconstruct the seesaw parameter space, in contrast to the non-supersymmetric case where the heavy neutrinos and/or their small mixing suppress the rates.

The Yukawa coupling of the right-handed neutrino with SM lepton doublets and the Higgs boson may have a remarkable impact on Higgs physics. First of all, it influences the running of the quartic Higgs coupling towards negative values at high energies, thus leading possibly to an unstable vacuum [800]. Moreover, right-handed neutrinos provide a loop-induced contribution to the Higgs mass of order $\Delta m_h^2 \simeq m_D^2 M_N^2 / (16\pi^2 v^2) = m_v M_N^3 / (16\pi^2 v^2)$, leading to a limit of $M_N \lesssim 10^7$ GeV if this contribution is not to be larger than the measured Higgs mass [801–804]. This "naturalness" mass limit is, interestingly, in conflict with standard leptogenesis requirements (see Section 8.4.3).

Theories that gauge the difference of baryon and lepton number B-L are attractive as this charge is exactly conserved in the SM [298,805–810]. The symmetry is anomaly-free and can thus be consistently gauged, if three right-handed neutrinos are added to the particle content, providing therefore motivation for the seesaw mechanism. Furthermore, lepton and baryon number are connected here, linking neutrinoless double beta decay with proton decay.

The difference B - L is also part of many other BSM theories. In particular, in left–right symmetric models the $SU(2)_L$ gauge group of the SM is extended by another $SU(2)_R$ that acts on right-handed fields only [296,300,811–815]. Right-handed neutrinos are thus needed for the consistency of the theory. Their mass is generated by a Higgs mechanism in analogy to all fermion masses of the SM (with a Higgs multiplet different from the SM Higgs). The scale of their masses is the scale at which parity breaks down. Hence, the parity violation of weak interactions is connected to the smallness of neutrino mass. In this sense, left–right symmetric theories have gained additional support by determining that neutrinos have mass [816].

In GUTs the active and sterile neutrinos share a multiplet. In SO(10) models, all 15 SM fermions (left- and right-handed up- and down-quarks of all three colors, left- and right-handed electrons and left-handed active neutrinos) of a single generation plus a right-handed neutrino, fit in the 16-dimensional spinor representation of the group. With a Higgs sector that breaks the large GUT group down to the SM, the different Yukawa coupling matrices of quarks and leptons are connected. In the most-often applied scenario, one has all five relevant mass matrices given by a combination of only three Yukawa couplings [817–820]

$$\begin{split} m_u &= v_{10}^u Y_{10} + v_{126}^u Y_{126} + v_{120}^u Y_{120} \,, \\ m_d &= v_{10}^d Y_{10} + v_{126}^d Y_{126} + v_{120}^d Y_{120} \,, \\ m_D &= v_{10}^u Y_{10} - 3 v_{126}^u Y_{126} + v_{120}^D Y_{120} \,, \\ m_\ell &= v_{10}^d Y_{10} - 3 v_{126}^d Y_{126} + v_{120}^\ell Y_{120} \,, \\ M_R &= v_{126}^R Y_{126} \,, \end{split}$$

(8.2)

where m_u , m_d , m_D , m_l , M_R are the up-quark, down-quark, Dirac neutrino, charged lepton and right-handed Majorana neutrino mass matrices. Fitting this to the observed fermion masses is a check of the validity of GUT models. One particular result is that the case of only Y_{10} and Y_{126} being present is ruled out, since the value of the atmospheric neutrino mixing angle comes out too low [821]. Other choices are not compatible with an inverted mass ordering; hence neutrino data can seriously constrain grand unified theories. Furthermore, typically a hierarchical neutrino mass spectrum is predicted. Hence observing close-to-degenerate neutrino masses would lead to serious implications for GUTs. Moreover, while type I and II seesaw mechanisms, and to some extent the type III, can easily be implemented in such GUTs, many other mechanisms require non-minimal to exotic extensions.

One should mention that the obvious experimental connection of neutrino physics to GUTs, in the sense that present [822] and upcoming [98,260] detectors can set strong limits on various proton decay modes, thereby testing GUTs.

Finally, theories with additional gauge groups can have first-order phase transitions when one of the scalar multiplets necessary for the symmetry breaking obtains a vacuum expectation value. This can have testable consequences as it leads to a stochastic gravitational wave background, that can be probed in future experiments.

8.5. Sterile neutrinos

Sterile, or right-handed, neutrinos N_R have been encountered already a few times in this document. Some experiments discussed in Section 6, point towards the existence of eV-scale sterile neutrinos, having various possible consequences in particle physics and cosmology. This section is aiming at generalizing the notion of sterile neutrinos to arbitrary energy scales. Generically, sterile neutrinos, i.e. fermions without isospin or hypercharge, appear in many BSM frameworks and are thus an exciting window to new physics. Reviews on the interesting physics of sterile neutrinos can be found in Refs. [587,787,823].

There are two arguments for the mass scale of sterile neutrinos. In the limit of vanishing mass there is no Majorana mass term, hence the symmetry of the system is enhanced because lepton number is conserved. This is along 't Hooft's notion of naturalness: a parameter should be small if its absence enhances the symmetry of the system. On the other hand, right-handed neutrinos are singlets under the SM gauge group; hence their Majorana mass term is not protected by the gauge symmetry of the SM, thus can be arbitrarily large. Good phenomenological arguments were made in the past for keV-scale neutrinos as warm dark matter (see Section 8.4.2), or for masses close to the GUT scale of 10^{15} GeV in order to explain the light neutrino mass scale via v^2/M_R in the type I seesaw. Another argument is the slightly lower scale for the lightest sterile seesaw-neutrino of around 10^{10} GeV, a value at which the simplest leptogenesis mechanism works (see Section 8.4.3). It is fair to say that no convincing argument has been made for the presence of an eV-scale sterile neutrino. All models are "postdictions" made after the LSND and reactor anomalies discussed in Section 6.

The number of sterile neutrinos is not constrained in general. Theories in which right-handed neutrinos are part of a gauge group require that they come in with the same number of SM generations, i.e. three. In the seesaw context there should be one for each massive light active neutrino, which implies that two are enough (the lightest active neutrino could be massless). Two are also enough to explain the baryon asymmetry of the Universe via leptogenesis. This implies that sterile neutrinos of various energy scales may exist. Scenarios are conceivable in which one keV-scale neutrino is responsible for warm dark matter and two heavier ones are for leptogenesis. This is the spirit of the vMSM [796,824].

While being called "sterile", these particles are not completely decoupled from the SM. They have the option to couple to the Higgs and a lepton doublet, which induces mixing with light neutrinos in the charged and neutral currents. This mixing implies that they are produced in certain amounts whenever charged leptons or neutrinos take part in weak interactions. Therefore, one can look for their decay products and produce them at colliders or in decays. Indeed, limits on sterile neutrino mass and mixing have been obtained from beta decays, meson decays, or from LHC. Moreover, sterile neutrinos have cosmological implications, see Section 6.5.

Generally speaking, the vertex of Higgs-lepton- N_R can be viewed from different directions: (i) the Higgs couples to leptons and N_R , (ii) leptons couple to the Higgs and N_R , (iii) N_R couples to leptons and Higgs. While this sounds trivial, it illustrates the rich phenomenology of sterile neutrinos. In the seesaw language, the above three directions of the vertex imply (i) Higgs-physics (naturalness, vacuum stability), (ii) lepton flavor violation, (iii) leptogenesis. In case the sterile neutrinos do have additional interaction (see Section 8.4.4), the discussion becomes even broader. Note that the seesaw connection of sterile neutrinos is not unique. Right-handed neutrinos could have left-handed Dirac partners and their mass comes from a different "dark" sector. This would modify the way one searches for them.

In summary, the notion of sterile neutrino is very broad and has rich phenomenology in particle physics and cosmology. While the presence of sterile neutrinos is expected from a theoretical point of view, its mass scale is unknown, and depending on its value has very different, but generically exciting, consequences.

8.6. New physics in neutrino experiments

Neutrino mass models often come with additional energy scales and interactions. This implies that neutrinos may show properties beyond the standard paradigm of three active neutrinos interacting via electroweak interactions. Indeed, new physics beyond the three-neutrino picture is expected in many well-motivated scenarios. There is even one longstanding hint of new neutrino physics, namely light sterile neutrinos, which is treated at various places in this report. Some possible new physics scenarios are well motivated, while others are speculative. The main point is that neutrinos offer completely new avenues to test for new physics. Here neutrino experiments can probe TeV-scale new physics, which is on par with collider searches. Moreover, the presence of such effects may hinder the determination of unknown neutrino parameters, and therefore should be understood to avoid making wrong claims on the mass ordering or CP violation. The complementarity of different neutrino experiments to test the same parameters is important to avoid such wrong conclusions. More often than not, limits on non-standard neutrino features are obtained as a by-product of large-scale oscillation experiments, or by small dedicated experiments. This illustrates the variety and broadness of experimental approaches. Popular examples on new physics are magnetic moments, unitarity violation or non-standard interactions. Many more exotic possibilities such as long-range forces or CPT violation may show up, and strong sensitivities can be reached in many experiments.

The present section tries to summarize the main theoretical ideas and features of various new physics scenarios.

8.6.1. Non-standard interactions

Non-standard Interactions (NSIs) are a popular new physics option for neutrinos. They denote additional vectorlike interactions of the left-handed SM neutrinos with other fermions f, described by the following neutral current Lagrangian [236]:

$$-\mathcal{L} = 2\sqrt{2}G_F \epsilon^f_{\alpha\beta} \left[\bar{\nu}_{\alpha}\gamma_{\mu}P_L\nu_{\beta}\right] \left[\bar{f}\gamma^{\mu}f\right].$$
(8.3)

The strength of this new interaction is normalized to SM interactions and encoded in dimensionless (and complex) ϵ parameters. If *f* are first-generation particles, these terms induce coherent forward scattering of neutrinos in matter, in analogy to the matter effects discussed in Section 3.1. In this way, they modify neutrino oscillation probabilities relevant for long-baseline experiments. Reviews on the effects of the above interaction can be found in Refs. [825–827].

The above interaction could stem from heavy particles that mediate interactions between neutrinos and other SM fermions. In this case one expects that $\epsilon \propto m_W^2/M_X^2$, where m_W is the mass of the SM W-boson and M_X the mass scale of the new particles. Therefore, probing percent-level ϵ implies testing TeV-scale new physics, that is, energy scales accessible at the LHC and beyond. The interaction in Eq. (8.3) therefore has immediate collider phenomenology [828]. This demonstrates once more the exciting potential of neutrino physics. Indeed, many of the limits on the above $\epsilon_{\alpha\beta}^{I}$, as listed e.g. in Ref. [829] are around 0.1 and partly below. Such limits also include results from coherent elastic neutrinonucleon scattering ($CE\nu NS$, see Section 5.4.7), where NSIs on up- and down quarks modify the cross section. There is however a crucial difference. The matter effect in neutrino oscillations is caused at momentum transfer of 10 MeV and below. Therefore, the particles mediating the NSI can have a mass as small as this value [830], and the smallness of the ϵ would be caused by a small coupling instead. Such a small value of the mediator mass will however modify the recoil spectrum observed in CEvNS, where the propagator of those particles is $1/(q^2 - m_X^2) \simeq 1/q^2 \propto 1/T$ and increases the cross section at low recoil T. Thus one can break the light/heavy mediator degeneracy by combining oscillation and scattering experiments. Regarding future neutrino oscillation experiments, those will further improve the bounds on NSIs or discover them. The presence of $\epsilon_{\alpha\beta}^{f}$ may hinder the determination of the neutrino mass ordering and the CP phase, or lead to a wrong measurement. Indeed, a recent result in this respect is the finding that $CE\nu NS$ limits on certain ϵ parameters rule out the "dark LMA" solution ($\theta_{12} > 0$), which would be allowed by solar neutrino data in the presence of non-zero values of those parameters [829]. This illustrates the necessity of different experiments and of over-determining the neutrino parameters.

Note that the above interaction can be generalized to interactions different from vector, that is, scalar, pseudoscalar, axial vector, or tensor. These new interaction may stem from coupling neutrinos to dark matter. They would not influence neutrino oscillations [831,832], but could also lead to effects in neutrinoless double beta decay [833], or observable distortions in measurable recoil spectra e.g. in CEvNS [475]. Also beta decays are used to constrain those extra interactions [834]. The origin of those interactions often includes leptoquarks [835]. One can further generalize the new interactions in Eq. (8.3) from neutral currents to charged currents, which are however typically more constrained as the corresponding lepton flavor violation bounds are quite strong.

There have been several proposals for particles associated with NSIs. Examples are Z' bosons, leptoquarks, scalar singlets, etc. Those typically induce not only a single set of NSI, and can thus be distinguished from each other by a global search in various experiments. In addition, the particles causing the NSI can be generated at colliders, if they are heavy. If they are light, they could be radiated off in processes in which the fermions taking part in Eq. (8.3) appear. It is noteworthy that this possibility includes also neutrino self-interactions, which are among the leading new physics solutions proposed to explain the long-standing discrepancy of Hubble parameter determinations in near- and far-distance cosmology [836]. Finally, one should mention the recent XENON1T excess of measured electron recoil T [837], which can be explained by solar neutrinos coupling to light mediators. The propagator of those particles is $\propto 1/T$ and is well-suited to explain an excess at low recoil.

8.6.2. Unitarity violation

The PMNS matrix is exactly a 3×3 unitary matrix for two important neutrino mass scenarios: (1) the case of three Dirac neutrinos where their mass generation occurs in exactly the same way as for the charged fermions, and (2) the case of three left-handed Majorana neutrinos with no additional fermionic states playing any role in the mass generation, as is

the case for the type II seesaw model. However, if there are additional fermionic states, they will typically lead to unitarity violation. An example is type I seesaw right-handed neutrinos with Majorana masses, which generically couple with the three known neutrino flavors via a Yukawa interaction with the Higgs, unless a symmetry is invoked to forbid these terms. Once the Higgs acquires a vacuum expectation value, mixing arises and affects all the neutrino and neutrino-like states, rendering the 3×3 PMNS matrix only approximately unitary. Barring special flavor structures, one expects the deviations from unitarity to scale as powers of the ratio of the electroweak scale to the new physics scale. If the scale of the seesaw mechanism is low, or in the presence of additional states, as in inverse, linear or other extended see-saw models, the mixing can be sizeable without contradicting the constraints from neutrino masses. Thus, tests of the unitarity of this matrix are also tests of the nature of the underlying mass generation mechanism. Note, however, that the presence of additional charged-lepton states would also imply unitarity violation.

Underlying models put aside, we can describe a non-unitary lepton mixing matrix *N* (as defined through chargedcurrent interactions between charged leptons and neutrinos) as $N = (1 - \eta) U_{PMNS}$ with an exactly unitary matrix U_{PMNS} via a Hermitian matrix η . This affects a raft of precision electroweak and flavor observables including the *W*-mass, the weak mixing angle, *Z*-decays, tests of flavor universality and many others, as was systematically studied for instance in Refs. [838,839]. A focus on non-unitarity in oscillation experiments only was made in Refs. [280,840]. Table IV of Ref. [839] presents a useful summary of the upper bounds on unitarity-violating deviations. These results show that deviations up to the 2%–7% level are permitted by current data, depending on the matrix element. The $\eta_{\tau\tau}$ parameter is the least constrained, with $\eta_{\mu\mu}$ the most constrained. While in the CKM sector the unitarity of the mixing matrix is tested for all independent unitarity constraints, the prospects for the lepton sector are poor. Nevertheless, the precision foreseen in particular by JUNO will allow unitarity tests on the first row of the PMNS matrix on the percent-level [280]. Studies of tau neutrino physics with atmospheric neutrinos [99,186], long-baseline neutrinos [841] or with SHiP [601] are important to measure $U_{\alpha\tau}$ elements, which are currently hardly constrained. Unitarity violation in long-baseline experiments may weaken the precision with which the currently unknown neutrino parameters can be measured [842].

It should be noted that also light sterile neutrinos would lead to an apparent non-unitarity of the PMNS matrix, if the oscillation experiment corresponds to $L/E \gg \Delta m_{\text{ster}}^2$, i.e. the mass-squared difference averages out. In addition, the "zero-distance" effect in non-unitary scenarios (flavor change even for vanishingly small baselines) is also present for non-standard interactions; see Section 8.6.1. This demonstrates that distinguishing new physics requires a variety of experimental approaches.

8.6.3. Magnetic moments and other electromagnetic features

Neutrino Magnetic Moments (NMM) are the most popular new physics scenario related to electromagnetic properties of neutrinos. The most general coupling of neutrinos to the photon field can be written in the form of charge, dipole magnetic, dipole electric, and anapole neutrino form factors, which display different Lorentz structures. In the limit of vanishing momentum exchange q^2 , the charge form factor corresponds to a potential charge of the neutrino, while the dipole magnetic form factor is the magnetic moment. The latter is best understood and has attracted the most attention from experimentalists. We refer to the review in Ref. [843] for a detailed summary of the physics of neutrino electromagnetic features, in particular, the subtle connections of electromagnetic properties of neutrinos with the Dirac/Majorana nature, or with C, P, CP and CPT violation.

In the SM extended with massive Dirac neutrinos, loop processes generate electromagnetic couplings, since the neutrino couples to charged W bosons. The magnetic moment is of order $G_F em_\nu/(16\pi^2)$, and takes a very small value of $\mu_\nu \simeq 3.2 \cdot 10^{-19} (m_\nu/\text{eV}) \mu_B$, expressed in Bohr magnetons. Interestingly, for Majorana neutrinos, magnetic moments can only couple different states with each other ("transition magnetic moments"); for Dirac neutrinos, only diagonal transitions are allowed. There is furthermore a relative factor of two between Majorana and Dirac neutrino NMM. As in the SM the NMM is very much suppressed, an observation would immediately imply new physics coupling to neutrinos. Indeed, models in which particles with electroweak quantum numbers appear often lead to observable magnetic moments. A common issue in such models is that a magnetic moment generated at a scale Λ corresponds to a neutrino mass proportional to $\mu_\nu \Lambda^2$, which typically is too small unless non-trivial model building is involved.

An interaction caused by a magnetic moment adds incoherently to the SM cross section. For instance, neutrino–electron scattering, in the limit of electron energies E_{ν} much larger than recoil *T*, has a differential cross section with respect to recoil of order $G_F^2 m_e (a+bT/E_{\nu})$ in the SM, while the magnetic moment contributes with $\alpha/m_e^2(\mu_{\nu}/\mu_B)^2 \frac{1}{T}$. For millicharged neutrinos, the differential cross section would be proportional to $\alpha/(m_eT^2)$. The increase at low recoil is a characteristic feature of electromagnetic couplings, and is the main method to obtain limits in terrestrial experiments. Here experiments with reactor and solar (anti)neutrinos give the most stringent terrestrial limits, which are of order $10^{-11}\mu_B$, i.e. eight orders of magnitude below the prediction of the SM extended by massive neutrinos. Note that, again, the XENON1T excess can easily be explained by solar neutrino scattering involving millicharge or magnetic moments [837], courtesy of the increase of the differential cross section at low recoil. Competing limits on electromagnetic couplings of neutrinos are also obtained by CE ν NS experiments, which work at low recoil by definition.

Astrophysical limits are typically stronger than terrestrial ones, though they often depend on the modeling of the neutrino source under consideration. A NMM couples left-handed states to right-handed ones, the latter being sterile for Dirac neutrinos and thus able to leave a supernova core, thereby inducing energy loss. Confronting the observation of the SN1987 A neutrino burst with this feature leads to limits of order $10^{-12}\mu_B$. Other processes that are of astrophysical interest are radiative decay $v_j \rightarrow v_i + \gamma$ (which would also influence the cosmic microwave background) or a resonant spin-flavor precession in the presence of a magnetic field. Such limits are summarized in Ref. [844].

8.6.4. Other possibilities

The unusual features of neutrino mass and lepton mixing motivate speculation about the presence of new physics beyond the possibilities discussed so far.

- **Long-range forces:** This is actually connected to NSIs: if the mass of a vector or scalar boson coupling to neutrinos has an extremely tiny mass, a long range force proportional to 1/r is felt by neutrinos. For instance, the Sun-Earth distance corresponds to about 10^{-18} eV, and mediators lighter than that value create a potential $V \simeq 1.0 \cdot 10^{-12} (g'^2/10^{-50})$ eV, which can be compared to quantities related to oscillations, namely $\Delta m^2/E$ or $G_F N_e$, where N_e is the number density of neutrinos in the medium [845–849]. If this force involves electrons, the limits are extremely strong $(g'^2 \text{ much below } 10^{-50})$, as the Earth or the Sun contain an enormous amount of electrons. If muons or tau forces are involved, mixing of the bosons is required for observable effects. A list of current constraints in many models is given in Ref. [850]. In principle the effect is distinguishable from the vector NSIs discussed in Section 8.6.1 since long-range interactions depend differently on the distance traveled. However, in reality the difference is tiny.
- Neutrino decay: Massive neutrinos can decay radiatively $v_j \rightarrow v_i + \gamma$, though with only SM interactions the halflife is extremely long. This decay mode could however be enhanced via new physics, or the decay products could be one or more beyond the Standard Model particles, e.g. a sterile neutrino or a Majoron ("invisible decay"). A Majoron is a Goldstone boson associated with the broken global lepton number symmetry. This decay would have observable consequences for astrophysical (see e.g. [841,851,852]) neutrinos or for neutrino oscillation experiments (see e.g. [853–855]), where the classical oscillatory L/E behavior would be modified by an exponential suppression $\exp\{-m_v L/(E\tau)\}$ caused by the life-time τ . A pure decay solution to the observed neutrino deficits was ruled out quite early [853]. Moreover, cosmological mass limits can be weakened if neutrinos decay [389,390]. Limits from atmospheric or long-baseline oscillation experiments are around $\tau \gtrsim 10^{-10}(m_v/eV)$ s [856] and solar neutrinos yield $\tau \gtrsim 10^{-4}(m_v/eV)$ [857], whereas cosmological ones are much stronger, $\tau \gtrsim 10^{11}(m_v/eV)^5$ s [858]. Observations from SN1987 A give $\tau \gtrsim 10^7(m_v/eV)^3$ s [859]. Those numbers depend actually on which mass state decays and also on the mass ordering. Upcoming experiments, and a possible supernova, will further improve the limits. As usual, the fit results of oscillation experiments could change if neutrino decay were present.
- **Pseudo-Dirac neutrinos:** In cases where a Dirac and a Majorana mass term is present, but the former is much larger than the latter, neutrinos are formally Majorana particles. However, each mass state corresponding to an active neutrino is split in two states (one being sterile), the small splitting related to the ratio of the Majorana and Dirac mass terms. Several models have been found which realize such a scenario (see Ref. [860] for a discussion). Besides new mass-squared differences, also new mixing angles are introduced. All lepton-number-violating effects are suppressed. Observable effects could nevertheless arise in oscillation experiments (see e.g. [860,861]) or in the context of astrophysical neutrinos [862,863]. A further exotic modification is when certain mass states are Pseudo-Dirac while others are Majorana, which occurs when they are generated by a different source [864].
- Anomalous decoherence: As mentioned in Section 3.1 neutrino oscillations are closely connected to quantummechanical aspects such as decoherence: wave packets associated with different mass states need to overlap in order to observe oscillations. For large travel distances, coherence is lost. One can envisage scenarios in which new physics induces additional decoherence, for instance caused by space-time foam within quantum gravity theories. For this case, one would fit the data with an arbitrary decoherence factor $\exp\{-\xi(L, E)\}$ multiplied with the oscillation probability. Those tests have been performed with various sources, see e.g. Refs. [865–868], and limits on anomalous decoherence have been obtained, testing those theories; a discovery would have obvious fundamental consequences.
- **CPT and Lorentz invariance:** The final exotic possibility is the violation of holy principles in relativity and quantum field theory. An overview on different tests in the neutrino sector can be found in Ref. [869]. One should note that Lorentz invariance violation leads to CPT violation, but not vice versa. CPT violation can be obtained by violating locality or causality, while keeping Lorentz invariance intact. As for anomalous decoherence caused by space-time foam, one would expect that the effect goes with energy scale over the Planck mass $M_{\rm Pl} \simeq 10^{19}$ GeV. The likely high-scale origin of neutrino mass motivates the search for such effects with neutrinos, as the energy scale associated to their mass generation may not be far away from the Planck scale.

An obvious consequence of CPT violation would be that neutrino and antineutrino parameters are not the same. This is in principle distinguishable from matter effects, NSIs or long-range forces, which also generate this feature. Such explicit CPT violation has been applied to various cases in neutrino physics, see e.g. [870–874]. It is worth noting that meson masses, in particular neutral kaons, are constrained to have a mass-squared difference of $m^2(K_0) - m^2(\bar{K}_0) \lesssim 0.25 \text{ eV}^2$, and that for neutrinos the related difference of Δm_{31}^2 measured with neutrinos and antineutrinos is known to be much smaller.

Superluminal neutrinos are another candidate in this field. For tachyonic particles, processes are allowed that are otherwise kinematically forbidden, which was used to strongly refute [875] the past (and later retracted) claim of faster-than-light neutrinos [876]. Strong limits on the amount of superluminality can also be given by such considerations.

The so-called Standard Model Extension (SME) describes consequences of Lorentz invariance violation in a systematic way [877,878]. Gauge-invariant operators violating Lorentz-invariance are constructed out of SM fields. In this

framework, there are a great many free parameters that can be constrained in essentially any neutrino experiment. Some of the constraints are obtained by the effect that the SME coefficients determine a fixed direction in space-time, around which the experiment rotates with sidereal frequency $2\pi/(23 \text{ h} 56 \text{ min})$. A variety of cases has been discussed in the literature, see e.g. [879–881].

All in all, there is some motivation that the properties of neutrinos make them more sensitive to exciting new physics than other particles. Searches for these effects can be done in every neutrino experiment (and meaningful limits set if the effects are not found) without additional costs, making these searches attractive to perform. In the presence of such effects, typically the sensitivity to standard parameters is decreased.

Declaration of competing interest

The authors declare that they have no known competing financial interests or personal relationships that could have appeared to influence the work reported in this paper.

Acknowledgments

The members of the IUPAP neutrino panel would like to thank Mandy Lamarche for her continuous support towards the successful completion of this report. We thank Soud Al Kharusi, Summer Blot, Sara Bolognesi, Christian Buck, Giorgio Gratta, Jinhao Huang, Mary Hall Reno, Pedro Ochoa-Ricoux, Liang Zhan, Jinnan Zhang for clarifying comments and contributions, and are grateful to the international community to provide us with valuable feedback and criticism.

Appendix. Executive summary of the IUPAP report

Neutrino physics lies at the heart of many of the fundamental questions in contemporary physics: from why the Universe exists in its current form, to the mechanisms by which stars burn and explode thereby populating the galaxies with foundational elements, to the fundamental properties and interactions of sub-atomic elementary particles, the neutrino holds the key to our understanding. Initially thought to be impossible to observe, the dramatic progress over the last few decades in neutrino experiments and theory has led to eight individuals receiving the Nobel prize for studies into this fundamental particle. This impressive canon of work has already illuminated many of the secrets of the elusive neutrino, yet several essential questions remain about its intrinsic properties, its interactions with other families of sub-atomic particles, its role in astrophysical and cosmological processes, and possibilities for discovering new physics. Neutrino physics has already been an incredibly fruitful area of research, yet the future research programs foreseen in this field promise even greater rewards.

A comprehensive, extensive and globally collaborative research program is required to fully realize the bright scientific potential of neutrino physics and the opportunities afforded, including applications for societal benefit. The projects required to understand the properties and sources of neutrinos are generally growing in scale, cost and complexity, and are becoming international and interdisciplinary in nature.

Our charge

It is in the context of promoting cooperation in neutrino physics that the International Union of Pure and Applied Physics (IUPAP) established an international panel on neutrino physics. This panel has the mandate "to promote international cooperation in the development of an experimental program to study the properties of neutrinos and to promote international collaboration in the development of future neutrino experiments to establish the properties of neutrinos". The specific objective defined was the creation of a community-informed *science-driven* white paper following the mandate of the panel:

- To carry out a review of the present status of the global neutrino physics program and the development that can be expected on a 5 to 10-year timescale
- To give an overview of the measurements and R&D (including software development) that are required for the near-term (< 10-year) and medium- to long-term (10-25-year) programs to fulfill their potential
- To identify opportunities within neutrino physics, mutual benefits of global connections within neutrino physics and other fields, as well as the synergies of an international program.

This report

This report is the output from that process. It gives a scientific overview of the current status of the various research directions within neutrino physics, the opportunities that will arise in the medium and far term, and the challenges to realizing these opportunities. It describes the required developments to optimally deliver the most promising and exciting physics program, by encouraging international cooperation and the most effective use of world-wide resources. Not intended as a road-map, the structure and length of this report is based on the scientific opportunities and concepts and is not an attempt to define the specific research projects required. Instead, this white paper aims at demonstrating that neutrinos are very special particles with unique features and many exciting opportunities.

M.S. Athar, S.W. Barwick, T. Brunner et al.

Looking in more detail at the scientific questions that research into neutrinos can illuminate, the last two to three decades have been highly successful with the discovery that neutrinos must have mass, and that they must have quantummechanical "mixing" to explain the observed oscillations from one type (flavor) of neutrino to another. Laboratory measurements and cosmology have constrained the number of active neutrino species and their interactions. Progress within particle physics in recent years has also been augmented by studies of neutrinos from various astronomical sources and in cosmology. Following these spectacular achievements, there remain several key questions which will guide this research field and the opportunities for the future:

The pattern of masses and couplings of elementary particles

One of the main unresolved questions of particle physics is the origin of flavor, i.e. why three generations of all elementary matter particles exist. Apparent regularities in the masses and mixings of the elementary particles strongly suggest some underlying principle. The fact that neutrino masses are tiny compared to quark and lepton masses suggests furthermore a special mechanism. Future neutrino physics can provide ever more precise measurements which will lead to stringent tests of theories and mechanisms aiming at describing their properties and this underlying principle.

New physics beyond the standard model

Many of the well-motivated theoretical reasons for the incompleteness of the current Standard Model of particle physics imply new neutrino-like states and/or new interactions. Future neutrino experiments have a unique potential to explore these new sectors. An important illustrative example is lepton number violation, which is potentially connected to the mystery of why there is much more matter than antimatter in the Universe, i.e. why the Universe exists in its current form. Other examples of similar importance are the existence of light sterile neutrinos, enhanced neutrino magnetic moments, non-standard interactions and connections of neutrinos to dark matter. Understanding these threads will guide the development of a new understanding of Nature.

Neutrinos in cosmology and astrophysics

Neutrinos play a very important role in cosmology and in astrophysics. The distribution of matter, the synthesis of elements, stellar evolution and their violent end in supernovae have strong connections with neutrino properties and interactions. This connection provides a beneficial synergy between fields, with neutrino physics providing far reaching insights to astronomical models, and neutrino physics benefiting from cosmological and astronomical observations.

Solar, astronomical, cosmological, atmospheric, geological and artificially created neutrinos allow unique insights into the sources and production mechanisms of neutrinos. Neutrinos are unique messengers — they allow us to peer into the inner cores of stars and through interstellar dust, revealing astrophysical systems that are otherwise invisible. Solar neutrinos allow us, for example, to test our model of the Sun as a template for stellar evolution and nuclear fusion; supernova neutrinos provide information about the processes and dynamics of the stellar progenitors. At high energies, neutrinos allow us to understand the origin of the most extreme particle accelerators in the cosmos and may eventually even lead to joint observations of sources of gravitational waves. Finally, observing neutrinos from reactors opens routes to verifying nuclear safeguarding treaties.

Addressing the future challenge of neutrino physics

To address even the sub-set of challenging questions detailed above requires a diverse program of research, with no single experiment or approach being able to address the full spectrum of opportunities in neutrino science. Collectively, a portfolio of various approaches, experiments and infrastructures is therefore required to maximize the potential of the field.

An optimal global program requires a diverse set of experimental efforts aiming at different exciting questions. This requires balancing of many aspects, including the scale of the experimental projects and infrastructures; ensuring a diversity of technologies and timescales; the maturity of research R&D and experimental techniques; mechanisms for nurturing new ideas and approaches; sustaining a vibrant theory community; and ensuring the availability of long-term research infrastructures. Such an optimal program will provide substantial scientific synergies between projects which study the neutrino from different perspectives, and provide synergies with other fields of research through the development of multi-purpose or multi-disciplinary experiments.

By ensuring a portfolio of projects with different objectives, scale, timescale, technologies and complexity, the community can ensure a continuous flow of new knowledge and opportunities. An optimal balance would ensure investments to occur in projects that improve measurements of known physics parameters, and also those which are exploring new physics, with commensurately higher risks and rewards. Ensuring a diversity of technologies reduces risk to the program, as does maintaining a vibrant R&D program to exploit new technologies and new concepts. Ensuring support for a strong theory community provides the connections between different approaches and perspectives, putting all studies into a consistent global framework, whilst also ensuring new directions are illuminated. Many infrastructures utilized in neutrino research are large-scale, and therefore a balance also needs to be maintained between the local demands of operating these infrastructures and the ability to fully exploit their capabilities through international cooperation. Here one should also keep in mind that the same infrastructure helps also other fields. One example is low background conditions and measurement technologies required for both neutrino experiments and direct dark matter detection experiments. This optimization requires coordination between many stakeholders including the research community, national funding agencies and research platforms and institutes. Such coordination will be facilitated through theoretical advances which establish the physics connections between very different experimental methods or which even establish new directions with exciting opportunities. To illuminate the path forward, academic exchanges including conferences, workshops and activities such as this IUPAP-sponsored report are essential in order to refine and as much as possible agree on the scientific value and potential of research directions. Such a broad scientific process which includes the wide spectrum of neutrino physics is an essential basis for discussions and negotiations between national facilities and funding agencies. By evaluating the current status of the field and future potential opportunities, this report is intended to highlight potential areas of synergy and cooperation, especially those requiring international cooperation due to the scale, complexity, new idea/technology or location of research projects.

This report also highlights the potential direct societal benefits from research into neutrinos, either directly or through the technologies that are developed that find use in other fields such as medical imaging and national security. Because neutrinos are so hard to detect, the field has already driven extensive and imaginative work in detection techniques, many of which are synergistic with other fields of science. In addition to these technological benefits, the training and development of highly skilled individuals whose skill-sets are applied more broadly is a core benefit — this is facilitated due to the inspiring nature of neutrino research that attracts the next generation of researchers. It is thus important to ensure a healthy distribution of projects geographically to attract and educate early career researchers from many countries and regions.

In conclusion, this report highlights the strong, creative and dynamic neutrino science community addressing some of the most challenging questions in contemporary physics. Great progress has been made over the last few decades in understanding the intrinsic properties and interactions of the neutrino, and its influence on nuclear and particle physics, astronomy and cosmology. To address remaining challenges will require a coordinated and nimble global program of research, with a broad portfolio of experiments and theoretical approaches. International discussions and coordination will be essential to maximize synergies between communities and projects, using a science-driven approach to

determine an optimal program and best use of resources. We hope this report can facilitate such discussion.



References

- [1] E. Vitagliano, I. Tamborra, G. Raffelt, Rev. Modern Phys. 92 (2020) 45006, http://dx.doi.org/10.1103/RevModPhys.92.045006, arXiv:1910.11878.
- [2] V. Kopeikin, L. Mikaelyan, V. Sinev, Phys. Atom. Nucl. 67 (2004) 1892–1899, http://dx.doi.org/10.1134/1.1811196, arXiv:hep-ph/0410100.
- [3] X.B. Ma, W.L. Zhong, L.Z. Wang, Y.X. Chen, J. Cao, Phys. Rev. C 88 (1) (2013) 014605, http://dx.doi.org/10.1103/PhysRevC.88.014605, arXiv:1212.6625.
- [4] P. Huber, Phys. Rev. C 84 (2011) 024617, http://dx.doi.org/10.1103/PhysRevC.85.029901, arXiv:1106.0687; Phys.Rev.C 85 (2012) 029901, Erratum.
- [5] T. Mueller, et al., Phys. Rev. C 83 (2011) 054615, http://dx.doi.org/10.1103/PhysRevC.83.054615, arXiv:1101.2663.
- [6] P. Vogel, L. Wen, C. Zhang, Nat. Commun. 6 (2015) 6935, http://dx.doi.org/10.1038/ncomms7935, arXiv:1503.01059.
- [7] C. Bemporad, G. Gratta, P. Vogel, Rev. Modern Phys. 74 (2002) 297, http://dx.doi.org/10.1103/RevModPhys.74.297, arXiv:hep-ph/0107277.
- [8] F. An, et al., Daya Bay Collaboration, Phys. Rev. Lett. 108 (2012) 171803, http://dx.doi.org/10.1103/PhysRevLett.108.171803, arXiv:1203.1669.
- [9] J. Ahn, et al., RENO Collaboration, Phys. Rev. Lett. 108 (2012) 191802, http://dx.doi.org/10.1103/PhysRevLett.108.191802, arXiv:1204.0626.
- [10] M.G. Catanesi, T2K Collaboration, in: P. Bernardini, G. Fogli, E. Lisi (Eds.), Nucl. Phys. B Proc. Suppl. 237–238 (2013) 129–134, http: //dx.doi.org/10.1016/j.nuclphysbps.2013.04.074.
- [11] P. Adamson, et al., MINOS Collaboration, Phys. Rev. Lett. 107 (2011) 181802, http://dx.doi.org/10.1103/PhysRevLett.107.181802, arXiv:1108. 0015.

- [12] Y. Abe, et al., Double Chooz Collaboration, Phys. Rev. Lett. 108 (2012) 131801, http://dx.doi.org/10.1103/PhysRevLett.108.131801, arXiv: 1112.6353.
- [13] D. Adey, et al., Daya Bay Collaboration, Phys. Rev. D 100 (5) (2019) 052004, http://dx.doi.org/10.1103/PhysRevD.100.052004, arXiv:1808.10836.
- [14] H. de Kerret, et al., Double Chooz Collaboration, Nat. Phys. 16 (5) (2020) 558-564, http://dx.doi.org/10.1038/s41567-020-0831-y, arXiv: 1901.09445.
- [15] J.H. Yoo, RENO Collaboration, Talk At Neutrino, 2020.
- [16] F. An, et al., Daya Bay Collaboration, Phys. Rev. Lett. 118 (25) (2017) 251801, http://dx.doi.org/10.1103/PhysRevLett.118.251801, arXiv: 1704.01082.
- [17] G. Bak, et al., RENO Collaboration, Phys. Rev. Lett. 122 (23) (2019) 232501, http://dx.doi.org/10.1103/PhysRevLett.122.232501, arXiv:1806.00574.
- [18] L. Hayen, J. Kostensalo, N. Severijns, J. Suhonen, Phys. Rev. C 100 (5) (2019) 054323, http://dx.doi.org/10.1103/PhysRevC.100.054323, arXiv: 1805.12259.
- [19] M. Estienne, et al., Phys. Rev. Lett. 123 (2) (2019) 022502, http://dx.doi.org/10.1103/PhysRevLett.123.022502, arXiv:1904.09358.
- [20] V. Kopeikin, M. Skorokhvatov, O. Titov, Reevaluating reactor antineutrino spectra with new measurements of the ratio between ²³⁵U and ²³⁹Pu β spectra, 2021, arXiv:2103.01684.
- [21] S.-H. Seo, RENO Collaboration, in: E. Kearns (Ed.), AIP Conf. Proc. 1666 (1) (2015) 080002, http://dx.doi.org/10.1063/1.4915563, arXiv:1410.7987.
- [22] Y. Abe, et al., Double Chooz Collaboration, J. High Energy Phys. 10 (2014) 086, http://dx.doi.org/10.1007/JHEP02(2015)074, arXiv:1406.7763; JHEP 02 (2015) 074, Erratum.
- [23] A. Cabrera, Double Chooz III: First results, Talk At IJCLab, Paris, 2014, https://indico.ijclab.in2p3.fr/event/2454/attachments/4626/5585/DCIIILAL_ Anatael_140522.pdf.
- [24] F. An, et al., Daya Bay Collaboration, Phys. Rev. Lett. 116 (6) (2016) 061801, arXiv:1508.04233, https://doi.org/10.1103/PhysRevLett.116.061801, https://doi.org/10.1103/PhysRevLett.118.099902; Phys. Rev. Lett. 118 (9) (2017) 099902, Erratum.
- [25] D. Adey, et al., Daya Bay Collaboration, Phys. Rev. Lett. 123 (11) (2019) 111801, http://dx.doi.org/10.1103/PhysRevLett.123.111801, arXiv: 1904.07812.
- [26] M. Andriamirado, et al., PROSPECT Collaboration, Improved short-baseline neutrino oscillation search and energy spectrum measurement with the PROSPECT experiment at HFIR, 2020, arXiv:2006.11210.
- [27] H. Almazán, et al., STEREO Collaboration, J. Phys. G 48 (7) (2021) 075107, http://dx.doi.org/10.1088/1361-6471/abd37a, arXiv:2010.01876.
- [28] A. Hayes, J. Friar, G. Garvey, D. Ibeling, G. Jungman, T. Kawano, R.W. Mills, Phys. Rev. D 92 (3) (2015) 033015, http://dx.doi.org/10.1103/ PhysRevD.92.033015, arXiv:1506.00583.
- [29] A. Abusleme, et al., JUNO Collaboration, TAO Conceptual design report, 2020, arXiv:2005.08745 arXiv:2005.08745.
- [30] P. Adamson, et al., MINOS Collaboration, Phys. Rev. Lett. 112 (2014) 191801, http://dx.doi.org/10.1103/PhysRevLett.112.191801, arXiv:1403. 0867.
- [31] K. Abe, et al., T2K Collaboration, PTEP 2021 (4) (2021) 043C01, http://dx.doi.org/10.1093/ptep/ptab014, arXiv:2004.13989.
- [32] D. Naples, et al., NuTeV Collaboration, in: F. von Feilitzsch, N. Schmitz (Eds.), Nucl. Phys. B Proc. Suppl. 118 (2003) 164–173, http: //dx.doi.org/10.1016/S0920-5632(03)01314-8.
- [33] M. Schwartz, Phys. Rev. Lett. 4 (1960) 306-307, http://dx.doi.org/10.1103/PhysRevLett.4.306.
- [34] U. Dore, P. Loverre, L. Ludovici, Eur. Phys. J. H 44 (4-5) (2019) 271-305, http://dx.doi.org/10.1140/epjh/e2019-90032-x, arXiv:1805.01373.
- [35] M. Muether, in: P. Bernardini, G. Fogli, E. Lisi (Eds.), Nucl. Phys. B Proc. Suppl. 237–238 (2013) 135–140, http://dx.doi.org/10.1016/j.nuclphysbps. 2013.04.075.
- [36] K. Abe, et al., T2K Collaboration Collaboration, Phys. Rev. D 87 (2013) 012001, http://dx.doi.org/10.1103/PhysRevD.87.012001, URL https: //link.aps.org/doi/10.1103/PhysRevD.87.012001.
- [37] A. Aguilar-Arevalo, et al., MiniBooNE Collaboration, Phys. Rev. Lett. 120 (14) (2018) 141802, http://dx.doi.org/10.1103/PhysRevLett.120.141802, arXiv:1801.03848.
- [38] C. Albright, et al., Physics at a neutrino factory, 2000, arXiv:hep-ex/0008064.
- [39] A. De Rujula, M. Gavela, P. Hernandez, Nuclear Phys. B 547 (1999) 21–38, http://dx.doi.org/10.1016/S0550-3213(99)00070-X, arXiv:hepph/9811390.
- [40] S. Choubey, et al., IDS-NF Collaboration, International design study for the neutrino factory, interim design report, 2011, arXiv:1112.2853.
- [41] D. Adey, et al., nuSTORM Collaboration, nuSTORM Neutrinos from STORed Muons: Proposal to the Fermilab PAC, 2013, arXiv:1308.6822.
- [42] C. Ahdida, et al., nuSTORM at CERN: Feasibility study, 2020, http://dx.doi.org/10.17181/CERN.FQTB.08QN.
- [43] P. Huber, M. Lindner, M. Rolinec, W. Winter, Phys. Rev. D 73 (2006) 053002, http://dx.doi.org/10.1103/PhysRevD.73.053002, arXiv:hepph/0506237.
- [44] M. Benedikt, et al., Eur. Phys. J. A 47 (2011) 24, http://dx.doi.org/10.1140/epja/i2011-11024-5.
- [45] A. Bungau, et al., Phys. Rev. Lett. 109 (2012) 141802, http://dx.doi.org/10.1103/PhysRevLett.109.141802, arXiv:1205.4419.
- [46] J.M. Conrad, M.H. Shaevitz, I. Shimizu, J. Spitz, M. Toups, L. Winslow, Phys. Rev. D 89 (7) (2014) 072010, http://dx.doi.org/10.1103/PhysRevD. 89.072010, arXiv:1307.5081.
- [47] E. Vitagliano, J. Redondo, G. Raffelt, J. Cosmol. Astropart. Phys. 12 (2017) 010, http://dx.doi.org/10.1088/1475-7516/2017/12/010, arXiv: 1708.02248.
- [48] J.N. Bahcall, in: F. von Feilitzsch, N. Schmitz (Eds.), AAPPS Bull. 12 (4) (2002) 12–19, http://dx.doi.org/10.1016/S0920-5632(03)01306-9, arXiv:astro-ph/0209080.
- [49] N. Vinyoles, A.M. Serenelli, F.L. Villante, S. Basu, J. Bergström, M.C. Gonzalez-Garcia, M. Maltoni, C. Peña-Garay, N. Song, Astrophys. J. 835 (2) (2017) 202, http://dx.doi.org/10.3847/1538-4357/835/2/202.
- [50] M. Agostini, et al., Borexino Collaboration, Nature 562 (7728) (2018) 505-510, http://dx.doi.org/10.1038/s41586-018-0624-y.
- [51] A. Gando, et al., KamLAND Collaboration, Phys. Rev. C 92 (5) (2015) 055808, http://dx.doi.org/10.1103/PhysRevC.92.055808, arXiv:1405.6190.
 [52] Y. Nakajima, Talk At Neutrino, 2020, http://dx.doi.org/10.5281/zenodo.3959639.
- [53] B. Aharmim, et al., SNO Collaboration, Phys. Rev. C88 (2013) 025501, http://dx.doi.org/10.1103/PhysRevC.88.025501, arXiv:1109.0763.
- [54] M. Anderson, et al., SNO+ Collaboration, Phys. Rev. D 99 (1) (2019) 012012, http://dx.doi.org/10.1103/PhysRevD.99.012012, arXiv:1812.03355.
- [55] B. Aharmim, et al., SNO Collaboration, Astrophys. J. 653 (2006) 1545–1551, http://dx.doi.org/10.1086/508768, arXiv:hep-ex/0607010.
- [56] J. Hosaka, et al., Super-Kamiokande Collaboration, Phys. Rev. D 73 (2006) 112001, http://dx.doi.org/10.1103/PhysRevD.73.112001, arXiv:hepex/0508053.
- [57] M. Agostini, et al., Borexino Collaboration, Phys. Rev. D 101 (6) (2020) 062001, http://dx.doi.org/10.1103/PhysRevD.101.062001, arXiv: 1709.00756.
- [58] M. Agostini, et al., Borexino Collaboration, Nature 587 (2020) 577-582, arXiv:2006.15115.
- [59] R. Davis, Rev. Modern Phys. 75 (2003) 985–994, http://dx.doi.org/10.1103/RevModPhys.75.985, URL https://link.aps.org/doi/10.1103/ RevModPhys.75.985.
- [60] J.N. Abdurashitov, et al., SAGE Collaboration, Phys. Lett. B 328 (1994) 234-248, http://dx.doi.org/10.1016/0370-2693(94)90454-5.
- [61] P. Anselmann, et al., GALLEX Collaboration, Phys. Lett. B 285 (1992) 376-389, http://dx.doi.org/10.1016/0370-2693(92)91521-A.

- [62] K. Abe, et al., Super-Kamiokande Collaboration, Phys. Rev. D94 (5) (2016) 052010, http://dx.doi.org/10.1103/PhysRevD.94.052010, arXiv: 1606.07538.
- [63] S. Andringa, et al., SNO+ Collaboration, Adv. High Energy Phys. 2016 (2016) 6194250, http://dx.doi.org/10.1155/2016/6194250, arXiv:1508. 05759.
- [64] J.F. Beacom, et al., Jinping Collaboration, Chin. Phys. C 41 (2) (2017) 023002, http://dx.doi.org/10.1088/1674-1137/41/2/023002, arXiv: 1602.01733.
- [65] F. An, et al., JUNO Collaboration, J. Phys. G43 (3) (2016) 030401, http://dx.doi.org/10.1088/0954-3899/43/3/030401, arXiv:1507.05613.
- [66] A. Abusleme, et al., JUNO Collaboration, Chin. Phys. C 45 (2) (2021) 023004, http://dx.doi.org/10.1088/1674-1137/abd92a, arXiv:2006.11760.
 [67] T. Yano, Hyper-Kamiokande Proto Collaboration, PoS ICRC2019 (2020) 1037, http://dx.doi.org/10.22323/1.358.1037.
- [68] M. Askins, et al., Theia Collaboration, Eur. Phys. J. C 80 (5) (2020) 416, http://dx.doi.org/10.1140/epic/s10052-020-7977-8, arXiv:1911.03501.
- [69] C.E. Aalseth, et al., DarkSide-20k Collaboration, Eur. Phys. J. Plus 133 (2018) 131, http://dx.doi.org/10.1140/epjp/i2018-11973-4, arXiv: 1707.08145.
- [70] D. Franco, et al., J. Cosmol. Astropart. Phys. 08 (2016) 017, http://dx.doi.org/10.1088/1475-7516/2016/08/017, arXiv:1510.04196.
- [71] J. Aalbers, et al., DARWIN Collaboration, J. Cosmol. Astropart. Phys. 1611 (2016) 017, http://dx.doi.org/10.1088/1475-7516/2016/11/017, arXiv:1606.07001.
- [72] J. Aalbers, et al., DARWIN Collaboration, Eur. Phys. J. C 80 (12) (2020) 1133, http://dx.doi.org/10.1140/epjc/s10052-020-08602-7, arXiv: 2006.03114.
- [73] R.M. Bionta, et al., Phys. Rev. Lett. 58 (1987) 1494, http://dx.doi.org/10.1103/PhysRevLett.58.1494.
- [74] K. Hirata, et al., Kamiokande-II Collaboration, Phys. Rev. Lett. 58 (1987) 1490–1493, http://dx.doi.org/10.1103/PhysRevLett.58.1490, [, 727(1987)].
- [75] E.N. Alekseev, L.N. Alekseeva, V.I. Volchenko, I.V. Krivosheina, in: J. Tran Thanh Van (Ed.), JETP Lett. 45 (1987) 589-592.
- [76] H.A. Bethe, J.R. Wilson, Astrophys. J. 295 (1985) 14-23, http://dx.doi.org/10.1086/163343.
- [77] A. Mezzacappa, E. Endeve, O.E.B. Messer, S.W. Bruenn, Physical, numerical, and computational challenges of modeling neutrino transport in core-collapse supernovae, 2020, arXiv:2010.09013.
- [78] Z. Lin, C. Lunardini, M. Zanolin, K. Kotake, C. Richardson, Phys. Rev. D 101 (12) (2020) 123028, http://dx.doi.org/10.1103/PhysRevD.101.123028, arXiv:1911.10656.
- [79] S.W. Li, L.F. Roberts, J.F. Beacom, Phys. Rev. D 103 (2) (2021) 023016, http://dx.doi.org/10.1103/PhysRevD.103.023016, arXiv:2008.04340.
- [80] A. Mirizzi, I. Tamborra, H.-T. Janka, N. Saviano, K. Scholberg, R. Bollig, L. Hudepohl, S. Chakraborty, Riv. Nuovo Cimento 39 (1-2) (2016) 1-112,
- http://dx.doi.org/10.1393/ncr/i2016-10120-8, arXiv:1508.00785.
 [81] H. Duan, G.M. Fuller, Y.-Z. Qian, Ann. Rev. Nucl. Part. Sci. 60 (2010) 569–594, http://dx.doi.org/10.1146/annurev.nucl.012809.104524, arXiv: 1001.2799
- [82] I. Tamborra, S. Shalgar, New developments in flavor evolution of a dense neutrino gas, 2020, http://dx.doi.org/10.1146/annurev-nucl-102920-050505, arXiv:2011.01948.
- [83] S. Chakraborty, R. Hansen, I. Izaguirre, G. Raffelt, Nuclear Phys. B 908 (2016) 366–381, http://dx.doi.org/10.1016/j.nuclphysb.2016.02.012, arXiv:1602.02766.
- [84] K. Scholberg, J. Phys. G 45 (1) (2018) 014002, http://dx.doi.org/10.1088/1361-6471/aa97be, arXiv:1707.06384.
- [85] D.N. Schramm, J.W. Truran, Phys. Rep. 189 (1990) 89-126, http://dx.doi.org/10.1016/0370-1573(90)90020-3.
- [86] W.P. Wright, J.P. Kneller, S.T. Ohlmann, F.K. Roepke, K. Scholberg, I.R. Seitenzahl, Phys. Rev. D95 (4) (2017) 043006, http://dx.doi.org/10.1103/ PhysRevD.95.043006, arXiv:1609.07403.
- [87] W.P. Wright, G. Nagaraj, J.P. Kneller, K. Scholberg, I.R. Seitenzahl, Phys. Rev. D94 (2) (2016) 025026, http://dx.doi.org/10.1103/PhysRevD.94. 025026, arXiv:1605.01408.
- [88] K. Scholberg, Ann. Rev. Nucl. Part. Sci. 62 (2012) 81-103, http://dx.doi.org/10.1146/annurev-nucl-102711-095006, arXiv:1205.6003.
- [89] K. Eguchi, et al., KamLAND Collaboration, Phys. Rev. Lett. 90 (2003) 021802, http://dx.doi.org/10.1103/PhysRevLett.90.021802, arXiv:hepex/0212021.
- [90] N.Y. Agafonova, et al., LVD Collaboration, Astrophys. J. 802 (1) (2015) 47, http://dx.doi.org/10.1088/0004-637X/802/1/47, arXiv:1411.1709.
- [91] M.E. Monzani, Nuovo Cim. C 29 (2006) 269–280, http://dx.doi.org/10.1393/ncc/i2005-10230-2.
- [92] H. Wei, L. Lebanowski, F. Li, Z. Wang, S. Chen, Astropart. Phys. 75 (2016) 38–43, http://dx.doi.org/10.1016/j.astropartphys.2015.10.011, arXiv:1505.02501.
- [93] M. Ikeda, et al., Super-Kamiokande Collaboration, Astrophys. J. 669 (2007) 519–524, http://dx.doi.org/10.1086/521547, arXiv:0706.2283.
- [94] K. Abe, et al., Super-Kamiokande Collaboration, Astropart. Phys. 81 (2016) 39–48, http://dx.doi.org/10.1016/j.astropartphys.2016.04.003, arXiv:1601.04778.
- [95] R. Abbasi, et al., IceCube Collaboration, Astron. Astrophys. 535 (2011) A109, arXiv:astro-ph/1108.0171, https://doi.org/10.1051/0004-6361/201117810;
 Astron. Astrophys. 563 (2014) Erratum.
- [96] M.G. Aartsen, et al., IceCube Collaboration, IceCube-Gen2: A vision for the future of neutrino astronomy in antarctica, 2014, arXiv:1412.5106.
 [97] C.A. Duba, et al., J. Phys. Conf. Ser. 136 (2008) 042077, http://dx.doi.org/10.1088/1742-6596/136/4/042077.
- [97] C.A. Duba, et al., J. Phys. Coll. Sci. 156 (2008) 042077, http://dx.doi.org/10.1086/1742-0596/150/4/042077.[98] K. Abe, et al., Hyper-Kamiokande Collaboration, Hyper-kamiokande design report, 2018, arXiv:1805.04163.
- [99] S. Adrian-Martinez, et al., KM3Net Collaboration, J. Phys. G43 (8) (2016) 084001, http://dx.doi.org/10.1088/0954-3899/43/8/084001, arXiv:
- 1601.07459.
- [100] B. Abi, et al., DUNE Collaboration, Eur. Phys. J. C 81 (5) (2021) 423, http://dx.doi.org/10.1140/epjc/s10052-021-09166-w, arXiv:2008.06647.
 [101] P. Abratenko, et al., MicroBooNE Collaboration, JINST 16 (02) (2021) P02008, http://dx.doi.org/10.1088/1748-0221/16/02/P02008, arXiv: 2008.13761.
- [102] R.F. Lang, C. McCabe, S. Reichard, M. Selvi, I. Tamborra, Phys. Rev. D 94 (10) (2016) 103009, http://dx.doi.org/10.1103/PhysRevD.94.103009, arXiv:1606.09243.
- [103] M.A. Acero, et al., NOvA Collaboration, J. Cosmol. Astropart. Phys. 10 (2020) 014, http://dx.doi.org/10.1088/1475-7516/2020/10/014, arXiv: 2005.07155.
- [104] P. Antonioli, et al., New J. Phys. 6 (2004) 114, http://dx.doi.org/10.1088/1367-2630/6/1/114, arXiv:astro-ph/0406214.
- [105] K. Scholberg, Astron. Nachr. 329 (2008) 337-339, http://dx.doi.org/10.1002/asna.200710934, arXiv:0803.0531.
- [106] J.F. Beacom, P. Vogel, Phys. Rev. D 60 (1999) 033007, http://dx.doi.org/10.1103/PhysRevD.60.033007, arXiv:astro-ph/9811350.
- [107] R. Tomas, H. Päs, J.W.F. Valle, Phys. Rev. D 64 (2001) 095005, http://dx.doi.org/10.1103/PhysRevD.64.095005, arXiv:hep-ph/0103017.
- [108] V. Fischer, et al., J. Cosmol. Astropart. Phys. 08 (2015) 032, http://dx.doi.org/10.1088/1475-7516/2015/08/032, arXiv:1504.05466.
- [109] B. Abi, et al., DUNE Collaboration, Deep underground neutrino experiment (DUNE), far detector technical design report, volume II DUNE physics, 2020, arXiv:2002.03005.
- [110] N. Linzer, K. Scholberg, Phys. Rev. D 100 (10) (2019) 103005, http://dx.doi.org/10.1103/PhysRevD.100.103005, arXiv:1909.03151.
- [111] V. Brdar, R.S.L. Hansen, J. Cosmol. Astropart. Phys. 02 (2019) 023, http://dx.doi.org/10.1088/1475-7516/2019/02/023, arXiv:1812.05541.
- [112] V. Brdar, M. Lindner, X.-J. Xu, J. Cosmol. Astropart. Phys. 04 (2018) 025, http://dx.doi.org/10.1088/1475-7516/2018/04/025, arXiv:1802.02577.

- [113] K. Nakamura, S. Horiuchi, M. Tanaka, K. Hayama, T. Takiwaki, K. Kotake, Mon. Not. R. Astron. Soc. 461 (3) (2016) 3296–3313, http: //dx.doi.org/10.1093/mnras/stw1453, arXiv:1602.03028.
- [114] S. Al Kharusi, et al., SNEWS Collaboration, New J. Phys. 23 (3) (2021) 031201, http://dx.doi.org/10.1088/1367-2630/abde33, arXiv:2011.00035.
- [115] J.F. Beacom, Ann. Rev. Nucl. Part. Sci. 60 (2010) 439–462, http://dx.doi.org/10.1146/annurev.nucl.010909.083331, arXiv:1004.3311.
 [116] A. De Gouvêa, I. Martinez-Soler, Y.F. Perez-Gonzalez, M. Sen, Phys. Rev. D 102 (2020) 123012, http://dx.doi.org/10.1103/PhysRevD.102.123012,
- [110] A. De Gouver, I. Martinez-Solet, T.T. Felez-Gouzalez, M. Sen, Filys. Rev. D 102 (2020) 12:5012, http://dx.doi.org/10.1105/FilysRevD.102.12:5012, arXiv:2007.13748.
 [117] D. Krange, T. Ertl, H.T. Lenke, Astrophys. L 000 (2) (2021) 160. http://dx.doi.org/10.2047/1529.4257/abdf.4c. arXiv:2010.04729.
- [117] D. Kresse, T. Ertl, H.-T. Janka, Astrophys. J. 909 (2) (2021) 169, http://dx.doi.org/10.3847/1538-4357/abd54e, arXiv:2010.04728.
- [118] S. Horiuchi, T. Kinugawa, T. Takiwaki, K. Takahashi, K. Kotake, Phys. Rev. D 103 (4) (2021) 043003, http://dx.doi.org/10.1103/PhysRevD.103. 043003, arXiv:2012.08524.
- [119] K. Moller, A.M. Suliga, I. Tamborra, P.B. Denton, J. Cosmol. Astropart. Phys. 05 (2018) 066, http://dx.doi.org/10.1088/1475-7516/2018/05/066, arXiv:1804.03157.
- [120] J.F. Beacom, M.R. Vagins, Phys. Rev. Lett. 93 (2004) 171101, http://dx.doi.org/10.1103/PhysRevLett.93.171101, arXiv:hep-ph/0309300.
- [121] C. Simpson, Super-Kamiokande Collaboration, PoS ICHEP2018 (2019) 008, http://dx.doi.org/10.22323/1.340.0008.
- [122] T. Gaisser, M. Honda, Ann. Rev. Nucl. Part. Sci. 52 (2002) 153–199, http://dx.doi.org/10.1146/annurev.nucl.52.050102.090645, arXiv:hepph/0203272.
- [123] M. Aglietta, et al., NUSEX Collaboration, Europhys. Lett. 8 (1989) 611-614, http://dx.doi.org/10.1209/0295-5075/8/7/005.
- [124] C. Berger, et al., Frejus Collaboration, Phys. Lett. B 245 (1990) 305-310, http://dx.doi.org/10.1016/0370-2693(90)90150-5.
- [125] D. Casper, et al., Phys. Rev. Lett. 66 (1991) 2561-2564, http://dx.doi.org/10.1103/PhysRevLett.66.2561.
- [126] K.S. Hirata, et al., Kamiokande-II Collaboration, Phys. Lett. B 280 (1992) 146-152, http://dx.doi.org/10.1016/0370-2693(92)90788-6.
- [127] Y. Ashie, et al., Super-Kamiokande Collaboration, Phys. Rev. D 71 (2005) 112005, http://dx.doi.org/10.1103/PhysRevD.71.112005, arXiv:hepex/0501064.
- [128] J.A. Aguilar, et al., ANTARES Collaboration, Astropart. Phys. 34 (2010) 179–184, http://dx.doi.org/10.1016/j.astropartphys.2010.07.001, arXiv: 1007.1777.
- [129] E. Richard, et al., Super-Kamiokande Collaboration, Phys. Rev. D 94 (5) (2016) 052001, http://dx.doi.org/10.1103/PhysRevD.94.052001, arXiv: 1510.08127.
- [130] M.G. Aartsen, et al., IceCube Collaboration, Astrophys. J. 833 (1) (2016) 3, http://dx.doi.org/10.3847/0004-637X/833/1/3, arXiv:1607.08006.
- [131] C. Ahdida, et al., SHiP Collaboration, SND@LHC, 2020, arXiv:2002.08722.
- [132] A. Albert, et al., ANTARES Collaboration, Phys. Lett. B 816 (2021) 136228, http://dx.doi.org/10.1016/j.physletb.2021.136228, arXiv:2101.12170.
 [133] M. Aartsen, et al., IceCube Collaboration, Phys. Rev. Lett. 124 (5) (2020) 051103, http://dx.doi.org/10.1103/PhysRevLett.124.051103, arXiv: 1910.08488.
- [134] Y. Fukuda, et al., Super-Kamiokande Collaboration, Phys. Rev. Lett. 81 (1998) 1562-1567, http://dx.doi.org/10.1103/PhysRevLett.81.1562, arXiv:hep-ex/9807003.
- [135] Z. Li, et al., Super-Kamiokande Collaboration, Phys. Rev. D98 (5) (2018) 052006, http://dx.doi.org/10.1103/PhysRevD.98.052006, arXiv:1711. 09436.
- [136] M.G. Aartsen, et al., IceCube Collaboration, Phys. Rev. D99 (3) (2019) 032007, http://dx.doi.org/10.1103/PhysRevD.99.032007, arXiv:1901.05366.
- [137] S. Aiello, et al., KM3NeT Collaboration, Determining the neutrino mass ordering and oscillation parameters with KM3net/ORCA, 2021, arXiv:2103.09885.
- [138] M.G. Aartsen, et al., IceCube-Gen2, JUNO Collaboration, Phys. Rev. D101 (3) (2020) 032006, http://dx.doi.org/10.1103/PhysRevD.101.032006, arXiv:1911.06745.
- [139] I. Bartos, M. Kowalski, Multimessenger Astronomy, IOP Publishing, 2017, pp. 2399-2891, http://dx.doi.org/10.1088/978-0-7503-1369-8.
- [140] Y. Farzan, A.Y. Smirnov, Nuclear Phys. B 805 (2008) 356–376, http://dx.doi.org/10.1016/j.nuclphysb.2008.07.028, arXiv:0803.0495.
- [141] U. Katz, C. Spiering, Prog. Part. Nucl. Phys. 67 (2012) 651-704, http://dx.doi.org/10.1016/j.ppnp.2011.12.001, arXiv:1111.0507.
- [142] I.A. Belolaptikov, et al., BAIKAL Collaboration, Astropart. Phys. 7 (1997) 263-282, http://dx.doi.org/10.1016/S0927-6505(97)00022-4.
- [143] M. Ageron, et al., ANTARES Collaboration, Nucl. Instrum. Methods A 656 (2011) 11–38, http://dx.doi.org/10.1016/j.nima.2011.06.103, arXiv: 1104.1607.
- [144] E. Andres, et al., Astropart. Phys. 13 (2000) 1-20, http://dx.doi.org/10.1016/S0927-6505(99)00092-4, arXiv:astro-ph/9906203.
- [145] M.G. Aartsen, et al., IceCube Collaboration, Nature 551 (2017) 596-600, http://dx.doi.org/10.1038/nature24459, arXiv:1711.08119.
- [146] M.G. Aartsen, et al., IceCube Collaboration, Science 342 (2013) 1242856, http://dx.doi.org/10.1126/science.1242856, arXiv:astro-ph/1311.5238.
- [147] A. Albert, et al., ANTARES, IceCube Collaboration, Astrophys. J. 892 (2020) 92, http://dx.doi.org/10.3847/1538-4357/ab7afb, arXiv:2001.04412.
- [148] M.G. Aartsen, et al., IceCube, Fermi-LAT, MAGIC, AGILE, ASAS-SN, HAWC, H.E.S.S., INTEGRAL, Kanata, Kiso, Kapteyn, Liverpool Telescope, Subaru, Swift NuSTAR, VERITAS, VLA/17B-403 Collaboration, Science 361 (6398) (2018) eaat1378, http://dx.doi.org/10.1126/science.aat1378, arXiv:1807.08816.
- [149] M.G. Aartsen, et al., IceCube Collaboration, Science 361 (6398) (2018) 147-151, http://dx.doi.org/10.1126/science.aat2890, arXiv:1807.08794.
- [150] S. Garrappa, et al., Fermi-LAT, ASAS-SN, IceCube Collaboration, Investigation of two Fermi-LAT gamma-ray blazars coincident with high-energy neutrinos detected by IceCube, 2019, arXiv:1901.10806.
- [151] T. Glüsenkamp, IceCube Collaboration, EPJ Web Conf. 121 (2016) 05006, http://dx.doi.org/10.1051/epjconf/201612105006, arXiv:astro-ph/1502. 03104.
- [152] F. Halzen, A. Kheirandish, T. Weisgarber, S.P. Wakely, Astrophys. J. 874 (1) (2019) L9, http://dx.doi.org/10.3847/2041-8213/ab0d27, arXiv: 1811.07439.
- [153] A. Palladino, X. Rodrigues, S. Gao, W. Winter, Astrophys. J. 871 (1) (2019) 41, http://dx.doi.org/10.3847/1538-4357/aaf507, arXiv:1806.04769.
- [154] A. Neronov, D.V. Semikoz, J. Exp. Theor. Phys. 131 (2) (2020) 265–272, http://dx.doi.org/10.31857/S0044451020080064, arXiv:1811.06356.
- [155] A. Plavin, Y.Y. Kovalev, Y.A. Kovalev, S. Troitsky, Astrophys. J. 894 (2) (2020) 101, http://dx.doi.org/10.3847/1538-4357/ab86bd, arXiv: 2001.00930.
- [156] A.V. Plavin, Y.Y. Kovalev, Y.A. Kovalev, S.V. Troitsky, Astrophys. J. 908 (2) (2021) 157, http://dx.doi.org/10.3847/1538-4357/abceb8, arXiv: 2009.08914.
- [157] P. Giommi, T. Glauch, P. Padovani, E. Resconi, A. Turcati, Y.L. Chang, Mon. Not. R. Astron. Soc. 497 (1) (2020) 865–878, http://dx.doi.org/10. 1093/mnras/staa2082, arXiv:2001.09355.
- [158] R. Stein, et al., Nat. Astron. (2021) http://dx.doi.org/10.1038/s41550-020-01295-8, arXiv:2005.05340.
- [159] M.G. Aartsen, et al., IceCube Collaboration, Astrophys. J. 805 (1) (2015) L5, http://dx.doi.org/10.1088/2041-8205/805/1/L5, arXiv:astro-ph/1412. 6510.
- [160] H.M. Niederhausen, Y. Xu, IceCube Collaboration, PoS ICRC2017 (2018) 968, http://dx.doi.org/10.22323/1.301.0968.
- [161] M.G. Aartsen, et al., IceCube Collaboration, Phys. Rev. Lett. 113 (2014) 101101, http://dx.doi.org/10.1103/PhysRevLett.113.101101, arXiv:astroph/1405.5303.
- [162] M.G. Aartsen, et al., IceCube Collaboration, Phys. Rev. Lett. 115 (8) (2015) 081102, http://dx.doi.org/10.1103/PhysRevLett.115.081102, arXiv: astro-ph/1507.04005.

- [163] J. Stachurska, IceCube Collaboration, EPJ Web Conf. 207 (2019) 02005, http://dx.doi.org/10.1051/epjconf/201920702005, arXiv:1905.04237.
- [164] A. Albert, et al., ANTARES Collaboration, Astrophys. J. Lett. 853 (1) (2018) L7, http://dx.doi.org/10.3847/2041-8213/aaa4f6, arXiv:1711.07212.
- [165] R. Abbasi, et al., IceCube Collaboration, Measurement of astrophysical tau neutrinos in IceCube's high-energy starting events, 2020, arXiv: 2011.03561.
- [166] S.L. Glashow, Phys. Rev. 118 (1960) 316-317, http://dx.doi.org/10.1103/PhysRev.118.316.
- [167] A. Aab, et al., Pierre Auger Collaboration, J. Cosmol. Astropart. Phys. 1910 (10) (2019) 022, http://dx.doi.org/10.1088/1475-7516/2019/10/022, arXiv:1906.07422.
- [168] P. Gorham, et al., ANITA Collaboration, Phys. Rev. D 99 (12) (2019) 122001, http://dx.doi.org/10.1103/PhysRevD.99.122001, arXiv:1902.04005.
 [169] P. Gorham, et al., ANITA Collaboration, Phys. Rev. Lett. 121 (16) (2018) 161102, http://dx.doi.org/10.1103/PhysRevLett.121.161102, arXiv: 1803.05088
- [170] P. Allison, et al., ARA Collaboration, Phys. Rev. D 102 (4) (2020) 043021, http://dx.doi.org/10.1103/PhysRevD.102.043021, arXiv:1912.00987.
- [171] A. Anker, et al., ARIANNA Collaboration, J. Cosmol. Astropart. Phys. 03 (2020) 053, http://dx.doi.org/10.1088/1475-7516/2020/03/053, arXiv: 1909.00840.
- [172] M.G. Aartsen, et al., IceCube Collaboration, Phys. Rev. D 98 (2018) 062003, http://dx.doi.org/10.1103/PhysRevD.98.062003, arXiv:1807.01820.
- [173] A.D. Avrorin, et al., JETP Lett. 101 (5) (2015) 289-294, http://dx.doi.org/10.1134/S0021364015050021, arXiv:1412.3672.
- [174] I. Belolaptikov, et al., PoS ICRC2021 (2021) 002, http://dx.doi.org/10.22323/1.395.0002.
- [175] N. Bailly, et al., Two-year optical site characterization for the Pacific ocean neutrino experiment P-ONE in the cascadia basin, 2021, arXiv:2108.04961.
- [176] M. Agostini, et al., P-ONE Collaboration, Nat. Astron. 4 (10) (2020) 913–915, http://dx.doi.org/10.1038/s41550-020-1182-4, arXiv:2005.09493.
 [177] A. Anker, et al., White paper: ARIANNA-200 high energy neutrino telescope, 2020, arXiv:2004.09841.
- [178] J.A. Aguilar, et al., RNO-G Collaboration, JINST 16 (03) (2021) P03025, http://dx.doi.org/10.1088/1748-0221/16/03/P03025, arXiv:2010.12279.
- [179] A.V. Olinto, et al., PoS ICRC2019 (2020) 378, http://dx.doi.org/10.22323/1.358.0378, arXiv:1909.09466.
- [180] A.N. Otte, A.M. Brown, A.D. Falcone, M. Mariotti, I. Taboada, PoS ICRC2019 (2020) 976, http://dx.doi.org/10.22323/1.358.0976, arXiv:1907.08732.
 [181] J. Álvarez-Muñiz, et al., GRAND Collaboration, Sci. China Phys. Mech. Astron. 63 (1) (2020) 219501, http://dx.doi.org/10.1007/s11433-018-
- [181] J. Alvarez-Muniz, et al., GRAND Collaboration, Sci. China Phys. Mech. Astron. 63 (1) (2020) 219501, http://dx.doi.org/10.100//s11433-018-9385-7, arXiv:1810.09994.
- [182] S. Wissel, et al., J. Cosmol. Astropart. Phys. 11 (2020) 065, http://dx.doi.org/10.1088/1475-7516/2020/11/065, arXiv:2004.12718.
- [183] S. Prohira, et al., Phys. Rev. Lett. 124 (9) (2020) 091101, http://dx.doi.org/10.1103/PhysRevLett.124.091101, arXiv:1910.12830.
- [184] M.G. Aartsen, et al., IceCube Collaboration, PINGU: A Vision for neutrino and particle physics at the south pole, 2016, arXiv:hep-ex/1607.02671.
- [185] A. Ishihara, IceCube Collaboration, PoS ICRC2019 (2020) 1031, http://dx.doi.org/10.22323/1.358.1031, arXiv:1908.09441.
- [186] M.G. Aartsen, et al., IceCube PINGU Collaboration, Letter of intent: The precision IceCube next generation upgrade (PINGU), 2014, arXiv: physics/1401.2046.
- [187] C. Haack, C. Wiebusch, IceCube Collaboration, PoS ICRC2017 (2018) 1005, http://dx.doi.org/10.22323/1.301.1005.
- [188] C. Kopper, W. Giang, N. Kurahashi, IceCube Collaboration, PoS ICRC2015 (2016) 1081, http://dx.doi.org/10.22323/1.236.1081.
- [189] C. Kopper, IceCube Collaboration, PoS ICRC2017 (2018) 981, http://dx.doi.org/10.22323/1.301.0981.
- [190] M.W.E. Smith, et al., Astropart. Phys. 45 (2013) 56-70, http://dx.doi.org/10.1016/j.astropartphys.2013.03.003, arXiv:1211.5602.
- [191] G. Fiorentini, et al., Phys. Rep. 453 (2007) 117-172.
- [192] X. Mao, R. Han, Y.-F. Li, Phys. Rev. D 100 (11) (2019) 113009, http://dx.doi.org/10.1103/PhysRevD.100.113009, arXiv:1911.12302.
- [193] G. Eder, Nuclear Phys. 78 (1966) 657-662, http://dx.doi.org/10.1016/0029-5582(66)90903-5.
- [194] L.M. Krauss, S.L. Glashow, D.N. Schramm, Nature 310 (1984) 191-198, http://dx.doi.org/10.1038/310191a0.
- [195] R.S. Raghavan, S. Schonert, S. Enomoto, J. Shirai, F. Suekane, A. Suzuki, Phys. Rev. Lett. 80 (1998) 635–638, http://dx.doi.org/10.1103/PhysRevLett. 80.635.
- [196] C.G. Rothschild, M.C. Chen, F.P. Calaprice, Geophys. Res. Lett. 25 (1998) 1083, http://dx.doi.org/10.1029/98GL50667, arXiv:nucl-ex/9710001.
- [197] F. Mantovani, L. Carmignani, G. Fiorentini, M. Lissia, Phys. Rev. D 69 (2004) 013001, http://dx.doi.org/10.1103/PhysRevD.69.013001, arXiv:hep-ph/0309013.
- [198] Y. Huang, et al., Geochem. Geophys. Geosyst. 14 (2013) 2003–2029, http://dx.doi.org/10.1002/ggge.20129, arXiv:1301.0365.
- [199] N.H. Sleep, D.K. Bird, M.T. Rosing, Internat. J. Modern Phys. A 28 (2013) 1330047, http://dx.doi.org/10.1142/S0217751X13300470.
- [200] G. Laske, A. Dziewonski, G. Masters, The reference earth model website, https://igppweb.ucsd.edu/~gabi/rem.html.
- [201] N. Takeuchi, K. Ueki, T. Iizuka, J. Nagao, A. Tanaka, S. Enomoto, Y. Shirahata, H. Watanabe, M. Yamano, H.K.M. Tanaka, Phys. Earth Planet. Interiors 288 (2019) 37–57, http://dx.doi.org/10.1016/j.pepi.2019.01.002, arXiv:1901.01358.
- [202] S. Enomoto, Geoneutrino spectra and luminosity, https://www.awa.tohoku.ac.jp/~sanshiro/research/geoneutrino/spectrum/.
- [203] A. Strumia, F. Vissani, Phys. Lett. B 564 (2003) 42-54, http://dx.doi.org/10.1016/S0370-2693(03)00616-6, arXiv:astro-ph/0302055.
- [204] H. Watanabe, Talk At Neutrino Geoscience, 2019, https://indico.cern.ch/event/825708/contributions/3552210/attachments/1930535/3197332/ HirokoWatanabe_NGS2019.pdf.
- [205] M. Agostini, et al., Borexino Collaboration, Phys. Rev. D 101 (1) (2020) 012009, http://dx.doi.org/10.1103/PhysRevD.101.012009, arXiv: 1909.02257.
- [206] G. Fiorentini, G.L. Fogli, E. Lisi, F. Mantovani, A.M. Rotunno, Phys. Rev. D 86 (2012) 033004, http://dx.doi.org/10.1103/PhysRevD.86.033004, arXiv:1204.1923.
- [207] A. Rocholl, K. Jochum, Earth Planet. Sci. Lett. 117 (1993) 265–278, http://dx.doi.org/10.1016/0012-821X(93)90132-S.
- [208] M. Leyton, S. Dye, J. Monroe, Nat. Commun. 8 (2017) 15989, http://dx.doi.org/10.1038/ncomms15989, arXiv:1710.06724.
- [209] M.C. Chen, in: S.T. Dye (Ed.), Earth Moon Planets 99 (2006) 221–228, http://dx.doi.org/10.1007/s11038-006-9116-4.
- [210] I.R. Barabanov, et al., Phys. Atom. Nucl. 80 (3) (2017) 446-454, http://dx.doi.org/10.1134/S1063778817030036.
- [211] L. Wan, G. Hussain, Z. Wang, S. Chen, Phys. Rev. D 95 (5) (2017) 053001, http://dx.doi.org/10.1103/PhysRevD.95.053001, arXiv:1612.00133.
- [212] S. Enomoto, E. Ohtani, K. Inoue, A. Suzuki, Neutrino geophysics with KamLAND and future prospects, 2005, arXiv:hep-ph/0508049.
- [213] R. Bonventre, G.D. Orebi Gann, Eur. Phys. J. C 78 (6) (2018) 435, http://dx.doi.org/10.1140/epic/s10052-018-5925-7, arXiv:1803.07109.
- [214] T. Kaptanoglu, M. Luo, J. Klein, JINST 14 (05) (2019) T05001, http://dx.doi.org/10.1088/1748-0221/14/05/T05001, arXiv:1811.11587.
- [215] A. Cabrera, et al., Neutrino physics with an opaque detector, 2019, arXiv:1908.02859.
- [216] S. Weinberg, Phys. Rev. 128 (1962) 1457–1473, http://dx.doi.org/10.1103/PhysRev.128.1457.
- [217] A.G. Cocco, G. Mangano, M. Messina, J. Cosmol. Astropart. Phys. 06 (2007) 015, http://dx.doi.org/10.1088/1475-7516/2007/06/015, arXiv:hep-ph/0703075.
- [218] Y. Cheipesh, V. Cheianov, A. Boyarsky, Heisenberg's uncertainty as a limiting factor for neutrino mass detection in β -decay, 2021, arXiv: 2101.10069.
- [219] S. Nussinov, Z. Nussinov, Quantum induced broadening- a challenge for cosmic neutrino background discovery, 2021, arXiv:2108.03695.
- [220] A.J. Long, C. Lunardini, E. Sabancilar, J. Cosmol. Astropart. Phys. 08 (2014) 038, http://dx.doi.org/10.1088/1475-7516/2014/08/038, arXiv: 1405.7654.
- [221] A. Ringwald, Y.Y. Wong, J. Cosmol. Astropart. Phys. 12 (2004) 005, http://dx.doi.org/10.1088/1475-7516/2004/12/005, arXiv:hep-ph/0408241.

- [222] M.G. Betti, et al., PTOLEMY Collaboration, J. Cosmol. Astropart. Phys. 07 (2019) 047, http://dx.doi.org/10.1088/1475-7516/2019/07/047, arXiv:1902.05508.
- [223] E. Baracchini, et al., PTOLEMY Collaboration, PTOLEMY: A Proposal for thermal relic detection of massive neutrinos and directional detection of MeV dark matter, 2018, arXiv:1808.01892.
- [224] M. Lisanti, B.R. Safdi, C.G. Tully, Phys. Rev. D 90 (7) (2014) 073006, http://dx.doi.org/10.1103/PhysRevD.90.073006, arXiv:1407.0393.
- [225] E. Akhmedov, J. Cosmol. Astropart. Phys. 09 (09) (2019) 031, http://dx.doi.org/10.1088/1475-7516/2019/09/031, arXiv:1905.10207.
- [226] B. Pontecorvo, Sov. Phys.-JETP 7 (1958) 172-173.
- [227] Z. Maki, M. Nakagawa, S. Sakata, Progr. Theoret. Phys. 28 (1962) 870-880, http://dx.doi.org/10.1143/PTP.28.870.
- [228] B. Pontecorvo, Sov. Phys.-JETP 26 (1968) 984-988.
- [229] N. Cabibbo, Phys. Rev. Lett. 10 (1963) 531–533, http://dx.doi.org/10.1103/PhysRevLett.10.531.
- [230] M. Kobayashi, T. Maskawa, Progr. Theoret. Phys. 49 (1973) 652-657, http://dx.doi.org/10.1143/PTP.49.652.
- [231] P.A. Zyla, et al., Particle Data Group Collaboration, PTEP 2020 (8) (2020) 083C01, http://dx.doi.org/10.1093/ptep/ptaa104.
- [232] Q. Ahmad, et al., SNO Collaboration, Phys. Rev. Lett. 87 (2001) 071301, http://dx.doi.org/10.1103/PhysRevLett.87.071301, arXiv:nucl-ex/0106015.
- [233] C. Patrignani, et al., Particle Data Group Collaboration, Chin. J. Phys C40 (10) (2016) 100001, http://dx.doi.org/10.1088/1674-1137/40/10/100001.
- [234] J. Schechter, J.W.F. Valle, Phys. Rev. D22 (1980) 2227, http://dx.doi.org/10.1103/PhysRevD.22.2227.
- [235] W. Rodejohann, J.W.F. Valle, Phys. Rev. D 84 (2011) 073011, http://dx.doi.org/10.1103/PhysRevD.84.073011, arXiv:1108.3484.
- [236] L. Wolfenstein, Phys. Rev. D 17 (1978) 2369-2374, http://dx.doi.org/10.1103/PhysRevD.17.2369.
- [237] S.P. Mikheyev, A.Y. Smirnov, Sov. J. Nucl. Phys. 42 (1985) 913-917; Yad. Fiz. 42 (1985) 1441, 305(1986).
- [238] C. Giunti, C.W. Kim, Phys. Rev. D 58 (1998) 017301, http://dx.doi.org/10.1103/PhysRevD.58.017301, arXiv:hep-ph/9711363.
- [239] E.K. Akhmedov, A.Y. Smirnov, Phys. Atom. Nucl. 72 (2009) 1363–1381, http://dx.doi.org/10.1134/S1063778809080122, arXiv:0905.1903.
- [240] E.K. Akhmedov, J. Kopp, J. High Energy Phys. 04 (2010) 008, http://dx.doi.org/10.1007/JHEP04(2010)008, arXiv:1001.4815; JHEP 10 (2013) 052, Erratum.
- [241] F.P. An, et al., Daya Bay Collaboration, Eur. Phys. J. C 77 (9) (2017) 606, http://dx.doi.org/10.1140/epjc/s10052-017-4970-y, arXiv:1608.01661.
- [242] A. de Gouvea, V. de Romeri, C.A. Ternes, J. High Energy Phys. 08 (2020) 018, http://dx.doi.org/10.1007/JHEP08(2020)049, arXiv:2005.03022.
 [243] Y. Ashie, et al., Super-Kamiokande Collaboration, Phys. Rev. Lett. 93 (2004) 101801, http://dx.doi.org/10.1103/PhysRevLett.93.101801, arXiv:
- hep-ex/0404034.
- [244] A. Albert, et al., ANTARES Collaboration, J. High Energy Phys. 06 (2019) 113, http://dx.doi.org/10.1007/JHEP06(2019)113, arXiv:1812.08650.
- [245] M.G. Aartsen, et al., IceCube Collaboration, Phys. Rev. Lett. 120 (7) (2018) 071801, http://dx.doi.org/10.1103/PhysRevLett.120.071801, arXiv: 1707.07081.
- [246] K. Abe, et al., Super-Kamiokande Collaboration, Phys. Rev. D97 (7) (2018) 072001, http://dx.doi.org/10.1103/PhysRevD.97.072001, arXiv: 1710.09126.
- [247] K. Abe, et al., T2K Collaboration, Nature 580 (7803) (2020) 339-344, http://dx.doi.org/10.1038/s41586-020-2177-0, arXiv:1910.03887.
- [248] M.A. Acero, et al., NOvA Collaboration, Phys. Rev. Lett. 123 (15) (2019) 151803, http://dx.doi.org/10.1103/PhysRevLett.123.151803, arXiv: 1906.04907.
- [249] M.G. Aartsen, et al., IceCube Collaboration, Eur. Phys. J. C80 (1) (2020) 9, http://dx.doi.org/10.1140/epjc/s10052-019-7555-0, arXiv:1902.07771.
- [250] T. Stuttard, IceCube Collaboration, PoS NuFact2019 (2020) 099, http://dx.doi.org/10.22323/1.369.0099.
- [251] S. Ahmad, et al., KM3NeT Collaboration, Combined sensitivity of JUNO and KM3net/ORCA to the neutrino mass ordering, 2021, arXiv: 2108.06293.
- [252] S. Ahmed, et al., ICAL Collaboration, Pramana 88 (5) (2017) 79, http://dx.doi.org/10.1007/s12043-017-1373-4, arXiv:1505.07380.
- [253] M.G. Aartsen, et al., IceCube Collaboration, Phys. Rev. Lett. 125 (14) (2020) 141801, http://dx.doi.org/10.1103/PhysRevLett.125.141801, arXiv: 2005.12942.
- [254] K. Abe, et al., Super-Kamiokande Collaboration, Phys. Rev. D 91 (2015) 052019, http://dx.doi.org/10.1103/PhysRevD.91.052019, arXiv:1410.2008.
- [255] M.G. Aartsen, et al., IceCube Collaboration, Nat. Phys. 14 (9) (2018) 961–966, http://dx.doi.org/10.1038/s41567-018-0172-2, arXiv:1709.03434.
 [256] K. Abe, et al., Super-Kamiokande Collaboration, Phys. Rev. D 91 (5) (2015) 052003, http://dx.doi.org/10.1103/PhysRevD.91.052003, arXiv:
- 1410.4267. [257] M.G. Aartsen, et al., IceCube Collaboration, Phys. Rev. D 97 (7) (2018) 072009, http://dx.doi.org/10.1103/PhysRevD.97.072009, arXiv:1709.07079.
- [257] M.G. Partoch, et al., Recube Collaboration, Phys. Rev. D 84 (2011) 113008, http://dx.doi.org/10.1103/PhysRevD.84.113008, arXiv: 1109.1889.
- [259] J. Salvado, O. Mena, S. Palomares-Ruiz, N. Rius, J. High Energy Phys. 01 (2017) 141, http://dx.doi.org/10.1007/JHEP01(2017)141, arXiv: 1609.03450.
- [260] B. Abi, et al., DUNE Collaboration, Eur. Phys. J. C 81 (4) (2021) 322, http://dx.doi.org/10.1140/epjc/s10052-021-09007-w, arXiv:2008.12769.
- [261] J. Arafune, M. Koike, J. Sato, Phys. Rev. D 56 (1997) 3093-3099, http://dx.doi.org/10.1103/PhysRevD.60.119905, arXiv:hep-ph/9703351; Phys.Rev.D 60 (1999) 119905, Erratum.
- [262] L. Wolfenstein, Phys. Rev. D 17 (1978) 2369–2374, http://dx.doi.org/10.1103/PhysRevD.17.2369, URL https://link.aps.org/doi/10.1103/PhysRevD. 17.2369.
- [263] F.P. An, et al., Daya Bay Collaboration, Chin. J. Phys C37 (2013) 011001, http://dx.doi.org/10.1088/1674-1137/37/1/011001, arXiv:1210.6327.
- [264] G. Bellini, et al., Borexino Collaboration, Phys. Lett. B707 (2012) 22-26, http://dx.doi.org/10.1016/j.physletb.2011.11.025, arXiv:1104.2150.
- [265] S.T. Petcov, M. Piai, Phys. Lett. B 533 (2002) 94–106, http://dx.doi.org/10.1016/S0370-2693(02)01591-5, arXiv:hep-ph/0112074.
- [266] A. Gando, et al., KamLAND Collaboration, Phys. Rev. D88 (3) (2013) 033001, http://dx.doi.org/10.1103/PhysRevD.88.033001, arXiv:1303.4667.
 [267] M. Apollonio, et al., CHOOZ Collaboration, Eur. Phys. J. C27 (2003) 331–374, http://dx.doi.org/10.1140/epjc/s2002-01127-9, arXiv:hep-ex/
- 0301017. [268] F. Boehm, et al., Phys. Rev. D62 (2000) 072002, http://dx.doi.org/10.1103/PhysRevD.62.072002, arXiv:hep-ex/0003022.
- [209] Y. Abe, et al., Double Chooz Collaboration, Phys. Rev. D 86 (2012) 052008, http://dx.doi.org/10.1103/PhysRevD.86.052008, arXiv:1207.6632.
- [200] D. Adey, et al., Daya Bay Collaboration, Phys. Rev. Lett. 121 (24) (2018) 241805, http://dx.doi.org/10.1103/PhysRevLett.121.241805, arXiv: 1809.02261.
- [271] T.S. Bezerra, Talk At Neutrino, 2020, http://dx.doi.org/10.5281/zenodo.3959541.
- [272] J. Yoo, Talk At Neutrino, 2020, http://dx.doi.org/10.5281/zenodo.3959697.
- [273] A. Abusleme, et al., JUNO Collaboration, JUNO Physics and detector, 2021, arXiv:2104.02565.
- [274] L. Zhan, Y. Wang, J. Cao, L. Wen, Phys. Rev. D 78 (2008) 111103, http://dx.doi.org/10.1103/PhysRevD.78.111103, arXiv:0807.3203.
- [275] L. Zhan, Y. Wang, J. Cao, L. Wen, Phys. Rev. D 79 (2009) 073007, http://dx.doi.org/10.1103/PhysRevD.79.073007, arXiv:0901.2976.
- [276] Y.-F. Li, J. Cao, Y. Wang, L. Zhan, Phys. Rev. D 88 (2013) 013008, http://dx.doi.org/10.1103/PhysRevD.88.013008, arXiv:1303.6733.
- [277] M.G. Aartsen, et al., IceCube-Gen2 Collaboration, Phys. Rev. D 101 (3) (2020) 032006, http://dx.doi.org/10.1103/PhysRevD.101.032006, arXiv: 1911.06745.
- [278] P. Zyla, et al., Particle Data Group Collaboration, PTEP 2020 (8) (2020) 083C01, http://dx.doi.org/10.1093/ptep/ptaa104.
- [279] Preliminary results provided by JUNO (to appear).

- [280] S.A.R. Ellis, K.J. Kelly, S.W. Li, J. High Energy Phys. 12 (2020) 068, http://dx.doi.org/10.1007/JHEP12(2020)068, arXiv:2008.01088.
- [281] A. Dueck, W. Rodejohann, K. Zuber, Phys. Rev. D 83 (2011) 113010, http://dx.doi.org/10.1103/PhysRevD.83.113010, arXiv:1103.4152.
- [282] M.A. Acero, et al., NOvA Collaboration, An improved measurement of neutrino oscillation parameters by the NOvA experiment, 2021, arXiv:2108.08219.
- [283] J. Cao, et al., ICFA Neutrino Panel Collaboration, On the complementarity of Hyper-K and LBNF, 2015, arXiv:1501.03918.
- [284] E. Wildner, et al., Adv. High Energy Phys. 2016 (2016) 8640493, http://dx.doi.org/10.1155/2016/8640493, arXiv:1510.00493.
- [285] A. Alekou, et al., ESSnuSB Collaboration, Updated physics performance of the ESSnuSB experiment, 2021, arXiv:2107.07585.
- [286] A.V. Akindinov, et al., Eur. Phys. J. C 79 (9) (2019) 758, http://dx.doi.org/10.1140/epjc/s10052-019-7259-5, arXiv:1902.06083.
- [287] I. Esteban, M.C. Gonzalez-Garcia, M. Maltoni, T. Schwetz, A. Zhou, J. High Energy Phys. 09 (2020) 178, http://dx.doi.org/10.1007/JHEP09(2020) 178, arXiv:2007.14792.
- [288] NuFit, http://www.nu-fit.org.
- [289] F. Capozzi, E. Lisi, A. Marrone, A. Palazzo, J. Phys. Conf. Ser. 1312 (1) (2019) 012005, http://dx.doi.org/10.1088/1742-6596/1312/1/012005.
- [290] F. Capozzi, E. Lisi, A. Marrone, A. Palazzo, Prog. Part. Nucl. Phys. 102 (2018) 48-72, http://dx.doi.org/10.1016/j.ppnp.2018.05.005, arXiv: 1804.09678.
- [291] P.F. de Salas, D.V. Forero, S. Gariazzo, P. Martínez-Miravé, O. Mena, C.A. Ternes, M. Tórtola, J.W.F. Valle, J. High Energy Phys. 02 (2021) 071, http://dx.doi.org/10.1007/JHEP02(2021)071, arXiv:2006.11237.
- [292] P. de Salas, D. Forero, C. Ternes, M. Tortola, J. Valle, Phys. Lett. B 782 (2018) 633-640, http://dx.doi.org/10.1016/j.physletb.2018.06.019, arXiv:1708.01186.
- [293] P. Minkowski, Phys. Lett. B67 (1977) 421-428, http://dx.doi.org/10.1016/0370-2693(77)90435-X.
- [294] T. Yanagida, Conf. Proc. C7902131 (1979) 95-99.
- [295] M. Gell-Mann, P. Ramond, R. Slansky, Conf. Proc. C790927 (1979) 315-321, arXiv:1306.4669.
- [296] R.N. Mohapatra, G. Senjanovic, Phys. Rev. Lett. 44 (1980) 912, http://dx.doi.org/10.1103/PhysRevLett.44.912.
- [297] M. Magg, C. Wetterich, Phys. Lett. B94 (1980) 61-64, http://dx.doi.org/10.1016/0370-2693(80)90825-4.
- [298] C. Wetterich, Nuclear Phys. B187 (1981) 343–375, http://dx.doi.org/10.1016/0550-3213(81)90279-0.
- [299] G. Lazarides, Q. Shafi, C. Wetterich, Nuclear Phys. B181 (1981) 287-300, http://dx.doi.org/10.1016/0550-3213(81)90354-0.
- [300] R.N. Mohapatra, G. Senjanovic, Phys. Rev. D23 (1981) 165, http://dx.doi.org/10.1103/PhysRevD.23.165.
- [301] T.P. Cheng, L.-F. Li, Phys. Rev. D22 (1980) 2860, http://dx.doi.org/10.1103/PhysRevD.22.2860.
- [302] R. Foot, H. Lew, X.G. He, G.C. Joshi, Z. Phys. C44 (1989) 441, http://dx.doi.org/10.1007/BF01415558.
- [303] A. Gando, et al., KamLAND-Zen Collaboration, Phys. Rev. Lett. 117 (8) (2016) 082503, arXiv:1605.02889, https://doi.org/10.1103/PhysRevLett. 117.109903, https://doi.org/10.1103/PhysRevLett. 117 (8) (2016) 109903, Addendum.
- [304] M. Aker, et al., First direct neutrino-mass measurement with sub-eV sensitivity, 2021, arXiv:2105.08533.
- [305] N. Aghanim, et al., Planck Collaboration, Astron. Astrophys. 641 (2020) A6, http://dx.doi.org/10.1051/0004-6361/201833910, arXiv:1807.06209.
- [306] S.M. Bilenky, J. Hosek, S.T. Petcov, Phys. Lett. B 94 (1980) 495-498, http://dx.doi.org/10.1016/0370-2693(80)90927-2.
- [307] P. Langacker, S.T. Petcov, G. Steigman, S. Toshev, Nuclear Phys. B 282 (1987) 589-609, http://dx.doi.org/10.1016/0550-3213(87)90699-7.
- [308] D.M. Asner, et al., Project 8 Collaboration, Phys. Rev. Lett. 114 (16) (2015) 162501, http://dx.doi.org/10.1103/PhysRevLett.114.162501, arXiv: 1408.5362.
- [309] C. Velte, et al., Eur. Phys. J. C 79 (12) (2019) 1026, http://dx.doi.org/10.1140/epjc/s10052-019-7513-x.
- [310] V. Lobashev, P. Spivak, Nucl. Instrum. Meth. A 240 (1985) 305-310, http://dx.doi.org/10.1016/0168-9002(85)90640-0.
- [311] A. Picard, et al., Nucl. Instrum. Methods Phys. Res. Section B: Beam Intera. Mater. Atoms 63 (3) (1992) 345–358, http://dx.doi.org/10.1016/0168-583X(92)95119-C, URL http://www.sciencedirect.com/science/article/pii/0168583X9295119C.
- [312] C. Kraus, et al., Eur. Phys. J. C40 (2005) 447-468, http://dx.doi.org/10.1140/epic/s2005-02139-7, arXiv:hep-ex/0412056.
- [313] V.N. Aseev, et al., Troitsk Collaboration, Phys. Rev. D84 (2011) 112003, http://dx.doi.org/10.1103/PhysRevD.84.112003, arXiv:1108.5034.
- [314] E.W. Otten, C. Weinheimer, Rep. Progr. Phys. 71 (2008) 086201, http://dx.doi.org/10.1088/0034-4885/71/8/086201, arXiv:0909.2104.
- [315] G. Drexlin, V. Hannen, S. Mertens, C. Weinheimer, Adv. High Energy Phys. 2013 (2013) 293986, http://dx.doi.org/10.1155/2013/293986, arXiv:1307.0101.
- [316] M. Aker, et al., KATRIN Collaboration, Phys. Rev. Lett. 123 (22) (2019) 221802, http://dx.doi.org/10.1103/PhysRevLett.123.221802, arXiv: 1909.06048.
- [317] J. Angrik, et al., KATRIN Collaboration, KATRIN design report, 2004.
- [318] M. Aker, et al., KATRIN Collaboration, Phys. Rev. Lett. 126 (9) (2021) 091803, http://dx.doi.org/10.1103/PhysRevLett.126.091803, arXiv: 2011.05087.
- [319] S. Mertens, et al., KATRIN Collaboration, J. Phys. G 46 (6) (2019) 065203, http://dx.doi.org/10.1088/1361-6471/ab12fe, arXiv:1810.06711.
- [320] J. Bonn, L. Bornschein, B. Degen, E.W. Otten, C. Weinheimer, Nucl. Instrum. Methods Phys. Res. A 421 (1-2) (1999) 256-265, http: //dx.doi.org/10.1016/S0168-9002(98)01263-7.
- [321] N. Steinbrink, V. Hannen, E.L. Martin, R.G.H. Robertson, M. Zacher, C. Weinheimer, New J. Phys. 15 (2013) 113020, http://dx.doi.org/10.1088/ 1367-2630/15/11/113020, arXiv:1308.0532.
- [322] B. Monreal, J.A. Formaggio, Phys. Rev. D80 (2009) 051301, http://dx.doi.org/10.1103/PhysRevD.80.051301, arXiv:0904.2860.
- [323] A. Ashtari Esfahani, et al., Project 8 Collaboration, J. Phys. G44 (5) (2017) 054004, http://dx.doi.org/10.1088/1361-6471/aa5b4f, arXiv: 1703.02037.
- [324] M.G. Betti, et al., PTOLEMY Collaboration, J. Cosmol. Astropart. Phys. 1907 (2019) 047, http://dx.doi.org/10.1088/1475-7516/2019/07/047, arXiv:1902.05508.
- [325] A. De Rujula, M. Lusignoli, Phys. Lett. 118B (1982) 429, http://dx.doi.org/10.1016/0370-2693(82)90218-0.
- [326] L. Gastaldo, et al., Eur. Phys. J. ST 226 (8) (2017) 1623-1694, http://dx.doi.org/10.1140/epjst/e2017-70071-y.
- [327] A. Giachero, et al., HOLMES Collaboration, JINST 12 (02) (2017) C02046, http://dx.doi.org/10.1088/1748-0221/12/02/C02046, arXiv:1612.03947.
- [328] A. Fleischmann, C. Enss, G. Seidel, in: C. Enss (Ed.), Cryogenic Particle Detection, Springer Berlin Heidelberg, Berlin, Heidelberg, 2005, pp. 151–216, http://dx.doi.org/10.1007/10933596_4.
- [329] L. Gastaldo, J. Porst, F.v. Seggern, A. Kirsch, P. Ranitzsch, A. Fleischmann, C. Enss, G. Seidel, AIP Conf. Proc. 1185 (1) (2009) 607, http: //dx.doi.org/10.1063/1.3292415.
- [330] M. Faverzani, P. Day, A. Nucciotti, E. Ferri, J. Low. Temp. Phys. 167 (5-6) (2012) 1041-1047, http://dx.doi.org/10.1007/s10909-012-0538-2.
- [331] A. Faessler, L. Gastaldo, F. Simkovic, J. Phys. G42 (1) (2015) 015108, http://dx.doi.org/10.1088/0954-3899/42/1/015108, arXiv:1407.6504.
- [332] M. Braß, C. Enss, L. Gastaldo, M. Haverkort, R. Green, Phys. Rev. C 97 (5) (2018) 054620, http://dx.doi.org/10.1103/PhysRevC.97.054620, arXiv:1711.10309.
- [333] R. Barate, et al., ALEPH Collaboration, Eur. Phys. J. C 2 (1998) 395-406, http://dx.doi.org/10.1007/s100520050149.
- [334] T.J. Loredo, D.Q. Lamb, Phys. Rev. D65 (2002) 063002, http://dx.doi.org/10.1103/PhysRevD.65.063002, arXiv:astro-ph/0107260.
- [335] G. Pagliaroli, F. Rossi-Torres, F. Vissani, Astropart. Phys. 33 (2010) 287–291, http://dx.doi.org/10.1016/j.astropartphys.2010.02.007, arXiv: 1002.3349.

- [336] J.F. Beacom, P. Vogel, Phys. Rev. D58 (1998) 053010, http://dx.doi.org/10.1103/PhysRevD.58.053010, arXiv:hep-ph/9802424.
- [337] J.F. Beacom, P. Vogel, Phys. Rev. D58 (1998) 093012, http://dx.doi.org/10.1103/PhysRevD.58.093012, arXiv:hep-ph/9806311.
- [338] J.-S. Lu, J. Cao, Y.-F. Li, Š. Zhou, J. Cosmol. Astropart. Phys. 1505 (05) (2015) 044, http://dx.doi.org/10.1088/1475-7516/2015/05/044, arXiv: 1412.7418
- [339] J.F. Beacom, R.N. Boyd, A. Mezzacappa, Phys. Rev. D63 (2001) 073011, http://dx.doi.org/10.1103/PhysRevD.63.073011, arXiv:astro-ph/0010398.
- [340] N. Arnaud, M. Barsuglia, M.A. Bizouard, F. Cavalier, M. Davier, P. Hello, T. Pradier, Phys. Rev. D65 (2002) 033010, http://dx.doi.org/10.1103/ PhysRevD.65.033010. arXiv:hep-ph/0109027.
- [341] J. Schechter, J.W.F. Valle, Phys. Rev. D25 (1982) 2951, http://dx.doi.org/10.1103/PhysRevD.25.2951, [, 289(1981)].
- [342] K. Blaum, S. Eliseev, F.A. Danevich, V.I. Tretyak, S. Kovalenko, M.I. Krivoruchenko, Y.N. Novikov, J. Suhonen, Rev. Modern Phys. 92 (2020) 045007, http://dx.doi.org/10.1103/RevModPhys.92.045007, arXiv:2007.14908.
- [343] M. Fukugita, T. Yanagida, Phys. Lett. B174 (1986) 45-47, http://dx.doi.org/10.1016/0370-2693(86)91126-3.
- [344] M.J. Dolinski, A.W.P. Poon, W. Rodejohann, Ann. Rev. Nucl. Part. Sci. 69 (2019) 219-251, http://dx.doi.org/10.1146/annurev-nucl-101918-023407. arXiv:1902.04097.
- [345] J. Engel, J. Menéndez, Rep. Progr. Phys. 80 (4) (2017) 046301, http://dx.doi.org/10.1088/1361-6633/aa5bc5, arXiv:1610.06548.
- [346] V.I. Tretyak, Y.G. Zdesenko, Atom. Data Nucl. Data Tabl. 80 (2002) 83-116, http://dx.doi.org/10.1006/adnd.2001.0873.
- [347] J. Kotila, F. Iachello, Phys. Rev. C85 (2012) 034316, http://dx.doi.org/10.1103/PhysRevC.85.034316, arXiv:1209.5722.
- [348] S. Stoica, M. Mirea, Phys. Rev. C88 (3) (2013) 037303, http://dx.doi.org/10.1103/PhysRevC.88.037303, arXiv:1307.0290.
- [349] F.T. Avignone III, S.R. Elliott, J. Engel, Rev. Modern Phys. 80 (2008) 481-516, http://dx.doi.org/10.1103/RevModPhys.80.481, arXiv:0708.1033.
- [350] J.D. Vergados, H. Ejiri, F. Simkovic, Rep. Progr. Phys. 75 (2012) 106301, http://dx.doi.org/10.1088/0034-4885/75/10/106301, arXiv:1205.0649.
- [351] P. Gysbers, et al. Nat. Phys. 15 (5) (2019) 428-431, http://dx.doi.org/10.1038/s41567-019-0450-7, arXiv:1903.00047.
- [352] V. Cirigliano, W. Detmold, A. Nicholson, P. Shanahan, Prog. Part. Nucl. Phys. 112 (2020) 103771, http://dx.doi.org/10.1016/j.ppnp.2020.103771, arXiv:2003.08493.
- [353] H. Ejiri, J. Suhonen, K. Zuber, Phys. Rep. 797 (2019) 1-102, http://dx.doi.org/10.1016/i.physrep.2018.12.001.
- [354] J.B. Albert, et al., nEXO Collaboration, Phys. Rev. C97 (6) (2018) 065503, http://dx.doi.org/10.1103/PhysRevC.97.065503, arXiv:1710.05075. [355] M. Agostini, et al., GERDA Collaboration, Phys. Rev. Lett. 125 (2020) 252502, http://dx.doi.org/10.1103/PhysRevLett.125.252502, arXiv:2009.
- 06079
- [356] D. Akerib, et al., LZ Collaboration, Phys. Rev. C 102 (1) (2020) 014602, http://dx.doi.org/10.1103/PhysRevC.102.014602, arXiv:1912.04248.
- [357] X. Chen, et al., Sci. China Phys. Mech. Astron. 60 (6) (2017) 061011, http://dx.doi.org/10.1007/s11433-017-9028-0, arXiv:1610.08883.
- [358] F. Agostini, et al., DARWIN Collaboration, Eur. Phys. J. C 80 (9) (2020) 808, http://dx.doi.org/10.1140/epjc/s10052-020-8196-z, arXiv:2003.13407.
- [359] M. Agostini, G. Benato, J. Detwiler, Phys. Rev. D96 (5) (2017) 053001, http://dx.doi.org/10.1103/PhysRevD.96.053001, arXiv:1705.02996.
- [360] S. Umehara, et al., J. Phys. Conf. Ser. 120 (2008) 052058, http://dx.doi.org/10.1088/1742-6596/120/5/052058.
- [361] S. Alvis, et al., Majorana Collaboration, Phys. Rev. C 100 (2) (2019) 025501, http://dx.doi.org/10.1103/PhysRevC.100.025501, arXiv:1902.02299. [362] O. Azzolini, et al., CUPID Collaboration, Phys. Rev. Lett. 123 (3) (2019) 032501, http://dx.doi.org/10.1103/PhysRevLett.123.032501, arXiv:
- 1906.05001. [363] J. Argyriades, et al., NEMO-3 Collaboration, Nucl. Phys. A 847 (2010) 168-179, http://dx.doi.org/10.1016/j.nuclphysa.2010.07.009, arXiv: 0906.2694.
- [364] E. Armengaud, et al., CUPID Collaboration, Phys. Rev. Lett. 126 (18) (2021) 181802, http://dx.doi.org/10.1103/PhysRevLett.126.181802, arXiv: 2011.13243.
- [365] A. Barabash, et al., Phys. Rev. D 98 (9) (2018) 092007, http://dx.doi.org/10.1103/PhysRevD.98.092007, arXiv:1811.06398.
- [366] C. Arnaboldi, et al., Phys. Lett. B 557 (2003) 167-175, http://dx.doi.org/10.1016/S0370-2693(03)00212-0, arXiv:hep-ex/0211071.
- [367] D.Q. Adams, et al., CUORE Collaboration, High sensitivity neutrinoless double-beta decay search with one tonne-year of CUORE data, 2021. arXiv:2104.06906.
- [368] G. Anton, et al., EXO-200 Collaboration, Phys. Rev. Lett. 123 (16) (2019) 161802, http://dx.doi.org/10.1103/PhysRevLett.123.161802, arXiv: 1906 02723
- [369] R. Arnold, et al., NEMO-3 Collaboration, Phys. Rev. D 94 (7) (2016) 072003, http://dx.doi.org/10.1103/PhysRevD.94.072003, arXiv:1606.08494. [370] N. Abgrall, et al., Majorana Collaboration, Phys. Rev. Lett. 118 (16) (2017) 161801, http://dx.doi.org/10.1103/PhysRevLett.118.161801, arXiv:
- 1612 00886 [371] F.F. Deppisch, L. Graf, F. Šimkovic, Phys. Rev. Lett. 125 (17) (2020) 171801, http://dx.doi.org/10.1103/PhysRevLett.125.171801, arXiv:2003.11836.
- [372] F.F. Deppisch, L. Graf, W. Rodejohann, X.-J. Xu, Phys. Rev. D 102 (5) (2020) 051701, http://dx.doi.org/10.1103/PhysRevD.102.051701, arXiv: 2004.11919.
- [373] M. Agostini, E. Bossio, A. Ibarra, X. Marcano, Phys. Lett. B 815 (2021) 136127, http://dx.doi.org/10.1016/j.physletb.2021.136127, arXiv: 2012 09281
- [374] M. Agostini, G. Benato, S. Dell'Oro, S. Pirro, F. Vissani, Phys. Rev. D 103 (3) (2021) 033008, http://dx.doi.org/10.1103/PhysRevD.103.033008. arXiv:2012.13938.
- [375] J. Cao, G.-Y. Huang, Y.-F. Li, Y. Wang, L.-J. Wen, Z.-Z. Xing, Z.-H. Zhao, S. Zhou, Chin. Phys. C 44 (3) (2020) 031001, http://dx.doi.org/10.1088/ 1674-1137/44/3/031001, arXiv:1908.08355.
- [376] M. Lattanzi, M. Gerbino, K. Freese, G. Kane, J.W.F. Valle, J. High Energy Phys. 10 (2020) 213, http://dx.doi.org/10.1007/JHEP10(2020)213, arXiv:2007.01650.
- [377] J. Lesgourgues, S. Pastor, Phys. Rep. 429 (2006) 307–379, http://dx.doi.org/10.1016/j.physrep.2006.04.001, arXiv:astro-ph/0603494.
- [378] N. Palanque-Delabrouille, et al., J. Cosmol. Astropart. Phys. 1511 (11) (2015) 011, http://dx.doi.org/10.1088/1475-7516/2015/11/011, arXiv: 1506.05976.
- [379] C. Dvorkin, et al., Neutrino mass from cosmology: Probing physics beyond the standard model, 2019, arXiv:1903.03689.
- [380] T. Brinckmann, D.C. Hooper, M. Archidiacono, J. Lesgourgues, T. Sprenger, J. Cosmol. Astropart. Phys. 1901 (2019) 059, http://dx.doi.org/10. 1088/1475-7516/2019/01/059. arXiv:1808.05955.
- [381] S. Alam, et al., BOSS Collaboration, Mon. Not. R. Astron. Soc. 470 (3) (2017) 2617-2652, http://dx.doi.org/10.1093/mnras/stx721, arXiv: 1607.03155.
- [382] E. Di Valentino, S. Gariazzo, O. Mena, On the most constraining cosmological neutrino mass bounds, 2021, arXiv:2106.15267.
- [383] P.A.R. Ade, et al., Planck Collaboration, Astron. Astrophys. 594 (2016) A24, http://dx.doi.org/10.1051/0004-6361/201525833, arXiv:1502.01597. [384] N. Palanque-Delabrouille, C. Yèche, N. Schöneberg, J. Lesgourgues, M. Walther, S. Chabanier, E. Armengaud, JCAP 4 (2020) http://dx.doi.org/ 10.1088/1475-7516/2020/04/038, arXiv:1911.09073.
- [385] K. Akita, M. Yamaguchi, J. Cosmol. Astropart. Phys. 08 (2020) 012, http://dx.doi.org/10.1088/1475-7516/2020/08/012, arXiv:2005.07047.
- [386] J. Froustey, C. Pitrou, M.C. Volpe, J. Cosmol. Astropart. Phys. 12 (2020) 015, http://dx.doi.org/10.1088/1475-7516/2020/12/015, arXiv:2008.01074. [387] J.J. Bennett, G. Buldgen, P.F. De Salas, M. Drewes, S. Gariazzo, S. Pastor, Y.Y.Y. Wong, J. Cosmol. Astropart. Phys. 04 (2021) 073, http:
- //dx.doi.org/10.1088/1475-7516/2021/04/073, arXiv:2012.02726.
- [388] C. Pitrou, A. Coc, J.-P. Uzan, E. Vangioni, Phys. Rep. 754 (2018) 1–66, http://dx.doi.org/10.1016/j.physrep.2018.04.005, arXiv:1801.08023.

- [389] J.F. Beacom, N.F. Bell, S. Dodelson, Phys. Rev. Lett. 93 (2004) 121302, http://dx.doi.org/10.1103/PhysRevLett.93.121302, arXiv:astro-ph/0404585.
- [390] M. Escudero, J. Lopez-Pavon, N. Rius, S. Sandner, J. High Energy Phys. 12 (2020) 119, http://dx.doi.org/10.1007/[HEP12(2020)119, arXiv: 2007 04994
- [391] G. Dvali, L. Funcke, Phys. Rev. D 93 (11) (2016) 113002, http://dx.doi.org/10.1103/PhysRevD.93.113002, arXiv:1602.03191.
- [392] M.E. Levi, et al., DESI Collaboration, The dark energy spectroscopic instrument (DESI), 2019, arXiv:1907.10688.
- [393] A. Aghamousa, et al., DESI Collaboration, The DESI experiment part I: Science targeting, and survey design, 2016, arXiv:1611.00036.
- [394] T. Matsumura, et al., J. Low Temp. Phys. 176 (2014) 733, http://dx.doi.org/10.1007/s10909-013-0996-1, arXiv:1311.2847.
- [395] K. Abazajian, et al., CMB-S4 science case, reference design, and project plan, 2019, arXiv:1907.04473.
- [396] J. Delabrouille, et al., CORE Collaboration, J. Cosmol. Astropart. Phys. 04 (2018) 014, http://dx.doi.org/10.1088/1475-7516/2018/04/014, arXiv:1706.04516.
- [397] F. Bonnet, M. Hirsch, T. Ota, W. Winter, J. High Energy Phys. 03 (2013) 055, arXiv:1212.3045, https://doi.org/10.1007/JHEP03(2013)055, https://doi.org/10.1007/JHEP04(2014)090; JHEP 04 (2014) 090, Erratum. [398] W. Rodejohann, Internat. J. Modern Phys. E 20 (2011) 1833–1930, http://dx.doi.org/10.1142/S0218301311020186, arXiv:1106.1334.
- [399] M. Duerr, M. Lindner, A. Merle, J. High Energy Phys. 06 (2011) 091, http://dx.doi.org/10.1007/JHEP06(2011)091, arXiv:1105.0901.
- [400] J.C. Helo, M. Hirsch, S.G. Kovalenko, H. Päs, Phys. Rev. D88 (1) (2013) 011901, http://dx.doi.org/10.1103/PhysRevD.88.011901, arXiv:1303.0899. [401] F.F. Deppisch, J. Harz, M. Hirsch, Phys. Rev. Lett. 112 (2014) 221601, http://dx.doi.org/10.1103/PhysRevLett.112.221601, arXiv:1312.4447.
- [402] F.F. Deppisch, M. Hirsch, H. Päs, J. Phys. G 39 (2012) 124007, http://dx.doi.org/10.1088/0954-3899/39/12/124007, arXiv:1208.0727.
- [403] G. Barenboim, O. Mena Requejo, C. Quigg, Phys. Rev. D 71 (2005) 083002, http://dx.doi.org/10.1103/PhysRevD.71.083002, arXiv:hep-ph/ 0412122
- [404] K. Kodama, et al., DONuT Collaboration, Phys. Rev. D 78 (2008) 052002, http://dx.doi.org/10.1103/PhysRevD.78.052002, arXiv:0711.0728,
- [405] N. Agafonova, et al., OPERA Collaboration, Phys. Rev. Lett. 120 (21) (2018) 211801, http://dx.doi.org/10.1103/PhysRevLett.120.211801, arXiv: 1804 04912 Phys.Rev.Lett. 121 (2018) 139901, Erratum.
- [406] E. Valencia, et al., MINERvA Collaboration, Phys. Rev. D 100 (9) (2019) 092001, http://dx.doi.org/10.1103/PhysRevD.100.092001, arXiv: 1906.00111.
- [407] C.H. Llewellyn Smith, Phys. Rep. 3 (1972) 261-379, http://dx.doi.org/10.1016/0370-1573(72)90010-5.
- [408] A. Fatima, M.S. Athar, S.K. Singh, Front. Phys. 7 (2019) 13, http://dx.doi.org/10.3389/fphy.2019.00013, arXiv:1807.08314.
- [409] F. Akbar, M. Rafi Alam, M. Sajjad Athar, S. Singh, Phys. Rev. D 94 (11) (2016) 114031, http://dx.doi.org/10.1103/PhysRevD.94.114031, arXiv:1608.02103
- [410] V. Bernard, L. Elouadrhiri, U.-G. Meissner, J. Phys. G28 (2002) R1-R35, http://dx.doi.org/10.1088/0954-3899/28/1/201, arXiv:hep-ph/0107088.
- [411] B. Bhattacharya, R.J. Hill, G. Paz, Phys. Rev. D 84 (2011) 073006, http://dx.doi.org/10.1103/PhysRevD.84.073006, arXiv:1108.0423. [412] M.R. Alam, M.S. Athar, S. Chauhan, S.K. Singh, J. Phys. G42 (5) (2015) 055107, http://dx.doi.org/10.1088/0954-3899/42/5/055107, arXiv: 1409.2145.
- [413] M. Rafi Alam, S. Chauhan, M. Saijad Athar, S.K. Singh, Phys. Rev. D88 (7) (2013) 077301, http://dx.doi.org/10.1103/PhysRevD.88.077301, arXiv:1310.7704.
- [414] A. Fatima, M.S. Athar, S.K. Singh, $\bar{\nu}_{\mu}$ Induced quasielastic production of hyperons leading to pions, 2021, http://dx.doi.org/10.1140/epis/s11734-021-00272-0, arXiv:2106.14590.
- [415] M. Sajjad Athar, J.G. Morfín, J. Phys. G 48 (3) (2021) 034001, http://dx.doi.org/10.1088/1361-6471/abbb11, arXiv:2006.08603.
- [416] E. Hernandez, J. Nieves, M. Valverde, Phys. Rev. D76 (2007) 033005, http://dx.doi.org/10.1103/PhysRevD.76.033005, arXiv:hep-ph/0701149.
- [417] M. Rafi Alam, M. Sajjad Athar, S. Chauhan, S.K. Singh, Internat. J. Modern Phys. E25 (02) (2016) 1650010, http://dx.doi.org/10.1142/ S0218301316500105, arXiv:1509.08622.
- [418] C. Wilkinson, P. Rodrigues, S. Cartwright, L. Thompson, K. McFarland, Phys. Rev. D90 (11) (2014) 112017, http://dx.doi.org/10.1103/PhysRevD. 90.112017. arXiv:1411.4482.
- [419] M. Rafi Alam, I. Ruiz Simo, M. Sajjad Athar, M.J. Vicente Vacas, Phys. Rev. D 82 (2010) 033001, http://dx.doi.org/10.1103/PhysRevD.82.033001, arXiv:1004 5484
- [420] M.R. Alam, I.R. Simo, M.S. Athar, M.J. Vicente Vacas, Phys. Rev. D 85 (2012) 013014, http://dx.doi.org/10.1103/PhysRevD.85.013014, arXiv: 1111.0863
- [421] M. Rafi Alam, L. Alvarez-Ruso, M. Sajjad Athar, M.J. Vicente Vacas, in: H. Da Motta, J.G. Morfin, M. Sakuda (Eds.), AIP Conf. Proc. 1663 (1) (2015) 120014, http://dx.doi.org/10.1063/1.4919520, arXiv:1303.5951.
- [422] G.B. Adera, B.I.S. Van Der Ventel, D.D. van Niekerk, T. Mart, Phys. Rev. C 82 (2010) 025501, http://dx.doi.org/10.1103/PhysRevC.82.025501, arXiv:1112.5748.
- [423] M. Rafi Alam, M. Sajjad Athar, L. Alvarez-Ruso, I. Ruiz Simo, M.J. Vicente Vacas, S.K. Singh, 15th International Workshop On Neutrino Factories, Super Beams And Beta Beams, 2013, arXiv:1311.2293.
- [424] D.-L. Yao, L. Alvarez-Ruso, A.N. Hiller Blin, M.J. Vicente Vacas, Phys. Rev. D 98 (7) (2018) 076004, http://dx.doi.org/10.1103/PhysRevD.98.076004, arXiv:1806.09364.
- [425] L. Alvarez-Ruso, E. Hernández, J. Nieves, M.J. Vicente Vacas, Phys. Rev. D 93 (1) (2016) 014016, http://dx.doi.org/10.1103/PhysRevD.93.014016, arXiv:1510.06266.
- [426] S.X. Nakamura, H. Kamano, T. Sato, Phys. Rev. D 92 (7) (2015) 074024, http://dx.doi.org/10.1103/PhysRevD.92.074024, arXiv:1506.03403.
- [427] F. Zaidi, H. Haider, M. Sajjad Athar, S.K. Singh, I. Ruiz Simo, Phys. Rev. D101 (3) (2020) 033001, http://dx.doi.org/10.1103/PhysRevD.101.033001, arXiv:1911.12573.
- [428] R. Abdul Khalek, J.J. Ethier, J. Rojo, G. van Weelden, J. High Energy Phys. 09 (2020) 183, http://dx.doi.org/10.1007/JHEP09(2020)183, arXiv:2006.14629.
- [429] G. Zeller, 2nd International Workshop On Neutrino-Nucleus Interactions In The Few GeV Region, 2003, arXiv:hep-ex/0312061.
- [430] B. Abi, et al., DUNE Collaboration, Long-baseline neutrino oscillation physics potential of the DUNE experiment, 2020, arXiv:2006.16043.
- [431] L. Alvarez-Ruso, et al., NuSTEC Collaboration, Prog. Part. Nucl. Phys. 100 (2018) 1-68, http://dx.doi.org/10.1016/j.ppnp.2018.01.006, arXiv: 1706.03621.
- [432] T. Katori, M. Martini, J. Phys. G45 (1) (2018) 013001, http://dx.doi.org/10.1088/1361-6471/aa8bf7, arXiv:1611.07770.
- [433] C. Andreopoulos, et al., Nucl. Instrum. Methods A 614 (2010) 87-104, http://dx.doi.org/10.1016/j.nima.2009.12.009, arXiv:0905.2517.
- [434] T. Golan, C. Juszczak, J.T. Sobczyk, Phys. Rev. C 86 (2012) 015505, http://dx.doi.org/10.1103/PhysRevC.86.015505, arXiv:1202.4197.
- [435] Y. Hayato, in: A. Ankowski, J. Sobczyk (Eds.), Acta Phys. Polon. B 40 (2009) 2477-2489.
- [436] O. Buss, T. Gaitanos, K. Gallmeister, H. van Hees, M. Kaskulov, O. Lalakulich, A. Larionov, T. Leitner, J. Weil, U. Mosel, Phys. Rep. 512 (2012) 1-124, http://dx.doi.org/10.1016/j.physrep.2011.12.001, arXiv:1106.1344.
- [437] R. Smith, E. Moniz, Nuclear Phys. B 43 (1972) 605, http://dx.doi.org/10.1016/0550-3213(75)90612-4; Nucl.Phys.B 101 (1975) 547, Erratum.
- [438] R. Subedi, et al., Science 320 (2008) 1476-1478, http://dx.doi.org/10.1126/science.1156675, arXiv:0908.1514.
- [439] A. Aguilar-Arevalo, et al., MiniBooNE Collaboration, Phys. Rev. D 81 (2010) 092005, http://dx.doi.org/10.1103/PhysRevD.81.092005, arXiv: 1002.2680.

- [440] K. Abe, et al., T2K Collaboration, Phys. Rev. D 92 (11) (2015) 112003, http://dx.doi.org/10.1103/PhysRevD.92.112003, arXiv:1411.6264.
- [441] L. Fields, et al., MINERVA Collaboration, Phys. Rev. Lett. 111 (2) (2013) 022501, http://dx.doi.org/10.1103/PhysRevLett.111.022501, arXiv: 1305.2234.
- [442] G.A. Fiorentini, et al., MINERvA Collaboration, Phys. Rev. Lett. 111 (2013) 022502, http://dx.doi.org/10.1103/PhysRevLett.111.022502, arXiv: 1305.2243.
- [443] J. Carlson, J. Jourdan, R. Schiavilla, I. Sick, Phys. Rev. C 65 (2002) 024002, http://dx.doi.org/10.1103/PhysRevC.65.024002, arXiv:nucl-th/0106047.
- [444] M. Martini, in: A. Blondel, I. Efthymiopoulos, G. Prior (Eds.), J. Phys. Conf. Ser. 408 (2013) 012041, http://dx.doi.org/10.1088/1742-6596/408/ 1/012041, arXiv:1110.5895.
- [445] O. Benhar, A. Lovato, N. Rocco, Phys. Rev. C 92 (2) (2015) 024602, http://dx.doi.org/10.1103/PhysRevC.92.024602, arXiv:1502.00887.
- [446] J. Nieves, I.R. Simo, F. Sánchez, M.J. Vicente Vacas, JPS Conf. Proc. 12 (2016) 010002, http://dx.doi.org/10.7566/JPSCP.12.010002.
 [447] G.D. Megias, J.E. Amaro, M.B. Barbaro, J.A. Caballero, T.W. Donnelly, I. Ruiz Simo, Phys. Rev. D 94 (9) (2016) 093004, http://dx.doi.org/10.1103/
- PhysRevD.94.093004, arXiv:1607.08565.
 [448] M.B. Barbaro, I.E. Amaro, I.A. Caballero, A. De Pace, T.W. Donnelly, G.D. Megias, I. Ruiz Simo, in: M. Gaidarov, N. Minkov (Eds.), Nucl. Theor.
- [448] M.B. Barbaro, J.E. Amaro, J.A. Caballero, A. De Pace, I.W. Donnelly, G.D. Megias, I. Ruiz Simo, in: M. Gaidarov, N. Minkov (Eds.), Nucl. Theor. 35 (2016) 60–71, arXiv:1610.02924.
- [449] S. Dolan, U. Mosel, K. Gallmeister, L. Pickering, S. Bolognesi, Phys. Rev. C 98 (4) (2018) 045502, http://dx.doi.org/10.1103/PhysRevC.98.045502, arXiv:1804.09488.
- [450] N. Rocco, Front. Phys. 8 (2020) 116, http://dx.doi.org/10.3389/fphy.2020.00116.
- [451] M.B. Barbaro, A. De Pace, L. Fiume, Universe 7 (5) (2021) 140, http://dx.doi.org/10.3390/universe7050140, arXiv:2104.10472.
- [452] T. Le, et al., MINERvA Collaboration, Phys. Rev. D 100 (5) (2019) 052008, http://dx.doi.org/10.1103/PhysRevD.100.052008, arXiv:1906.08300.
 [453] J. Nieves, J.E. Amaro, M. Valverde, Phys. Rev. C 70 (2004) 055503, http://dx.doi.org/10.1103/PhysRevC.70.055503, arXiv:nucl-th/0408005;
- Phys.Rev.C 72 (2005) 019902, Erratum. [454] V. Pandey, N. Jachowicz, T. Van Cuyck, J. Ryckebusch, M. Martini, Phys. Rev. C 92 (2) (2015) 024606, http://dx.doi.org/10.1103/PhysRevC.92. 024606 arXiv:1412.4624
- [455] P. Vogel, M. Zirnbauer, Phys. Rev. Lett. 57 (1986) 3148-3151, http://dx.doi.org/10.1103/PhysRevLett.57.3148.
- [456] L.B. Auerbach, et al., Phys. Rev. C64 (2001) 065501, http://dx.doi.org/10.1103/PhysRevC.64.065501, arXiv:hep-ex/0105068.
- [457] L.B. Auerbach, et al., Phys. Rev. C66 (2002) 015501, http://dx.doi.org/10.1103/PhysRevC.66.015501, arXiv:nucl-ex/0203011.
- [458] J. Distel, B. Cleveland, K. Lande, C. Lee, P. Wildenhain, G. Allen, R. Burman, Phys. Rev. C 68 (2003) 054613, http://dx.doi.org/10.1103/PhysRevC. 68.054613, arXiv:nucl-ex/0208012.
- [459] R. Maschuw, KARMEN Collaboration, in: A. Faessler (Ed.), Prog. Part. Nucl. Phys. 40 (1998) 183-192, http://dx.doi.org/10.1016/S0146-6410(98)00024-6.
- [460] J.A. Formaggio, G.P. Zeller, Rev. Mod. Phys. 84 (2012) 1307, http://dx.doi.org/10.1103/RevModPhys.84.1307, arXiv:1305.7513.
- [461] B. Armbruster, et al., Phys. Lett. B423 (1998) 15-20, http://dx.doi.org/10.1016/S0370-2693(98)00087-2.
- [462] A. Bolozdynya, et al., Opportunities for neutrino physics at the spallation neutron source: A white paper, 2012, arXiv:1211.5199.
- [463] S. Ajimura, et al., Technical design report (TDR): Searching for a sterile neutrino at J-PARC MLF (e56, JSNS2), 2017, arXiv:1705.08629. [464] https://p25ext.lanl.gov/lee/CaptainMills/Documentation/LDRD-DR-Proposal_2018.pdf.
- [404] https://p2.sext.ain.gov/nee/captanionis/bocumentation/LDKD-DK-Proposal_2016.pdf. [465] D. Baxter, et al., J. High Energy Phys. 02 (2020) 123, http://dx.doi.org/10.1007/[HEP02(2020)123, arXiv:1911.00762.
- [466] F. Wang, T. Liang, W. Yin, Q. Yu, L. He, J. Tao, T. Zhu, X. Jia, S. Zhang, Sci. China Phys. Mech. Astron. 56 (2013) 2410–2424, http:
- //dx.doi.org/10.1007/s11433-013-5345-5.
 [467] J. Alonso, F. Avignone, W. Barletta, R. Barlow, H. Baumgartner, et al., Expression of interest for a novel search for CP violation in the neutrino sector: DAEδalUS, 2010, arXiv:1006.0260.
- [468] D.Z. Freedman, Phys. Rev. D 9 (1974) 1389–1392, http://dx.doi.org/10.1103/PhysRevD.9.1389.
- [469] D.Z. Freedman, D.N. Schramm, D.L. Tubbs, Ann. Rev. Nucl. Part. Sci. 27 (1977) 167-207, http://dx.doi.org/10.1146/annurev.ns.27.120177.001123.
- [470] A. Drukier, L. Stodolsky, in: J. Tran Thanh Van (Ed.), Phys. Rev. D 30 (1984) 2295, http://dx.doi.org/10.1103/PhysRevD.30.2295.
- [471] K. Scholberg, Phys. Rev. D 73 (2006) 033005, http://dx.doi.org/10.1103/PhysRevD.73.033005, arXiv:hep-ex/0511042.
- [472] P. Amanik, G. McLaughlin, J. Phys. G 36 (2009) 015105, http://dx.doi.org/10.1088/0954-3899/36/1/015105.
- [473] J. Barranco, O. Miranda, T. Rashba, J. High Energy Phys. 12 (2005) 021, http://dx.doi.org/10.1088/1126-6708/2005/12/021, arXiv:hep-ph/ 0508299.
- [474] P. deNiverville, M. Pospelov, A. Ritz, Phys. Rev. D 92 (9) (2015) 095005, http://dx.doi.org/10.1103/PhysRevD.92.095005, arXiv:1505.07805.
- [475] M. Lindner, W. Rodejohann, X.-J. Xu, J. High Energy Phys. 03 (2017) 097, http://dx.doi.org/10.1007/JHEP03(2017)097, arXiv:1612.04150.
- [476] V. Brdar, W. Rodejohann, X.-J. Xu, J. High Energy Phys. 12 (2018) 024, http://dx.doi.org/10.1007/[HEP12(2018)024, arXiv:1810.03626.
- [477] T. Kosmas, O. Miranda, D. Papoulias, M. Tortola, J. Valle, Phys. Lett. B 750 (2015) 459-465, http://dx.doi.org/10.1016/j.physletb.2015.09.054, arXiv:1506.08377.
- [478] J.A. Formaggio, E. Figueroa-Feliciano, A. Anderson, Phys. Rev. D 85 (2012) 013009, http://dx.doi.org/10.1103/PhysRevD.85.013009, arXiv: 1107.3512.
- [479] D. Akimov, et al., COHERENT Collaboration, Science 357 (6356) (2017) 1123-1126, http://dx.doi.org/10.1126/science.aao0990, arXiv:1708.01294.
- [480] D. Akimov, et al., COHERENT Collaboration, Phys. Rev. Lett. 126 (1) (2021) 012002, http://dx.doi.org/10.1103/PhysRevLett.126.012002, arXiv: 2003.10630.
- [481] A.A. Aguilar-Arevalo, et al., CCM Collaboration, First dark matter search results from coherent CAPTAIN-mills, 2021, arXiv:2105.14020.
- [482] J. Hakenmüller, et al., Eur. Phys. J. C 79 (8) (2019) 699, http://dx.doi.org/10.1140/epjc/s10052-019-7160-2, arXiv:1903.09269.
- [483] H. Bonet, et al., CONUS Collaboration, Phys. Rev. Lett. 126 (4) (2021) 041804, http://dx.doi.org/10.1103/PhysRevLett.126.041804, arXiv: 2011.00210.
- [484] A. Aguilar-Arevalo, et al., CONNIE Collaboration, Phys. Rev. D 100 (9) (2019) 092005, http://dx.doi.org/10.1103/PhysRevD.100.092005, arXiv: 1906.02200.
- [485] J. Billard, et al., J. Phys. G 44 (10) (2017) 105101, http://dx.doi.org/10.1088/1361-6471/aa83d0, arXiv:1612.09035.
- [486] D.Y. Akimov, et al., RED-100 Collaboration, JINST 15 (02) (2020) P02020, http://dx.doi.org/10.1088/1748-0221/15/02/P02020, arXiv:1910.06190.
 [487] G. Agnolet, et al., MINER Collaboration, Nucl. Instrum. Methods A 853 (2017) 53–60, http://dx.doi.org/10.1016/j.nima.2017.02.024, arXiv:
- 1609.02066. [488] J. Rothe, et al., NUCLEUS Collaboration, J. Low Temp. Phys. 199 (1–2) (2019) 433–440, http://dx.doi.org/10.1007/s10909-019-02283-7.
- [489] V. Belov, et al., IINST 10 (12) (2015) P12011, http://dx.doi.org/10.1088/1748-0221/10/12/P12011.
- [490] J.J. Choi, PoS NuFact2019 (2020) 047, http://dx.doi.org/10.22323/1.369.0047.
- [491] E. Aprile, et al., XENON Collaboration, Phys. Rev. Lett. 126 (2021) 091301, http://dx.doi.org/10.1103/PhysRevLett.126.091301, arXiv:2012.02846.
- [492] R. Gandhi, C. Quigg, M.H. Reno, I. Sarcevic, Phys. Rev. D58 (1998) 093009, http://dx.doi.org/10.1103/PhysRevD.58.093009, arXiv:hep-ph/ 9807264.
- [493] M.H. Reno, in: P. Grieder, B. Pattison, L. Resvanis (Eds.), Nucl. Phys. B Proc. Suppl. 151 (2006) 255–259, http://dx.doi.org/10.1016/j.nuclphysbps. 2005.07.063, arXiv:hep-ph/0412412.

- [494] Y.S. Jeong, M. Reno, Phys. Rev. D 81 (2010) 114012, http://dx.doi.org/10.1103/PhysRevD.81.114012, arXiv:1001.4175.
- [495] M. Glück, P. Jimenez-Delgado, E. Reya, Phys. Rev. D 81 (2010) 097501, http://dx.doi.org/10.1103/PhysRevD.81.097501, arXiv:1003.3168.
- [496] A. Connolly, R.S. Thorne, D. Waters, Phys. Rev. D83 (2011) 113009, http://dx.doi.org/10.1103/PhysRevD.83.113009, arXiv:astro-ph/1102.0691.
- [497] A. Cooper-Sarkar, P. Mertsch, S. Sarkar, J. High Energy Phys. 08 (2011) 042, http://dx.doi.org/10.1007/JHEP08(2011)042, arXiv:1106.3723.
- [498] M.M. Block, L. Durand, P. Ha, Phys. Rev. D 89 (2014) 094027, http://dx.doi.org/10.1103/PhysRevD.89.094027, arXiv:1404.4530.
 [499] C.A. Argüelles, F. Halzen, L. Wille, M. Kroll, M.H. Reno, Phys. Rev. D 92 (2015) 074040, http://dx.doi.org/10.1103/PhysRevD.92.074040, arXiv:1504.06639.
- arXiv: 1504.06639.
- [500] R. Gauld, Phys. Rev. D 100 (9) (2019) 091301, http://dx.doi.org/10.1103/PhysRevD.100.091301, arXiv:1905.03792.
- [501] E.M. Henley, J. Jalilian-Marian, Phys. Rev. D 73 (2006) 094004, http://dx.doi.org/10.1103/PhysRevD.73.094004, arXiv:hep-ph/0512220.
- [502] M. Ackermann, et al., Bull. Am. Astron. Soc. 51 (2019) 215, arXiv:1903.04333.
- [503] M.G. Aartsen, et al., IceCube Collaboration, JINST 12 (2017) P03012, http://dx.doi.org/10.1088/1748-0221/12/03/P03012, arXiv:1612.05093.
- [504] S.R. Klein, Probing high-energy interactions of atmospheric and astrophysical neutrinos, 2020, pp. 75–107, http://dx.doi.org/10.1142/ 9789813275027_0004, arXiv:1906.02221.
- [505] M. Bustamante, A. Connolly, Phys. Rev. Lett. 122 (2019) 041101, http://dx.doi.org/10.1103/PhysRevLett.122.041101, arXiv:1711.11043.
- [506] M.G. Aartsen, et al., IceCube Collaboration, Phys. Rev. D 99 (2019) 032004, http://dx.doi.org/10.1103/PhysRevD.99.032004, arXiv:1808.07629.
 [507] J.L. Feng, P. Fisher, F. Wilczek, T.M. Yu, Phys. Rev. Lett. 88 (2002) 161102, http://dx.doi.org/10.1103/PhysRevLett.88.161102, arXiv:hep-ph/0105067.
- [508] A. Kusenko, T.J. Weiler, Phys. Rev. Lett. 88 (2002) 161101, http://dx.doi.org/10.1103/PhysRevLett.88.161101, arXiv:hep-ph/0106071.
- [509] IceCube Collaboration, Nature 591 (7849) (2021) 220–224, http://dx.doi.org/10.1038/s41586-021-03256-1.
- [510] H. Abreu, et al., FASER Collaboration, Eur. Phys. J. C 80 (1) (2020) 61, http://dx.doi.org/10.1140/epjc/s10052-020-7631-5, arXiv:1908.02310.
- [511] N. Beni, et al., XSEN Collaboration, XSEN: A vn cross section measurement using high energy neutrinos from pp collisions at the LHC, 2019, arXiv:1910.11340.
- [512] C. Ahdida, et al., SHiP Collaboration, SND@LHC, 2020, arXiv:2002.08722.
- [513] W. Bai, M. Diwan, M.V. Garzelli, Y.S. Jeong, M.H. Reno, J. High Energy Phys. 06 (2020) 032, http://dx.doi.org/10.1007/JHEP06(2020)032, arXiv:2002.03012.
- [514] H. Abreu, et al., FASER Collaboration, Technical proposal: Fasernu, 2020, arXiv:2001.03073.
- [515] A. Aguilar-Arevalo, et al., LSND Collaboration, Phys. Rev. D 64 (2001) 112007, http://dx.doi.org/10.1103/PhysRevD.64.112007, arXiv:hepex/0104049.
- [516] A.A. Aguilar-Arevalo, et al., MiniBooNE Collaboration, Phys. Rev. Lett. 121 (22) (2018) 221801, http://dx.doi.org/10.1103/PhysRevLett.121.221801, arXiv:1805.12028.
- [517] G. Mention, M. Fechner, T. Lasserre, T. Mueller, D. Lhuillier, M. Cribier, A. Letourneau, Phys. Rev. D 83 (2011) 073006, http://dx.doi.org/10. 1103/PhysRevD.83.073006, arXiv:1101.2755.
- [518] C. Giunti, M. Laveder, Phys. Rev. C 83 (2011) 065504, http://dx.doi.org/10.1103/PhysRevC.83.065504, arXiv:1006.3244.
- [519] V.V. Barinov, et al., Results from the baksan experiment on sterile transitions (BEST), 2021, arXiv:2109.11482.
- [520] S. Schael, et al., ALEPH, DELPHI, L3, OPAL, SLD, LEP Electroweak Working Group, SLD Electroweak Group, SLD Heavy Flavour Group Collaboration, Phys. Rep. 427 (2006) 257–454, http://dx.doi.org/10.1016/j.physrep.2005.12.006, arXiv:hep-ex/0509008.
- [521] M. Maltoni, T. Schwetz, M.A. Tortola, J.W.F. Valle, Nuclear Phys. B 643 (2002) 321-338, http://dx.doi.org/10.1016/S0550-3213(02)00747-2, arXiv:hep-ph/0207157.
- [522] B. Dasgupta, J. Kopp, Phys. Rev. Lett. 112 (3) (2014) 031803, http://dx.doi.org/10.1103/PhysRevLett.112.031803, arXiv:1310.6337.
- [523] S. Hannestad, R.S. Hansen, T. Tram, Phys. Rev. Lett. 112 (3) (2014) 031802, http://dx.doi.org/10.1103/PhysRevLett.112.031802, arXiv:1310.5926.
 [524] M. Agostini, B. Neumair, Eur. Phys. J. C 80 (8) (2020) 750, http://dx.doi.org/10.1140/epic/s10052-020-8279-x, arXiv:1906.11854.
- [525] C. Giunti, Phys. Rev. D 101 (9) (2020) 095025, http://dx.doi.org/10.1103/PhysRevD.101.095025, arXiv:2004.07577.
- [526] B. Armbruster, et al., KARMEN Collaboration, Phys. Rev. D 65 (2002) 112001, http://dx.doi.org/10.1103/PhysRevD.65.112001, arXiv:hepex/0203021.
- [527] E.D. Church, K. Eitel, G.B. Mills, M. Steidl, Phys. Rev. D 66 (2002) 013001, http://dx.doi.org/10.1103/PhysRevD.66.013001, arXiv:hep-ex/0203023.
- [528] A.A. Aguilar-Arevalo, et al., MiniBooNE Collaboration, Phys. Rev. D 103 (5) (2021) 052002, http://dx.doi.org/10.1103/PhysRevD.103.052002, arXiv:2006.16883.
- [529] R. Acciarri, et al., J. Instrum. 12 (02) (2017) P02017, http://dx.doi.org/10.1088/1748-0221/12/02/p02017.
- [530] G. Cheng, et al., MiniBooNE, SciBooNE Collaboration, Phys. Rev. D 86 (2012) 052009, http://dx.doi.org/10.1103/PhysRevD.86.052009, arXiv: 1208.0322.
- [531] P. Ballett, S. Pascoli, M. Ross-Lonergan, Phys. Rev. D 99 (2019) 071701, http://dx.doi.org/10.1103/PhysRevD.99.071701, arXiv:1808.02915.
- [532] A. de Gouvêa, O.L.G. Peres, S. Prakash, G.V. Stenico, J. High Energy Phys. 07 (2020) 141, http://dx.doi.org/10.1007/JHEP07(2020)141, arXiv: 1911.01447.
- [533] M. Antonello, et al., MicroBooNE, LAr1-ND, ICARUS-WA104 Collaboration, A proposal for a three detector short-baseline neutrino oscillation program in the Fermilab booster neutrino beam, 2015, arXiv:1503.01520.
- [534] T. Maruyama, JSNS² Collaboration, PoS ICHEP2016 (2016) 482, http://dx.doi.org/10.22323/1.282.0482.
- [535] B. Abi, et al., DUNE Collaboration, JINST 15 (08) (2020) T08008, http://dx.doi.org/10.1088/1748-0221/15/08/T08008, arXiv:2002.02967.
- [536] K. Abe, et al., Letter of intent: The hyper-kamiokande experiment Detector design and physics potential, 2011, arXiv:1109.3262.
- [537] C. Athanassopoulos, et al., LSND Collaboration, Phys. Rev. Lett. 77 (1996) 3082–3085, http://dx.doi.org/10.1103/PhysRevLett.77.3082, arXiv: nucl-ex/9605003.
- [538] A. Aguilar-Arevalo, et al., MiniBooNE Collaboration, Phys. Rev. Lett. 110 (2013) 161801, http://dx.doi.org/10.1103/PhysRevLett.110.161801, arXiv:1303.2588.
- [539] P. Huber, J. Link, C. Mariani, S. Pal, J. Park, in: J. Learned (Ed.), J. Phys. Conf. Ser. 1216 (1) (2019) 012014, http://dx.doi.org/10.1088/1742-6596/1216/1/012014.
- [540] T. Subedi, J.M. Link, S. Li, J. Park, P. Huber, C. Mariani, A. Haghighat, PoS NuFACT2018 (2019) 059, http://dx.doi.org/10.22323/1.341.0059.
- [541] S.-H. Seo, 19th Lomonosov Conference On Elementary Particle Physics, 2020, arXiv:2001.03349.
- [542] Y. Ko, et al., NEOS Collaboration, Phys. Rev. Lett. 118 (12) (2017) 121802, http://dx.doi.org/10.1103/PhysRevLett.118.121802, arXiv:1610.05134.
 [543] A. Serebrov, et al., NEUTRINO-4 Collaboration, Pis'ma Zh. Eksp. Teor. Fiz. 109 (4) (2019) 209–218, http://dx.doi.org/10.1134/ S0021364019040040, arXiv:1809.10561.
- [544] M. Danilov, J. Phys. Conf. Ser. 1390 (1) (2019) 012049, http://dx.doi.org/10.1088/1742-6596/1390/1/012049, arXiv:1812.04085.
- [545] M.V. Danilov, N.A. Skrobova, JETP Lett. 112 (7) (2020) 452–454, http://dx.doi.org/10.1134/S0021364020190066.
- [546] M. Andriamirado, et al., PROSPECT, STEREO Collaboration, Note on arxiv:2005.05301, 'preparation of the neutrino-4 experiment on search for sterile neutrino and the obtained results of measurements', 2020, arXiv:2006.13147.
- [547] C. Giunti, Y.F. Li, C.A. Ternes, Y.Y. Zhang, Phys. Lett. B 816 (2021) 136214, http://dx.doi.org/10.1016/j.physletb.2021.136214, arXiv:2101.06785.

- [548] A.P. Serebrov, R.M. Samoilov, Neutrino-4 Collaboration, A comment on the note arxiv:2006.13147 on arxiv:2005.05301, "preparation of the neutrino-4 experiment on search for sterile neutrino and the obtained results of measurements", 2020, arXiv:2006.13639.
- [549] A.P. Serebrov, R.M. Samoilov, JETP Lett. 112 (7) (2020) 455-456, http://dx.doi.org/10.1134/S0021364020190108.
- [550] A.P. Serebrov, et al., Phys. Rev. D 104 (3) (2021) 032003, http://dx.doi.org/10.1103/PhysRevD.104.032003, arXiv:2005.05301.
- [551] P. Adamson, et al., MINOS+, Daya Bay Collaboration, Phys. Rev. Lett. 125 (7) (2020) 071801, http://dx.doi.org/10.1103/PhysRevLett.125.071801, arXiv:2002.00301.
- [552] A.P. Serebrov, R.M. Samoilov, JETP Lett. 112 (4) (2020) 199-212, http://dx.doi.org/10.31857/S1234567820160016, arXiv:2003.03199.
- [553] D. Svirida, DANSS Collaboration, in: P. Teterin (Ed.), J. Phys. Conf. Ser. 1690 (1) (2020) 012179, http://dx.doi.org/10.1088/1742-6596/1690/1/ 012179.
- [554] M. Andriamirado, et al., PROSPECT-II Physics opportunities, 2021, arXiv:2107.03934.
- [555] I. Alekseev, et al., DANSS Collaboration, Phys. Lett. B 787 (2018) 56-63, http://dx.doi.org/10.1016/j.physletb.2018.10.038, arXiv:1804.04046.
- [556] M. Danilov, DANSS Collaboration, 2019 European Physical Society Conference On High Energy Physics, 2019, arXiv:1911.10140.
- [557] H. Almazán Molina, et al., STEREO Collaboration, Improved sterile neutrino constraints from the STEREO experiment with 179 days of reactor-on data, 2019, arXiv:1912.06582.
- [558] P. Anselmann, et al., GALLEX Collaboration, Phys. Lett. B 342 (1995) 440-450, http://dx.doi.org/10.1016/0370-2693(94)01586-2.
- [559] W. Hampel, et al., GALLEX Collaboration, Phys. Lett. B 420 (1998) 114-126, http://dx.doi.org/10.1016/S0370-2693(97)01562-1.
- [560] J.N. Abdurashitov, et al., SAGE Collaboration, Phys. Rev. C 59 (1999) 2246–2263, http://dx.doi.org/10.1103/PhysRevC.59.2246, arXiv:hep-ph/9803418.
- [561] J. Abdurashitov, et al., Phys. Rev. C 73 (2006) 045805, http://dx.doi.org/10.1103/PhysRevC.73.045805, arXiv:nucl-ex/0512041.
- [562] C. Giunti, M. Laveder, Phys. Rev. C 83 (2011) 065504, http://dx.doi.org/10.1103/PhysRevC.83.065504, arXiv:1006.3244.
- [563] J. Kozlova, E. Veretenkin, V. Gavrin, O. Grekhov, T. Ibragimova, A. Kalikhov, A. Martynov, Phys. Part. Nucl. 49 (4) (2018) 758–763, http: //dx.doi.org/10.1134/S1063779618040378.
- [564] J. Kozlova, E. Veretenkin, V. Gavrin, S. Danshin, T. Ibragimova, B. Komarov, J. Phys. Conf. Ser. 1390 (1) (2019) 012100, http://dx.doi.org/10. 1088/1742-6596/1390/1/012100.
- [565] V. Barinov, D. Gorbunov, BEST Impact on sterile neutrino hypothesis, 2021, arXiv:2109.14654.
- [566] V. Gavrin, et al., On the gallium experiment BEST-2 with a ⁶⁵Zn source to search for neutrino oscillations on a short baseline, 2018, arXiv:1807.02977.
- [567] M. Cribier, M. Fechner, T. Lasserre, A. Letourneau, D. Lhuillier, G. Mention, D. Franco, V. Kornoukhov, S. Schonert, Phys. Rev. Lett. 107 (2011) 201801, http://dx.doi.org/10.1103/PhysRevLett.107.201801, arXiv:1107.2335.
- [568] V. Kornoukhov, Some aspects of the creation and application of anti-neutrino artificial sources, 1994, ITEP-90-94.
- [569] A. Gando, et al., White paper: CeLAND investigation of the reactor antineutrino anomaly with an intense ¹⁴⁴Ce ¹⁴⁴Pr antineutrino source in kamland, 2013, arXiv:1309.6805.
- [570] G. Bellini, et al., Borexino Collaboration, J. High Energy Phys. 08 (2013) 038, http://dx.doi.org/10.1007/JHEP08(2013)038, arXiv:1304.7721.
- [571] M. Smirnov, Z. Hu, J. Ling, Y. Novikov, Z. Wang, G. Yang, Eur. Phys. J. C 80 (7) (2020) 609, http://dx.doi.org/10.1140/epjc/s10052-020-8175-4, arXiv:2002.05246.
- [572] C. Bellenghi, D. Chiesa, L. Di Noto, M. Pallavicini, E. Previtali, M. Vignati, Eur. Phys. J. C 79 (9) (2019) 727, http://dx.doi.org/10.1140/epjc/s10052-019-7240-3, arXiv:1905.10611.
- [573] J.M. Link, X.-J. Xu, J. High Energy Phys. 08 (2019) 004, http://dx.doi.org/10.1007/JHEP08(2019)004, arXiv:1903.09891.
- [574] M. De Gerone, et al., in: G. Batignani, M. Grassi, R. Paoletti, A. Retico, G. Signorelli, P. Spagnolo (Eds.), Nucl. Instrum. Methods A 936 (2019) 252-253, http://dx.doi.org/10.1016/j.nima.2018.10.108.
- [575] C.J. Martoff, et al., Quantum Sci. Technol. 6 (2) (2021) 024008, http://dx.doi.org/10.1088/2058-9565/abdb9b.
- [576] S. Friedrich, et al., Phys. Rev. Lett. 126 (2) (2021) 021803, http://dx.doi.org/10.1103/PhysRevLett.126.021803, arXiv:2010.09603.
- [577] C. Giunti, Y.F. Li, Y.Y. Zhang, J. High Energy Phys. 05 (2020) 061, http://dx.doi.org/10.1007/JHEP05(2020)061, arXiv:1912.12956.
- [578] S. Abe, et al., KamLAND Collaboration, Phys. Rev. Lett. 100 (2008) 221803, http://dx.doi.org/10.1103/PhysRevLett.100.221803, arXiv:0801.4589.
- [579] G. Bellini, et al., Borexino Collaboration, Phys. Rev. D 82 (2010) 033006, http://dx.doi.org/10.1103/PhysRevD.82.033006, arXiv:0808.2868.
- [580] K. Abe, et al., Super-Kamiokande Collaboration, Search for solar electron anti-neutrinos due to spin-flavor precession in the sun with super-kamiokande-IV, 2020, arXiv:2012.03807.
- [581] P.C. de Holanda, A.Y. Smirnov, Phys. Rev. D 69 (2004) 113002, http://dx.doi.org/10.1103/PhysRevD.69.113002, arXiv:hep-ph/0307266.
- [582] P.C. de Holanda, A.Y. Smirnov, Phys. Rev. D 83 (2011) 113011, http://dx.doi.org/10.1103/PhysRevD.83.113011, arXiv:1012.5627.
- [583] M.G. Aartsen, et al., IceCube Collaboration, Phys. Rev. D 95 (11) (2017) 112002, http://dx.doi.org/10.1103/PhysRevD.95.112002, arXiv:1702. 05160.
- [584] K. Abe, et al., Super-Kamiokande Collaboration, Phys. Rev. D 91 (2015) 052019, http://dx.doi.org/10.1103/PhysRevD.91.052019, arXiv:1410.2008.
 [585] M.G. Aartsen, et al., IceCube Collaboration, Phys. Rev. D 102 (5) (2020) 052009, http://dx.doi.org/10.1103/PhysRevD.102.052009, arXiv: 2005.12943.
- [586] S. Gariazzo, P.F. de Salas, S. Pastor, J. Cosmol. Astropart. Phys. 07 (2019) 014, http://dx.doi.org/10.1088/1475-7516/2019/07/014, arXiv: 1905.11290.
- [587] K. Abazajian, et al., Light sterile neutrinos: A white paper, 2012, arXiv:1204.5379.
- [588] M. Archidiacono, S. Gariazzo, C. Giunti, S. Hannestad, T. Tram, J. Cosmol. Astropart. Phys. 12 (2020) 029, http://dx.doi.org/10.1088/1475-7516/2020/12/029, arXiv:2006.12885.
- [589] S. Gariazzo, C. Giunti, M. Laveder, Y.F. Li, J. High Energy Phys. 06 (2017) 135, http://dx.doi.org/10.1007/JHEP06(2017)135, arXiv:1703.00860.
- [590] M. Dentler, A. Hernández-Cabezudo, J. Kopp, P.A.N. Machado, M. Maltoni, I. Martinez-Soler, T. Schwetz, J. High Energy Phys. 08 (2018) 010, http://dx.doi.org/10.1007/[HEP08(2018)010, arXiv:1803.10661.
- [591] J.M. Berryman, P. Huber, J. High Energy Phys. 01 (2021) 167, http://dx.doi.org/10.1007/JHEP01(2021)167, arXiv:2005.01756.
- [592] A. Diaz, C.A. Argüelles, G.H. Collin, J.M. Conrad, M.H. Shaevitz, Phys. Rep. 884 (2020) 1–59, http://dx.doi.org/10.1016/j.physrep.2020.08.005, arXiv:1906.00045.
- [593] S. Böser, C. Buck, C. Giunti, J. Lesgourgues, L. Ludhova, S. Mertens, A. Schukraft, M. Wurm, Prog. Part. Nucl. Phys. 111 (2020) 103736, http://dx.doi.org/10.1016/j.ppnp.2019.103736, arXiv:1906.01739.
- [594] J.M. Berryman, Phys. Rev. D 100 (2) (2019) 023540, http://dx.doi.org/10.1103/PhysRevD.100.023540, arXiv:1905.03254.
- [595] M. Archidiacono, N. Fornengo, C. Giunti, S. Hannestad, A. Melchiorri, Phys. Rev. D 87 (12) (2013) 125034, http://dx.doi.org/10.1103/PhysRevD. 87.125034, arXiv:1302.6720.
- [596] S. Hagstotz, P.F. de Salas, S. Gariazzo, M. Gerbino, M. Lattanzi, S. Vagnozzi, K. Freese, S. Pastor, Bounds on light sterile neutrino mass and mixing from cosmology and laboratory searches, 2020, arXiv:2003.02289.
- [597] F.F. Deppisch, P.S. Bhupal Dev, A. Pilaftsis, New J. Phys. 17 (7) (2015) 075019, http://dx.doi.org/10.1088/1367-2630/17/7/075019, arXiv: 1502.06541.
- [598] R.E. Shrock, Phys. Lett. B 96 (1980) 159-164, http://dx.doi.org/10.1016/0370-2693(80)90235-X.

- [599] R.E. Shrock, Phys. Rev. D 24 (1981) 1275, http://dx.doi.org/10.1103/PhysRevD.24.1275.
- [600] P.D. Bolton, F.F. Deppisch, L. Gráf, F. Šimkovic, Phys. Rev. D 103 (5) (2021) 055019, http://dx.doi.org/10.1103/PhysRevD.103.055019, arXiv: 2011.13387.
- [601] M. Anelli, et al., SHiP Collaboration, A facility to search for hidden particles (SHiP) at the CERN SPS, 2015, arXiv:1504.04956.
- [602] P.F. Smith, New J. Phys. 21 (5) (2019) 053022, http://dx.doi.org/10.1088/1367-2630/ab1502, arXiv:1607.06876.
- [603] D. Gorbunov, M. Shaposhnikov, J. High Energy Phys. 10 (2007) 015, http://dx.doi.org/10.1088/1126-6708/2007/10/015, arXiv:0705.1729; JHEP 11 (2013) 101, Erratum;
- [604] B. Abi, et al., DUNE Collaboration, The DUNE far detector interim design report volume 1: Physics, technology and strategies 2018, arXiv:1807.10334.
- [605] R. Acciarri, et al., DUNE Collaboration, Long-baseline neutrino facility (LBNF) and deep underground neutrino experiment (DUNE): Conceptual design report, volume 1: The LBNF and DUNE projects 2016, arXiv:1601.05471.
- [606] R. Acciarri, et al., DUNE Collaboration, Long-baseline neutrino facility (LBNF) and deep underground neutrino experiment (DUNE): Conceptual design report, volume 2: The physics program for DUNE at LBNF 2015, arXiv:1512.06148.
- [607] J. Strait, et al., DUNE Collaboration, Long-baseline neutrino facility (LBNF) and deep underground neutrino experiment (DUNE): Conceptual design report, volume 3: Long-baseline neutrino facility for DUNE june 24, 2015 2016, arXiv:1601.05823.
- [608] R. Acciarri, et al., DUNE Collaboration, Long-baseline neutrino facility (LBNF) and deep underground neutrino experiment (DUNE): Conceptual design report, volume 4 the DUNE detectors at LBNF 2016, arXiv:1601.02984.
- [609] K. Abe, et al., Hyper-Kamiokande Working Group Collaboration, A long baseline neutrino oscillation experiment using J-PARC neutrino beam and hyper-kamiokande 2014, arXiv:1412.4673.
- [610] K. Abe, et al., Hyper-Kamiokande Proto- Collaboration, PTEP 2015 (2015) 053C02, http://dx.doi.org/10.1093/ptep/ptv061, arXiv:1502.05199.
- [611] K. Abe, et al., Hyper-Kamiokande Collaboration, PTEP 2018 (6) (2018) 063C01, http://dx.doi.org/10.1093/ptep/pty044, arXiv:1611.06118.
- [612] K. Abe, et al., Hyper-Kamiokande Collaboration, Hyper-kamiokande design report 2018, arXiv:1805.04163.
- [613] P. Kyberd, et al., nuSTORM Collaboration, Nustorm neutrinos from stored muons: Letter of intent to the Fermilab physics advisory committee 2012, arXiv:1206.0294.
- [614] A. Longhin, L. Ludovici, F. Terranova, Eur. Phys. J. C 75 (4) (2015) 155, http://dx.doi.org/10.1140/epjc/s10052-015-3378-9, arXiv:1412.5987.
- [615] M. Harada, et al., JSNS2 Collaboration, Proposal: A search for sterile neutrino at J-PARC materials and life science experimental facility 2013, arXiv:1310.1437.
- [616] J.R. Alonso, K. Nakamura, IsoDAR Collaboration, Isodar@kamland:A conceptual design report for the conventional facilities 2017, arXiv: 1710.09325.
- [617] E. Baussan, et al., ESSnuSB Collaboration, in: N.A. Graf, M.E. Peskin, J.L. Rosner (Eds.), Nuclear Phys. B 885 (2014) 127–149, http://dx.doi.org/ 10.1016/j.nuclphysb.2014.05.016, arXiv:1309.7022.
- [618] A. Jamil, et al., nEXO Collaboration, IEEE Trans. Nucl. Sci. 65 (11) (2018) 2823–2833, http://dx.doi.org/10.1109/TNS.2018.2875668, arXiv: 1806.02220.
- [619] K. Fujii, Y. Endo, Y. Torigoe, S. Nakamura, T. Haruyama, K. Kasami, S. Mihara, K. Saito, S. Sasaki, H. Tawara, Nucl. Instrum. Methods Phys. Res. Section A: Accelerators, Spectrometers, Detectors And Associated Equipment 795 (2015) 293–297, http://dx.doi.org/10.1016/j.nima.2015.05.065, URL https://www.sciencedirect.com/science/article/pii/S016890021500724X.
- [620] J.P. Brodsky, S. Sangiorgio, M. Heffner, T. Stiegler, Nucl. Instrum. Methods A 922 (2019) 76–83, http://dx.doi.org/10.1016/j.nima.2018.12.057, arXiv:1812.05694.
- [621] O. Akindele, et al., Nu Tools: Exploring Practical Roles for Neutrinos in Nuclear Energy and Security, Tech. Rep., (CERN-ESU-004) Geneva, 2021, URL http://nutools.ornl.gov.
- [622] V. Brdar, P. Huber, J. Kopp, Phys. Rev. Appl. 8 (5) (2017) 054050, http://dx.doi.org/10.1103/PhysRevApplied.8.054050, arXiv:1606.06309.
- [623] J. Asaadi, et al., JINST 13 (02) (2018) C02008, http://dx.doi.org/10.1088/1748-0221/13/02/C02008.
- [624] A. Abed Abud, et al., DUNE Collaboration, Deep underground neutrino experiment (DUNE) near detector conceptual design report 2021, arXiv:2103.13910.
- [625] K. Majumdar, K. Mavrokoridis, Appl. Sci. 11 (6) (2021) 2455, http://dx.doi.org/10.3390/app11062455, arXiv:2103.06395.
- [626] J.B. Albert, et al., EXO-200 Collaboration, Phys. Rev. C 89 (1) (2014) 015502, http://dx.doi.org/10.1103/PhysRevC.89.015502, arXiv:1306.6106.
- [627] M. Jewell, et al., nEXO Collaboration, JINST 13 (01) (2018) P01006, http://dx.doi.org/10.1088/1748-0221/13/01/P01006, arXiv:1710.05109.
- [628] Z. Li, et al., nEXO Collaboration, JINST 14 (09) (2019) P09020, http://dx.doi.org/10.1088/1748-0221/14/09/P09020, arXiv:1907.07512.
- [629] M.K. Moe, Phys. Rev. C 44 (1991) 931-934, http://dx.doi.org/10.1103/PhysRevC.44.R931.
- [630] C. Chambers, et al., nEXO Collaboration, Nature 569 (7755) (2019) 203-207, http://dx.doi.org/10.1038/s41586-019-1169-4, arXiv:1806.10694.
- [631] M. Green, et al., Phys. Rev. A 76 (2007) 023404, http://dx.doi.org/10.1103/PhysRevA.76.023404, arXiv:physics/0702122.
- [632] A.D. McDonald, et al., Phys. Rev. Lett. 120 (13) (2018) 132504, http://dx.doi.org/10.1103/PhysRevLett.120.132504, arXiv:1711.04782.
- [633] J. Aalbers, F. Agostini, M. Alfonsi, F. Amaro, C. Amsler, E. Aprile, L. Arazi, F. Arneodo, P. Barrow, L. Baudis, et al., J. Cosmol. Astropart. Phys. 2016 (11) (2016) 017, http://dx.doi.org/10.1088/1475-7516/2016/11/017. URL http://dx.doi.org/10.1088/1475-7516/2016/11/017.
- [634] J.R. Alonso, et al., Advanced scintillator detector concept (ASDC): A concept paper on the physics potential of water-based liquid scintillator 2014, arXiv:1409.5864.
- [635] C. Buck, B. Gramlich, S. Schoppmann, JINST 14 (11) (2019) P11007, http://dx.doi.org/10.1088/1748-0221/14/11/P11007, arXiv:1908.03334.
- [636] H. Bonet, et al., CONUS Collaboration, Phys. Rev. Lett. 126 (4) (2021) 041804, http://dx.doi.org/10.1103/PhysRevLett.126.041804, arXiv: 2011.00210.
- [637] R. Strauss, et al., Eur. Phys. J. C 77 (2017) 506, http://dx.doi.org/10.1140/epjc/s10052-017-5068-2, arXiv:1704.04320.
- [638] A. Saenz, S. Jonsell, P. Froelich, Phys. Rev. Lett. 84 (2) (2000) 242, http://dx.doi.org/10.1103/PhysRevLett.84.242.
- [639] L.I. Bodine, D.S. Parno, R.G.H. Robertson, Phys. Rev. C 91 (3) (2015) 035505, http://dx.doi.org/10.1103/PhysRevC.91.035505, arXiv:1502.03497.
 [640] P. Huber, J. Kopp, M. Lindner, W. Winter, in: A. Breskin, M. Henneaux, V. Mukhanov, H. Rubinstein (Eds.), PoS NUFACT08 (2008) 145, http://dx.doi.org/10.22323/1.074.0145.
- [641] J. Allison, et al., Nucl. Instrum. Methods A 835 (2016) 186-225, http://dx.doi.org/10.1016/j.nima.2016.06.125.
- [642] A. Ferrari, P.R. Sala, A. Fasso, J. Ranft, FLUKA: A Multi-particle transport code (program version 2005) 2005, http://dx.doi.org/10.2172/877507.
- [643] N.V. Mokhov, C.C. James, The MARS code system user's guide version 15(2016) 2017, http://dx.doi.org/10.2172/1462233.
- [644] J. Albrecht, et al., HEP Software Foundation Collaboration, Comput. Softw. Big Sci. 3 (1) (2019) 7, http://dx.doi.org/10.1007/s41781-018-0018-8, arXiv:1712.06982.
- [645] M. Barisits, et al., Comput. Softw. Big Sci. 3 (1) (2019) 11, http://dx.doi.org/10.1007/s41781-019-0026-3, arXiv:1902.09857.
- [646] E. Aprile, et al., XENON Collaboration, Eur. Phys. J. C 81 (4) (2021) 337, http://dx.doi.org/10.1140/epjc/s10052-020-08777-z, arXiv:2009.13981.
- [647] W. Winter, in: S.T. Dye (Ed.), Earth Moon Planets 99 (2006) 285–307, http://dx.doi.org/10.1007/s11038-006-9101-y, arXiv:physics/0602049.
- [648] A. Donini, S. Palomares-Ruiz, J. Salvado, Nat. Phys. 15 (1) (2019) 37–40, http://dx.doi.org/10.1038/s41567-018-0319-1, arXiv:1803.05901.
- [649] C. Rott, A. Taketa, D. Bose, Sci. Rep. 5 (2015) 15225, http://dx.doi.org/10.1038/srep15225, arXiv:1502.04930.
- [650] W. Winter, Nuclear Phys. B 908 (2016) 250–267, http://dx.doi.org/10.1016/j.nuclphysb.2016.03.033, arXiv:1511.05154.

- [651] W. Winter, Phys. Rev. D 72 (2005) 037302, http://dx.doi.org/10.1103/PhysRevD.72.037302, arXiv:hep-ph/0502097.
- [652] I. Tamborra, F. Hanke, B. Müller, H.-T. Janka, G. Raffelt, Phys. Rev. Lett. 111 (12) (2013) 121104, http://dx.doi.org/10.1103/PhysRevLett.111. 121104, arXiv:1307.7936.
- [653] L. Walk, I. Tamborra, H.-T. Janka, A. Summa, D. Kresse, Phys. Rev. D 101 (12) (2020) 123013, http://dx.doi.org/10.1103/PhysRevD.101.123013, arXiv:1910.12971.
- [654] L. Walk, I. Tamborra, H.-T. Janka, A. Summa, Phys. Rev. D 98 (12) (2018) 123001, http://dx.doi.org/10.1103/PhysRevD.98.123001, arXiv: 1807.02366.
- [655] S.M. Adams, C.S. Kochanek, J.F. Beacom, M.R. Vagins, K.Z. Stanek, Astrophys. J. 778 (2013) 164, http://dx.doi.org/10.1088/0004-637X/778/2/164, arXiv:1306.0559.
- [656] A. Gallo Rosso, S. Abbar, F. Vissani, M.C. Volpe, J. Cosmol. Astropart. Phys. 12 (2018) 006, http://dx.doi.org/10.1088/1475-7516/2018/12/006, arXiv:1809.09074.
- [657] A.M. Suliga, I. Tamborra, M.-R. Wu, J. Cosmol. Astropart. Phys. 12 (2019) 019, http://dx.doi.org/10.1088/1475-7516/2019/12/019, arXiv: 1908.11382.
- [658] A. de Gouvêa, I. Martinez-Soler, M. Sen, Phys. Rev. D 101 (4) (2020) 043013, http://dx.doi.org/10.1103/PhysRevD.101.043013, arXiv:1910.01127.
- [659] A. Das, A. Dighe, M. Sen, J. Cosmol. Astropart. Phys. 05 (2017) 051, http://dx.doi.org/10.1088/1475-7516/2017/05/051, arXiv:1705.00468.
 [660] H. Nunokawa, J.T. Peltoniemi, A. Rossi, J.W.F. Valle, Phys. Rev. D 56 (1997) 1704–1713, http://dx.doi.org/10.1103/PhysRevD.56.1704, arXiv:hep-ph/9702372.
- [661] I. Tamborra, G.G. Raffelt, L. Hudepohl, H.-T. Janka, J. Cosmol. Astropart. Phys. 01 (2012) 013, http://dx.doi.org/10.1088/1475-7516/2012/01/013, arXiv:1110.2104.
- [662] S. Shalgar, I. Tamborra, M. Bustamante, Phys. Rev. D 103 (12) (2021) 123008, http://dx.doi.org/10.1103/PhysRevD.103.123008, arXiv:1912.09115.
- [663] P. Carenza, B. Fore, M. Giannotti, A. Mirizzi, S. Reddy, Phys. Rev. Lett. 126 (2021) 071102, http://dx.doi.org/10.1103/PhysRevLett.126.071102, arXiv:2010.02943.
- [664] C.J. Stapleford, D.J. Väänänen, J.P. Kneller, G.C. McLaughlin, B.T. Shapiro, Phys. Rev. D 94 (9) (2016) 093007, http://dx.doi.org/10.1103/PhysRevD. 94.093007, arXiv:1605.04903.
- [665] A. Arcones, F.K. Thielemann, J. Phys. G 40 (2013) 013201, http://dx.doi.org/10.1088/0954-3899/40/1/013201, arXiv:1207.2527.
- [666] J.J. Cowan, C. Sneden, J.E. Lawler, A. Aprahamian, M. Wiescher, K. Langanke, G. Martínez-Pinedo, F.-K. Thielemann, Rev. Modern Phys. 93 (1) (2021) 15002, http://dx.doi.org/10.1103/RevModPhys.93.015002, arXiv:1901.01410.
- [667] M. Petropoulou, S. Coenders, G. Vasilopoulos, A. Kamble, L. Sironi, Mon. Not. R. Astron. Soc. 470 (2) (2017) 1881–1893, http://dx.doi.org/10. 1093/mnras/stx1251, arXiv:1705.06752.
- [668] K. Murase, Phys. Rev. D 97 (8) (2018) 081301, http://dx.doi.org/10.1103/PhysRevD.97.081301, arXiv:1705.04750.
- [669] K. Murase, T.A. Thompson, B.C. Lacki, J.F. Beacom, Phys. Rev. D84 (2011) 043003, http://dx.doi.org/10.1103/PhysRevD.84.043003, arXiv:astroph/1012.2834.
- [670] V.N. Zirakashvili, V.S. Ptuskin, Astropart. Phys. 78 (2016) 28-34, http://dx.doi.org/10.1016/j.astropartphys.2016.02.004, arXiv:1510.08387.
- [671] B. Follin, L. Knox, M. Millea, Z. Pan, Phys. Rev. Lett. 115 (9) (2015) 091301, http://dx.doi.org/10.1103/PhysRevLett.115.091301, arXiv:1503.07863.
 [672] D.D. Baumann, F. Beutler, R. Flauger, D.R. Green, A. Slosar, M. Vargas-Magaña, B. Wallisch, C. Yèche, Nat. Phys. 15 (2019) 465–469,
- http://dx.doi.org/10.1038/s41567-019-0435-6, arXiv:1803.10741.
- [673] D.F.G. Fiorillo, A. Van Vliet, S. Morisi, W. Winter, J. Cosmol. Astropart. Phys. 07 (2021) 028, http://dx.doi.org/10.1088/1475-7516/2021/07/028, arXiv:2103.16577.
- [674] W. Winter, Adv. High Energy Phys. 2012 (2012) 586413, http://dx.doi.org/10.1155/2012/586413, arXiv:1201.5462.
- [675] K. Murase, M. Ahlers, B.C. Lacki, Phys. Rev. D88 (12) (2013) 121301, http://dx.doi.org/10.1103/PhysRevD.88.121301, arXiv:1306.3417.
- [676] K. Bechtol, M. Ahlers, M. Di Mauro, M. Ajello, J. Vandenbroucke, Astrophys. J. 836 (1) (2017) 47, http://dx.doi.org/10.3847/1538-4357/836/1/47, arXiv:1511.00688.
- [677] K. Murase, D. Guetta, M. Ahlers, Phys. Rev. Lett. 116 (7) (2016) 071101, http://dx.doi.org/10.1103/PhysRevLett.116.071101, arXiv:astroph/1509.00805.
- [678] S. Gao, A. Fedynitch, W. Winter, M. Pohl, Nat. Astron. 3 (2019) 88-92, http://dx.doi.org/10.1038/s41550-018-0610-1, arXiv:1807.04275.
- [679] K. Mannheim, Astron. Astrophys. 269 (1993) 67, arXiv:astro-ph/9302006.
- [680] M. Cerruti, A. Zech, C. Boisson, G. Emery, S. Inoue, J.-P. Lenain, Mon. Not. R. Astron. Soc. 483 (1) (2019) L12–L16, http://dx.doi.org/10.1093/ mnrasl/sly210, arXiv:1807.04335.
- [681] A. Keivani, K. Murase, M. Petropoulou, D.B. Fox, S.B. Cenko, S. Chaty, A. Coleiro, J.J. DeLaunay, S. Dimitrakoudis, P.A. Evans, J.A. Kennea, F.E. Marshall, A. Mastichiadis, J.P. Osborne, M. Santand er, A. Tohuvavohu, C.F. Turley, Astrophys. J. 864 (2018) 84, http://dx.doi.org/10.3847/1538-4357/aad59a, arXiv:1807.04537.
- [682] X. Rodrigues, S. Garrappa, S. Gao, V.S. Paliya, A. Franckowiak, W. Winter, Astrophys. J. 912 (1) (2021) 54, http://dx.doi.org/10.3847/1538-4357/abe87b, arXiv:2009.04026.
- [683] A. Reimer, M. Böttcher, S. Buson, Astrophys. J. 881 (1) (2019) 46, http://dx.doi.org/10.3847/1538-4357/ab2bff, arXiv:1812.05654.
- [684] X. Rodrigues, S. Gao, A. Fedynitch, A. Palladino, W. Winter, Astrophys. J. 874 (2) (2019) L29, http://dx.doi.org/10.3847/2041-8213/ab1267, arXiv:1812.05939.
- [685] K. Hayasaki, R. Yamazaki, Neutrino emissions from tidal disruption remnants 2019, http://dx.doi.org/10.3847/1538-4357/ab44ca, arXiv: 1908.10882.
- [686] W. Winter, C. Lunardini, Nat. Astron. (2021) http://dx.doi.org/10.1038/s41550-021-01305-3, arXiv:2005.06097.
- [687] K. Murase, S.S. Kimura, B.T. Zhang, F. Oikonomou, M. Petropoulou, Astrophys. J. 902 (2) (2020) 108, http://dx.doi.org/10.3847/1538-4357/abb3c0, arXiv:2005.08937.
- [688] E. Waxman, J.N. Bahcall, Phys. Rev. D59 (1999) 023002, http://dx.doi.org/10.1103/PhysRevD.59.023002, arXiv:hep-ph/9807282.
- [689] R. Abbasi, et al., IceCube Collaboration, The IceCube high-energy starting event sample: Description and flux characterization with 7.5 years of data 2020, http://dx.doi.org/10.1103/PhysRevD.104.022002, arXiv:2011.03545.
- [690] A. van Vliet, R. Alves Batista, J.R. Hörandel, Phys. Rev. D 100 (2) (2019) 021302, http://dx.doi.org/10.1103/PhysRevD.100.021302, arXiv: 1901.01899.
- [691] X. Rodrigues, J. Heinze, A. Palladino, A. van Vliet, W. Winter, Phys. Rev. Lett. 126 (19) (2021) 191101, http://dx.doi.org/10.1103/PhysRevLett. 126.191101, arXiv:2003.08392.
- [692] K. Fang, K. Murase, Phys. Lett. 14 (2018) 396, http://dx.doi.org/10.1038/s41567-017-0025-4, arXiv:1704.00015; Nature Phys. 14 (4) (2018) 396.
- [693] D. Boncioli, D. Biehl, W. Winter, Astrophys. J. 872 (1) (2019) 110, http://dx.doi.org/10.3847/1538-4357/aafda7, arXiv:1808.07481.
- [694] S. Ando, et al., Rev. Modern Phys. 85 (4) (2013) 1401–1420, http://dx.doi.org/10.1103/RevModPhys.85.1401, arXiv:1203.5192.
- [695] S.S. Kimura, K. Murase, P. Mészáros, K. Kiuchi, Astrophys. J. Lett. 848 (1) (2017) L4, http://dx.doi.org/10.3847/2041-8213/aa8d14, arXiv: 1708.07075.
- [696] K. Fang, B.D. Metzger, Astrophys. J. 849 (2) (2017) 153, http://dx.doi.org/10.3847/1538-4357/aa8b6a, arXiv:1707.04263.

- [697] A. Albert, et al., ANTARES, IceCube, Pierre Auger, LIGO Scientific, Virgo Collaboration, Astrophys. J. Lett. 850 (2) (2017) L35, http://dx.doi.org/ 10.3847/2041-8213/aa9aed. arXiv:1710.05839.
- [698] A.D. Avrorin, et al., Baikal-GVD Collaboration, JETP Lett. 108 (12) (2018) 787-790, http://dx.doi.org/10.1134/S0021364018240025, arXiv: 1810 10966
- [699] D. Biehl, J. Heinze, W. Winter, Mon. Not. R. Astron. Soc. 476 (1) (2018) 1191–1197, http://dx.doi.org/10.1093/mnras/sty285, arXiv:1712.00449.
- [700] A. Albert, et al., ANTARES, IceCube, LIGO, Virgo Collaboration, Astrophys. J. 870 (2) (2019) 134, http://dx.doi.org/10.3847/1538-4357/aaf21d, arXiv:1810.10693.
- [701] C.A. Arguelles, M. Bustamante, A. Kheirandish, S. Palomares-Ruiz, J. Salvado, A.C. Vincent, PoS ICRC2019 (2020) 849, http://dx.doi.org/10.22323/ 1 358 0849 arXiv: 1907 08690
- [702] S.L. Glashow, NATO Sci. Ser. B 61 (1980) 687, http://dx.doi.org/10.1007/978-1-4684-7197-7_15.
- [703] D. Wyler, L. Wolfenstein, Nucl. Phys. B 218 (1983) 205-214, http://dx.doi.org/10.1016/0550-3213(83)90482-0.
- [704] R. Mohapatra, Phys. Rev. Lett. 56 (1986) 561-563, http://dx.doi.org/10.1103/PhysRevLett.56.561.
- [705] R. Mohapatra, J. Valle, Phys. Rev. D 34 (1986) 1642, http://dx.doi.org/10.1103/PhysRevD.34.1642.
- [706] E.K. Akhmedov, M. Lindner, E. Schnapka, J. Valle, Phys. Rev. D 53 (1996) 2752-2780, http://dx.doi.org/10.1103/PhysRevD.53.2752, arXiv:hepph/9509255
- [707] S. Barr, Phys. Rev. Lett. 92 (2004) 101601, http://dx.doi.org/10.1103/PhysRevLett.92.101601, arXiv:hep-ph/0309152.
- [708] M. Malinsky, J. Romao, J. Valle, Phys. Rev. Lett. 95 (2005) 161801, http://dx.doi.org/10.1103/PhysRevLett.95.161801, arXiv:hep-ph/0506296.
- [709] A. Zee, Phys. Lett. B 93 (1980) 389, http://dx.doi.org/10.1016/0370-2693(80)90349-4; Phys.Lett.B 95 (1980) 461, Erratum.
- [710] E. Ma, Phys. Rev. D 73 (2006) 077301, http://dx.doi.org/10.1103/PhysRevD.73.077301, arXiv:hep-ph/0601225.
- [711] A. Zee, Nuclear Phys. B 264 (1986) 99-110, http://dx.doi.org/10.1016/0550-3213(86)90475-X.
- [712] K. Babu, Phys. Lett. B 203 (1988) 132-136, http://dx.doi.org/10.1016/0370-2693(88)91584-5.
- [713] S. Weinberg, Phys. Rev. Lett. 43 (1979) 1566-1570, http://dx.doi.org/10.1103/PhysRevLett.43.1566.
- [714] A. de Gouvea, J. Jenkins, Phys. Rev. D 77 (2008) 013008, http://dx.doi.org/10.1103/PhysRevD.77.013008, arXiv:0708.1344.
- [715] P.W. Angel, N.L. Rodd, R.R. Volkas, Phys. Rev. D 87 (7) (2013) 073007, http://dx.doi.org/10.1103/PhysRevD.87.073007, arXiv:1212.6111.
- [716] R. Cepedello, M. Hirsch, J. Helo, J. High Energy Phys. 07 (2017) 079, http://dx.doi.org/10.1007/[HEP07(2017)079, arXiv:1705.01489.
- [717] G. Anamiati, O. Castillo-Felisola, R.M. Fonseca, J. Helo, M. Hirsch, J. High Energy Phys. 12 (2018) 066, http://dx.doi.org/10.1007/JHEP12(2018)066, arXiv:1806.07264
- [718] G. Altarelli, F. Feruglio, Rev. Modern Phys. 82 (2010) 2701–2729, http://dx.doi.org/10.1103/RevModPhys.82.2701, arXiv:1002.0211.
- [719] S.F. King, C. Luhn, Rep. Progr. Phys. 76 (2013) 056201, http://dx.doi.org/10.1088/0034-4885/76/5/056201, arXiv:1301.1340.
- [720] Z.-z. Xing, Phys. Rep. 854 (2020) 1-147, http://dx.doi.org/10.1016/j.physrep.2020.02.001, arXiv:1909.09610.
- [721] F. Feruglio, A. Romanino, Rev. Modern Phys. 93 (1) (2021) 015007, http://dx.doi.org/10.1103/RevModPhys.93.015007, arXiv:1912.06028.
- [722] H. Ishimori, T. Kobayashi, H. Ohki, Y. Shimizu, H. Okada, M. Tanimoto, Progr. Theoret. Phys. Suppl. 183 (2010) 1-163, http://dx.doi.org/10. 1143/PTPS.183.1, arXiv:1003.3552.
- [723] X. He, G.C. Joshi, H. Lew, R. Volkas, Phys. Rev. D 43 (1991) 22-24, http://dx.doi.org/10.1103/PhysRevD.43.R22.
- [724] R. Foot, Modern Phys. Lett. A 6 (1991) 527-530, http://dx.doi.org/10.1142/S0217732391000543.
- [725] X.-G. He, G.C. Joshi, H. Lew, R. Volkas, Phys. Rev. D 44 (1991) 2118-2132, http://dx.doi.org/10.1103/PhysRevD.44.2118.
- [726] P. Binetruy, S. Lavignac, S.T. Petcov, P. Ramond, Nuclear Phys. B 496 (1997) 3–23, http://dx.doi.org/10.1016/S0550-3213(97)00211-3, arXiv: hep-ph/9610481.
- [727] W. Altmannshofer, S. Gori, M. Pospelov, I. Yavin, Phys. Rev. D 89 (2014) 095033, http://dx.doi.org/10.1103/PhysRevD.89.095033, arXiv: 1403.1269.
- [728] A. Crivellin, G. D'Ambrosio, J. Heeck, Phys. Rev. Lett. 114 (2015) 151801, http://dx.doi.org/10.1103/PhysRevLett.114.151801, arXiv:1501.00993.
- [729] S.T. Petcov, A.V. Titov, Phys. Rev. D 97 (11) (2018) 115045, http://dx.doi.org/10.1103/PhysRevD.97.115045, arXiv:1804.00182.
- [730] P. Frampton, S. Petcov, W. Rodejohann, Nuclear Phys. B 687 (2004) 31–54, http://dx.doi.org/10.1016/i.nuclphysb.2004.03.014, arXiv:hepph/0401206
- [731] S. King, J. High Energy Phys. 08 (2005) 105, http://dx.doi.org/10.1088/1126-6708/2005/08/105, arXiv:hep-ph/0506297.
- [732] I. Girardi, S. Petcov, A. Titov, Eur. Phys. J. C 75 (2015) 345, http://dx.doi.org/10.1140/epjc/s10052-015-3559-6, arXiv:1504.00658.
- [733] P. Ballett, S.F. King, C. Luhn, S. Pascoli, M.A. Schmidt, Phys. Rev. D 89 (1) (2014) 016016, http://dx.doi.org/10.1103/PhysRevD.89.016016, arXiv:1308.4314.
- [734] J. Barry, W. Rodejohann, Nuclear Phys. B 842 (2011) 33–50, http://dx.doi.org/10.1016/j.nuclphysb.2010.08.015, arXiv:1007.5217.
- [735] L. Dorame, D. Meloni, S. Morisi, E. Peinado, J. Valle, Nuclear Phys. B 861 (2012) 259-270, http://dx.doi.org/10.1016/j.nuclphysb.2012.04.003, arXiv:1111.5614
- [736] S.F. King, A. Merle, A.J. Stuart, J. High Energy Phys. 12 (2013) 005, http://dx.doi.org/10.1007/[HEP12(2013)005, arXiv:1307.2901.
- [737] W. Grimus, M. Rebelo, Phys. Rep. 281 (1997) 239-308, http://dx.doi.org/10.1016/S0370-1573(96)00030-0, arXiv:hep-ph/9506272.
- [738] F. Feruglio, C. Hagedorn, R. Ziegler, J. High Energy Phys. 07 (2013) 027, http://dx.doi.org/10.1007/JHEP07(2013)027, arXiv:1211.5560.
- [739] M. Holthausen, M. Lindner, M.A. Schmidt, J. High Energy Phys. 04 (2013) 122, http://dx.doi.org/10.1007/JHEP04(2013)122, arXiv:1211.6953.
- [740] M.-C. Chen, M. Fallbacher, K. Mahanthappa, M. Ratz, A. Trautner, Nuclear Phys. B 883 (2014) 267–305, http://dx.doi.org/10.1016/j.nuclphysb. 2014.03.023, arXiv:1402.0507.
- [741] P. Coloma, S. Pascoli, Theory and phenomenology of mass ordering and CP violation 2018, pp. 497-542, http://dx.doi.org/10.1142/ 9789813226098_0013, 28.
- [742] F. Feruglio, From My Vast Repertoire ...: Guido Altarelli's Legacy, 2019, pp. 227-266, http://dx.doi.org/10.1142/9789813238053_0012, arXiv: 1706.08749.
- [743] J. Penedo, S. Petcov, Nuclear Phys. B 939 (2019) 292–307, http://dx.doi.org/10.1016/j.nuclphysb.2018.12.016, arXiv:1806.11040.
- [744] J.C. Criado, F. Feruglio, SciPost Phys. 5 (5) (2018) 042, http://dx.doi.org/10.21468/SciPostPhys.5.5.042, arXiv:1807.01125.
- [745] T. Kobayashi, K. Tanaka, T.H. Tatsuishi, Phys. Rev. D 98 (1) (2018) 016004, http://dx.doi.org/10.1103/PhysRevD.98.016004, arXiv:1803.10391. [746] T. Kobayashi, N. Omoto, Y. Shimizu, K. Takagi, M. Tanimoto, T.H. Tatsuishi, J. High Energy Phys. 11 (2018) 196, http://dx.doi.org/10.1007/ IHEP11(2018)196. arXiv:1808.03012.
- [747] G.-J. Ding, S.F. King, X.-G. Liu, J. High Energy Phys. 09 (2019) 074, http://dx.doi.org/10.1007/JHEP09(2019)074, arXiv:1907.11714.
- [748]
 S. Petcov, Sov. J. Nucl. Phys. 25 (1977) 340;
 Sov.J.Nucl.Phys. 25 (1977) 698, Erratum;
 Yad.Fiz. 25 (1977) 1336, Erratum.

 [749]
 A. de Gouvea, P. Vogel, Prog. Part. Nucl. Phys. 71 (2013) 75–92, http://dx.doi.org/10.1016/j.ppnp.2013.03.006, arXiv:1303.4097.
- [750] L. Calibbi, G. Signorelli, Riv. Nuovo Cimento 41 (2) (2018) 71–174, http://dx.doi.org/10.1393/ncr/i2018-10144-0, arXiv:1709.00294.
- [751] E.J. Chun, K.Y. Lee, S.C. Park, Phys. Lett. B 566 (2003) 142–151, http://dx.doi.org/10.1016/S0370-2693(03)00770-6, arXiv:hep-ph/0304069.
- [752] A. Baldini, et al., MEG II Collaboration, Eur. Phys. J. C 78 (5) (2018) 380, http://dx.doi.org/10.1140/epjc/s10052-018-5845-6, arXiv:1801.04688.
- [753] A. Blondel, et al., Research proposal for an experiment to search for the decay $\mu \rightarrow eee$ 2013, arXiv:1301.6113.
- [754] L. Bartoszek, et al., Mu2e Collaboration, Mu2e technical design report 2014, http://dx.doi.org/10.2172/1172555, arXiv:1501.05241.
- [755] R. Abramishvili, et al., COMET Collaboration, PTEP 2020 (3) (2020) 033C01, http://dx.doi.org/10.1093/ptep/ptz125, arXiv:1812.09018.

- [756] G. Hiller, M. Schmaltz, Phys. Rev. D 90 (2014) 054014, http://dx.doi.org/10.1103/PhysRevD.90.054014, arXiv:1408.1627.
- [757] M. Bauer, M. Neubert, Phys. Rev. Lett. 116 (14) (2016) 141802, http://dx.doi.org/10.1103/PhysRevLett.116.141802, arXiv:1511.01900.
- [758] O. Catà, T. Mannel, Linking lepton number violation with *B* anomalies 2019, arXiv:1903.01799.
- [759] M. Drewes, et al., J. Cosmol. Astropart. Phys. 01 (2017) 025, http://dx.doi.org/10.1088/1475-7516/2017/01/025, arXiv:1602.04816.
- [760] S. Dodelson, L.M. Widrow, Phys. Rev. Lett. 72 (1994) 17-20, http://dx.doi.org/10.1103/PhysRevLett.72.17, arXiv:hep-ph/9303287.
- [761] X.-D. Shi, G.M. Fuller, Phys. Rev. Lett. 82 (1999) 2832–2835, http://dx.doi.org/10.1103/PhysRevLett.82.2832, arXiv:astro-ph/9810076.
- [762] A. Boyarsky, O. Ruchayskiy, M. Shaposhnikov, Ann. Rev. Nucl. Part. Sci. 59 (2009) 191–214, http://dx.doi.org/10.1146/annurev.nucl.010909. 083654, arXiv:0901.0011.
- [763] M. Laine, M. Shaposhnikov, J. Cosmol. Astropart. Phys. 06 (2008) 031, http://dx.doi.org/10.1088/1475-7516/2008/06/031, arXiv:0804.4543.
- [764] K.N. Abazajian, Phys. Rep. 711–712 (2017) 1–28, http://dx.doi.org/10.1016/j.physrep.2017.10.003, arXiv:1705.01837.
- [765] A. Boyarsky, M. Drewes, T. Lasserre, S. Mertens, O. Ruchayskiy, Prog. Part. Nucl. Phys. 104 (2019) 1–45, http://dx.doi.org/10.1016/j.ppnp.2018. 07.004, arXiv:1807.07938.
- [766] E. Bulbul, M. Markevitch, A. Foster, R.K. Smith, M. Loewenstein, S.W. Randall, Astrophys. J. 789 (2014) 13, http://dx.doi.org/10.1088/0004-637X/789/1/13, arXiv:1402.2301.
- [767] A. Boyarsky, O. Ruchayskiy, D. lakubovskyi, J. Franse, Phys. Rev. Lett. 113 (2014) 251301, http://dx.doi.org/10.1103/PhysRevLett.113.251301, arXiv:1402.4119.
- [768] T.E. Jeltema, S. Profumo, Mon. Not. R. Astron. Soc. 450 (2) (2015) 2143-2152, http://dx.doi.org/10.1093/mnras/stv768, arXiv:1408.1699.
- [769] E. Carlson, T. Jeltema, S. Profumo, J. Cosmol. Astropart. Phys. 02 (2015) 009, http://dx.doi.org/10.1088/1475-7516/2015/02/009, arXiv:1411.1758.
 [770] J. Baur, N. Palanque-Delabrouille, C. Yèche, C. Magneville, M. Viel, J. Cosmol. Astropart. Phys. 08 (2016) 012, http://dx.doi.org/10.1088/1475-
- 7516/2016/08/012, arXiv:1512.01981. [771] V. Iršič, et al., Phys. Rev. D 96 (2) (2017) 023522, http://dx.doi.org/10.1103/PhysRevD.96.023522, arXiv:1702.01764.
- [772] C. Yèche, N. Palanque-Delabrouille, J. Baur, H. du Mas des Bourboux, J. Cosmol. Astropart. Phys. 06 (2017) 047, http://dx.doi.org/10.1088/1475-7516/2017/06/047, arXiv:1702.03314.
- [773] J. Baur, N. Palanque-Delabrouille, C. Yeche, A. Boyarsky, O. Ruchayskiy, E. Armengaud, J. Lesgourgues, J. Cosmol. Astropart. Phys. 12 (2017) 013, http://dx.doi.org/10.1088/1475-7516/2017/12/013, arXiv:1706.03118.
- [774] S. Centelles Chuliá, E. Ma, R. Srivastava, J.W.F. Valle, Phys. Lett. B 767 (2017) 209-213, http://dx.doi.org/10.1016/j.physletb.2017.01.070, arXiv:1606.04543.
- [775] C. Pérez de los Heros, PoS EPS-HEP2019 (2020) 694, http://dx.doi.org/10.22323/1.364.0694, arXiv:2001.06193.
- [776] J. Billard, L. Strigari, E. Figueroa-Feliciano, Phys. Rev. D 89 (2) (2014) 023524, http://dx.doi.org/10.1103/PhysRevD.89.023524, arXiv:1307.5458.
- [7777] J.H. Davis, J. Cosmol. Astropart. Phys. 03 (2015) 012, http://dx.doi.org/10.1088/1475-7516/2015/03/012, arXiv:1412.1475.
- [778] F. Ruppin, J. Billard, E. Figueroa-Feliciano, L. Strigari, Phys. Rev. D 90 (8) (2014) 083510, http://dx.doi.org/10.1103/PhysRevD.90.083510, arXiv:1408.3581.
- [779] P. Grothaus, M. Fairbairn, J. Monroe, Phys. Rev. D 90 (5) (2014) 055018, http://dx.doi.org/10.1103/PhysRevD.90.055018, arXiv:1406.5047.
- [780] C.A.J. O'Hare, A.M. Green, J. Billard, E. Figueroa-Feliciano, L.E. Strigari, Phys. Rev. D 92 (6) (2015) 063518, http://dx.doi.org/10.1103/PhysRevD. 92.063518, arXiv:1505.08061.
- [781] J.B. Dent, B. Dutta, J.L. Newstead, L.E. Strigari, Phys. Rev. D 93 (7) (2016) 075018, http://dx.doi.org/10.1103/PhysRevD.93.075018, arXiv: 1602.05300.
- [782] C. Boehm, D. Cerdeño, P. Machado, A. Olivares-Del Campo, E. Perdomo, E. Reid, J. Cosmol. Astropart. Phys. 01 (2019) 043, http://dx.doi.org/ 10.1088/1475-7516/2019/01/043, arXiv:1809.06385.
- [783] T. Hambye, New J. Phys. 14 (2012) 125014, http://dx.doi.org/10.1088/1367-2630/14/12/125014, arXiv:1212.2888.
- [784] K. Dick, M. Lindner, M. Ratz, D. Wright, Phys. Rev. Lett. 84 (2000) 4039–4042, http://dx.doi.org/10.1103/PhysRevLett.84.4039, arXiv:hep-ph/9907562.
- [785] W. Buchmuller, P. Di Bari, M. Plumacher, Ann. Physics 315 (2005) 305–351, http://dx.doi.org/10.1016/j.aop.2004.02.003, arXiv:hep-ph/0401240.
- [786] B. Dev, M. Garny, J. Klaric, P. Millington, D. Teresi, Internat. J. Modern Phys. A 33 (2018) 1842003, http://dx.doi.org/10.1142/ S0217751X18420034, arXiv:1711.02863.
- [787] M. Drewes, B. Garbrecht, P. Hernandez, M. Kekic, J. Lopez-Pavon, J. Racker, N. Rius, J. Salvado, D. Teresi, Internat. J. Modern Phys. A 33 (05n06) (2018) 1842002, http://dx.doi.org/10.1142/S0217751X18420022, arXiv:1711.02862.
- [788] E. Chun, et al., Internat. J. Modern Phys. A 33 (05n06) (2018) 1842005, http://dx.doi.org/10.1142/S0217751X18420058, arXiv:1711.02865.
- [789] D. Bodeker, W. Buchmuller, Baryogenesis from the weak scale to the GUT scale 2020, arXiv:2009.07294.
- [790] S. Pascoli, S. Petcov, A. Riotto, Nucl. Phys. B 774 (2007) 1–52, http://dx.doi.org/10.1016/j.nuclphysb.2007.02.019, arXiv:hep-ph/0611338.
- [791] A. Anisimov, S. Blanchet, P. Di Bari, J. Cosmol. Astropart. Phys. 04 (2008) 033, http://dx.doi.org/10.1088/1475-7516/2008/04/033, arXiv: 0707.3024.
- [792] K. Moffat, S. Pascoli, S. Petcov, J. Turner, J. High Energy Phys. 03 (2019) 034, http://dx.doi.org/10.1007/JHEP03(2019)034, arXiv:1809.08251.
- [793] M.J. Dolan, T.P. Dutka, R.R. Volkas, J. Cosmol. Astropart. Phys. 06 (2018) 012, http://dx.doi.org/10.1088/1475-7516/2018/06/012, arXiv: 1802.08373.
- [794] E.K. Akhmedov, V. Rubakov, A. Smirnov, Phys. Rev. Lett. 81 (1998) 1359–1362, http://dx.doi.org/10.1103/PhysRevLett.81.1359, arXiv:hep-ph/9803255.
- [795] L. Canetti, M. Drewes, T. Frossard, M. Shaposhnikov, Phys. Rev. D 87 (2013) 093006, http://dx.doi.org/10.1103/PhysRevD.87.093006, arXiv: 1208.4607.
- [796] L. Canetti, M. Drewes, M. Shaposhnikov, Phys. Rev. Lett. 110 (6) (2013) 061801, http://dx.doi.org/10.1103/PhysRevLett.110.061801, arXiv: 1204.3902.
- [797] S. Alekhin, et al., Rep. Progr. Phys. 79 (12) (2016) 124201, http://dx.doi.org/10.1088/0034-4885/79/12/124201, arXiv:1504.04855.
- [798] P. Agrawal, et al., Feebly-interacting particles:FIPs 2020 workshop report 2021, arXiv:2102.12143.
- [799] T. Asaka, K. Ishiwata, T. Moroi, Phys. Rev. D 73 (2006) 051301, http://dx.doi.org/10.1103/PhysRevD.73.051301, arXiv:hep-ph/0512118.
- [800] J. Elias-Miro, J.R. Espinosa, G.F. Giudice, G. Isidori, A. Riotto, A. Strumia, Phys. Lett. B 709 (2012) 222–228, http://dx.doi.org/10.1016/j.physletb. 2012.02.013, arXiv:1112.3022.
- [801] F. Vissani, Phys. Rev. D 57 (1998) 7027–7030, http://dx.doi.org/10.1103/PhysRevD.57.7027, arXiv:hep-ph/9709409.
- [802] J. Casas, J. Espinosa, I. Hidalgo, J. High Energy Phys. 11 (2004) 057, http://dx.doi.org/10.1088/1126-6708/2004/11/057, arXiv:hep-ph/0410298.
 [803] A. Abada, C. Biggio, F. Bonnet, M. Gavela, T. Hambye, J. High Energy Phys. 12 (2007) 061, http://dx.doi.org/10.1088/1126-6708/2007/12/061, arXiv:0707.4058.
- [804] J.D. Clarke, R. Foot, R.R. Volkas, Phys. Rev. D 91 (7) (2015) 073009, http://dx.doi.org/10.1103/PhysRevD.91.073009, arXiv:1502.01352.
- [805] A. Davidson, Phys. Rev. D 20 (1979) 776, http://dx.doi.org/10.1103/PhysRevD.20.776.
- [806] R.N. Mohapatra, R. Marshak, Phys. Rev. Lett. 44 (1980) 1316-1319, http://dx.doi.org/10.1103/PhysRevLett.44.1316; Phys.Rev.Lett. 44 (1980) 1643, Erratum.
- [807] R. Marshak, R.N. Mohapatra, Phys. Lett. B 91 (1980) 222-224, http://dx.doi.org/10.1016/0370-2693(80)90436-0.

- [808] A. Masiero, J. Nieves, T. Yanagida, Phys. Lett. B 116 (1982) 11-15, http://dx.doi.org/10.1016/0370-2693(82)90024-7.
- [809] R.N. Mohapatra, G. Senjanovic, Phys. Rev. D 27 (1983) 254, http://dx.doi.org/10.1103/PhysRevD.27.254.
- [810] W. Buchmuller, C. Greub, P. Minkowski, Phys. Lett. B 267 (1991) 395-399, http://dx.doi.org/10.1016/0370-2693(91)90952-M.
- [811] J.C. Pati, A. Salam, Phys. Rev. D 10 (1974) 275–289, http://dx.doi.org/10.1103/PhysRevD.10.275; Phys.Rev.D 11 (1975) 703, Erratum.
- [812] R. Mohapatra, J.C. Pati, Phys. Rev. D 11 (1975) 2558, http://dx.doi.org/10.1103/PhysRevD.11.2558.
- [813] R.N. Mohapatra, J.C. Pati, Phys. Rev. D 11 (1975) 566-571, http://dx.doi.org/10.1103/PhysRevD.11.566.
- [814] G. Senjanovic, R.N. Mohapatra, Phys. Rev. D 12 (1975) 1502, http://dx.doi.org/10.1103/PhysRevD.12.1502.
- [815] G. Senjanovic, Nuclear Phys. B 153 (1979) 334-364, http://dx.doi.org/10.1016/0550-3213(79)90604-7.
- [816] G. Senjanovic, Modern Phys. Lett. A 32 (04) (2017) 1730004, http://dx.doi.org/10.1142/S021773231730004X, arXiv:1610.04209.
- [817] G.G. Ross, Grand unified theories 1985.
- [818] B. Dutta, Y. Mimura, R. Mohapatra, Phys. Rev. Lett. 94 (2005) 091804, http://dx.doi.org/10.1103/PhysRevLett.94.091804, arXiv:hep-ph/0412105.
- [819] B. Dutta, Y. Mimura, R. Mohapatra, Phys. Rev. D 72 (2005) 075009, http://dx.doi.org/10.1103/PhysRevD.72.075009, arXiv:hep-ph/0507319.
- [820] G. Senjanovic, GUSTAVOFEST: Symposium In Honor Of Gustavo C. Branco: CP Violation And The Flavor Puzzle, 2006, arXiv:hep-ph/0612312. [821] S. Bertolini, T. Schwetz, M. Malinsky, Phys. Rev. D 73 (2006) 115012. http://dx.doi.org/10.1103/PhysRevD.73.115012. arXiv:hep-ph/0605006.
- [822] A. Takenaka, et al., Super-Kamiokande Collaboration, Phys. Rev. D 102 (11) (2020) 112011, http://dx.doi.org/10.1103/PhysRevD.102.112011, arXiv:2010.16098.
- [823] M. Drewes, Internat. J. Modern Phys. E 22 (2013) 1330019, http://dx.doi.org/10.1142/S0218301313300191, arXiv:1303.6912.
- [824] T. Asaka, M. Shaposhnikov, Phys. Lett. B 620 (2005) 17–26, http://dx.doi.org/10.1016/j.physletb.2005.06.020, arXiv:hep-ph/0505013.
- [825] T. Ohlsson, Rep. Progr. Phys. 76 (2013) 044201, http://dx.doi.org/10.1088/0034-4885/76/4/044201, arXiv:1209.2710.
- [826] Y. Farzan, M. Tortola, Front. Phys. 6 (2018) 10, http://dx.doi.org/10.3389/fphy.2018.00010, arXiv:1710.09360.
- [827] P.S. Bhupal Dev, et al., Neutrino non-standard interactions: A status report 2019, p. 001, http://dx.doi.org/10.21468/SciPostPhysProc.2.001, 2, arXiv:1907.00991.
- [828] K.S. Babu, D. Gonçalves, S. Jana, P.A.N. Machado, Phys. Lett. B 815 (2021) 136131, http://dx.doi.org/10.1016/j.physletb.2021.136131, arXiv: 2003 03383
- [829] I. Esteban, M. Gonzalez-Garcia, M. Maltoni, I. Martinez-Soler, J. Salvado, J. High Energy Phys. 08 (2018) 180, http://dx.doi.org/10.1007/ [HEP08(2018)180, arXiv:1805.04530; [HEP 12 (2020) 152, Addendum.
- [830] Y. Farzan, I.M. Shoemaker, J. High Energy Phys. 07 (2016) 033, http://dx.doi.org/10.1007/JHEP07(2016)033, arXiv:1512.09147.
- [831] S.-F. Ge, S.J. Parke, Phys. Rev. Lett. 122 (21) (2019) 211801, http://dx.doi.org/10.1103/PhysRevLett.122.211801, arXiv:1812.08376.
- [832] K.S. Babu, G. Chauhan, P.S. Bhupal Dev, Phys. Rev. D 101 (9) (2020) 095029, http://dx.doi.org/10.1103/PhysRevD.101.095029, arXiv:1912.13488.
- [833] S. Kovalenko, M.I. Krivoruchenko, F. Simkovic, Phys. Rev. Lett. 112 (14) (2014) 142503, http://dx.doi.org/10.1103/PhysRevLett.112.142503, arXiv:1311.4200.
- [834] V. Cirigliano, A. Garcia, D. Gazit, O. Naviliat-Cuncic, G. Savard, A. Young, Precision beta decay as a probe of new physics 2019, arXiv:1907.02164.
- [835] I. Bischer, W. Rodejohann, Nuclear Phys. B 947 (2019) 114746, http://dx.doi.org/10.1016/j.nuclphysb.2019.114746, arXiv:1905.08699.
- [836] J.L. Bernal, L. Verde, A.G. Riess, J. Cosmol. Astropart. Phys. 10 (2016) 019, http://dx.doi.org/10.1088/1475-7516/2016/10/019, arXiv:1607.05617.
- [837] E. Aprile, et al., XENON Collaboration, Phys. Rev. D 102 (7) (2020) 072004, http://dx.doi.org/10.1103/PhysRevD.102.072004, arXiv:2006.09721.
- [838] S. Antusch, C. Biggio, E. Fernandez-Martinez, M. Gavela, J. Lopez-Pavon, J. High Energy Phys. 10 (2006) 084, http://dx.doi.org/10.1088/1126-6708/2006/10/084, arXiv:hep-ph/0607020.
- [839] E. Fernandez-Martinez, J. Hernandez-Garcia, J. Lopez-Pavon, J. High Energy Phys. 08 (2016) 033, http://dx.doi.org/10.1007/[HEP08(2016)033, arXiv:1605.08774.
- [840] S. Parke, M. Ross-Lonergan, Phys. Rev. D 93 (11) (2016) 113009, http://dx.doi.org/10.1103/PhysRevD.93.113009, arXiv:1508.05095.
- [841] A. De Gouvêa, K.J. Kelly, G. Stenico, P. Pasquini, Phys. Rev. D 100 (1) (2019) 016004, http://dx.doi.org/10.1103/PhysRevD.100.016004, arXiv:1904.07265.
- [842] F. Escrihuela, D. Forero, O. Miranda, M. Tórtola, J. Valle, New J. Phys. 19 (9) (2017) 093005, http://dx.doi.org/10.1088/1367-2630/aa79ec, arXiv:1612.07377.
- [843] C. Giunti, A. Studenikin, Phys. Atom. Nucl. 72 (2009) 2089-2125, http://dx.doi.org/10.1134/S1063778809120126, arXiv:0812.3646.
- [844] G.G. Raffelt, Phys. Rep. 320 (1999) 319-327, http://dx.doi.org/10.1016/S0370-1573(99)00074-5.
- [845] A.S. Joshipura, S. Mohanty, Phys. Lett. B 584 (2004) 103-108, http://dx.doi.org/10.1016/j.physletb.2004.01.057, arXiv:hep-ph/0310210.
- [846] J.A. Grifols, E. Masso, Phys. Lett. B 579 (2004) 123-126, http://dx.doi.org/10.1016/j.physletb.2003.10.078, arXiv:hep-ph/0311141.
- [847] J. Heeck, W. Rodejohann, J. Phys. G 38 (2011) 085005, http://dx.doi.org/10.1088/0954-3899/38/8/085005, arXiv:1007.2655.
- [848] M. Bustamante, S.K. Agarwalla, Phys. Rev. Lett. 122 (6) (2019) 061103, http://dx.doi.org/10.1103/PhysRevLett.122.061103, arXiv:1808.02042.
- [850] P. Coloma, M.C. Gonzalez-Garcia, M. Maltoni, J. High Energy Phys. 01 (2021) 114, http://dx.doi.org/10.1007/JHEP01(2021)114, arXiv:2009.14220.
- [852] P.B. Denton, I. Tamborra, Phys. Rev. Lett. 121 (12) (2018) 121802, http://dx.doi.org/10.1103/PhysRevLett.121.121802, arXiv:1805.05950.
- [853] G.L. Fogli, E. Lisi, A. Marrone, G. Scioscia, Phys. Rev. D 59 (1999) 117303, http://dx.doi.org/10.1103/PhysRevD.59.117303, arXiv:hep-ph/9902267.
- [854] A.M. Gago, R.A. Gomes, A.L.G. Gomes, J. Jones-Perez, O.L.G. Peres, J. High Energy Phys. 11 (2017) 022, http://dx.doi.org/10.1007/JHEP11(2017)022, arXiv:1705.03074.
- [855] S. Choubey, D. Dutta, D. Pramanik, J. High Energy Phys. 08 (2018) 141, http://dx.doi.org/10.1007/IHEP08(2018)141, arXiv:1805.01848.
- [856] Y.P. Porto-Silva, S. Prakash, O.L.G. Peres, H. Nunokawa, H. Minakata, Eur. Phys. J. C 80 (10) (2020) 999, http://dx.doi.org/10.1140/epjc/s10052-020-08573-9 arXiv:2002 12134
- [857] R. Picoreti, M.M. Guzzo, P.C. de Holanda, O.L.G. Peres, Phys. Lett. B 761 (2016) 70-73, http://dx.doi.org/10.1016/j.physletb.2016.08.007, arXiv:1506.08158.
- [858] G. Barenboim, J.Z. Chen, S. Hannestad, I.M. Oldengott, T. Tram, Y.Y.Y. Wong, J. Cosmol. Astropart. Phys. 03 (2021) 087, http://dx.doi.org/10. 1088/1475-7516/2021/03/087, arXiv:2011.01502.
- [859] J.A. Frieman, H.E. Haber, K. Freese, Phys. Lett. B 200 (1988) 115-121, http://dx.doi.org/10.1016/0370-2693(88)91120-3.
- [860] G. Anamiati, V. De Romeri, M. Hirsch, C.A. Ternes, M. Tórtola, Phys. Rev. D 100 (3) (2019) 035032, http://dx.doi.org/10.1103/PhysRevD.100. 035032 arXiv:1907.00980
- [861] A.S. Joshipura, S.D. Rindani, Phys. Lett. B 494 (2000) 114-123, http://dx.doi.org/10.1016/S0370-2693(00)01148-5, arXiv:hep-ph/0007334.
- [862] J.F. Beacom, N.F. Bell, D. Hooper, J.G. Learned, S. Pakvasa, T.J. Weiler, Phys. Rev. Lett. 92 (2004) 011101, http://dx.doi.org/10.1103/PhysRevLett. 92.011101, arXiv:hep-ph/0307151.
- [863] A. de Gouvea, W.-C. Huang, J. Jenkins, Phys. Rev. D 80 (2009) 073007, http://dx.doi.org/10.1103/PhysRevD.80.073007, arXiv:0906.1611.
- [864] R. Allahverdi, B. Dutta, R.N. Mohapatra, Phys. Lett. B 695 (2011) 181-184, http://dx.doi.org/10.1016/j.physletb.2010.11.006, arXiv:1008.1232. [865] G.L. Fogli, E. Lisi, A. Marrone, D. Montanino, Phys. Rev. D 67 (2003) 093006, http://dx.doi.org/10.1103/PhysRevD.67.093006, arXiv:hep-
- ph/0303064.

[849] A.Y. Smirnov, X.-J. Xu, J. High Energy Phys. 12 (2019) 046, http://dx.doi.org/10.1007/JHEP12(2019)046, arXiv:1909.07505.

[851] M. Bustamante, J.F. Beacom, K. Murase, Phys. Rev. D 95 (6) (2017) 063013, http://dx.doi.org/10.1103/PhysRevD.95.063013, arXiv:1610.02096.

- [866] L.A. Anchordoqui, H. Goldberg, M.C. Gonzalez-Garcia, F. Halzen, D. Hooper, S. Sarkar, T.J. Weiler, Phys. Rev. D72 (2005) 065019, http: //dx.doi.org/10.1103/PhysRevD.72.065019, arXiv:hep-ph/0506168.
- [867] N.E. Mavromatos, A. Meregaglia, A. Rubbia, A. Sakharov, S. Sarkar, Phys. Rev. D 77 (2008) 053014, http://dx.doi.org/10.1103/PhysRevD.77. 053014, arXiv:0801.0872.
- [868] T. Stuttard, M. Jensen, Phys. Rev. D 102 (11) (2020) 115003, http://dx.doi.org/10.1103/PhysRevD.102.115003, arXiv:2007.00068.
- [869] J.S. Diaz, Symmetry 8 (2016) 105, http://dx.doi.org/10.3390/sym8100105, arXiv:1609.09474.
- [870] H. Murayama, T. Yanagida, Phys. Lett. B 520 (2001) 263–268, http://dx.doi.org/10.1016/S0370-2693(01)01136-4, arXiv:hep-ph/0010178.
- [871] G. Barenboim, L. Borissov, J.D. Lykken, A.Y. Smirnov, J. High Energy Phys. 10 (2002) 001, http://dx.doi.org/10.1088/1126-6708/2002/10/001, arXiv:hep-ph/0108199.
- [872] G. Barenboim, N.E. Mavromatos, J. High Energy Phys. 01 (2005) 034, http://dx.doi.org/10.1088/1126-6708/2005/01/034, arXiv:hep-ph/0404014.
- [873] A. de Gouvêa, K.J. Kelly, Phys. Rev. D 96 (9) (2017) 095018, http://dx.doi.org/10.1103/PhysRevD.96.095018, arXiv:1709.06090.
- [874] J. Liao, D. Marfatia, Phys. Rev. D 97 (2018) 041302, http://dx.doi.org/10.1103/PhysRevD.97.041302, arXiv:1711.09266.
- [875] A.G. Cohen, S.L. Glashow, Phys. Rev. Lett. 107 (2011) 181803, http://dx.doi.org/10.1103/PhysRevLett.107.181803, arXiv:1109.6562.
- [876] T. Adam, et al., OPERA Collaboration, J. High Energy Phys. 10 (2012) 093, http://dx.doi.org/10.1007/JHEP10(2012)093, arXiv:1109.4897.
- [877] V.A. Kostelecky, M. Mewes, Phys. Rev. D 69 (2004) 016005, http://dx.doi.org/10.1103/PhysRevD.69.016005, arXiv:hep-ph/0309025.
- [878] V.A. Kostelecky, Phys. Rev. D 69 (2004) 105009, http://dx.doi.org/10.1103/PhysRevD.69.105009, arXiv:hep-th/0312310.
- [879] J.S. Diaz, V.A. Kostelecky, M. Mewes, Phys. Rev. D 80 (2009) 076007, http://dx.doi.org/10.1103/PhysRevD.80.076007, arXiv:0908.1401.
 [880] T. Katori, C.A. Argüelles, J. Salvado, 7th Meeting On CPT And Lorentz Symmetry (CPT 16) Bloomington, Indiana, United States, June 20-24, 2016, 2016, arXiv:hep-ph/1607.08448.
- [881] S. Kumar Agarwalla, M. Masud, Eur. Phys. J. C 80 (8) (2020) 716, http://dx.doi.org/10.1140/epic/s10052-020-8303-1, arXiv:1912.13306.