

Gas & Electric Fryers, The FRY-SAVER[®]







Heavy Duty Floor Model Electric Fryers - 40 lb. and 65 lb.

The Cecilware Electric & Gas Floor N foodservice operator in mind. We have built an



Features

- Economical To Operate Maximum efficiency with a balanced electrical load.
- **Mechanical Temperature Controls**
- Trouble Free, Low Watt Density, Fixed Elements
- High Energy Incoloy Elements provide fast recovery.
- **Robertshaw High Limit and Automatic Temperature Controls** insure accurate, safe fryer operation. Conserve energy and save money.
- Melt Cycle Controls standard on all models.
- Oversized, Full-flow 1.25" Drain Valve makes draining effortless.
- **Tough Unibody Construction**
- All Controls Are Easy To Service and Accessible From the Front of the Fryer.
- Options: Locking & regular casters, single fry baskets, banking strips

Model #	Tank	Fat	Overall	Width	Ship	Electrical	
initiati ii	Turrin	Capacity	Depth	,,,,,,,,,,,,,,,,,,,,,,,,,,,,,,,,,,,,,,	Weight	1 Phase	3 Phase
EFP-40*	Mild Steel	40.11	211	151/"	1.40.11	2001106 5 4	208V,50A
EFS-40*	Stainless Steel	40 lbs.	31"	151⁄2"	140 lbs.	208V,86.5A 240V,75A	220V,48A / 380V,28A 240V,44A / 415V,25A
EFP-65**	Mild Steel	65 lbs.	s. 35"	20''	200 lbs.	208V.100A	208V,58A 220V,55A / 380V,32A
EFS-65**	Stainless Steel	05 108.			200 108.	208 v ,100A 240V,87.5A	240V,51A / 415V,29A

Working Height: 35" Overall Height: 44½" Minimum Fat Capacity: * 55 lbs. ** 102 lbs. Specify voltage and phase 40 lb. Fryer Basket Size: 121/8" x 61/2" x 51/2"; Use Basket # V184A

65 lb. Fryer Basket size: 1634" x 834" x 6"; Use Basket # V180A

40 lb. Fryer Foam Area: 131/2" x 22"

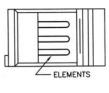
40 lb. Fryer: 18 KW

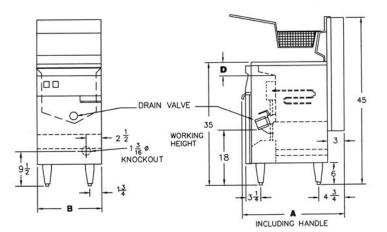
Door: Stainless Steel; Body: Stainless Steel except: FMP-40BSS - Enamel

65 lb. Fryer Foam Area: 181/4" x 28"

65 lb. Fryer: 21 KW







Electric & Gas Frye						
Model	A	B				
40 lb.	31"	151/2"				
65 lb.	351/2"	20"				

Floor Model Fry							
Part #	Fryer Type	Depth					
V174P	40 lb. gas / electric	13¼"					
V180P	65 lb. gas / electric	16¾"					
P" Plasticized handles Front hook placement							

Heavy Duty Floor Model Gas Fryers - 40 lb. and 65 lb.

Aodel Fryers were designed with the economical, efficient and hard working fryer.

When you need performance, you can depend on Cecilware Heavy Duty Gas Fryers to do the job.

Features

- Heavy Duty Stainless Steel Unibody Construction for long life.
- ✓ Heavy Duty Stainless Steel Heat Exchangers for maximum heat transfer.
- Heavy Duty Cast Iron Burners
- ✓ Oversized, Full-flow 1.25" Drain Valve makes draining effortless.
- Automatic Temperature Controls standard.
- Large Foam Area
- Super Fast Heat-up & Recovery
- Includes Two Fry Baskets and Crumb Screen
- Options: Locking and regular casters, single fry basket, banking strips



Model #	Tank	Fat Capacity	Overall Depth	Width	BTU/ Hr.	Burner Tubes	Ship Weight
FMP403-HP*	Mild Steel]					
FMS403-HP*	Stainless Steel	40 lbs.	31"	151⁄2"	110,000 Nat	3	190 lbs.
FMP-40**	Mild Steel				100,000 LP		
FMP-40BSS**	Mild Steel	40 lbs.	31"	151/2"	115 000	4	200 lbs.
FMS-40**	Stainless Steel	40 lbs.	51	15/2	115,000	4	200 lbs.
FMP-65***	Mild Steel	65 lbs.	351/4"	20"	140,000	5	265 lbs.
FMS-65***	Stainless Steel	05 108.	354	20	140,000	5	205 108.

 Minimum Fat Capacity:
 * 49 lbs.,
 ***79 lbs.
 Specify Natural or LP Gas;
 Working Height:
 35"
 Overall Height:
 441/2"

 40 lb. Fryer Basket Size:
 13½" x 6½" x 6";
 Use Basket # V174A
 40 lb. Fryer Foam Area:
 13½" x 22"

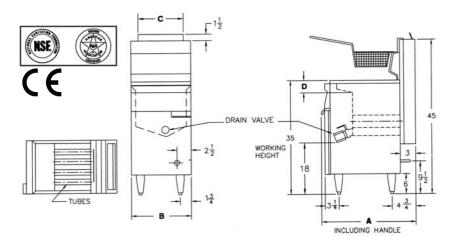
 65 lb. Fryer Basket Size:
 16¾" x 8¾" x 6";
 Use Basket # V180A
 65 lb. Fryer Foam Area:
 18¼" x 28"

 Door:
 Stainless Steel; Body:
 Stainless Steel except:
 FMP-40BSS, FMS403HPBSS - Enamel sides

Dimensions C D 416"

С	D
	41⁄2"
17"	51⁄4"

Baskets							
Width	Height	Weight					
61/2"	6"	3 lbs.					
8¾"	6"	7 lbs.					



Counter Top Gas Fryers



Features

- ✓ Heavy duty 100% stainless steel construction for long life.
- ✓ 18 gauge Stainless Steel fry tank.
- ✓ Automatic temperature controls.
- Includes two fry baskets, crumb screen, and pressure regulator.
- Ball type slanted drain valve for fast draining.
- Basso Safety Pilot with high-limit control.
- ✓ GF-10 has a flat bottom, GF-16 and GF-28 are tube fired.
- 4" legs optional.

Model #	Fat Capacity	Depth	BTU/Hr Nat.; LP	Ship Weight	Use Fry Baskets
GF-10	13 lbs.	201⁄2"	26,000; 26,000	53 lbs.	V091A/V092A
GF-16	18 lbs.	21¾"	22,500; 18,000	60 lbs.	V091A/V092A
GF-28	28 lbs.	22"	45,000; 38,000	91 lbs.	V094A/V095A

Specify Natural or LP Gas

Width: 12¼" GF28: 18¼" Height: 17¼" GF10: 14½"

Counter Top Electric Fryers

Removable Stainless Steel Tank

Automatic Temperature Controls

Features

- ✓ Heavy duty 100% stainless steel construction for long life.
- ✓ The EL120 can plug in anywhere.
- Heavy duty, high speed elements.
- Automatic temperature controls.
- Includes two fry baskets.

Model #	Fat Capacity	Width	Depth	Height	Electrical	Ship Weight
EL-120	15 lbs.	12"	19½"	8¼"	120V, 18KW, 15A	29 lbs.
EL-170 Sa	ame as EL-120 wit	th 4" legs			-	-
EL-250	15 lbs.	12"	191⁄2"	8¼"	240V, 5.5KW, 22.9A 208V, 4.2KW, 20.2A	29 lbs.
EL-270 S	ame as EL-250 wi	th 4" legs			-	
EL-310*	45 lbs.	18"	21"	111⁄2"	240V, 5.5KW, 22.9A 208V, 5.5KW, 26.4A	45 lbs.
ELT-500	60 lbs.	251⁄2"	201⁄2"	181⁄2"	240V, 11KW, 46A 208V, 8.4KW, 40A	60 lbs.

* Specify voltage. 1 phase only. El-120/170 and EL-250/270 line cord included Use Fry Baskets: V091A and V092A except for EL310 use V077A and V078A



Counter Top Fry Baskets

CECILWARE

Part #	Fryer Type	Hook Placement	Depth	Width	Height
V006A	10 lb. gas	Front	8¾"	31⁄2"	41⁄2"
V091A	13, 18 lb. gas,	Right	10¾"	33/8"	33/4"
V092A	15 lb. electric	Left	1074	5.78	574
V077A	20 lb.	Right	107/8"	31/2"	4%/16
V078A	electric	Left	10./8	372	41/16
V094A	28 lb. gas	Right	103/16"	5 ³ /8"	43⁄4"
V095A	20 10. gas	Left	10//16	51/8	+ +7/4



Why Leading Chain Store Restaurants Prefer the FRY-SAVER[®]



- Keeps Oil At Peak Quality Improves the taste of fried foods by removing contaminants > 3 microns.
- ✓ **Reduces Oil Cost To Keep Profits High -** Doubles the life of oil.
- Super Fast Filtration Process Processes 3 ¹/₂ gallons of oil in 1 minute.
- Safe, Automatic, Reversible Pump No pouring, spilling or spattering. Oil is pumped into the completely enclosed unit, thoroughly filtered, and at the flip of a switch pumped back, absolutely clean.

Reasons FRY-SAVER® Works Better Than Other Filtration Systems

- Pleated filter design provides 15 times more filtering area than other filters. Long life FRY-SAVER[®] pleated cartridge filters are replaced only when pleats become full.
- ✓ <u>Does not</u> require Diatomaceous Earth or other harsh chemicals that can leave residue in oil.
- ✓ The only filter system that removes microscopic oil-killing contaminants.
- ✓ Filter Cartridge and Pre-Filter Paper filters and cleans up to 1,500 lbs. of oil or fat.

Oil Savings Calculations - Filtering Once Per Day						
		Not Filtering	Cecilware FRY-SAVER [®]	Leading Competitor	Insert Your Figures	
Α	Lbs. of Oil Used Per Day	40	40	40		
B	Life of Oil		2 (Doubles)	1.5		
С	Days Per Year	365	365	365		
D	Total lbs. of Oil Used Per Year $(AxC) \div B$	14,600	7,300	9,733		$(AxC) \div B$
E	Price of oil per lb.	\$ 0.46	\$0.46	\$ 0.46		
F	Annual Oil Expense (DxE)	\$ 6,716	\$ 3,358	\$4,477		(DxE)
G	Diatomecious Earth	-	(not needed)	\$406		
Η	Filter Paper	-	\$274	\$314		
Ι	Filter Cartridges	-	\$375	-		
J	Adjusted Annual Oil Expense (F+G+H+I)	\$ 6,716	\$ 3,632	\$ 5,197		(F+G+H+I)
Sav	Savings vs. Not Filtering		\$ 3,084			
	vings vs. Leading mpetitor		\$ 1,565			



Accessories

Description

Filter Cartridges (1 dozen / carton)

Stainless Steel Pre-Filter Assembly Pre-Filter Paper For F-201 (150 / carton)

Stabilizing "Wings" For Large Casters

Filter Cartridges (3 / pack)

Large Casters (4 / Set)

(Model F-150 only)

PRE-FILTER ASSEMBLY

PRE-FILTER PAPER

FILTER CARTRIDGE



Model #	Capacity	Height	Pump Capacity	Ship Weight
F-60	60 lbs. (8 gals.)	17"		85 lbs.
F-100	120 lbs. (16 gals.)	33"	3.5 gal. / Min.	95 lbs.
F-150	150 lbs. (20 gals.)	40"		105 lbs.

Electrical: 120 volts,60 cycles,5.5 amps Motor: 1/4 hp; Diameter: 17"

When 220 volts, 50 cycle motor is furnished; the above model numbers will carry the designation "NUL"



Part #

20003

20240

20000 (F-101)

20215 (F-201)

20220 (F-202) 20230

Specifications subject to change without prior notice

Cecilware Corporation • 43-05 20th Avenue • Long Island City, NY 11105 Tel: 800.935.2211 • 718.932.1414 • Fax 718.932.7860 • www.cecilware.com