

2024 GAME NOTES

Ole Miss Athletics Communications | 908 All-American Drive | Oxford, MS 38655 BSB Contact: Kyle Birnbrauer | Email: kyleb@olemiss.edu | Phone: 662-816-3671 Web: OleMissSports.com/sports/baseball | Twitter: @OleMissBSB | Instagram: @olemissbsb Facebook: Facebook.com/OleMissBaseball | TikTok: @olemissbsb

MARCH 8-10 // OXFORD, MISS.

RANKING

			RANKING	
9-	-	0-0	N/A	
HEAD COACH		-YEAR-	—OM RECORD —	YEAR
Mike Bianco	988-590-1	27th	888-517-1	24th

2024 SCHEDULE

DATE	OPPONENT	RESULT/TIME (CT)
Feb. 16	at Hawaii	W, 5-4 (13)
Feb. 17	at Hawaii	W, 5-4 (7)
Feb. 17	at Hawaii	L, 1-9 (7)
Feb. 18	at Hawaii	L, 4-13
Feb. 21	Arkansas State	L, 2-4
Feb. 23	High Point	L, 3-7
Feb. 24	High Point	W, 12-2 (7)
Feb. 25	High Point	W, 25-2 (7)
Feb. 27	Little Rock	W, 12-6
Feb. 28	Missouri State	W, 12-3
Mar. 1	lowa	L, 7-13
Mar. 2	lowa	W, 12-5
Mar. 3	lowa	W, 8-3
Mar. 6	Memphis	W, 5-3
Mar. 8 Mar 0	Morehead State	6:30 p.m.
Mar. 9 Mar. 10	Morehead State Morehead State	4 p.m. 1:30 p.m.
Mar. 12	at ULM	
Mar. 12	South Carolina*	4 p.m. 6:30 p.m.
Mar. 16	South Carolina*	1 p.m.
Mar. 17	South Carolina*	1:30 p.m.
Mar. 19	Southern Miss&	6 p.m.
Mar. 22	at Tennessee*	5:30 p.m.
Mar. 23	at Tennessee*	5 p.m.
Mar. 24	at Tennessee*	Noon
Mar. 26	Austin Peay	6:30 p.m.
Mar. 29	Kentucky*	6:30 p.m.
Mar. 30	Kentucký*	1:30 p.m.
Mar. 31	Kentucky*	1:30 p.m.
Apr. 2	at Memphis	6 p.m.
Apr. 4	at Arkansas*	6 p.m.
Apr. 5	at Arkansas*	6:30 p.m.
Apr. 6	at Arkansas*	2 p.m.
Apr. 9	Murray State	6:30 p.m.
Apr. 12	Mississippi State*	7 p.m.
Apr. 13	Mississippi State*	7:30 p.m.
Apr. 14	Mississippi State*	1:30 p.m.
Apr. 16 Apr. 19	at Arkansas State at Georgia*	6 p.m. 5 p.m.
Apr. 20	at Georgia*	1 p.m.
Apr. 21	at Georgia*	Noon
Apr. 23	North Alabama	11 a.m.
Apr. 25	Alabama*	6:30 p.m.
Apr. 26	Alabama*	6:30 p.m.
Apr. 27	Alabama*	2 p.m.
May 1	Mississippi State&	6 p.m.
May 3	at Auburn*	6 p.m.
May 4	at Auburn*	7 p.m.
May 5	at Auburn*	3 p.m.
May 10	Texas A&M*	7:30 p.m.
May 11	Texas A&M*	4 p.m.
May 12	Texas A&M*	5 p.m.
May 14 May 16	at Southern Miss	6 p.m. 7 n.m
May 16 May 17	at LSU* at LSU*	7 p.m.
May 17 May 18	at LSU*	6 p.m. 1 p.m.
May 21-26		r p.m.
May 31-lun	3 NCAA Regionals	
Jun. 7-10	NCAA Super Regionals	
Jun. 14-24		
	-	

& - Pearl, Miss.

% - Hoover, Alabama
 * - Southeastern Conference game

OLATION US	E
------------	---

LEADING OFF

· Ole Miss took down Memphis earlier this week behind a dominate pitching performance from the staff.

- · Riley Maddox pitched a career-high five innings while striking out a career-high six batters and earning his first win of the season.
- · Brayden Jones, Austin Simmons, and Connor Spencer limited the Tigers
- to just one hit and one unearned run over the final four innings.
- Ole Miss leads the nation in walks (116), averaging 8.29 walks per game. It also leads the nation in sacrifice flies with 16.
- Jackson Ross leads the SEC, and is second in the nation, in walks with 18, averaging 1.29 per game.
- Ole Miss has scored 12 or more runs in five of its last eight games, outscoring opponents 93-37 during that stretch.
- · Rebel pitching has allowed five or fewer earned runs in nine of their

last 10 games and issued four or fewer walks in eight of their 13 games this season.

- Ole Miss ranks fourth in the SEC in total strikeouts and seventh in K/9. The bullpen has worked a 3.56 ERA over 14 games.
- · The Rebels set a new program record for walks in a single game with
- 19 free passes on February 25 against High Point.
- Ole Miss will travel to ULM next Tuesday for a road midweek before

hosting South Carolina for its first conference series of the season.

7-5 0-0 N/A HEAD COACH RECORD YEAR **UM RECORD** YEAR 7-5-0 7-5-0 1st **Brady Ward** 1st GAME INFO Dates: March 8-10

@ RECORD

RECORD

First Pitch (CT): 6:30 p.m. / 4 p.m. / 1:30 p.m. Location: Oxford, Miss. Venue: Swayze Field TV: SEC Network+ PxP: Jake Hromada Analyst: Matt McLaughlin Radio: Ole Miss Radio Network PxP: David Kellum / Gary Darby Analyst: Brad Henderson Live Stats: OleMissStats.com

SERIES HISTORY

All-Time: 15-4-0 Last Meeting: March 17, 1999 W, 22-0

NUMBERS TO KNOW

Mike Bianco needs just 12 wins to reach 1,000 total for his career. He has 888 wins at Ole Miss and 100 at McNeese State.

Ole Miss has drawn 88 walks over its last eight games. They lead the nation in total walks for

POSITION PLAYERS																		
Pos.	No.	Name	Yr.	B/T	GP-GS	Avg.	R	Н	2 B	3 B	HR	RBI	SLG%	BB	HBP	SO	OBP	SB-ATT
С	12	Campbell Smithwick	Fr.	L/R	11-10	.172	5	5	2	0	0	5	.241	12	3	12	.444	0-0
1B	20	Jackson Ross	Sr.	R/R	14-14	.409	18	18	3	0	5	20	.818	18	2	11	.576	3-3
2B	14	Brayden Randle	Fr.	L/R	9-4	.263	5	5	1	1	0	4	.421	4	5	3	.500	0-0
3B	3	Andrew Fischer	So.	L/R	13-13	.261	13	12	2	1	5	14	.674	12	2	11	.426	1-1
SS	7	Luke Hill	So.	R/R	13-13	.136	6	6	1	0	1	6	.227	13	1	8	.339	3-3
LF	9	Ethan Lege	Sr.	R/R	13-13	.357	15	15	5	0	2	12	.619	9	6	3	.492	1-1
CF	10	Ethan Groff	Sr.	R/R	14-14	.314	15	16	2	0	3	9	.529	13	1	10	.448	5-5
RF	1	Treyson Hughes	Jr.	L/R	12-10	.256	7	10	1	0	0	6	.282	4	1	9	.319	0-1
DH	35	Will Furniss	So.	L/R	12-8	.185	7	5	0	0	3	11	.519	9	0	12	.378	0-0
ON ¹	THE	MOUND																
Pos.	No.	Name	Yr.	App-GS	W-L	ERA	IF	>	Н	R	ER	BB	SO 2	B 3	B HR	Av	/g. W	P HBP
LHP	32	Gunnar Dennis	Jr.	3-3	2-0	5.27	13	.2	14	9	8	8	17 1	С	1	.2	64	3 3
LHP	19	Liam Doyle	So.	4-0	0-0	3.60	5.	0	3	2	2	2	9 1	C	1	.1	67 (0 (
RHP	25	Grayson Saunier	So.	3-3	2-1	3.55	12	.2	9	6	5	7	12 1	C	0	.19	96	1 1

PROJECTED STARTING LINEUP



WEEK 4 | VS. MOREHEAD STATE

QUICK FACTS
UNIVERSITY
UNIVERSITY NameUniversity of Mississippi (Ole Miss)
LocationOxford, Miss. FoundedNov. 6, 1848
Enrollment
NicknameRebels
Colors Cardinal Red & Navy Blue
ConferenceSoutheastern (West) ChancellorDr. Glenn Boyce
Athletics Director
Faculty Athletics RepresentativeRon Rychlak
STADIUM INFO
Home Stadium Oxford-University Stadium/Swayze Field
Capacity 11 477
Dimensions LF-330, LC -365, CF-390
COACHING STAFF
Head CoachMike Bianco
Alma MaterLSU, 1989 Record at Ole Miss
Year at Ole Miss
Overall Record (26th Season)
Assistant CoachCarl Lafferty Alma MaterOle Miss, 2004
Year at Ole Miss
Assistant Coach Mike Clement
Alma MaterMorningside College, 2002
Year at Ole Miss
Alma Mater
Year at Ole Miss 6th
PROGRAM HISTORY
First Year 1893
All-Time Record 2,361-1,690-20 (.582)
All-Time SEC Record
SEC Regular Season Championships
(1959, '64, '69, '72, '77, 2009)
SEC Tournament Championships
(1977, 2006, '18) SEC West Championships
(1954, '56, '59, '60, '63, '64, '67, '69, '72, '77, '82, 2005, '09, '14, '18)
['] 72, '77, '82, 2005, '09, '14, '18)
NCAA Tournament Appearances
NCAA Regional Championships
(1956, '64, '69, '72, 2005
⁽)06, (07, (09, (14, (19, (21, (22))))
NCAA Super Regional Appearances
College World Appearances
College World Appearances
All-America Selections
MLB Draft Selections
TEAM INFORMATION Letterwinners Returning/Lost
Position Starters Returning/Lost
Pitchers Returning/Lost14/6
Newcomers23

DAILY SCHEDULE								
TUESDAY	WEDNESDAY	THURSDAY	FRIDAY	SATURDAY	SUNDAY			
• vs Memphis 6:30 p.m.	• Off day	Practice 2:30 p.m.	• vs Morehead St 6:30 p.m.	• vs Morehead St 4 p.m.	• vs Morehead St 1:30 p.m.			
* All times central and subject to change								

ATHLETICS COMMUNICATIONS: Ole Miss Assistant Director of Athletic Communications Kyle Birnbrauer handles all communications duties for the Ole Miss baseball program. For any questions or special requests, contact him on his cell at (662) 816-3671 or reach him by email at kyleb@olemiss.edu.

PRACTICES/INTERVIEWS: The Rebels practice throughout the week at Oxford-University Stadium/Swayze Field, with practice typically occurring from 2-5 p.m. CT. All practices are open to the media. Media wishing to arrange interviews with coaches or players either in person or remotely should contact Assistant Director of Athletic Communications Kyle Birnbrauer. All interview requests must be made at least 24 hours in advance. Media availability for players is subject to the team's time management plan.

CREDENTIALS: Requests for credentials must be sent to Kyle Birnbrauer (kyleb@olemiss.edu) at least 24 hours prior to each game. Please only submit credential requests for games you are sure to attend. Priority will be given to media outlets and members who regularly cover Ole Miss baseball.

CREDENTIAL PICKUP/STADIUM ENTRANCE: Credentials can be picked up on gameday at the Oxford-University Stadium will call window to the left of the main gate. Gates open one hour prior to first pitch for midweek games and two hours prior to weekend games, including Thursday games of weekend series. Outside of ADA considerations, media members are not permitted to utilize the elevator or enter the Diamond Club area. Media members can access the press box using the stairs between Section M and N.

PARKING: Media parking will once again be in Lot A, adjacent to the Main Athletics Building off of Gertrude Ford Blvd. When you are approved for single-game credentials, you will also be added to the pass list for Lot A.

PHOTOGRAPHY/VIDEOGRAPHY: Still photographers may shoot from the film deck behind home plate or inside the camera wells down both base lines. Photographers are not allowed to shoot from within the dugout area. Any photographer not following the guidelines may have their credentials revoked at any time. Credentials must be clearly and properly displayed at all times. To request a credential, please contact Kyle Birnbrauer in the Ole Miss Athletics Communications office.

VISITING RADIO: Please contact the Kyle Birnbrauer in the Ole Miss Athletics Communications Office for credentials. The visiting radio booth is behind home plate on the first base side of the plate. Space for a crew of four is allowed for each broadcasting medium. As required by the SEC, Ole Miss provides phone lines for visiting radio.

POSTGAME MEDIA: Both team locker rooms are <u>CLOSED</u> to the media following the game, by facility policy. Selected players will be brought to the media down the first base line following a 10-minute cooling off period. Ole Miss head coach Mike Bianco will address the media approximately 10 minutes after the game following player interviews. On some occasions, the selected players and coach may also be requested for radio interviews with the Ole Miss Radio Network or national television, and will meet those obligations for interviews first.

TELEVISION INFORMATION: All Ole Miss home games not already scheduled for national television are broadcasted live on SEC Network+ via WatchESPN.com and the ESPN app. Links for these broadcasts are made available on the schedule page at OleMissSports.com, as well as in each week's preview. All other games scheduled on the ESPN family of networks can be found on the schedule page online.

LIVE STATS: Live stats are available for each Ole Miss baseball game. Links to follow will be made available online at OleMissSports. com, and can generally be found specifically in game previews or game notes. For all Rebel home games, live stats are available via StatBroadcast on the schedule page at OleMissSports.com or by visiting olemiss.statbroadcast.com.

FTP: Ole Miss offers free FTP downloads of game highlights and interviews with coaches and players for television stations to use during regularly scheduled news/sportscasts. To access the Ole Miss FTP site, please contact Jake Hromada at 440-242-1262 or jahromad@olemiss.edu. Press conferences, media opportunities, practices and any form of competition may not be broadcast live without prior consent of the athletics department. Content attained via FTP should be credited to Ole Miss Sports Productions.



McMiss.

WEEK 4 | VS. MOREHEAD STATE

PRONUNCIATION

BEE-ain-co

ALPHABETICAL

Bianco, Mike

Braun, Corey

Burford, Reagan

NO. NAME Berch, Eli

34

5

31

6

2024 ROSTER

	RIC	
M	KIL.	

NO.	NAME	POS.	B/T	HT./WT.	YREXP.	HOMETOWN/PREVIOUS SCHOOL
1	Treyson Hughes	OF	L/R	6-3/180	JrTR	Warner Robins, Ga./Mercer
2	Riley Maddox	RHP	R/R	6-1/205	Jr2L	Pearl, Miss./Jackson Prep
3	Andrew Fischer	IF	L/R	6-1/205	SoTR	Manasquan, N.J./Duke
4	Seth Farni	OF	S/L	6-0/195	FrHS	Gulfport, Miss./St. Stanislaus
6	Reagan Burford	IF	R/R	6-0/205	Sr2L	Germantown, Tenn./Northwest Florida State
7	Luke Hill	IF	R/R	6-0/195	SoTR	Baton Rouge, La./Arizona State
8	Bo Gatlin	IF	R/R	5-11/185	Sr1L	Oxford, Miss./Meridian CC
9	Ethan Lege	IF	R/R	6-1/215	Sr1L	Abbeville, La./Delgado CC
10	Ethan Groff	OF	R/R	6-0/200	Sr1L	Orlando, Fla./Tulane
12	Campbell Smithwick	С	L/R	6-0/195	FrHS	Oxford, Miss./Oxford
13	Kyler Carmack	RHP	R/R	6-2/180	SoTR	Cabot, Ark./Arkansas State
14	Brayden Randle	IF	L/R	5-9/175	FrHS	Rockwall, Texas/Rockwall
16	Drew Markle	IF/OF	R/R	6-4/170	FrHS	Katy, Texas/Tompkins
17	John Kramer	OF	L/L	6-1/220	Jr2L	Wildwood, Mo./Lafayette
18	Mitch Murrell	RHP	R/R	6-4/210	Sr4L	Ocean Springs, Miss./Ocean Springs
19	Liam Doyle	LHP	L/L	6-2/220	SoTR	Derry, N.H./Coastal Carolina
20	Jackson Ross	IF/OF	R/R	6-2/210	SrTR	Lakeland, Fla./Florida Atlantic
21	JT Quinn	RHP	R/R	6-6/215	So1L	Tampa, Fla./Berkeley Prep
22	Connor Spencer	RHP	R/R	6-2/220	Sr.*-TR	Hernando, Miss./Southeastern Louisiana
23	Josh Mallitz	RHP	R/R	6-3/210	Jr2L	Tampa, Fla./Tampa Jesuit
24	Trenton Lyons	C/UT	S/R	6-3/185	FrHS	Memphis, Tenn./Christian Brothers
25	Grayson Saunier	RHP	L/R	6-4/210	So1L	Memphis, Tenn./Collierville
26	Hunter Elliott	LHP	L/L	6-3/205	So2L	Tupelo, Miss./Tupelo
27	Judd Utermark	IF	R/R	6-5/250	So1L	Charlotte, N.C./Charlotte Christian
28	Connor Chisolm	OF	L/R	5-10/175	JrJC	Madison, Miss./Hinds CC
29	Ryne Rodriguez	LHP	L/L	6-2/185	SoJC	Fort Worth, Texas./Weatherford College
31	Corey Braun	LHP	L/L	6-2/195	JrJC	Seminole, Fla./Santa Fe College
32	Gunnar Dennis	LHP	L/L	6-3/220	JrJC	Pearl, Miss./Meridian CC
33	Xavier Rivas	LHP	L/L	6-4/235	Sr1L	Portage, Ind./Indianapolis
34	Eli Berch	С	R/R	6-0/215	SoJC	Bixby, Okla./Chipola College
35	Will Furniss	IF	L/R	6-4/255	So1L	Nacogdoches, Texas/Nacogdoches
37	Mason Morris	RHP/IF	R/R	6-4/220	So1L	Tupelo, Miss./Tupelo
38	Patrick Galle	RHP	R/R	6-2/215	FrRS	Biloxi, Miss./Biloxi
39	Gabe Smith	RHP	L/R	6-5/240	FrHS	Edwardsville, III./Father McGivney Catholic
40	Wes Mendes	LHP/OF	R/L	6-1/195	FrHS	Tampa, Fla./Tampa Jesuit
43	Cole Ketchum	RHP	R/R	6-1/205	So1L	West Point, Miss./Heritage Academy
44	Cole Tolbert	RHP	R/R	6-4/200	Jr1L	Laurel, Miss./Pearl River CC
45	Mason Nichols	RHP	R/R	6-5/220	Jr2L	Jackson, Miss./Jackson Prep
46	Brayden Jones	RHP	R/R	6-0/205	So1L	Madison, Miss./Madison-Ridgeland Academy
47	Sam Tookoian	RHP	R/R	6-5/265	So1L	Fresno, Calif./Buchanan
50	Taylor Rabe	RHP	R/R	6-5/210	FrHS	Greenville, S.C./Greenville Senior
51	Hudson Calhoun	RHP	R/R	6-4/195	FrHS	Tupelo, Miss./McCallie
52	Hudson Mattox	RHP/UT	R/R	6-3/210	FrHS	Grenada, Miss./Kirk Academy
5 <u>2</u> 54	Austin Simmons	LHP	L/L	6-4/215	FrHS	Pinecrest, Fla./True North Classical Academy
~ (LI II			emic	i meerest, half nae nor in classical Academy

51 Calhoun, Hudson 13 Carmack, Kyler 28 Chisolm, Connor CLEM-et 30 Clement, Mike 32 Dennis, Gunnar 19 Doyle, Liam 26 Elliott, Hunter 4 Farni, Seth "Fisher" 3 Fischer, Andrew 35 Furniss, Will 38 Galle, Patrick GAL-ay 8 Gatlin, Bo 10 Groff, Ethan 7 Hill, Luke 1 Hughes, Treyson 46 Jones, Brayden 43 Ketchum, Cole 17 Kramer, John 9 Lege, Ethan LAY-jay 24 Lyons, Trenton 2 Maddox, Riley MAL-its 23 Mallitz, Josh Markle, Drew 16 52 Mattox, Hudson 40 Mendes, Wes MEN-dez 37 Morris, Mason Murrell, Mitch 18 45 Nichols, Mason 21 Quinn, JT 50 Rabe, Taylor 14 Randle, Brayden 33 Rivas, Xavier REE-vas 29 Rodriguez, Ryne "Ryan" 20 Ross, Jackson SAWN-yay 25 Saunier, Grayson 54 Simmons, Austin 39 Smith, Gabe 12 Smithwick, Campbell 22 Spencer, Connor 44 Tolbert, Cole 47 TWO-koy-ahn Tookoian, Sam 27 Utermark, Judd YOU-ter-mark

COACHING AND SUPPORT STAFF

NO.	NAME	POSITION	AT OLE MISS	ALMA MATER (YEAR)
5	Mike Bianco	Head Coach	24th Season	LSU (1989)
15	Carl Lafferty	Assistant Coach	18th Season	Ole Miss (2004)
30	Mike Clement	Assistant Coach	10th Season	Morningside (2002)
36	Chris Cleary	Volunteer Assistant Coach	6th Season	Menlo (2012)
	Sam Slavik	Director of Operations	4th Season	Cincinnati (2011)
	Chris Goudoras	Director of Analytics	7th Season	Bentley (2015)
	Josh Porter	Senior Athletic Trainer	12th Season	UNCG (2007)
	John Carello Strength and Conditioning		3rd Season	Kean University (2019)

BY STATE					
STATE	NO.	STATE			
Arkansas	1	Missouri			
California	1	New Hampshire			
Florida	1	New Jersey			
Georgia	1	North Carolina			
Illinois	1	Oklahoma			
Indiana	1	South Carolina			
Louisiana	3	Tennessee			
Mississippi	4	Texas			
	Arkansas California Florida Georgia Illinois Indiana Louisiana	Arkansas1California1Florida1Georgia1Illinois1Indiana1Louisiana3			



SCOUTING REPORT

Matt Riser is in his first year as head coach for the Memphis Tigers. Riser spent 10 seasons as head coach at Southeastern Louisiana, where he led the Lions to four NCAA Tournament runs and three Southland Conference titles. Riser was also recognized by Baseball America as one of the nation's top coaches under the age of 40.

In 2023, Memphis had a 29-28 (10-14 AAC) record. The Tigers added 14 transfers to their 2024 roster and have some key returners.

Outfielder Will Marcy, was named the No. 8 MLB Draft Prospect in the AAC for the 2024 draft by Perfect Game. The NC State transfer is averaging .333 at the plate and has earned five RBI for the Tigers. Joining Marcy on the 2024 MLB Draft prospect list (No. 20) is redshirt-sophomore southpaw Luke Ellis. After an impressive 2023 season, Ellis was named to the AAC All-Freshman team where he went 3-3 on the mound in 25 appearances (five starts), recording 39 K's over 42.2 innings.

This will be the 43rd meeting between Ole Miss and Memphis. The Tigers (7-6, 0,0 AAC) head into Oxford for a Tuesday night matchup against the Rebels. Ole Miss is 31-11 against Memphis.

GETTING THEIR STEPS IN

Ole Miss leads the entire NCAA in walks drawn at the plate with 107 free passes. It is the only team in the nation to have broken the 100-walk mark, with the next closest team being South Carolina at 97. The Rebels are averaging 8.23 walks per game and have drawn double-digit walks in five of their 13 games this season. Their 107 walks come out to 9,630 total feet or 1.82 miles of free bases.

Over their last seven games, Ole Miss has drawn 79 total walks and drew 31 total in their three-game series against Iowa. In Friday's game against the Hawkeyes, the Rebels drew seven walks in just the eighth inning, including a stretch of five-consecutive. During their series against High Point, the Rebels set a new single-game program record for walks with 19 in game three.

Jackson Ross is tied for second in the NCAA and leads the SEC with 16 total walks himself. He is averaging 1.23 walks per game, also the most in the SEC.

HEATING UP

The Ole Miss pitching staff has been turning things up on the mound lately, posting double-digit strikeout numbers in six of their last seven games. They have given up five or fewer earned runs in eight of their last nine games and have allowed four or fewer walks in seven of their 13 total games this season.

As a whole, the staff has posted a 4.10 ERA over their last eight games while the bullpen has pitched to the tune of a 3.86 ERA during that time.

SACRIFICES MUST BE MADE

Ole Miss leads the nation in sacrifice flies as well, tied atop the leaderboard with Samford at 16. They have two or more sacrifice flies in five of their last six games and only five total games this season in which they have not scored via a sacrifice fly.

Ethan Lege is tied for second in the NCAA and leads the SEC in sacrifice flies with four.

BOMB SQUAD

The Rebels hit 10 home runs in their three-game series against High Point, doing something that has only been done once before in the Mike Bianco Era. The last time an Ole Miss team hit 10 or more home runs in a three-game series was in 2020 against Princeton just before the season was canceled due to the COVID-19 pandemic. Prior to 2020, the feat had not been accomplished since 1998.

POWER CYCLE

In their 25-2 win over High Point, the Rebels accomplished the incredibly rare feat of completing the home run cycle in just the first inning. Ethan Groff led off



Mike Bianco Mound Visits/Dugout



Carl Lafferty Bullpen/Dugout



Mike Clement

3rd Base/Dugout



Chris Cleary 1st Base/Dugout

WEEK 4 VS. MOREHEAD STATE

THE REBELS' RECORD WHEN							
Category	Overall	SEC					
Overall Home	9-5 7-3	0-0 0-0					
Away	2-2	0-0					
Neutral	0-0	0-0					
vs. Ranked teams	0-0	0-0					
vs. named teams	0-0	0-0					
Day games	5-2	0-0					
Night (5 p.m. or later) games	4-3	0-0					
In February	6-4	0-0					
In March	3-1	0-0					
In April	0-0	0-0					
In May	0-0	0-0					
In June	0-0	0-0					
vs. Left-handed starters	3-3	0.0					
vs. Right-handed starters	5-5 6-2	0-0 0-0					
vs. night-handed starters	0-2	0-0					
One-run games	1-0	0-0					
Two-run games	0-1	0-0					
5+ run games	9-3	0-0					
In extra innings	1-0	0-0					
Shutouts	0-0	0-0					
Scoring first	5-2	0-0					
Scoring in 1st inning	3-1	0-0					
Scoring 0-2 runs	0-2	0-0					
Scoring 3-5 runs	3-2	0-0					
Scoring 6-9 runs	1-1	0-0					
Scoring 10 or more runs	5-0	0-0					
Les the state to the test	6.0	0.0					
Leading after six innings	6-0	0-0					
Tied after six innings	1-0 0-5	0-0					
Trailing after six innings Leading after seven innings	0-5 8-0	0-0 0-0					
Tied after seven innings	8-0 1-0	0-0					
Trailing after seven innings	0-5	0-0					
Leading after eight innings	5-0	0-0					
Tied after eight innings	0-1	0-0					
Trailing after eight innings	1-3	0-0					
Outhitting the opponent	7-1	0-0					
Outhit by the opponent	1-4	0-0					
Same number of hits as opponent	1-0	0-0					
1002							
Hitting a home run	8-4	0-0					
Not hitting a home run	1-2	0-0					
Allowing a home run	3-3 6-2	0-0					
Not allowing a home run	6-2	0-0					
Making no errors	3-2	0-0					
Making one error	5-1	0-0					
Making two or more errors	1-2	0-0					
Opponent makes no errors	6-2	0-0					
Opponent makes one error	1-1	0-0					
Opponent makes two or more errors	3-2	0-0					
In navy jerseys	2-2	0-0					
In red jerseys	0-0	0-0					
In pinstripe jerseys	6-2	0-0					
In powder blue jerseys	1-0	0-0					
In cream jerseys	0-1	0-0					

Ole Miss.

the inning with a solo home run followed by a grand slam by Will Furniss. With one out in the inning, Reagan Burford hit a two-RBI home run and then Jackson Ross completed the cycle with a two-out, three-RBI shot five batters later.

RUNNING AWAY WITH IT

Ole Miss scored 25 runs against High Point in the series finale, falling just three runs short of the single-game record set in 1989. Their 25 runs were the most scored in one game since March 20, 2019 against Arkansas-Pine Bluff (W, 25-0). It was just the sixth time in the last six seasons that the Rebels have broken the 20-run mark in a game.

They scored 11 runs in just the first inning of play, the most in a single inning since April 26, 2018 against LSU. In total, 15 hitters came to the plate, seven had hits in the inning, five drew walks, and five drove in runs.

WELCOME TO THE SHOW

Eight freshmen made their collegiate debut over the Rebels' opening weekend in Hawaii. Trenton Lyons, Drew Markle and Campbell Smithwick all tallied their first career hits at the plate. Seth Farni and Brayden Randle also saw action as pinch hitters for Ole Miss. On the mound, Patrick Galle, Wes Mendes and Austin Simmons combined for 4.1 innings without surrendering a hit. Mendes struck out four batters in 3.0 innings of work, picking up the save in Saturday's victory over the Rainbow Warriors. Simmons, a standout dual-sport athlete with the Ole Miss football team, pitched a perfect inning, striking out two of the three batters he faced.

ALL-AMERICAN IN THE OUTFIELD

Treyson Hughes was named a 2024 Preseason All-American by the NCBWA last week, making the Third Team in the outfield.

Hughes is a junior transfer who played his first two seasons at Mercer where he played in 115 games for the Bears. The Georgia native boasts a career .352 batting average with 105 total RBI and 127 runs scored over two seasons.

Last season, he hit .387 and set a new single-season runs scored record at Mercer, crossing the plate 74 times in 58 games. Hughes led the Southern Conference in on-base percentage and runs scored, earning 2023 First Team All-SoCon and SoCon All-Tournament team honors.

BIG MAL IS BACK

Josh Mallitz was named to the 2024 Stopper of the Year Watch List, opening the season among the nation's best in the bullpen.

Malllitz returns to the mound this season after sitting out the entirety of the 2023 season recovering from injury.

In 2022, the Florida native was an integral part of the team's national championship run, posting a 1.45 ERA over 31 innings of work. He held opponents to a .171 batting average while racking up 48 strikeouts.

Mallitz made five appearances during the team's postseason run, allowing just one run while striking out 18 over 10.2 innings. In game one of the College World Series Final, Mallitz worked two innings and struck out four Sooners.

THE ROAD TO 1,000

Head coach Mike Bianco comes into the 2024 season needing just 21 wins to reach 1,000 for his career. He has 979 career wins, 879 as head coach of the Rebels and 100 from his time at McNeese State.

TRANSFER TO THE SIP

D1Baseball ranked Ole Miss' 2024 transfer class the No. 7 class in the country and No. 5 in the SEC back in January. Five new Rebels were ranked in the top-70 in the publication's 2024 Impact Transfer rankings including Treyson Hughes (No. 11), Andrew Fischer (No. 17), and Luke Hill (No. 20) who were all ranked in the top 20.

Jackson Ross and Kyler Carmack were also included on

WEEK 4 | VS. MOREHEAD STATE

REBELS IN T	HE SEC/NO	CAA	
TEAM	VALUE	(1)	NCAN
Base on Balls	116	1	1
Doubles	20	12	140
Earned Run Average	4.35	11	69
Hits	116	9	90
Hits Allowed Per Nine Innings	8.02	13	62
Home Runs	25	5	12
Home Runs Per Game	1.79	7	29
Runs	113	7	28
Sacrifice Flies	16	1	1
Scoring	8.1	10	82
Shutouts			
Slugging Percentage	.494	9	61
Stolen Bases	16	5	94
Strikeout-to-Walk Ratio	2.05	14	110
Strikeouts Per Nine Innings	11.2	7	23
WHIP	1.50	13	112
W/L Percentage	.643	13	79
Walks Allowed Per Nine Innings 5	.48 14	18	86
INDIVIDUAL			
J. Ross: Base on Balls	18	1	2
E. Groff: Base on Balls	13	4	41
L. Hill: Base on Balls	13	4	41
J. Ross: Base on Balls Per Game	1.29	1	15
E. Lege: HBP	6	7	36
A. Fischer: Home Runs	5	9	45
J. Ross: Home Runs	5	9	45
J. Ross: OBP%	0.576	3	36
J. Ross : Runs	18	6	32
J. Ross: RBI	20	4	19
E. Lege: Sac Flies	4	1	3
T. Huges: Sac Flies	3	2	14
C. Spencer: Saves	2	3	35

							RANKIN	GS ROUN	IDUP								
	Preseason	1	2	3	4	5	6	7	8	9	10	11	12	13	14	15	Final
Baseball America																	
D1Baseball																	
NCBWA																	
Perfect Game																	
USA Today																	



the list at No. 25 and No. 65 respectfully.

WHAT SOPHOMORE SLUMP?

Ole Miss has five sophomores ranked in D1Baseball's Top-100 2025 MLB Draft Prospects, something that no other program in the country can claim.

JT Quinn leads the way coming in at No. 27, followed by Luke Hill (No. 38), Andrew Fischer (No. 40), Grayson Saunier (No. 57), and Liam Doyle (No. 91).

CONTACT HIGH

Ethan Lege struck out just 16 times in his 181 at bats last season, making him one of the hardest players to strike out in the country. The Rebel infielder only struck out more than once in a game one time (2/24 vs. Maryland) in 51 games and only had eight strikeouts during SEC play.

YOUNG GUNS

220.2 innings (48 percent) of Ole Miss' innings on the mound in 2023 were thrown by freshmen. Seven freshmen pitched at least seven innings and five pitched 25 or more innings. JT Quinn lead the youngsters with 55.1 innings worked, followed by Grayson Saunier who pitched 46.

Both Quinn and Saunier, along with Brayden Jones, Sam Tookoian, and Mason Morris return to the staff this season and will play integral parts on the Rebels' pitching staff.

MISSISSIPPI MADE

Of the 44 players on Ole Miss' roster in 2024, 17 of them hail from the state of Mississippi (38.6 percent). Overall, 16 different states are represented on the roster, ranging from California to New Hampshire.

NEW LOOK SWAYZE

Ole Miss officially announced expansion plans at Oxford-University Stadium that include a new club section, increased entrance to the venue and a plaza to honor the Rebels' first baseball national title team.

The project, which will add approximately 450 premi-

(No Miss

THE LAST

Ole Miss	
Shut out an Opponent	February 18, 2023 vs. Delaware, (W, 10-0, 8 inn.)
Completed a three-game sweep	March 10-12, 2023 vs. Purdue (W, 15-7, 7-6, 6-1)
Swept a Ranked Opponent	May 13-15 2022 at LSU (W, 5-3, 11-1, 8-5)
Scored 15+ Runs	February 25, 2024 vs. High Point (W, 25-2)
Scored 20+ Runs	February 25, 2024 vs. High Point (W, 25-2)
Scored 25+ Runs	February 25, 2024 vs. High Point (W, 25-2)
Scored 9 runs in one inningFe	bruary 25, 2024 vs. High Point (1st inning, 11 runs, W, 25-2)
Scored 10 runs in one inningFe	bruary 25, 2024 vs. High Point (1st inning, 11 runs, W, 25-2)
	June 2, 2019 vs. Jacksonville State (W, 19-4, 20 hits)
Hit 2+ home runs in one inning February 25, 2024 v	rs. High Point (E. Groff, W. Furniss, R. Burford, J. Ross, 1st inning)
Defeated a No. 1 ranked team	April 10, 2021 vs. #1 Arkansas (W, 13-6)
Defeated a Top 5 ranked team	April 7, 2023 vs. #5 Arkansas (W, 7-4)
Defeated a Top 10 ranked team	June 26, 2022 vs. #4 Oklahoma (W, 4-2)
Won a series over a Top 5 ranked team	May 16, 2021 vs. Vanderbilt
Every starter recorded at least one hit, one RBI and one ru	n April 21, 2015 vs. Central Arkansas (W, 18-4)
Had a walk-off victory	
Rallied from a 5-run deficit for a victory	May 2, 2023 vs. Little Rock (Trailed 7-2, Won 12-10)
Rallied in the ninth for a victory	March 25, 2021 at No. 23 Alabama (Trailed 3-1, Won 9-6)

A Rebel

7116961	
Hit two home runs in a game	Andrew Fischer, March 2, 2024 vs. Iowa (2) Nick Fortes, May 2, 2017 vs. ULM (6th inning)
Hit two home runs in the same inning	Nick Fortes, May 2, 2017 vs. ULM (6th inning)
Hit three home runs in a game	Calvin Harris, May 6, 2023 at Missouri (4) Calvin Harris, May 6, 2023 at Missouri
Hit a grand slam	Calvin Harris, May 6, 2023 at Missouri
Teammates hit a grand slam in the same game	Kevin Graham and Tim Elko, March 2, 2022 vs. ULM
Hit a lead-off home run to begin the game	Ethan Groff, February 25, 2024 vs. High Point
Hit a pinch-hit home run	Judd Utermark, February 18, 2023 vs. Delaware
Had five hits in a game	
Had six hits in a game	
Had six RBI in a game	
Had eight RBI in a game	Calvin Harris, May 6, 2023 at Missouri (10)
Had 10 RBI in a game	Calvin Harris, May 6, 2023 at Missouri (10)
Hit back-to-back HRs	Jacob Gonzalez & Kemp Alderman, March 21, 2023 vs. UAPB
Had a walk-off hit/plate appearance	TI McCants, April 30, 2023 vs. Georgia (W. 8-7)
Hit a walk-off HR	
Struck out 10 hitters in a game	
Struck out 10 hitters in his debut	Will Ethridge, Feb. 21, 2017 vs. Arkansas State
Reliever recorded at least 10 strikeouts	Will Ethridge (10), April 12, 2018 vs. Arkansas
Threw a nine-inning complete game	
Threw a perfect game	None
	IcDaniel and Jackson Kimbrell, Feb. 21, 2020 vs. Xavier (W, 13-0)
	Doug Nikhazy, Apr. 17, 2021 at #3 Mississippi State (W, 9-0)
Threw a two-hitter	d, Austin Miller and Cole Baker, Feb. 22, 2020 vs. Xavier (W, 9-0)
	-, · · · · · · · · · · · · · · · · · · ·

WEEK 4 VS. MOREHEAD STATE

REBEL RECOGNITION

KYLER CARMACK

• D1Baseball 2024 Impact Transfer (65)

LIAM DOYLE

- Perfect Game Top-100 Sophomores (84)
- D1 Baseball Top-100 2025 MLB Draft Prospects (91)

HUNTER ELLIOTT

• D1 Baseball Top-200 2024 MLB Draft Prospects (134)

ANDREW FISCHER

- D1Baseball 2024 Impact Transfer (17)
- Perfect Game Top-100 Sophomores (33)
- D1 Baseball Top-100 2025 MLB Draft Prospects (40)

LUKE HILL

- D1Baseball 2024 Impact Transfer (20)
- Perfect Game Top-100 Sophomores (51) • D1 Baseball Top-100 2025 MLB Draft Prospects (38)

- TREYSON HUGHES
- D1Baseball 2024 Impact Transfer (11)
 NCBWA Preseason All-America Third Team
- D1 Baseball Top-200 2024 MLB Draft Prospects (190)

IOSH MALLITZ

• 2024 Stopper of the Year Watch List

WES MENDES

Perfect Game Top-75 Freshmen (25)

JT QUINN

- Perfect Game Top-100 Sophomores (13)
- D1 Baseball Top-100 2025 MLB Draft Prospects (27)

XAVIER RIVAS

• D1 Baseball Top-200 2024 MLB Draft Prospects (196)

JACKSON ROSS

• D1Baseball 2024 Impact Transfer (25)

GRAYSON SAUNIER

- Perfect Game Top-100 Sophomores (44)
- D1 Baseball Top-100 2025 MLB Draft Prospects (57)

CAMPBELL SMITHWICK

• Perfect Game Top-75 Freshmen (18)

um seats, will begin at the conclusion of the upcoming season and will be in place for the 2026 campaign.

The new club will be erected where the current concessions stand is located at the end of the third base line. Club ticket holders will enjoy covered, reserved seats outdoors, and within the club area, can take advantage of a spacious social area, personal lockers, TVs, private restrooms and complimentary food. In addition, the club features 38 feet of drink rails to compliment the chairback seats.

Adjacent to the new stadium gates, the First Champions Plaza will be erected outside the facility along University Place. The exhibit will feature a statue and visuals that celebrate the Rebels' 2022 national championship.

REBS ON THE NATIONAL STAGE

The Rebels are scheduled to appear on SEC Network eight times, ESPNU twice, and ESPN2 once during the 2024 campaign. Ole Miss' first game on national TV will be March 16 as they host South Carolina for game two of their three game series. The Rebels can then be seen on the national stage five times in April and five times in May.

National TV Games March 16 vs. South Carolina (1 p.m. CT) - SEC Network April 4 at Arkansas (6 p.m. CT) - SEC Network

April 12 vs. Mississippi State (7 p.m. CT) - SEC Network

April 13 vs. Mississippi State (7:30 p.m. CT) - ESPN2 April 25 vs. Alabama (6:30 p.m. CT) - ESPNU April 27 vs. Alabama (2 p.m. CT) - SEC Network May 1 vs. Mississippi State (Governor's Cup) (6 p.m. CT) - ESPNU

Week

Week Week

May 4 at Auburn (7 p.m. CT) - SEC Network

May 5 at Auburn (3 p.m. CT) - SEC Network

May 10 vs. Texas A&M (7:30 p.m. CT) - SEC Network May 12 vs. Texas A&M (5 p.m. CT) - SEC Network

SWAYZE CRAZIES

Ole Miss set a new average attendance record at Oxford-University Stadium/Swayze Field last season, averaging 10,095 fans per home game. The Oxford faithful also set a new single-season total attendance record as 323,047 totals fans came through Swayze Field during the 2023 season.

WEEK 4 | VS. MOREHEAD STATE

AROUND THE SEC SEC STANDINGS

(Week 4)

East	SEC	Pct.	Overall	Pct.	Last 10	Streak
Tennessee	0-0	-	13-1	.929	10-0	W12
Georgia	0-0	-	12-1	.923	9-1	W4
Kentucky	0-0	-	12-1	.923	9-1	W8
Vanderbilt	0-0	-	11-3	.786	9-1	W6
South Carolina	0-0	-	10-3	.769	7-3	W2
Florida	0-0	-	8-4	.667	7-3	L1
Missouri	0-0	-	6-6	.500	5-5	W1
West	SEC	Pct.	Overall	Pct.	Last 10	Streak
<mark>West</mark> Texas A&M	SEC 0-0	Pct.	Overall 13-0	Pct.	Last 10 10-0	Streak W13
		Pct. - -				
Texas A&M	0-0	Pct. - - -	13-0	1.000	10-0	W13
Texas A&M Alabama	0-0 0-0	Pct. - - - -	13-0 12-1	1.000 .923	10-0 9-1	W13 W1
Texas A&M Alabama LSU	0-0 0-0 0-0	Pct. - - - -	13-0 12-1 12-1	1.000 .923 .923	10-0 9-1 9-1	W13 W1 W7
Texas A&M Alabama LSU Arkansas	0-0 0-0 0-0 0-0		13-0 12-1 12-1 10-2	1.000 .923 .923 .833	10-0 9-1 9-1 8-2	W13 W1 W7 W6

PLAYER	OF THE	WEEK

	Jiale Aliviu, ucuigia
	Hayden Travinski, LSU
2	Charlie Condon, Georgia
3	Billy Amick Tennessee

	PITCHER OF THE WEEK
Week 1	Carson Myers, Auburn
	AJ Causey, Tennessee
Waal. 2	
Week 2	Hagen Smith, Arkansas
Week 3	Luke Holman, LSU
	Jac Caglianone, Florida
	Jac cagnanone, nonda
	FRESHMAN OF THE WEEK
Week 1	Justin Lebron, Alabama
Week 2	Colin Fisher Arkansas

Week 1	Justin Lebron, Alabama
Week 2	Colin Fisher, Arkansas
	Liam Peterson, Florida
Week 3	Camden Kozeal, Vanderbilt

MISCELLANEOUS STATS

Multiple Hit Games	2	3	4	5+	Total	Multiple RBI Games	2	3	4	5+	Total
20 Jackson Ross	4	2	-	-	6	20 Jackson Ross	2	2	-	1	5
9 Ethan Lege	3	1	-	-	4	35 Will Furniss	1	1	-	1	3
10 Ethan Groff	1	3	-	-	4	3 Andrew Fischer	1	-	1	1	3
1 Treyson Hughes	2	1	-	-	3	10 Ethan Groff	2	1	-	-	3
3 Andrew Fischer	1	2	-	-	3	9 Ethan Lege	3	-	-	-	3
8 Bo Gatlin	2	-	-	-	2	6 Reagan Burford	1	1	-	-	2
35 Will Furniss	1	-	-	-	1	1 Treyson Hughes	2	-	-	-	2
6 Reagan Burford	1	-	-	-	1	8 Bo Gatlin	-	1	-	-	1
12 Campbell Smithwic	1	-	-	-	1	7 Luke Hill	1	-	-	-	1
14 Brayden Randle	1	-	-	-	1	27 Judd Utermark	1	-	-	-	1
34 Eli Berch	-	1	-	-	1	14 Brayden Randle	1	-	-	-	1
TEAM	17	10	0	0	27	TEAM	15	6	1	3	25

Hitting Streaks	Longest	Current
20 Jackson Ross	8	1
3 Andrew Fischer	6	-
14 Brayden Randle	4	-
1 Treyson Hughes	4	4
10 Ethan Groff	4	1
8 Bo Gatlin	3	-
7 Luke Hill	3	1
9 Ethan Lege	3	2
27 Judd Utermark	3	-
35 Will Furniss	3	-
6 Reagan Burford	2	2
24 Trenton Lyons	2	-
12 Campbell Smithwic	2	2
16 Drew Markle	1	-
34 Eli Berch	1	1
4 Seth Farni	1	1

TEAM	15	6 :	1	3
Reached Base Streaks	Longes	t Cu	rrer	nt_
20 Jackson Ross	12		12	
10 Ethan Groff	10		10	
3 Andrew Fischer	9		-	
9 Ethan Lege	9		9	
12 Campbell Smithwic	7		7	
7 Luke Hill	7		7	
27 Judd Utermark	7		7	
35 Will Furniss	6		1	
8 Bo Gatlin	6		-	
14 Brayden Randle	5		5	
1 Treyson Hughes	4		4	
6 Reagan Burford	3		3	
24 Trenton Lyons	2		-	
34 Eli Berch	2		1	
16 Drew Markle	2		2	
4 Seth Farni	1		1	
17 John Kramer	1		-	

OleMiss.

MIKE BIANCO

Ole Miss named Mike Bianco head coach of the Rebel baseball program on June 7, 2000. Since then, Bianco has become the winningest coach in program history, led the Rebels to the only national championship in program history and established Ole Miss as one of the premier programs in college baseball.

In 23 seasons leading the program, Bianco has delivered 18 postseason appearances, including eight Super Regional berths and a pair of trips to the College World Series. He has racked up 879 victories, holding a 879-514-1 (.631) record. Those wins are the most in Rebel baseball history and rank second all-time among coaches in the SEC. He also stands as the winningest and longestactive coach in the SEC among the sports of baseball, men's basketball and football. The Rebels have reached the 30-win plateau in all but one of Bianco's 22 full Rebels don't rebuild under Bianco—they reload.

To become the all-time winningest coach in Ole Miss history, Bianco passed Rebel legend Jake Gibbs with his 486th win on March 9, 2013, against Lipscomb in nonconference action. When his Rebels defeated Texas A&M 13-3 on Friday, April 26, Bianco won his 739th game as the head coach in Oxford, moving him to third all-time in SEC history ahead of South Carolina's Ray Tanner.

A road SEC win at Texas A&M on May 8, 2021 gave Bianco A road SEC win at lexas A&M on May 6, 2U21 gave bianco 900 for his career, including 800 in a Rebel uniform to become one of 16 active head coaches with 900 career victories and one of just two in the SEC alongside LSU's Paul Mainieri and Arkansas' Dave Van Horn. The SEC's winningest active coach joined Ron Polk and Skip Bertman so the only coaches in conference bictory with 800 wins as the only coaches in conference history with 800 wins.

The winning tradition has led to a wealth of success in the nation's strongest baseball conference. Under Bianco, the Rebels have won four SEC Western Division titles, two SEC Tournament titles and one SEC regular-season championship, coming in 2009. Ole Miss captured the SEC Tournament title in 2006 and again in 2018. The Rebels also won the SEC West crown in 2018, becoming just the second in program history to win both a divisional and tournament title in the same season.

National Champion Rebels

In a career that has been filled with memorable seasons, the pinnacle without a doubt came during the 2022 campaign. Once sitting at 7-14 in the SEC and left for dead by fans and media across the country, Bianco's Rebels responded with one of the most miraculous turnarounds in college baseball history to not only right the ship, but finish on top.

Ole Miss finished 7-2 over its last three SEC series, including its first-ever sweep over LSU in Baton Rouge, to bolster its resume and ultimately garner the very last bid into the NCAA Tournament.

Despite Rebel captain Tim Elko's warning of "don't let the Rebs get hot," the college baseball world did just that. Once in the postseason, the Rebels never looked back, cruising through three-straight wins to claim the Coral Gables Regional and topping Southern Miss in the Hattiesburg Super Regional to advance to Omaha for the second time under Bianco.

Even at the College World Series, the Rebels couldn't be cooled down as Ole Miss defeated Auburn and took down Arkansas twice to advance to the championship series against Oklahoma. After Bianco's bunch eased bast the Sooners in game one, an eighth-inning rally sealed the deal, securing the program's first national championship.

Following the triumphant season, the longtime Rebel skipper was tabbed the National Coach of the Year by D1Baseball, USA Baseball, the ABCA, and Collegiate Baseball. It was the second season in which Bianco was named the national coach of the year, receiving the honor from Collegiate Baseball after leading Ole Miss to a 16-1 start to the 2020 season prior to the halting of play due to the COVID-19 pandemic.

MLB Rebs

The excellence on the field has not gone unnoticed over the past 22 seasons under Bianco. The Rebels have seen 126 Major League Baseball draft picks in that time, including a combined 27 in the past five seasons.

At least three Rebels have been selected in each of the past 18 full seasons of the Bianco Era. Prior to Bianco's arrival, Ole Miss eclipsed four draftees just three times.

In the Bianco Era, Rebel pitchers have accounted for 71 selections in the MLB Draft, including three first-rounders. Drew Pomeranz was selected fifth overall in 2010, becoming the highest-selected Rebel ever, part of a class becoming the highest-selected Kebel ever, part of a class that featured five Ole Miss pitchers taken in the top 100 picks. Ryan Rolison joined Pomeranz as a first-round selection in 2018 when he was taken 22nd overall by the Colorado Rockies. Gunnar Hoglund became the third Rebel pitcher coached by Bianco selected in the first round, earning the No. 19 pick from the Toronto Blue Jays.

Bianco has also tutored 19 catchers who have gone on to sign professional contracts. In 2018 and 2019, three Rebels were drafted as catchers in the top six rounds. Nick Fortes signed with the Miami Marlins after they chose him in the fourth round in 2018, while Thomas Dillard (5th Round - Milwaukee Brewers) and Cooper Johnson (6th Round - Detroit Tigers) were quickly taken off the board in 2019. Hayden Dunhurst added to the recent run of Rebel backstops drafted highly in 2022, being selected in the sixth round by the Kansas City Royals.

In his 28 years as either an assistant or head coach at Northwestern State, LSU, McNeese State and Ole Miss, Bianco has coached 166 players who have gone on to sign professional contracts. Among those 166 players, 32 have made Major League rosters, including 21 Rebels in the past 22 seasons.

TJ. Beam (New York Yankees) was the first player from the Bianco Era to be called up in 2006, followed by Seth Smith (Colorado) in 2007 and Matt Tolbert (Minnesota) in 2008. Chris Coghlan (Florida) was named the 2009 National League Rookie of the Year, while Matt Maloney (Cincinnal) made his MLB debut that same season. Alex Presley (Pittsburgh) became the sixth Bianco-coached Rebel to get the call to the majors in 2010.

Right-hander Lance Lynn (St. Louis), shortstop Zack Cozart (Cincinnati) and left-hander Drew Pomeranz Cozart (Cincinnati) and left-hander' Drew Pomeranz (Colorado) became the next crop of player to make their Major League debuts, getting the call to the big leagues in 2011. Those call ups gave the Rebels eight players active in the Majors in the 2011 season, the second most of any Southeastern Conference team that season. Seven players appeared on Major League rosters in the 2013 season, including the call up of right-hander Phillip Irwin (Pittsburgh) that year. Right-hander Aaron Barrett (Washington) made his Major League debut on March 31, 2014.

Matt Tracy was called up to the big leagues by the New York Yankees, April 11, 2015, and made his debut later that day Just over one month later, another former Rebel pitcher made his Major League debut as David Goforth began pitching out of the bullpen for the Milwaukee Brewers. In 2016, Mike Mayers (St. Louis) became the 14th Bianco-coached Rebel to see his big league dream come true, earning a start for the Cardinals against the Los Angeles Dodgers on Sunday Night Baseball

Johnny Bench Award winner Stuart Turner saw his dream



TOSTION	
HOME TOWN	SEMINOLE, FLA.
ALMA MATER	LSU, 1989
CAREER RECORD	988-590-1 (26 SEASONS)
OLE MISS RECORD	888-519-1 (23 SEASONS)

come true when he made the Cincinnati Reds roster to start the 2017 season. Less than a month into the season, the Oakland Athletics called up Bobby Wahl as the next Rebel to make his MLB debut. Braxton Lee earned MLB Reb when he earned a spot on the 2018 Opening Day roster for the Miami Marlins. Two more Rebels added Ellis (Kansas City) and Jacob Waguespack (Toronto) toed the rubber in the bigs and former backstop Nick Fortes reached the majors in 2021, clobbering a home run in his debut with the Marlins. Chad Smith became the latest Rebel to make it to the "big leagues" in 2022, debuting for the Colorado Rockies.

Award-Winning Rebels On the field, Bianco has established a tradition of developing some of the nation's top players, as the Rebels have seen a combined 92 selections to All-America and Freshman All-America teams over the past 22 seasons.

Three Rebels received All-American nods during Ole Miss' national championship campaign in 2022. College World Series Most Outstanding Player Dylan DeLucia was named a Third Team All-American by Baseball America, while three-time Rebel captain Tim Elko landed on the NCBWA's Third Team All America anuad Deakin buttor hunter Elliot Third Team All-America squad. Rookie hurler Hunter Elliott received three different Freshman All-American designations, receiving plaudits from Collegiate Baseball, Perfect Game and D1Baseball.

During the 2021 campaign, Doug Nikhazy became the



program's fourth two-time All-American and its third unanimous All-American. Taylor Broadway and Jacob Gonzalez joined Nikhazy on the All-American teams, Gonzalez being just the second true freshman in program history, alongside Stephen Head, to be named an All-American. Gonzalez was also tabbed as a freshman All-American along with TJ McCants, giving Ole Miss two or more Freshman All-Americans for six consecutive seasons, a total of 14 in that span a total of 14 in that span.

Ole Miss also became the first school to produce two different finalists for the Johnny Bench Award in consecutive seasons when Stuart Turner and Will Allen were named as finalists in 2013 and 2014, respectively. Turner claimed the award in 2013, becoming the first catcher in program history to be tabbed as the national catcher of the year. Nick Fortes and Hayden Dunhurst carried on the tradition in 2018 and 2021, earning Johnny Bench Award semifinalist nods.

Grae Kessinger added to the award-winning tradition in 2019. The Rebel legacy was named the Brooks Wallace Award Winner, given annually to the nation's top shortstop, becoming the first player in program history to win the award.

Another Rebel shortstop made history in 2021 when Jacob Gonzalez became the program's first National Freshman of the Year, bestowed by D1Baseball.

The Rebels have totaled 73 All-SEC nods under Bianco. Most recently, Gonzalez was the shortstop selection on the All-SEC First Team, while Elko's final collegiate season landed him on the All-SEC Second Team. Giving opposing hitters problems from the left side all season long, Hunter Elliott earned a Freshman All-SEC nod.

Bianco's Rebels have brought home a number of awards from the league office as well, including Stephen Head's SEC Player of the Year laurel in 2004, Drew Pomeranz earning SEC Pitcher of the Year honors in 2010 and the Rebels' trio of SEC Freshman of the Year winners: Seth Smith in 2002, Head in 2003 and Jordan Henry in 2007. In 2021, Tim Elko became the program's first SEC Scholar-Athlete of the Year.

Bianco has also coached five C Spire Ferriss Trophy winners, given annually to the best college baseball player in Mississippi. Head won it in 2004, followed by Brian Pettway in 2005, Scott Bittle in 2008, Pomeranz in 2010 and Auston Bousfield in 2014.

The Rebels have also celebrated great academic success under Bianco. Five of his Rebels have been named CoSIDA Academic All-District. The SEC's First-Year Academic Honor Roll has included 93 Bianco-coached Rebels, while 251 student-athletes have been selected to the SEC Academic Honor Roll.

National Treasure

Bianco's on-field accomplishments have been recognized nationally, as the Rebel skipper was tapped as the manager of the USA Collegiate National Team before the start of the 2022 season. Under Bianco, the boys in Red, White and Blue earned the Bronze Medal at Honkbalweek in Haarlem, Netherlands.

Three Rebel players joined Bianco on the Collegiate National Team, with Jacob Gonzalez and Hunter Elliott making the travel squad that competed in The Netherlands and Mason Nichols earning a spot on the initial Collegiate National Team training camp roster that competed in the Stars vs. Stripes intrasquad series in North Carolina.

Ole Miss has a strong history with Team USA. 12 Rebels have competed internationally for USA Baseball in the Bianco Era. Seth Smith and Stephen Head both competed for the 2003 edition of the Collegiate National Team. Zack Cozart made the national squad in 2006, and Cody Satterwhite and Lance Lynn kept that going in 2007.

Drew Pomeranz became the sixth Rebel to sport the American flag uniform in 2009, followed by Bobby Wahl in 2012 and Dallas Woolfolk in 2017. Parker Caracci carried on the tradition in 2018, earning a spot on the Team USA roster, where he posted a perfect 0.00 ERA with two saves and opposing batting average of .094 in 9.2 innings of work. Doug Nikhazy made it three straight seasons with a Rebel arm wearing the Stars and Stripes, earning a spot on the 24-man roster for the 2019 summer.

Top Recruiter

Not only have fans and the media covering college baseball noticed Ole Miss' resurgence under Bianco, some of the top talent in the country is also taking a close look at the Rebels.

Seventeen of Bianco's 22 recruiting classes at Ole Miss have garnered top-20 national rankings, including 10 that have placed in the top-10. His first recruiting class was rated as one of the nation's 10 best by both Collegiate Baseball and Baseball America, including a No. 6 ranking by Collegiate Baseball.

The 2003 recruiting class was ranked No. 10 by Collegiate Baseball, while the 2011 class was ranked third nationally by Collegiate Baseball and fifth by Baseball America. It marked the first top-5 recruiting class for Bianco at Ole Miss. In the fall of 2016, Rebel Baseball earned the No. 1 ranking in national recruiting rankings by both Baseball America and D1Baseball.com. The top ranking was the first No. 1 recruiting class in the history of not only the baseball program but all of Ole Miss athletics.

Just when that 2016 class cycled through, the Rebels reloaded with another elite class. The 2019 Ole Miss class ranked No. 2 in the nation, highlighted by four prospects who were taken in the MLB Draft but chose instead to play in Oxford. The 2019 group included four of Perfect Game's top 50 prospects—the only class in the country of its kind. Bianco brought in another top-five class in 2022 with Perfect Game's No. 4 ranked recruiting class.

Foundation of Success

Bianco's winning ways can be traced back to his playing days. After spending two seasons at Indian River (Fla.) Community College, he played two seasons for Skip Bertman at perennial national-power LSU in 1988 and 1989. He was the starting catcher and team captain for the Tigers' 1989 team that finished third at the College World Series in Omaha, Nebraska. He homered in LSU's 6-3 win over Miami (Fla.) in the 1989 CWS to help advance the Tigers to the semifinals.

While working behind the plate for LSU, Bianco caught major league pitchers Ben McDonald, Russ Springer, Curtis Leskanic, John O'Donoghue, Chad Ogea and Paul Byrd.

His time behind the plate as a player would later benefit him as he served as LSU's pitching coach during three World Series championship teams in the 1990s. Bianco also worked with the pitchers during his three years as head coach at McNeese State, and continues to serve in that same capacity with the Rebels.

Omaha Experience Following his playing career, he joined Jim Wells' (former head coach at Alabama) coaching staff at Northwestern State, where he served two seasons from 1991-1992 as a graduate assistant. He helped coach Northwestern State to a 1991 Southland Conference (SLC) championship and an appearance in the 1991 NCAA South I Regional.

He then returned to Baton Rouge where he joined Bertman's staff at LSU. In five seasons at LSU (1993-1997), the Tigers advanced to the College World Series four times and claimed three national championships. LSU also won three Southeastern Conference crowns and two SEC Tournament titles in that five-year span.

After the Tigers' 1997 College World Series title run, Bianco was named the head coach at McNeese State in July of that year.

Bianco Earns Head Coaching Experience

After seven seasons as an assistant at Northwestern (La.) State and LSU, Bianco received his first head coaching opportunity, taking over the reins of McNeese State.

He quickly displayed his abilities to develop a competitive program. In his first season with the Cowboys in 1998, he engineered an 11-game improvement from 1997, posting a 30-26 record - the first of three 30-win seasons. The

OleMiss -

1998 season also saw the Cowboys rise to third in the conference standings and qualify for the SLC Tournament.

Following a 31-25 campaign in 1999, Bianco's 2000 team produced one of the most successful seasons in McNeese State history. The Cowboys finished 39-20, including winning a school-record 20 SLC games en route to claiming their first conference title since 1988, and making their third-ever appearance in the NCAA Regionals. In recognition, Bianco was named the SLC's Coach of the Year

Bianco's 2000 McNeese State team raked in the individual postseason awards. Four Cowboys were named to the SLC's first team, including the conference's Hitter and Newcomer of the Year in Chris Williamson, and the SLC's Pitcher of the Year in Chris Howay.

Power hitting was the Cowboys' trademark under Bianco, as they hit 212 home runs in his three seasons, including a school-record 81 in 1999. His 2000 team batted .305 and set a new school standard for hits in a season with 600.

Personal Background

Bianco, 55, was born May 3, 1967, and is a native of Seminole, Florida. He is married to the former Camille Marguette, and the couple has five children: sons, Michael, Benjamin, Andrew and Samuel, and one daughter, Catherine.

Bianco was inducted into the Indian River Community College Hall of Fame in 2003. He was also named to the All-Alex Box Omaha Era Team by LSU in 2008. In 2010, Bianco was inducted into the Seminole High School Hall of Fame.

	YEAR-	BY-YEAR	RECORD	
Year 1998 1999 2000	School McNeese State McNeese State McNeese State	W-L 30-26 31-25 39-20	Conf.	NCAA Regional
2001 2002 2003 2004	Ole Miss Ole Miss Ole Miss Ole Miss	39-23-1 37-19 35-27 39-21	17-13 14-16 17-13 18-12	Regional Regional Regional
2005 2006 2007 2008	Ole Miss Ole Miss Ole Miss Ole Miss	48-20 44-22 40-25 39-26	18-12 17-13 16-14 15-15	Super Regional Super Regional Super Regional Regional
2009 2010 2011 2012	Ole Miss Ole Miss Ole Miss Ole Miss	44-20 39-24 30-25 37-26	20-10 16-14 13-17 14-16	Super Regional Regional Regional
2013 2014 2015 2016 2017	Ole Miss Ole Miss Ole Miss Ole Miss Ole Miss	38-24 48-21 30-28 43-19 32-25	15-15 19-11 15-14 18-12 14-16	Regional CWS Regional Regional
2017 2018 2019 2020 2021	Ole Miss Ole Miss Ole Miss Ole Miss Ole Miss	48-17 41-27 16-1 44-20	18-12 16-14 0-0 18-12	 Regional Super Regional N/A Super Regional
2022 2023 2024 Total	Ole Miss Ole Miss Ole Miss 26 Seasons	42-23 25-29 9-5 988-590-1	14-16 6-24 0-0	National Champ





										Πυ	ипеэ	GANEEN	1 STAT	ა											
Year	Avg.	GP	GS	AB	R	H	2B	3 B	HR	RBI	TB	SLG%	BB	HBP	SO	GDP	0B%	SF	SH	SB	ATT	PO	Α	EF	FLD%
2022	.317	57	57	224	53	71	12	2	14	53	129	.576	28	5	44	3	.403	1	2	5	5	95	3	4	.961
2023	.387	58	58	222	74	86	15	0	11	52	134	.604	47	7	35	5	.504	2	1	9	11	133	5	1	.993
2024	.256	12	10	39	7	10	1	0	0	6	11	.282	4	1	9	0	.319	3	0	0	1	19	2	1	.955
TOTAL	.344	127	125	485	134	167	28	2	25	111	274	.565	79	13	88	8	.444	6	3	14	17	247	10	6	.977




2 RII JR		PEARL, MI			PREP
SEAS	SON HIGHS			CAR	EER HIGHS
N ID (Charth) E O and Manual i	(2)(2)(2)(1)		N ID //		(2)(2)(2)(2)

- IP (Start): 5.0, vs. Memphis (3/6/24)
- ▶ IP (Relief): 3.2, vs. High Point (2/23/24)
- Strikeouts: 6, vs. Memphis (3/6/24)
- ER Allowed: 3, at Hawaii (2/18/24)
- Runs Allowed: 5, at Hawaii (2/18/24)
- Walks: 2, 2x, MR vs. Missouri State (2/28/24)
- ▶ Hits Allowed: 6, vs. Memphis (3/6/24)

- ▶ IP (Start): 5.0, vs. Memphis (3/6/24)
- ▶ IP (Relief): 3.2, vs. High Point (2/23/24)
- Strikeouts: 6, vs. Memphis (3/6/24)
- ▶ ER Allowed: 3, 2x, MR at Hawaii (2/18/24)
- ▶ Runs Allowed: 5, at Hawaii (2/18/24)
- Walks: 3, vs. Southern Miss (4/5/22)
- ▶ Hits Allowed: 6, vs. Memphis (3/6/24)

										MAD	DOX'S	CARE	ER STAT	ſS											
Year	ERA	W	L	Арр	GS	CG	SHO	CBO	SV	IP	Η	R	ER	BB	SO	2 B	3 B	HR	BF	B/Avg	WP	HBP	BK	SFA	SHA
2022	5.24	2	1	14	0	0	0	0	0	22.1	26	13	13	9	16	7	1	1	101	.289	2	2	0	0	0
2023	39.00	0	0	5	0	0	0	0	0	3.0	12	14	13	4	3	1	1	2	26	.571	1	1	0	0	0
2024	5.27	1	1	4	3	0	0	0	0	13.2	16	11	8	6	13	2	0	0	66	.286	1	4	0	0	0
TOTAL	7.85	3	2	23	3	0	0	0	0	39.0	54	38	34	19	32	10	2	3	193	.323	4	7	0	0	0



ANDREW FSCHER So IF MANASQUAN, N.J. DUKE

SEASON HIGHS


- Runs: 4, vs. High Point (2/25/24)
- Hits: 3, 2x, MR vs. Iowa (3/2/24)
- Home Runs: 2, vs. Iowa (3/2/24)
- ▶ **RBI**: 5, vs. Iowa (3/2/24)
- Walks: 4, at Hawaii (2/16/24)
 Stolen Bases: 1 vs. Little Bod
- Stolen Bases: 1, vs. Little Rock (2/27/24)
- Assists: 3, vs. Iowa (3/3/24)

CAREER HIGHS

- Runs: 4, vs. High Point (2/25/24)
- ▶ Hits: 3, 3x, MR vs. High Point (2/25/24)
- Home Runs: 2, 2x, MR vs. Iowa (3/2/24)
- ▶ **RBI**: 5, vs. lowa (3/2/24)
- ▶ Walks: 4, at Hawaii (2/16/24)
- Stolen Bases: 1, 2x, MR vs. Little Rock (2/27/24)
- Assists: 5, at North Carolina (3/24/23)

									FIS	CHER'S	S CAREE	R STA	rs											
Year	Avg. GP	GS	AB	R	H	2 B	3 B	HR	RBI	TB	SLG%	BB	HBP	SO	GDP	0B %	SF	SH	SB	ATT	PO	A	E	FLD%
2023	.289 47	47	173	38	50	12	4	11	33	103	.595	29	5	53	2	.404	1	0	1	1	20	27	1	.979
2024	.261 13	13	46	13	12	2	1	5	14	31	.674	12	2	11	3	.426	1	0	1	1	10	15	3	.893
TOTAL	.283 60	60	219	51	62	14	5	16	47	134	.612	41	7	64	5	.409	2	0	2	2	30	42	4	.947






FR OF	GULFPORT, MI	SS.	ST. STANISLAUS
SEASON HIG	GHS		CAREER HIGHS
 Runs: Hits: 1, vs. High Point (2/25/24) Home Runs: 			 1, vs. High Point (2/25/24) • Runs:

- Stolen Bases: --
- Assists: --

- ▶ RBI: --
- Walks: --
- Stolen Bases: --
- Assists: --

										FA	RNI'S	CAREER	STAT	S										
Year	Avg.	GP	GS	AB	R	H	2B	3 B	HR	RBI	TB	SLG%	BB	HBP	SO	GDP	0B%	SF	SH	SB	ATT	PO	A	E FLD%
2024	.250	4	0	4	0	1	0	1	0	0	3	.750	0	0	2	0	.250	0	0	0	0	1	0	0 1.000
TOTAL	.250	4	0	4	0	1	0	1	0	0	3	.750	0	0	2	0	.250	0	0	0	0	1	0	0 1.000



6 REAGAN BU	RFORD
SR IF GERMANTOWN, TE	
SEASON HIGHS	CAREER HIGHS
▶ Runs: 3, vs. High Point (2/25/24)	▶ Runs: 3, 3x, MR vs. High Point (2/25/24)

- Hits: 2, vs. Little Rock (2/27/24)
- Home Runs: 1, 3x, MR vs. Memphis (3/6/24)
- **RBI:** 3, vs. Little Rock (2/27/24)
- Walks: 2, 2x, MR vs. Little Rock (2/27/24)
- Stolen Bases: --
- Assists: 3, 2x, MR vs. Memphis (3/6/24)

- ▶ Hits: 3, 2x, MR vs. Memphis (3/23/22)
- ▶ Home Runs: 1, 7x, MR vs. Memphis (3/6/24)
- ▶ **RBI**: 3, 4x, MR vs. Little Rock (2/27/24)
- Walks: 2, 4x, MR vs. Little Rock (2/27/24)
- Stolen Bases: 1, 3x, MR at Texas A&M (4/1/23)
- Assists: 4, vs. Alabama (4/10/22)

										BURI	FORD'	S CAREE	R STA	TS										
Year	Avg.	GP	GS	AB	R	H	2B	3B	HR	RBI	TB	SLG%	BB	HBP	SO	GDP	0B%	SF	SH	SB	ATT	PO	A	E FLD%
2022	.260	38	30	104	24	27	8	0	3	19	44	.423	11	1	30	3	.322	5	0	2	3	21	33	11 .831
2023	.180	32	14	50	10	9	3	0	1	7	15	.300	6	1	20	1	.276	1	1	2	3	3	8	0 1.000
2024	.214	11	10	28	6	6	1	0	3	9	16	.571	9	1	7	2	.421	0	0	0	0	5	13	2.900
TOTAL	.231	81	54	182	40	42	12	0	7	35	75	.412	26	3	57	6	.327	6	1	4	6	29	54	13 .868



UKE HIL SO IF BATON ROUGE, LA. ARIZONA STATE **SEASON HIGHS CAREER HIGHS**

- ▶ Runs: 1, 6x, MR vs. Iowa (3/3/24)
- ▶ Hits: 1, 5x, MR vs. Little Rock (2/27/24)
- ▶ Home Runs: 1, vs. High Point (2/24/24)
- ▶ RBI: 2, vs. High Point (2/24/24)
- Walks: 2, 4x, MR vs. Little Rock (2/27/24
- Stolen Bases: 2, vs. lowa (3/3/24)
- Assists: 5, vs. Little Rock (2/27/24

- Runs: 4, vs. UC Davis (3/12/23)
- Hits: 3, 4x, MR vs. Washington State (4/6/23)
- ▶ Home Runs: 1, 7x, MR vs. High Point (2/24/24)
- ▶ **RBI**: 5, at Grand Canyon (4/11/23)
- ▶ Walks: 3, at Washington (4/14/23)
- ▶ Stolen Bases: 2, vs. Iowa (3/2/24)
- Assists: 7, at Oregon (4/30/23)

									H	ILL'S C	AREER	STATS												
Year	Avg. GP	GS	AB	R	H	2 B	3 B	HR	RBI	TB	SLG%	BB	HBP	SO	GDP	0B%	SF	SH	SB	ATT	PO	Α	EF	LD%
2023	.314 54	54	204	43	64	11	0	6	42	93	.456	23	4	42	3	.389	3	1	3	5	78	148	15	.938
2024	.136 13	13	44	6	6	1	0	1	6	10	.227	13	1	8	0	.339	1	0	3	3	14	23	1	.974
TOTAL	.282 67	67	248	49	70	12	0	7	48	103	.415	36	5	50	3	.379	4	1	6	8	92	171	16	.943




WEEK 4 | VS. MOREHEAD STATE

OLEMISSSPORTS.COM



										uΑ	LIN 3	CAREER	(21AI	3											
Year	Avg.	GP	GS	AB	R	H	2 B	3B	HR	RBI	TB	SLG%	BB	HBP	SO	GDP	0B%	SF	SH	SB	ATT	PO	A	E	FLD%
2023	.250	8	3	12	4	3	2	0	0	2	5	.417	0	3	3	1	.400	0	0	0	0	0	0	0	.000
2024	.417	8	4	12	3	5	1	0	1	5	9	.750	2	2	2	0	.529	1	0	1	1	0	0	0	.000
TOTAL	.333	16	7	24	7	8	3	0	1	7	14	.583	2	5	5	1	.469	1	0	1	1	0	0	0	.000



9 ETHAN	EGE		
SR IF	ABBEVILLE	, LA.	DELGADO CC
SEASON HIGHS			CAREER HIGHS
• Runs: 2 2x MR vs High Point (2/24/2	4)	► Runs ¹	3 2x MR vs Maryland (2/25/23

- Hits: 3, at Hawaii (2/16/24)
- Home Runs: 1 vs. Memphis (3/6/2024)
- RBI: 2, 3x, MR vs. Memphis (3/6/2024)
- ▶ Walks: 2, vs. Little Rock (2/27/24)
- Stolen Bases: 1 vs. Missouri State (2/28/2024)
- Assists: 4, at Hawaii (2/17/24)

- Hits: 3, 3x, MR at Hawaii (2/16/24)
- ▶ Home Runs: 1, 3x, MR vs. Memphis (3/6/2024)
- RBI: 4, 2x, MR vs. Arkansas (4/7/23)
- Walks: 2, 2x, MR vs. Little Rock (2/27/24)
- Stolen Bases: 1, 4x, MR vs. Missouri State (2/28/2024)
- Assists: 4, 4x, MR at Hawaii (2/17/24)

									LE	GE'S	CAREER	STATS	1											
Year	Avg. GP	GS	AB	R	Η	2 B	3 B	HR	RBI	TB	SLG%	BB	HBP	SO	GDP	0B%	SF	SH	SB	ATT	PO	Α	Ε	FLD%
2023	.243 51	49	181	30	44	10	1	3	20	65	.359	12	14	16	4	.332	4	0	3	4	35	76	9	.925
2024	.375 13	13	42	15	15	5	0	2	12	26	.619	9	6	3	3	.492	4	0	1	1	14	4	0	1.000
TOTAL	.265 64	62	223	45	59	15	1	5	32	91	.408	21	20	19	7	.368	8	0	4	5	49	80	9	.933



10 ETHAN GROFF SR OF ORLANDO, FLA. TULANE SEASON HIGHS

- ▶ Runs: 4, vs. High Point (2/25/24)
- ▶ Hits: 3, 3x, MR vs. Little Rock (2/27/24)
- Home Runs: 1, 3x, MR vs. Memphis (3/6/2024)
- RBI: 3, at Hawaii (2/16/24)

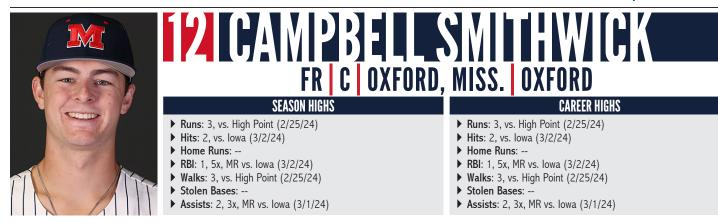
- Walks: 2, vs. High Point (2/23/24)
 - Stolen Bases: 2, 2x, MR vs. Missouri State (2/28/24)
- Assists: 1, vs. Little Rock (2/27/24)

CAREER HIGHS

- Runs: 5, 2x, MR at Southern University (4/6/22)
- Hits: 5, vs. Southeastern (3/1/22)
- Home Runs: 1, 22x, MR vs. High Point (2/25/24)
- **RBI**: 4, 5x, MR vs. Nebraska (3/5/23) •
- Walks: 3, 2x, MR vs. Purdue (3/10/23)
- Stolen Bases: 2, 4x, MR vs. Missouri State (2/28/24)
- Assists: 1, 8x, MR vs. Little Rock (2/27/24)

										GR	OFF'S	CAREER	STAT	S											
Year	Avg.	GP	GS	AB	R	Н	2 B	3 B	HR	RBI	TB	SLG%	BB	HBP	SO	GDP	0B%	SF	SH	SB	ATT	PO	Α	E	FLD%
2020	.250	13	8	36	5	9	2	1	1	8	16	.444	1	0	10	1	.263	1	0	0	0	15	0	0	1.000
2021	.190	48	40	147	30	28	6	0	5	17	49	.333	15	10	37	4	.306	1	3	7	11	79	2	2	.976
2022	.404	41	39	151	49	61	15	2	9	35	107	.709	24	8	26	1	.503	2	1	7	12	72	4	1	.987
2023	.272	53	53	206	47	56	12	1	6	42	88	.427	29	9	36	4	.379	4	0	16	19	134	1	1	.993
2024	.314	14	14	51	15	16	2	0	3	9	27	.529	13	1	10	0	.448	2	2	5	6	27	1	0	1.000
TOTAL	.288	169	154	591	146	170	37	4	24	111	287	.486	82	28	119	10	.394	10	6	35	47	327	8	4	.988





									SMITH	IWICI	K'S CARE	ER ST	ATS											
Year	Avg. GP	GS	AB	R	H	2 B	3 B	HR	RBI	TB	SLG%	BB	HBP	SO	GDP	0B%	SF	SH	SB	ATT	PO	A	E	FLD%
2024	.172 11	10	29	5	5	2	0	0	5	7	.241	12	3	12	0	.444	1	0	0	0	105	7	2	.982
TOTAL	.172 11	10	29	5	5	2	0	0	5	7	.241	12	3	12	0	.444	1	0	0	0	105	7	2	.982



13 K			I CAR		ACK
<u></u>	Ō	RHP	CABOT, AR	K.	ARKANSAS STATE
	SEA	SON HIGHS			CAREER HIGHS
▶ IP (Start):				▶	P (Start) : 6.1, 2x MR vs. Troy (4/8/23)

- ▶ IP (Relief): 1.1, vs. lowa (3/3/24) Strikeouts: 2, vs. lowa (3/3/24)
- ER Allowed: 3, at Hawaii (2/18/24)
- Runs Allowed: 3, at Hawaii (2/18/24)
- Walks: 4, at Hawaii (2/18/24)
- Hits Allowed: 1, 2x, MR vs. Iowa (3/3/24)

- IP (Relief): 2.2, vs. Eastern Illinois (3/11/23)
- Strikeouts: 7, vs. Old Dominion (5/6/23) ER Allowed: 5, at App State (5/13/23)
- Runs Allowed: 5, 2x, MR at App State (5/13/23)
- ▶ Walks: 6, at Georgia State (4/15/23)
- ▶ Hits Allowed: 8, vs. Old Dominion (5/6/23)

										CARN	IACK'	S CARE	ER STA	TS											
Year	ERA	W	L	Арр	GS	CG	SHO	CBO	SV	IP	Η	R	ER	BB	SO	2 B	3 B	HR	BF	B/Avg	WP	HBP	BK	SFA	SHA
2023	3.23	5	3	16	12	0	0	0	0	69.2	63	37	25	37	60	9	1	5	309	-	7	7	1	4	1
2024	13.50	0	0	2	0	0	0	0	0	2.0	2	3	3	4	2	0	0	0	12	.250	0	0	0	0	0
TOTAL	3.52	5	3	18	12	0	0	0	0	71.2	65	40	28	41	62	9	1	5	321	.333	7	7	1	4	1



14 BRAYDEN RANDLE FR IF ROCKWALL, TEXAS ROCKWALL **SEASON HIGHS CAREER HIGHS**

- Runs: 3, vs. Missouri State (2/28/24) ▶ Hits: 2, vs. Missouri State (2/28/24)
- Home Runs: --
- ▶ **RBI**: 2, vs. lowa (3/2/24) Walks: 1, 4x, MR vs. Iowa (3/2/24)
- Stolen Bases: --
- Assists: 11, vs. High Point (2/23/24)

- Runs: 3, vs. Missouri State (2/28/24) ▶ Hits: 2, vs. Missouri State (2/28/24)
- Home Runs: --
- ▶ RBI: 2, vs. lowa (3/2/24) Walks: 1, 4x, MR vs. lowa (3/2/24)
- Stolen Bases: --
- Assists: 11, vs. High Point (2/23/24)

										RAN	IDLE'	S CAREE	R STAT	rs											
Year	Avg.	GP	GS	AB	R	Н	2 B	3 B	HR	RBI	TB	SLG%	BB	HBP	SO	GDP	0B%	SF	SH	SB	ATT	PO	Α	E	FLD%
2024	.263	9	4	19	5	5	1	1	0	4	8	.421	4	5	3	0	.500	0	0	0	0	8	16	2	.923
TOTAL	.263	9	4	19	5	5	1	1	0	4	8	.421	4	5	3	0	.500	0	0	0	0	8	16	2	.923



WEEK 4 | VS. MOREHEAD STATE

OLEMISSSPORTS.COM



FR | IF/OF | KATY, TEXAS | TOMPKINS

- Runs: 2, vs. Missouri State (2/28/24)
- Hits: 1, at Hawaii (2/16/24)
- Home Runs: --
- ▶ RBI: --
- Walks: 1, 2x, MR vs. Missouri State (2/28/24)
- Stolen Bases: 1, vs. Missouri State (2/28/24)
- Assists: --

										MAR	RKLE'	S CAREE	R STA	TS											
Year	Avg.	GP	GS	AB	R	Н	2 B	3 B	HR	RBI	TB	SLG%	BB	HBP	SO	GDP	0B%	SF	SH	SB	ATT	PO	A	E	FLD%
2024	.500	7	0	2	2	1	0	0	0	0	1	.500	2	0	0	0	.750	0	0	1	1	0	0	0	.000
TOTAL	.500	7	0	2	2	1	0	0	0	0	1	.500	2	0	0	0	.750	0	0	1	1	0	0	0	.000



17 JOHN	KRAMI	R	
	WILDWOOD,		LAFAYETTE
SEASON HIGHS			CAREER HIGHS
Runs:		Runs: 1. 4	4x, MR vs. Delaware (2/18/23

- Hits: --
- Home Runs: --
- **RBI**: 1, vs. lowa (3/1/24)
- Walks: 1, vs. lowa (3/1/24)
- Stolen Bases: --
- Assists: --

- ▶ Hits: 1, 5x, MR vs. Memphis (4/11/23)
- ▶ Home Runs: 1, 2x, MR vs. SEMO (4/19/22)
- RBI: 1, 4x, MR vs. Iowa (3/1/24)
- Walks: 1, 6x, MR vs. Iowa (3/1/24)
- Stolen Bases: --
- Assists: --

										KRA	MER'	S CAREE	R STA	ſS										
Year	Avg. G	iΡ	GS	AB	R	H	2B	3B	HR	RBI	TB	SLG%	BB	HBP	SO	GDP	OB%	SF	SH	SB	ATT	PO	Α	E FLD%
2022	.214 1	12	2	14	3	3	0	0	2	2	9	.643	3	1	6	0	.389	0	0	0	0	0	0	0 1.000
2023	.265 2	24	14	49	8	13	2	0	2	8	21	.429	12	1	9	0	.419	0	0	0	0	8	2	0 1.000
2024	.000	6	1	5	0	0	0	0	0	1	0	.000	1	0	4	0	.167	0	0	0	0	0	0	0 .000
TOTAL	.235 4	12	17	68	11	16	2	0	4	11	30	.441	16	2	19	0	.395	0	0	0	0	8	2	0 1.000



MITCH MURREL SR RHP OCEAN SPRINGS, MISS. OCEAN SPRINGS **SEASON HIGHS CAREER HIGHS**

- ▶ IP (Start): --
- ▶ IP (Relief): 2.0, vs. Little Rock (2/27/24)
- Strikeouts: 2, vs. Little Rock (2/27/24)
- ER Allowed: 2, at Hawaii (2/17/24)
- Runs Allowed: 2, at Hawaii (2/17/24)
- Walks: --
- Hits Allowed: 3, at Hawaii (2/17/24) Þ

- IP (Start): --
- ▶ IP (Relief): 2.1, vs. Maryland (2/26/23)
- Strikeouts: 4, at Vanderbilt (3/16/23)
- ▶ ER Allowed: 3, vs. Arkansas State (5/4/21)
- ▶ Runs Allowed: 5, at Texas A&M (3/31/23)
- Walks: 2, 5x, MR vs. Arkansas (4/7/23)
- ▶ Hits Allowed: 4, at Texas A&M (3/31/23)

										MUR	RELL'S	S CARE	ER STA	TS											
Year	ERA	W	L	Арр	GS	CG	SHO	CBO	SV	IP	H	R	ER	BB	SO	2 B	3 B	HR	BF	B/Avg	WP	HBP	BK	SFA	SHA
2020	0.00	0	0	1	0	0	0	0	0	1.0	1	0	0	0	1	0	0	0	5	.250	0	1	0	0	0
2021	6.35	0	0	5	0	0	0	0	0	5.2	3	4	4	4	6	1	0	0	25	.143	2	0	1	0	0
2022	3.52	0	0	9	0	0	0	0	0	7.2	8	4	3	5	11	2	0	1	38	.276	4	2	0	0	1
2023	4.64	2	2	22	0	0	0	0	1	33.0	28	21	17	15	39	5	0	8	147	.222	6	3	0	2	1
2024	4.50	0	0	3	0	0	0	0	0	4.0	5	2	2	0	3	1	0	0	16	.313	1	0	0	0	0
TOTAL	4.56	2	2	40	0	0	0	0	1	51.1	45	31	26	24	60	9	0	9	231	.230	13	6	1	2	2



WEEK 4 | VS. MOREHEAD STATE

OLEMISSSPORTS.COM

						g		SO	EASON	IP N HIGHS		() RR	¥, 1	И.Н .		C0/	451	A		AR			ł		
					 I I<	Strikeou ER Allov Runs Al Valks:	ef): 1.2, uts: 3, v wed: 2, lowed: 1, 2x, M	, at Hawa s. Iowa (at Hawa 2, at Hav R vs. Iow , at Haw	aii (2/1 (3/1/2- ii (2/1 waii (2 va (3/1	17/24) 4) 7/24) /17/24) 1/24)					 I I<	P (Rel Strikec ER Allc Runs A Valks:	lief): 4 outs: 9 owed: Allowe 3, 2x,	4.2, v), vs. 3, 5x d: 4, MR v	rs. Sou Rider a, MR a vs. Cr vs. Ge	shall (5 Ithern N (6/2/2: at Duke eighton orgia Si th Alaba	Miss (3) : (6/5 1 (2/2 tate ((4/23/2 /23) 26/23) 5/24/2	23)		
										DO	YLE'S (CAREEI	R STAT	S											
Year	ERA	W	L	Арр	GS	CG	SHO	CBO	SV	IP	H	R	ER	BB	SO	2 B	3 B	HR	BF	B/Avg	WP	HBP	BK	SFA	SHA
2023	4.15	3	1	23	7	0	0	0	1	56.1	43	28	26	20	69	11	2	6	236	.206	5	7	0	0	0
2024	3.60	0	0	4	0	0	0	0	0	5.0	3	2	2	2	9	1	0	1	20	.167	0	0	0	0	0
TOTAL	4.11	3	1	27	7	0	0	0	1	61.1	46	30	28	22	78	12	2	7	256	.206	5	7	0	0	0



SR IF/OF LAKELAND, FLA. FLORIDA ATLANTIC **CAREER HIGHS SEASON HIGHS** ▶ Runs: 4, vs. High Point (2/25/24) ▶ Runs: 4, 2x, MR vs. High Point (2/25/24)

- ▶ Hits: 3, 2x, MR vs. Little Rock (2/27/24)
- ▶ Home Runs: 2, vs. High Point (2/24/24)
- ▶ RBI: 5, vs. High Point (2/25/24)
- Walks: 3, 2x, MR vs. Iowa (3/2/24)
- Stolen Bases: 1, 3x, MR vs. lowa (3/3/24)
- Assists: 2, 2x, MR vs. Iowa (3/1/24)

- ▶ Hits: 5, at WKU (4/22/23)
- Home Runs: 2, 2x, MR vs. High Point (2/24/24)
- ▶ RBI: 6, 2x, MR vs. FGCU (5/16/23)
- Walks: 4, vs. Monmouth (2/19/23)
- ▶ Stolen Bases: 1, 5x, MR vs. Iowa (3/3/24)
- Assists: 5, 2x, MR at WKU (4/22/23)

										R	DSS' C	AREER S	STATS												
Year	Avg.	GP	GS	AB	R	H	2 B	3B	HR	RBI	TB	SLG%	BB	HBP	SO	GDP	0B%	SF	SH	SB	ATT	PO	Α	EI	FLD%
2022	.283	57	56	219	37	62	16	2	7	32	103	.470	25	4	49	3	.364	2	1	1	2	49	67	5	.959
2023	.345	59	59	238	54	82	20	0	14	58	144	.605	40	3	28	4	.437	5	1	3	3	51	73	7	.947
2024	.409	14	14	44	18	18	3	0	5	20	36	.818	18	2	11	0	.576	2	0	3	3	82	6	2	.978
TOTAL	.323	130	129	501	109	162	39	2	26	110	283	.565	83	9	88	7	.422	9	2	7	8	182	146	14	.959



211J	TQU	JINN		
S	O RHP	TAMPA,	FLA.	BERKELE
	SEASON H	IGHS		
 IP (Start): 3.1, IP (Relief): Strikooute: 6, 2 	, J	,		 IP (Start): 5.0, 2 IP (Relief): 1.0, 3 Strikeoute: 8, version

- Strikeouts: 6, 2x, MR vs. High Point (2/23/24)
- ER Allowed: 3, at Hawaii (2/16/24)
- Runs Allowed: 3, at Hawaii (2/16/24) •
- Walks: 3, at Hawaii (2/16/24)
- Hits Allowed: 3, at Hawaii (2/16/24)

EY PREPATORY

CAREER HIGHS

- 2x, MR vs. Arkansas (4/8/23)
- 3x, MR vs. Purdue (3/12/23)
- Strikeouts: 8, vs. Arkansas (4/8/23)
- ▶ ER Allowed: 4, 2x, MR at Texas A&M (4/2/23)
- ▶ Runs Allowed: 4, 3x, MR at Texas A&M (4/2/23)
- ▶ Walks: 4, vs. Arkansas State (2/21/23)
- ▶ Hits Allowed: 6, at Texas A&M (4/2/23)

										QUI	NN'S (CAREE	R STATS	S											
Year	ERA	W	L	Арр	GS	CG	SHO	CBO	SV	IP	Н	R	ER	BB	SO	2 B	3 B	HR	BF	B/Avg	WP	HBP	BK	SFA	SHA
2023	6.83	3	4	17	12	0	0	0	0	55.1	62	53	42	36	63	7	2	10	267	.281	6	8	0	2	0
2024	8.10	0	1	2	2	0	0	0	0	6.2	8	8	6	8	12	1	0	0	35	.296	2	0	0	0	0
TOTAL	6.97	3	5	19	14	0	0	0	0	62.0	70	61	48	44	75	8	2	10	302	.282	8	8	0	2	0



WEEK 4 | VS. MOREHEAD STATE



22 CONNOR SP	INCER
SR* RHP HERNANDO, MISS.	SOUTHEASTERN LOUISIANA
SEASON HIGHS	CAREER HIGHS
 IP (Start): IP (Relief): 1.0, 3x, MR vs. Memphis (3/6/24) Strikeouts: 3, 2x, MR vs. Memphis (3/6/24) ER Allowed: 6, vs. Iowa (3/1/24) Runs Allowed: 6, vs. Iowa (3/1/24) Walks: 1, 2x, MR vs. Iowa (3/1/24) 	 IP (Start): IP (Relief): 1.2, 2x, MR at Nicholls (5/7/23) Strikeouts: 3, 4x, MR vs. Memphis (3/6/24) ER Allowed: 6, vs. Iowa (3/1/24) Runs Allowed: 6, vs. Iowa (3/1/24) Walks: 4, at Auburn (3/11/23)

Hits Allowed: 3, vs. lowa (3/1/24)

▶ Hits Allowed: 5, vs. Samford (2/26/23)

				SPE	ICER'S	CARE	ER STAT	S								
CG	SHO	CBO	SV	IP	H	R	ER	BB	SO	2B	3B	HR	BF B/Avg WP	HBP	BK	SFA

Year	ERA	W	L	Арр	GS	CG	SHO	CBO	SV	IP	Н	R	ER	BB	SO	2 B	3 B	HR	BF	B/Avg	WP	HBP	BK	SFA	SHA
2023	5.65	1	0	14	0	0	0	0	3	14.1	13	10	9	10	23	6	0	1	63	.250	2	0	0	0	1
2024	16.20	0	1	4	0	0	0	0	2	3.1	4	6	6	2	9	0	0	0	18	.286	0	2	0	0	0
TOTAL	7.64	1	1	18	0	0	0	0	5	17.2	17	16	15	12	32	6	0	1	81	.224	2	2	0	0	1



23 JOSH	MALLI			
JRR	P TAMPA, F	LA.	TAMPA	JESUI
SEASON HIGHS				CAREER HIGHS

- IP (Start): --
- IP (Relief): 2.1, vs. High Point (2/24/24) ▶
- Strikeouts: 4, vs. High Point (2/25/24) •
- ER Allowed: --
- Runs Allowed: --
- Walks: 1, 3x, MR vs. Missouri State (2/28/24)
- Hits Allowed: 3, vs. lowa (3/2/24)

- ▶ IP (Start): 4.0, 2x, MR vs. La Tech (3/16/21)
- ▶ IP (Relief): 4.2, vs. Alabama (4/8/22)
- Strikeouts: 7, vs. Alabama (4/8/22)
 ER Allowed: 5, vs. Arkansas (4/11/21)
- Runs Allowed: 5, vs. Arkansas (4/11/21)
- ▶ Walks: 4, vs. Alabama (4/8/22)
- Hits Allowed: 5, 3x, MR vs. Alabama (4/8/22)

										MAL	LITZ'S	CARE	ER STAT	[S											
Year	ERA	W	L	Арр	GS	CG	SHO	CBO	SV	IP	Η	R	ER	BB	SO	2 B	3 B	HR	BF	B/Avg	WP	HBP	BK	SFA	SHA
2021	7.33	4	1	17	6	0	0	0	0	27.0	41	25	22	10	35	10	0	2	125	.339	3	0	0	3	1
2022	1.45	1	0	17	0	0	0	0	2	31.0	19	6	5	12	48	3	0	3	124	.171	2	1	1	0	0
2024	0.00	0	0	4	0	0	0	0	1	7.1	5	0	0	3	11	3	0	0	31	.179	0	0	0	0	0
TOTAL	3.72	5	1	38	6	0	0	0	3	65.1	65	31	27	25	94	16	0	5	290	.250	5	1	1	3	1



24 TRENTON LYONS FR C/UT MEMPHIS, TENN. CHRISTIAN BROTHERS

- **SEASON HIGHS** ▶ Runs: 1, vs. High Point (2/25/24)
- ▶ Hits: 1, 2x, MR vs. High Point (2/25/24)
- Home Runs: --
- **RBI:** 1, vs. High Point (2/25/24)
- Walks: --۲
- Stolen Bases: --▶
- Assists: 1, vs. Missouri State (2/28/24) Þ

CAREER HIGHS

- ▶ Runs: 1, vs. High Point (2/25/24) ▶ Hits: 1, 2x, MR vs. High Point (2/25/24)
- Home Runs: --
- **RBI**: 1, vs. High Point (2/25/24)
- Walks: --
- Stolen Bases: --
- Assists: 1, vs. Missouri State (2/28/24)

										LY	DNS'	CAREER	STATS	5											
Year	Avg.	GP	GS	AB	R	H	2 B	3B	HR	RBI	TB	SLG%	BB	HBP	SO	GDP	0B%	SF	SH	SB	ATT	PO	A	E F	LD%
2024	.500	3	0	4	1	2	1	0	0	1	3	.750	0	0	0	1	.500	0	0	0	0	0	1	0	.000
TOTAL	.500	3	0	4	1	2	1	0	0	1	3	.750	0	0	0	1	.500	0	0	0	0	0	1	0	.000



WEEK 4 | VS. MOREHEAD STATE

OLEMISSSPORTS.COM



										SAU	NIEK S	5 CARE	ER STA	12											
Year	ERA	W	L	Арр	GS	CG	SHO	CBO	SV	IP	Н	R	ER	BB	SO	2 B	3 B	HR	BF	B/Avg	WP	HBP	BK	SFA	SHA
2022	6.85	2	4	12	12	0	0	0	0	46.0	53	38	35	27	52	11	1	13	221	.290	2	9	0	1	1
2024	3.55	2	1	3	3	0	0	0	0	12.2	9	6	5	7	12	1	0	0	56	.196	1	1	0	0	2
TOTAL	6.14	4	5	15	15	0	0	0	0	58.2	62	44	40	34	64	12	1	13	277	.282	3	10	0	1	3



26 HUNT	ER			
JR	LHP	TUPELO	, MISS.	TUPELO
SEASON HIGH	S			CAREER HIGH
 IP (Start): IP (Relief): 				.0, at Southern Miss (6/ 4.0, vs. Tennessee (3/26

- 5/12/22)
- ▶ IP (Relief): 4.0, vs. Tennessee (3/26/22)
- Strikeouts: 10, at Southern Miss (6/12/22)
- ▶ ER Allowed: 4, vs. Texas A&M (5/20/22)
- Runs Allowed: 4, 2x, MR vs. Texas A&M (5/20/22)
- Walks: 5, 2x, MR at Miami (6/5/22)
- ▶ Hits Allowed: 6, 2x, MR vs. Arkansas (6/20/22)

										ELLI	OTT'S	CAREE	R STAT	S											
Year	ERA	W	L	Арр	GS	CG	SHO	CBO	SV	IP	Η	R	ER	BB	SO	2 B	3 B	HR	BF	B/Avg	WP	HBP	BK	SFA	SHA
2022	2.70	5	3	20	12	0	0	0	0	80.0	57	29	24	34	102	10	0	4	332	.201	6	10	0	1	4
2023	10.50	1	1	2	2	0	0	0	0	6.0	5	7	7	6	12	0	0	2	29	.217	0	0	0	0	0
2024																									
TOTAL	3.24	6	4	22	14	0	0	0	0	86.0	62	36	31	40	114	10	0	6	361	.203	6	10	0	1	4



ZIJUDD UTERN	ARK
SO IF CHARLOTTE, N.C.	CHARLOTTE CHRISTIAN
SEASON HIGHS	CAREER HIGHS

▶ Runs: 2, vs. High Point (2/25/24)

Strikeouts: --

ER Allowed: --

Walks: --

Runs Allowed: --

Hits Allowed: --

- ▶ Hits: 1, 5x, MR vs. Little Rock (2/27/24)
- ▶ Home Runs: 1, vs. Arkansas State (2/21/24)
- **RBI**: 2, vs. High Point (2/25/24)
- Walks: 2, vs. High Point (2/23/24)
- Stolen Bases: 1, vs. Little Rock (2/27/24)
- Assists: 3, at Hawaii (2/16/24)

- ▶ Runs: 2, 2x, MR vs. High Point (2/25/24)
- ▶ Hits: 1, 9x, MR vs. Little Rock (2/27/24)
- Home Runs: 1, 2x, MR vs. Arkansas State (2/21/24)
- **RBI**: 3, vs. Delaware (2/18/23) •
- Walks: 2, vs. High Point (2/25/24) •
- Stolen Bases: 1, 2x, MR vs. Little Rock (2/27/24)
- Assists: 3, at Hawaii (2/16/24)

									UTER	MARK	'S CARE	ER ST	ATS										
Year	Avg. GP	GS	AB	R	H	2 B	3 B	HR	RBI	TB	SLG%	BB	HBP	SO	GDP	0B %	SF	SH	SB	ATT	PO	A	E FLD%
2023	.135 17	9	37	8	5	0	0	2	6	11	.297	1	1	17	1	.179	0	0	1	1	4	0	0 1.000
2024	.172 10	8	29	7	5	0	0	1	4	8	.276	6	1	11	0	.333	0	0	1	1	22	3	1 .962
TOTAL	.152 27	17	66	15	10	0	0	3	10	19	.288	7	2	28	1	.253	0	0	2	2	26	3	1 .967



WEEK 4 | VS. MOREHEAD STATE



									CHIS	ULM	S CAREE	K SIA	12											
Year	Avg. GP	GS	AB	R	H	2B	3 B	HR	RBI	TB	SLG%	BB	HBP	SO	GDP	0B%	SF	SH	SB	ATT	PO	A	Ε	FLD%
2024	.000 1	0	1	0	0	0	0	0	0	0	.000	0	0	0	1	.000	0	0	0	0	0	0	0	.000
TOTAL	.000 1	0	1	0	0	0	0	0	0	0	.000	0	0	0	1	.000	0	0	0	0	0	0	0	.000

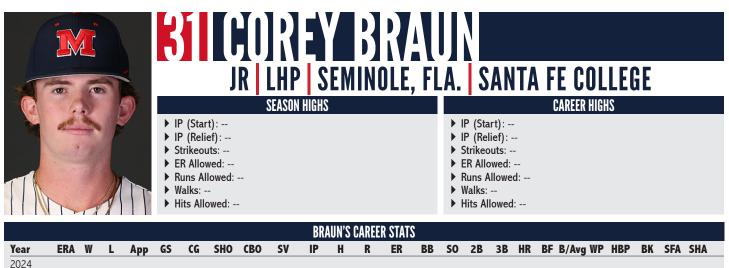


	NE RODR		
SO LHP	FORT WORTH, TEX	AS	WEATHERFORD COLLEGE
S	EASON HIGHS		CAREER HIGHS
IP (Start):		► IP	(Start):

- ▶ IP (Relief): 0.1, at Hawaii (02/18/24) ▶
- Strikeouts: --ER Allowed: 1, at Hawaii (02/18/24)
- Runs Allowed: 4, at Hawaii (02/18/24)
- Walks: 3, at Hawaii (02/18/24)
- Hits Allowed: 2, at Hawaii (02/18/24)

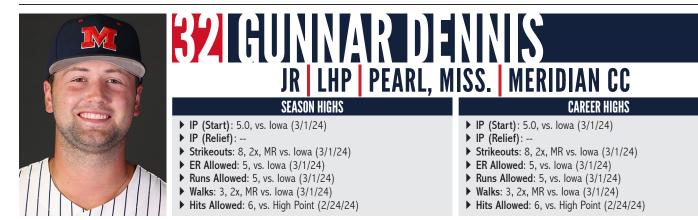
- ▶ IP (Relief): 0.1, at Hawaii (02/18/24)
- Strikeouts: --
- ▶ ER Allowed: 1, at Hawaii (02/18/24)
- Runs Allowed: 4, at Hawaii (02/18/24)
- Walks: 3, at Hawaii (02/18/24)
- Hits Allowed: 2, at Hawaii (02/18/24)

										RODR	GUEZ	S CAR	EER ST <i>i</i>	ATS											
Year	ERA W	1	L	Арр	GS	CG	SHO	CBO	SV	IP	Η	R	ER	BB	SO	2B	3 B	HR	BF	B/Avg	WP	HBP	BK	SFA	SHA
2024	27.00 0)	0	1	0	0	0	0	0	0.1	2	4	1	3	0	0	0	0	8	.667	0	0	1	1	1
TOTAL	27.00 0)	0	1	0	0	0	0	0	0.1	2	4	1	3	0	0	0	0	8	.667	0	0	1	1	1



Ole Miss.

TOTAL



										DEI	NIS'	CAREE	R STATS	S											
Year	ERA	W	L	Арр	GS	CG	SHO	CBO	SV	IP	Н	R	ER	BB	SO	2 B	3 B	HR	BF	B/Avg	WP	HBP	BK	SFA	SHA
2024	5.27	2	0	3	3	0	0	0	0	13.2	14	9	8	8	17	1	0	1	64	.264	3	3	1	0	0
TOTAL	5.27	2	0	3	3	0	0	0	0	13.2	14	9	8	8	17	1	0	1	64	.264	3	3	1	0	0

	SSIXAVIER	RIVAS
	SR LHP P	PORTAGE, IND. INDIANAPOLIS
5 / 2 BU	SEASON HIGHS	CAREER HIGHS
	 IP (Start): IP (Relief): Strikeouts: ER Allowed: Runs Allowed: Walks: Hits Allowed: 	 IP (Start): 7.0, at Alabama (5/18/23) IP (Relief): Strikeouts: 12, at Alabama (5/18/23) ER Allowed: 6, 2x, MR vs. Auburn (5/12/23) Runs Allowed: 6, 3x, MR vs. Auburn (5/12/23) Walks: 4, 6x, MR at Alabama (5/18/23)
	RIVAS' C	AREER STATS

										KII	1A3 L	AKEEK	21412												
Year	ERA	W	L	Арр	GS	CG	SHO	CBO	SV	IP	H	R	ER	BB	SO	2 B	3 B	HR	BF	B/Avg	WP	HBP	BK	SFA	SHA
2023	6.35	5	5	14	14	0	0	0	0	68.0	65	51	48	40	89	11	1	15	316	.248	6	9	0	4	1
2024																									
TOTAL	6.35	5	5	14	14	0	0	0	0	68.0	65	51	48	40	89	11	1	15	316	.248	6	9	0	4	1



34 ELI BERCH SO C BIXBY, OKLA. CHIPOLA COLLEGE SEASON HIGHS **CAREER HIGHS**

- Runs: 2, vs. lowa (3/3/24)
- ▶ Hits: 3, vs. lowa (3/3/24)
- ▶ Home Runs: 1, vs. lowa (3/3/24)
- **RBI**: 1, vs. lowa (3/3/24)
- Walks: 1, 2x, MR vs. Little Rock (2/27/24) • Stolen Bases: --
- Assists: 1, at Hawaii (2/17/24)

- Runs: 2, vs. lowa (3/3/24)
- Hits: 3, vs. lowa (3/3/24) Home Runs: 1, vs. lowa (3/3/24)
- ▶ RBI: 1, vs. lowa (3/3/24)
- Walks: 1, 2x, MR vs. Little Rock (2/27/24) Stolen Bases: --
- Assists: 1, at Hawaii (2/17/24)

										BER	RCH'S	CAREER	STAT	S										
Year	Avg.	GP	GS	AB	R	H	2 B	3 B	HR	RBI	TB	SLG%	BB	HBP	SO	GDP	0B%	SF	SH	SB	ATT	PO	A	E FLD%
2024	.308	7	4	13	3	4	0	0	1	1	7	.538	2	1	1	0	.438	0	0	0	0	43	1	0 1.000
TOTAL	.308	7	4	13	3	4	0	0	1	1	7	.538	2	1	1	0	.438	0	0	0	0	43	1	0 1.000





										FUR	INISS	CAREEF	R STAT	S											
Year	Avg.	GP	GS	AB	R	H	2 B	3B	HR	RBI	TB	SLG%	BB	HBP	SO	GDP	0B%	SF	SH	SB	ATT	PO	A	E	FLD%
2023	.298	48	38	131	18	39	4	0	3	15	52	.397	13	2	33	4	.367	1	0	1	1	35	1	2	.947
2024	.185	12	8	27	7	5	0	0	3	11	14	.519	9	0	12	0	.378	1	0	0	0	0	0	0	.000
TOTAL	.278	60	46	158	25	44	4	0	6	26	66	.418	22	2	45	4	.370	2	0	1	1	35	1	2	.947



37 N.A	SI		/[I] :	RIS	
	SO R	HP/IF	TUPE	LO, MISS.	TUPEL
	SEASON HIGH	S			CAREER HIG

- ▶ IP (Start): 3.0, vs. Arkansas State (2/21/24)
- ▶ IP (Relief): 3.0, vs. Little Rock (2/27/24)
- Strikeouts: 3, 2x, MR vs. Arkansas State (2/21/24)
- **ER Allowed:** 2, 2x, MR vs. Little Rock (2/27/24)
- Runs Allowed: 3, vs. Little Rock (2/27/24)
- Walks: 2, vs. Little Rock (2/27/24)
- Hits Allowed: 4, vs. Arkansas State (2/21/24)

- GAREER HIGHS
- ▶ IP (Start): 3.0, vs. Arkansas State (2/21/24)
- ▶ IP (Relief): 3.0, vs. Little Rock (2/27/24)
- Strikeouts: 3, 3x, MR vs. Arkansas State (2/21/24)
- ER Allowed: 2, 3x, MR vs. Little Rock (2/27/24)
- Runs Allowed: 3, vs. Little Rock (2/27/24)
- ▶ Walks: 3, vs. LSU (4/22/23)
- Hits Allowed: 4, vs. Arkansas State (2/21/24)

										MO	RRIS'	CAREE	R STATS	S											
Year	ERA	W	L	Арр	GS	CG	SHO	CBO	SV	IP	Η	R	ER	BB	SO	2 B	3 B	HR	BF	B/Avg	WP	HBP	BK	SFA	SHA
2023	5.87	0	0	9	0	0	0	0	0	7.2	11	5	5	7	8	3	0	1	42	.344	2	2	0	1	0
2024	3.86	1	1	4	1	0	0	0	0	9.1	9	5	4	4	9	2	0	2	40	.265	0	1	0	1	0
TOTAL	4.76	1	1	13	1	0	0	0	0	17.0	20	10	9	11	17	5	0	3	82	.297	2	3	0	2	0



FR RHP BILOXI, MISS. BILOXI SEASON HIGHS

- ▶ IP (Start): --
- ▶ IP (Relief): 0.2, vs. Little Rock (2/27/24)
- Strikeouts: --
- ▶ ER Allowed: --
- Runs Allowed: --
- Walks: 2, vs. Little Rock (2/27/24)
- Hits Allowed: 1, vs. Little Rock (2/27/24)

IP (Start): --

- ▶ IP (Relief): 0.2, vs. Little Rock (2/27/24)
- Strikeouts: --
- ► ER Allowed: --
- Runs Allowed: --
- ▶ Walks: 2, vs. Little Rock (2/27/24)
- ▶ Hits Allowed: 1, vs. Little Rock (2/27/24)

										GAI	LE'S	CAREE	R STATS	5											
Year	ERA	W	L	Арр	GS	CG	SHO	CBO	SV	IP	Н	R	ER	BB	SO	2 B	3 B	HR	BF	B/Avg	WP	HBP	BK	SFA	SHA
2024	0.00	0	0	2	0	0	0	0	0	1.0	1	0	0	2	0	0	0	0	6	.250	0	0	0	0	0
TOTAL	0.00	0	0	2	0	0	0	0	0	1.0	1	0	0	2	0	0	0	0	6	.250	0	0	0	0	0



	FR RHP EDWARDSVILLE, ILL. FA	ATHER McGIVNEY CATHOLIC
	► IP (Relief):	CAREER HIGHS (Start): (Relief): rikeouts:
	ER Allowed: ER Runs Allowed: Run Walks: Wal	Records: Ins Allowed: alks: ts Allowed:
Verse FDA W I Area	SMITH'S CAREER STATS	

Year	ERA	W	L	Арр	GS	CG	SHO	CBO	SV	IP	H	R	ER	BB	SO	2B	3 B	HR	BF B/Avg WP	HBP	BK	SFA	SHA
2024																							

	40 WES MENDE	S
	FR LHP/OF TAMPA.	FLA. TAMPA JESUIT
	SEASON HIGHS	CAREER HIGHS
1.SI	 IP (Start): 3.0, vs. Little Rock (2/27/24) IP (Relief): 3.0, at Hawaii (2/17/24) Strikeouts: 6, vs. Iowa (3/3/24) 	 IP (Start): 3.0, vs. Little Rock (2/27/24) IP (Relief): 3.0, at Hawaii (2/17/24) Strikeouts: 6, vs. Iowa (3/3/24)
	 ER Allowed: 3, vs. lowa (3/3/24) Runs Allowed: 3, vs. lowa (3/3/24) 	 ER Allowed: 3, vs. Iowa (3/3/24) Runs Allowed: 3, vs. Iowa (3/3/24)
	 Walks: 2, 2x, MR vs. vs. Little Rock (2/27/24) Hits Allowed: 4, vs. Iowa (3/3/24) 	 Walks: 2, 2x, MR vs. vs. Little Rock (2/27/24) Hits Allowed: 4, vs. Iowa (3/3/24)
	MENDES' CAREER STATS	

										MEN	INE 2	GAREE	K 2141	ა											
Year	ERA	W	L	Арр	GS	CG	SHO	CBO	SV	IP	Н	R	ER	BB	SO	2 B	3 B	HR	BF	B/Avg	WP	HBP	BK	SFA	SHA
2024	5.91	0	0	4	1	0	0	0	1	10.2	9	7	7	6	17	1	0	3	47	.231	1	1	0	1	0
TOTAL	5.91	0	0	4	1	0	0	0	1	10.2	9	7	7	6	17	1	0	3	47	.231	1	1	0	1	0



43 COLE KETCHUM SO RHP WEST POINT, MISS. HERITAGE ACADEMY SEASON HIGHS **CAREER HIGHS**

- ▶ IP (Start): --
- ▶ IP (Relief): --
- Strikeouts: --
- ER Allowed: --Runs Allowed: --•
- Walks: --
- Hits Allowed: --

- ▶ IP (Start): --▶ IP (Relief): 3.2, 2x, MR at Alabama (5/19/23) Strikeouts: 3, vs. Little Rock (5/2/23)
- ▶ ER Allowed: 4, 2x, MR vs. Auburn (5/13/23)
- ▶ Runs Allowed: 4, 2x, MR vs. Auburn (5/13/23)
- Walks: 3, at Alabama (5/19/23)
- Hits Allowed: 4, 4x, MR vs. Auburn (5/13/23)

										KETC	HUM'S	S CARE	ER STA	TS											
Year	ERA	W	L	Арр	GS	CG	SHO	CBO	SV	IP	Н	R	ER	BB	SO	2B	3 B	HR	BF	B/Avg	WP	HBP	BK	SFA	SHA
2023	7.11	0	1	15	0	0	0	0	0	19.0	28	15	15	9	13	6	1	4	89	.359	2	1	0	1	0
2024 TOTAL	7.11	0	1	15	0	0	0	0	0	19.0	28	15	15	9	13	6	1	4	89	.359	2	1	0	1	0



WEEK 4 | VS. MOREHEAD STATE

OLEMISSSPORTS.COM



▶ Hits Allowed: 6, vs. Auburn (5/13/23)

										TOLE	BERT'S	CARE	ER STAT	ſS											
Year	ERA	W	L	Арр	GS	CG	SHO	CBO	SV	IP	H	R	ER	BB	SO	2 B	3 B	HR	BF	B/Avg V	VP	HBP	BK	SFA	SHA
2023	4.73	1	0	10	0	0	0	0	0	13.1	19	8	7	6	18	0	0	3	69	.317	0	3	0	0	0
2024	0.00	0	0	3	0	0	0	0	0	2.2	2	1	0	2	4	0	0	0	15	.182	1	2	0	0	0
TOTAL	3.94	1	0	13	0	0	0	0	0	16.0	21	9	7	8	22	0	0	3	84	.294	1	5	0	0	0



45 MASO	N NIC		S
JR RHP	JACKSON, N	IISS.	JACKSON PREP
SEASON HIGHS			CAREER HIGHS

- IP (Start): --
- ▶ IP (Relief): 4.1, at Hawaii (2/16/24)

Hits Allowed: 1, 2x, MR vs. lowa (3/1/24)

- Strikeouts: 5, at Hawaii (2/16/24)
- ER Allowed: --
- Runs Allowed: --
- ▶ Walks: 3, at Hawaii (2/16/24)
- ▶ Hits Allowed: 1, 2x, MR vs. Missouri State (2/28/24)
- IP (Start): --
- ▶ IP (Relief): 4.1, at Hawaii (2/16/24)
- Strikeouts: 5, 6x, MR at Hawaii (2/16/24)
- ▶ ER Allowed: 4, 2x, MR vs. Memphis (4/11/23)
- ▶ Runs Allowed: 4, 2x, MR vs. Memphis (4/11/23)
- Walks: 3, 2x, MR at Hawaii (2/16/24)
- ▶ Hits Allowed: 4, 4x, MR at Missouri (5/6/23)

										NIC	HOLS'	CAREE	R STAT	S											
Year	ERA	W	L	Арр	GS	CG	SHO	CBO	SV	IP	Η	R	ER	BB	SO	2 B	3 B	HR	BF	B/Avg	WP	HBP	BK	SFA	SHA
2022	2.84	1	0	21	0	0	0	0	0	31.2	22	12	10	12	41	4	0	4	130	.193	1	3	1	1	0
2023	5.45	4	3	23	0	0	0	0	4	38.0	35	25	23	16	45	2	1	12	171	.236	2	5	0	1	1
2024	0.00	1	0	3	0	0	0	0	0	6.1	2	0	0	4	9	0	0	0	25	.105	1	1	0	0	1
TOTAL	3.91	6	3	47	0	0	0	0	4	76.0	59	37	33	32	95	6	1	16	326	.210	4	9	1	2	2



45 BRAYDENDONES SO RHP MADISON, MISS. MADISON-RIDGELAND ACADEMY SEASON HIGHS

- ▶ IP (Start): --
- ▶ IP (Relief): 3.0, vs. Arkansas State (2/21/24)
- Strikeouts: 4, vs. Memphis (3/6/24)
- ▶ ER Allowed: 2, vs. Iowa (3/1/24)
- ▶ Runs Allowed: 2, vs. Iowa (3/1/24)
- Walks: 2, at Hawaii (2/16/24)
- Hits Allowed: 3, at Hawaii (2/16/24)

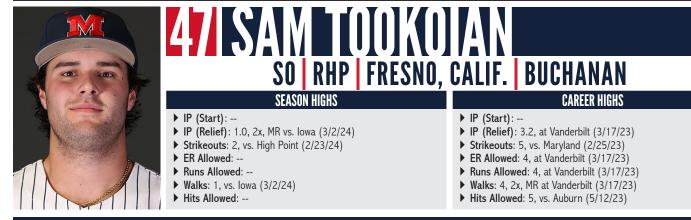
- IP (Start): --
- ▶ IP (Relief): 4.2, vs. LSU (4/21/23)
- Strikeouts: 6, vs. LSU (4/21/23)
- ▶ ER Allowed: 4, vs. Little Rock (5/2/23)
- ▶ Runs Allowed: 4, vs. Little Rock (5/2/23)
- ▶ Walks: 2, 8x, MR at Hawaii (2/16/24)
- ► Hits Allowed: 4, 2x, MR at Mississippi State (4/15/23)

										MAL	ONE'S	CARE	ER STAT	S											
Year	ERA	W	L	Арр	GS	CG	SHO	CBO	SV	IP	Н	R	ER	BB	SO	2 B	3 B	HR	BF	B/Avg	WP	HBP	BK	SFA	SHA
2023	4.36	1	1	19	0	0	0	0	2	33.0	31	17	16	20	29	6	0	3	151	.252	8	6	0	1	1
2024	4.15	0	0	5	0	0	0	0	0	8.2	7	4	4	5	10	1	0	1		.250	2	1	0	1	3
TOTAL	4.19	1	1	22	0	0	0	0	2	38.2	37	19	18	24	34	7	0	4	178	.262	10	7	0	2	4



WEEK 4 | VS. MOREHEAD STATE

OLEMISSSPORTS.COM



										TOOK	OIAN'	S CARE	ER STA	TS											
Year	ERA	W	L	Арр	GS	CG	SHO	CBO	SV	IP	Н	R	ER	BB	SO	2 B	3 B	HR	BF	B/Avg	WP	HBP	BK	SFA	SHA
2023	4.75	1	1	20	0	0	0	0	1	30.1	25	18	16	28	44	5	0	4	144	.219	6	1	1	0	1
2024	0.00	0	0	2	0	0	0	0	0	2.0	0	0	0	0	3	0	0	0	7	.000	0	0	0	0	0
TOTAL	4.45	1	1	22	0	0	0	0	1	32.1	25	18	16	28	47	5	0	4	151	.219	6	1	1	0	1

	[5]() FR	RHP		R NVILL	E, S]	GRE	ENV	ILLES	SENI	O R	
	 IP (Start): IP (Relief): Strikeouts: ER Allowed: Runs Allowed: Walks: Hits Allowed: 	SEASON	HIGHS			 IP Str ER Ru Wat 	(Start): (Relief): ikeouts: Allowed: ns Allowed: is Allowed: -		CAREER HIG	HS		
				AREER STATS								
Year ERA W L App	GS CG SHO C	BO SV	IP H	R ER	BB	SO .	2B 3B H	IR BF	B/Avg WP	HBP	BK S	FA SHA

2024



										GALH	IUUN 3	GAKE	EK 21A	19											
Year	ERA	W	L	Арр	GS	CG	SHO	CBO	SV	IP	H	R	ER	BB	SO	2 B	3 B	HR	BF	B/Avg	WP	HBP	BK	SFA	SHA
2024	0.00	0	0	1	0	0	0	0	0	1.0	0	0	0	1	0	0	0	0	3	.000	0	0	0	0	0

Ole Miss.

	F R	RHP/UT		A, MISS.	KIRK ACAD	EMY
	P IP (Start): IP (Relief): Strikeouts: ER Allowed: Runs Allowed: Walks: Hits Allowed:	SEASON HIGHS		 IP (Start): IP (Relief): Strikeouts: ER Allowed Runs Allow Walks: Hits Allowed 	: l: red:	
			K'S CAREER STATS			
Year ERA W L App GS	S CG SHO CE	BO SV IP H	I R ER E	B SO 2B 3B	B HR BF B/Avg WP HE	BP BK SFA SHA

2024



54 AUSTIN SIM	
SEASON HIGHS	CAREER HIGHS
 ▶ IP (Start): ▶ IP (Relief): 2.0, 2x, MR vs. Iowa (3/2/24) 	 ► IP (Start): ► IP (Relief): 2.0, 2x, MR vs. Iowa (3/2/24)
 Strikeouts: 3, vs. Missouri State (2/28/24) ER Allowed: 1, vs. High Point (2/25/24) 	 Strikeouts: 3, vs. Missouri State (2/28/24) ER Allowed: 1, vs. High Point (2/25/24)

Runs Allowed: 1, vs. high Point (2/23/24)
 Runs Allowed: 1, 2x, MR vs. Missouri State (2/28/24)
 Walks: 2, vs. Memphis (3/6/24)
 Hits Allowed: 2, vs. High Point (2/25/24)

- Runs Allowed: 1, 2x, MR vs. Missouri State (2/28/24)
 Walks: 2, vs. Memphis (3/6/24)
 Hits Allowed: 2, vs. High Point (2/25/24)

										SIMI	MONS	CARE	ER STAT	ſS											
Year	ERA	W	L	Арр	GS	CG	SHO	CBO	SV	IP	Н	R	ER	BB	SO	2 B	3 B	HR	BF	B/Avg	WP	HBP	BK	SFA	SHA
2024	1.29	2	0	5	0	0	0	0	0	7.0	3	3	1	3	8	2	0	0	27	.125	1	0	0	0	0
TOTAL	1.29	2	0	5	0	0	0	0	0	7.0	3	3	1	3	8	2	0	0	27	.125	1	0	0	0	0

WEEK 4 | VS. MOREHEAD STATE

			GAME-B	BY-GAME STAR	TERS BY POSI	TION				
Opponent	С	1B	2B	3B	SS	LF	CF	RF	DH	Р
Feb. 16 - Hawaii	Smithwick	Utermark	Burford	Fischer	Hill	Lege	Groff	Hughes	Ross	Quinn
Feb. 17 - Hawaii	Berch	Ross	Lege	Fischer	Hill	Utermark	Groff	Hughes	Gatlin	Dennis
Feb. 17 - Hawaii	Smithwick	Ross	Burford	Fischer	Hill	Utermark	Groff	Hughes	Furniss	Saunier
Feb. 18 - Hawaii	Smithwick	Ross	Burford	Fischer	Hill	Lege	Groff	Utermark	Gatlin	Maddox
Feb. 21 - Arkansas State	Berch	Utermark	Burford	Fischer	Hill	Lege	Groff	Hughes	Ross	Morris
Feb. 23 - High Point	Smithwick	Ross	Randle	Burford	Hill	Lege	Groff	Utermark	Gatlin	Quinn
Feb. 24 - High Point	Smithwick	Ross	Lege	Fischer	Hill	Kramer	Groff	Hughes	Furniss	Dennis
Feb. 25 - High Point	Smithwick	Ross	Burford	Fischer	Hill	Lege	Groff	Hughes	Furniss	Saunier
Feb. 27 - Little Rock	Berch	Ross	Burford	Fischer	Hill	Lege	Groff	Utermark	Furniss	Mendes
Feb. 28 - Missouri State	Smithwick	Ross	Burford	Fischer	Randle	Lege	Groff	Hughes	Furniss	Maddox
Mar. 1 - Iowa	Smithwick	Ross	Randle	Fischer	Hill	Lege	Groff	Hughes	Furniss	Dennis
Mar. 2 - Iowa	Smithwick	Ross	Randle	Fischer	Hill	Lege	Groff	Hughes	Furniss	Quinn
Mar. 3 - Iowa	Berch	Ross	Burford	Fischer	Hill	Lege	Groff	Utermark	Gatlin	Saunier
Mar. 6 - Memphis	Smithwick	Ross	Burford	Fischer	Hill	Lege	Groff	Hughes	Furniss	Maddox

WEEK 4 | VS. MOREHEAD STATE

			GAME-BY-	GAME STARTER	RS BY BATTING	ORDER			
Opponent	1	2	3	4	5	6	7	8	9
Feb. 16 - Hawaii	Hill	Utermark	Ross	Fischer	Lege	Groff	Hughes	Burford	Smithwick
Feb. 17 - Hawaii	Groff	Hill	Fischer	Ross	Lege	Hughes	Utermark	Gatlin	Berch
Feb. 17 - Hawaii	Hill	Fischer	Ross	Hughes	Groff	Smithwick	Utermark	Furniss	Burford
Feb. 18 - Hawaii	Hill	Groff	Ross	Fischer	Lege	Utermark	Gatlin	Burford	Smithwick
Feb. 21 - Arkansas State	Hill	Lege	Ross	Utermark	Groff	Fischer	Burford	Hughes	Berch
Feb. 23 - High Point	Hill	Groff	Lege	Utermark	Ross	Gatlin	Smithwick	Burford	Randle
Feb. 24 - High Point	Groff	Fischer	Lege	Ross	Hughes	Furniss	Hill	Kramer	Smithwick
Feb. 25 - High Point	Groff	Fischer	Lege	Ross	Furniss	Hill	Hughes	Burford	Smithwick
Feb. 27 - Little Rock	Groff	Fischer	Lege	Ross	Furniss	Hill	Utermark	Burford	Berch
Feb. 28 - Missouri State	Groff	Fischer	Ross	Furniss	Lege	Smithwick	Burford	Hughes	Randle
Mar. 1 - Iowa	Groff	Fischer	Ross	Furniss	Lege	Smithwick	Hill	Hughes	Randle
Mar. 2 - Iowa	Groff	Fischer	Ross	Furniss	Lege	Hughes	Hill	Smithwick	Randle
Mar. 3 - Iowa	Groff	Fischer	Ross	Lege	Utermark	Hill	Gatlin	Burford	Berch
Mar. 6 - Memphis	Groff	Fischer	Ross	Lege	Furniss	Hill	Hughes	Burford	Smithwick

								SEA	SON S	STATI	STICS												
Player	avg	gp-gs	ab	r	h	2b	3b	hr	rbi	tb	slg%	bb	hp	SO	gdp	ob%	sf	sh	sb-att	ро	а	е	fld%
20 Jackson Ross	.409	14-14	44	18	18	3	0	5	20	36	.818	18	2	11	0	.576	2	0	3-3	82	6	2	.978
9 Ethan Lege	.357	13-13	42	15	15	5	0	2	12	26	.619	9	6	3	3	.492	4	0	1-1	14	4	0	1.000
10 Ethan Groff	.314	14-14	51	15	16	2	0	3	9	27	.529	13	1	10	0	.448	2	2	5-5	27	1	0	1.000
14 Brayden Randle	.263	9-4	19	5	5	1	1	0	4	8	.421	4	5	3	0	.500	0	0	0-0	8	16	2	.923
3 Andrew Fischer	.261	13-13	46	13	12	2	1	5	14	31	.674	12	2	11	3	.426	1	0	1-1	10	15	3	.893
1 Treyson Hughes	.256	12-10	39	7	10	1	0	0	6	11	.282	4	1	9	0	.319	3	0	0-1	19	2	1	.955
6 Reagan Burford	.214	11-10	28	6	6	1	0	3	9	16	.571	9	1	7	2	.421	0	0	0-0	5	13	2	.900
35 Will Furniss	.185	12-8	27	7	5	0	0	3	11	14	.519	9	0	12	0	.378	1	0	0-0	0	0	0	.000
12 Campbell Smithwick	.172	11-10	29	5	5	2	0	0	5	7	.241	12	3	12	0	.444	1	0	0-0	105	7	2	.982
27 Judd Utermark	.172	10-8	29	7	5	0	0	1	4	8	.276	6	1	11	0	.333	0	0	1-1	22	3	1	.962
7 Luke Hill	.136	13-13	44	6	6	1	0	1	6	10	.227	13	1	8	0	.339	1	0	3-3	14	23	1	.974
24 Trenton Lyons	.500	3-0	4	1	2	1	0	0	1	3	.750	0	0	0	1	.500	0	0	0-0	0	1	0	1.000
16 Drew Markle	.500	7-0	2	2	1	0	0	0	0	1	.500	2	0	0	0	.750	0	0	1-1	0	0	0	.000
8 Bo Gatlin	.417	8-4	12	3	5	1	0	1	5	9	.750	2	2	2	0	.529	1	0	1-1	0	0	0	.000
34 Eli Berch	.308	7-4	13	3	4	0	0	1	1	7	.538	2	1	1	0	.438	0	0	0-0	43	1	0	1.000
4 Seth Farni	.250	4-0	4	0	1	0	1	0	0	3	.750	0	0	2	0	.250	0	0	0-0	1	0	0	1.000
17 John Kramer	.000	6-1	5	0	0	0	0	0	1	0	.000	1	0	4	0	.167	0	0	0-0	0	0	0	.000
28 Connor Chisolm	.000	1-0	1	0	0	0	0	0	0	0	.000	0	0	0	1	.000	0	0	0-0	0	0	0	.000
Totals	.264	14	439	113	116	20	3	25	108	217	.494	116	26	106	10	.432	16	2	16-17	360	107	15	.969
Opponents	.238	14	449	76	107	16	0	9	65	150	.334	73	16	150	5	.361	5	8	12-12	345	122	13	.973

LOB - Team (141), Opp (115). DPs turned - Team (8), Opp (10).

(All games Sorted by Earned run avg)

Player	era	w-l	app gs	cg	sho	sv	ip	h	r	er	bb	so	2b	3b	hr	b/avg	wp	hp	<u>bk s</u>	ifa s	ha
23 Josh Mallitz	0.00	0-0	4 0	0	0/0	1	7.1	5	0	0	3	11	3	0	0	.179	0	0	0	0	0
45 Mason Nichols	0.00	1-0	3 0	0	0/0	0	6.1	2	0	0	4	9	0	0	0	.105	1	1	0	0	1
44 Cole Tolbert	0.00	0-0	30	0	0/0	0	2.2	2	1	0	2	4	0	0	0	.182	1	2	0	0	0
47 Sam Tookoian	0.00	0-0	2 0	0	0/0	0	2.0	0	0	0	1	3	0	0	0	.000	0	0	0	0	0
38 Patrick Galle	0.00	0-0	2 0	0	0/0	0	1.0	1	0	0	2	0	0	0	0	.250	0	0	0	0	0
51 Hudson Calhoun	0.00	0-0	1 0	0	0/0	0	1.0	0	0	0	1	0	0	0	0	.000	0	0	0	0	0
54 Austin Simmons	1.29	2-0	50	0	0/0	0	7.0	3	3	1	3	8	2	0	0	.125	1	0	0	0	0
25 Grayson Saunier	3.55	2-1	33	0	0/0	0	12.2	9	6	5	7	12	1	0	0	.196	1	1	0	0	2
19 Liam Doyle	3.60	0-0	4 0	0	0/0	0	5.0	3	2	2	2	9	1	0	1	.167	0	0	0	0	0
37 Mason Morris	3.86	1-1	4 1	0	0/0	0	9.1	9	5	4	4	9	2	0	2	.265	0	1	0	1	0
46 Brayden Jones	4.15	0-0	50	0	0/0	0	8.2	7	4	4	5	10	1	0	1	.250	2	1	0	1	3
18 Mitch Murrell	4.50	0-0	30	0	0/0	0	4.0	5	2	2	0	3	1	0	0	.313	1	0	0	0	0
2 Riley Maddox	5.27	1-1	43	0	0/0	0	13.2	16	11	8	6	13	2	0	0	.286	1	4	0	0	0
32 Gunnar Dennis	5.27	2-0	33	0	0/0	0	13.2	14	9	8	8	17	1	0	1	.264	3	3	1	0	0
40 Wes Mendes	5.91	0-0	4 1	0	0/0	1	10.2	9	7	7	6	17	1	0	3	.231	1	1	0	1	0
21 JT Quinn	6.75	0-1	33	0	0/0	0	9.1	14	13	7	10	14	1	0	1	.350	4	0	0	1	1
13 Kyler Carmack	13.50	0-0	20	0	0/0	0	2.0	2	3	3	4	2	0	0	0	.250	0	0	0	0	0
22 Connor Spencer	16.20	0-1	4 0	0	0/0	2	3.1	4	6	6	2	9	0	0	0	.286	0	2	0	0	0
29 Ryne Rodriguez	27.00	0-0	1 0	0	0/0	0	0.1	2	4	1	3	0	0	0	0	.667	0	0	1	1	1
Totals	4.35	9-5	14 14	0	0/0	4	120.0	107	76	58	73	150	16	0	9	.238	16	16	2	5	8
Opponents	8.14	5-9	14 14	0	0/0	2	115.0	116	113	104	116	106	20	3	25	.264	18	26	2	16	2

PB - Team (5), C. Smithwick 4, E. Berch 1, Opp (4). Pickoffs - Team (2), B. Jones 1, J. Quinn 1, Opp (1).

SEASON STATISTICS - SEC ONLY

WEEK 4 | VS. MOREHEAD STATE

				RESULT	S				
Date	Opponent		Score	Inns	Overall	SEC	Pitcher of record	Attend	Time
Feb 16, 2024	at Hawaii	W	5-4	(13)	1-0-0	0-0-0	M. Nichols (W 1-0)	4633	4:53
Feb 17, 2024	at Hawaii-1	W	5-2	7	2-0-0	0-0-0	G. Dennis (W 1-0)	-	2:01
Feb 17, 2024	at Hawaii-2	L	1-9	7	2-1-0	0-0-0	G. Saunier (L 0-1)	-	2:14
Feb 18, 2024	at Hawaii	L	4-13	9	2-2-0	0-0-0	R. Maddox (L 0-1)	3712	3:32
Feb 21, 2024	ARKANSAS STATE	L	2-4	9	2-3-0	0-0-0	M. Morris (L 0-1)	10189	2:43
Feb 23, 2024	HIGH POINT	L	3-7	9	2-4-0	0-0-0	J. Quinn (L 0-1)	10123	2:39
Feb 24, 2024	HIGH POINT	W	12-2	7	3-4-0	0-0-0	G. Dennis (W 2-0)	9764	2:36
Feb 25, 2024	HIGH POINT	W	25-2	7	4-4-0	0-0-0	G. Saunier (W 1-1)	9161	2:50
Feb 27, 2024	LITTLE ROCK	W	12-6	9	5-4-0	0-0-0	M. Morris (W 1-1)	8905	3:05
Feb 28, 2024	MISSOURI STATE	W	12-3	9	6-4-0	0-0-0	A. Simmons (W 1-0)	8694	3:18
Mar 01, 2024	IOWA	L	7-13	9	6-5-0	0-0-0	C. Spencer (L 0-1)	9295	4:10
Mar 02, 2024	IOWA	W	12-5	9	7-5-0	0-0-0	A. Simmons (W 2-0)	11226	3:26
Mar 03, 2024	IOWA	W	8-3	9	8-5-0	0-0-0	G. Saunier (W 2-1)	9293	3:14
Mar 06, 2024	MEMPHIS	w	5-3	9	9-5-0	0-0-0	R. Maddox (W 1-1)	9163	2:58

() extra inning game



TEAM GAME-BY-GAME STATISTICS

Team Game-by-Game for Ole Miss (as of Mar 07, 2024) Batting (All games)

Date	Opponent	ab	r	h	rbi	2b	3b	hr	tb	bb	ibb	sb	cs	hbp	sac	sf	gdp	k	ро	а	е	lob	avg
Feb 16	at Hawaii	47	5	9	5	2	0	1	14	10	1	0	0	5	0	1	1	12	39	11	1	19	.191
Feb 17	at Hawaii	27	5	7	5	3	0	2	16	2	0	0	1	0	0	0	0	4	21	8	0	3	.216
Feb 17	at Hawaii	26	1	3	1	0	0	0	3	3	0	0	0	0	0	0	0	11	18	7	1	7	.190
Feb 18	at Hawaii	31	4	5	4	1	0	0	6	4	0	1	0	2	0	2	0	5	24	9	6	8	.183
Feb 21	ARKANSAS STATE	29	2	5	2	1	0	1	9	5	0	1	0	2	0	0	3	5	27	11	0	7	.181
Feb 23	HIGH POINT	33	3	9	3	1	0	1	13	4	0	0	0	2	0	0	2	5	27	10	2	9	.197
Feb 24	HIGH POINT	23	12	6	12	1	1	4	21	12	0	0	0	0	0	1	0	9	21	0	1	6	.204
Feb 25	HIGH POINT	29	25	16	25	3	1	5	36	19	0	0	0	1	0	3	2	2	21	3	0	9	.245
Feb 27	LITTLE ROCK	36	12	14	12	2	0	4	28	9	1	5	0	1	0	2	0	6	27	9	0	12	.263
Feb 28	MISSOURI STATE	34	12	9	8	2	1	0	13	8	0	4	0	2	1	0	1	9	27	7	1	9	.263
Mar 01	IOWA	33	7	8	7	1	0	1	12	13	0	0	0	2	1	2	0	14	27	9	0	17	.261
Mar 02	IOWA	32	12	11	12	1	0	2	18	10	0	1	0	4	0	3	0	10	27	7	1	13	.268
Mar 03	IOWA	28	8	5	7	0	0	1	8	8	0	3	0	4	0	2	0	7	27	9	2	10	.262
Mar 06	MEMPHIS	31	5	9	5	2	0	3	20	9	0	1	0	1	0	0	1	7	27	7	0	12	.264
Totals		439	113	116	108	20	3	25	217	116	2	16	1	26	2	16	10	106	360	107	15	141	.264

2024 Ole Miss Baseball Team Game-by-Game for Ole Miss (as of Mar 07, 2024) Pitching (All games)

Date	Opponent	ір	h	r	er	bb	SO	2b	3b	hr	wp	bk	hbp	dp	ibb	score	w-l	sv	era
Feb 16	at Hawaii	13.0	7	4	4	9	18	1	0	0	1	0	2	1	2	5-4	1-0	1	2.77
Feb 17	at Hawaii	7.0	4	2	2	4	5	0	0	0	1	0	2	2	0	5-2	2-0	2	2.70
Feb 17	at Hawaii	6.0	9	9	8	4	7	2	0	1	0	0	0	0	0	1-9	2-1	2	4.85
Feb 18	at Hawaii	8.0	9	13	7	10	10	3	0	0	0	1	4	0	0	4-13	2-2	2	5.56
Feb 21	ARKANSAS STATE	9.0	10	4	4	4	8	1	0	1	1	0	0	0	0	2-4	2-3	2	5.23
Feb 23	HIGH POINT	9.0	8	7	4	7	9	1	0	0	2	0	2	2	0	3-7	2-4	2	5.02
Feb 24	HIGH POINT	7.0	7	2	1	3	12	0	0	0	1	0	0	0	0	12-2	3-4	3	4.58
Feb 25	HIGH POINT	7.0	6	2	2	3	11	2	0	0	1	0	0	0	0	25-2	4-4	3	4.36
Feb 27	LITTLE ROCK	9.0	6	6	5	5	10	1	0	4	1	0	2	0	0	12-6	5-4	3	4.44
Feb 28	MISSOURI STATE	9.0	6	3	2	6	13	1	0	0	2	0	0	0	0	12-3	6-4	3	4.18
Mar 01	IOWA	9.0	10	13	13	9	16	1	0	1	2	1	3	0	1	7-13	6-5	3	5.03
Mar 02	IOWA	9.0	11	5	1	3	6	2	0	1	3	0	0	0	0	12-5	7-5	3	4.68
Mar 03	IOWA	9.0	7	3	3	3	10	1	0	1	0	0	1	2	0	8-3	8-5	3	4.54
Mar 06	MEMPHIS	9.0	7	3	2	3	15	0	0	0	1	0	0	1	0	5-3	9-5	4	4.35
Totals		120.0	107	76	58	73	150	16	0	9	16	2	16	8	3	113-76	9-5	4	4.35

1 • Treyson Hughes Jr. • OF • TR Warner Robins, Ga. Mercer





Fr. • C • HS

Oxford, Miss.

Oxford

21 • JT Quinn

So. • RHP • 1L

Tampa, Fla.

Berkeley Prep

2 • Riley Maddox

Jr. • RHP • 2L

Pearl, Miss.

Jackson Prep

10 • Fthan Groff Sr. • OF • 1L Orlando, Fla. Tulane



20 • Jackson Ross Sr. • IF/OF • TR Lakeland, Fla. Florida Atlantic



28 • Connor Chisolm Jr. • OF • JC Madison, Miss. Hinds CC



38 • Patrick Galle Fr. • RHP • RS Biloxi, Miss. Biloxi



50 • Taylor Rabe Fr. • RHP • HS Greenville, S.C. Greenville Senior



29 • Ryne Rodriguez

So. • LHP • JC

Fort Worth, Texas

Weatherford College

39 • Gabe Smith Fr. • RHP • HS Edwardsville, Ill. Father McGivney Cath.



51 • Hudson Calhoun Fr. • RHP • HS Tupelo, Miss. McCallie



So. • IF • TR

Manasquan, N.J.

Duke

13 • Kyler Carmack

So. • RHP • TR

Cabot, Ark.

Arkansas State

22 • Connor Spencer

Sr.* • RHP • TR

Hernando, Miss.

SE Louisiana

31 • Corey Braun

Jr. • LHP • JC

Seminole, Fla.

Santa Fe College

40 • Wes Mendes

Fr. • LHP/OF • HS

Tampa, Fla.

Tampa Jesuit

52 • Hudson Mattox

Fr. • RHP/UT • HS

Grenada, Miss.

Kirk Academy

3 • Andrew Fischer 4 • Seth Farni Fr. • OF • HS Gulfport, Miss. St. Stanislaus



14 • Brayden Randle Fr. • IF • HS Rockwall, Texas Rockwall



23 • Josh Mallitz Jr. • RHP • 2L Tampa, Fla. Tampa Jesuit



32 • Gunnar Dennis Jr. • LHP • JC Pearl, Miss. Meridian CC



43 • Cole Ketchum So. • RHP • 1L West Point, Miss. Heritage Academy



54 • Austin Simmons Fr. • LHP • HS Pinecrest, Fla. Pahokee

RADIO/TV ROSTER

6 • Reagan Burford Sr. • IF • 2L Germantown, Tenn. NW Florida State



16 • Drew Markle Fr. • IF/OF • HS Katy, Texas Tompkins



24 • Trenton Lyons Fr. • C/UT • HS Memphis, Tenn. Christian Brothers



33 • Xavier Rivas Sr. • LHP • 1L Portage, Ind. Indianapolis



Laurel, Miss. Pearl River CC



OleMiss





5 • Mike Bianco Head Coach 24th Season



7 • Luke Hill So. • IF • TR Baton Rouge, La. Arizona State



17 • John Kramer Jr. • OF • 2L Wildwood, Mo. Lafayette



25 • Grayson Saunier So. • RHP • 1L Memphis, Tenn. Collierville



34 • Eli Berch So. • C • JC Bixby, Okla. Chipola College



46 • Brayden Jones

45 • Mason Nichols Jr. • RHP • 2L So. • RHP • 1L Jackson, Miss. Madison, Miss. Jackson Prep Madison-Ridgeland



15 • Carl Lafferty Assistant Coach 18th Season



18 • Mitch Murrell

Sr. • RHP • 4L

Ocean Springs, Miss.

Ocean Springs

26 • Hunter Elliott

Jr. • LHP • 2L

Tupelo, Miss.

Tupelo

8 • Bo Gatlin Sr. • IF • 1L Oxford, Miss. Meridian CC



WEEK 4 | VS. MOREHEAD STATE

9 • Ethan Lege Sr. • IF • 1L Abbeville, La. Delgado CC



19 • Liam Doyle So. • LHP • TR Derry, N.H. Coastal Carolina



27 • Judd Utermark So. • IF • 1L Charlotte, N.C. Charlotte Christian



37 • Mason Morris So. • IF/RHP • 1L Tupelo, Miss. Tupelo



47 • Sam Tookoian So. • RHP • 1L Fresno, Calif. Buchanan



30 • Mike Clement

Assistant Coach

10th Season



36 • Chris Cleary Assistant Coach 6th Season



