



### 14<sup>th</sup>

## Global Demil Symposium & Exhibition 1-4 May 2006 Indianapolis Convention Center Indianapolis, Indiana

### **Table of Contents**

Preface

**Attendees List** 

**Exhibitors** List

Pictures

2006 Demil Users Group Meeting 2007 Global Demil Symposium John L. Byrd Award Recipient Acronym List

<u>Tuesday, 2 May 2006</u> General Session

Welcome Mr. Don Schulte, Naval Surface Warfare Center, Crane Division

Call to Order/Welcome James Wheeler, Defense Ammunition Center

**Keynote Introduction** COL Todd Smith, Crane Army Ammunition Activity

Keynote Address BG James Rogers, CG, Joint Munitions Command (Invited)

**Materials of Evolving Regulatory Interest Team** Ms. Shannon Cunniff, OSD

Advanced Planning Briefing to Industry LTC Brian Raftery, Product Manager for Demilitarization

**ICAP Update** Mr. Ralph Hayes, El Dorado Engineering Inc.

**JMC Demil Execution Update** Mr. Lou Ligeno, Joint Munitions Command

### JOCG/NDIA JOHN L. BYRD, JR. MEMORIAL AWARD FOR EXCELLENCE IN MUNITIONS DEMILITARIZATION

Presented by BG James Rogers, JMC; Mr. James Wheeler, Chairman, JOCG Demilitarization/Disposal Subgroup; MG Barry Bates (Ret), NDIA

Army Missile Demilitarization Program Mr. Larry Gunter, U.S. Army Aviation and Missile Command

#### Demil Contract Status

Mr. Wilfried Meyer, General Dynamics OTS

**US-ROK, Joint Munitions Demil Facility (DEFAC)** COL Ki- Soo Lee, Ministry of National Defense, ROK

**Coalition Munitions Clearance Ordnance Demil** Mr. Keith Angles, U.S. Army Corps of Engineers

**Demil Development in NATO** Mr. Scott Willason and Dr. Peter Courtney-Green, NAMSA

**Explosive Safety Aspects of Demilitarization** Mr. Lynn Little, Defense Ammunition Center

**Material Potentially Presenting an Explosive Hazard (MPPEH)** Mr. Samuel Dallstream, HQDA

**Design For Demil IPT** Mr. Gary Mescavage, U.S. Army ARDEC

**Demil R&D IPT** Mr. Larry Nortunen, Defense Ammunition Center

**Ammunition Peculiar Equipment (APE)** Mr. Terry Hackett, Joint Munitions Command

CAAA/NSWC Crane Demil Tour Overview Mr. John Landgraf, CAAA Business Manager

> Wednesday, 3 May 2006 General Session

**Call to Order** Mr. Jim Wheeler, Defense Ammunition Center

**DDA's - Enforcers of the Military Munitions Rule** Tony Livingston, Headquarters, Joint Munitions Command

**How Clean is Safe** Mr. Ron Westmoreland, Tennessee Valley Authority

**NATO AC/326 Subgroup 5 (Logistic Storage and Disposal) Activities** Dr. Jerry Ward, DDESB

**Pacific Theater Demil Program** 

Mr. Jim Hale, USARPAC

**Munitions Items Disposition Action System (MIDAS)** Mr. Tyrone Nordquist, Defense Ammunition Center

#### **MACS Identification of Chemicals of Concern**

Mr. George Thompson, Chemical Compliance Systems

Session I- A Session Chair, Mr. Rich Fuller, HQ, JMC

**Demilitarization Technologies: Past, Present and Future** Mr. Hermann Tritsch and Mr. Michael Garner, Industriepark Spreewerk Lubben

**Operational Adaptability in Demil Engineering** 

Mr. Bill Matthews, General Dynamics

**A "Hands- on" Approach to Demilitarization Safety Program Management** Mr. Richard Witiak, General Dynamics- OTS

#### Session I- B

Session Chair, Mr. Stan Rising, Northrop Grumman

**Update on Demil Technology Development Projects at General Atomics** Mr. James Elliott, General Atomics

**Treatment Technologies For Perchlorate Containing Effluents** Mr. Edward Coppola, Applied Research Associates

**Dynasafe Confined Detonation Chambers - A New Tool for High Production Rate, Environmentally Sound, Low Cost Demil** Mr. Harley Heaton, UXB International Inc.

**Kvg-16 Industrial Detonation Chamber For Disposal Of Pyrotechnic Munitions** Dr. Marcel Hanus, OZM Research, Czech Republic

Session Chair, Mr. Orest Hrycak, OPM Demilitarization

Second Generation On- Line DEMIL Database Enhancements and Upgrades Mr. Robert Sontheimer, General Dynamics-OTS

**Using MACS to Quantify Your ISO 14001 EMS** Dr. George Thompson, CCS

#### A Great Demil Success Story - Innovative Reuse of JA2 Propellant

Dr. David Grymonpre, General Dynamics-OTS

#### **Small Arms Brass Recycling and Reclamation**

Mr. Brent Hunt, Ammunition Equipment Directorate

#### Session II-B

Session Chair, Mr. Walt Wapman, SNL

**Robotic Assembly of Three-Dimensional Heterogeneous MEMS Devices** Mr. Walt Wapman, Sandia National Laboratories

**Molten Salt Oxidation Application in the Republic of Korea** Mr. Tim Rivers, MSE Technology Applications, Inc.

Propellant Stabilizer Analysis by Thin-Layer Chromatography the Process of Fielding the Technology

Mr. Richard Whipple, Lawrence Livermore National Laboratory

#### Point of Application Synthesis of Sensitive Explosive

Mr. Karl Wally, Sandia National Laboratories

#### Session III- A

Session Chair, Mr. Tyrone Nordquist, DAC

**Environmental Support for the General Dynamics Demil Team** Mr. Carl Christiansen, EASE, Inc

**Use of Liquid (Emulsion) Explosives for Bulk Disposal of Ammunition** Dr. Dov Herskowits, EMI, Isreal

**Canister charge: The Problem with Old Munitions in the Stockpile** Mr. Joakim Hagvall, FOI-Swedish Defence Research Agency

Automated Tactical Ammunition Classification System (ATACS) Mr. Bruce Ramm, Defense Ammunition Center

### Session Chair, Mr. Ray Goldstein, U.S. Army ARDEC

#### **Recovery of Magnesium from Illumination Flares**

Mr. Ralph Hayes, El Dorado Engineering Inc. and Mr.Stuart Nemiroff, U.S. Army ARDEC

#### **Ultrasonic Fragmentation of Cast Energetic Materials**

Mr. David Emery, ARDEC and Ms. Catherine Malins, TPL, Inc.

#### Recovery and Reuse of Core Ingredients from Decommissioned/Obsolete Gun Propellant

Dr. Nese Orbey, Foster-Miller, Inc.

#### Acid Digestion Process for Unexploded Ordnance (UXO) Mr. Ed Groth, Battelle

<u>Session IV- A</u> Session Chair, Dr. Solim Kwak, DAC

#### ActoDemil Propellant Conversion to Fertilizer

Mr. Nand Kaushik, ArcTech, Inc.

Particle Aerosol Mass Spectrometer Dr. David Fergenson, Lawrence Livermore National Labs

**Theoretical and Experimental Analysis of the Photo- Catalytic Degradation of Organic Molecules using Free- Base Porphyrins** Dr. Tom Collins, Oklahoma State University

#### Photocatalytic Destruction of TNT and RDX

Dr. James Harmon, Oklahoma State University

#### Session IV-B Session Chair, Mr. Dan Burch, NSWC Crane

**Structural Response, Munition Destruction Capabilities and Environmental Testing Results for a Large Controlled Detonation Chamber (CDC)** Dr. Jay Quimby, CH2MHILL

#### Explosive D Processing Facility Transition

Mr. Ryan Smith, Gradient Technology

**Reuse of Gun Propellant as Flashless Powder for Small Arms** Mr. Thane Morgan, TPL Inc.

**Validating the Performance of an Integrated Waterjet Cutting Fixture** Dr. David Summers, University of Missouri-Rolla

#### <u>Session V-A</u> Session Chair, Mr. Ed Ansell, DAC

**Closed Loop Processing of Energetics to Safely Eliminate Emissions** Mr. Brian Butters, Purifics ES, Inc.

**Characterization of Particulate Emissions from Missile Motor Detonation Activities** Dr. Michael McFarland, Utah State University

#### **Permitting of Facilities Treating Energetic Wastes by Open Burn and/or Open Detonation** Ms. Stacy Braye, Environmental Protection Agency

**Pine Bluff Arsenal: Cleanup of White Phosphorous** Mr. Shahrukh Kanga, PIKA International, Inc.

> <u>Session V-B</u> Session Chair, Mr. Aaron Williams, DAC

#### **Induction Heating of Munitions**

Mr. Mike Johnson, NSWC Crane

#### **Transportable Flashing Furnace (TFF) Demonstration**

Mr. Ralph Hayes, El Dorado Engineering Inc.

#### **Manufacturing Blasting Agent from Gun Propellants Update** Mr. Kevin Hansen, TPL Inc.

#### Overview of the Robotic ADAM Projectile Download Workcell for the Munitions Cryofracture Demilitarization Facility and of a Robotic MLRS Warhead Download Workcell

Mr. Walter Wapman, Sandia National Laboratories

#### Session VI- A Session Chair, Mr. Greg Olson, DAC

### Propellant Stability Screening Using the APE 1995 NIR Scanner for Demil and Surveillance Ops

Ms. Terri Haskins, Geo-Centers, Inc.

#### **ARDEC Spectroscopic Detection of Explosives** Ms. Karen Shaw, SIAC

**Demilitarization of Munitions Recovered From Burial Sites Using High Production Rate Confined Detonation Chambers** Mr. Harley Heaton, UXB International

Solutions To Demil/Disposal Challenges Demilitarization of Training Munitions and Range Residue

Mr. John Stine, UXB International, Inc.

#### Session VI- B Session Chair, Mr. Gary Mescavage, ARDEC

**Cryofracture Demilitarization Program** Mr. John Follin, General Atomics and Ms. Florence Elie, ARDEC

**The Cryofracture Demilitarization Process : An Evolving Technology** Mr. John Follin, General Atomics

**Testing and Optimization of a Mobile Plasma Treatment System (MPTS)** Mr. Francis Sullivan, US Army ARDEC

**Development of a Plasma Ordnance Demilitarization System (PODS) for Pyrotechnic Ordnance** Mr. Daniel Flynn, US Army ARDEC

#### Session VII- A Session Chair, Mr. Josh Geary, NSWC Crane

**Requalification of Recovered HMX in DOD and DOE Formulations** Dr. Randy Johnson, TPL, Inc. and Ms. Tiffany McGregor, NSWC Indian Head Division

### **Operational Experience in Photocatalysis: Treatment of Pink Water, Nitroglycerine & Chemical Warfare Agents**

Mr. Brian Butters, Purifics ES Inc.

MIDAS Technology Trees Mr. Chris DiLorenzo, Defense Ammunition Center

> <u>Session VII- B</u> Session Chair, Dr. Keith Clift, DAC

#### **Missile Recycling Center**

Mr. Jeff Wright, US Army Aviation and Missile Research Development and Engineering Center

**Controlled Detonation "DAVINCH" for Chemical Weapon Destruction: A Further Report on Kanda Port Old Chemical Weapons Project in Japan** Mr. Joseph Asahina, Kobe Steel

### Actual Application of the 2005 U.S. Army Regulation on Chemical Agents to DAVINCH

Mr. Ryusuke Kitamura, Kobe Steel

### Arsenic treatment and its Behavior of the DA and DC Destruction Process Through DA VINCH Detonation Process

Mr. Tsuyoshi Imakita, Kobe Steel

#### **Provided but not Presented**

#### **JOCG Program Review**

Mr. James Q. Wheeler, Chairman, JOCG Munitions Demilitarization/Disposal Subgroup

#### 2006 Global Demil Symposium & Exhibition Preface

The 14th annual symposium was held on 1-5 May 2006 in Indianapolis, IN. The symposium featured more than 400 participants representing 11 countries; with 36 exhibits, and 82 formal presentations on policy, execution, and RDT&E for conventional, tactical, chemical and strategic munitions demil. Mr. Randall Burcham, Crane Army Ammunition Activity (CAAA), Lead Demil Engineer, was presented the 12th John L. Byrd, Jr. Award for Excellence in Munitions Demilitarization for his efforts in innovative demilitarization operations. BG James Rogers, CG, JMC, delivered the keynote address, addressing the complementary roles we play in the war on terror and the spread of democracy. Ms. Shannon Cunniff, Office of Secretary of Defense, Special Assistant for Emerging Contaminants, presented an OSD "Chemicals of Concern" perspective. LTC Brian Raftery, PM Demilitarization; Mr. Lou Ligeno, JMC; and Mr. Larry Gunter presented additional details on recent demil successes; while Mr. Ralph Hayes, El Dorado Engineering, and Mr. Wilfried Meyer, General Dynamics OTS, presented industry initiatives. COL Ki-Soo Lee, Korean Ministry of Defense, presented the status of the Joint US-ROK Demil Facility (DEFAC). Mr. Peter Courtney-Green, NATO Maintenance and Supply Agency (NAMSA), provided an international perspective, and Mr. Keith Angles, Huntsville COE, presented a coalition munitions clearance (CMC) update. Numerous other operational/R&D program reviews, and environmental and demil related breakout meetings. Volume 19 of the JOCG Demil Express was distributed during the conference.

COL Todd Smith, Commander CAAA, and the Crane Division Naval Surface Warfare Center, hosted tours of CAAA demilitarization execution operations and Navy R&D initiatives on 5 May, with nearly 120 meeting participants.

The Joint Ordnance Commanders Group (JOCG) and the National Defense Industrial Association (NDIA) would like to thank everyone for their participation at this event.

### 15th Annual Demil Users Group Meeting

### 17-18 October 2006

Amil Users Group Meeti

To register contact: Nick Smith Demil Users Group Coordinator 918-420-8139 robert.n.smith@us.army.mil Defense Ammunition Center BLDG 35 DAC-TD 1 C-Tree RD. McAlester, OK 74501

### The Riviera Hotel and Casino

Las Vegas, Nevada

For room reservations call 1-800-634-6753

#### **IMPORTANT DATES:**

24 Jul 06 – Call for papers/abstracts
14 Aug 06 – Deadline for abstracts
28 Aug 06 – Final Agenda published

# **2007 GLOBAL DEMILITARIZATION SYMPOSIUM AND EXHIBITION** 14-17 May 2007 The Hilton

## Ren<mark>o, N</mark>V

Important Dates:

**29** Nov 06 - Call for papers is distributed by NDIA to announce the Symposium

11 Jan 07 - Deadline for Abstracts

26 Feb 07 - Program Agenda Released

NATIONAL DEFENSE INDUSTRIAL A SSOCIATION

For Room Reservations Call 1-800-648-5080 Request group rate for "2007 Demil Conference"

#### Mr. Kenneth Adkins

**Mr. Robert Anderson** 

1 Tooele Army Depot

Tooele UT 84074-5003

Mr. Joseph Asahina

Iwayanakachi, Nada-Ku

k.kasahina@engnet.kobelco.co.jp

robert.anderson@us.army.mil

**Tooele Army Depot** 

Bldg 1046

(435)833-5071

Kobe Steel Ltd

Kobe 657-0845

81782617042

2-7 4-Chome

JAPAN

Defense Ammunition Center 1 C Tree Rd. McAlester OK 74501 kenneth.d.adkins@us.army.mil (918)420-8236

#### Mr. Timothy Alexander

Army Environmental Center 5179 Hoadley Road, Bldg 4480 Apg-Ea MD 21010 timothy.a.alexander@us.army.mil (410)436-1613

#### Mr. Walter Angles

U.S. Army Corps of Engineer, Huntsville Center 4820 University Square 2K402 Huntsville AL 35817 Walter.Angles@hnd01.usace.army.mil (256)895-1324

#### Ms. Maureen Audley

Applied Ordnance Technology, Inc. 4473 Indian Head Hwy Indian Head MD 20640 maudley@aot.com (301)753-5600

#### Ms. Elizabeth Bartlett

U.S. EPA 61 Forsyth St SW MC 4WD-RPB Atlanta GA 30303 barlett.eliizabeth@epa.gov (404)562-8435

#### Miss Jean Bergeron

Directorate Armament Sustainment 101 Colonel By Dr MGen Pearkes Bldg. Ottawa ON K1A 0K2 CANADA bergeron.gaj@forces.gc.co (819)994-9492

#### Mr. Glenn Beach

Cybernet Systems Corporation 727 Airport Blvd. Ann Arbor MI 48108 gbeach@cybernet.com (734)668-2567

#### **CW2 Kiwon Anderson**

Ft. Irwin Ammunition Supply Point ASP Road Bldg. 7600 Ft. Irwin CA 92310 kiwon.anderson@us.army.mil (760)380-4251

#### Mr. Eddie Ansell

Defense Ammunition Center 1 C-Tree Rd Bldg 35 McAlester OK 74501-9053 ed.ansell@dac.army.mil (918)420-8081

#### Mr. Bart Barthold

NDCEE 100 CTC Dr Johnstown PA 15904 barthlof@ctc.com (812)825-2390

#### Mr. Howard Beardsley

Booz Allen Hamilton 4692 Millennium Dr Belcamp MD 21017-1535 beardsley\_howard@bah.com (410)297-2528

#### Dr. Hans Beutelman

Tybrin Corporation 307 E Popson Ave Bldg 1400 Edwards AFB CA 93524-6600 hans.beutelman.ctr@edwards.af.mil (661)277-2177

#### Mr. John Bezner

Lockheed Martin Missiles and Fire Control P.O. Box 65003 MS:MC-50 Dallas TX 75265-0003 john.bezner@Imco.com (972)603-2640

#### Mr. Randel Bigelow Jr.

Defense Ammunition Center 1 C Tree Rd Bldg. 35 McAlester OK 74501 randy.bigelow@us.army.mil (918)420-8485

#### Mr. David Bluford

ATK Thiokol P.O. Box 707 Brigham City UT 84301-0707 david.bluford@atk.com (435)863-6174

#### Mr. Terry Bone

75 CEG/CEU 7302 Wardleigh Road Bldg. #15 Hill AFB UT 84056 terry.bone@hill.af.mil (801)777-1539

#### Mr. William Bovenschen

Science Applications International Corporation RR 6 Box 28 Highway 231 South Bloomfield IN 47424 bovenschenw@usbloomfield.mail.saic.com (812)384-3587

#### Mr. Reijo Bragberg

Nammo Demil Division Vingåkersverken Vingåker 64392 SWEEDEN reijo.bragberg@nammo.com +46 151 19518

#### Mr. Steve Biles

Bouldin & Lawson, LLC PO Box 7177 McMinnville TN 37111 sbiles@bouldinlawson.com (931)668-4090

#### Ms. Cindy Bogue

Blue Grass Army Depot 2091 Kingston Hwy Richmond KY 40475-5105 cindy.bogue@us.army.mil (859)779-6469

#### Dr. Renato Bonora

University od Padua Italy Dept. of Industrial Chemical Processes Renato Bonora Dipartimento di Processi Chimici dell'Ingegneria Via Marzolo, 9 Padova 35131 ITALY renato.bonora@unipd.it

#### Mr. James Bowie

U.S. Army College HQ's CFC C4, Youngsan Seoul APO AP 17013 bowiejf@aol.com (717)243-3124

#### Mr. Jay Brannam

ASA (ALT) 5804 Hall St Burke VA 22015 jay.brannam@us.army.mil (703)604-7221

#### Mr. D. Brint Bixler

CH2M Hill 13921 Park Center Road Suite 600 Herndon VA 20171-3241 bbixler@ch2m.com (703)471-1441

#### Ms. Lois Bohne

Naval Ordnance Safety Security Activity 23 Strauss Ave Farragut Hall Building D-323 Indian Head MD 20640-1541 bohnels@ih.navy.mil (301)744-4906

#### Mr. Steven Bormet

Argonne National Laboratory 9700 S. Cass Avenue Suite 900 Argonne IL 60439 smbormet@anl.gov (630)252-7675

#### Mr. James Bracey

OO-ALC/WMCI 6043 Elm Lane Bldg 1246 Hill AFB UT 84056-5819 james.bracey@hill.af.mil (801)775-3065

#### Ms. Stacy Braye

USEPA 75 Hawthorne Street WST-4 San Francisco CA 94105 braye.stacy@epa.gov (415)972-3345

#### Mr. Richard Brewster

Mr. Stephen Brownrigg

182 Palomino Dr

(819)994-2411

Mr. Dan Burch

300 Highway 361

Crane IN 47522

(812)854-3505

NSWC. Crane Division

Code 4073, Bldg 2540

danny.burch@navy.mil

CANADA

Kanata ON K2M 1P2

National Defense of Canada

brownrigg.sp@forces.gc.ca

Ellwood National Forge Company 1 Front St. Irvine PA 16329-1801 rbrewster@elwd.com (814)563-8727

#### Mr. Matthew Brogneri

U.S. Army ARDEC Attn: AMSRD-AAR-AIL-LA Picatinny NJ 07806 mbrogn@pica.army.mil (973)724-1557

#### Mr. Paul Bryan

Day & Zimmermann, Inc. 23018 Rooks Rd. Suite A Parsons KS 67357-8403 paul.bryan@dzikansas.com (620)421-7473

#### Mr. Randall Burcham

Crane Army Ammunition Activity SJMCN-MEE Crane IN 47522-5099 randall.burcham@us.army.mil (812)854-1353

#### Mr. Charles Burton

AMTEC 500 Wynn Dr Nw Suite 314 Huntsville AL 35816-3462 hburton@amtec-corp.com (256)759-2918

#### Mr. Vahik Chamras

Oklahoma State University 145 Phyics Sciences Stillwater OK 74078 v.chamras@okstate.edu (405)744-7982

#### Mr. Jim Carr

QinetiQ New Ranges Shoeburyness Southend on Sea UNITED KINGDOM jmcarr@qinetiq.com 0044170238

#### Mr. Carl Christiansen

EASE, Inc. 211 East Broadway Suite 204 Salt Lake City UT 84111 ease@xmission.com (801)539-0100

#### Ms. Sheila Brown

QuantiTech, Inc. 300 Voyager Way Huntsville AL 35806 Sheila.Brown@quantitech.com (256)650-6263 Ext. 206

#### Mr. David Burbank

ATK Thiokol P.O. Box 707 Brigham City UT 84301-0707 david.burbank@atk.com (435)863-2363

#### Mrs. Shania Burrows

Aviation and Missile Life Cycle Managment Command G-3 Operations Bldg 5308 Sparkman Circle Huntsville AL 35898 shania.burrows@us.army.mil (256)876-6156

#### Mr. Tom Carr

Camber Corporation 255 Borelli Rd New Market AL 35761-9416 tcarr@camber.com (256)379-4304

#### Dr. Kyong Chun

Argonne National Laboratory 955 L'Enfant Plaza, Sw Suite 6000 Washington DC 20024-2112 kcchun@anl.gov (202)488-2435

#### Ms. Wendy Church

PIKA International, inc. 12919 Southwest Freeway Stafford TX 77477 wchurch@pikainc.com (281)340-5525

#### Mr. Keith Clift

Defense Ammunition Center 1 C Tree Rd (Attn: Sjmac-Tdr) Bldg 35 McAlester OK 74501 keith.clift@dac.army.mil (918)420-8084

#### Mr. Justin Conklin

U.S. Army ARDEC Attn: AMSRD-AAR-AIL-LA Picatinny Arsenal NJ 07806 justin.conklin1@pica.army.mil (973)724-3475

#### Mr. James Cornell

ATK Thiokol P.O. Box 707 Brigham City UT 84301-0707 james.cornell@atk.com (435)863-3953

#### Mr. Matt Coverdale

Premier Technology, Inc. 170 E. Siphon Rd. Pocatello ID 83202 mcoverdale@premiertechnology.cc (208)760-9193

#### Mr. Clifford Cichowlaz

Day & Zimmermann, Inc. 2 South Maine Building #2 Hawthorne NV 89415 clifford.cichowlaz@dzhc.com (775)945-7660

#### Mr. David Collins

DGM IPT Spur 9, Crescent Block Ensleigh Site Bath BA1 5AB UNITED KINGDOM david.collins360@mod.uk 441225467919

#### Ms Melinda Cook

McAlester Army Ammunition Plant SJMMC-LOS 1 C Tree Rd. McAlester OK 74501 melinda.cook@mcaap.army.mil (918)420-7312

#### Mr. Julian Cothran

Precision Fires Rocket & Missile System 5250 Martin Rd SFAE-MSLS-TM Redstone Arsenal AL 35898 bev.overman@us.army.mil (256)876-5230

#### Mr. Randall Cramer

NSWC, Indian Head Division 101 Strauss Ave. Indian Head MD 20640 randall.cramer@navy.mil (301)744-4279

#### Dr. Kerry Clark

NSWC, Indian Head Division 101 Strauss Ave Bldg. 1864 Indian Head MD 20640 kerry.a.clark@navy.mil (301)744-4102

#### **Dr. Thomas Collins**

Oklahoma State University/CIED 310 WWC OK. State University Stillwater OK 74078 thomas.collins@okstate.edu (405)744-2468

#### Mr. Edward Coppola

Applied Research Associates 430 West 5th Street Suite 700 Panama City FL 32401 ecoppola@ara.com (850)914-3188

#### Mr. Peter Courtney-Green

NATO Maintenance & Supply Agency 13, Rue De La Gare Capellen 3302 LUXEMBOURG pcourtney-green@namsa.nato.int 352 3063 6447

#### Mr. George Crandell

Technikon 5301 Price Ave Mcclellan CA 95652-2401 gcrandell@technikonllc.com (916)929-8001

#### Mr. Jim Creekmore

Clean Harbors Environmental Services 200 Arbor Lake Dr Columbia SC 29223 creekmore.james@cleanharbors.com (803)691-3421

#### Mr. Bryan Crist

El Dorado Engineering, Inc. 2964 West 4700 South Salt Lake City UT 84118 bcrist@eldoradoengineering.com (801)966-8288

#### Ms. Lou Crosby

Anniston Defense Munitions Center 7 Frankford Ave Anniston AL 36201-4199 mary.s.crosby@us.army.mil (256)240-3500

Office of the Secretary of Defense

#### Ms. Donna Crow

Anniston Army Depot 7 Frankford Ave Bldg 16 Anniston AL 36201 donna.crow@us.army.mil (256)741-5123

#### Mr. Everette Crumpler III

Franklin Engineering 8005 East Van Hook Milan TN 38358 ecrumpler3@bellsouth.net (731)686-1776

#### Mrs. Monika Curcione

General Dynamics-OTS 11399 16th Court North, Suite 200 St. Petersburg FL 33716 (727)578-8196

#### Mr. Samuel Dallstream

Munitions Division, Army DCS G-4 ATTN: DALO-SMA, Room 1D343 500 Army Pentagon Washington DC 20310-0500 samuel.dallstream@hqda.army.mil (703)614-4058

#### Mr. Richard Davis

Ms. Shannon Cunniff

1225 South Clark Street

shannon.cunniff@osd.mil

Arlington VA 22202

(703)604-1529

ECC 1240 Bayshore Hwy Burlingame CA 94010 rdavis@ecc.net (650)347-1555

#### Dr. Thomas DeAngelis

Science Applications International Corporation Building 3028 Picatinny NJ 07806 thomas.p.deangelis@saic.com (973)366-3200

#### **Ms. Cindy Diveley**

Navy Operational Logistics Support Center 5450 Carisle Pike P.o Box 2011 Mechanicsburg PA 17055 cindy.diveley@navy.mil (717)605-2145

#### Mr. Chris Deighton

PENTARCH P/L Level 1, 99 Coventry Street South Melbourne Melbourne Victoria 3008 AUSTRALIA c.deighton@pentarch.biz 61396828677

#### Mr. Paul Doherty

Camp Stanley Storage Activity 25800 Ralph Fair Road Boerne TX 78015-4800 kenneth.lyons@us.army.mil (210)295-7410

#### Mr. Christopher DiLorenzo

Defense Ammuniton Center 1 C Tree Road Bldg. 35 McAlester OK 74501 christopher.dilorenzo@dac.army.mil (918)420-8084

#### Ms. Kathy Donaldson

QuantiTech, Inc. 300 Voyager Way Huntsville AL 35806 kathy.donaldson@us.army.mil (256)650-6263 Ext. 206

#### Ms. Kyra Donnell

CH2M Hill 151 Lafayette Dr, Suite 110 Oak Ridge TN 37830 kdonnell@ch2m.com (865)483-9032

#### Mr. Glenn Earhart

ECC 1240 Bayshore Hwy Burlingame CA 94010 gearhart@ecc.net (650)347-1555

#### Mr. James Elliott

General Atomics 3550 General Atomics San Diego CA 92121 jim.elliott@ga.com (858)455-3374

#### Mr. Chris Dunn

2450 Crystal Dr Ste 800 Arlington VA 22202-3895 chris\_dunn@urscorp.com (703)418-3070

#### Mr. Neal Egan

MSE Technology Applications, Inc. 200 Technology Way Butte MT 59701 neal.egan@mse-ta.com (406)494-7367

#### Ms. Tena Ellis

Defense Ammunition Center 1 C Tree Rd. McAlester OK 74501 tena.ellis@us.army.mil (918)420-8014

#### Mr. Patrick Dupuis

Con Forces Ammuntion Depot Dundurn Littlecrow Avenue Bldg 268 Dundurn SK S0K 1K0 CANADA dupuis.pjc@forces.gc.ca (306)492-2135

#### Ms. Florence Elie-delacruz

U.S. ARMY RDECOM-ARDEC AMSRD-AAR-AEE-P, Bldg 321 Picatinny Arsenal NJ 07806-5000 felie@pica.army.mil (973)724-3859

#### Mr. Stephen Emerson

QinetiQ Bldg. 3 Environmental Test Center Essex SS3 9XJ UNITED KINGDOM sjemerson@qinetiq.com 441702383035

#### Mr. David Emery

U.S. Army RDECOM-ARDEC Bldg 321/ AMSRD-AAR-AEE-P Picatinny Arsenal NJ 07806-5000 demery@pica.army.mil (973)724-3332

#### COL(R) David Emling

Nammo Demil Division Vingåkersverken Vingåker 64392 SWEEDEN ola.pikner@nammo.com +46 151 19562 Mr. Bert Erickson

DDA Stragic Missiles 6011 Gum Lane Hill Afb UT 84056-5826 bert.erickson@hill.af.mil (801)775-3141

#### **Dr. Eric Erickson**

Naval Air Warfare Center Weapons Division 1900 N Knox Rd Stop 6303, Code 498230D China Lake CA 93555-6106 eric.d.erickson@navy.mil (760)939-1638

#### Mr. Thomas Erickson

Day & Zimmermann, Inc. 2 S Maine Ave Hawthorne NV 89415-9404 thomas.erickson3@us.army.mil (775)945-7587

#### Mr. Donald Fanning

Tooele Army Depot 1 Tooele Army Depot Bldg 1 Tooele UT 84074-5003 ronald.snyder@us.army.mil (435)833-2694

#### Dr. David Fergensen

Lawrence Livermore National Laboratory 7000 East Avenue Livermore CA 94550 fergenson1@llnl.gov (925)422-5530

#### Mr. Earl Finley

QuantiTech, Inc. 300 Voyager Way Suite 300 Huntsville AL 35806 earl.finley@quantitech.com (256)650-6263

#### Mr. John Follin

General Atomics 3550 General Atomics San Diego CA 92121 john.follin@ga.com (858)455-4405

#### Mr. William Fortner

19th SC (E) Support Operations Unit 5015 Box 931 APO AP 96218-5015 william.j.fortner@korea.army.mil 82534708903

#### Mr. Lyle Freeman

Premier Technology, Inc. 170 E. Siphon Rd. Pocatello ID 83202 Ifreeman@premiertechnology.cc (208)760-0805

#### Mr. Krag Filius

MSE Technology Applications, Inc. 200 Technology Way Butte MT 59701 krag.filius@mse-ta.com (406)494-7277

#### Mr. Tom Fitzgerald

Day & Zimmermann, Inc. 2 S Maine Ave Hawthorne NV 89415-9404 thomas.fitzgerald2@us.army.mil (775)945-7436

#### Mr. Robert Ford

Safety Management Services 1847 W. 9000 S West Jordan UT 84088 rford@sms-ink.com (801)567-0456

#### Mr. Robert Fossey

University of Missouri-Rolla 1006 Kings Highway Rolla MO 65409-0660 bubba@umr.edu (573)341-4319

#### Mr. David Fincher

Explo Systems Inc. 1702 Fourth St Louisiana Army Ammunition Plant Minden LA 71055 explosystems@bellsouth.net (318)382-8700

#### Mr. Daniel Flynn

U.S. Army RDECOM-ARDEC Bldg 321 AMSRD-AAR-AEE-P Picatinny Arsenal NJ 07806-5000 dflynn@pica.army.mil (973)724-8036

#### Mr. Nicolas Forget

Defence Construction Canada 350 Albert Street Constitution Square, 19th Floor Ottawa ON K1A 0K3 CANADA nicolas.forget@dcc-cdc-gc.ca (613)998-4529

#### Mr. James Frankovic

Environmental Technology Division US Army RDECOM-ARDEC Picatinny Arsenal NJ 07806-5000 jfrank@pica.army.mil (973)724-6239

#### Mr. Brooks Fry

BAE Systems Ordnance Systems 4509 W. Stone Dr Kingsport TN 37660 brooks.fry@baesystems.com (423)578-6000

#### Mr. Richard Fuller

Joint Munitions Command 1 Rock Island Arsenal SFSJM-LID Rock Island IL 61299 richard.fullerjr@us.army.mil (309)782-6306

#### Mr. Michael Gainer

Defense Ammunition Center 1 C Tree Rd. McAlester OK 74501 michael.h.gainer@us.army.mil (918)420-8904

#### Mr. Josh Geary

NSWC, Crane Division 300 Highway 361 Code 4073, Bldg 2540 Crane IN 47501 joshua.geary@navy.mil (812)854-6004

#### Mr. Ronald Going

Day & Zimmermann, Inc. 9 South Main Hawthorne NV 89415 ronald.going@us.army.mil (775)945-7244

#### Dr. Grzegorz Galecki

University of Missouri-Rolla 1006 Kingshighway St Rolla MO 65401-2921 ggalecki@umr.edu (573)341-4938

#### Mr. Steve Glaittli

ATK Thiokol P.O. Box 707 Brigham City UT 84302 steve.glaittli@atk.com (435)863-5890

#### Mr. Robert Golden

McAlester Army Ammo Plant 1 C Tree Rd. McAlester OK 74501-9002 robert.golden@us.army.mil (918)420-6366

#### Mr. Michael Garner

Spreewerk Luebben Börnichen 99 Lübben D-15907 GERMANY tritsch@spreewerk.com 011-49- 3546 28 200

#### Mr. Duane Goetsch

Gradient Technology 11080 Industrial Circle NW Elk River MN 55330 goetsch@gradtech.com (763)792-9990

#### Mr. Ray Goldstein

U.S. Army ARDEC Building 321 Picatinny NJ 07806-5000 rgold@pica.army.mil (973)724-4122

#### Ms. Elena Graves

Defense Ammunition Center 1 C Tree Rd Bldg. 35 McAlester OK 74501 elena.graves@us.army.mil (918)420-8052

#### Dr. David Grymonpre

General Dynamics-OTS 10101 Dr Martin Luther King Jr St N Saint Petersburg FL 33716-3807 dgrymonpre@stp.gd-ots.com (727)578-8363

#### Ms. Kathy Grimes

Crane Army Ammunition Activity 300 Crane Hwy 361 Crane IN 45722 kathy.grimes1@us.army.mil (812)854-5063

#### Mr. Ed Groth

Battelle Memorial Institute 1204 Technology Dr Aberdeen MD 21001-1228 grothe@battelle.org (410)306-8647

#### Mr. Larry Gulledge

159 Bason St Oakman AL 35579-3226 gulledgebiz@tds.net (205)622-2327

#### Mr. George Gunderman

Tennessee Valley Authority PO Box 1010 CTR 2U Muscle Shoals AL 35662-1010 glgunderman@tva.gov (256)386-2770

#### Mr. Larry Gunter

U.S. Army Aviation and Missile Command AMSAM-OPS-O Bldg 5308 Redstone Arsenal AL 35898 larry.gunter@us.army.mil (256)313-1645

#### Mr. Joakim Hagvall

FOI-Swedish Defence Research Agency Grindsjon Research Centre Tumba SE-14725 SWEEDEN joakim.hagvall@foi.se 468555039

#### Mr. Kevin Hansen

TPL, Inc. 3921 Academy Parkway North, NE Albuquerque NM 87109-4416 khansen@tplinc.com (505)344-6744

#### Mr. Darwin Harting

Indiana Ordnance Works Inc. 11452 Hwy 62 Ste 124 Charlestown IN 47111-1240 dharting@iowinc.com (812)256-4478

#### Mr. Ralph Hayes

El Dorado Engineering, Inc. 2964 West 4700 South Salt Lake City UT 84118 eldorado50@aol.com (801)966-8288

#### Mr. Terry Hachett

Joint Munitions Command 1 Rock Island Arsenal SFSJM-LID Rock Island IL 61299 terry.hackett@us.army.mil (304)782-6881

#### Mr. James Hale

USARPAC DDCS G-4 USARPAC APLG-MUM Bldg T-122 Fort Shafter HI 96858-5100 halej@shafter.army.mil (808)438-8103

#### Dr. Marcel Hanus

OZM Research Nadrazni 266 Hrochuv Tynec 53862 CZECH REPUBLIC hanus@ozm.cz 00420608746932

#### Ms. Terri Haskins

Science Applications International Corporation Building 3028 Picatinny Arsenal NJ 07806 terri.haskins@pica.army.mil (973)366-7842

#### Mr. Harley Heaton

UXB International, Inc. 1715 Pratt Dr Blacksburg VA 24060 harley.heaton@uxb.com (540)443-3700

#### Mr. Ronald Hackler

Valentec Systems Inc. 2629 York Avenue Minden LA 71055 rhackler@valentec.net (318)382-0933

#### Mr. Mark Hancock

NSWC, Indian Head Division 101 Strauss Ave. Indian Head MD 20640 mark.hancock@navy.mil (301)744-4279

#### Dr. James Harmon

Oklahoma State University Dept. of Physics Stillwater OK 74078 james.harmon@osu.edu (405)744-9692

#### **Mr. Donald Hastings**

AMTEC Corporation 500 Wynn Dr Ste. 314 Huntsville AL 35816-3429 Ihastings@amtec-corp.com (256)313-8095

#### Ms. Diana-Lynn Herbst

U.S. Army RDECOM-ARDEC Bldg.355 Picatinny Arsenal NJ 07806-5000 dianalynn.herbst@us.army.mil (973)724-4914

#### Dr. Dov Herskowits

Exploxive Manufacturing Industries P.O. Box 17 Zichron-Jacob 30900 ISRAEL dovh@explosives.co.il 97246299002

#### Mr. Gary Holbrook

Tooele Army Depot 1 Tooele Army Depot Bldg. 1005 Tooele UT 84074 holbroog@emh2.toole.army.mil (435)833-5014

#### Ms. Susan Honaker

ECC 1240 Bayshore Hwy Burlingame CA 94010 shonaker@ecc.net (650)347-1555

#### Ms. Sheri Hopewell

U.S. Army ARDEC Building 321 Picatinny NJ 07806-5000 hopewell@pica.army.mil (973)724-5690

#### Mr. Craig Huber

Building 900 9700 S. Cass Ave Argonne IL 60439 huber@anl.gov (630)252-3276

#### Mr. Harrell Hignight

Red River Munitions Center 100 Main Texarkana TX 75507-5000 hhignight@redriver-ex.army.mil (903)334-2437

#### Mr. Malcolm Holden

QinetiQ Inc ETC Foulness Island Shoeburyness Essex SS3 9XJ UNITED KINGDOM mjholden@qinetiq.com 441702383045

#### Mr. Peter Honey

QinetiQ MoD Shoeburyness Southend-on-Sea SS3 9SR UNITED KINGDOM pjhoney@tiscali.co.uk 1702383316

#### Mr. Orest Hrycak

PEO Ammo, OPM Demil Attn: SFAE-AMO-JS-D Bldg. 171 Annex Picatinny Arsenal NJ 07806-5000 ohrycak@pica.army.mil (973)724-6937

#### Mr. Jim Humphrey

QuantiTech, Inc. 300 Voyager Way Huntsville AL 35806 james.humphrey5@us.army.mil (256)650-6263 Ext. 206

#### Mr. Ivan Chin Kian Ho

Defence Science & Technology Agency 1 Depot Rd #03-01j Singapore 109679 SINGAPORE hliamchi@dsta.gov.sg (656)373-2103

#### Mr. Richard Holthouser

Pika International Inc. 12919 Southwest Freeway Suite 190 Stafford TX 77477 rholthouser@pikainc.com (281)340-5525

#### Ms. Deborah Hookway

Camber Corporation 9 Grove Terrace Sparta NJ 07871-1313 dhookway@pica.army.mil (973)724-2450

#### Dr. Peter Hsu

Lawrence Livermore National Laboratory 7000 East Avenue Livermore CA 94550 hsu7@llnl.gov (925)422-0317

#### Mr. Brent Hunt

Ammunition Equipment Directorate 1 Tooele Army Depot Bldg. 9 Tooele UT 84074 brent.hunt@us.army.mil (435)833-5045

#### Mr. Paul Ihrke

PIKA International, inc. 12919 Southwest Freeway STAFFORD TX 77477 pihrke@pikainc.com (281)340-5525

#### Mr. James Jensen

Bowen, Collins & Associates 756 East 12200 South Draper UT 84020 jjensen@bowencollins.com (801)495-2224

#### Mr. Randy Johnson

TPL, Inc. 3921 Academy Parkway North Ne Albuquerque NM 87109 rajohnson@tplinc.com (505)344-6744

#### Ms. Monique Juegler

EBV Explosives Environmental Company P.O. Box 1386 Joplin MO 64802 monique.juegler@ebveec.com (417)624-0212

#### Mr. Shahrukh Kanga

Pika International, Inc. 12919 Southwest Freeway Suite 190 Stafford TX 77477 skanga@pikainc.com (281)340-5525

#### Dr. Tsuyoshi Imakita

Kobelco Research Institute, Inc. 1-5-5 Takatsuksdai Nishi-ku Kobe 651-2271 JAPAN imakita@kobelcokoken.co.jp 011810789925193

#### Mr. Gyu Bong Jeong

HQ Army of ROK PO box #501-7, Boonam-ri, namseonmyeon, Gyeryong-si, Chungnam, South Korea Gyeryong SOUTH KOREA saclos2000@yahoo.co.kr 0425504240

#### Mr. Darwin Jones

Tooele Army Depot 1 Tooele Army Depot Bldg 1 Tooele UT 84074-5003 darwin.jones@us.army.mil (435)833-2694

#### Ms. Heidi Jacobus

Cybernet Systems Corporation 727 Airport Blvd. Ann Arbor MI 48108 heidi@cybernet.com (734)668-2567

#### Mr. Michael Johnson

NSWC, Crane Division 300 Highway 361 Bldg 2540 Crane IN 47522-5001 michael.e.johnson1@navy.mil (812)854-5665

#### Mr. Gene Jordan

Anniston Defense Munitions Center 7 Frankford Ave Anniston AL 36201-4199 gene.l.jordan@us.army.mil (256)235-4155

#### Mr. Stanley Kahn

U.S. Army ARDEC Bldg 94 Picatinny NJ 07806 skahn@pica.army.mil (973)724-5915 Mr. Joel Kallenberger

Blue Grass Army Depot 2091 Kingston Hwy Richmond KY 40475-5105 joel.kallenberger@us.army.mil (859)779-6605

#### Ms. Rose-Marie Karlsson

FOI Swedish Defence Research Agency Grindsjon Research Centre Tumba SE-14725 SWITZERLAND rmkar@foi.se 468 5550 4040

#### Mr. Nand Kaushik

Arctech, Inc. 14100 Park Meadow Dr. Chantilly VA 20151 nkaushik@archtech.com (703)222-0280

#### Mr. Phillip Keith

NSWC, Crane Division 300 HWY 361 bldg. 361 Crane IN 47522 phillip.keith@navy.mil (812)854-6157

#### Mr. Kevin Kennedy

Dr. Sunhwan Kim

Daejon 305-156

SOUTH KOREA

82427292430

shkim@hanwha.co.kr

R & D Center HANWHA Co.

52-1 Wotsam-dong Yuseong-gu

Chemical Compliance Systems, Inc. 706 State Route 15 S Ste 207 Lake Hopatcong NJ 07849-2250 kevinkennedy@chemply.com (973)663-2148

#### Mr. William Kelso

Parsons 1700 BRdway Ste 900 Denver CO 80290-0901 william.kelso@parsons.com (303)764-1932

#### Mr. Harvard Kim

95-102 Paikauhale Place Mililani HI 96789 kimh054@hawaii.rr.com (808)256-7355

#### Mr. Tony King

U.S. Army AMCOM G-3 AMCOM G-3 AMSAM-OPS-O Redstone Arsenal AL 35898 Tony.King@redstone.army.mil (256)842-0814

#### Mr. Ryusuke Kitamura

Kobe Steel Ltd 2-7 4-chome IWAYANAKAMACHL NADA-KU Kobe 657-0845 JAPAN r.kitamura@engnet.kobelco.co.jp 011810782617942

#### Ms. Paula Kramer

Tooele Army Depot 1 Tooele Army Depot Bldg 1 Tooele UT 84074-5003 paula.kramer@us.army.mil (435)833-2694

#### Mr. Paul Klara

U.S. Army Aberdeen Test Center 400 Colleran Rd CSTE-DTC-AT-SL-ME Aberdeen Proving Grd MD 21005-5059 paul.klara@atc.army.mil (410)278-4729

#### Mr. Shinya Kuwahara

Kobe Steel Ltd. Kitashinagawa 5 cyome 9-12 Shinagawa Tokyo 657-0845 JAPAN s.kuwahara@engnet.kobelco.co.jp 81.78.261.7042

#### Mr. Paul Kendall

GEOMET Technologies, LLC 20251 Century Boulevard Germantown MD 20874-1192 pkendall@geomet.com (301)428-9898

#### Dr. Jae-Kyung Kim

Agency for Defense Development Yuseung P.O.Box 35-5 Yuseung/Daejon 305-600 SOUTH KOREA jaekkim@add.re.kr 82428214164

#### LTC Andre Kirnes

Department of the Army SFAE-AMO-JS Building 171 Picatinny Arsenal NJ 07806-5000 akirnes@pica.army.mil (973)724-7073

#### Mr. Young-Hoon Kong

HQ Army of ROK PO box #501-7, Boonam-ri, namseonmyeon, Gyeryong-si, Chungnam, South Korea Gyeryong SOUTH KOREA kammo48@empal.com 0425504245

#### Dr. Solim Kwak

Defense Ammunition Center 1 C Tree Rd, Bldg 35 McAlester OK 74501 solim.kwak@dac.army.mil (918)420-8084

#### Mr. Douglas Lamothe

ECC 1240 Bayshore Hwy Burlingame CA 94010 dlamothe@ecc.net (650)347-1555 ext 151

#### Mr. John Landgraf

Crane Army Ammunition Activity 300 Highway 361 Crane IN 47522 landgrafj@crane.army.mil (812)854-5455

#### Ms. Lorraine Larsen-hallock

Cal-EPA 8800 Cal Center Dr Sacramento CA 95826 Ilarsenh@dtsc.ca.gov (916)255-3578

#### Mr. Mike Lasher

MSE Technology Applications, Inc. 200 Technology Way P.O. Box 4078 Butte MT 59711 mike.lasher@mse-ta.com (406)494-7252

#### Mr. Chad Lasson

El Dorado Engineering, Inc. 2964 West 4700 South Salt Lake City UT 84118 chad@eldoradoengineering.com (801)966-8288

#### Mr. David Lawson

Department of Environmental Quality 707 North Robinson P.O. Box 1677 Oklahoma City OK 73101-1677 david.lawson@dea.gov (405)702-1116

#### Mr. Jung Ho Lee

Hanwha Corporation Hanwha Bldg 25th Floor #1 Changgyo-Dong Seoul 100-797 SOUTH KOREA furseal@hanwha.co.kr 82 2 729 1757

#### Ms. Jennifer Lefeaux

Defense Group Inc. Raleigh NC 27601 jlefeaux@earthlink.net

#### Miss Eumsoon Lee

Military of National Denfense 22 Etaewon-Ro Yongsan-Gu Seoul 140-701 SOUTH KOREA ledoi012@hotmail.com 822748-5708

#### Mr. K.C. Lee

Explomd T.S. PTE LTD 80 Genting Lane 05-06 Genting Blk 34965 SINGAPORE jameslee@explomo.com (656)741-7855

#### Mr. Louis Lemay

Defence Construction Canada 350 Albert Street Constituiton Square, 19th Floor Ottawa ON K1A 0K3 CANADA Iouis.lemay@dcc-cdc.gc.ca (613)998-7287

#### Mr. Keith LaTorre

1093 Commerce Park Dr Ste 100 Oak Ridge TN 37830-8029 keith\_latorre@urscorp.com (865)220-8113

#### Mr. Jeff Lee

U.S. Army ARDEC AMSRD-AMR-PS-S Bldg 7120 Redstone Arsenal AL 35898 Jeffrey.L.Lee@us.army.mil (256)842-6514

#### Mr. Kisoo Lee

Ministry of National Defense 22 Itaewon-Ro Yongsan-Gu Seoul 140-701 SOUTH KOREA Iks22200@yahoo.co.kr 8227485740

#### Mr. Noah Lieb

Hughes Associates, Inc. 3610 Commerce Dr Ste 817 Baltimore MD 21227-1652 noahjbl@yahoo.com (410)737-8677

#### Mr. Louis Ligeno

Joint Munitions Command 1 Rock Island Arsenal SFSJM-CTD Rock Island IL 61299-6500 LIGENOL@AFSC.ARMY.MIL (309)782-8583

#### Mr. Christopher Livingston

Battelle Memorial Institute 1204 Technology Dr Aberdeen MD 21001-1228 livingstonc@battelle.org (410)306-8677

#### Mr. Kevin Lombardo

CH2M Hill 13921 Park Center Road Herndon VA 20171 kevin.lombardo@ch2m.com (703)471-6405

#### Mr. William Manion

Energetic Systems, Inc. LLC 56 Bello Point Dr Sunrise Beach MO 65079 Wmanion@sbcglobal.net (573)286-1507

#### Mr. Keith Martin

American Ordnance LLC 2280 Hwy 104 West Suite 2 Milan TN 38358 (731)686-6957

#### Mr. Mitch Lindsay

CH2M Hill 215 South State Street, Suite 1000 Salt Lake City UT 84111 mitch.lindsay@ch2m.com (435)901-8709

#### Mr. Tony Livingston

Joint Munitions Command 1 Rock Island Arseal SFSJM-LID Rock Island IL 61299-6500 LIVINGSTONT@AFSC.ARMY.MIL (309)782-0082

#### Mr. Jerry Lusk

Navy Operational Logistics Support Center 5450 Carisle Pike P.o Box 2011 Mechanicsburg PA 17055 jerry.lusk@navy.mil (717)605-3801

#### Mr. James Marsh

e-PEAK Inc. SDVOSB 311 Diamond Oaks Dr Weatherford TX 76087 jmarsh@epeak.biz (817)596-8656

#### Mr. Lyn Little

Defense Ammunition Center 1 C-Tree Rd Bldg 35 McAlester OK 74501-9002 lyn.little@us.army.mil (918)420-8808

#### Mr. Jim Lohr

PIKA International, inc. 12919 Southwest Freeway Stafford TX 77477 jlohr@pikainc.com (281)340-5525

#### **Ms. Catherine Malins**

TPL, Inc. 3921 Academy Parkway North Ne Albuquerque NM 87109 cmalins@tplinc.com (505)344-6744

#### Ms. Janet Martin

Defense Ammunition Center 1579 Hoadley Road Bldg 4430 Aberdeen Proving Grd MD 21010 janet.martin@aec.apgea.army.mil (410)436-6839

#### Mr. John Masengarb

QuantiTech, Inc. 300 Voyager Way Huntsville AL 35806 john.masengarb1@us.army.mil (256)650-6263 Ext. 206

#### Mr. Shin Masuda

NOF Corporation 9434 Dwyer Ct Durham CA 95938-9402 shinmasuda@earthlink.net (530)892-1355

#### Mr. Scott Matthews

Science Applications International Corporation RR 6 Box 28 Bloomfield IN 47424 scott.a.matthews@saic.com (812)384-3587 ext 207

#### Dr. Michael Mcfarland

Utah State University 1405 Mount Logan Dr Logan UT 84321 farlandm@msn.com (435)753-3608

Mr. Chris McLean

314 Longs Corner Rd

canadianflo@dtc.army.mil

Command

5057

U.S. Army Developmental Test

Aberdeen Proving Grd MD 21005-

#### Mr. Barry McCall

Defense Ammunition Center 1 C Tree Rd. McAlester OK 74501 barry.mccall@dac.army.mil (918)420-8198

#### Mrs. Tiffany McGregor

NSWC, Indian Head Division 101 Strauss Ave Bldg. 302 Indian Head MD 20640-1542 tiffany.mcgregor@navy.mil (301)744-1471

#### Ms. Holly Mendonca

Sandia National Laboratories P.O. Box 969 Livermore CA 94550-0969 hlmendo@sandia.gov (925)294-2199

#### Mr. Cliff Metcalf

(410)278-1072

TRI-Rinse, Inc. 5200 Manchester St. Louis MO 63110 cliff@tririnse.com (314)647-8338

#### Mr. Paul Miller

Gradient Technology 11080 Industrial Circle NW Elk River MN 55330 miller@gradtech.com (763)792-9990

#### Mr. Wilfried Meyer

General Dynamics-OTS 11399 16th Ct. North, Suite 200 St. Petersburg FL 33716 wmeyer@gd-ots.com (727)578-8274

#### Mr. Paul McDaniel

McAlester Army Ammunition Plant SJMMC-MO 1 C Tree Rd. McAlester OK 74501 paul.mcdaniel@mcaap.army.mil (918)420-6452

#### Mr. John McIlrath

Tetra Tech, Inc. 4960 Corporate Dr NW Ste 140 Huntsville AL 35805-6209 jmcilrath@tteci.com (256)430-3621

#### Mr. Gary Mescavage

U.S. Army ARDEC Building 321 Picatinny NJ 07806-5000 gmescava@pica.army.mil (973)724-4122

#### Mr. Jerry Miller

Tooele Army Depot Bldg. 1005 Tooele UT 84074 millerj@emh2.tooele.army.mil (435)833-5048

#### Mr. Robert Miller

Defense Ammunition Center 1 C Tree Road Building 35 McAllester OK 74501 robert.w.miller2@us.army.mil (918)420-8399

#### Mr. Alfred Mitchell III

P.O. Box 348 Columbus KS 66725 jmitchell@energetic-sys.com (620)597-2552

#### Ms. Linda Mitrik

General Dynamics-OTS 11399 16th Court N. Suite 200 St. Petersburg FL 33714 (727)578-8100

#### Mr. Thane Morgan

TPL, Inc. 3921 Academy Parkway North NE Albuquerque NM 87109 tmorgan@tplinc.com (505)344-6744

#### Mr. Roger Montoya

USAF Hill Air Force Base 7302 Wardleigh Road Bldg. 15 Hill AFB UT 84056-5008 roger.montoya@hill.af.mil (801)777-1546

#### Mr. Yasuhiro Morimoto

Kobe Steel Ltd. Kitashinagawa 5 cyome9-12 Shinagawa Tokyo 657-0845 JAPAN yasu.morimoto@engnet.kobelco.co.jp 81.78.261.7042

#### Dr. Gert Mueller

BAE Systems Ordnance Systems 4509 W Stone Dr Kingsport TN 37660-9009 gert.mueller@baessytems.com (423)578-6000

#### 350 Albert Sreet Constitution Square 19th Floor

Mr. Arthur Mulack

Ottawa ON K1A0K3 CANADA Arthur.Mulack@dcc-cdc.gc.ca (613)991-9975

#### Mr. Majid Moosavi

Defense Ammunition Center 1 C Tree Rd. McAlester OK 74501 majid.moosavi@dac.army.mil (918)420-8474

#### Mr. Amnon Mozes

Red Wings Ltd. 10,Plaut Str. P.O.Box 2062 Rehovot 76120 ISRAEL amnon@redwings.co.il 97289473993

#### Mr. Stephen Mullins

NDCEE 100 CTC Dr Johnstown PA 15904 mullins\_stephen@bah.com (814)269-2870

#### Mr. Paul Myrick

Lockheed Martin Corporation 1550 Crystal Dr Suite 404 Arlington VA 22202 paul.myrick@Imco.com (703)413-5240

#### Mr. Max Newman

UXB International, Inc. 15725 W Huntley Ct Surprise AZ 85374-5647 colonelbluemax@aol.com (623)546-3905

#### Mr. Kenneth Napier

Cybernet Systems Corporation 727 Airport Blvd. Ann Arbor MI 48108 knapier@cybernet.com (734)668-2567

#### Mr. Stuart Nemiroff

WECAC, ARDEC Attn: AMSTA-AR-WES Bldg. 321 Picatinny Arsenal NJ 07806-5000 stunmn@verizon.net (973)724-4087

#### Dr. Karl Nieman

Select Engineering Services 75th CEG/CEV 7274 Wardleigh Road Hill Air Force Base UT 84056-5137 karl.nieman@hill.af.mil (801)777-5788

#### Mr. Tyrone Nordquist

Defense Ammunition Center 1 C-Tree Rd Bldg 35 McAlester OK 74501-9002 tyrone.nordquist@dac.army.mil (918)420-8044

#### Mr. Larry Nortunen

Defense Ammunition Center 1 C-Tree Rd Bldg. 35 McAlester OK 74501-9053 larry.nortunen@us.army.mil (918)420-8093

#### Mr. Gregory Olson

Defense Ammunition Center 1 C-Tree Rd Bldg. 35 McAlester OK 74501-9053 greg.olson@dac.army.mil (918)420-8084

#### Mr. Charles Painter

NSWC, Indian Head Division 101 Strauss Ave. Indian Head MD 20640 charles.r.painter@navy.mil (301)744-6772

#### Mr. David Nydam

Dynasty Enterprises 11741 Briarglen Lane Sandy UT 84092-5454 twonydams@aol.com (801)523-6074

#### Mr. Harry Olson

Tooele Army Depot 1 Tooele Army Depot Bldg. 1250 Toole UT 84074 harry.olson@us.army.mil (435)833-2512

#### Mr. Donald Parker

University of Missouri-Rolla 1006 Kings Highway Rolla MO 65409-0660 parkerds@umr.edu (573)341-4750

#### Mr. Raymond Pawlicki

U.S. Army ARDEC Bldg. 3022, Room 222 Rt 15 South Picatinny Arsenal NJ 07806-5000 raymond.pawlick@us.army.mil (973)724-3386

#### Mr. Ola Pikner

Nammo Demil Division P.O. Box 426 Moline IL 61266-0426 emling@pbnammo.com (309)732-1758

#### Mr. Steven Penrod

Defense Ammunition Center 1 C-Tree Road Bldg 35 McAlester OK 74501-9002 steven.penrod@us.army.mil (918)420-8925

#### Ms. Dorothy Olson

Defense Ammunition Center 1 C-Tree Rd Bldg. 35 McAlester OK 74501-9002 dorothy.olson@dac.army.mil (918)420-8271

#### Mr. Charles Overton

Science Applications International Corporation RR 6 Bpx28, Hwy 231 South Bloomfield IN 47424 overtonch@saic.com (812)384-3587

#### Mr. Russell Patterson

General Dynamics-OTS 11399 16th Ct. North, Suite 200 St. Petersburg FL 33716 rpatterson@gd-ots.com (727)578-8274

#### Mr. Woody Pike

Letterkenny Munitions Center 1 Overcash Ave Chambersburg PA 17201-4150 elwood.pike@us.army.mil (717)267-8302

#### Mr. Randy Pipes

McAlester Army Ammunition Plant SJMMC-MO 1 C Tree Rd. McAlester OK 74501 randy.pipes@mcaap.army.mil (918)420-6452

#### Mr. Craig Powers

Defense Ammunition Center 1 C Tree Rd Bldg. 35 McAlester OK 74501 craig.a.powers@us.army.mil (435)833-2679

#### Mr. William Priester

U.S. ARMY TACOM ARDEC Armament Tech Fac, Bldg. 355 Picatinny Arsenal NJ 07806-5000 priester@pica.army.mil (973)724-7316

#### Mr. Bruce Ramm

Defense Ammunition Center 1 C Tree Road Bldg. 35 McAlester OK 74501-9053 bruce.ramm@DAC.army.mil (918)420-8978

#### Mr. Merle Reynolds

Tooele Army Depot 1 Toole Army Depot Bldg. 8 SJMTE-CS-EO Toole UT 89074 merle.reynolds@us.army.mil (435)833-3248

#### Ms. Rosalie Riker

Defense Ammunition Center 9301 Chapek Rd Bldg 1 Fort Belvoir VA 22060-5605 rikerr@hqamc.army.mil (703)806-9026

#### Mr. Tim Rivers

MSE Technology Applications, Inc. 200 Technology Way Butte MT 59701 tim.rivers@mse-ta.com (406)494-7406

#### Mr. Cesar Pruneda

Lawrence Livermore National Laboratory 7000 East Avenue Livermore CA 94550 pruneda1@Ilnl.gov (925)422-0460

#### Mr. G. M. Rana

PIKA International, inc. 12919 Southwest Freeway Stafford TX 77477 grana@pikainc.com (281)340-5525

#### Dr. Jeffrey Riggs

Defense Group Inc. 2034 Eisenhower Avenue Suite 115 Alexandria VA 22314 jeffrey.riggs@biowarnllc.com (301)926-9050

#### Mr. Rob Rising

General Atomics 3550 General Atomics San Diego CA 92121 robert.rising@ga.com (858)455-3915

#### LTC Brian Raftery

PEO Ammo, PM Joint Services Buffington Road Bldg. 171A Picatinny Arsenal NJ 07806 brian.raftery@us.army.mil (973)724-5276

#### Mr. Chris Reams

IHDIVNSWC Yorktown Detachment P.O. Drawer 160 Yorktown VA 23691-0160 reamscs@nswc.nwsy.navy.mil (757)887-4762

#### Ms. Beverly Rikala

8800 Cal Center Dr Sacramento CA 95826 brikala@dtsc.ca.gov (916)255-3746

#### Mr. Stanley Rising

AFRL/MLQL 139 Barnes Dr Ste 2 Tyndall AFB FL 32403-5323 stan.rising@tyndall.af.mil (850)283-6290

#### Dr. William Rogers

PO Box 1010 Muscle Shoals AL 35661 wjrogers@tva.gov (256)386-3774

#### Mr. Jason Robinson

Oklahoma State University 145 Physical Science Stillwater OK 74078 jason.robinson@okstate.edu (405)794-7982

#### Mr. Bill Roman

Nammo Demil Division One Penn Plaza New York NY 10119 roman@pbworld.com (212)465-5023

#### Mr. William Roy

EBV Explosives Environmental Company PO Box 1386 Joplin MO 64802-1386 wil.roy@ebveec.com (417)624-0212

#### Mr. Lee Rulis

ATK Thiokol P.O. Box 707 Brigham City UT 84301-0707 lee.rulis@atk.com (435)863-3020

#### Mr. Steve Schmit

Gradient Technology 11080 Industrial Circle NW Elk River MN 55330 schmit@gradtech.com (763)792-9990

#### Mr. John Sedlak

VSE Corporation 2550 Huntington Avenue Alexandria VA 22303 jsedlak@vsecorp.com (301)743-9120

#### Mr. Seb Romano

CH2M Hill 133921 Park Center Road Suite 600 Herndon VA 20171 seb.romano@ch2m.com (703)471-6405

#### Mr. William Rueb

Washington Group Intl. Inc. 1500 W 3rd St MK-Ferguson Plaza Cleveland OH 44113-1406 bill.rueb@wgint.com (216)523-5911

#### Mr. Leland Russell

Tooele Army Depot Attn: SJMTE-RSM Building 1001 Tooele UT 84074-5003 leland.russell@us.army.mil (435)833-2679

#### Mr. Joe Schuppel

NSWC, Indian Head Division 101 Strauss Ave Indian Head MD 20640 joseph.schuppel@navy.mil (301)744-2207

#### Ms. Karen Shaw

Science Applications International Corporation Building 3028 Picatinny Arsenal NJ 07806-5000 kshaw@pica.army.mil (973)366-0712

#### Mr. Jean-Luc Rosso

CDN Forces Ammuntion Depot Dundurn Little Crow Avenue Bldg 268 Dundurn SK S0K 1K0 CANADA rosso.jj@forces.gc.ca (306)492-2135

#### Mr. Jeff Ruffner

MSE Technology Applications, Inc. 200 Technology Way Butte MT 59701 jeff.ruffner@mse-ta.com (406)494-7450

#### Mr. Barry Schaffer

Gradient Technology 11080 Industrial Circle NW Elk River MN 55330 BRS261@aol.com (763)792-9990

#### Mr. Brian Schweitzer

NDCEE 100 CTC Dr Johnstown PA 15904 schweitz@ctc.com (814)269-2772

#### Ms. Pamela Sheehan

Contractor AETC-EWETD-ETD Building 355 Picatinny NJ 07806-5000 pamela.sheehan@us.army.mil (973)724-2989

#### Ms. Ann Sherrard

Los Alamos National Laboratory MS C924 Los Alamos NM 87545 sherrard@lanl.gov (505)665-7226

#### Mr. Mike Skillicorn

General Atomics 3550 General Atomics San Diego CA 92121 mike.skillicorn@ga.com (858)455-2855

#### Mr. John Shocklee

TRI-Rinse, Inc. 5200 Manchester St. Louis MO 63110 jshocklee@tririnse.com (314)647-8338

#### Ms. April Smith

Science Applications International Corporation RR 6 Box 28 Bloomfield IN 47424 april.m.smith@saic.com (812)384-3587 ext 289

#### Ms. Doni Smith

Defense Ammunition Center 1 C Tree Rd. McAlester OK 74501 adonica.smith@us.army.mil (918)420-8084

#### COL Todd Smith

Mr. David Smith

1702 Fourth St

(318)382-8700

Minden LA 71055

Explo Systems, Inc.

Crane Army Ammunition Activity 300 Highway 361 Crane IN 47522 (812)854-1484

Louisiana Army Ammunition Plant

explosystems@bellsouth.net

#### Mr. Rick Snow

TPL, Inc 3921 Acedemy Parkway North, NE Albuquerque NM 87109 rsnow@tplinc.com (505)344-6744

#### Ms. Debbie Sitton

Day & Zimmermann, Inc. 9 S. Main Hawthorne NV 89415-9404 debbie.sitton@us.army.mil (775)945-7275

#### Ms. Carolyn Smith

Defense Group Inc. 2034 Eisenhower Avenue Suite 115 Alexandria VA 22314 carolyn.smith@defensegp.com (703)706-4157

#### Mr. Nick Smith

Defense Ammunition Center 1 C Tree Rd. McAlester OK 74501 robert.n.smith@us.army.mil (918)420-8139

#### Mr. John Sonday

Accurate Energetic Systems, LLC 5891 Hwy. 230 West McEwen TN 37101 pittman@aesys.biz (931)729-6601

#### Mr. Robert Sontheimer

General Dynamics Corporation 11399 16th Ct. North Suite #200 Saint Petersburg FL 33716-2328 rrsontheimer@gd-ots.com (727)578-8318

#### **MAJ Prevost Sophie**

CANOSCOM 555 dc la Cacciece LSTL 3rd Floor Gatineau QC K1A 0K2 CANADA prevost.mms@forces.gc.ca (819)994-4758

#### Mr. Larry Sparks

Washington Group International 2345 Crystal Dr Suite 708 Arlington VA 22202 Larry.Sparks@wgint.com (703)236-2724

#### Mr. Michael Spritzer

General Atomics PO Box 85608 San Diego CA 92186-5608 michael.spritzer@gat.com (858)455-2185

#### Mr. John Stine

UXB International. Inc. 190 Lime Quarry Road Madison AL 35758 iohn.stine@uxb.com (540)443-3700

#### **Mr. Jerry Spurlock**

Equalizer Company 315 B Gadsden Hwv Birmingham AL 35235 jerry@spurlockscrap.com (334)268-0677

St. Petersburg FL 33716 kstasell@gd-ots.com (727)578-8274

11399 16th Ct. North. Suite 200

Ms. Karen Stasell

**General Dynamics-OTS** 

#### Mr. Harold Stoller

TPL. Inc. 3921 Academy Parkway North Ne Albuquerque NM 87109 hstoller@tplinc.com (505)344-6744

#### Mr. John Strange Jr.

QuantiTech. Inc. 300 Voyager Way Suite 300 Huntsville AL 35806 john.strangejr@restone.army.mil (256)650-6263

#### Mr. Charles Streck Jr.

U.S. Army Corps of Engineers, Honolulu District CEPOH-PP-E Bldg. 230 Fort Shafter HI 96858-5440 chuck.f.streck@poh01.usace.army.mil (808)438-6934

#### LTC John Summers

Hawthorne Army Depot 1 S. Maine Avenue Hawthorne NV 89415-9404 johnny.summersj@us.army.mil (775)945-7001

#### Mr. Francis Sullivan

U.S. ARMY RDECOM-ARDEC AMSRD-AAR-AEE-P Bldg 321 Picatinny NJ 07806-5000 fsulliv@pica.army.mil (973)724-3538

#### Mr. Ralph Swanson

Equalizer Company 315 B Gadsden Hwy Birmingham AL 35235 legendcockers@earthlink.net (205)862-0722

#### **Dr. David Summers**

University of Missouri-Rolla 1006 Kingshighway St Rolla MO 65401-2921 dsummers@umr.edu (573)341-4314

#### Mr. Kevin Tang

Cybernet Systems Corporation 727 Airport Blvd. Ann Arbor MI 48108 ktang@cybernet.com (734)668-2567

#### Dr. George Thompson

Chemical Compliance Systems, Inc. 706 State Route 15 South Suite 207 Lake Hopatcong NJ 07849-2250 georgethompson@chemply.com (973)663-2148

#### Mr. Gerald Thompson

**Defense Ammunition Center** 1 C Tree Rd. McAlester OK 74501 gerald.thompson1@us.army.mil (918)420-8924

#### Ms. Janessa Tollett

Anniston Defense Munitions Center 7 Frankford Ave Anniston AL 36201-4199 janessa.tollett@us.army.mil (256)235-4310

#### Mr. Lyle Torongeau Jr.

Perkins Technical Program Anayslt 6767 Old Madison Pike Suite 275 Huntsville AL 35806 Itorongeau@pts-inc.com (256)539-6787

#### Mr. Massaya Ueda

Kobe Steel Ltd. 2-7-4 chome Iwayanakamachi Nadaku, Kobe, 657-0845 Kobe 657-0845 JAPAN m.ueda@engnet.kobelco.co.jp

#### Mr. Petr Vicenik

Dlouha 300 Slaviein 76321 CZECH REPUBLIC pvicenik@vtuvm.cz 420 603 786 97

#### Mr. Daman Walia

Arctech, Inc. 14100 Park Meadow Dr Chantilly VA 20151 dwalia@arctech.com (703)222-0280

#### Mr. Scott Walton

Argonne National Laboratory 9700 S. Cass Ave Bldg. 900 MS-10 Argonne IL 60439 swalton@anl.gov (630)252-1863

#### Mr. David Towndrow

Defence General Munitions Integrated Project Team DGM IPT Spur 9, Crescent Block Ensleigh Site Bath BA1 5AB UNITED KINGDOM sean.hockram342@mod.uk 441225467919

#### Mr. Bobby Van Rensburg

Accurate Energetic Systems, LLC 5891 Highway 230 W Mc Ewen TN 37101-3971 vanrensburg@aesys.biz (931)729-6608

#### Dr. Gert von Wickede

Spreewerk Luebben Börnichen 99 Lübben D-15907 GERMANY azachow@spreewerk.de 011-49 3546 28 200

#### Mr. Lewis Walker

Oklahoma State University 1223 Falster Road Alexandria VA 22308-1811 dwalker-trc@verizon.net (703)239-1028

#### Mr. Dennis Wanlass

Dyno Nobel Inc. 2650 Decker Lake Blvd Suite 300 Salt Lake City UT 84119 dennis.wanlass@am.dynonobel.com (801)328-6526

#### Mr. Hermann Tritsch

Spreewerk Luebben Börnichen 99 Lübben D-15907 GERMANY gwickede@spreewerk.com 011-49 3546 28 200

#### Mr. Isar Veksler

IMI Service USA, Inc. 7910 Woodmont Ave Suite 1410 Bethesda MD 20814 isarv@imi-israel.com (301)215-4821

#### Mr. Terrell Wafford

McAlester Army Ammunition Plant 1 C-Tree Road SJMMC-DE/Building 6 McAlester OK 74501-9002 terrell.wafford@us.army.mil (918)420-6688

#### Mr. Karl Wally

Sandia National Laboratories P.O. Box 969, MS9291 Livermore CA 94551-0969 kwally@sandia.gov (925)294-2597

#### Mr. Walter Wapman

Sandia National Laboratories P.O. Box 5800 Albuquerque NM 87185-1007 wwapman@sandia.gov (505)844-9761

#### Dr. Jerry Ward

DDESB 2461 Eisenhower Avenue Room 856C, Hoffman Building I Alexandria VA 22331-0600 jerry.ward@ddesb.osd.mil (703)325-2525

#### Mr. Ronald Westmoreland

Tennessee Valley Authority PO Box 1010 Reservation Rd., Ctr 2I Muscle Shoals AL 35661 rawestmoreland@tva.gov (256)386-2038

#### Mr. William Whitcomb

Rock Island Arsenal 1 Rock Island Arsenal Rock Island IL 61299-5000 whitcombw@ria.army.mil (309)782-4349

#### Mr. Scott Willason

NAMSA 13, Rue De La Gere Capellen 3302 LUXEMBOURG swillason@namsa.nato.int 352 3063 6777

#### Mr. Kyle Willyard

Science Applications International Corporation RR 6 Box 28 Bloomfield IN 47424-0028 kyle.k.willyard@saic.com (812)384-3587

#### Mr. Tim Wei

Spherical Precision, Inc. 2882-A Walnut Avenue Tustin CA 92780 timwei@sphericalprecision.com (714)544-7777

#### Mr. James Wheeler

Defense Ammunition Center Attn: SJMAC-DO 1 C-Tree Rd Bldg. 35 McAlester OK 74501-9053 james.wheeler@dac.army.mil (918)420-8901

#### Ms. Jana Whitelaw

U.S. Army Aberdeen Test Center CSTE-DTC-AT-FP-A Bldg. 400 APG MD 21005-5059 (410)278-0148

#### Mr. Paul West

Tooele Army Depot 1 Tooele Army Depot Bldg. 1250 Tooele UT 84074-5003 paul.west@us.army.mil (435)833-2621

#### Mr. Richard Whipple

Lawrence Livermore National Laboratory 7000 East Avenue Livermore CA 94550 whipple2@llnl.gov (925)422-6314

#### Mr. Philip Wichman

NSWC, Crane Division Code 402, Bldg. 2540 Crane IN 47522-5001 (812)854-5583

#### Mr. Aaron Williams

Defense Ammunition Center 1 C-Tree Rd McAlester OK 74501-9002 aaron.williams@dac.army.mil (918)420-8605

#### Mr. Barry Willmington

Defense Ammunition Center 1 C Tree Rd McAlester OK 74501-9002 barry.willmington@us.army.mil (918)420-8007

#### Mr. Frank Winkler

EBV Explosives Environmental Company P.O. Box 1386 Joplin MO 64802 frank.winkler@ebveec.com (417)624-0212

#### Mr. Richard Witiak

General Dynamics Corporation 11399 16th Ct. North #200 Saint Petersburg FL 33716-2328 rbwitiak@stp.gd-ots.com (813)578-8300

#### Mr. Scott Wohlenhaus

200th Material Management Center ATTN: AERLA-MMC-MD APO AE 09059 scott.wohlenhaus@us.army.mil (314)484-8983

#### Mr. David Woodworth

Tooele Army Depot Attn: SJMTE-CS-CO, Building 8 Tooele UT 84074-5001 waltersc@emh3.tooele.army.mil (435)833-3240

#### Mr. Jeff Wright

U.S. Army AMRDEC AMSRD-AMR-PS-S Redstone Arsenal AL 35898 jeff.wright@amrdec.army.mil (256)876-3150

#### Ms. Jaculine Wyka

Crane Army Ammunition Activity 300 Highway 361 Bldg 13 Attn: Brett Carroll Crane IN 47522 jaculine.e.wyka@us.army.mil (812)854-4163

#### Mr. Achim Zachow

Spreewerk Luebben 3550 General Atomics Ct. San Diego CA 92121 garner@gat.com (858)455-4497

#### Mr. Dennis Wynne

Battelle Memorial Institute 1204 Technology Dr Aberdeen MD 21001-1228 wynned@battelle.org (410)306-8614

#### Mr. Mark Zaugg

EBV Explosives Environmental Company 37 West 1400 South Bountiful UT 84010 mark.zaugg@ebveec.com (801)295-2003

#### Mr. Lin Zhi Yuan

**Ms. Stacey Yauch** 

U.S. Army ARDEC

Picatinny NJ 07806-5000

srego@pica.army.mil

Building 321

(973)724-3290

Defence Science & Technology Agency 1 Depot Road #03-013 Singapore 106679 THAILAND hliamchi@dsta.gov.sq (656)373-2279

#### Mr. Dave Zoghby

EBV Explosives Environmental Company 7282 Flint Hill Road New Tripoli PA 18066 dave.zoghby@ebveec.com (610)298-3085

#### 2006 Global Demil Symposium and Exhibition Exhibits List

Anniston Defense Munitions Center 7 Frankford Ave

Anniston AL 36201-4199 (256)235-4310

#### Blue Grass Army Depot

2091 Kingston Hwy Richmond KY 40475-5105 (859)779-6608

Clean Harbors Environmental Services 200 Arbor Lake Dr Columbia SC 29223 (803)691-3421

Defense Ammunition Center 1 C Tree Rd. McAlester OK 74501 (918)420-8139

El Dorado Engineering, Inc. 2694 West 4700 South Salt Lake City UT 84118 (801)966-8288

**Gradient Technology** 11080 Industrial Circle NW Elk River MN 55330 (763)792-9990

McAlester Army Ammunition Plant SJMMC-MO 1 C Tree Rd. McAlester OK 74501 (918)420-6452 Arctech, Inc. 14100 Park Meadow Drive Chantilly VA 20151 (703)222-0280

Bouldin & Lawson, LLC PO Box 7177 McMinnville TN 37111 (931)668-4090

Crane Army Ammunition Activity 300 Highway 361 Crane IN 47522 (812)854-5455

**EBV Explosives Environmental Company** 7282 Flint Hill Road New Tripoli PA 18066 (610)298-3085

General Atomics 3550 General Atomics Ct. San Diego CA 92121 (858)455-3951

Kobe Steel Ltd. Iwaya-nakamachi 4 chrome 2-7 Kobe Japan 657-0845 81.78.261.7042

MSE Technology Applications, Inc. 200 Technology Way Butte MT 59701 (406)494-7450 **ATK Thiokol** P.O. Box 707 Brigham City UT 84301-0707 (435)863-3020

**CH2M HILL** 9189 S. Jamaica St. Englewood CO 80112 (720)286-2327

Cybernet Systems Corporation 727 Airport Blvd. Ann Arbor MI 48108 (734)668-2567

ECC 1240 Bayshore Hwy Burlingame CA 94010 (650)347-1555 ext. 151

General Dynamics-OTS 11399 16th Ct. North, Suite 200 St. Petersburg FL 33716 (727)578-8274

Lawrence Livermore National Laboratory 7000 East Avenue Livermore CA 94550 (925)423-4681

Nammo Demil Division Vingåkersverken Vingåker SWEEDEN 64392 +46 151 19518

#### 2006 Global Demil Symposium and Exhibition Exhibits List

#### NDCEE

100 CTC Drive Johnstown PA 15904 (814)269-2870

#### PIKA International, inc.

12919 Southwest Freeway Stafford TX 77477 (281)340-5525

Safety Management Services 1847 W. 9000 S West Jordan UT 84088

#### Spreewerk Luebben

(801)567-0456

3550 General Atomics Ct. San Diego CA 92121 (858)455-4497

#### TRI-Rinse, Inc.

5200 Manchester St. Louis MO 63110 (314)647-8338 **NSWC** Indian Head Division

101 Strauss Ave. Indian Head MD 20640 (301)744-4279

Premier Technology, Inc. 170 E. Siphon Rd. Pocatello ID 83202 (208)760-9193

SAIC RR 6 Box 28 Bloomfield IN 47424 (812)384-3587 x207

#### **Tooele Army Depot**

1 Tooele Army Depot Bldg 1 Tooele UT 84074-5003 (435)833-2694

#### **University of Missouri-Rolla**

1006 Kings Highway Rolla MO 65409-0660 (573)341-4365

#### UXB International, Inc.

1715 Pratt Dr. Blacksburg VA 24060 (540)443-3742

#### NSWC, Crane Division

300 Highway 361 Code 4073, Bldg 2540 Crane IN 47522 (812)854-3505

#### QuantiTech, Inc.

300 Voyager Way Huntsville AL 35806 (256)650-6263 x 206

#### **Sandia National Laboratories**

P.O. Box 5800 Albuquerque NM 87185-1007 (505)844-9761

#### TPL, Inc

3921 Acedemy Parkway North, NE Albuquerque NM 87109 (505)344-6744

#### **US Army ARDEC**

Building 321 Picatinny NJ 07806-5000 (973)724-4122

# 2006 Global Demilitarization Symposium & Exhibition

2004 Global Denillingleating

Break in Exhibit Hall

NDIR 🕫

#### Exhibit Hours

Monday, May 1, 2006 540 pm - 760 pm Tanskiy, May 2, 2006 9400 am - 760 pm Webseking, May 3, 2006 9400 am - 3,30 pm

#### CAAA/NSWC Crane Demil Tour Fide, May 5, 2006 - Bases Depart the Westin Hints Lobby a R 15 am. You MUST be

Repared for the over!

Badge Required for Entry Must be 18 Years Old No Photography

### Conference Hours Monday, May 1, 2006 5:00 pm Tuesday, May 2, 2006 7:00 am Wednesday, May 3, 2006 7:00 am

Thursday, May 4, 2006

5:00 pm - 7:00 pm 7:00 am - 7:00 pm 7:00 am - 5:00 pm 7:00 am - 5:30 pm

#### CAAA/NSWC Crane Demil Tour

Friday, May 5, 2006 - Buses Depart the Westin Hotel Lobby at 6:15 am. You MUST be Registered for this event!

> Badge Required for Entry Must be 18 Years Old No Photography



# liana nvention nter **IGЛ** Dome



# Indiana Convention Center & RGЛ Dome



SMITH

Indiana Convention Center & **RGЛ** Dome

ARMY



Indiana Convention Center & **RG** Dome







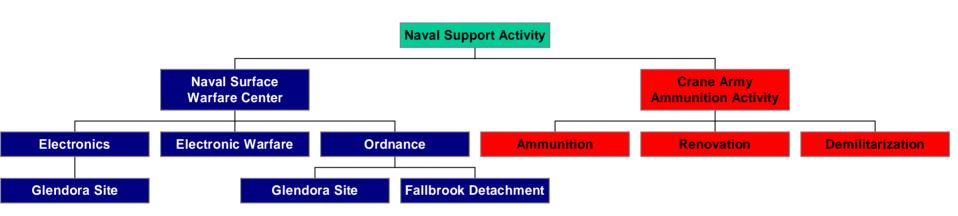






# **Team Crane**

#### **Mission Tenants of Naval Support Activity**



#### **Other Tenants**

Naval Sea Systems Command Product Area Director	FISC Norfolk Detachment Crane	Naval Facilities Engineering Command Midwest Detachment Crane	Explosive Ordnance Disposal Detachment
U.S. Coast Guard	Document Automation & Production Service	Industrial Hygiene	Naval Criminal Investigative Service
Defense Reutilization and Marketing Office	Defense Commissary Agency	Navy Exchange	



# **Crane Facts**

#### Two Mission Commands

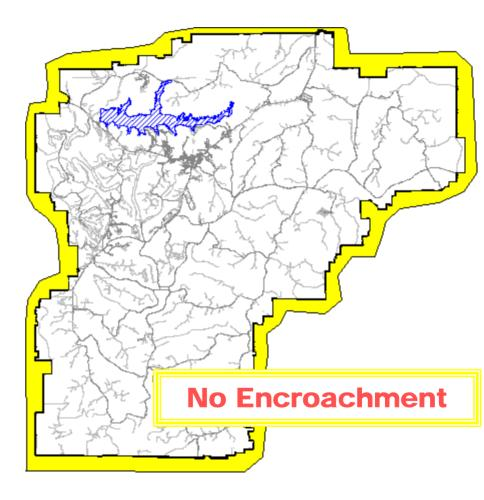
- Crane Division, Naval Surface Warfare Center
- Crane Army Ammunition Activity

#### • 3rd Largest Navy Installation in the World

- 98 Sq Miles (approximately 64,000 Acres)
- 3,000 Buildings
- Facilities: \$3B
  - Sq Feet built FY96-05 569,585
- 650,000 Tons Ordnance Storage Capacity
- No Encroachment

### Unencumbered

- 1,751 Total Buildable Acres (Crane Site)
- Acres 690 Buildable Ordnance Area (Crane Site)
- 98 Buildable Acres (Glendora Site (Sullivan Co.)
- Environmental Compliance
- 3rd Largest Employer in SW IN
- 2710 NSWC Crane Navy Employees
  - 60% S&E/Tech
  - Average Age 45.5
- 652 Army Employees
- 71% of Receipts to Commercial Sources
- > 900 Work Years of Contract Services





# **NSWC Crane Mission**

Provide engineering and industrial base support of weapon systems, subsystems, equipment, and components with principal emphasis on industrial and product engineering associated with surface warfare systems in the areas of electronics, ordnance, pyrotechnics, microwave technology, small arms, and surface ship electronic warfare in-service engineering.





# **Support to the Warfighter**

### **Electronic Warfare - Electronics - Ordnance**



- Sustaining Systems
- Procuring Hardware
- Operations Support
- Inserting Technology into Critical Components
- Enhancing Fleet's Maintenance Capability
- Hardware Enhancements



# **Joint Product Areas**





# **Ordnance – Demil Support**

### Navy Demil Program Support (Code 4022)

- •Program Management Support
- •Designated Disposition Authority (DDA) Support
- •Munitions Rule Support
- •Ammunition Disposition Support
- •Demil Plans Review and approval
- •Weapons Systems Explosive Safety Review Board (WSESRB) representative
- •MIDAS Characterization

### **Demil Technology Development** (Code 4073)

•Support PM Demil/U.S. Army Defense Ammunition Center (DAC)

- •Serve on IPTs (Demil Strategic Planning, Demil R&D, Design for Demil)
- •Develop/Demonstrate Safe and Environmentally Acceptable Demil Processes for Ammunition
- •Collaboration with other Gov't Labs, Industry and Academia
- •Work with DAC, JMC, Army Demil Sites to implement technologies



# Thank you!







**Emerging Contaminants Directorate** 

# **Emerging Contaminants: Strategic Priorities**

**Shannon Cunniff** 

Emerging Contaminants Directorate Office of Deputy Under Secretary of Defense (Installations & Environment)

May 2006

# What is an Emerging Contaminant?

# **Chemicals & materials**

# With:

- Perceived or real threat to human health or environment
- Evolving regulatory interest
- Either no peer reviewed health standard or an evolving standard

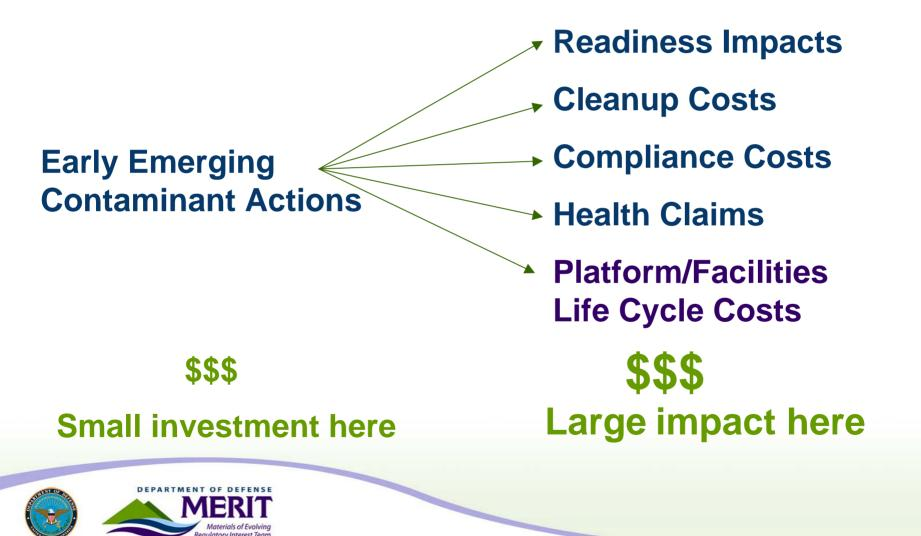
# May have:

- Insufficient human health data/science
- New detection limits
- New exposure pathways



### **The Need for Action**

#### **Proactive vice Reactive**



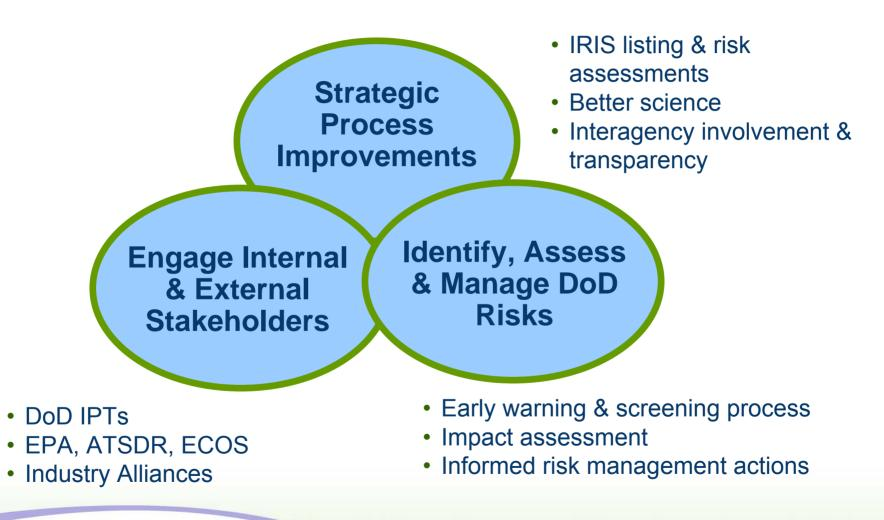
# **DoD Strategic Vision for ECs**

# Protect People & Enhance Readiness

- Ensure application of sound, thorough science in risk assessments
- Make the process transparent and inclusive
- Make sound risk management decisions on emerging contaminants

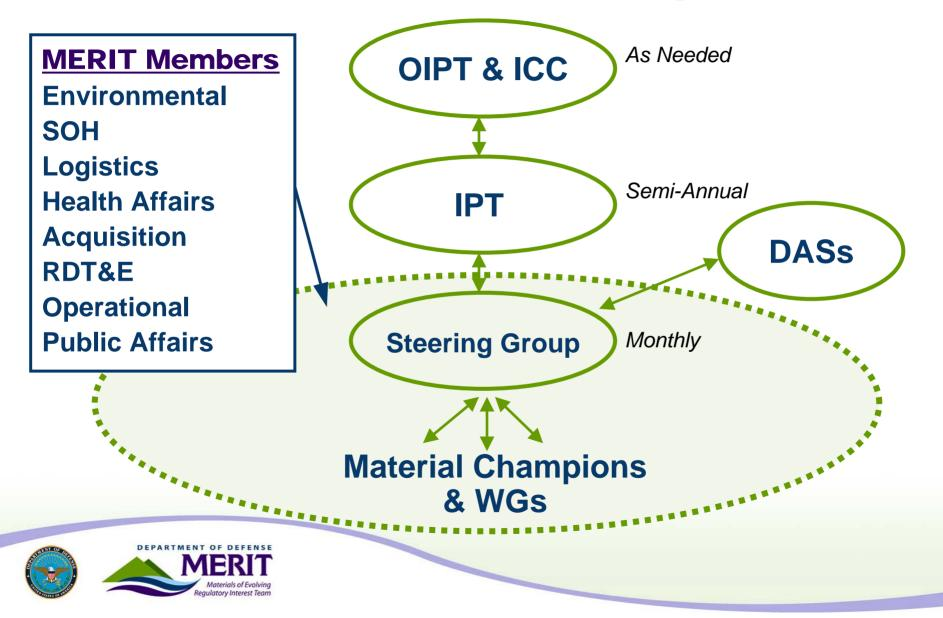


## **Strategic Priorities**

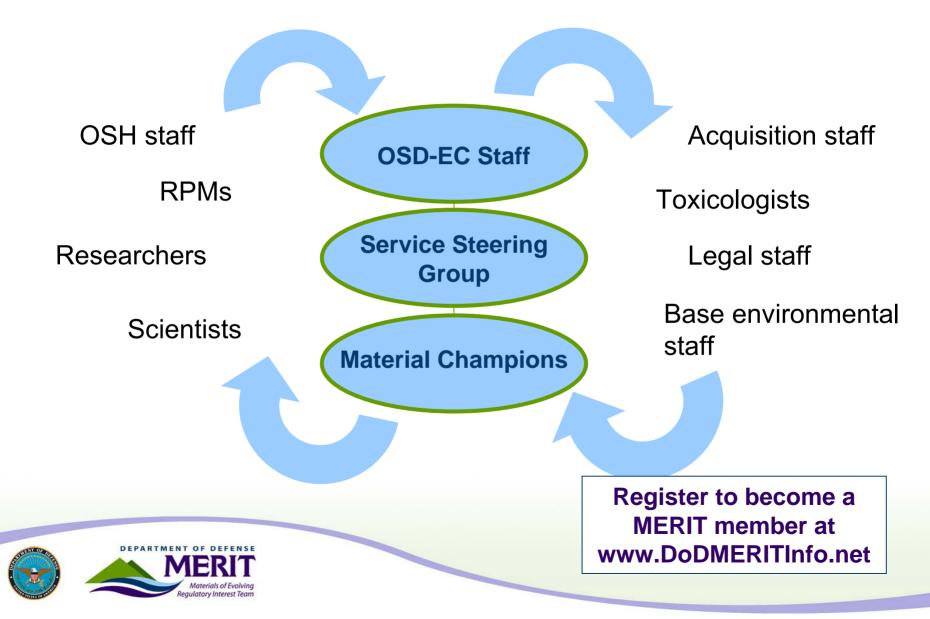




### **Vertical & Horizontal Integration**



### **MERIT: The Virtual Team**



## **Materials/EC Tracking Process**

### Over-the-Horizon Scanning

May be of interest

Watch List

**Action List** 

Probable mission or budget impacts

Review literature, periodicals, regulatory communications, etc.

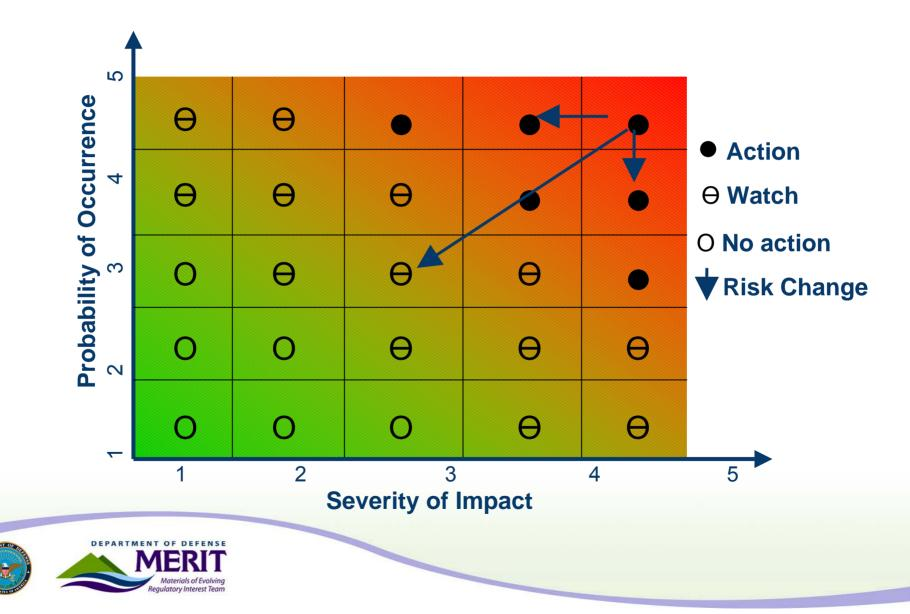
Monitor events; conduct rough impact analysis

# Material Champions Assigned

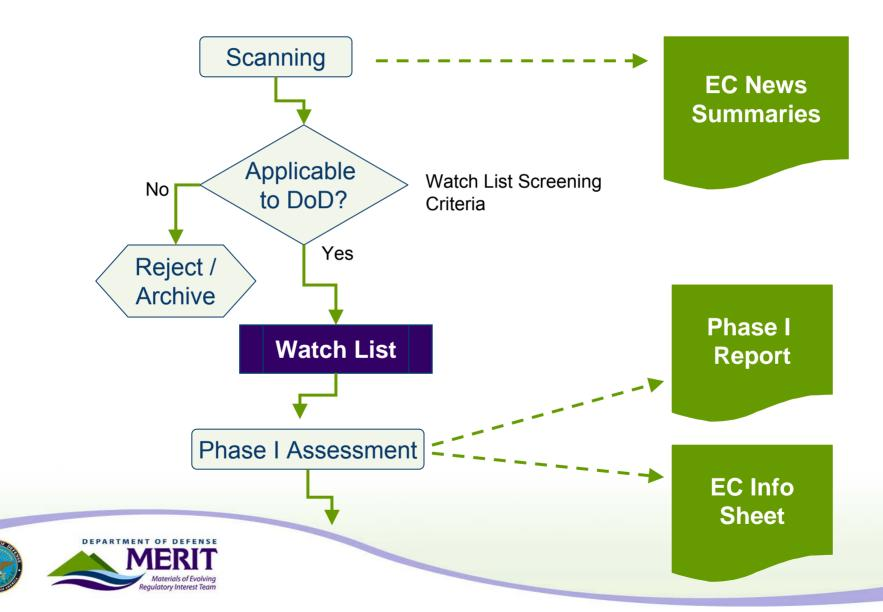
- Toxicological Research
- ID Other S&T Research Priorities
- Engage OMB/EPA/NIOSH/OSHA
- IPT decides risk management actions

DEPARTMENT OF DEFENSE MERRIT Materials of Evolving Regulatory Interest Team Detailed impact analysis; launch risk management actions, including pollution prevention

# **Conceptual Risk Management Framework**



## **EC Assessment Process - Part 1**



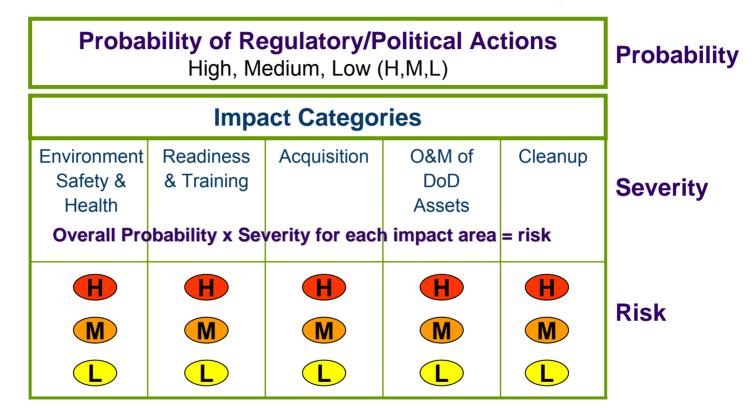
# Impact Assessment

### Phase I: Initial Review

- Answers question: Should DoD be concerned?
- Starts with "Watch List"
- Requires limited resources
- Baselines Current Situation & Conducts Sensitivity Analysis
- Exit Criteria for going to Phase II
- Submit results to EC IPT/Steering Committee



# Phase I EC Risk Summary



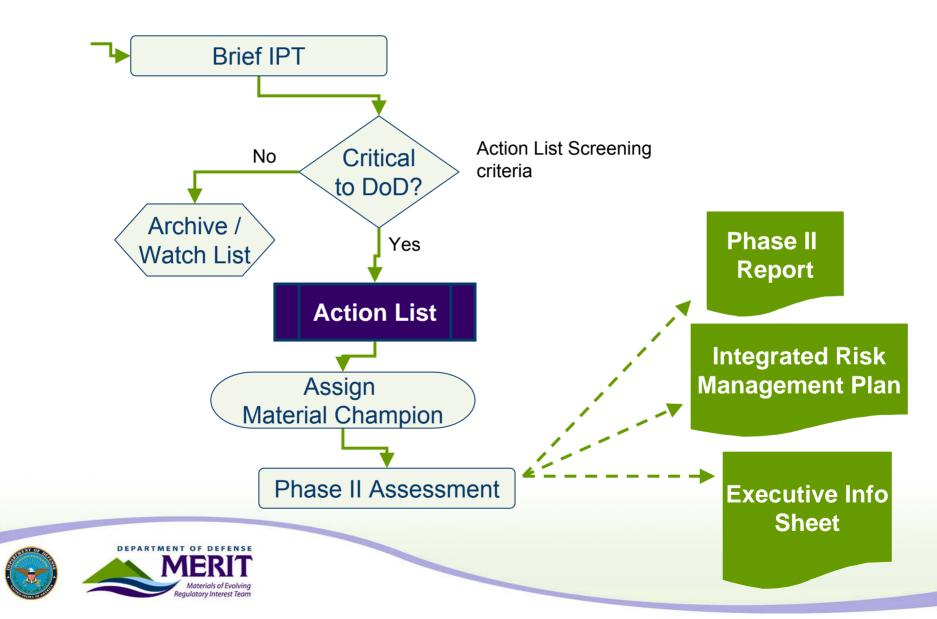
**Results:** 

• Decision – Move to Action List?

Initial Risk Management Actions



### **Assessment Process - Part 2**



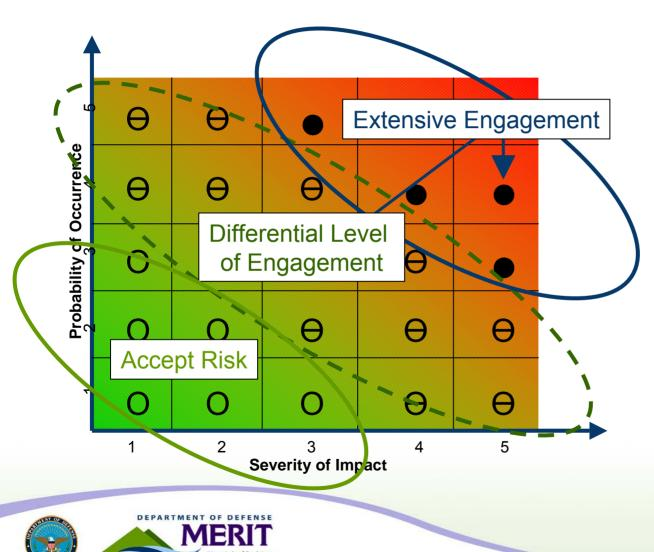
# Impact Assessment

### Phase II: Impact Assessment and Risk Management

- Answer questions: What is the impact? What can/should DoD do?
- Starts with Action List
- Requires greater resource allocation
- Comprehensive study of impact areas
- Integrated Risk Management Options
- Economic Analysis
- Recommendations



### **Integrated Risk Management Actions**



- Fill science gaps
- Risk communication
- Material substitution
- Process changes
- Regulatory engagement
- Stockpile material
- Exposure assessment
- Increase compliance
   monitoring
- PPE upgrades
- RDT&E
- Acquisition changes
- Benchmark with industry
- Additional training

# **Differences – Watch & Action List**

- Watch List
- May impact DoD
- Limited analysis of impact more qualitative
- Monitor external actions
- Short info sheets developed
- Minimal resources expended

- Action List
- Likely to impact DoD
- Detailed analysis of impact more quantitative
- Take RM actions
- Executive info sheets developed
- Significant resources may be expended
- "Material champion" assigned



# **EC Watch List**

- Tungsten & alloys
- Tetrachloroethylene
- Dioxin
- N-nitrosodimethylamine (NDMA)
- 1,4-dioxane
- 1,2,3-trichloropropane (TCP)
- Nanomaterials

- Chromium VI
- Dichlorobenzenes
- Beryllium
- Polybrominated biphenyl ethers (PBDEs) and polybrominated biphenyls (PBBs)
- Di-nitrotoluenes (DNT)
- Naphthalene
- PFOAs



#### **EC Action List**

#### Perchlorate

#### Royal Demolition eXplosive (RDX)

Cyclotrimethylenetrinitramine

#### Trichloroethylene (TCE)



#### RDX

- Current toxicity values based on dated information.
- MMR Total estimated costs for cleanup based on current IRIS toxicity value will total over \$1Billion.
- DoD research aims to decrease uncertainty factors
  - The toxicity values will be more accurate and less stringent values.
  - NEW COST EST?



#### **DoD Perchlorate Guidances**

#### Perchlorate Policy

- Based on EPA reference dose
- Uses 24 ppb perchlorate in water as level of concern for management and cleanup decisions
- Requires semi-annual wastewater effluent sampling at permitted DoD point sources where perchlorate has been used or released through dismantling of munitions
- Directs assessment for off-range migration from operational ranges consistent with DoDD 4715.11 and 4715.12

#### Sampling Handbook

- DoD EDQW prepared
- Available at www.DoDPerchlorateInfo.net



#### What's in the Future for Perchlorate ?

#### Regulatory Status

- State MCLs
- Federal MCL? Still to be determined by EPA
- OB/OD permitting
- Groundwater antidegradation issues

#### State of the Science

- Continuing Tox and Epi work
- Looking at Dietary Sources

#### Nature and Extent

New info monthly on potential sources

#### Pollution Prevention

- Reclaim, Recycle, Reuse
- Substitutes



#### **Energetics of the Future**

- Track environmental feasibility with energetic feasibility
  - To predict chemical & physical characteristics
  - To predict environmental effects
    - » Human health
    - » Fate, transport and effects
  - To make informed risk management decisions



#### **Summary**

#### EC management requires new thinking

- Proactive vice reactive
- Investments before regulatory action

#### Potential large payback

Protects people, mission and assets

Join MERIT today!

www.DoDMERITinfo.net





## **Demilitarization Outlook**

#### LTC Brian Raftery PM, Demil DSN 880-5276 brian.raftery@us.army.mil

May 2006



## Today's Environment

- > We are at war
- > The Army has a lot of bills to pay
- Demil is constantly viewed as a bill payer
  - The value of demil is hard to quantify as are the operational impacts of the stockpile on the depot mission
  - Extended storage is an attractive alternative to demilling in terms of cost
  - The intrinsic value of demil to the warfighter is hard to quantify
- We need to protect the funding we have and execute it; if we don't someone else will

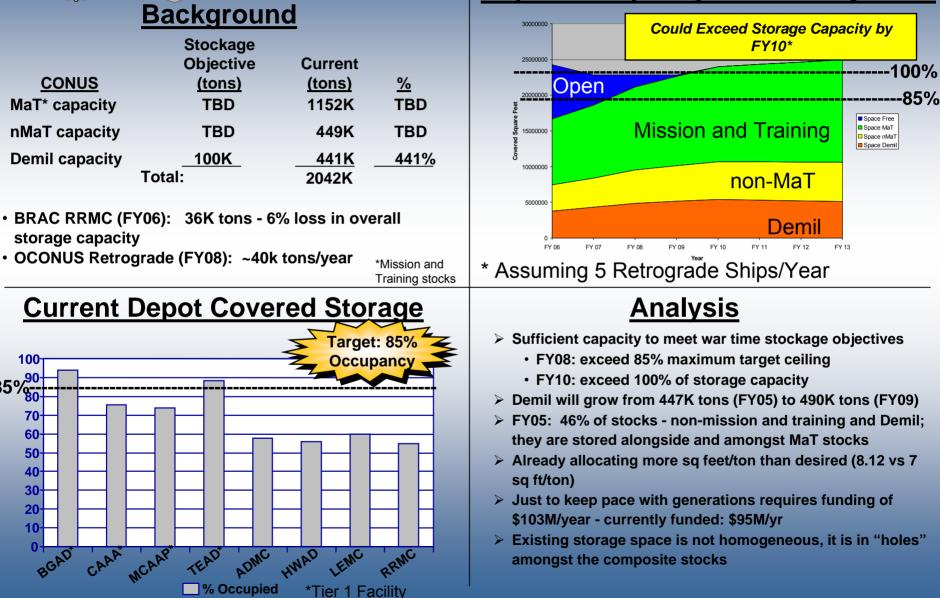


BGAD

85%<sup>90</sup>/<sub>80</sub>

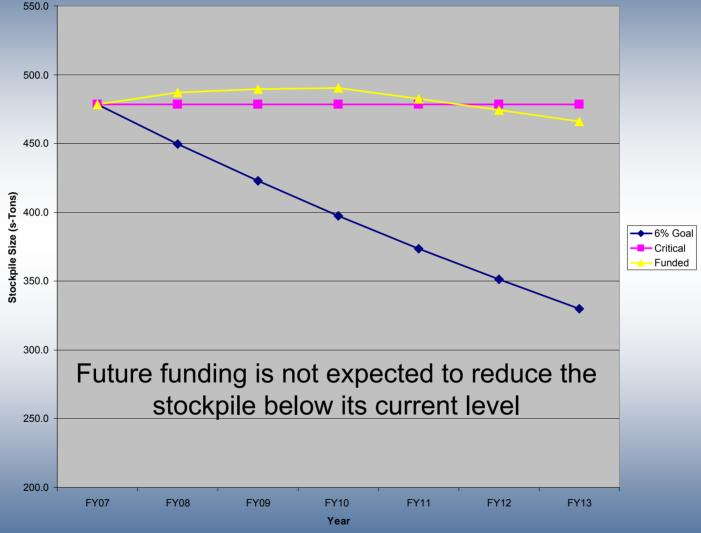
## Storage Capacity

#### **Depot Occupancy Profile Projection**

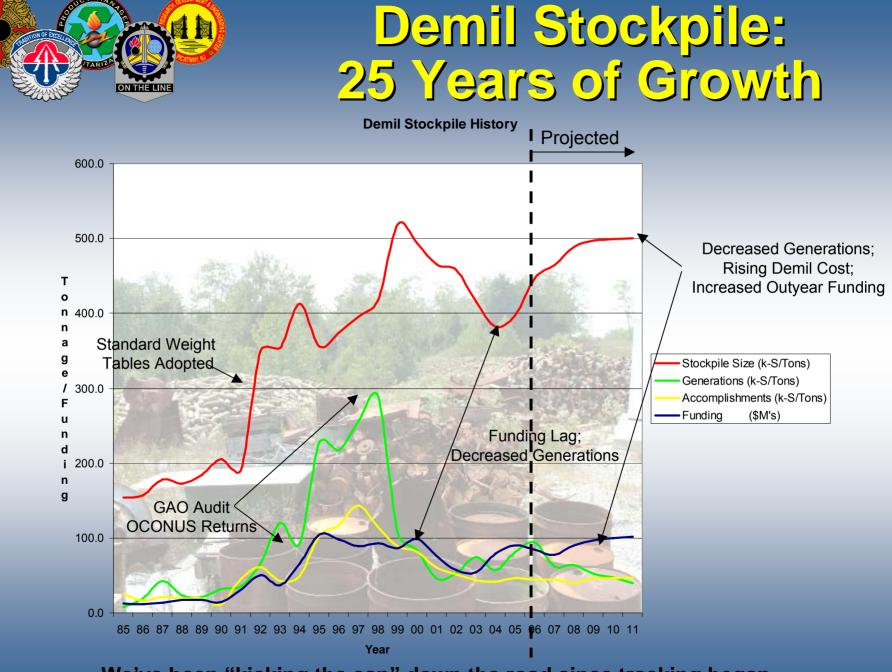




## Demil Funding Impact



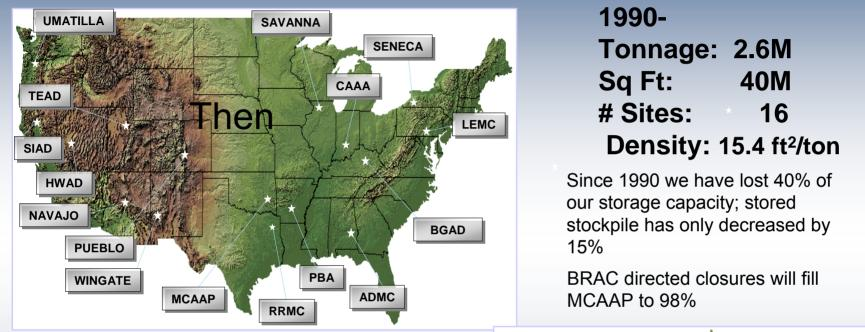
Based on PresBud FY07 and Forecasted Generations



We've been "kicking the can" down the road since tracking began...



## **BRAC** Impact



Our actual storage density is converging on our available storage density- the margin for error is disappearing

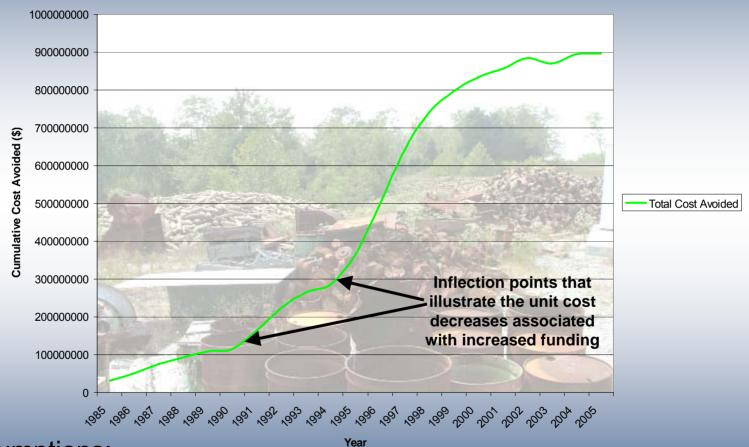
2005-2.2M Tonnage: Sq Ft: 24M **# Sites:** 8 Density: 11 ft<sup>2</sup>/ton





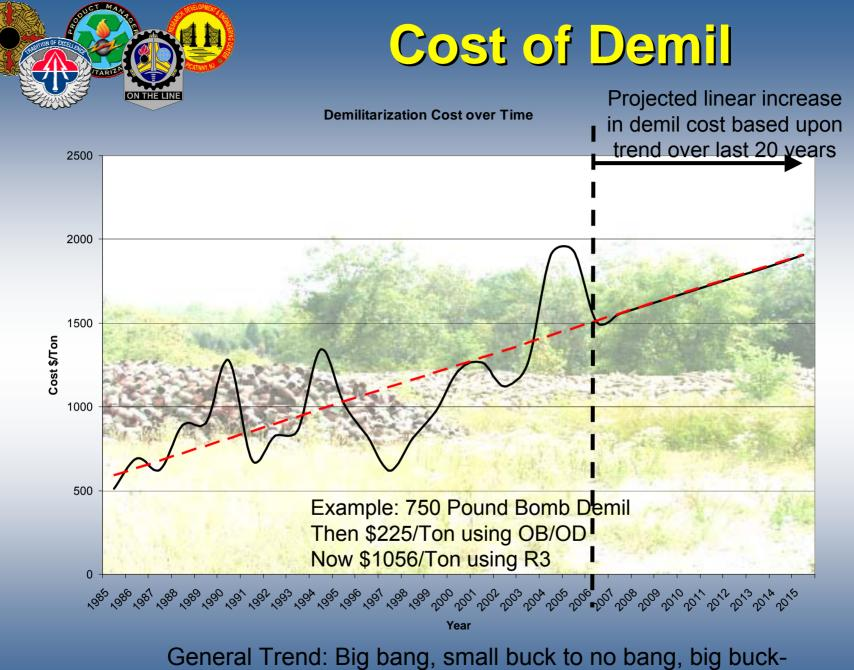
## Accomplishments: Demil Avoided Costs

**Demilitarization Cost Savings** 



#### Assumptions:

- Storage costs of demilled stocks are avoided in future years
- Higher future cost of demil is avoided in future years



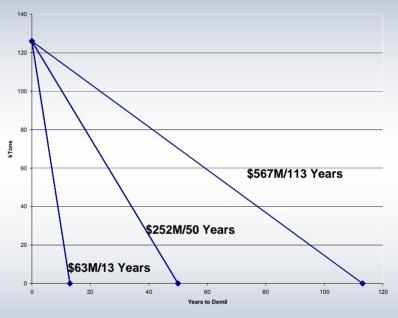
Deferring demil will cause us to pay more and get less tomorrow



## Effect of the Rising Cost of Demil

- Crane Army Ammunition Activity (CAAA) has a demil stockpile of 126,000 tons; every year it costs
   \$5M just to inventory and maintain it
  - ✓ If we invested that \$5M on demilitarization every year starting back in 1985, CAAA's demil stockpile would have been gone in 1998 for a total cost of about half the current demilitarization budget (\$63M)
  - ✓ If we started today with \$5M/year it will take 50 years and about twice the annual demil budget (\$252M)
  - ✓ If we wait those 50 years and start in 2056 it will take about 113 years and almost five times the annual demil budget (\$567M) to get rid of the same 126,000 ton stockpile

#### Drawdown Profiles @ \$5M/Year:



- Assumes \$4500/Ton cost of demil in 2055
- Assumes Actual Cost of demil in 1998 and 2005

The cost of lost opportunity is growing as we sink resources into storing junk





- Fact: Non mission and training (MaT) stocks impede the depots' wartime support mission
  - They reduce outload efficiency (industry cases show potential efficiency increases of 25-65% and capacity increases of 35-40% in warehousing/ shipping operations\*)
  - They force depots to store new production in less than optimal locations
  - They cause less than optimal storage workarounds
- Fact: As storage capacity is filled, it becomes harder to make it more efficient
- Fact: Demil is the only storage solution that creates space; all others utilize existing space more efficiently
- Fact: Tomorrow's demil methods will cost more
- Assumption: Brigade Combat Team (BCT) configured loads positioned for optimum response will need more space than homogeneous lots
  - A Ranger Battalion basic load weighs 64 short tons and occupies 6000 sq. ft. resulting in a density factor of 93.8; planning factor for conventional ammunition is 7 - an order of magnitude increase

\* Source: Operational Concepts, Inc. recent projects case studies





- Assumption: Modeling and Simulation indicate that we could achieve a potential time savings on the order of 30% in the outloading of MaT ammunition as well as a 30% reduction in the number of "touches"
- Assumption: We don't know exactly how inefficient we are; how efficient could we be if we removed 46% of "junk" stocks?
- Fact: Outdoor storage is not a desired option
  - It costs: moving stocks within a depot costs approximately \$53/ton
  - Outdoor storage introduces security, environmental, deterioration, and safety issues

- The depots are accomplishing their mission; demil and other non-MaT stocks make it harder and more expensive -



## **Other Considerations**

- > If funded, we can execute:
  - ✓ We have capacity right now at depots
  - ✓ We can increase our commercial workload
  - ✓ We can demil overseas
- Stockpile reduction is a function of funding
- The cost of shipping stocks to remote storage (interdepot) and back can actually exceed the cost of demilitarizing them



"Out of the Box" Initiatives

- We are looking for non-traditional solutions to reduce the demil stockpile; potential examples:
  - ✓ Foreign Military Sales
  - ✓ Domestic and Foreign Industry
  - ✓ Training
  - ✓ Entertainment
- We will be seeking ideas from any interested party (initially through Request for White Paper)
- We are not looking for traditional execution capability or new technologies
- A side bar is planned to entertain potential initiatives at this symposium (Wednesday, 1500, Rm 204)



Commercial Ammunition Demilitarization Contract (CADC)

#### This chart intentionally left blank





- We are facing the challenge of a growing demil stockpile in a fiscally constrained environment
- We must operate efficiently and execute quickly to maximize the effectiveness of our resources
- Demil has the potential to create operational efficiencies, however we must make an investment to do so
- We are pursuing non-traditional means of stockpile reduction to maximize the impact of funding received

## **REPORT ON ICAP**

## BY: RALPH HAYES EL DORADO ENGINEERING, INC.

## WHAT IS ICAP?

- INDUSTRIAL COMMITTEE OF AMMUNITION PRODUCERS
- SECTOR
  - DEMILITARIZATION
  - FUZES/TIMERS
  - GOCOs
  - LARGE CALIBER/BOMBS
  - PROPELLANTS AND EXPLOSIVES
  - PYROTECHNICS
  - SMALL/MEDIUM CALIBER
  - SYSTEMS, ELECTRONICS AND SENSORS
  - WARHEADS AND ROCKETS

## ISSUES/THRUSTS FOR 2006-GENERAL IZZO

- BRAC
- INSENSITIVE MUNITIONS
- DEMIL STORAGE VS. FUNDING RECOGNITION
- DEMIL CAN ITEMS BE SOLD?
- INDUSTRIAL BASE PLEASED WITH ATTITUDE3

## OTHER TOPICS

- ARMS PROGRAM
- CRITICAL CHARACTERISTICS CLAUSE
- BRAC IMPLEMENTATION PLANNING
- SECTOR REPORTS

## WHAT ARE OUR DEMIL ISSUES FOR ICAP

## **Demil Execution**

Lou Ligeno Chief, Demil & APE Management Division Munitions & Logistics Readiness Center DSN 793-8583/COMM 309-782-8583 Email lou.ligeno@us.army.mil



**\*** JMC – On the Line



## **Stockpile Status**

# As of the end of March, 2006 Demil stockpile is 442,809 tons Generations are 19,418 tons Accomplishments are 9,767 tons

 Largest percentage of the stockpile is stored at HWAD (29%)

 Largest percentage of the stockpile is in MIDAS family HIIM, 155mm M483 ICM Projectiles (D563) (9.4%)



## **Organic Demil Status**

 FY06 funding received on 26 Feb 06 with nearly 5 months of the Fiscal Year gone
 Accomplishments are 120% of schedule
 The Organic Program is ahead of schedule in spite of late receipt of funding –

## Thanks! Great Job!



## **Commercial Demil Status**



## Stop Work Order still in effect



# Looking Forward Our Challenges and Opportunities

- Bottom Line Up Front: The Demil Stockpile will continue to grow, funding will not be available to stop this trend in the near future.
- How do we maximize the positive impact of our limited funding?



## Maximize Positive Impact on Storage Space

- Storage is reaching a critical level, estimated to be over 100% full by FY10/11
- Installations have been requested to identify alternative demil projects for execution in FY07 that maximize storage space freed up
- Storage space freed is reported by installations on their monthly metrics
- ✓ Effort increases out loading efficiencies, a direct impact to the war fighter



Maximize Positive Impact on BRAC Requirements

- Demil as much as possible on site before transfer of mission
- Transfer stocks to site with demil capability
- Minimize handling and transport requirement of demil stocks in support of BRAC



Maximize Positive Impact of Demil as a Source of Supply

 Continue to assign priority to projects that generate components for reuse
 Packaging material for 120mm tank rounds
 Supplemental charges

- Scrub the demil account for components/materials that could be recovered from assets and reused
- Continue to characterize munitions to facilitate reuse initiatives



**On The Horizon** 

## Increasing funding constraints Demil Initiatives Study Team

### Scrap proceeds legislation making its way through the political process

## John L. Byrd, Jr. Excellence in Munitions Demilitarization Award





- **1995 John L Byrd, Jr.** Defense Ammunition Center
- 1996 Larry "Mort" Mortenesen Day & Zimmermann Hawthorne Corp.
- 1997 LtCol James Humphrey Industrial Operations Command
- 1998 Karlene Priest Crane Army Ammunition Activity



- 1999 William Munson Thiokol Propulsion
- 2000 Capt David Wallace DoD Explosive Safety Board
- 2001 Richard Fuller Operations Support Command
- 2002 Kathy George-Reading Operations Support Command



- 2003 John McCoy HQ Army Materiel Command
- 2004 Dan Burch NSWC Crane
- 2005 Curtis Anderson, Jr. ARDEC
- 2006 Randall Burcham Crane Army Ammunition Activity

# 2006 John L. Byrd, Jr. Excellence in Munitions Demilitarization Award Recipient



Mr. Randall Burcham Crane Army Ammunition Activity



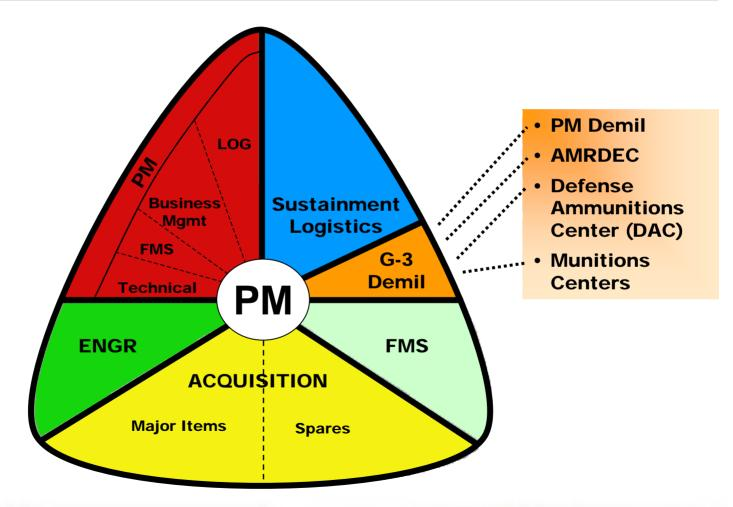
# AMCOM G-3 US Army Missile Demil Program

Global Demil Symposium 2 May 2006



### Soldier Focused Life Cycle Management (SFL)

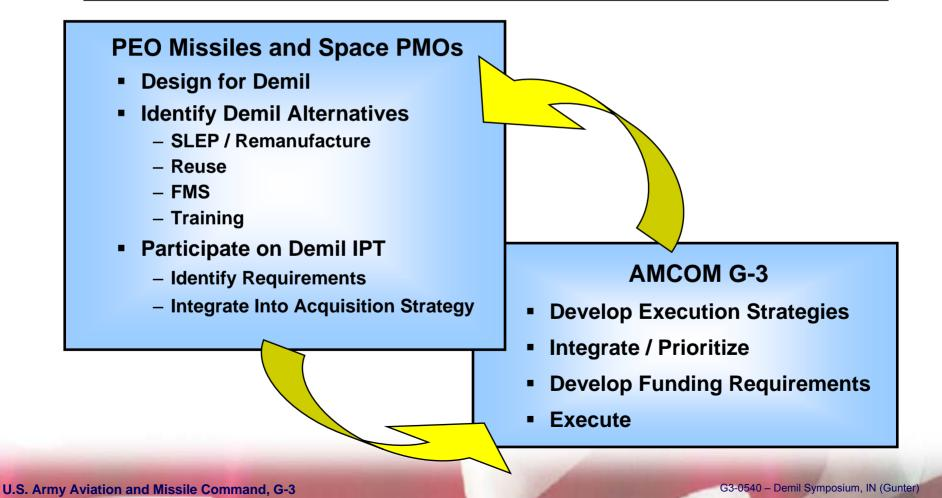
#### "A Team Redstone Initiative"



U.S. Army Aviation and Missile Command, G-3

### **Missile Demil Life Cycle Management**


**Mission:** Cost Effectively Demilitarize Excess, Obsolete, and Unserviceable Army Missiles with Minimal Environmental Impact Utilizing Resource, Recovery, and Recycling (R3) Methods to the Greatest Extent Possible





### Army Tactical Missile Systems - Requirements Thru 2013 -

	-	-
TOW	HELLFIRE	ATACMS
111,439	27,633	1,976





U.S. Army Aviation and Missile Command, G-3

G3-0540 - Demil Symposium, IN (Gunter)



### **Attacking the Stockpile**

Total Missile Stockpile EP - REI RE-USE **PMS SALES GIVE-AWAYS Demil Quantity** 

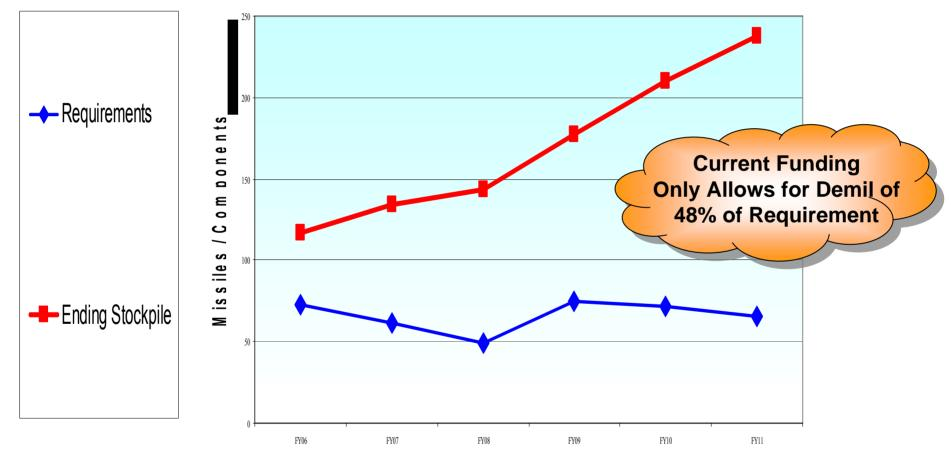
### **AMCOM Execution Strategy**

- Demil Small Quantity/Low Value Systems by Open Burn/Open Detonation (OB/OD)
- Closed Disposal/Resource Recovery and Recycling (R3) of TOW Missiles Utilizing the Missile Recycling Center
- Identify Additional Closed Disposal/R3 Technology Alternatives for "Full Rate Demil"
  - Flexible for Multiple Variants
  - Adequate Throughput
  - Forward Looking Anticipates
     Environmental Issues



### **Tactical Missile Demil Funding**

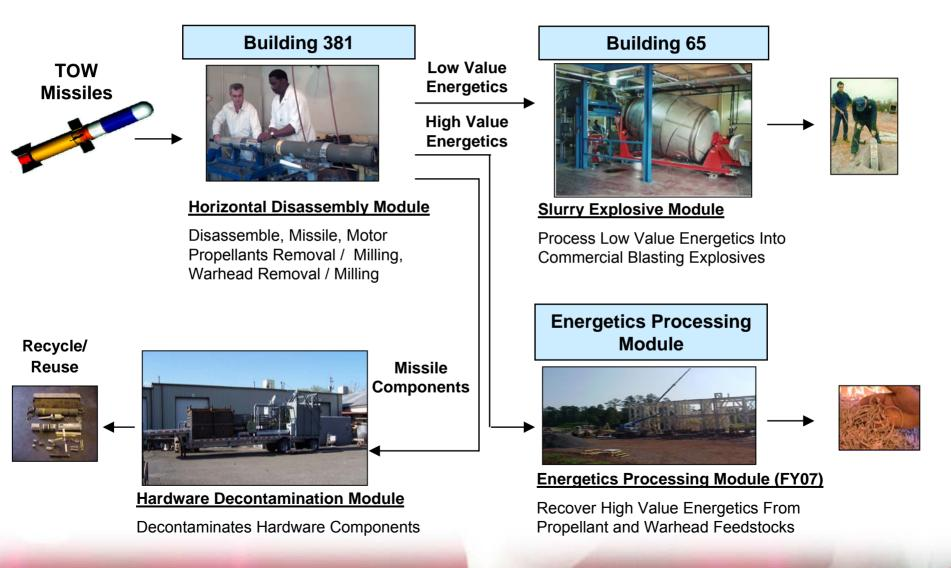
#### **Missile Demil Requirements**



#### Cost Effective Processes & Technologies Are the Priority



### Anniston Defense Munitions Center Missile Recycling Center (MRC)





### **Missile Recycling Center Capability**

- Missile Recycling Center (MRC) Provides Environmentally Superior Alternative to Traditional Destruction Processes
  - Encompasses Entire Missile
  - Reconstitutes Propellant and Warhead Energetics
  - Maximizes Reuse/Recycle of Recovered Material
- MRC Cumulative Accomplishments to Date
  - 32,360 Missiles Disassembled
  - 267,618 lbs of Energetics Prepared for Final Processing
  - 701,060 lbs of Scrap Metal Recycled
- Fully Operational by 2QFY07



### **Areas of Concern**

- The Future of Ammonium Perchlorate
  - Regulations Are Getting Tighter
  - MLRS Stockpile at ADMC Alone Will Create Over 8,000 Tons of AP
  - Initial Planning Called for Reuse of Material Will This Still Be Valid?
  - If Not, What Are the Alternatives?
- What Additional Compounds Will We Produce That Are an Environmental Concern
- Developing Flexible Processes, Tooling and Facilities
  - AMCOM Currently Responsible for 20 Different Missile Systems & Variants
  - Too Costly to Development "One Off" Solutions for Each
  - Must Be Able to Adapt to Newly Developed and Evolving Systems



### Path Ahead

- Continue Execution of Environmentally Responsible Demilitarization Program
- Emphasize Closed Disposal/R3 Technologies
- Focus on Demilitarization Options That Can Be Utilized Across All Families of Missiles
- Maximize Return on Investment/Reduce Per Missile Costs



# **Questions?**

U.S. Army Aviation and Missile Command, G-3

G3-0540 - Demil Symposium, IN (Gunter)

### GENERAL DYNAMICS Ordnance and Tactical Systems

14<sup>th</sup> Global Demil Symposium May 1 – 5, 2006

# DEMILITARIZATION GD-OTS IDIQ Status 14th Global Demil Symposium May 1 – 5, 2006

Wilfried Meyer Demil Program Manager 727-578-8304 wmeyer@gd-ots.com

#### **GENERAL DYNAMICS**

Ordnance and Tactical Systems



### **Status IDIQ Contract Demilitarization**

- > GD-OTS Commercial Demil Prime Contractor to JMC
- Demilitarization of nine Families of Conventional Ammunition from 1999 to Oct 2005
- Used only Safe, Environmentally Friendly and Effective Technologies for Resource Recovery and Recycling (R<sup>3</sup>)
- > All Demil processing were performed at ISO 9000:2000 Certified or Compliant Demil Facilities
- More than \$10 Million of facility work completed during IDIQ to install new facilities and production lines
- Established base of qualified and highly skilled demilitarization personnel and subcontractors

**GD-OTS provided Turn-Key Demilitarization to Demil Customer** 





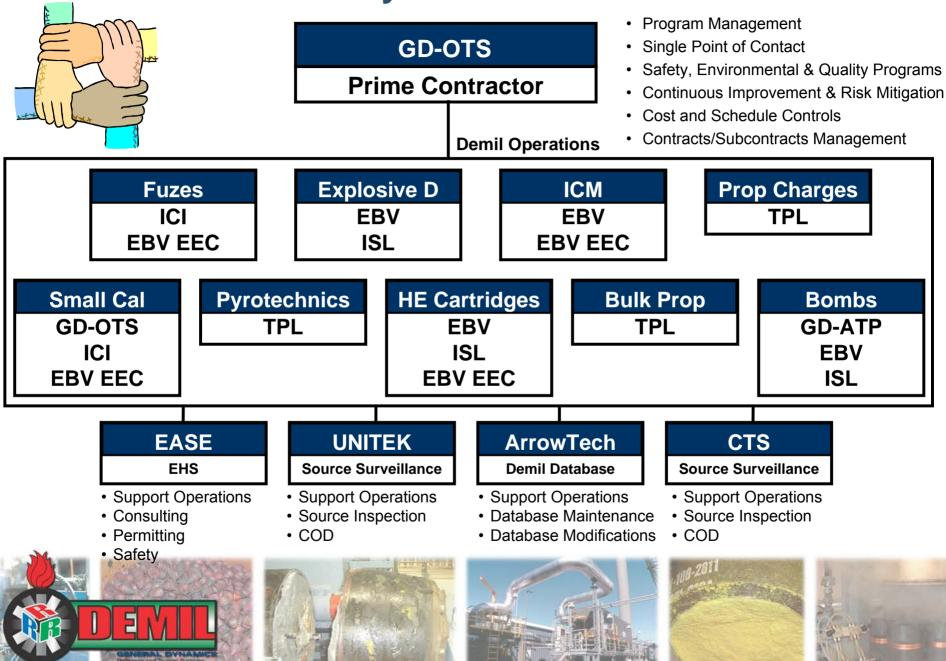




### **Total Ammunition Processed** 13.43 Million Units / 43,969 Tons

Small Caliber:	11-1-6	Fuzes:
6,423,430 Rounds		1,361,933 Rounds
3,409 Tons		3,358 Tons
Explosive D:		Pyrotechnics:
59,590 Rounds	ARA ARAA	437,445 Rounds
5,732 Tons		2,478 Tons
ICM's:		Propelling Charges:
98,001 Rounds		551,863 Rounds
5,353 Tons	P 01/05 7771	11,160 Tons
HE Cartridges:	Bombs:	Bulk Propellant:
510,701 Rounds	12,068 Bombs	3,977,682 Units
5,116 Tons	4,756 Tons	2,607 Tons
		108-2811

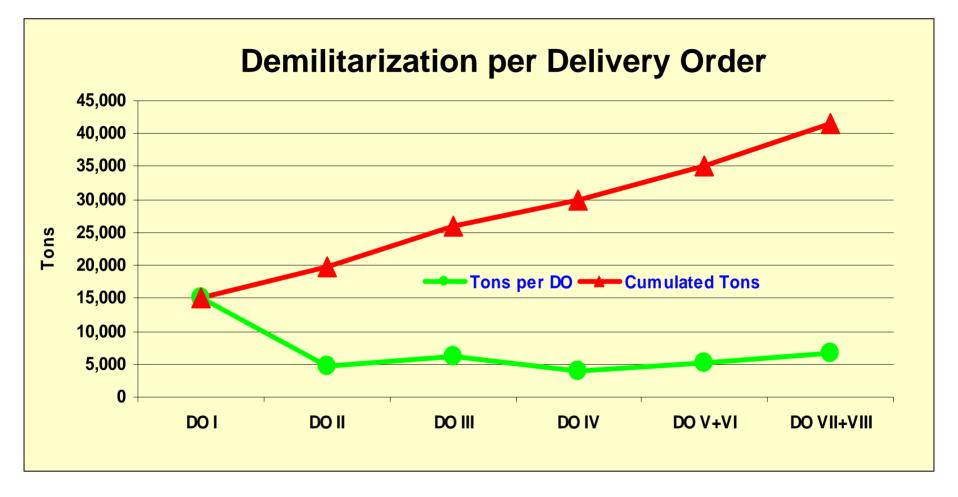
### **The General Dynamics IDIQ Demil Team**



### **IDIQ Demil Team Member Locations**



### **IDIQ Tonnage per Delivery Orders**





#### **Explosive D** 59,590 Rounds - 5,732 Tons



Explosive D 5" Rounds



#### Moving rounds to cutting
















### **Explosive D**





**Base with Fuzes** 









#### HE Cartridges Demilitarization 510,701 Rounds - 5,116 Tons







Cutting

Transportation

Steam Heating







Metal Recovery



Co Recovery





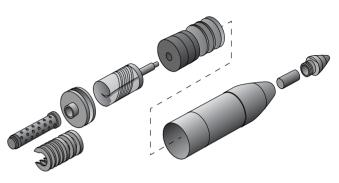




#### **Pyrotechnics Demilitarization** 437,445 Rounds - 2,478 Tons



4.2 inch Illuminating Rounds





Mg Candles for Resource Recovery



Cutting of the Shells

Disassembly of Rounds



#### Metal Recycling

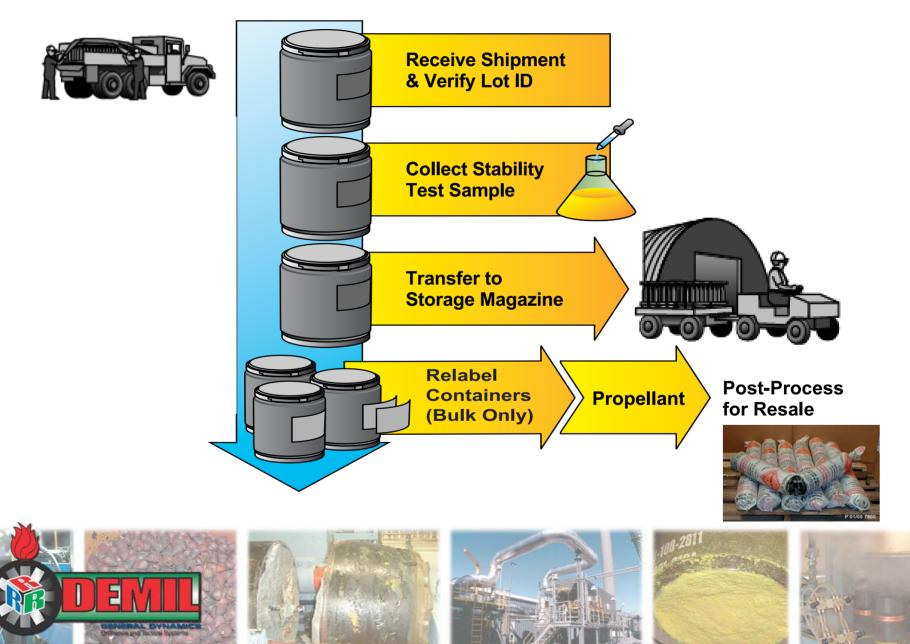








#### Bulk Propellant Demilitarization 3,977,682 Units - 2,607 Tons



#### Bombs Demilitarization 12,068 Units - 4,756 Tons









#### Break-out and Breaking













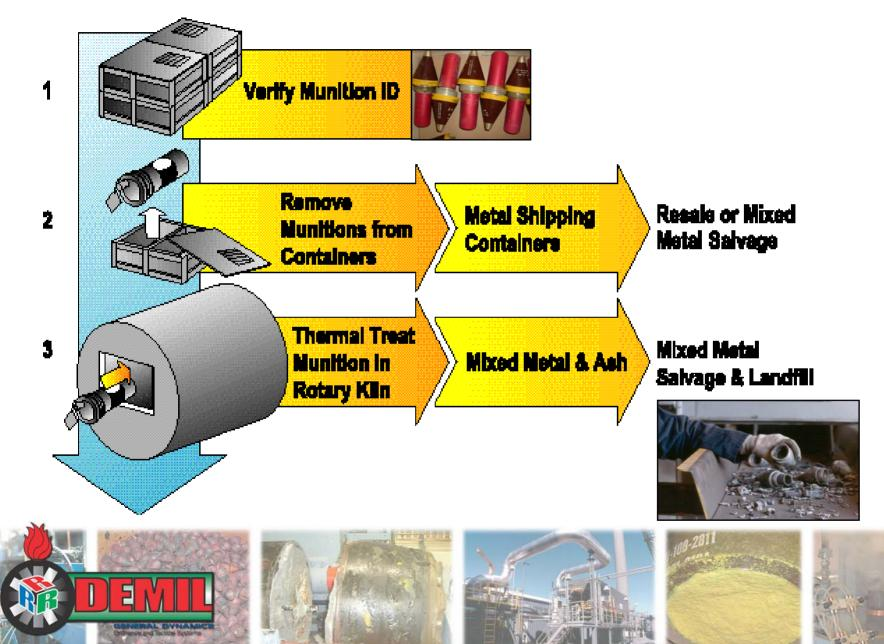




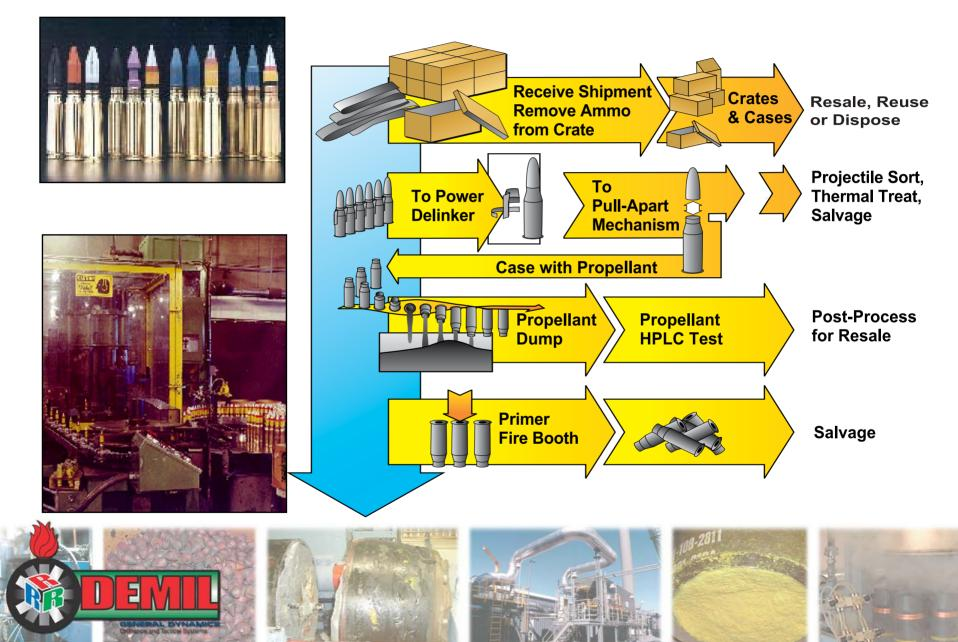
P 01/05 7830



Fuzes Demilitarization 1,361,933 Units - 3,358 Tons



#### Small Caliber Demilitarization 6,423,430 Rounds - 3,409 Tons



### **Propelling Charges Demilitarization**

#### 551,863 Rounds - 11,160 Tons



### **ICM** Demilitarization

#### 98,001 Rounds - 5,353 Tons





Fuze Gluing Station



M483 rounds



Ogive removal












### **ICM** Demilitarization



Pollution Abatement System







Steel Grenade Body Recycling



### **R<sup>3</sup> Accomplishments**

- R<sup>3</sup> Rate approximately 96% by Weight
- Commercial Resale of Energetic Material for Mining Applications
- 100% of Propellant recycled into Blasting Agent for Mining
- Almost all Metal and Plastics were recycled











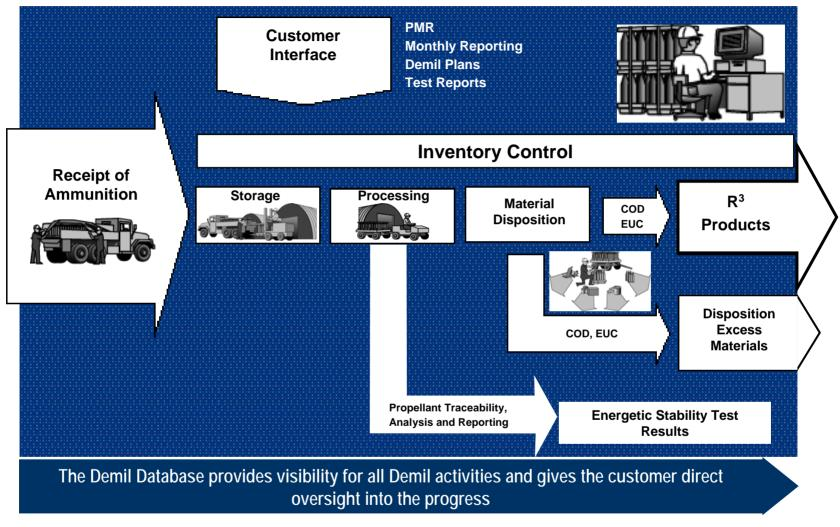








### **Tracking of all Demil Activities via Internet Database**













### **IDIQ Summary**

- Successful execution of IDIQ contract
- We have received tracked, stored and processed more than 13.4 Million ammunition items without a single loss or theft
- Excellent Safety and Environmental records
  - No reportable accidents/incidents for the last six years
  - Total compliance to environmental standards
- Incorporating 6-σ Improvements into Demil Operations
- Establish Internet Based Interactive Demil Database - real-time performance tracking for Demil Team and Customer
- Ensured Compliance to all Requirements



#### **GD-OTS Demil Excellence Through Experience**









### DEMILITARIZATION

## Follow-on Demil Contract 2005

Wilfried Meyer Demil Program Manager 727-578-8304 wmeyer@stp.gd-ots.com

#### GENERAL DYNAMICS

Ordnance and Tactical Systems



### **GD-OTS Demil 2005**

- GD-OTS was awarded on Aug 18, 2005 Follow-on Demil Contract
- Contract award is for Base Year FY 05 with four Option Years through FY 09
- Demilitarization of six Families of Conventional Ammunition Bombs, CBU's, Propelling Charges, ICM, Explosive D and Pyrotechnics
- We will use only Safe, Environmentally Friendly and Effective Technologies for Resource Recovery and Recycling (R<sup>3</sup>)
- GD-OTS selected a team which is committed to ensuring a successful demil program



#### Demil 2005 Base Year Award Aug 18, 05 20,231 Tons / 647,435 Units

CBU:	1246	Bombs:
3,114 Units		14,225 Rounds
1,585 Tons		7,350 Tons
Explosive D:		Pyrotechnics:
24,810 Rounds	AND A A A A A A A A A A A A A A A A A A	350,098 Rounds
1,630 Tons		1,566 Tons
ICM's:		Propelling Charges:
40,440 Rounds		214,748 Rounds
2,202 Tons	P 01/05 7771	5,898 Tons




### Base Year Award Aug 18, 05 Demil Family Distribution

#### **Distribution by Tonnage PYROTECHNICS** PROPELLING 7.7% BOMBS **CHARGES** 36.3% 29.2% **Distribution by Units** CBU BOMBS **EXPLOSIVE D** 0.5% 2.2% 3.8% ICMs ICMs CBU 6.2% 10.9% 7.8% **EXPLOSIVE D** 8.1% PROPELLING CHARGES **PYROTECHNICS** 33.2% 54.1%

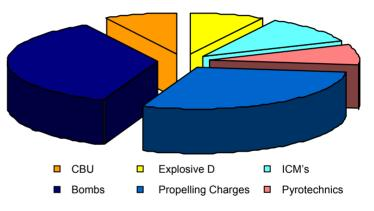


### **Comparison Demil 2000 versus Demil 2005**

Demil 2000 9 Ammunition Families 54 different Types of Ammunition



Demil 2005 6 Ammunition Families 44 different Types of Ammunition

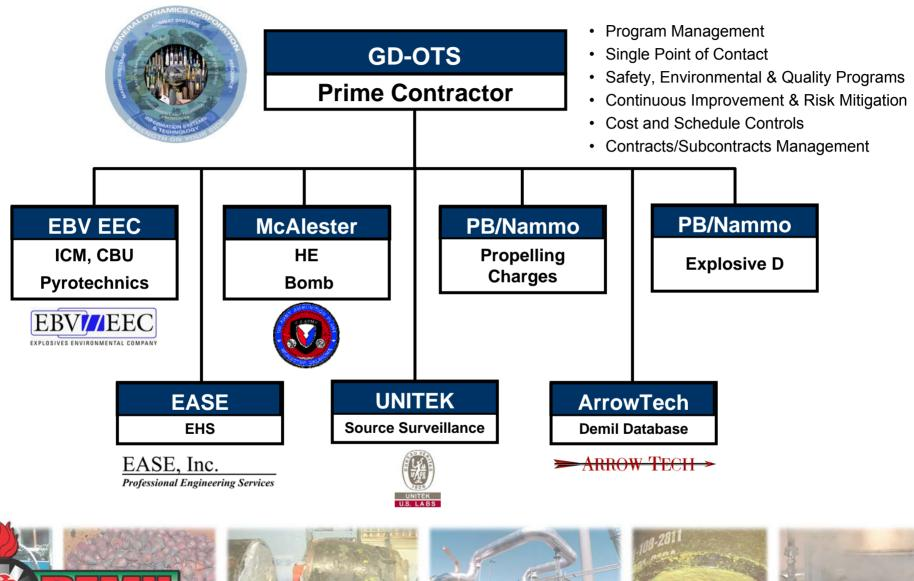


#### Seven of the Ammunition Types from Demil 2000 are included in Demil 2005

B627 CARTRIDGE 60MM: M83 SERIES ILLUM
 C226 CARTRIDGE 81MM ILLUM M301 SERIES
 C706 CARTRIDGE 4.2 IN: MORTAR ILLUMINA
 D533 CHARGE PROPELLING 155MM: M119
 D541 CHARGE PROPELLING 155MM: M4 SER W
 F114 BOMB, GENERAL PURPOSE, M117, 750 LB



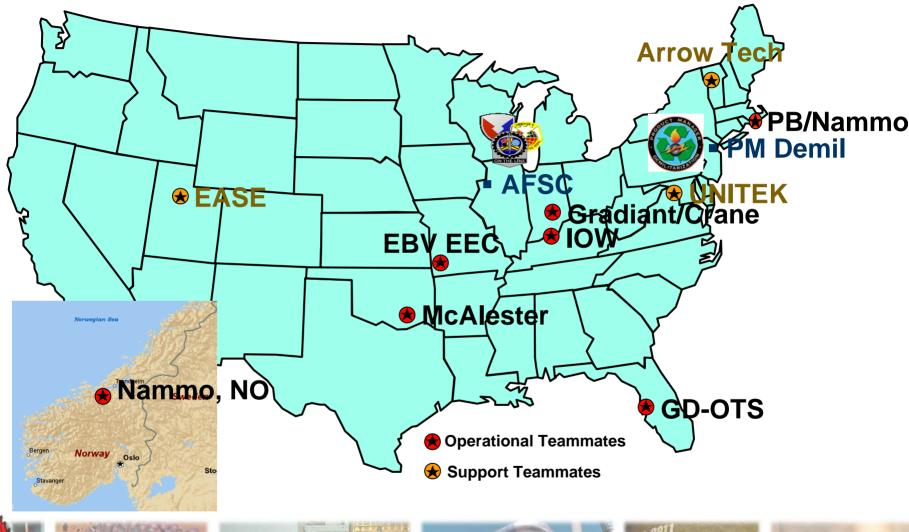
### **GD-OTS Demil Team**





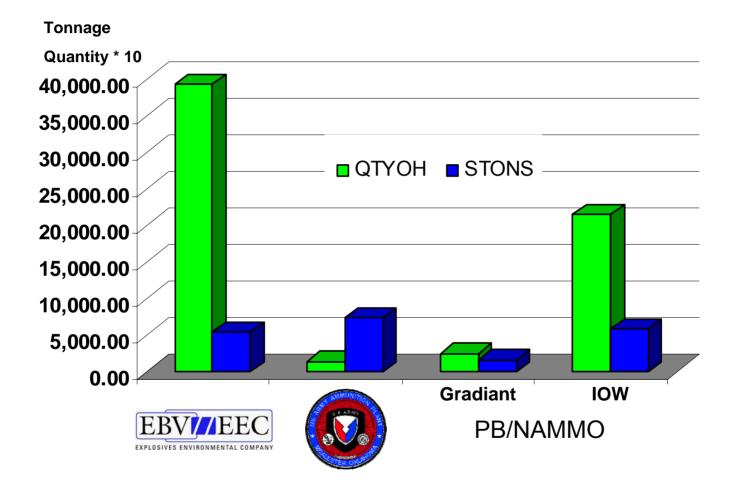


#### **GD-OTS Demil Team Member Locations**





### Work share Distribution by Tonnage and Quantity



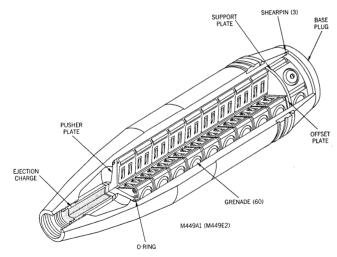


# **Demil Families Awarded**

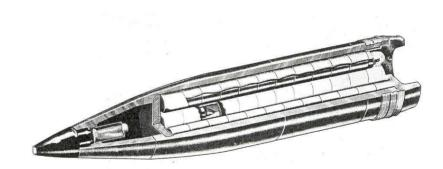


#### ICM Base Year Award Aug 18, 05 2,202 Tons / 40,440 Units

DODIC	Nomen	Quantity	Tonnage [t]	Grenades
D562	M449	1,574	78	M43
D563	M483	38,866	2,123	M42/46



ICM M449 Projectile 155 mm (D562)



#### ICM M 483 Projectile 155 mm (D563)



## **ICM Grenades**

Grenade M43



CROSS SECTION

GRENADE

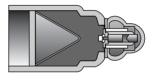
DELAY

EJECTION

FIRING PIN

YOKE

Grenades	Units/ICM	HE	HE/Grenade
M43	60	Comp A5	2.9 lbs
M42/46	64/24	Comp A5	5.8 lbs





Grenade M42/46





OUSI

SLIDE

TONATOR









## Explosive D Base Year Award Aug 18, 05 1,630 Tons / 24,810 Units

DODIC	Projectile	Quantity	Tonnage [t]	NEW/Unit [lbs]
D235	5"	2,582	81.5	7.7
D330	5"	2,514	95.1	7.9
D394	6"	10,056	693	2
D400/401/406	6"	22,294	1,281	14
D631	8"	2,516	348.6	21.3

5" HE Shell






D235 and D330



D400, D401, D406

#### 6" & 8"/55 Cal HDPC Shell

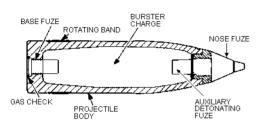


D394 & D631



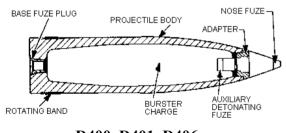
### **Explosive D Rounds**

#### PROJECTILE 5 IN/ 38 CAL HC : MK35, MK49 or MK52



D235

#### PROJECTILE, 6 IN/47 CAL, HC: MK34 or MK40



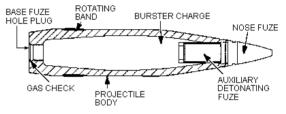
D400, D401, D406





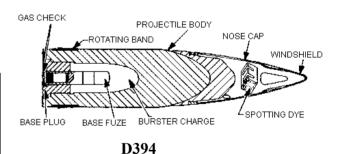


#### PROJECTILE 5 IN/ 54 CAL HE-PD: MK41, MK55, MK61, MK64 or MK80



D330

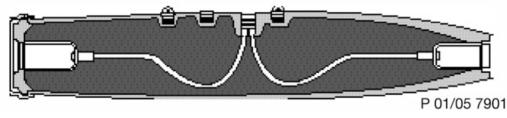
#### PROJECTILE, 6 IN/47 CAL, AP, MK35



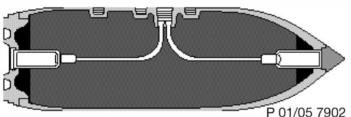


## Bombs Base Year Award Aug 18, 05

#### 7,307 Tons / 14,225 Units



F127, F272 MK 84 2000 lbs Bomb



P 01/03

F114 M117 750 lbs Bomb



P 01/05 7903

E480 MK82 500 lbs Bomb







## **Bombs Base Year Award**

7,307 Tons / 14,225 Units

DODIC	Nomen	Quantity	Tonnage [t]	Weight/Bomb [lbs]	NEW/Bomb [lbs]	HE
E480	MK82	1,019	262	500	192	Tritonal
F114	M117	10,521	4,277	750	368	Tritonal
F127	MK84	1,703	1,755	2000	945	Comp H6
F272	<b>MK</b> 84	982	1,012	2000	945	Comp H6









Mk82

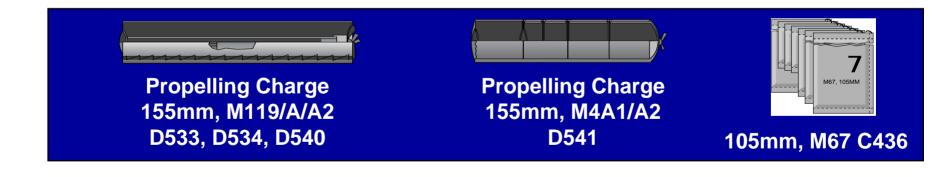
Mk84





## Propelling Charges Base Year Award Aug 18, 05 5,868 Tons / 214,748 Units


DODIC	Nomenclature	Quantity	Total Weight [t]	PEP/Unit [lbs]
C436	105 mm	18,259	30.7	2.8
D532	155 mm	1,263	32.6	27.6
D533	155 mm	44,841	966.6	23.5
D534	155 mm	425	6.6	18.1
D540	155 mm	12,449	90.6	6.1
D541	155 mm	24,021	363.6	13.3



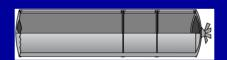


## Propelling Charges Base Year Award Aug 18, 05 5,868 Tons / 214,748 Units

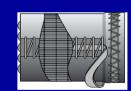
DODIC	Nomenclature	Quantity	Total Weight [t]	PEP/Unit [lbs]
D661	8 inch	953	36.7	39.7
D662	8 inch	54,775	2,108.8	45.4
D675	8 inch	8,117	125.8	19.9
D676	8 inch	45,280	1,216	26.8
D839	16 inch	4,365	920.62	664.6



Propelling Charge 8" M188E3 D661, D662



Propelling Charge 8" M2 D676



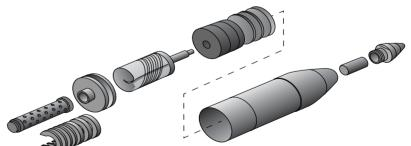
Propelling Charge 16/50 Reduced Flash D839



#### Pyrotechnics Base Year Award Aug 18, 05 1,566 Tons / 350,098 Units

Unit	Quantity	Total Weight [t]
Flares	81,251	445.7
Mortars/Grenades	191,284	396.4
105 mm/155 mm	19,123	644.9
Photoflash	58,440	79.1





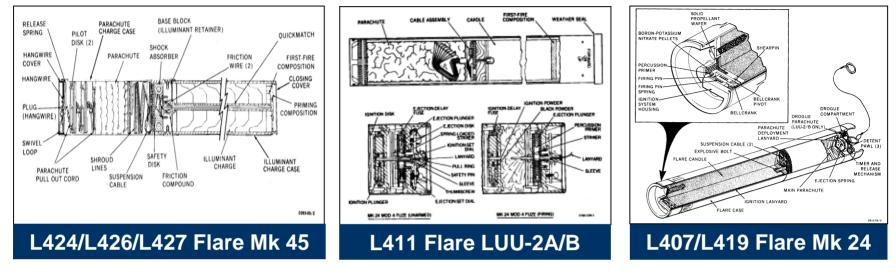


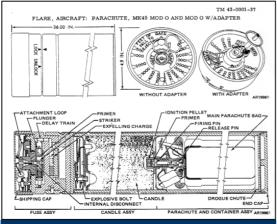
#### **Pyrotechnics Flares** 445.7 Tons / 81,251 Units

DODIC	Nomenclature	Quantity	Total Weight [t]	PEP/Unit [lbs]
L388	Aircraft Para	1,936	28.36	10.3
L407	Aircraft Para	118	1.65	16.0
L410	Aircraft Countermeasures	55,441	41.4	0.3
L411	Aircraft Para	7,234	125.6	22.0
L419	Aircraft Para	520	8.8	16.1
L424	Aircraft Para	6,958	102.8	17.6
L426	Aircraft Para	3,834	59.8	17.6
L427	Aircraft Para	5,210	77.37	17.6



#### **Pyrotechnics Flares**





#### L388 Flare M8







PELLET ASSEMBLY

CAP, PROTECTIVE

DISTO



1-100

-CAP, END 93/1629

-SEE DETAL A

-2-PIN, SHEAR 930630

END, TAPE

NOTE 1-

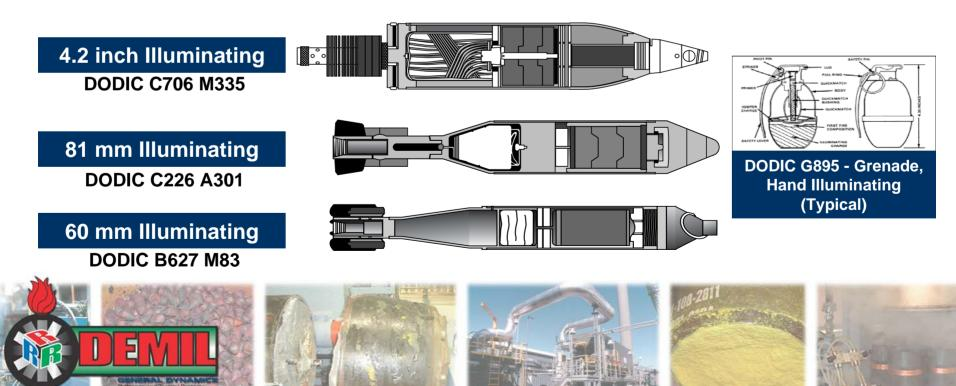
-O-RING, NASI 611-014

L410 Flare CM M206

#### **Pyrotechnics Mortars/Grenades**

#### 396.4 Tons / 191,284 Units

DODIC	Nomenclature	Quantity	Total Weight [t]	PEP/Unit [lbs]
B627	60 mm Illuminating	55,438	178.8	0.58
C226	81 mm Illuminating	303	2.71	1.75
C706	4.2 inch Illuminating	7,729	160.4	4.29
G895	Grenade, Hand Illuminating	127,814	54.6	0.21



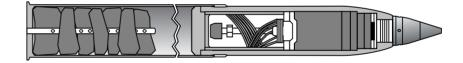
#### Pyrotechnics Family 105 mm / 155 mm 556.3 Tons / 19,123 Units

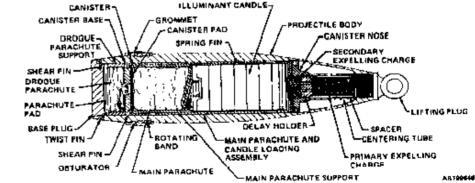
DODIC	Nomenclature	Quantity	Total Weight [t]	PEP/Unit [lbs]
C449	Cartridge 105 mm Illumination M314	13,380	401.4	5.1
C542	Cartridge 105 mm Illumination M314	1,969	59	5.1
D505	Projectile 155 mm Illumination M485	3,774	184.5	6.25

105 mm Illuminating M314A2 DODIC D449, D542

155 mm Illuminating M485

**DODIC D505** 









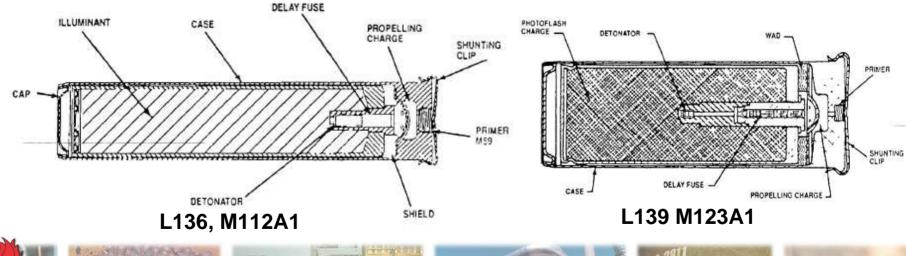






#### Pyrotechnics Family Photoflash 79.19 Tons / 58,440 Units

DODIC	Nomenclature	Quantity	Total Weight [t]	PEP/Unit [lbs]
L136	Cartridge Photoflash M112A1	47,156	44.21	0.45
L139	Cartridge Photoflash M123A1	11,284	34.98	1.56





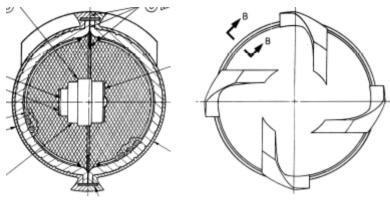
#### **Base Year Award CBU**

#### 1,585 Tons / 3,114 Units

DODIC	Nomen	Quantity	Tonnage [t]	Grenades	Quantity /CBU	NEW/ CBU [lbs]	HE
E800	52B/B	790	394	BLU 61 A/B	220	134	Cyclotol
E803	58/B 58A/B	508 851	259 432	BLU 63/B BLU 63A/B	650	190	Cyclotol
E828	71/B	965	498	BLU 86/B	650	167	Comp B



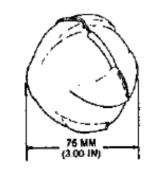
#### **CBU Grenades**

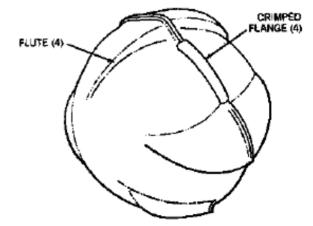


Grenades	Quantity /CBU	NEW/ Grenade	
BLU 61 A/B	220	0.61 lbs	
BLU 63/B BLU 63A/B	650	0.26 lbs 0.28 lbs	
BLU 86/B	650	0.26 lbs	

BLU 61 A/B



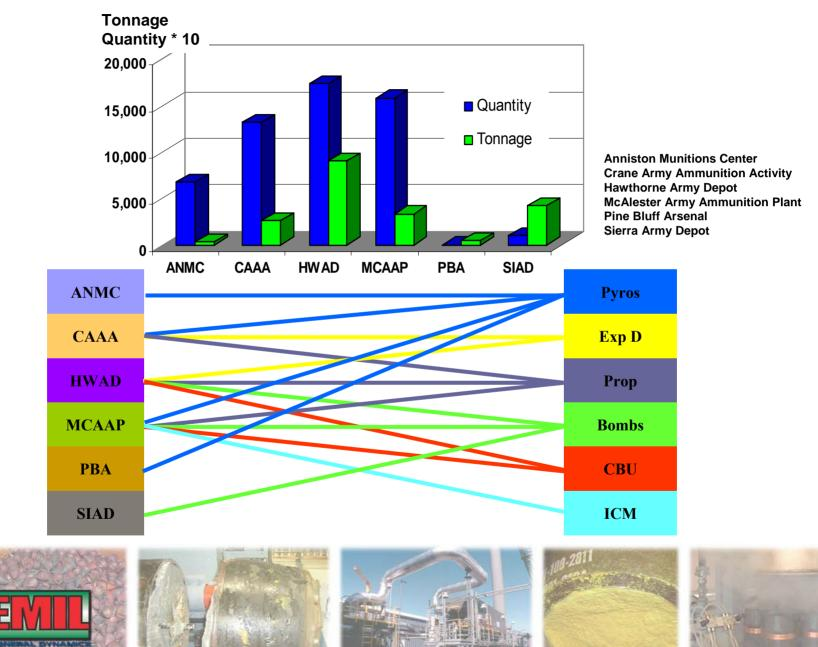




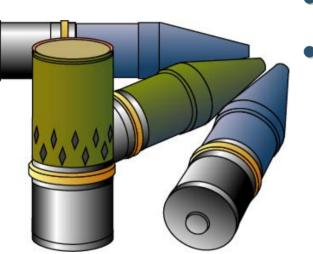
BLU 63/B, 63A/B, BLU 86/B



#### **Storage Facilities - Quantity and Tonnage**



### **Status of Contract Execution**



- We are ready to execute
- Stop Work Order in Effect
- Awaiting Resolution of Protest



## **GD-OTS Demil Team**





# **ROK-US Joint Munitions Demil Facility in Korea**

Presented by: COL Kisoo Lee Ministry of National Defense Republic of Korea

Presented at: 2006 Global Demilitarization Symposium & Exhibition 1-5 May 2006

# Background



Under the SALS-K between the ROK and the US, the US has continued to store up to 600,000 tons of conventional ammo.

Substantial quantity of these aging UStitled munitions is in the demil candidate stockpiles.

## Demil Candiadtes: PACOM-All Services



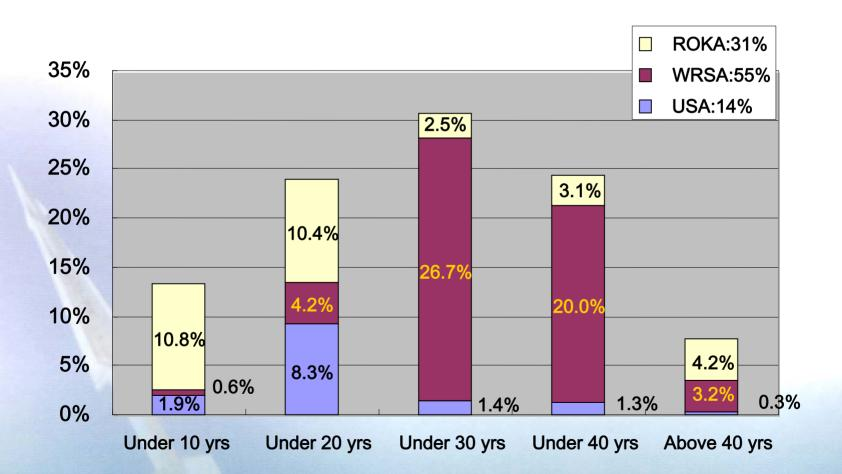
Short Tons

	ARMY	NAVY	USMC		TOTAL
ALASKA	24	0	0	34	58
HAWAII	64	43	0	1	108
GUAM	0	7	0	19,435	19,442
JAPAN	1,013	214	<b>52</b>	20	1,299
KOREA	94,786	0	0	53	94,839
THAILAND	<u>0</u>	<u>0</u>	<u>0</u>	<u>0</u>	<u>0</u>
TOTAL	95,887	264	<b>52</b>	19,543	115,746

Source: 2000 Global Demil Symposium, "US/ROK Pacific Demil", Mr.Hackett



# Age Distribution of the Stockpile





# Background (continued)

- Due to current national and international environmental restrictions and safety concerns, OB/OD is no longer acceptable means of large scale demil.
- ROK and US agreed to establish a Joint Munitions Demil Facility (DEFAC) in the ROK employing modern technologies and complying with environmental regulations.



# The Goal



*R3* 

5





- MOA for Construction, Operation and Maintenance of a Joint Munitions
   DEFAC in Korea was established in 1999.
- The Improved MOA was signed in Sep. 2003
- The ROK and the US will obtain and position equipment.

# Responsibility of ROK and US



## > ROK will

- Provide Land, Facility, and Utilities
- Provide Deactivation Kiln System
- Operate the facility as a GOCO program

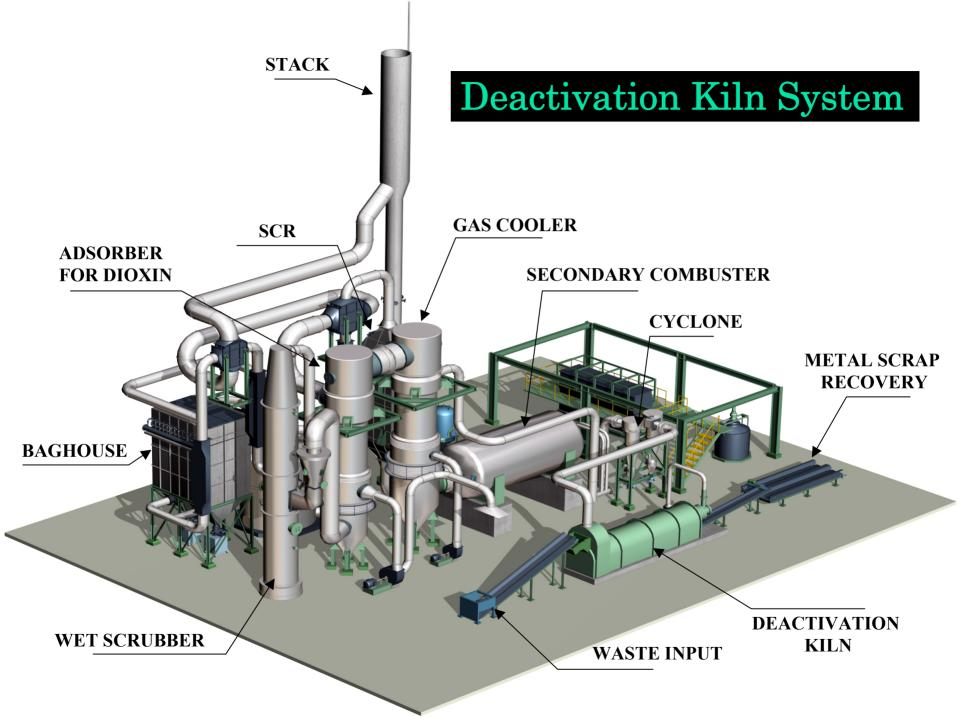
## > US will

- Provide APE's and Newly Developed Tech.,
   i.e. PCF, MSO and SCWO
- Provide Technical Support



# Current Status by Apr '06

- Final negotiation stage for MOA Annexes, including the Demil Operational Cost
- Completed detailed design for Construction
- US continues the Validation Test for the newly developed technologies
- ROK started fabrication design for the Deactivation Kiln System



### **Deactivation Kiln System**

#### PAS Bld'g (3 Levels)

#### **Rotary Kiln Room**

**Remote Control Bld'g** 

1-15	Floor Area	1,578 m²				
	Gross Floor Area	921 m²				



- ➢ US provided APEs and New Technologies
- Consists of the followings
  - APE-1401: Meltout and Recovery
  - APE-2048: Flashing Furnace
  - APE-1028: Powder Collection System
  - Set of Disassembly Equipment
  - Supercritical Water Oxidation System
  - Molten Salt Oxidation System
  - Propellant Conversion System
  - Analytical Equipment

### **Explosive Recovery &** Waste Treatment System

Support Bld?

13

à.

**Flashing Furnace** 

**Explosive Meltout, Recovery and Waste Treatment** 



## **PCF and Support Facilities**

**Spare Parts Storage** 

#### PCF

HH

Laboratory

Office





# ÷

### Timeline

Items		2006				2007				2008			
		2	3	4	1	2	3	4	1	2	3	4	
Annex Negotiation													
Construction													
<b>Equipment Installation</b>													
Test Run & Training													
Start Operation													



- ROK and US established mutually beneficial disposal policy to jointly demil the aging munitions.
- The DEFAC will be a comprehensive, nonpolluting, closed-loop facility which will cost effectively demil various munitions.
- The operation of DEFAC will start in the second half of 2008. Any pertinent technical information for operation and generated data during operation will be shared.



### Coalition Munitions Clearance (formerly called CEA)

U.S. Army Corps of Engineers Huntsville Engineering & Support Center Keith Angles (256) 895-1577 May 2006



### Coalition Munitions Clearance Formerly CEA

US Army Corps of Engineers

- Customer Multinational Corps Iraq (MNC-I) (formerly CJTF- 7):
- Conducted a site assessment in June/July 2003
- Identified customer requirements
  - Collection processes
  - Transportation to demolition areas
  - Demolition sites
- Provided the deliverables on 16 July 2003
  - Site assessment report
  - Civilian contractor scope of work
  - Cost estimates



### Coalition Munitions Clearance Formerly CEA

US Army Corps of Engineers

- Strategy Metrics
  - CMC 100 t./day/depot + collapse UXO sites
  - 40,000 t./mo all sites
  - CEA behind the fence in Oct 04



of Engineers

**Coalition Munitions Clearance** Formerly CEA **US Army Corps Mission Objectives** 

### **Support Coalition forces**

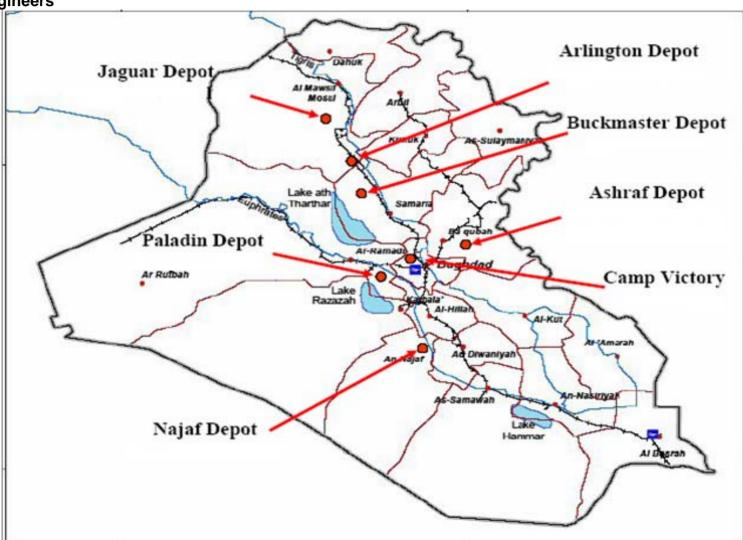
- Reduce/replace active • military with Corps of **Engineers/Contractor** assets
- Provide "cradle to grave" **CEA** support services
- Maximize use of Iraqi  $\bullet$ labor/assets
- Be self sufficient
- Facilitate transfer to ulletpeople of Iraq





### **Depot Operations**

US Army Corps of Engineers

























### Coalition Munitions Clearance Formerly CEA

US Army Corps of Engineers

- 5 Depots Have Been Closed
- Destroyed/Secured 412,000 Tons
- Initiated UXO Removal at numerous sites
- Fielded 20 mobile teams at 16 sites



**US Army Corps** 

of Engineers

Coalition Munitions Clearance Formerly CEA Schedule

- Funding Received
- Contract Awarded
- USACE Liaisons in Iraq
- Advance Team in Iraq
- Demolition Operations Begin
- Transfer to USACE
- Behind the fence
- Complete Destruction of all CMC
- UXO Mission
- Depot Ops Mission

28 July 2003 08 August 2003 15 August 2003 28 August 2003 11 Sept. 2003 04 Dec. 2003 Fall 2004 Feb 2006 Ongoing Ongoing



# Coalition Munitions Clearance Formerly CEA

- Finished CMC Demolition at Arlington
- Depot Ops at Arlington started
- Depot Ops at Buckmaster started
- Fielding 20 mobile teams for UXO removal



### Coalition Munitions Clearance Formerly CEA Current Manning

- As of 01 April 06
- CMC Personnel in theater
  - Contractor Personnel:
  - Government Personnel:
  - Local Hires:

- 804 13 <u>747</u>
- Total: 1,564



Coalition Munitions Clearance Formerly CEA Operations Status (15 Apr 06)

- Total tons destroyed by HNC/CMC 308,000
- Total tons secured in depots HNC/CMC 142
- Total tons destroyed/secured HNC/CMC 319,000
- Estimated tons destroyed by military 93,000
- Total tons

412,000





### Demo Shots/Burns





of Engineers

**Coalition Munitions Clearance** Formerly CEA **US Army Corps** Security

- Threat
  - **Improvised Explosive Devises**
  - **Snipers**
  - **Ambushes**
- **Security Forces** 
  - **Armored Vehicles**
  - **Contract Security**
- **Base security**
- **Convoy security** 
  - Personnel
  - Ammunition

## Security

IED Damage No Casualties





### Coalition Munitions Clearance Casspir

•Armored vehicle, designed to protect against mine blasts and small arms fire.

- •Crew of 2, and 12 additional soldiers.
- •Used for transporting troops.







### Coalition Munitions Clearance Mamba Armored Personnel Carrier (APC)

Armored vehicle, designed to protect against mine blasts and small arms fire.Crew of 2, and 9 additional soldiers.

•Used for rescue, command, transport, and logistics purposes.









of Engineers

### **Coalition Munitions Clearance** Formerly CEA **US Army Corps Future**

R R R 1 1 1

Questions

- Continue Depot Ops
- **UXO** Removal •



Presented to: Global Demilitarization Symposium Indianapolis 2 May 2006 Presented by: Peter COURTNEY-GREEN Chief, Ammunition Support Office Operational Logistics Support Programme

www.namsa.nato.int

## **NATO** OTAN **NATO Maintenance and Supply Agency**

#### Location



#### Organization

**North Atlantic Council** 

NAMSO Board of Directors

NATO's main logistics agency Logistics support to Alliance operations Logistics support to some 50 weapon systems (air, land, sea)

#### 965 International staff

25 nations

**Chartered 1958** 

Global Demil Indianapolis 2 May 2006



# NATO: Now 26 Countries



Poland, Hungary, Czech Republic joined NATO on 12 March 1999 Bulgaria, Estonia, Latvia, Lithuania, Romania, Slovenia and Slovakia joined the Alliance on 29 March 2004

Global Demil Indianapolis 2 May 2006



#### NATO Users of NAMSA Ammunition Services: Supply, Demilitarization, Services

#### Armies



Belgium Denmark France Greece Italy Netherlands Norway Spain Turkey UK USA

#### Navies



*France Italy Netherlands Portugal Spain Turkey* 

#### Air Forces



France Germany Italy Netherlands Portugal Spain Turkey UK USA

Global Demil Indianapolis 2 May 2006



## Partnership for Peace: Now 20 Countries



\* Turkey recognises the Republic of Macedonia by its constitutional name

Global Demil Indianapolis 2 May 2006



# NATO PfP Trust Fund Policy

✤ Established in 2000 to provide mechanism to assist Partner nations meet Ottawa Convention obligations

- >> 2001 extended to include:
  - Small Arms and Light Weapons
  - All conventional munitions

#### >> New Policy November 2002 extended to include:

- Management of the consequences of defence reform, including but not limited to:
  - Civil and democratic reform of armed forces
  - Retraining military personnel
  - Base conversion
  - Defence planning
  - Budgeting under democratic control

➢ Now extended to include Mediterranean Dialogue countries: Algeria, Egypt, Israel, Jordan. Mauritania, Morocco and Tunisia



# **PfP Trust Fund Projects**

Project	Aim	Lead Nation	Cost	Status
Albania I	1.6 Million APL	CAN	USD 800,000	Completed Apr 02
Moldova	325 tonnes Melanj /12,000 APM	NLD	USD 1.129 M	Completed Dec 02
Ukraine I	400,000 APL	CAN	USD 800,000	Completed May 03
Serbia & Montenegro*	± 28,000 SALW	NLD	EUR 375,000	Completed Nov 03
Georgia	AA missile destruction (x 540)	LUX	EUR 1.254 M	Completed Mar 06
Albania II	± 11,000 tonnes SALW munitions	CAN	EUR 6.4 M	Started Dec 02
Serbia & Montenegro*	1.3 Million APL	CAN/AUT	EUR 1.7 M	Started Feb 05
Ukraine II	400,000 SALW / 1,000 MANPADS/ 15,000 tonnes munitions	USA	EUR 7.8 M	Started Dec 05
Azerbaijan	UXO Clearance	TUR	EUR 1.6 M	Started Nov 05
Belarus	700,000 APL	CAN	EUR 350,000	Started Dec 05
Moldova	± 1,700 tonnes Pesticides	BEL/ROU	EUR 840,000	Start est. May 06
Kazakhstan	30,000 SALW / 325 MANPADS	USA	EUR 260,000	Revised proposal submitted

Global Demil Indianapolis 2 May 2006 Peter COURTNEY-GREEN / Chief, Ammunition Support Office

www.namsa.nato.int



#### ► What's new?

- MLRS demil under way in Europe
- Demil factory under construction in Turkey
- Plant under development to convert Melanj (IRFNA) to fertilizer
- **Explosive Waste Incinerator (EWI) running 24/7 in Albania**
- EWI's being procured for Turkey and Ukraine
- Azerbaijan tackling massive UXO clearance task
- Help needed to tackle 8,000 UXO's containing WP
- Work starting to clear huge Ukraine munitions surpluses



# MLRS demil under way in Europe



Budgetary ROM Price EUR 700



#### Work under way at Esplodenti Sabino (IT) and Diehl (GE)

Global Demil Indianapolis 2 May 2006



#### Demil factory under construction in Turkey

Global Demil Indianapolis 2 May 2006



#### Plant under development to convert Melanj (IRFNA) to fertilizer





Melanj problem exists in most FSU countries Conversion plant under construction in Istanbul US company is prime contractor Will be commissioned at Älät, Azerbaijan in early July 2006 1,200 tonnes to be converted at 2 sites in Azerbaijan Ready for deployment elsewhere early in 2007



#### **Explosive Waste Incinerator (EWI) running** 24/7 in Albania

#### Armoured Rotary Kiln



#### **Pollution Abatement System**



Currently destroying ~2 million small arms cartridges every week. Productivity steadily improving Gas Cooler Cyclone

Bag House

Global Demil Indianapolis 2 May 2006



# Flashing 14.5 mm Ammunition After Incineration



Global Demil Indianapolis 2 May 2006



#### EWI's being procured for Turkey and Ukraine

#### STATEMENT OF WORK

PROVISION, INSTALLATION AND COMMISSIONING OF A ROTARY KILN EXPLOSIVE WASTE INCINERATOR FOR UKRAINE

Prepared by NATO MAINTENANCE AND SUPPLY AGENCY OPERATIONAL LOGISTICS SUPPORT PROGRAMME AMMUNITION SUPPORT OFFICE

#### STATEMENT OF WORK

PROVISION, INSTALLATION AND COMMISSIONING OF A ROTARY KILN EXPLOSIVE WASTE INCINERATOR FOR TURKEY NATO, NEWAY OPERATIONAL LOGISTICS SUPPORT PROGRAMME AMMUNITION SUPPORT OFFICE

This document contains NAMSA proprietary information Reproduction or disclosure of any part without prior approval by NAMSA Is not permitted

This document contains NAMSA proprietary information. Reproduction or disclosure of any part without prior approval by NAMSA is not permitted.

Global Demil Indianapolis 2 May 2006

#### Azerbaijan tackling massive UXO clearance task


All 138 storage sites of Russian ammunition depot mysteriously destroyed on day Russian troops left Azerbaijan

Global Demil Indianapolis 2 May 2006

NATO

OTAN

NAMSA




#### Azerbaijan tackling massive UXO clearance task



Global Demil Indianapolis 2 May 2006





Global Demil Indianapolis 2 May 2006

NATO

OTAN

NAMSA



Newly Qualified Azerbaijan UXO Clearance Workers



Global Demil Indianapolis 2 May 2006



#### Azerbaijan: help needed to tackle 8,000 UXO's containing White Phosphorus





Open detonation time consuming, expensive in explosive charges, high degree of contamination

Too dangerous to move to a factory

Need a simple, safe mobile plant...

Global Demil Indianapolis 2 May 2006



#### Azerbaijan: help needed to tackle 8,000 UXO's containing White Phosphorus



Need a compact, mobile, rugged version for use in the field





NAMSA will issue a Request for Proposals



Global Demil Indianapolis 2 May 2006



#### Work starting to clear huge Ukraine munitions surpluses



First 3 year phase of 12 year project to destroy surplus weapons, munitions and MANPADS

Lead Nation: USA

*Contributors: Bulgaria, Canada, EU, Lithuania, Luxembourg, Norway Slovakia, Switzerland, Turkey, Austria, Germany, Netherlands, UK, US* 

Global Demil Indianapolis 2 May 2006



# **Ukraine munitions surpluses**

#### What do 2 million tonnes of ammo look like?

#### 100,000 x 20 tonne trucks with 40 metres between each truck: convoy would stretch 5,000 kms (3,100 miles)



Global Demil Indianapolis 2 May 2006



100,000 x 20 tonne trucks with 40 metres between each truck: convoy would stretch 5,000 kms (3,100 miles)



Global Demil Indianapolis 2 May 2006

NATO

NAMSA

# Major Accidents Occur Every Year

#### Major Russian Highway Sealed Off After Arms Depot Explosion



NATO

OTAN

NAMSA

A major highway connecting Moscow and the Ukrainian city of city of Simferopol was closed after explosions tore through an arms depot in south Ukraine on Thursday, sending ammunition and shrapnel flying across a 10-km (six-mile) radius and prompting the evacuation of nearly 10,000 residents, Russian media reported.

There are varying reports on casualties: several Russian agencies have said there were numerous casualties, without naming the figures, while Reuters, citing the Emergency Ministry, has said no casualties have been reported.

No Russian casualties have been reported so far, although some of the towns that were evacuated are close to the Russian border west of the region.

"A fire broke out at Defense Ministry warehouses near Novobohdanivka village, where large amounts of ammunition were stored. The ammunition then detonated," ministry spokesman Oleh Oleksandriv told Reuters.

Reuters quoted Oleksandriv as saying that metal shards had been catapulted over a



# Future Demil Work for PfP Trust Fund

>> Huge quantities of surplus munitions remain in FSU and elsewhere **Ukraine estimate: 2 million tonnes surplus** >> Dangers: Surplus SALW are destabilising factor Surplus artillery shells now widely used by terror groups as improvised explosive devices Munitions depots self destruct every year Enough work remains for a decade of intensive demil Danger of donor fatigue, but vital to maintain momentum

Global Demil Indianapolis 2 May 2006 Peter COURTNEY-GREEN / Chief, Ammunition Support Office

# **Explosives Safety Aspects of Demilitarization**

Lyn Little James Hammonds USATCES SJMAC-EST Iyn.little@us.army.mil james.hammonds@us.army.mil \*\* JMC – On the Line





# Introduction

- Historically ammunition demilitarization has been a significant safety challenge
  - Army explosives accident database shows this to be one of our highest risk operations
  - Initiating an inherently hazardous product
  - Generally accidents are catastrophic
- New demilitarization technologies can add new and unique explosives safety challenges
  - New methodologies with no history or limited data
  - Unknown failure rates
- Safety involvement at project inception is essential



# Explosives Safety Considerations

Hazards analysis/Risk assessment Continual updating is essential Operator protection Initiation sensitivities of the explosives Site planning Dust/vapor hazards Lightning protection Insure controls are implemented Start early in concept stage



# **Risk Assessment**

# ✓ DA Pamphlet 385-64, Chapter 2 requires a hazards analysis and risk assessment

#### ► The assessment will review such factors as—

- Initiation sensitivity
- Quantity of materials
- Heat output
- Rate of burning
- Potential ignition and initiation sources
- Protection capabilities of shields, various types of clothing, and fire protection systems
- The acute and chronic health hazards of hot vapors and combustion products on exposed personnel.



# **Operator Protection**

✓ DA Pamphlet 385-64 requires protection of personnel from overpressures above 2.3 psi, fragments with an energy above 58 ft/lbs, and thermal effects when the risk assessment identifies risk above an acceptable level

Mil-Std 398 shielding provides equivalent or greater protection



# **Initiation Sensitivities**

# New technologies must be reviewed to determine the levels of process energy being imparted

# Early planning is beneficial

Testing provides useful data





# Is a new facility being used? Site plan is required Has an existing facility been used for similar operations in the past? If not, site plan is required ✓ Does it increase the net explosives weight involved? If so, site plan is required



# **Dust/Vapor Hazards**

# ✓ Does the proposed process introduce dust or vapor hazards?

- "Explosion proof" wiring, switches, fixtures will be required
- Electrical equipment listed by UL or FM required unless certified by a qualified safety engineer
- Bonding/grounding required IAW
   Chapter 6 of DA Pamphlet 385-64



# **Lightning Protection**

# Lightning protection required IAW Chapters 6 and 12 of DA Pamphlet 385 64 and NFPA 780

Unless requirements of Para 12-4 are met.

Systems must meet 100 foot striking arc requirement





- ✓ Demilitarization operations can add new and unique explosives safety challenges
- Safety involvement at project inception is essential
- USATCES is available as a resource/tool to provide assistance in dealing with these challenges
  - "The earlier the better"

# Material Potentially Presenting an Explosive Hazard (MPPEH)



# 2006 Global Demilitarization Symposium INDIANAPOLIS IN

2-5 May 2006

Presented by Mr. Samuel Dallstream



Sustaining a Campaign Quality Army

Unclassified



*Management and Disposal of MPPEH* 2006 Global Demilitarization Symposium

# Goal is effective MPPEH program.

# One Process Owner For Demilitarization and Disposal of MPPEH

# Closed Circuit process for control, accountability, tracking and process



Sustaining a Campaign Quality Army

Unclassified



The DOD policy is intended to safely demilitarize and dispose of residue while complying with the Military Munitions Rule.

MPPEH is Debris; Junk; Scrap; Excess Material; UXO, Containers and Packaging associated with military munitions.

**MPPEH is US government property.** 

MPPEH is a subset of AEDA. AEDA is MPPEH, radioactive material, compressed gas, pesticides, other hazardous material





#### Areas of High Concern

Explosion

**Death or Injury** 

Responsibility

Liability

Control

**MPPEH Explosive Safety is a concern for all services** 



Sustaining a Campaign Quality Army

Unclassified



 MPPEH from ammunition use is located on Ranges, at the ASP, TOE Units, test facilities is usually derived from used munitions. Installation funds most of the demilitarization and disposal cost.

MPPEH from Manufacture, depots, surveillance, maintenance lines, is usually new or stored munitions. Demilitarization is funded by ammunition procurement funds.



Sustaining a Campaign Quality Army

Unclassified



#### Management and Disposal of MPPEH





Sustaining a Campaign Quality Army

Unclassified



MPPEH requires a special management process to make sure it is recycled or disposed of safely. RCRA with the Military Munitions Rule state when this material becomes a waste and how it is to be stored transported and disposed. The RCRA clauses for recycling and reuse are important to managing MPPEH.

Material found OFF Range Can be a Hazardous waste





#### Designated Disposition Authority (DDA) Authorized Military Official (AMO)

**Evaluation Process for Returns** 

**Condition Codes** 

**R**3

#### Management



Sustaining a Campaign Quality Army

Unclassified



#### The DoDI 4140.62 requires DDESB explosive site plans for Formerly Used Defense Sites (FUDS).

The DoDI 4140.62 sets guidance for explosive workers, and closedcircuit process for munitions related debris.







- The 4140.62 DoDI responsibilities and procedures; chapter five and six; cover major services in a contract; i.e. sorting, collecting, marking, inspection, demilitarization, transport, crushing, flashing, disposal, and documentation of munitions related material.
- Army Environmental Center's MPPEH survey and study underway. Best Practices, Cost Analysis and Recommendations for MPPEH manual.





DoD and Army publication sources for MPPEH in Revision:

- DoD 4140.62
- DoD 4160.21-M
- DoD 4160.21-M-1
- DoD 6055.9-STD
- DoD 4145.26-M

**MPPEH** Disposal

- Demilitarization
- **Explosive Standards**
- **Explosive contractors**
- **Qualified Recycling Program Guide**
- JCAPP, Chapter 7; replaces chapter in SMCA manual
- AR 75-1
- □ AR 385-63

- **Malfunctions**
- AR 385-64 moving into AR 385-10
- PAM 385-63
- PAM 385-64

- **Range Safety**
- **Range Safety Explosive Safety**

U.S.AR



#### **MPPEH What is Success**

Measurement is short tons demilitarized and disposed

- Effective = short tons disposed
- Efficient = cost per short ton

□ Safe Storage – must always maintain a "GO"

Operational Ranges are Sustained for Training





#### **Questions?**



Sustaining a Campaign Quality Army

Unclassified

### Implementation of Design for Demil (DFD) in the Joint Services

14th Annual Global Demil Symposium and Exhibition Indianapolis, IN

1 - 5 May, 2006

Mr. Gary Mescavage ARDEC - Picatinny Arsenal, NJ





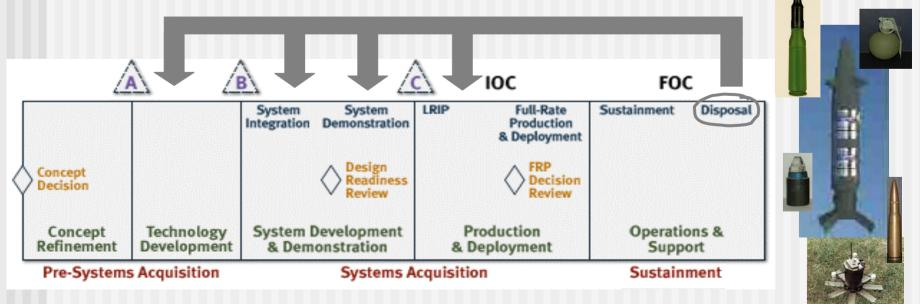
### **Presentation Outline**

- The DFD Goal
- Why DFD?
- Implementation Strategy
- Challenges
- IPT Activity
- Conclusion

#### Design for Demil Goal




- Demil is a life cycle requirement that typically is inadequately addressed in the design phase.
- Goal: Influence munitions design early in the life cycle to incorporate demil considerations & positively impact future demil execution.



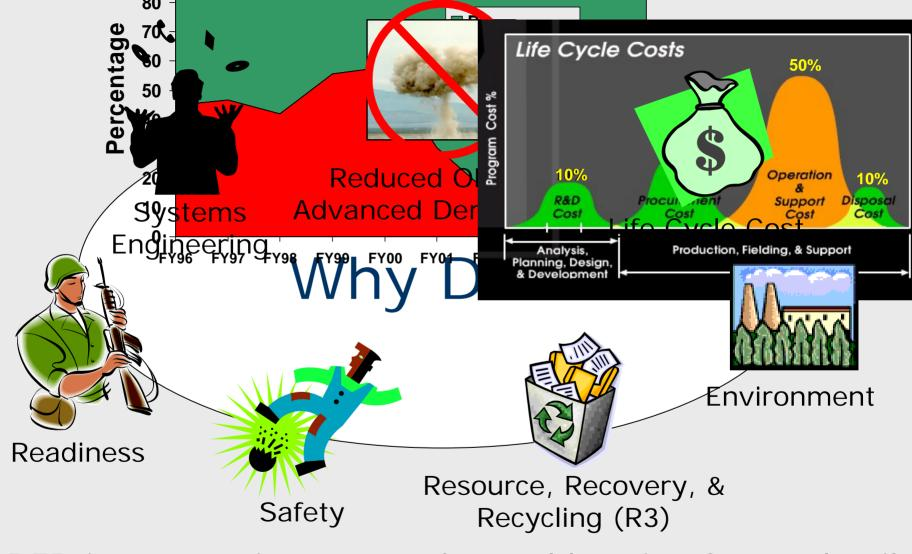


# Why Design for Demil?

- Traditionally, munition designers focus on item performance & may not be aware that design decisions can lead to difficult demil problems at the end of the item's life cycle.
- In the past, OB/OD "took care of the problem".
- Munition design historically had little impact on the ability to conduct effective and efficient demil (OB/OD).
- But things have changed ...

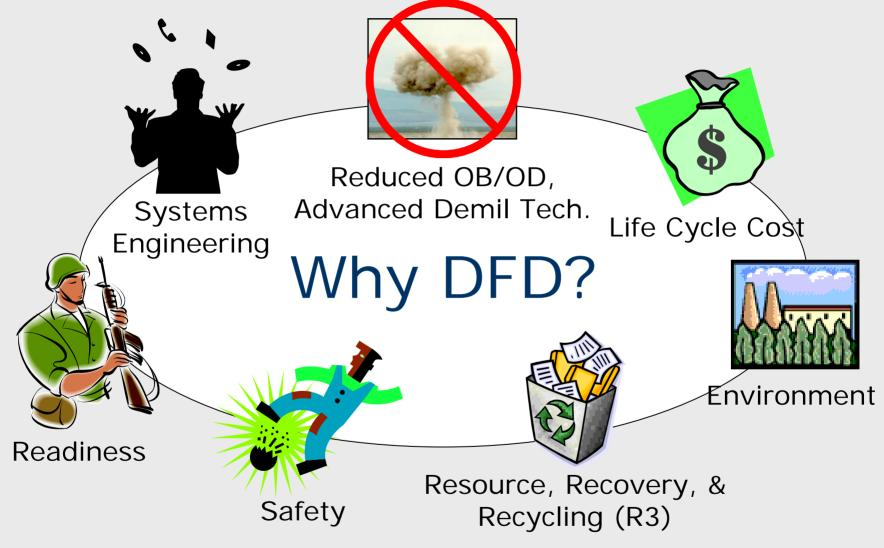


Design decisions made early in the life cycle now have a significant impact on end of life cycle demil operations!



DFD is a proactive approach to addressing future demil challenges.

Design decisions made early in the life cycle now have a significant impact on end of life cycle demil operations!



DFD is a proactive approach to addressing future demil challenges.

# Design for Demil Policy



#### DoDI, 5000.2

At the end of its useful life, a system shall be demilitarized and disposed in accordance with all legal and regulatory requirements and policy relating to safety (including explosives safety), security, and the environment. During the design process, PMs shall document hazardous materials contained in the system, and shall estimate and plan for the system's demilitarization and safe disposal.

AMC-R 75-2/NAVSEAINST 8027.2A/AFLCR 136-5/ MARCORSYSCOMO 8020.1

Purpose: "... to the maximum extent possible, ammunition be designed for demilitarization and also requires the development of a formal demilitarization plan ...."

# Design Impact on Demil



#### ADAM MINE

A depleted uranium (DU) salt in the molding compound is requiring \$700K of additional equipment for the demil process.

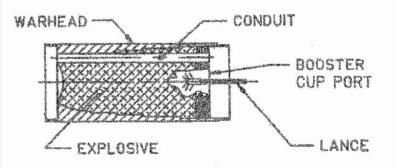




SUP CHARGE No glue ... easier disassembly!

#### HARM WDU-21B NAVY WARHEAD

Smaller fill hole makes washout more difficult in WDU-37B Improved HARM; internal conduit traps explosives; PBXN-107 loaded binder does not melt.



# Design for Demil Implementation

- DFD a key strategic goal of the PEO Ammo approved PM Demil Strategic Plan.
- Multi-Service DFD Integrated Process Team (IPT) chartered to establish a DFD program.
  - Acquisition and demil are represented

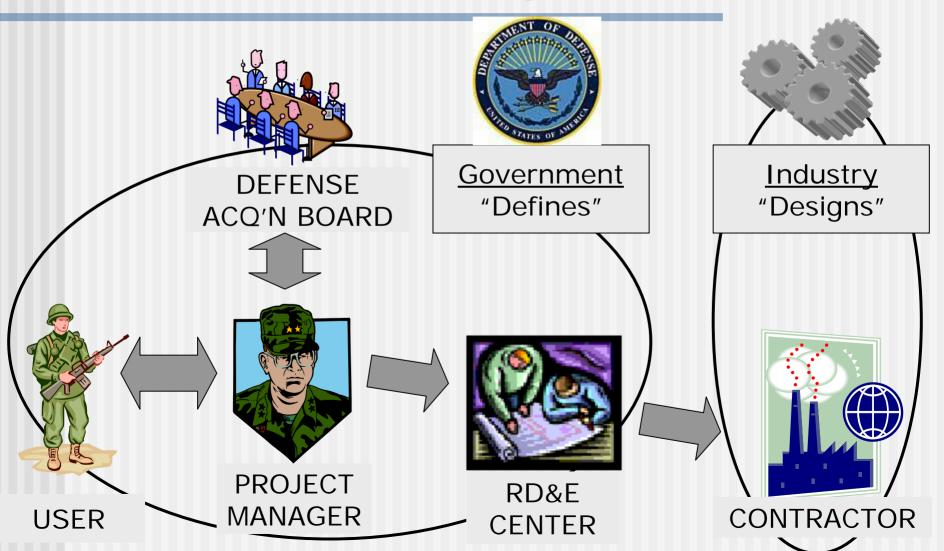




MAN



#### **Acquisition Players**





# **DFD Challenges**

- Design is predominantly driven by performance requirements and constrained by cost and schedule.
- Munition development Project Manager (PM) does not pay for demil.
- Demil doesn't occur for 10+ years after an item is fielded.
- PMs aren't aware of the need to DFD.





### Item Performance

- Design for Demil is not intended to detract from achieving item performance.
- Design trade offs will be handled by the Item PM.
- Low cost design changes that <u>do not</u> <u>impact performance</u> could be made ... if someone were thinking demil.



# Demil Plan vs Design for Demil

#### <u>Demil Plan</u>



- Typically done late in the design
- Prescribes a procedure for demil
- Afterthought
- Reactive

#### **Design for Demil**

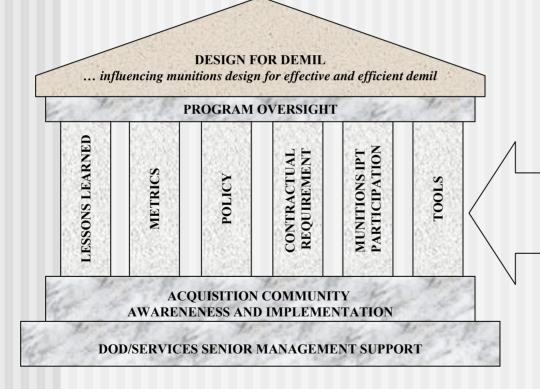
- Done throughout design
- Influences the design for efficient demil
- Forethought
- Proactive

Demil Plans can encourage but do not assure design for demil!



### DFD Essential Program Elements





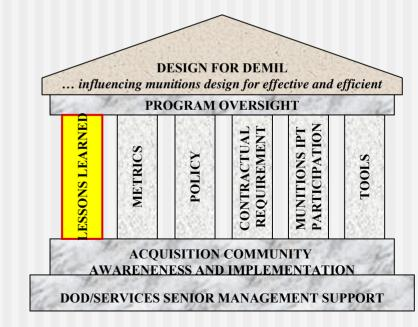
- <u>Lessons Learned:</u> Design recommendations from demil execution experience
- <u>Metrics</u>: Verify accomplishment.
- <u>Policy:</u> Impose the requirement
- <u>Contractual Requirement</u>: Translate the requirement to the defense contractor.
- <u>Munitions IPT Participation</u>: Get involved "In the trenches".
- <u>Tools</u>: Provide practical help (web based handbook).



#### Lessons Learned

Goal: Develop munitions design recommendations from demil execution experience.

- Initial site visits conducted
- Six Sigma project initiated
  - Identify "good" demil
  - Evaluate demil processes
  - Identify design "flaws"

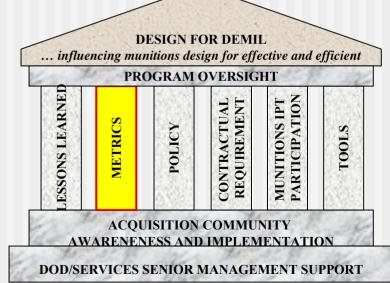


# PCATINNY, NU

#### Metrics

Goal: Develop measurable criteria to evaluate achievement of DFD.

- Evaluated several metrics concepts
- Currently identifying DFD goals
- Metrics to be linked directly to goals

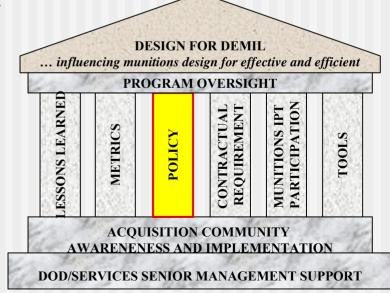




# Policy

Goal: Implement enforceable policy ("teeth").

- Included DFD in the "Joint Reg"
- Identified needed policy:
  - DoD acquisition reg (5000)
  - Service acquisition reg
  - Milestone check
  - Logistics & other regs
- Need clear definition of the requirement first

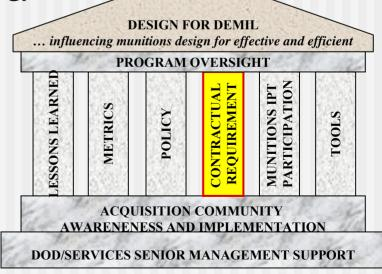


### Contractual Requirement



Goal: Define and articulate a clear requirement.

- Contract language defines & limits scope of effort
- Requirement in development
  - Benchmark other disciplines
  - Incorporate metrics
  - Define deliverables
  - Capitalize on IPT experience
  - Tap acquisition community

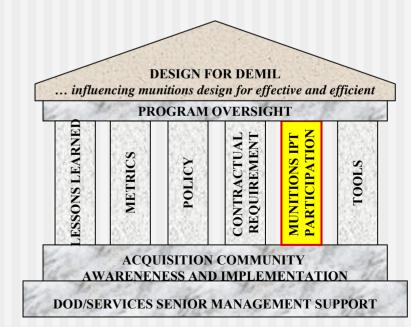


## Munitions IPT Participation



Goal: Provide "real time" guidance and review to munitions development programs.

- Currently participating in ARDEC IPTs; more forthcoming
- Direct participation not always possible; may need a "help line"

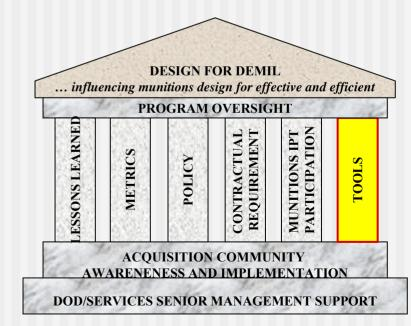


#### Tools



# Goal: Provide practical help to assist munition designers

- Identified potential tools:
  - Handbook
  - Design analysis
  - Demil cost estimator
- Initiated handbook development
- Have a design analysis concept




# Acquisition Community Awareness



Goal: Inform and educate the Joint Services acquisition community

- "Demil Days" conducted:
  - Air Armament Center, Eglin AFB, FL
  - Naval Air Weapons Station, China Lake, CA
- Additional outreach planned
  - Acquisition courses, munitions conferences, articles & publications, Services outreach, etc.

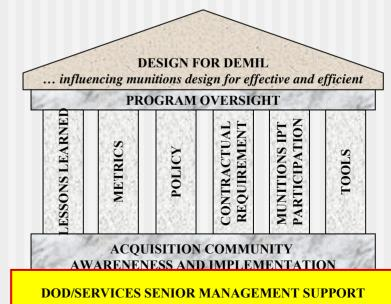


DOD/Services Senior Management Support



Goal: Secure support of DoD/Services Senior Leadership

- DFD concept briefed by PM Demil to Services and DoD level leadership and is well supported
- Continue outreach

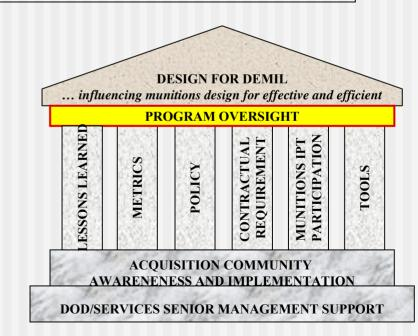




## Program Oversight

Goal: Assure coordinated and relevant program development.

- Program oversight provided by PM Demil Office
- Execution oversight through the DFD IPT





### DFD is Achievable!

- Forethought during the munitions design process can positively impact the demil legacy left behind, with little cost or performance impact.
  - ✓ Fulfills systems engineering approach
  - Enhance future Warfighter readiness
  - Facilitate demil stockpile reduction goals
  - Control life cycle cost
  - Avoid intractable demil problems (e.g. ADAM Mine)
  - Provide a future source of supply for new munitions
  - Enhance the Army's environmental stewardship
  - Maintain and enhance safety
- The Multi-Service program being developed through the PM Demil DFD IPT will provide strategic influence to assure effective DFD.





#### Demil Research & Development Integrated Product Team

#### Global Demil Symposium and Exhibition – Indianapolis, IN 1-5 May 2006

Larry Nortunen DRD IPT Lead Defense Ammunition Center 918.420.8093







- > DRD IPT Charter
- > Evaluation Process
- Evaluation Results
- Demil R&D Master Plan
- Schedule
- > Metrics
- Summary



# **DRD IPT Charter**

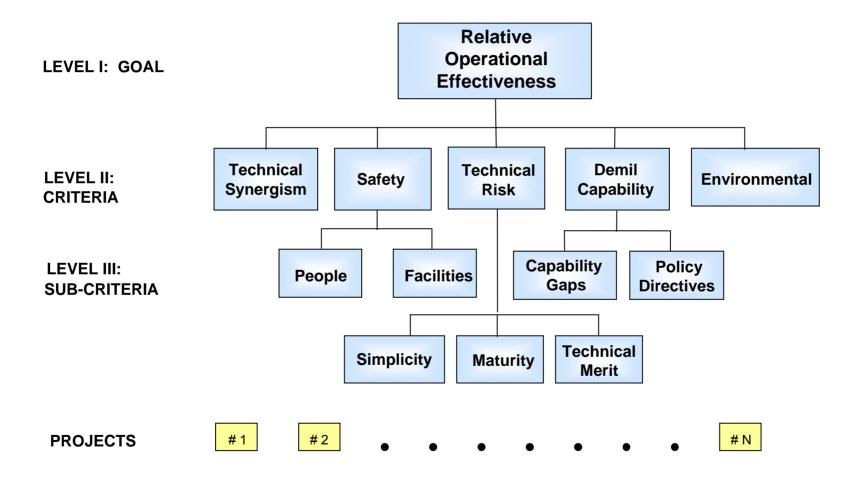


- Purpose make recommendations to the PM Demil for obtaining and allocating resources to support selection of Demil R&D projects
- > Team Taskings:
  - Develop and document a project prioritization process; integrate with POM process
  - Develop a Demil R&D Technology Master Plan (update annually)
  - Develop R&D project performance measurement process
  - ✓ Serve as an advisory body to PM Demil
- > Team Guidelines:
  - ✓ Focus on customer requirements
  - ✓ Identify R&D solutions to Demil Capability Gaps
- Revised 25 April 2006



# DRD Decision Hierarchy Using AHP







# Level I Goal Definition



Determine relative effectiveness of Demil R&D Technology Projects to maximize stockpile reduction capability within the constraints of environmental regulations, environmental stewardship, and safe demil work conditions while mitigating technical risks and promoting technical synergism.



# Level II Criteria Definitions



**Technical Synergism:** The degree to which a project enables, enhances, or provides flexibility to other technologies or demilitarization operations, or other conventional ammunition life cycle operations.

**Safety:** With regard to fielded technologies, the degree to which a project minimizes the risk to people or facilities.

**Demil Capability:** The degree to which a project applies to a portion of the stockpile that currently does not have a technological solution.

**Environmental:** With regard to fielded technologies, the degree to which the proposed project resolves environmental constraints.

**Technical Risk:** The degree to which technical merit, maturity and complexity impact implementation.



# Level III Sub Criteria Defs



**Safety** - **People:** The enhancement of personnel safety through the reduction of the probability of injury of death (with regard to fielded technologies).

<u>Safety</u> - Facilities: The enhancement of protection through the reduction of the probability or the consequences of mishaps to facilities, equipment or assets (with regard to fielded technologies).

**Technical Risk** - **Simplicity:** Number of subsystems and linkages between subsystems within the project.

**Technical Risk - Maturity:** Technology Readiness Level (TRL).

**<u>Technical Risk</u> - Technical Merit:** Degree to which the project is supported by sound scientific and engineering principles and experimental data.

**Demil Capability:** - Policy Directives: e.g, % CDT, PM Demil Strategic Plan Long Term Goals, International Agreements, State/Regional Influence.

Demil Capability: - Capability Gaps: No demil capability exists.



# **Demil Capability Gaps**



- Ammonium Perchlorate (AP) Propellant
- White Phosphorus (WP) Felt Pads
- Red Phosphorus
- Plasticized White Phosphorus
- 40mm HEDP Grenades
- Depleted Uranium
- Pressed Energetics
- Cast-Cured Energetics



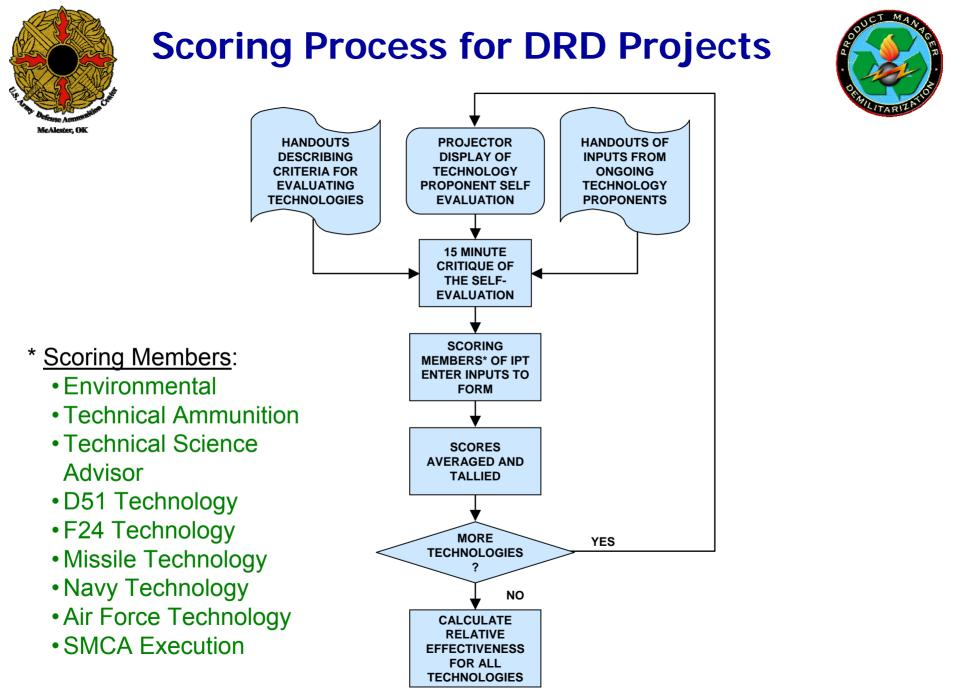
# **Technology Data Call**



### **Technology Project Information Workbook:**

- Technology Description / Proponents
- Operations and Schedule
- Technology Effectiveness\*
- R&D Cost Summary
- Facilitization Cost
- Cost Savings

### \* Self Evaluation





# **DRD IPT FY 07 Technology List**



#### **Technology Project**

**Abrasive Waterjet Cutting Ammonium Perchlorate Conversion** Ammonium Perchlorate- Reuse & Destruction **Blasting Agent Mfg. (Slurry Explosive) Contained Burn for Tactical Missile Motors Contained Detonation – Moving Mass Contained Detonation – Transportable (T-10) Contained Detonation – Transportable (T-30) Cryofracture - HWAD Cryofracture – MCAAP** Cryofracture-Plasma Demilitarization System (CPDS) ARDEC/GA & MSE **Energetics Recovery & Regualification Explosive Recovery System Flashless Powder HMX** Regualification Hydrolysis- Acid (Thin Skinned Munitions) **Hydrolysis-Acid Hydrolysis- Al Bodied Munitions Hydrolysis- Pollution Abatement System Hydrolysis- Thin-Skinned Munitions Induction Heating- 60mm Magnesium Recovery** Mobile Plasma Treatment System (MPTS)

#### **Contract Agency/Prime Developer**

**NSWC Crane/UMR NSWC** Crane/Gradient **AMRDEC/Amtec Corp. NSWC Crane/TPL NSWC Crane/EI Dorado NSWC Crane/Porter Systems Inc. NSWC** Crane/Demil International **NSWC Crane/Demil International NSWC Crane/GA** ARDEC/GA **NSWC Crane/ATK Thiokol NSWC** Crane **NSWC Crane/TPL NSWC Crane/TPL Tyndall AFB/GA Tyndall AFB/GA Tyndall AFB/GA Tyndall AFB/GA Tyndall AFB/GA NSWC Crane/EI Dorado ARDEC/TPL ARDEC/MSE** 



# **DRD IPT FY 07 Technology List**



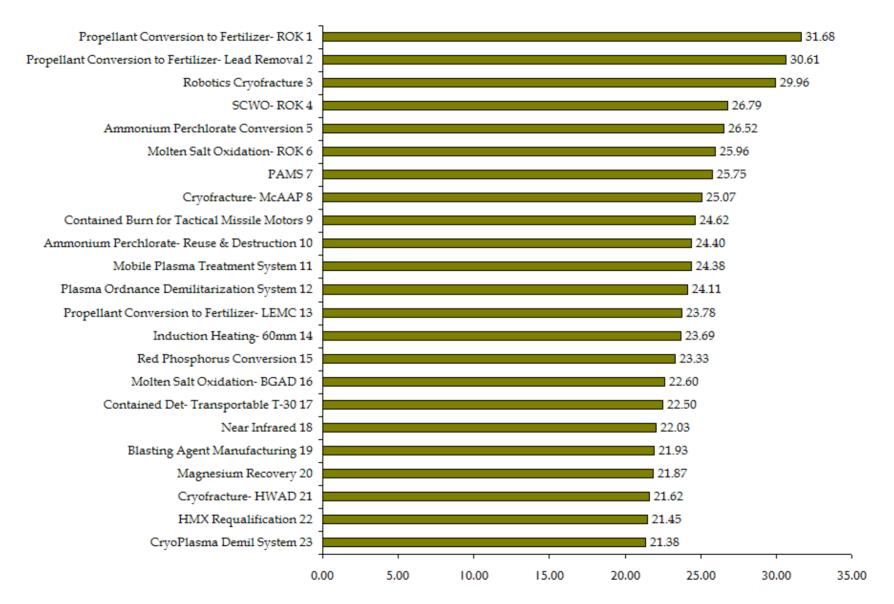
#### Technology Project

Molten Salt Oxidation – (BGAD) Molten Salt Oxidation – (ROK) Near Infrared (NIR) Technology **Particle Aerosol Mass Spectrometer Photocatalytic Conversion** Plasma Ordnance Demilitarization System (PODS) **Propellant Conversion to Fertilizer- Lead Removal Propellant Conversion to Fertilizer-LEMC Propellant Conversion to Fertilizer- RFAAP Propellant Conversion to Fertilizer- ROK Propellant Ingredient Recovery Propellant Removal- Rocket Motors Red Phosphorus Conversion Removal of Cast-Cured IM Fills Robotics Cryofracture Rocket Motor Disassembly- Stinger SCWO – Liquid Effluent Treatment** SCWO – ROK SCWO – Smokes & Dyes SCWO – TEAD Energetics Direct Feed System **TATB** Conversion Thin-Layer Chromatography (TLC) – Propellants **Ultrasonic Fragmentation** 

#### Contract Agency/Prime Developer

**NSWC Crane/MSE NSWC Crane/MSE ARDEC/SAIC DAC/Unknown** Hill AFB/OSU **ARDEC/MSE** Huntsville/ARCTECH Huntsville/ARCTECH Huntsville/ARCTECH Huntsville/ARCTECH **ARDEC/Foster-Miller Corp AMRDEC/Amtec Corp NSWC Crane/Unknown ARDEC/Battelle Memorial Labs** DOE/SNL **AMRDEC/Amtec Corp Tyndall AFB/GA** Tyndall AFB/GA **Tyndall AFB/GA Tvndall AFB/GA NSWC Crane/Gradient** DOE/LLNL **ARDEC/TPL** 

## Initial Relative Effectiveness Ranking – pg 1



### Initial Relative Effectiveness Ranking – pg 2

Rocket Motor Disassembly- Stinger 24	4 21.17	
Contained Det- Transportable T-10 25	5 20.97	
Hydrolysis- Aluminum Bodied Munitions 26	6 20.65	
Explosives Recovery System 27	20.42	
Propellant Removal- Rocket Motors 28	8 20.15	
Hydrolysis- Acid Thin Skinned Munitions 29	9 19.92	
Hydrolysis- Pollution Abatement System 30	0 19.63	
SCWO- Smokes and Dyes 31	1 19.52	
Flashless Powder 32	2 19.41	
Energetics Recovery and Requalification 33	3 19.11	
Photocatalytic Conversion 34	4 18.98	
Removal of Cast-Cured IM Fills 35	5 18.79	
Propellant Ingredient Recovery 36	6 18.71	
Abrasive Waterjet 37	7 18.68	
Hydrolysis- Acid 38	8 18.64	
SCWO- Liquid Effluent Treatment 39	9 18.60	
TATB Conversion 40	0 18.52	
Thin-Layer Chromatography - Propellant Stabilizer Analysis 41	1 18.46	
Ultrasonic Fragmentation 42	2 17.74	
SCWO- TEAD Energetics Direct Feed System 43	3 16.80	
Hydrolysis- Thin Skinned Munitions 44	4 16.60	
Contained Det- Moving Mass 45	5 16.26	
Propellant Conversion to Fertilizer- RfAAP 46	6 16.25	
0	0.00 5.00 10.00 15.00 20.00 25.00 30.00	)

35.00

		Relative	% Difference	% Difference
		Effectiveness	fm Predecessor	fm First
1	Propellant Conversion to Fertilizer- ROK	31.68		
2	Propellant Conversion to Fertilizer- Lead Removal	30.61	-3.4%	-3.4%
3	Robotics Cryofracture	29.96	-2.1%	-5.4%
4	SCWO- ROK	26.79	-10.6%	-15.4%
5	Ammonium Perchlorate Conversion	26.52	-1.0%	-16.3%
6	Molten Salt Oxidation- ROK	25.96	-2.1%	-18.1%
- 7	PAMS	25.75	-0.8%	-18.7%
8	Cryofracture- McAAP	25.07	-2.6%	-20.9%
9	Contained Burn for Tactical Missile Motors	24.62	-1.8%	-22.3%
10	Ammonium Perchlorate- Reuse & Destruction	24.40	-0.9%	-23.0%
11	Mobile Plasma Treatment System	24.38	-0.1%	-23.0%
12	Plasma Ordnance Demilitarization System	24.11	-1.1%	-23.9%
13	Propellant Conversion to Fertilizer- LEMC	23.78	-1.4%	-24.9%
14	Induction Heating- 60mm	23.69	-0.4%	-25.2%
15	Red Phosphorus Conversion	23.33	-1.5%	-26.4%
16	Molten Salt Oxidation- BGAD	22.60	-3.1%	-28.7%
17	Contained Det- Transportable (T-30)	22.50	-0.4%	-29.0%
18	Near Infrared	22.03	-2.1%	-30.5%
19	Blasting Agent Manufacturing	21.93	-0.5%	-30.8%
20	Magnesium Recovery	21.87	-0.3%	-31.0%
21	Cryofracture- HWAD	21.62	-1.1%	-31.8%
22	HMX Requalification	21.45	-0.8%	-32.3%
23	CryoPlasma Demil System	21.38	-0.3%	-32.5%
24	Rocket Motor Disassembly- Stinger	21.17	-1.0%	-33.2%
25	Contained Det- Transportable (T-10)	20.97	-0.9%	-33.8%
26	Hydrolysis- Aluminum Bodied Munitions	20.65	-1.5%	-34.8%
27	Explosives Recovery System	20.42	-1.1%	-35.5%
28	Propellant Removal- Rocket Motors	20.15	-1.3%	-36.4%
29	Hydrolysis- Acid (Thin Skinned Munitions)	19.92	-1.1%	-37.1%
30	Hydrolysis- Pollution Abatement System	19.63	-1.5%	-38.0%
31	SCWO- Smokes and Dyes	19.52	-0.6%	-38.4%
32	Flashless Powder	19.41	-0.6%	-38.7%





		Relative	% Difference	% Difference
		Effectiveness	fm Predecessor	fm First
33	Energetics Recovery and Requalification	19.11	-1.5%	-39.7%
34	Photocatalytic Conversion	18.98	-0.7%	-40.1%
35	Removal of Cast-Cured IM Fills	18.79	-1.0%	-40.7%
36	Propellant Ingredient Recovery	18.71	-0.4%	-40.9%
37	Abrasive Waterjet	18.68	-0.2%	-41.0%
38	Hydrolysis- Acid	18.64	-0.2%	-41.2%
39	SCWO- Liquid Effluent Treatment	18.60	-0.2%	-41.3%
40	TATB Conversion	18.52	-0.4%	-41.5%
41	Thin-Layer Chromatography - Propellant Stabilizer Analysis	18.46	-0.3%	-41.7%
42	Ultrasonic Fragmentation	17.74	-3.9%	-44.0%
43	SCWO- TEAD Energetics Direct Feed System	16.80	-5.3%	-47.0%
44	Hydrolysis- Thin Skinned Munitions	16.60	-1.2%	-47.6%
45	Contained Det- Moving Mass	16.26	-2.0%	-48.7%
46	Propellant Conversion to Fertilizer- RfAAP	16.25	-0.1%	-48.7%



# **Evaluation Results**



- Effectiveness measures how well projects perform relative to established criteria, independent of cost
- Cost-Effectiveness measures the cost of the project's effectiveness:
  - Cost-Effectiveness = (Net Present Cost of R&D and Facilitization) / Effectiveness
  - ✓ Units are cost per unit effectiveness
  - Cost-Effectiveness indicates how much "bang" for the "buck"
  - Because Cost-Effectiveness is a cost, smaller is better



# **R&D Technology Master Plan**



- Document a systems engineering approach to translate demil needs into requirements that result in a set of prioritized technology projects.
- Master Plan documents the process :
  - ✓ AHP criteria and evaluation process
  - ✓ Relative operational and cost effectiveness calculations
  - ✓ Project management
  - ✓ Cost savings methodology and metrics
- > Proprietary Supplement contains :
  - ✓ Project information workbooks
  - ✓ Relative operational and cost effectiveness measures
  - ✓ Quantitative assessment tool
  - ✓ Cost savings analysis
  - ✓ Budget request



## DRD Project Prioritization Schedule FY06

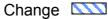


Defense Amondality									_	_	-	-									
McAlester, OK	FY0	FY06 FY07																			
	Oct	Nov	Dec	Jan	Feb	Mar	Apr	May	Jun	Jul	Aug	Sep	Oct	Nov	Dec	Jan	Feb	Mar	Apr	May	Jun
Program baseline constraints/ requirements -JMC																					
Run Optimizer -JMC																					
Technology Gap Analysis -IPT																					
Deliver Info Workbook to Technology Proponents -IPT																					
Receive completed Workbooks from Proponents -IPT																					
Review/revise Evaluation Criteria definitions/weighting -IPT																					
Cost Evaluation																					
Effectiveness scoring/ eval -IPT																					
NPV of LCC Estimates -DAC																					
Cost Effectiveness eval -DAC																					
Generate Cost Effectiveness Ranking List -IPT																					
Cost Savings evaluation -DAC																					
				I	<u> </u>	<u> </u>		ļ			ļ					<u> </u>					ļ

2 May 2006

Planned

Actual





### DRD Project Prioritization Schedule FY06 (Cont'd)



Description Automatication													NTARIE STARIE								
MeAlester, OK	FY06											FY07									
	Oct	Nov	Dec	Jan	Feb	Mar	Apr	May	Jun	Jul	Aug	Sep	Oct	Nov	Dec	Jan	Feb	Mar	Apr	May	Jun
Develop Budget Request - DAC																					
Revise Demil R&D MP - IPT																					
Deliver draft annual MP to PM - DAC																					
PM review of MP																					
MP presentation to PM - DAC																					
Finalize MP - PM/DAC																					
Approve MP - PM																					
Provide RDD Input -DAC																					
Roll MP into FY+2 POM - PM																					
Brief SSPEG – PM																					
Revise Project Info Workbook - IPT																					
Cost/Schedule Metrics reporting - DAC																					
Transition Metrics reporting -DAC																					
2 May 2006																					



# **R&D** Metrics



- Standard Definitions (Phases)
  - ✓ Lab/Bench Scale
  - ✓ Subscale/Pilot Phase
  - ✓ Prototype Phase
- Goal: Establish Improved Metrics
- Core Members Agreed to:
  - ✓ Quarterly Cost and Schedule Reporting
  - ✓ Cost = Execution Year + Next Year
  - ✓ Schedule = Entire Project
  - ✓ Begins with New FY 06 SOWs
- Semiannual R&D Program Reviews (PRs)



# **DRD IPT Summary**



### <u>DONE</u>

- Requirements Linked to Prioritization Process
- Revised Technology Project Information Workbook
- Completed Relative Effectiveness Evaluation for 46 FY07 Demil R&D Projects
- Developed Standard Terminology for SOWs
- Agreed to Quarterly Project Cost, Schedule and Performance Reporting

### <u>TO DO</u>

- Complete Cost Effectiveness and Cost Savings Evaluations
- Provide Evaluation Feedback to Project Leads
- Provide Master Plan to PM Demil in July to Justify
   Demil R&D Technology Funding Requirements





# Thank You, Any Questions?





14<sup>th</sup> ANNUAL GLOBAL DEMILITARIZATION SYMPOSIUM

# AMMUNITION PECULIAR EQUIPMENT (APE) Joint Munitions Command APE Enterprise Overview

Mr. Terry Hackett SFSJM-LID APE Program Manager 2 May 2006



## APE Enterprise Update Outline

History and Mission
Goals and Organization
Current Thrusts
Program Support and Equipment
Funding Levels and Budget
Summary



## **The APE Story**



Established in 1955 with the mission of developing Ammunition Peculiar Equipment (APE) in support of maintenance, renovation, repair, and demilitarization of returned munitions.










# APE Enterprise Mission

- Equipment and/or systems designed to perform specific operations on munitions
  - Demilitarization
  - Maintenance
  - Surveillance
  - Renovation
  - Packaging and Preservation
- Provides a central source of equipment
  - Avoids duplication
  - Configuration management
  - Review, test and approval process assures safe ammunition operations





Authority: AR 700-20; Web Site: http://www.apd.army.mil/pdffiles/r700\_20.pdf



# APE Enterprise Mission Goal

Provide quality, productive equipment to meet customer requirements

- Equipment is available for customers worldwide
- Provide customers with technical support, clear and accurate documentation, and workable solutions to problems
  - Fielding teams from the APE enterprise will provide on-site visits and scheduled familiarization training for customers

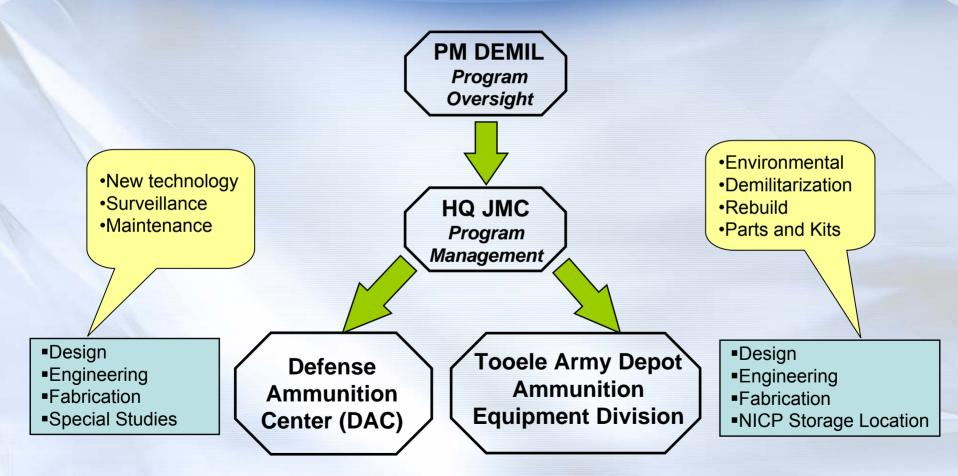
Prepare for and satisfy future requirements by developing equipment, hiring and retaining a professional, well-trained staff, and identifying long-range funding to support program requirements

Customers: Depots and Plants, Munitions Centers, Ammunition Supply Points and other services/customers (DOD Agencies, FMS, contractors, and retail users)



## APE Enterprise Organization

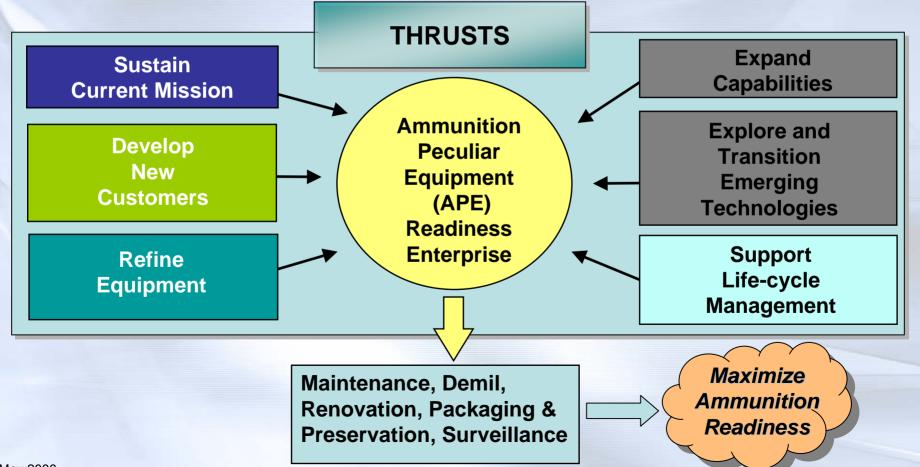
CT MA





### Ammunition Peculiar Equipment (APE)

MA





## Worldwide Munitions Program Support

UCT MAN

TARI





## **Enterprise APE**



**WP Conversion Plant** 



**Pull Apart** 



ICT MA

**Projectile Rolling Table** 



#### **Surveillance Work Table**



Vise



#### Linker-Delinker



Automated Tactical Ammunition Classification System (ATACS)



Safety Certification System



**Shoe Tester** 

### Proven and New Technology for DEFAC



loint Lethalit





### New Technology



**Propellant Conversion to Fertilizer** 





MA

Molten Salt Oxidation (MSO)

2 May 2006



## Korea DEFAC Layout – Hwang-Gan

#### **Autoclave/Flashing Furnace Site**



APE 2048 Flashing Furnace

MA

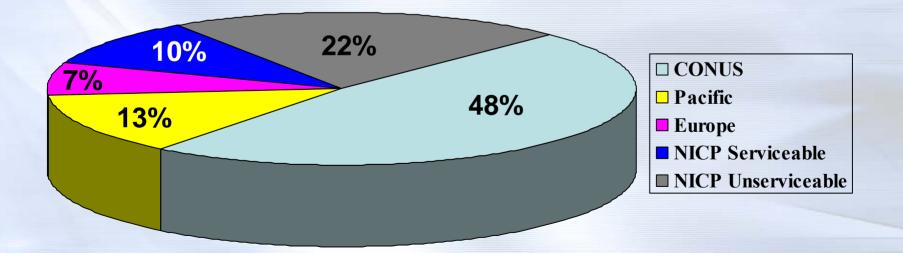
APE 1401 Autoclave with SCWO, MSO & Pink Water Treatment System



### **APE** Distribution

MA

### Inventory 8,500+ total APE items \$ 110 Million Value

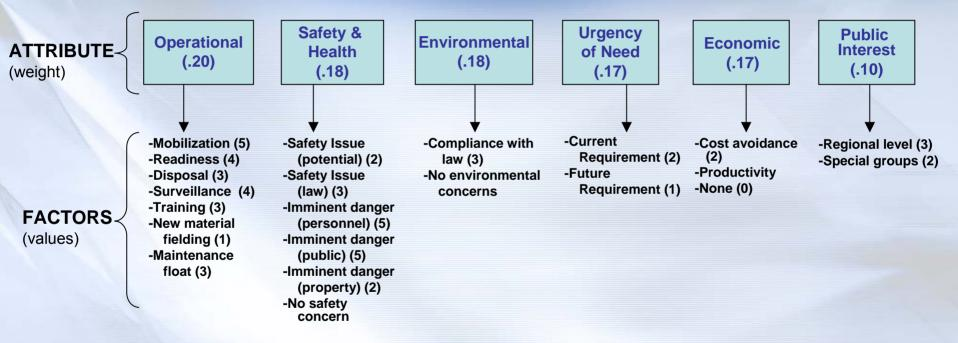


2 May 2006



Decision Hierarchy using Technique for Order Preference by Similarity to the Ideal Solution (TOPSIS)

CT MA



#### METHODOLOGY

- 1. Analyze each project for the factors within each attribute
- 2 Total the values of applicable factors for each attribute
- 3. Insert attribute totals into appropriate positions on TOPSIS software
- 4. Run TOPSIS program to rank programs in relative closeness to ideal solution



# **APE Budget**

ICT MA

PresBud 06-11 LOCK	FY06	FY07	FY08	FY09	FY10	FY11
Funded level	12,765	10,115	7,369	7,309	7,676	8,873

**Dollar amounts in Thousands** 



#### APE Enterprise Summary

- APE aids the Warfighter by adding value to ammunition support operations worldwide.
- APE Program provides Equipment for the Single Manager for Conventional Ammunition community, providing solutions to some of the world's most taxing engineering problems involving explosives, propellants, chemical agents, and other hazardous materials.
- APE program provides munitions life-cycle support including technical assistance; consulting; training; equipment fabrication and maintenance; surveillance; and ammunition maintenance, renovation, and disposal.
- Recognized worldwide for producing quality products and quality service, on time and at competitive prices.

APE is Unique, Responsive, Reliable, Essential, Safe, Cost-Effective



#### **Information Sources**

#### Contacts:

Terry Hackett terry.hackett@us.army.mil

JMC APE Program Manager SFSJM-LID Rock Island, IL 61299-6000 (309) 782-6881 TM 43-0001-47 Has pictures of APE items and general information on APE

Barry McCall barry.c.mccall@us.army.mil Chief, Maintenance Equipment Div, DAC SJMAC-DEM McAlester, OK 74501-9053 (918) 420-8198

Keith Siniscalchi keith.siniscalchi@us.army.mil Chief, Ammunition Equipment Div, TEAD SJMTE-ALE-AE Tooele, UT 84074 (435) 833-5042

INTERNET CATALOG https://www4.osc.army.mil/apecat/

#### •APEOPS

Access it thru the MIDAS Website

Or directly to

https://apeops.dac.army.mil/

2 May 2006

# Service DDAs – Enforcers of the Military Munitions Rule

Tony L. Livingston HQ, Joint Munitions Command E-mail: <u>tony.l.livingston@us.army.mil</u>

DSN: 793-0082 Comm: (309) 782-0082



JMC – On the Line



# **Briefing Outline**

# DDAs Evolved From the Munitions Rule What Service DDAs Do! What Service DDAs Don't Do! How DDAs Help the Demil Community These Are Your Service DDAs! Questions



03.21.2005



Internet





# 03.21.2005

10.00



#### Congress Directed Munitions Regulation

Federal Facility Compliance Act, Sep 92

#### Munitions Rule (MR) Published 12 Feb 97

#### MR Identifies When Munitions Become Waste

- Abandoned
- Removed for Disposal
- Damaged or Deteriorated
- Declared Waste by Authorized Military Official (AMO)

#### ✓ DOD MR Implementation Policy Signed Jul 98

Chapter 6: DDAs are the only personnel authorized to declare unused munitions as waste military munitions (WMM).



# Implement and comply with the DOD MRIP Influence correct interpretation as needed Minimize the generation of waste Military Munitions Evaluate for R3, training, testing, FMS, etc. Provide annual munitions forecasts to MACOM/Service/DoD DDA prior to bringing material into the B5A

- Provide timely munitions dispositions to customers
- ✓ Train, Train, Train!



Items that are not Military Munitions Munitions Emergency Response Items that are already WMM Transported Off Range Buried or Land Filled Landing Off Range Items not in Physical Custody



- Munitions (waste) management focal point
- Flexibility in handling challenging situations
- Lead Change that affects implementation of MRIP
  - For example using Condition Code V
- Provide timely and accurate guidance to customers
- Use strategic planning to accrue the benefits of scale for the demil program
  - Web Based Disposition Location Lookup tool





#### **Army DDAs**

Terry Hackett, HQ JMC, Rock Island, IL



Tony King, HQ AMCOM, Red Stone Arsenal, AL



Steve Schoonmaker, ARDEC, Picatinny, NJ

Picture not Available **Bob Formica, ATEC, Aberdeen, MD** 







## Navy DDAs

Jerry Lusk, NOLSC (Ammo), Mechanicsburg, PA



Don Gratzer, NSWC Crane, Crane, IN

Joe Schuppel, NSWC Indian Head, MD



Alan Lane, Patuxent River, MD

Picture not Available

David Williams, NSWC Indian Head, MD

Picture not Available

**Richard Shoemaker, Patuxent River, MD** 



#### **Air Force DDAs**

#### James Bracey, Hill AFB, Ogden, UT



#### Bert Erickson, Hill AFB, Ogden, UT



#### **DeWitt Edenfield, Robins AFB, GA**



#### **Marine Corps DDAs**

Picture not Available James Taylor, Systems Command, QUANTICO, VA

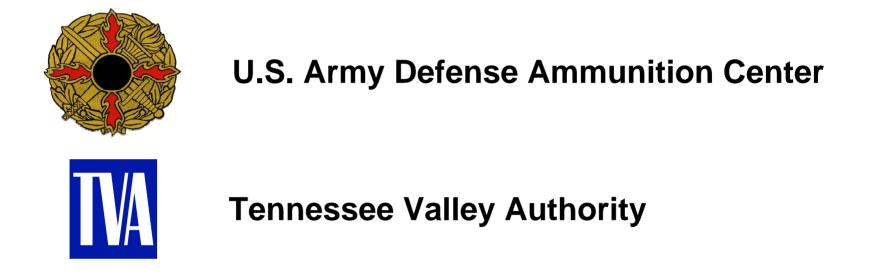
Picture not Available Michael James, Systems Command, QUANTICO, VA

# Service DDAs – Enforcers of the Military Munitions Rule

# **QUESTIONS?**







Authors: Ron Westmoreland, Rick Almond, and Dr. Bill Rogers

2006 Global Demilitarization Symposium & Exhibition Indianapolis, Indiana May 2 – 5, 2006

Outline of Briefing:

- Discussion of the Issue
- Background Study
- Scope of the Current Project



DoD Instruction 4140.62

Management and Disposition of Material Potentially Presenting an Explosive Hazard (**MPPEH**) December 3, 2004

Effective management of MPPEH shall prevent "A transfer or release of MPPEH that will unintentionally present an explosive hazard to either a qualified receiver or the public."

DODI 4140.62 requires, after a <u>100 percent inspection</u> and an independent <u>100 percent re-inspection</u>, that the explosives safety status of material to be transferred within or released from DoD be documented as:

- Safe <u>Documented as not presenting an explosives</u> <u>hazard</u>, and consequently <u>safe for unrestricted</u> <u>transfer or release</u>. Material that has been documented as safe is no longer considered MPPEH provided the chain of custody remains intact.
- Hazardous The <u>explosive hazards</u> of the material are known or suspected and are documented, and consequently the MPPEH is transferable or releasable only to a qualified receiver.

The question seems simple, but what does it mean?

- What is an explosive hazard detonation, flashing, shock wave, gas evolution, or any reaction?
- What is accidental release is there too much residual explosive, can it accidentally accumulate, can it be "harvested" for unintended use?

# Safety is essential for all materials handled within DoD and transferred outside of DoD.

Give us a threshold number!

There is no one number that fits all cases. The threshold is qualified by:

- What was the item possibly contaminated with?
- How has the item been demilitarized?
- What is the orientation of the item?
- Can the level of contamination be tested?
- Who is handling the item?
- Where is the item being sent?
- How will the item be transported?

Just require that there is zero contamination!

What would that requirement cost?

Improvements in analytical methods have lowered the detection limits – what was once "zero" ppm can now be detected as measurable ppb.

Why spend demil funding to go below detection limits if an item can be "safely" handled and recycled with residual contamination? Give us a number that is better than 1X, 3X, and 5X!

The "X" designations are somewhat arbitrary.

However, "X" designations sometimes convey a needed description, and may be used in regulatory documents for a project.

This project will strive to establish a more descriptive designation.

The final result may be the establishment of a procedure to identify the threshold level for a demil process.

**Background Activities** 

**Demilitarized Scrap Certification Project** 

Funded by DAC and executed by TVA, this project quantified the amount of energetic material left on demilitarized munitions and munition-related items after demilitarization by a number of processes.

Completed in April 2001

Demilitarized Scrap Certification Project Scope

- 7 Demil installations were visited.
- 13 Demil processes were evaluated.
- 37 Sets of demil items were sampled.
- Thermal and non-thermal treatment processes, as well as disassembly activities, were sampled.
- Samples were analyzed and statistically evaluated.

#### Demilitarized Scrap Certification Project Samples

- Projectiles
- Bombs
- Rockets
- Cartridges
- Cartridges cases
- Fuzes

- Munitions
   Components
- Propellant drums
- Armor plating
- Range scrap
- OD scrap

#### Thermal Demil Processes Sampled

Process	Item	Primary Filler
Flashing Furnace	Projectiles, 5-Inch, 38-Caliber	Comp A-3
Hot-Gas Decontamination	Bomb, 750-Pound	Tritonal
Deactivation Furnace	Fuze, PD, M557	Tetryl
	Booster from M557 Fuze	Tetryl
Contaminated Waste Processor (CWP)	Projectiles, 105mm	Comp B
	Projectiles, 105mm	TNT
	Projectiles, 8-Inch	TNT
White Phosphorus to Phosphoric Acid Conversion (WP-PAC)	Cartridge, 4.2-Inch, M32A1 and	White Phosphorus
	M328	
	Rocket, 2.75-Inch	White Phosphorus
	Igniter, Bomb, AN-23A1	White Phosphorus
Open Detonation (OD)	Miscellaneous	Various
	Armor Tile, AM2	PETN and Nitrocellulose
	Cartridge, 60mm	Comp B
	Cartridges, 81mm and 4.2-Inch	Comp B
	Projectile, 155mm	Comp B
Open Burn (OB)	Powder Cans, Mark 7	Smokeless Powder
Static Burn, Silo	Nike Hercules Rocket Motor	Double Base Propellant

#### 105mm Projectiles – TNT or Comp B



#### Non-Thermal Demil Processes Sampled

Process	Item	Primary Filler
Meltout	Projectile, 105mm	Comp B
	Projectile, 8-Inch	TNT
	Bomb, 750-Pound	Tritonal
Washout – High Pressure	Projectile, 5-Inch, 38-Caliber	Comp A-3
	Ogive from Binary Projectile, 155mm, M687	Comp B/Oxamide Mix
Washout – Hot Water	Projectile, 105mm	Comp B
	Projectile, 105mm	TNT
	Projectile, 8-Inch	TNT


#### 8-Inch Projectiles – TNT



#### **Disassembled Items Sampled**

Process	Item	Primary Filler
Disassembly of Munitions	Rocket Motor Tube,	
	MK18 MOD 0	Double Base Propellant
	Cartridge Case, 105mm, M14B4	M1 Propellant, Bagged
	Cartridge Case, 105mm, M14B4	Smokeless Powder
	Cartridge Case, 105mm, MK9	Smokeless Powder
	Cartridge Case, 5-Inch,	
	MK10 MOD 1	Smokeless Powder
	Fuze Well Liner, 105mm	
	Site 1	Comp B
	Fuze Well Liner, 105mm	
	Site 2	Comp B
	Fuze Well Liner, 105mm	TNT
	Fuze Well Liner, 8-Inch	
	Site A	TNT
	Fuze Well Liner, 8-Inch	
	Site B	TNT
Disposal of Propellants	Drum, Fiber	M1 Propellant, Loose
	Drum, Steel	M1 Propellant, Loose

#### 5-Inch Rocket Motors -- Nitroglycerine



### Mow Clean Is Safe?

**Project Objective** 

The purpose of this current project is to provide information that can be used to develop standards for determining how clean an item has to be in order to safely transfer or release it. The opposite view of the question may be more easily approached, "How contaminated can an item be before it becomes unsafe to transfer or release?" Initial Project Scope – Emphasis on Demil

- Identify the existing documentation relating safe handling of MPPEH to explosive cleanup levels.
- Identify the state of the art for rapid detection of explosive contamination.
- Determine the user requirements for clean up of munitions prior to turnover to recyclers.

Initial Project Scope – Emphasis on Demil (cont.)

- Characterize the potential energy and gas release from the end product of various demil processes using the data from the Scrap Demil studies.
- Develop a procedure for determining if processed items are safe for release to a recycling process.
- Coordinate activities with the safety community.

# Mow Clean Is Safe?

Potential Project Scope

- Test residual contamination from processes that were not included in the earlier sampling of demil processes.
- Test to determine safe threshold concentrations of various types of explosives based on propagation, Btu release, and gas formation.
- Perform tests using a pilot-scale smelter to determine impacts of Btu release, gas formation, item orientation, heat up characteristics and other pertinent data that may be needed.

### Mow Clean Is Safe?

Future Project Scope

- Optimize demil processes to reduce costs based on safe residual concentration thresholds.
- Compare new rapid detection instrumental methods with human inspection.
- Expand the project findings to demolition of facilities and structures, and to transfer and release of range scrap.

Special thanks to Jim Wheeler, Dottie Olsen, and the DAC team for their support.

**Contact Information:** 

Dr. Bill Rogers – 256-386-3774, wjrogers@tva.gov TVA Reservation Road, CTR 1D Muscle Shoals, AL 35661





#### NATO AC/326 (CNAD Ammunition Safety Group) Sub-Group 5 (Logistic Storage & Disposal) Activities

**Presented by** 

Dr. Jerry M. Ward Director, Policy Development Division Department of Defense Explosives Safety Board Staff

**Global Demilitarization Symposium & Exhibition - 2006** 





- AC/326 Partnership Group
- AC/326 Sub-Group 5
- Current Guidance
- Current Work Activities
- Future Work Activities
- Final Remarks



### AC/326 Partnership Group

#### **Mission**

On behalf of CNAD, to be responsible for ammunition life cycle safety in support of NATO priorities.

**Scope of Work** 

All safety aspects of ammunition assigned for NATO operations, for their complete life cycle, in accordance with the objectives, priorities and requirements of the CNAD Management Plan.

Disposal and Demilitarization



### AC/326 Partnership Group

#### Tasks

- Develop standards and guidance and provide advice to ensure the design, qualification, and classification of safe and suitable ammunition.
- Develop standards and guidance and provide advice for safety acceptance of production ammunition.
- Develop standards and guidance and provide advice for the safe storage and processing of ammunition.
- Develop standards and guidance and provide advice for the safe transportation and handling of ammunition.
- Develop standards and guidance and provide advice to ensure operational safety of deployed ammunition.
- Develop standards and guidance and provide advice on compliance with national and international laws regarding disposal and demilitarization of ammunition.
- Act as the NATO focal point for operational ammunition safety issues arising during NATO operations.



### AC/326 Structure

AC/326 Partnership Group

Terminology Management Team

SG 1 Energetic Materials

SG 2 Initiation Systems SG 3 Munition Systems SG 4 Transport Logistics SG 5 Logistic Storage & Disposal SG 6 Operational Ammunition Safety

**MSIAC** 



### AC/326 SG 5

#### MISSION

In support of the CASG, to be responsible for logistic storage & disposal of military ammunition matters.

#### SCOPE

The safe logistic storage, hazard classification, processing, and disposal of military ammunition in accordance with the objectives and tasking of the CASG Management Plan.



### AC/326 SG 5

#### TASKS

- Develop standards and guidance on quantity-distance criteria to ensure an acceptable level of safety of military ammunition during logistic storage and during processing (that is receiving, inspection, identification, acceptance, inventorying, quality assurance, maintenance, assembly, disassembly, packing, unpacking) and disposal operations.
- Develop improved hazard classification standards and guidance for military ammunition harmonized with CASG qualification and safety standards.
- Develop standards and guidance and provide advice on disposal principles for military ammunition, including compliance with national and international laws regarding logistic disposal and demilitarization of military ammunition.
- Develop standards and guidance on design environment criteria for explosives areas.
- Undertake other studies and tasks as assigned by AC/326 Main Group.



### AC/326 SG 5 Products

- AASTP-1 Manual of NATO Safety Principles for the Storage of Military Ammunition and Explosives
  - Part I Depot Storage
  - Part II Operations in Explosives Areas (includes Disposal and demilitarization)
  - Part III Underground Storage
  - Part IV Field Storage
- AASTP-3 Manual of NATO Safety Principles for the Hazard Classification of Military Ammunition and Explosives



#### Current Guidance Demilitarization & Disposal

AASTP-1, Part II, Chapter 6, Section 6

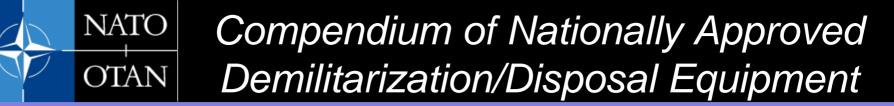
- This section contains advice pertaining to the destruction (by open burning/open detonation) of ammunition and explosives which has deteriorated or which has been declared surplus or obsolete. These recommendations establish measures and procedures for minimizing the risk in destroying unwanted ammunition and explosives. All destruction operations must be carried out in accordance with rules and regulations established by the competent National Authority.
- This section does not deal with matters pertaining to Explosive Ordnance Disposal (EOD) emergency actions.



Current AC/326 SG POW Demilitarization & Disposal

- 14 Work Activities Total DEU, GBR, NLD, NOR, & USA
- 2 Work Activities on Demilitarization & Disposal – CAN
  - Develop improved destruction principles for military ammunition and explosives
  - Develop compendium of nationally approved demilitarization/disposal equipment

\* 20 nations participate in SG 5 activities – 12 NATO, 6 PFP, Israel, & Australia



#### **USA INPUTS**

- "Defense Ammunition Center Technology Directorate Demil Capabilities Matrix" dated 16 September 2005
- "U.S. Munitions Demilitarization" dated March 2006



### MIDAS Family - Definitions

- CD Munitions containing dyes as a primary disposal requirement. Also bulk dye materials.
- CH Munitions containing hexachloroethane (HC) as the primary fill. Also bulk HC.
- CP Includes a variety of ammunition types that contain white phosphorus (WP), or elasticized white phosphorus (PWP) as primary fillers. Items may also contain a high explosive, bursting charge, and/or propellant charge as well.
- CR Usually referred to as riot control agents or munitions. Includes a variety of items that contain lacrimatory or irritating agents. Common fillers are tear gas, mace, or pepper gas. Common abbreviations for irritating agents are typically shown in the item nomenclature as CS, CN, or CR.
- CS Munitions whose primary purpose is to produce smoke. This family does not include smoke-producing munitions that use white or red phosphorus, which are assigned to family CP, and those munitions containing HC, which are in family CH. This family also does not include munitions of a primarily pyrotechnic nature, such as those used for illumination or smoke and illumination, or signal kits, flares, and most simulators, which are included in family FP.




### APE Linked to MIDAS Families

- **1001 Vertical Pull Apart Machine (VPA) HC, PD**
- 1001M1 VERTICAL PULL APART MACHINE (VPA) CD, CP, CR, CS, DU, FP, HC, HD, HI, HP, I, PC, PD, SC
- 1002M1 DEFUZING MACHINE, TWO SPINDLE CD, CH, CP, CS, FP, HA, HB, HC, HD, I, PC, PD
- 1003M1 REMOVER, LID PNEUMATIC CP, CR, CS, DU, FP, HC, HD, HI, N, PC, PD
- 1010M2 ASSEMBLY AND CRIMP MACHINE CP, CS, DU, FP, HC, HD, HP, PC, PD
- **1011M5 BACKOUT DEPRIMING MACHINE CP, FP, HC, HD, PC, PD**
- 1021M4 PRIMER INSERTING MACHINE CD, CP, CR, CS, DU, FP, HC, HD, HI, HP, HR, I, PC, PD, SC
- 1042M3 DEBANDING MACHINE, 57MM THROUGH 155MM CD, CP, CR, CS, DU, FP, HC, HD, HI, HP, I, PC, PD
- ····




#### DISASSEMBLY TECHNOLOGIES

















#### DISASSEMBLY TECHNOLOGIES

- APE 2212 M36 Burster Removal Tool
- APE 2214 30mm Depleted Uranium Projectile Breakdown Equipment
- APE 7040 Medium Caliber Defuze-Deplug Machine
- APE 1002M3 APE 1 106M2 Two Spindle Defuzing Prime and Deprime Machine Machine
- APE 1001 M2 APE 1402-Large Vertical Pull Apart Munitions Saw Machine

Technology. Disassembly technologies consists of a variety of Ammunition Peculiar Equipment (APE) and special tools specifically designed for removal/recovery of ammunition components.

Description. APE used in disassembly operations range from very simple tools designed to perform a single step to very complex systems. APE is designed, tested and safety approved to meet specific munitions requirements prior to use.

Applicability. This technology applies to all MIDAS families and is often used in conjunction with other technologies.



### CONTROLLED INCINERATION













### CONTROLLED INCINERATION

- APE 1236M2 Hazardous Waste Incinerator
- APE 1404 High Temperature Baghouse
- APE 1405 Afterburner
- Deactivation Retort Uncovered/Deactivation Retort Covered

**Technology.** Controlled incineration provides an environmentally acceptable capability not suitable for other demilitarization methods and reclaims the metal scrap for sale. The APE system consists of a deactivation retort, afterburner, cyclone, ceramic baghouse, draft fan, control panel, gas sampling system, connecting ducting and automatic feed system.

**Description**. Small munitions and/or components are fed on conveyors into the deactivation retort where they bum or detonate. Metal residues continue through the retort where they are discharged and collected for salvage. Flue gases travel through the afterburner where remaining organics are destroyed. The gases continue through the ceramic baghouse where particulate ash and heavy metals are removed from the exhaust stream.

**Applicability.** This capability applies to MIDAS families: small arms ammunition, miscellaneous incinerable munitions and components, fuzes, high explosive components, primers and boosters. The technology can also be used to flash larger items that are contaminated with explosive residues.

# NATOFuture SG 5 Work Activities RelatedOTANto Demilitarization and Disposal

- AC/326 Partnership Group approved (Nov 05) development of SG 5 work activities related to clean-up of property contaminated with munitions and explosives of concern (MEC) such as:
  - Siting disposal and cleanup operations and related storage
  - Requirements for storage of waste military munitions
  - MEC hazard classification and storage
  - Minimum separation distances for unintentional detonations
  - Guidance on explosive hazards presented by soils/other media containing primary/secondary explosives, propellants, and propellant ingredients
  - Intentional burning of buildings contaminated with explosives residues that present an explosive hazard
  - Protection of personnel and property from UXO and MPPEH (logistics, not operational/tactical environments)





- AC/326 SG 5
- (Limited) Current Guidance
- Current Work Activities
- Future Work Activities



U.S. ARMY, PACIFIC Deputy Chief of Staff, G-4

#### PACIFIC COMMAND

#### JOINT SERVICE MUNITIONS RESOURCE RECOVERY PROGRAM



**BRIEFER:** My Name is Jim Hale and I am a Soldier

DCS, G-4



#### U.S. ARMY, PACIFIC Deputy Chief of Staff, G-4

**OPEN DETONATION (OD)** 

OPEN BURNING (OB)

Resource, Recovery, Recycle (R3)

ENVIRONMENTAL CONCERNS

**EXECUTIVE AGENT** 





#### PACOM JOINT MUNITIONS DEMILITARIZATION WORK GROUP

USPACOM \* CAPT. DEBRA BODENSTEDT

DRMS/DRMO/DLA \* MR. JON MITSUYASU (DRMS-HAWAII) MR. EDWIN DOMDOMA (DRMS-PACIFIC) MR. DENNIS BAXTER (DRMO-HAWAII)

PACFLT \* MR. PETER BUTLER

MR. MARK MENTIKOV (SEAL BEACH) MR. DONALD R. GRATZER (CRANE) MR. JAMES COSPER (COMPACFLT)N4

\* PRIME POC \*\* CHAIRMAN USARPAC \*\* MR. JIM HALE \* MR. MICHAEL WEINBERG

PACAF MR. GREG OSBUN \* MSGT THOMAS KAMINSKE MR. JAMES BRACEY (HILL AFB)

MARFORPAC \*MGYSGT DENMAN



#### **CUSTOMERS/PARTICIPANTS**

	ALASKA	HAWAII	GUAM	KOREA	JAPAN	THAILAND
<u>AIR FORCE</u> PACAF MRRO (HILL)	X	X	X	Χ	X	X
NAVY/MARINES PACFLT MARFORPAC NSWC		Χ	X	X	X	X
<u>ARMY</u> USARPAC JMC	X	Х		Х	Х	Х
<u>USPACOM</u> USPACOM J423 USFJ USFK		X		Х	X DCS, G-	



# PURPOSE

- LOCATE, IDENTIFY, PROGRAM, AND DEMILITARIZE MUNITIONS CANDIDATES THROUGH RESOURCE RECOVERY PROCESSES.
- ACCOMPLISH MUNITIONS RESOURCE RECOVERY IN A MANNER THAT SATISFIES EXPLOSIVES SAFETY AND ENVIRONMENT REQUIREMENTS.
- MAXIMUM JOINT PARTICIPATION BY SISTER SERVICES.



# TASKS

- ESTABLISH AND IDENTIFY POC FROM EACH PACOM COMPONENT (USARPAC LEADS) -- <u>COMPLETED</u>.
- IDENTIFY BY SERVICE, LOCATION, DODIC, CONDITION CODE, AND TONNAGE, MUNITIONS ASSETS IN PACOM REQUIRING DEMILITARIZATION/RESOURCE RECOVERY -- <u>CONTINUOUS</u>.
- IDENTIFY ORGANIC DEMIL CAPABILITIES WITHIN PACOM -- <u>COMPLETED</u>.
- IDENTIFY PROSPECTIVE CONTRACTORS WITH MUNITIONS RESOURCE RECOVERY CAPABILITIES WITHIN PACOM -- <u>LIMITED SUCCESS</u>.
- LOOK AT FEASIBILITY OF ESTABLISHING A JOINT MUNITIONS RESOURCE RECOVERY FACILITY WITHIN PACOM –<u>IN PROGRESS</u>–<u>KOREA</u>
- DETERMINE EQUIPMENT REQUIREMENT FOR A MODERN FACILITY FOR MUNITIONS RESOURCE RECOVERY VS OB/OD --<u>COMPLETED</u>.



# STRATEGY

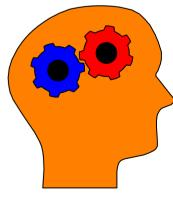
- IDENTIFY ASSETS (FAMILIES).
- IDENTIFY CAPABILITIES.

#### LOCAL MUNITIONS RESOURCE RECOVERY/OPEN BURNING/OPEN DETONATION (OB/OD).

**REQUIRES RETROGRADE (CONUS/IN-THEATER).** 

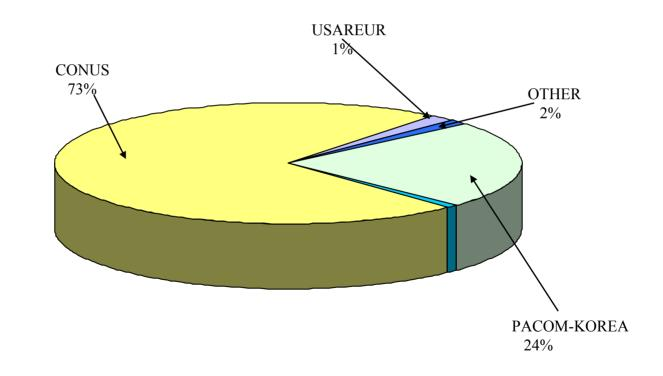
LOCAL CONTRACTING (JAPAN/KOREA).

PRIVATE CONTRACTING (OUTSIDE SOURCES).





#### DISTRIBUTION OF ARMY STOCKPILE PERCENTAGE BY GEOGRAPHIC AREA



DCS, G-4

U.S OWNED MUNITIONS ONLY Source: JMC WARS Report

As of JAN 06



### **Demilitarization Candidates** (Short Tons)

	<u>ARMY</u>	<u>NAVY</u>	<b>USMC</b>	AIR FORCE	TOTAL
ALASKA	23	0	0	0	23
HAWAII	0	0	0	0	0
GUAM	0	0	0	0	0
JAPAN	929	176	0	2	1107
KOREA	190914	0	0	0	190914
TOTAL	191866	176	0	2	192044



#### Technologies

**Technologies Planned for Pacific Theater** 

- Melt out
- Incineration
- Boom Box (When Technology is Certified)
- Flashing Furnace
- Pink Water Treatment
- Super Critical Water Oxidation
- Molten Salt Process
- Propellant Conversion System
- Safety Certification Unit for Fired Brass



#### PACOM DEACTIVATION FURNACES

#### GOAL: ESTABLISH TWO OPERATING JOINT USAGE FURNACES IN THEATER WITH CAPABILITY TO DISPOSE OF 1K STON OF SMALL ITEM MUNITIONS PER YEAR.

# KOREA1KOREA (KOREA OWNED FURNACE)JAPAN183D ORD BN AREA (HONSHU)



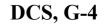
### PACOM SAFETY CERTIFICATION UNITS FOR SMALL ARMS BRASS (APE 1408)

### GOAL: FOUR (4) UNITS IN THE PACIFIC THEATER-FIELDING DATE MAY 2003

		<b>OPERATOR</b>
	<b>DISTRIBUTION</b>	<b>TRAINING</b>
ALASKA	DECLINED	
HAWAII	1	<b>NOV 03</b>
JAPAN (OKINAWA)	1	<b>OCT 03</b>
KOREA	1	<b>APR 06</b>
TOTAL	<b>3 UNITS</b>	

• APE 1408 DESIGNED TO THERMALLY CERTIFY PRE-INSPECTED 5.56MM THROUGH .50 CALIBER RANGE RESIDUE BRASS. BRASS IS INERT AND/OR FREE OF ENERGETICS AND CERTIFIABLE FOR RECYCLE.

• DRMS HAS A NEW REQUIREMENT FOR BRASS TO BE DEFORMED. DRMS IN PACOM HAS AGREED TO DELAY IMPLIMENTATION AT DRMO'S UNTIL THE APE 1408 CAN BE MODIFIED TO ALSO DEFORM THE BRASS. TEAD IS CURRENTLY DEVELOPING THE REQUIRED MODIFICATION.





### SAFETY CERTIFICATION UNIT Hawaii(2,829 S/T as of Feb 06)) Japan (34 S/T as of Feb 06)

TAS. 8 153.

HOPPER

## RETORT CHAMBER

# PROPANE BURNER & CONTROL PANEL



## **INITIATIVES**

### **OPEN BURNING/OPEN DETONATION**

### ARE PROHIBITED DUE TO MORATORIUM

### ALASKA/HAWAII/GUAM

• EXPECT TO RETROGRADE. (EXCEPT FOR EMERGENCY DESTRUCTION)







## THAILAND INITIATIVES

- ASSETS GENERATED IN COUNTRY CAN BE DISPOSED OF LOCALLY.
- CANNOT SHIP ASSETS IN FOR PURPOSE OF
   DISPOSAL
- INFORMAL DISCUSSIONS: USARPAC AND JUSMAGTHAI



## JAPAN INITIATIVES

- JOINT SERVICE MUNITIONS RESOURCE RECOVERY WORKING GROUP
- SURVEY OF OPEN BURNING/OPEN DETONATION SITES
- JAPANESE SELF-DEFENSE FORCE
- SURVEY OF INTERESTED LOCAL CONTRACTORS
- POSSIBLE COMMERCIAL CONTRACT
- DRMO/CONTRACTING OFFICE (YOKOTA)
- TRAINING/UNIT TURN-INS
- DEACTIVATION FURNACE FOR 83D ORD BN
- COORDINATION WITH DEFENSE FORCES FOR THE ESTABLISHMENT OF A JOINT USAGE OPEN BURNING/OPEN DETONATION SITE (ON GOING)



### **STATUS OF DEACTIVATION FURNACE - JAPAN**

✓ FURNACE ON LINE: OCT 2000





## KOREA INITIATIVES

- JOINT SERVICE MUNITIONS RESOURCE RECOVERY WORKING GROUP
- SURVEY OF OPEN BURNING/OPEN DETONATION SITES
- SINGLE AMMUNITION LOGISTICS SYSTEM-KOREA (SALS-K) MOA (CONTRACT)
- COMMERCIAL CONTRACT
- POSSIBLE TRANSFER TO ROKA (WRSA TRANSFER)
- DRMO ASSISTANCE (TO DISPOSE OF RESIDUE)
- LEGAL COUNSEL OPINION
- KOREAN PATRIOTS AND VETERANS ASSOCIATION (KPVA)
- MINISTRY OF NATIONAL DEFENSE (MND)
- TRAINING/UNIT TURN-INS
- ROKA INTEREST

• PURSUING MUNITIONS RECOURCE RECOVERY FACILITY FOR KOREA (OPERATED BY MND/GOVERNMENT CONTRACTOR)



## CONTRACTS

### KOREA

UNDER SINGLE AMMUNITION LOGISTICS-KOREA (SALS-K) REPUBLIC OF KOREA ARMY (ROKA) IS RESPONSIBLE FOR DISPOSAL OF U.S. ARMY OWNED MUNITIONS IN KOREA AND COMMERCIAL MUNITIONS RESOURCE RECOVERY IS OUTSIDE THE PURVIEW OF ROKA RESPONSIBILITY.

ROK MINISTRY OF NATIONAL DEFENSE (MND) LOGISTICS ADVISES THAT CURRENT LAWS HAVE NO PROVISIONS WHICH ALLOW COMMERCIAL DEMILITARIZATION OF DEFENSE MATERIEL.


THE FEASIBILITY OF PURSUING A CONTRACT IN KOREA IS A LONG RANGE OBJECTIVE WITH MANY LEGAL DETAILS TO BE WORKED OUT.

CURRENT FOCUS IS TO FIND WAYS TO INCREASE MND'S RESOURCE RECOVERY CAPABILITY.





- JOINT US/ROK DEMILITARIZATION FACILITY IS THE PRODUCT OF A MOA SIGNED IN 1999 (US/ROK)
- FACILITY WILL BE SHARED BY ROK AND US
- ROK-MND SELECTED AN EXISTING MUNITIONS STORAGE AND PROCESSING SITE NEAR HWANG-GAN, KOREA FOR CONSTRUCTION
- NEW MOA SIGNED 4 SEP 2003
- GROUND BREAKING CEREMONY START CONSTRUCTION JUN 06
- TARGET DATE FOR OPERATIONS MAR CY08





- Provide the capability in Korea to dispose of unserviceable munitions in a timely and cost-effective manner.
- •ROK Provides: Land, buildings, utilities, ammo storage and transportation
- US Provides: Equipment and installation, employee training, surveillance and production control
- Design capacity --- approx. 8,000 short tons annually



- CAPABILITY OF DEFAC INCLUDES:
  - MELTOUT (20 KETTLES)
  - INCINERATION (1 ROKA OWNED FURNACE)
  - PROPELLANT CONVERSION TO FERTILIZER SYSTEM



FACTS

- ROK-MND RELEASED \$23.58M TO ROK ARMY FOR CONSTRUCTION OF JOINT USE DEFAC AND PROCUREMENT ON AN INCINERATOR.
- PROVIDED \$9.8M FOR LOCAL COMMUNITY WELFARE PACKAGE FUNDED THROUGH ROK ARMY.
- YONGDONG COUNTY OFFICE ISSUED CONSTRUCTION PERMIT FOR DEFAC SITE IN JUN 05.



## PASOLS

- PACIFIC AREA SENIOR OFFICERS LOGISTICS SEMINAR.
  - PASOLS INITIATIVE NO. 27 : "ESTABLISH A DEMILITARIZATION FACILITY AVAILABLE FOR ALL COUNTRIES IN THE PACIFIC THEATER TO DISPOSE OF UNWANTED MUNITIONS."
- COUNTRIES WITH CANDIDATE ASSETS FOR DISPOSAL PROGRAMS.
  - oo JAPANoo CHINA
  - **OD PHILIPPINES**

- oo BRUNEI
- **OO SINGAPORE**
- **OO TAIWAN (NON PASOLS)**



## PASOLS

PASOLS INITIATIVE NO. 27 GOAL: DEVELOP PACIFIC REGIONAL DEMILITARIZATION FACILTIES.

STATUS: MEMBER NATIONS HAVE CONVENTIONAL WEAPONS AND MUNITIONS REACHING END OF SERVICE LIVES REQUIRING DISPOSITION. WORKING GROUP MEETINGS ARE NORMALLY HELD IN CONJUNCTION WITH WORLDWIDE DISPOSAL CONFERENCES. U.S. REPRESENTATIVES BRIEF CURRENT CAPABILITIES AND STATUS TO THE WORKING GROUP.

LOGISTICS STEERING GROUP (LSG) DECISIONS: ENCOURAGED INTERESTED MEMBERS TO CONSIDER PARTNERING WITH U.S. TO BUILD ADDITIONAL DEMILITARIZATION FACILITIES IN THE PACIFIC THEATER AND TO SEND DELEGATES TO THE GLOBAL DEMILITARIZATION SYMPOSIUMS & EXHIBITIONS.

DCS, G-4



## **BOTTOM LINE**

### • ALL SERVICES, AT ALL LEVELS IN PACOM, ARE WORKING TOGETHER, TO CREATE A ENVIRONMENTALLY SOUND AND FISCALLY RESPONSIBLE DEMILITARIZATION PROGRAM.

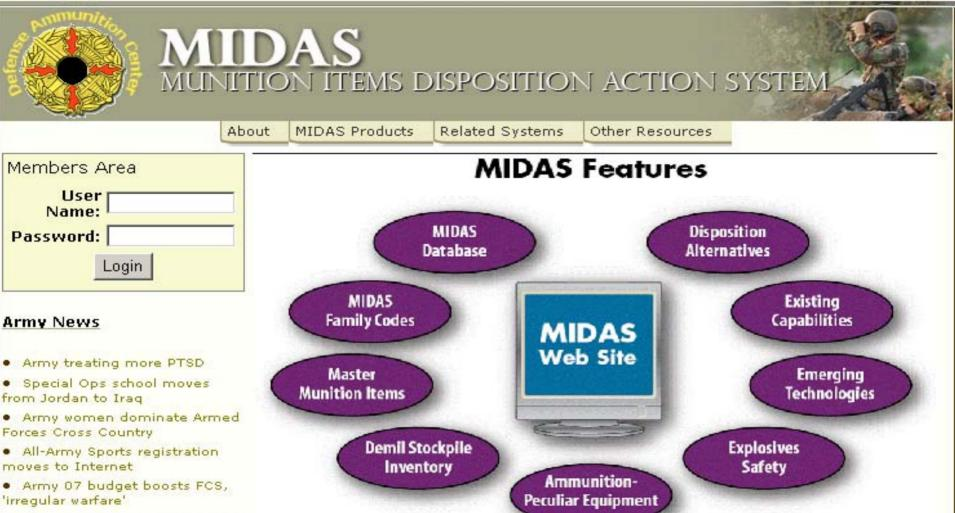


## Global Demilitarization Symposium

### 02 May 2006

### MIDAS Overview

Presented by Tyrone Nordquist



 WWII 82d Airborne hero lands in Afghanistan

 Study shows troops back from Iraq get help for stress

 Insurgents captured after attack on Coalition

 Corps conducts Alaska earthquake exercise

Army helps construct new DC school facility

The mission of MIDAS is to provide a central source of the most accurate information on the structure and composition data for conventional munitions.

MIDAS supports demilitarization (DEMIL) planning; resource reuse, recovery and recycling; DEMIL technology R&D applications; and environmental permitting and impact assessments.

MIDAS is an ongoing program managed by the U.S. Army Defense Ammunition



# MUNITION ITEMS DISPOSITION ACTION SYSTEM

About	MIDAS Products	Related Systems	Other Resources	Satellite Sites	DAC	Admin	Logout
	MIDAS Products In Existing Capabilite	bbaa	Cen	tral Library	/	100000	st 6
	Characterization S	We have a second s	Category	# Ite	ms	EX	pands
	Unitloads	pe	Munitions	802	4	CTO	<u>G 105MM</u>
	Diagrams		Component	<u>s</u> 2639	98	HEF	<u>RA M927</u>
	MIDAS Families	naste	Parts	9230	52		<u>G 10GA</u>
	Report Data Discr	epancy	Part Materia	als 1228	33	100000	OTGUN BLK
	Master Munition It		Bulk Materi		9	<u>M2</u>	
	2005 Symposium	the second s	Compounds	and the second se			T CORD
	9	OMPS DODIC=a010	Diagrams	383		ASS	Contraction of the second
	-		Unitloads	980			<u>g ign</u> 52A1
		<u>OMPS</u> DODIC=c454 OMPOUND NOMEN=tungste	Advanced	Global searc categories.		DIS	<u>P &amp; BOMB</u> FT CBU
		NOMEN-tangste	<u>Global Sear</u>	<u>ch</u>		5IN MK	DJ SUBASS 1/38 AAC/H 52 MODO
			Word Searc	Global searc h word (includi synonyms).			

Announcements

Global Demil Symposium & Exhibition

The 2006 Global Demil Symposium & Exhibition will be held at The Westin in Indianapolis, IN from 1-5 May. Contact Nick Smith at (918) 420-8139 for further details.



A

# MUNITION ITEMS DISPOSITION ACTION SYSTEM

					State of the second second
MIDAS Pro	oducts Related System	S Other Resources	Satellite Sites	DAC A	dmin Logout
	Related System	s Info Cei	ntral Librar	Y	Last 6
	B MACS Demo	Category	# Ite		Expands
	Tech Trees	Munitions Componen	802 ts 263		CTG 105MM HERA M927
	MATERIAL NOMEN=tungs		923		CTG 10GA
	PARTS	Part Mater			SHOTGUN BLK
	NOMEN=w	Bulk Mater		6.33	DET CORD
	COMPS	Compound			ASSY
	DODIC=a010	Diagrams	38	č	CTG IGN
	COMPS DODIC=c454	Unitloads	98	0	M752A1 DISP & BOMB
	COMPOUND NOMEN=tungs	Advanced Search	Global searc categories.	h over all	ACFT CBU 52B/B
		<u>Global Sea</u>	rch		PROJ SUBASS 5IN/38 AAC/H MK52 MOD0
		Word Sear	Global searc word (includi synonyms).		

Announcements

Global Demil Symposium & Exhibition

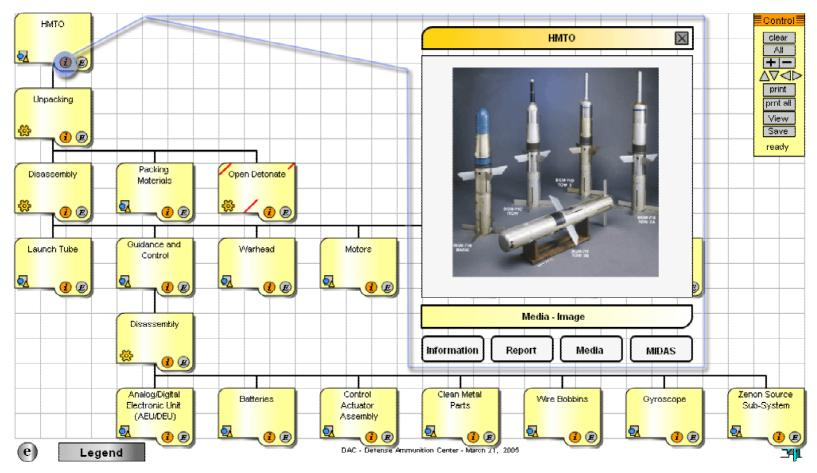
The 2006 Global Demil Symposium & Exhibition will be held at The Westin in Indianapolis, IN from 1-5 May. Contact Nick Smith at (918) 420-8139 for further details.

MUNITION ITEMS DISPOSITION ACTION SYSTEM





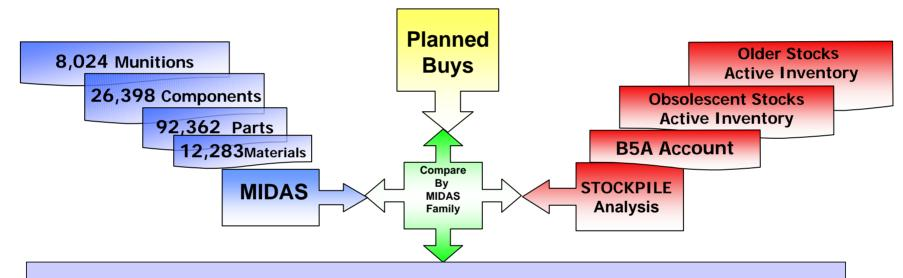
### **Technology Trees**





MIDAS MUNITION ITEMS DISPOSITION ACTION SYSTEM

## **Source of Supply**



## Common Components, Parts, or Part Materials become **SOS Candidates**



## **Firing Point/Impact Point Data**

Analysis Of Remaining Effluent/Residue as a result of range operations

Approximately 2000 munitions complete

Supports Military Munitions Rule and Range Reclamation Efforts

Provides the following data:

Location (Firing Point/Impact Point)

Identifies munitions by constituents (both standard and alternates)

■Identifies portions of munitions that can be collected for recycling or disposal.



# MUNITION ITEMS DISPOSITION ACTION SYSTEM

## **MIDAS Program Customers**

- Demil Commercial & Organic
- Maintenance / Renovation
- Safety / Health
- Training
- Testing
- Environmental
- Medical Community
- Acquisition
- Packaging

DOD Studies
Law Enforcement Agencies
EOD
Legal Community
Foreign Countries
UXO / Cleanup (FUDS)
UN Demining

Toxic Chemical Demilitarization Program

## MIDAS MUNITION ITEMS DISPOSITION ACTION SYSTEM

## SUMMARY

>MIDAS is the source to identify source of supply candidates which saves acquisition costs and ultimately providing more funds for warfighter support.

>MIDAS characterizations provides constituent data for munitions instantly that supports R3 initiatives and environmental concerns.

>MIDAS helps the R&D community identify and close the demil technology gaps to more effectively demil assets, ultimately freeing up limited storage for warfighter stocks.

## MACS Identification of Chemicals of Concern



14<sup>th</sup> Global Demil Symposium May 1-5, 2006 Indianapolis, IN

George R. Thompson, Ph.D. Chemical Compliance Systems, Inc.

APPROVED FOR PUBLIC RELEASE; DISTRIBUTION IS UNLIMITED.

#### Figure 1. FY01 COCs Analysis Criteria

- Compared CY99 (12 Sites) & CY00 (13 Sites)
- 51 Munition Constituents Demiled >4,000 lbs./year (All Sites Combined)
- 18 TRI Reportable Chemicals/Compounds
- Regulatory Impact 10 Lists
  - Carcinogens (x2)
     TRI
     CERCLA
     EPA's 275 Most Toxic
     Teratogens (x2)
     EHS
     CWA
     Neurotoxins (x2)
     HAPs
     CAA
- Health Impact Acute & Chronic Composite Ratings
- Ecological Impact Air/Water/Soil Composite Ratings
- 19/51 Greater Concern
- Updated Analysis for CY02 & CY03 No New COCs

#### Figure 2. Total Munitions Demilitarized, 1999–2005

CALENDAR YEAR	CHARACTERIZED NSNs	MUNITION WT. <sup>a</sup>	CHEMICAL WT. <sup>a</sup>	# SITES	COCs <sup>b,c,d</sup>	TRI
1999	506	64,331,977	60,508,324	12	44	15
2000	464	69,853,801	66,142,981	13	47	18
2001	632	39,169,105	37,818,778	13	—	—
2002	572	29,707,053	28,709,278	12		_
2003	526	52,130,628	48,858,695	11	42	19
2004	315	36,733,092	32,873,093	10	42	20
2005	289	26,018,476	25,049,293	8	34	18

<sup>a</sup> Lbs./year
<sup>b</sup> Total Weight for all demil sites combined >4000 lbs./year
<sup>c</sup> COCs for CY99 & CY00 combined = 51
<sup>d</sup> COCs for CY03, CY04 & CY05 combined = 47

### Figure 3. Munition Constituent COCs, 2003–2005 —Quantities Processed

		QTY PROCESSED	QTY PROCESSED	QTY PROCESSED
CAS #	CHEMICAL	2003	2004	2005
7439-89-6	IRON	25,607,681	15,853,952	11,066,911
118-96-7	TNT	6,624,851	3,696,266	2,544,068
9004-70-0	NITROCELLULOSE	6,519,559	6,184,592	3,326,702
7429-90-5	ALUMINUM	2,350,007	1,712,898	1,518,670
121-82-4	RDX	1,856,227	592,376	1,811,744
<b>55-63-0</b>	NITROGLYCERIN	1,147,398	771,222	364,636
7440-50-8	COPPER	960,165	530,761	756,656
<b>556-88-7</b>	NITROGUANIDINE	729,506	522,523	3,166
<b>693-21-0</b>	DIGLYCOL NITRATE	560,171	542,682	193,761
7440-61-1	URANIUM 238	510,051	710,661	460,887
7440-66-6	ZINC	503,948	107,688	180,920
7440-47-3	CHROMIUM	136,684	80,487	100,405
7439-92-1	LEAD	49,423	50,694	38,949
84-66-2	DIETHYLPHTHALATE	13,492	3,657	6
3811-04-9	POTASSIUM CHLORATE	8,435	70	86
57-11-4	STEARIC ACID	6,489	3,466	7,030
7440-22-4	SILVER	6,276	100	125
65997-15-1	CALCIUM SULFATE HEMIHYDRATE	2,526	0	3,986
13530-65-9	ZINC CHROMATE	752	13,047	1,857
6484-52-2	AMMONIUM NITRATE	618	17,458	338
7790-98-9	AMMONIUM PERCHLORATE	255	27,650	35,857
131-74-8	AMMONIUM PICRATE	0	4,363	0

#### Figure 4. NAWCWD Metals Emissions Report

#### Metals Emissions From the Open Detonation Treatment of Energetic Wastes

NAWCWD TP 8528

by

T. L. Boggs, T. M. AtienzaMoore, and O. E. R. Heimdahl Research Department

M. Pepi, J. E. Hibbs, Jr., K. R. Wells, and M. Martyn Weapons/Targets Department

> D. Wooldridge Ordnance Systems Department

R. L. Gerber Sverdrup, Inc., Ridgecrest, California

and

L. A. Zellmer and B. M. Abernathy Environmental Planning and Management Department Naval Air Weapons Station, China Lake, California

**OCTOBER 2004** 

#### NAVAL AIR WARFARE CENTER WEAPONS DIVISION CHINA LAKE, CA 93555-6100

Approved for public release: distribution is unlimited.

Chemical Compliance Systems, Inc.

### Figure 5. Non-Inert Munition Constituent Percentages, 2003–2005

	ALLOY CONSTITUENT	NON-INERT % 2003	NON-INERT % 2004	NON-INERT % 2005
1	ALUMINUM	17	16.6	6.7
2	CARBON	23.6	20.9	22.6
3	CHROMIUM	10	28.66	8.3
4	COPPER	0.05	0.029	0.07
5	IRON	0	0	0
6	LEAD	21	15.29	21.8
7	MAGNESIUM	4.2	5.3	5.2
8	MANGANESE	0	0	0
9	MOLYBDENUM	0	0	0
10	NICKEL	0.5	0.222	0.05
11	PHOSPHOROUS	0	0	0
12	SILICON	0	0	0
13	SILVER	2.6	30.77	39.61
14	SULFUR	47.4	43.76	53.86
15	URANIUM	0	0	0
16	ZINC	0.4	1.78	10.1

Chemical Compliance Systems, Inc.

### Figure 6. Non-Inert Munition Constituent Demiled, 2003–2005

				Non-Inert Demil
CAS#	CHEMICAL	2003	2004	2005
118-96-7	TNT	6,624,851	3,696,266	2,544,068
9004-70-0	NITROCELLULOSE	6,519,559	6,184,592	3,326,702
121-82-4	RDX	1,856,227	592,376	1,811,744
55-63-0	NITROGLYCERIN	1,147,398	771,222	364,636
556-88-7	NITROGUANIDINE	729,506	522,523	3,166
693-21-0	DIGLYCOL NITRATE	560,171	542,682	193,761
7429-90-5	ALUMINUM	399,501	284,341	101,751
7757-79-1	POTASSIUM NITRATE	113,141	51,302	89,596
25321-14-6	DINITROTOLUENE	98,508	304,767	232,373
84-74-2	DIBUTYLPHTHALATE	69,364	206,052	100,254
13114-72-2	METHYL DIPHENYLUREA	15,811	15,426	6,666
84-66-2	DIETHYLPHTHALATE	13,492	3,657	6
3811-04-9	POTASSIUM CHLORATE	8,435	70	86
7790-98-9	AMMONIUM PERCHLORATE	255	27,650	35,857
7440-22-4	SILVER	163	31	50
131-74-8	AMMONIUM PICRATE	0	4,363	0
7440-61-1	URANIUM 238	0	0	0
7439-96-5	MANGANESE	0	0	0
7723-14-0	PHOSPHORUS	0	0	0
7439-98-7	MOLYBDENUM	0	0	0
7440-21-3	SILICON	0	0	0
7439-89-6	IRON	0	0	0

### Figure 7. Non-Inert Munition Constituent Demiled Ranking, 2003–2005

		Max Non-Inert	Max Non-Inert	Demil Non-Inert
CAS #	CHEMICAL	Demil	Demil Factor	Ranking
118-96-7	TNT	6,624,851	13.56	0
9004-70-0	NITROCELLULOSE	6,519,559	13.53	0
121-82-4	RDX	1,856,227	10.98	19
<b>55-63-0</b>	NITROGLYCERIN	1,147,398	10.14	25
<b>556-88-7</b>	NITROGUANIDINE	729,506	9.40	31
<b>693-21-0</b>	DIGLYCOL NITRATE	560,171	9.00	34
7429-90-5	ALUMINUM	399,501	8.51	37
25321-14-6	DINITROTOLUENE	304,767	8.13	40
84-74-2	DIBUTYLPHTHALATE	206,052	7.62	44
7757-79-1	POTASSIUM NITRATE	113,141	6.90	49
7790-98-9	AMMONIUM PERCHLORATE	35,857	5.70	58
7440-44-0	CARBON	17,227	5.05	63
15748-73-9	LEAD SALICYLATE	13,979	4.88	64
7439-92-1	LEAD	10,379	4.64	66
7439-95-4	MAGNESIUM	1,055	3.18	77
7440-22-4	SILVER	163	2.33	83
7440-61-1	URANIUM 238	0	0.00	100
7439-96-5	MANGANESE	0	0.00	100
7723-14-0	PHOSPHORUS	0	0.00	100
7439-98-7	MOLYBDENUM	0	0.00	100
7440-21-3	SILICON	0	0.00	100
7439-89-6	IRON	0	0.00	100

### Figure 8. Weighted Environmental & Chronic Health Regulatory Hazards

WEIGHTED x2	<ol> <li>Carcinogens</li> <li>Teratogens</li> <li>Neurotoxins</li> </ol>
-------------	--

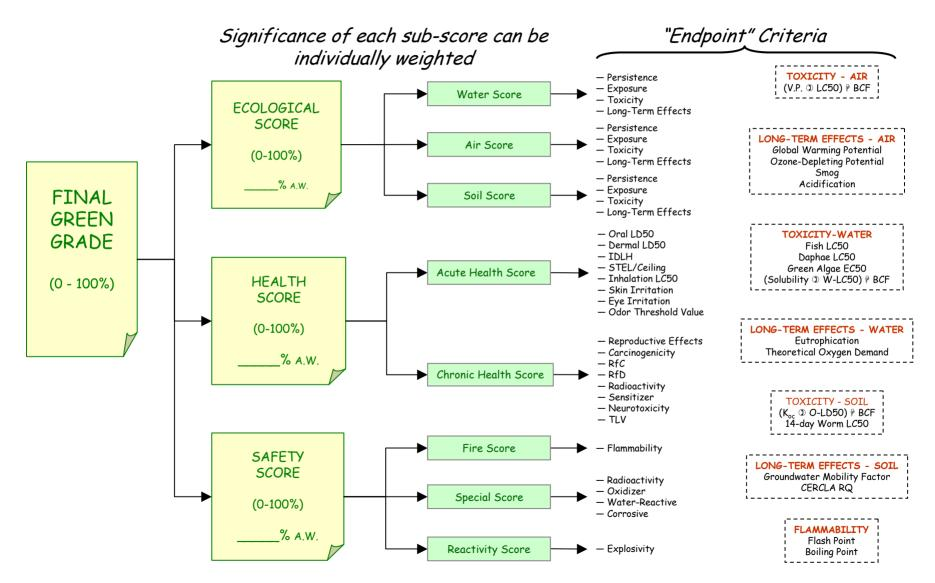
WEIGHTED x1	<ol> <li>Hazardous Air Pollutants (HAPs)</li> <li>TRI/PBT</li> <li>CERCLA</li> <li>275 Priority Substances</li> <li>CWA 40 CFR 401.15</li> <li>CWA 40 CFR 117.3</li> </ol>
	<ul><li>7. DOL Toxic Metals</li><li>8. CAL Prop 65—Reproduction</li></ul>

Chemical Compliance Systems, Inc.

### Figure 9. Demiled Munition Constituent Regulatory Hazard Rankings

CAS#	CHEMICAL	REGULATORY RANKING
25321-14-6	DINITROTOLUENE	0
7439-92-1	LEAD	8
84-74-2	DIBUTYLPHTHALATE	17
7440-02-0	NICKEL	25
7440-47-3	CHROMIUM	42
7440-50-8	COPPER	42
122-39-4	DIPHENYLAMINE	42
7439-96-5	MANGANESE	42
3811-04-9	POTASSIUM CHLORATE	42
7439-98-7	MOLYBDENUM	42
693-21-0	DIGLYCOL NITRATE	75
118-96-7	TNT	83
78-11-5	PENTAERYTHRITOL TETRANITRATE	83
149-57-5	2-ETHYLHEXANOIC ACID	83
7790-98-9	AMMONIUM PERCHLORATE	100
7778-80-5	POTASSIUM SULFATE	100
65997-15-1	CALCIUM SULFATE HEMIHYDRATE	100
119-75-5	2-NITRODIPHENYLAMINE	100
13114-72-2	METHYL DIPHENYLUREA	100
57-11-4	STEARIC ACID	100
7440-21-3	SILICON	100
7439-89-6	IRON	100

#### Figure 10. G-MACS "Green" Score Scheme & Endpoint Criteria



**Chemical Compliance Systems, Inc.** 

#### Figure 11. Demiled Munition COCs Ecological Rankings

CAS#	CHEMICAL	AIR	WATER	SOIL	ECOLOGICAL RANKING
131-74-8	AMMONIUM PICRATE	85	23	68	59
85-98-3	ETHYL CENTRALITE	96	62	54	71
6484-52-2	AMMONIUM NITRATE	85	65	67	72
7757-79-1	POTASSIUM NITRATE	85	68	67	73
693-21-0	DIGLYCOL NITRATE	89	64	68	74
<b>7723-14-0</b>	PHOSPHORUS	85	62	75	74
556-88-7	NITROGUANIDINE	96	60	67	74
<b>55-63-0</b>	NITROGLYCERIN	87	68	68	75
118-96-7	TNT	84	59	80	75
121-82-4	RDX	100	59	84	81
2691-41-0	HMX	100	60	83	81
123-95-5	BUTYL STEARATE	87	69	88	81
57-11-4	STEARIC ACID	87	69	88	81
7439-89-6	IRON	89	84	74	83
7790-98-9	AMMONIUM PERCHLORATE	100	77	84	87
7440-44-0	CARBON	100	100	70	90
7779-90-0	ZINC PHOSPHATE	100	83	100	94
3811-04-9	POTASSIUM CHLORATE	100	93	93	95
13530-65-9	ZINC CHROMATE	100	100	100	100
65997-15-1	CALCIUM SULFATE HEMIHYDRATE	100	100	100	100
9004-34-6	CELLULOSE	100	100	100	100

#### Figure 12. Demiled Munition COCs Health Rankings

CAS#	CHEMICAL	ACUTE	CHRONIC	HEALTH RANKING
25321-14-6	DINITROTOLUENE	50	36	43
7440-61-1	URANIUM 238	58	32	45
7439-92-1	LEAD	56	43	50
7440-02-0	NICKEL	58	44	51
<b>55-63-0</b>	NITROGLYCERIN	46	68	57
13530-65-9	ZINC CHROMATE	80	38	59
7440-50-8	COPPER	53	67	60
7440-47-3	CHROMIUM	55	65	60
118-96-7	TNT	60	64	62
7439-96-5	MANGANESE	64	61	63
15748-73-9	LEAD SALICYLATE	94	53	74
121-82-4	RDX	74	88	81
2691-41-0	HMX	85	99	92
556-88-7	NITROGUANIDINE	94	97	95
7790-98-9	AMMONIUM PERCHLORATE	96	99	98
3811-04-9	POTASSIUM CHLORATE	98	99	99
7778-80-5	POTASSIUM SULFATE	98	99	99
7439-89-6	IRON	99	99	99
7757-79-1	POTASSIUM NITRATE	99	99	99
13114-72-2	METHYL DIPHENYLUREA	100	99	100
7439-95-4	MAGNESIUM	100	99	100
9004-70-0	NITROCELLULOSE	100	99	100

#### Figure 13. Demiled Munition COCs Safety Rankings

					SAFETY
CAS#	CHEMICAL	FIRE	REACT	SPECIAL	RANKING
2691-41-0	HMX	0	0	75	25
118-96-7	TNT	0	0	100	33
131-74-8	AMMONIUM PICRATE	25	0	75	33
<b>556-88-7</b>	NITROGUANIDINE	0	0	100	33
6484-52-2	AMMONIUM NITRATE	25	0	75	33
121-82-4	RDX	25	0	100	42
9004-70-0	NITROCELLULOSE	25	0	100	42
55-63-0	NITROGLYCERIN	50	0	100	50
78-11-5	PENTAERYTHRITOL TETRANITRATE	75	0	75	50
7429-90-5	ALUMINUM	25	50	75	50
7790-98-9	AMMONIUM PERCHLORATE	100	0	75	58
7439-95-4	MAGNESIUM	75	25	100	67
85-98- <b>3</b>	ETHYL CENTRALITE	75	51	100	75
15748-73-9	LEAD SALICYLATE	75	100	100	92
7439-89-6	IRON	100	100	100	100
7439-92-1	LEAD	100	100	100	100
7440-47-3	CHROMIUM	100	100	100	100
7440-50-8	COPPER	100	100	100	100
119-75-5	2-NITRODIPHENYLAMINE	100	100	100	100
13114-72-2	METHYL DIPHENYLUREA	100	100	100	100
598-63-0	LEAD CARBONATE	100	100	100	100
7778-80-5	POTASSIUM SULFATE	100	100	100	100
7779-90-0	ZINC PHOSPHATE	100	100	100	100

#### Figure 14. Combined COC Ratings & Composite Rankings

CAS#	CHEMICAL	Demil Non- Inert Ranking	Regulatory Ranking	Eco	Health	Safety	COMPOSITE RANKING
25321-14-6	DINITROTOLUENE	40	0	75	42	67	224
118-96-7	TNT	0	83	74	62	33	252
55-63-0	NITROGLYCERIN	25	50	75	57	50	257
121-82-4	RDX	19	50	81	81	42	273
7439-92-1	LEAD	66	8	77	42	100	293
84-74-2	DIBUTYLPHTHALATE	44	17	82	71	92	305
7429-90-5	ALUMINUM	37	75	82	75	50	319
9004-70-0	NITROCELLULOSE	0	100	82	100	42	324
556-88-7	NITROGUANIDINE	31	100	74	95	33	333
7440-02-0	NICKEL	80	25	82	51	100	338
2691-41-0	HMX	54	100	81	92	25	352
7757-79-1	POTASSIUM NITRATE	49	75	73	99	67	363
15748-73-9	LEAD SALICYLATE	64	58	85	74	92	373
7790-98-9	AMMONIUM PERCHLORATE	58	100	81	98	58	395
102-76-1	TRIACETIN	53	100	80	97	92	422
57-11-4	STEARIC ACID	68	100	82	92	92	434
7778-80-5	POTASSIUM SULFATE	53	100	85	99	100	437
65997-15-1	CALCIUM SULFATE HEMIHYDRATE	71	100	100	85	83	439
119-75-5	2-NITRODIPHENYLAMINE	66	100	80	97	100	443
13114-72-2	METHYL DIPHENYLUREA	63	100	80	100	100	443
7440-21-3	SILICON	100	100	82	92	75	449
7440-44-0	CARBON	63	100	90	99	100	452
7439-89-6	IRON	100	100	83	99	100	482

#### Figure 15. Ammonium Perchlorate Data Assessment

#### **NAS REPORT**

- Perchlorate only affects the thyroid gland
- □ >245 ppb perchlorate inhibits thyroid iodine uptake—NOT adverse/harmful effect
- Requires 400 gal/d with 20 ppb perchlorates
- No evidence brain damage, birth defects, nor cancer in humans
- Perchlorates are not stored/accumulated in the body
- □ Thyroid effects reverse once exposure stopped/reduced
- □ "Reference Dose" ( = safe/day x lifetime for everyone) = 24.5 ppb

#### **OTHER**

- American Thyroid Association press release 10/1/04: perchlorates may not be as harmful to newborns, pregnant women and other adults as previously thought
- **EPA 2006 "Drinking Water Equivalent Level" and "Cleanup Guidance" = 24.5 ppb**
- Perchlorate used to treat hyperthyroidism since 1950s >70,000 ppb
  - administered frequently
  - rapidly eliminated from the body

#### **Chemical Compliance Systems, Inc.**

#### Figure 16. Recommended Minimal DoD Test Data

 FDA Drug Requirements: Pharmacological Efficacy (5) Preclinical Toxicity (10-15) Clinical (Phase I)

 EPA Pesticide Requirements: Residue Chemistry (6) Animal Toxicity (5-10) Nontarget Organism Toxicity (5-7)

Recommended DoD Energetic Requirements:

<b>ECOLOGICAL</b>	<u>HEALTH</u>	<u>SAFETY</u>
Water Solubility Vapor Pressure Octanol/Water Partition Melting Point Boiling Point 96-Hour Guppy LC50 96-Hour Green Algae EC50 48-Hour Daphnia LC50 14-Day Earthworm LC50	Acute Toxicity (2 Species) Subchronic Toxicity Teratogenicity/Reproduction Metabolism	Flashpoint Boiling Point pH Explosivity

#### Figure 17. Comparison of FY01<sup>a</sup> & FY06<sup>b</sup> COCs

#### • 38 COCs in Both Analyses

#### 13 COCs in FY01 Analysis, NOT FY06 (7 Metals)

Antimony	Hafnium	Tetryl
Cadmium	Polytetrafluoroethylene	Tin
Charcoal	Potassium Perchlorate	Titanium
Cobalt	Sodium Nitrate	Zirconium
Graphite		

#### 9 COCs in FY06 Analysis, NOT FY01

Ammonium Nitrate Calcium Sulfate Hemihydrate Cellulose Diethylphthalate Diglycol Nitrate Methyl Diphenylurea 2-Nitrodiphenylamine Potassium Chlorate Silver

<sup>a</sup> encompassed CY99 & CY00

<sup>b</sup> encompassed CY03, CY04 & CY05

### MACS Identification of Chemicals of Concern

For a remote demonstration, or more information, contact...

### Dr. George Thompson 973-663-2148 georgethompson@chemply.com

### **Chemical Compliance Systems, Inc.**

706 Route 15 South, Suite 207• Lake Hopatcong, NJ 07849 www.chemply.com



# Demilitarization Technologies: Past, Present and Future

<u>Authors & Presentors</u>: Michael Garner and Hermann G.Tritsch

Global Demil Symposium ~ Indianapolis, Indiana, May 2006





**Over 10,000 ICM**  $\geq$ munitions destroyed



**Artillery rounds/ projectiles** 



AT / AP

land mines

Hawk





**MLRS** 

White Phosphorus

> Over 32,000 Explosive D munitions destroyed

> Over 6,000 CBU's destroyed More than ANY demil facility in the world!





**Bombs** 

M64 - MK84

Nike/Hercules



Open Burn / Open Detonation

### Deep Sea Dumping

➢ Primative disassembly



# **Demilitarization ~ Past**

## ~ Results ~

→Environmental hazards and contanimation
→Contamination of Soil, Air and Water
→Relatively little or NO pay back value to client and/or Govt.



Safe Operation
 Environmentally friendly
 Avoiding Contamination
 Maximize R<sup>3</sup>

~ Goal ~



Example of safe and effective demilitarization: ~ Bomb disposal ~

Spreewerk has successfully processed over 15,000 bombs of various calibers (500lbs, 750lbs, 1000lbs)

➡ Steel Cases

Explosives: Tritonal, TNT







### Example of safe and effective demilitarization: ~ Bomb disposal ~

Present day demil / bomb disposal needs:

- 1. Safe & environmentally safe
- 2. Maximize R3 (possibly reuse for future military munitions)
  - $\rightarrow$  All scrap
  - $\rightarrow$  Recycle & re-use the explosive charge(s)

Recycled explosive is often sold on the commercial market, however to recycle material back to military use (other than donor material), the extraction and processing must not allow for high level(s) of contamination

Currently, most bomb demil incorporates an Autoclave process  $\rightarrow$ Major issue with this process is that the explosive charge mixes with the asphalt and filler, often contaminating the H.E.



Subsequently, the payback value to the Government is very low (in terms of reuse into other munitions)



The major goal of improving the process is:1. Avoid the mixture of asphalt and filler(thus allowing the recycling & reprocessing efforts greater opportunity

for reuse into other munitions)

2. Increase performance

(due to the limited amount of time required to demil each item)



Results of improved demil process:

 Higher payback value to the Government
 H.E. / Tritonal without contamination (Can be reprocessed into Type III TNT)



### **Example of improved bomb demil:**



**Example: M117 bomb** 



Bomb body ready for processing →Rather than using an autoclave system, bomb(s) will be cut and/or broken into sections

### Example of improved bomb demil cont.



After cutting and/or breaking, bomb parts will be transported to either melt out\* facility or press out facility

Melt out\* of tail section





### **Recovered explosives packaged and ready for transport to explosives recycler**








# **Demilitarization** ~ **Present & Future**

- The Quantity and Location of the Material causes large Freight Rates
- Production areas need to be installed close to the user or near item storage location
- Search for Partnership Solutions (ATK, Explos Systems & ISL)





### **Cutting Devices**



- Teamed with ISL to construct a state of the art demil line to dismantle M117 GP bombs
  - donor source for this effort.
  - State of the art demil facility, is the only such line outside its sister line in Germany
  - Explo is currently under contract to Alliant Techsystems to produce TNT from Tritonal.



### •Breaking/cracking device



#### Pressing Devices



- Technology Transfer to Explo Systems
  - Explo's responsibility is for the dismantling and recovery of the component parts of over 13,000 M 117 Bombs
  - Explo is a second tear subcontractor under ISL, who is contracted with Alliant Techsystems, (the Prime Contractor to the United States government)



Technology Transfer to Explo Systems

- Transfer of this technology represents a step forward in the establishment of a viable commercial demil operation for bombs in the US



000

000





- Explo Systems knows how to recover the TNT from Tritonal
  - Explo investment: approx. \$1,300,000
    - site preparation and machinery to accomplish this effort.



SPREEWERK



# **Demilitarization: Future Actions**

>Continue to search for new methods of safe and secure demil **Continue to maximize R3** ✓ Including possible reuse of product back into future munitions **Continue to maximize partnership** ✓ Doing so maximizes opportunity to reuse product back into new munitions ✓ Possibly work with producers for total lifecycle efforts

# ~ Conclusion ~

→Learn from the demil actions of the past

 →Accomplishments and failures
 →Continue to develop new methods
 →Transfer of technologies
 →Form key partnerships

 →Don't ignore proven methods that allow high R3

 →Try to incorporate proven methods
 →Try to offer high payback value to Government/Client



# **Questions??**



### GENERAL DYNAMICS Ordnance and Tactical Systems

14<sup>th</sup> Global Demil Symposium May 1 – 5, 2006

## DEMILITARIZATION Operational Adaptability in Demil Engineering 14th Global Demil Symposium May 1 – 5, 2006

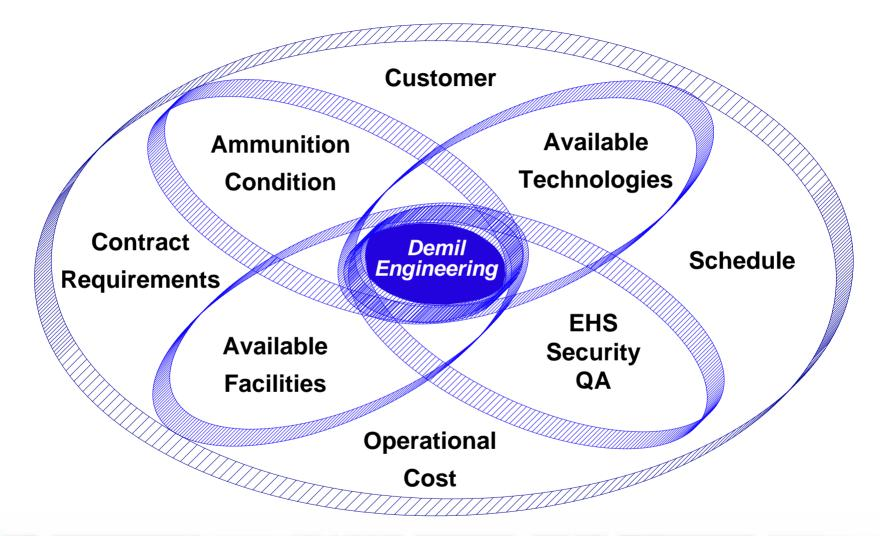
Wilfried Meyer Demil Program Manager 727-578-8304 wmeyer@gd-ots.com

#### GENERAL DYNAMICS

Ordnance and Tactical Systems

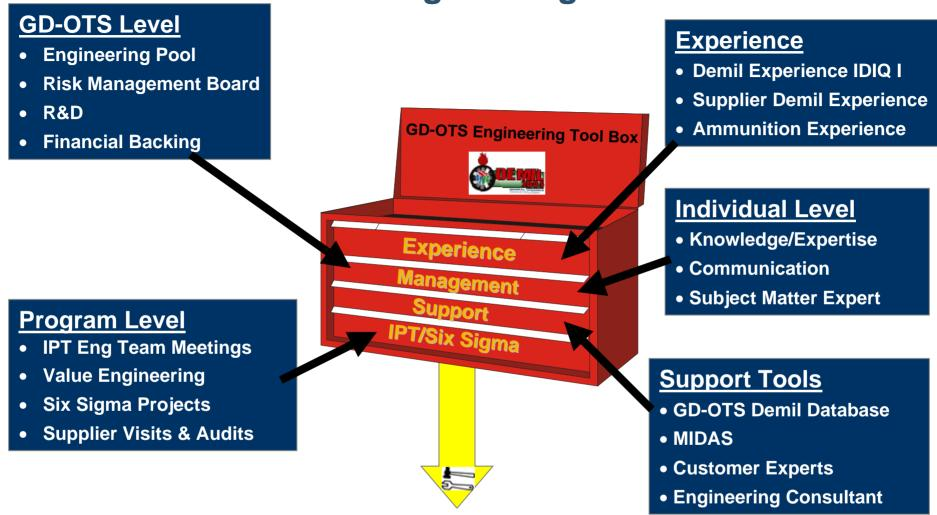


### **Demil Engineering Variables**





### **Demil Engineering Tools**



#### Selecting the right tools for the right engineering solution









### **Major Demil Project Phases**

#### **Evaluation**

MIDAS Ammo Data Cards Process Lay-out Risk Analysis EHS Compliance

#### Facilitization

Facilities Equipment Line Installation Waste streams Process Plans Training

#### **Prove-out**

Engineering Testing Walk-through Low-rate production

#### **Production**

Performance Evaluation Process Improvements

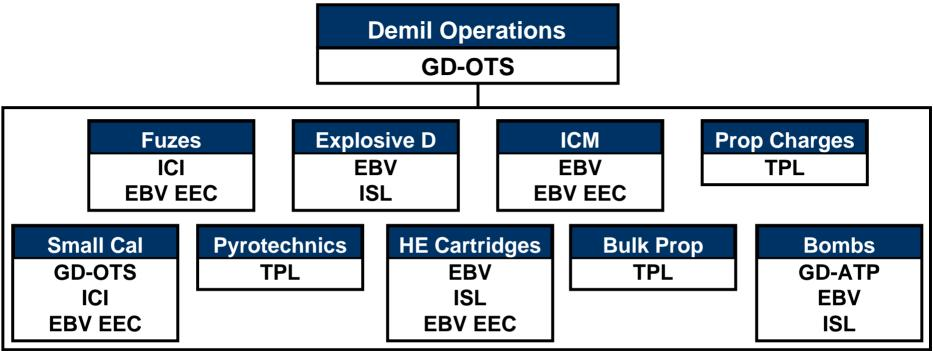








## **Demil Engineering Challenges due to External Factors**



### **Engineering Challenges**

- 9 Ammunition families with 54 different types of ammunitions
- 17 operational Demil lines at 7 different suppliers
- 6 changes of place of performance within less than four years

### Sustained safe and effective Demil Operations at all places



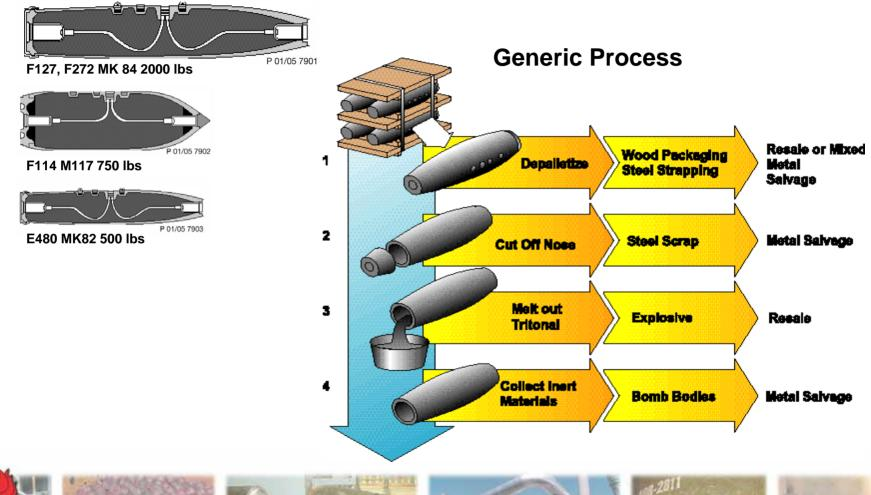






## **Demil Processing Bombs**

### **HE Bombs Family**



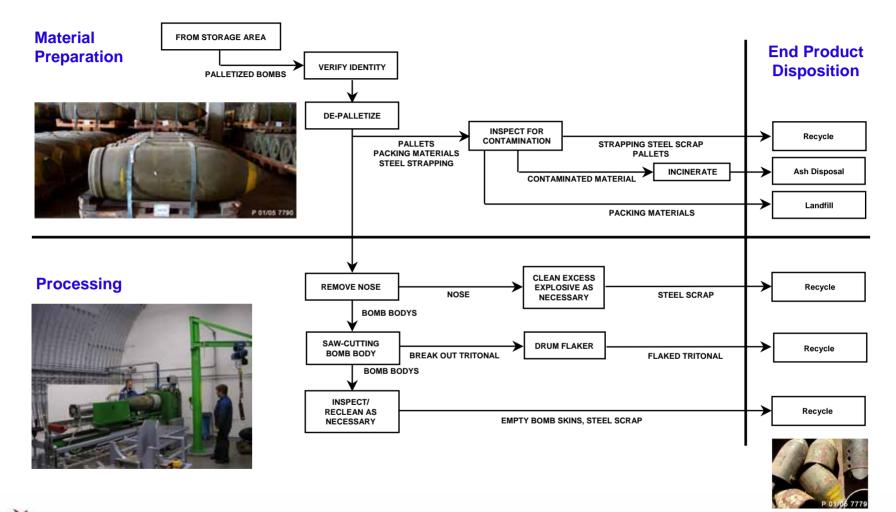








## **Typical Bomb Demil Process Lay-out**





## **Equipment Installation and Processing**



#### Bomb Saw-Cutting



#### **Sectioned Bomb**









**Removed TNL** 

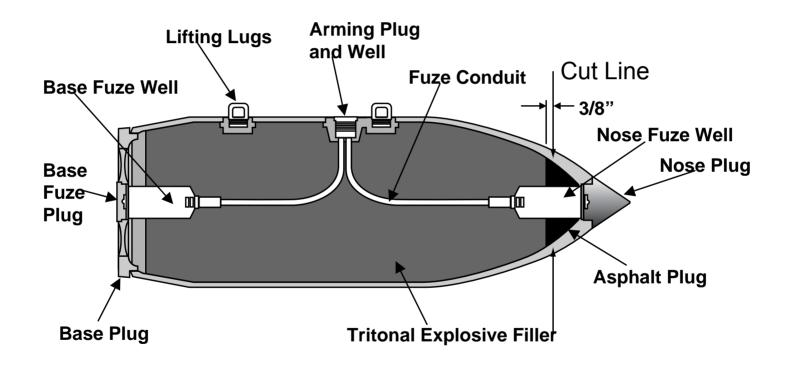


**Cut Nose Section** 

#### Section Break-out

## **Bomb Processing at GD-OTS Camden**

- Processed 8056 F114 750 lbs Bombs from 2000 to 2003
- Recovered about 3 million lbs of Tritonal and 1,100 tons of steel





## **Recovery and Recycling**



Sectioned Tritonal



**Flaked Tritonal** 



Bomb Shell for Recycling



Stored HE Ready for Reuse





## **Demil Engineering Challenge**



Received 800 1953 "Vintage" Bombs in 2001

- Non-homogeneous distribution
- No asphalt liner
- 3 "zones" of explosive material





TNL Knock out process and fracture process was not working properly

- Increase segment cuts
- > Up-graded Knock out / fracture devices



=> Process was not robust and safe enough









## **Development of 2nd Bomb Demil Line**

Successful Engineering Team Effort to establish new line:

- Evaluated Process Capabilities at supplier in Germany
- Discussed-coordinated new process approach with JMC
- Established new production line
- Shipped vintage bombs to Germany
- Tested and proved-out production
- Accomplished within 12 months



Saw cutting





#### Under water cutting









## **Development of 2nd Bomb Demil Line**





### Press-out large sections







#### Break-out small sections



## **Development of 3rd Bomb Demil Line**

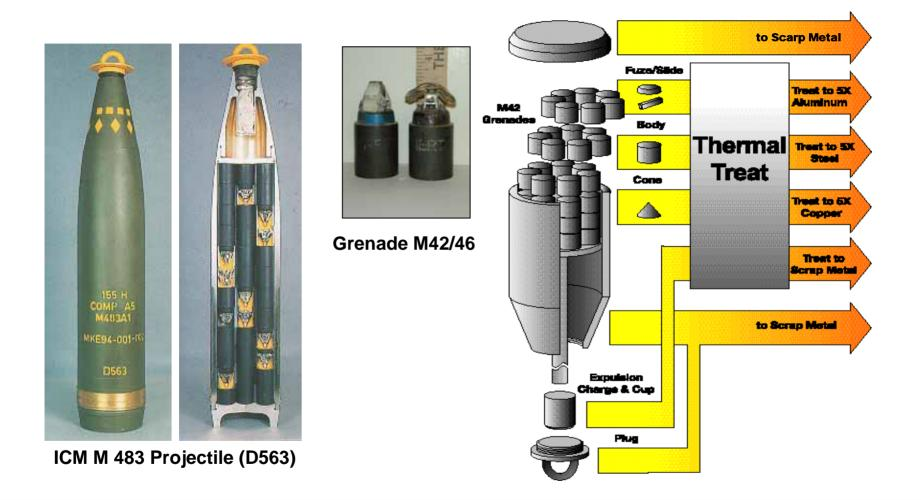
Due to financial difficulties at the 2<sup>nd</sup> supplier we had to switch again to 3<sup>rd</sup> supplier

- Evaluated Process Capabilities at 2nd supplier in Germany
- Established new Demil Plans and Production Lines
- Obtained Permits for new processes
- Engineering testing and low rate production
- → Accomplished in less than 6 months
- → Successfully completed 3916 Bombs from 2004 to 2005





## **Demil Processing ICM**





## Installation of ICM line in Germany
















## **Production Performance ICM Line**

- After installation, prove-out and start-up of the line our supplier demiled about 44,000 rounds (3.9 million grenades)
- Due to financial difficulties of the supplier the factory shut-down
- Parts of the original ICM line were used in a complete re-design and a "new" line was shipped to the US to EBV EEC








## Installation of new ICM line in U.S.









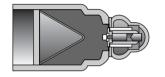
- The total redesign, manufacturing, engineering testing and prove-out was accomplished within 12 months
- The line is fully automated and runs at about 2,800 projectiles per month
- From Mar 04 to Oct 05 we demiled 44,001 projectiles with a total of 3,872,088 grenades



## **Process Safety Improvement**

 Replacing remote shearing-off the fuze slider mechanism to locking the fuze and arming mechanism with an Epoxy

Grenade M42/46









Fuze Mold – Epoxy Fill



**Fuze is Epoxy Locked** 



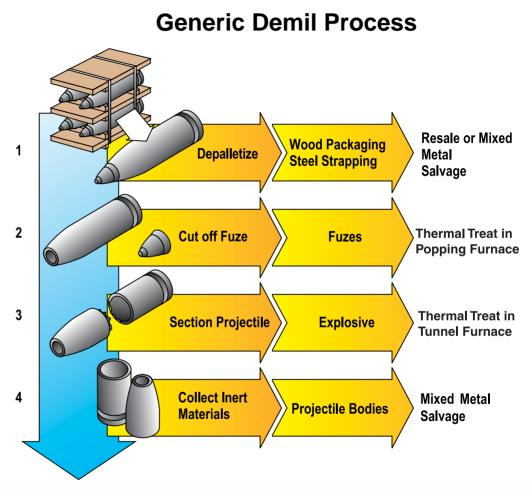






## **Demil Processing Explosive D**







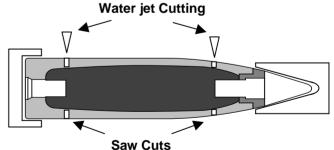
## Installation of 1<sup>st</sup> Explosive D Line





- Fuze unscrewing
- Saw-cutting and abrasive water jet cutting
- Thermal Treatment of Explosive D in Tunnel furnace
- Metal recycling
- Processed 43,204 units from Dec 99 to June 02





## Installation of 2<sup>nd</sup> Explosive D Line at ISL



Major Process Steps:

- Fuze unscrewing
- Nick-cutting
- Thermal Treatment of Explosive D in Rotary Kiln
- Processed 16,386 units from Jun 03 to Mar 05





Process Improvement: Avoiding Water/Explosive D mixture improved safety and process through-put



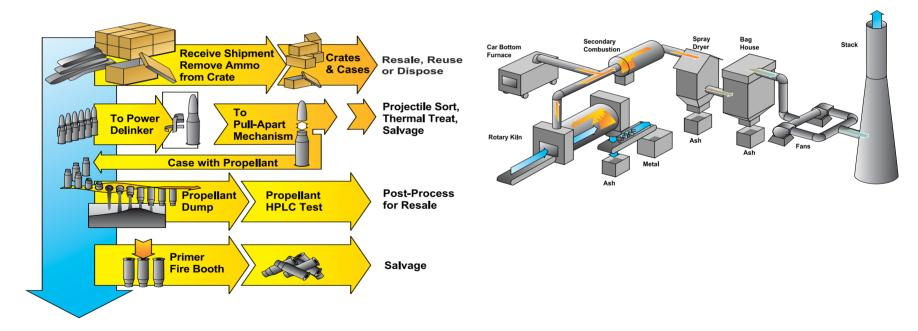






## **Process Changes Small Cal**

Necessary supplier switch with process change from pull-apart with propellant recycling to thermal treatment in rotary kiln system due to economic reasons



**Rotary Kiln Incinerator** 

Pull-apart



## **Practical Engineering Solutions**





## Propellant "Sensor"





Propellant Can Crushing



## **Deteriorated Ammunition**











## **Operational Adaptability**

- GD-OTS demiled more than 43,900 tons (13.4 million units)
- Without any explosive mishaps, injuries, facility damages or environmental violations
- No munitions items were lost or stolen.
- Adaptability in demil processes did not compromise Environmental, Health, Safety and Security







## Demil engineers will find the right solution



# **GD-OTS Demil Team**





# GENERAL DYNAMICS Ordnance and Tactical Systems

14<sup>th</sup> Global Demil Symposium May 1 – 5, 2006

# DEMILITARIZATION A "Hands On" Approach To Safety Program Management 14<sup>th</sup> Global Demil Symposium May 1 – 5, 2006

Richard B. Witiak Demil Program Safety Manager 727-578-8300 rbwitiak@GD-OTS.com

#### **GENERAL DYNAMICS**

Ordnance and Tactical Systems



## **Program Management and Prime Responsibilities**

DFARs 252.223-7002 252.223-7002 "Safety Precautions for Ammunition and Explosives"- g (2):

"The Contractor agrees to ensure that the subcontractor complies with all contract safety requirements. <u>The</u> <u>Contractor will determine the best method</u> for verifying the adequacy of the subcontractor's compliance."



> Use only Safe, Environmentally Friendly and Effective Technologies for Resource Recovery and Recycling (R<sup>3</sup>)





## **Safety Program Management Elements** Plan EBVINEEC SAFETY PERFORMANCE 2 4 Do Act **RECORDABLE INJURIES** 0 DAYS WITHOUT A 6 5 Check



- There is <u>NO</u> Substitute for Being There
- We constantly asked and answered the essential "classics"



# There is <u>NO</u> Substitute for Being There Words per Demil Plan:

- 1. Explosives D 10,886 words
- 2. Bombs 9,226 words
- 3. ICM 8,376 words
- 4. Pyro's 5,386 words
- 5. Propellant 5,374 words



# "Hands On Approach" There is <u>NO</u> Substitute for Being There Explosives D Process - 10, 886 words So.....How many words is this picture worth ?













## "Hands On Approach" Explosives D Process - 10, 886 words Our <u>Being There</u> was Planned – Productive – Effective













## **Demil Planning**

## The Best "Opportunities" for Safety start here:

- On-site pre-selection evaluations for capability to comply
- Initial site plan and facility evaluations for Quantity Distance and facility construction
- Initial storage location(s) evaluation for Quantity
   Distance
- Submission of compliant site plans
- Hazards Analysis for each operation; FMEA's - OSHA PSM - MIL-STD-882D

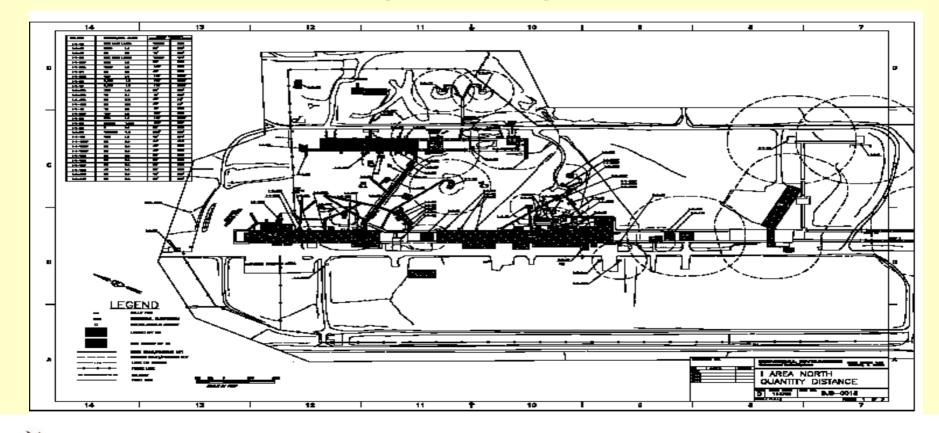
HAZARD PROBABILITY					
HAZARD					
SEVERITY	Frequent	Probable	Occasional	Remote	Improbable
Catastrophic	HIGH	HIGH	HIGH	HIGH	MEDIUM
Critical	HIGH	HIGH	HIGH	MEDIUM	LOW
Marginal	HIGH	MEDIUM	MEDIUM	LOW	LOW
Negligible	MEDIUM	LOW	LOW	LOW	LOW

Development of "Acceptable Demil Plans"



## **Demil Planning**

## The Best "Opportunities" for Safety start here: Submission of compliant site plans





# Demil "Doing"

## Plan on Doing it On-Site and Right

- We did on-site safety pre-award audits
- We did on-site safety assistance visits and audits
- We did on-site safety pre-operational reviews
- We co-coordinated our safety audits and visits with DCMA Safety whenever possible
- We visited our JMC/AFSC customers on Demil Plans and other safety and technical issues
- We never settled for "OK" in safety issues
- We always insisted on Better than or Equal to



# **Demil Checking**

## We always asked "How Well are We Doing ?

- We used "Safety by Design" as the criteria
- Engineering hazards out of processes remains our goal
- Demil Plans and procedures were the documents
- On-Site audits and assistance visits were the tools
- We always worked towards finding solutions
- We developed and maintained a cooperative approach to checking on conformance and compliance
- We stayed "Flexible" where possible but "Firm" when needed for "Safety's Sake"



## **Demil Checking** "Safety by Design"













## Demil Checking "Safety By Design, However..."















#### **Demil Checking**

#### "Flexible" where possible but "Firm" when needed for "Safety's Sake" - or – "Requirements Dictates"





DEPARTMENT OF DEFENSE

DOD 4145.26-M

## **Demil Checking**

Safety by Design, However...

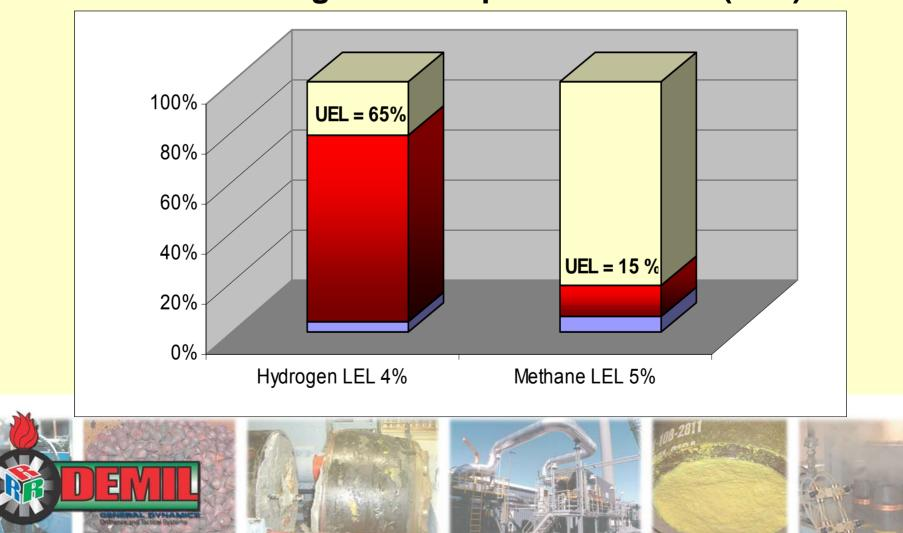
## "Tritonal and Water"

DoD 4145.26-M - 1997, at C13.2.3. "Properties of Bursting Explosives." States:

C13.2.3.... Tritonal is a mixture of TNT and aluminum powder and is more sensitive to impact than TNT. *Tritonal shall not be exposed to water*.



### Demil Checking A Quick Hazard Probability Analysis Gas Hazards for Maximum Credible Event (MCE) Considering Lower Explosives Limits (LEL)



#### **Demil Checking** "Flexible" Where Possible

My initial mental M.C.E. led me to the following conclusion- based upon my hazard analysis:

The probability of ignition of hydrogen gas while **safely** sawing bombs in a 7,000 gallon water tank is about as likely as.....

Igniting "methane gas bubbles" while lighting a good cigar in a bathtub...

Please "Do not attempt this at home"



#### **Demil Checking** "Flexible" Where Possible

#### **"The Flexible Solution"**

- DCMA Contracts Safety Compliance issue
- GD-OTS Safety Management Review options
- EBV Safety Engineers Hazard assessment data
- GD-OTS PM & Contracts Request waiver–"Flexibility"
- PCO Safety Office Reviews data and waiver request
- PCO Grants Waiver "Flexibility"



## **Actions**

- We focused on finding opportunities
- We used audit findings to identify improvement
- We worked towards making things happen together with our teammates and customer
- When we found challenges we created opportunities
- Non-conformance and non-compliance were resolved with cooperative efforts and prompt resolution
- Our goals always remained continual improvement
- We know that reports do not make things happen, they should only be used to document results



#### "Hands On" Safety Results

- More than 43,900 tons / 13.4 Million units demilitarized
- No explosive mishaps, injuries, or facility damages
- No environmental notices of violations
- No health-related injuries or illnesses
- No munition items lost or stolen









## **GD-OTS Demil Team**





#### 2006 GLOBAL DEMILITARIZATION SYMPOSIUM AND EXHIBITION

#### Update on Demil Technology Programs at General Atomics

By Jim Elliott May 3, 2006



# **Work Sponsors**

# Defense Ammunition Center, Joint Munitions Command, and Air Force at Tyndall AFB





#### **PRESENTATION TOPICS**

- Who is GA & what does GA do?
- GA's Demil Technologies is GA
   Developing?
- Supercritical Water Oxidation (SCWO)
- Hydrolysis
- FY06 and FY07 Plans
- Summary





## **GENERAL ATOMICS**

- LOCATION: San Diego, California
- FOUNDED: 1955 by General Dynamics
- STATUS: Privately held corporation
- OWNERS: Neal and Linden Blue
- BUSINESS: High technology research, design, manufacturing, and production for industry and Government in the U.S. and overseas

Very diverse company:

- Nuclear fusion & fuels
- Radar systems
- Unmanned aircraft
- Electronics
- Electromagnetic systems
- Materials development
- Space power systems



#### WWW.GA.COM





### **SURVEILLANCE & RECONNAISSANCE**

#### LONG-ENDURANCE TACTICAL SURVEILLANCE AND SUPPORT SYSTEMS



- Unmanned Air Vehicles
- Command and Control
- Defense
- Area Surveillance
- Scientific Research

#### STATE-OF-THE-ART GROUND CONTROL STATION





#### **GA's DEMILITARIZATION TECHNOLOGIES**



**Munitions** 

**Inspection Systems** 

Cryofracture and Robotics



Solid Rocket Motor Washout and Hydrolysis



**Energetics Incineration** 





CAD Hydrolysis



Supercritical Water Oxidation



**Dunnage Shredding** 



Heavy Metals Removal

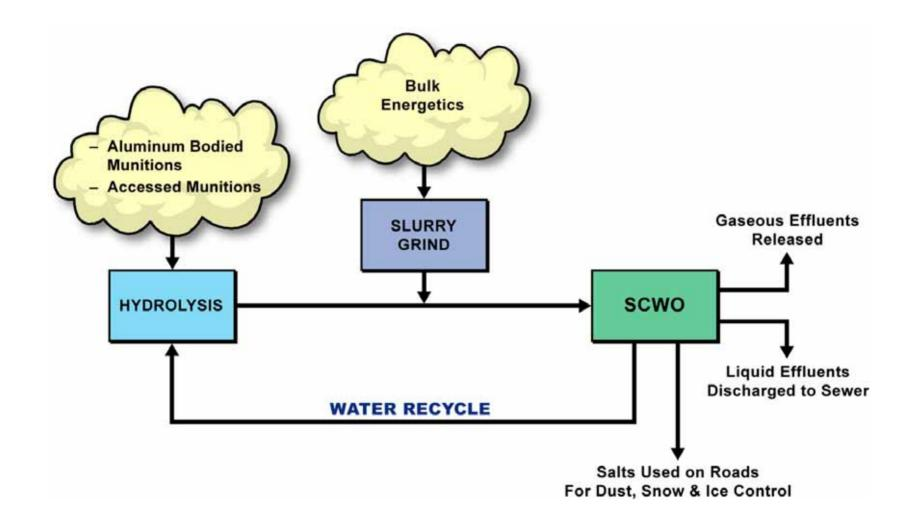


Cryocycle





#### **Demil Processing Equipment**





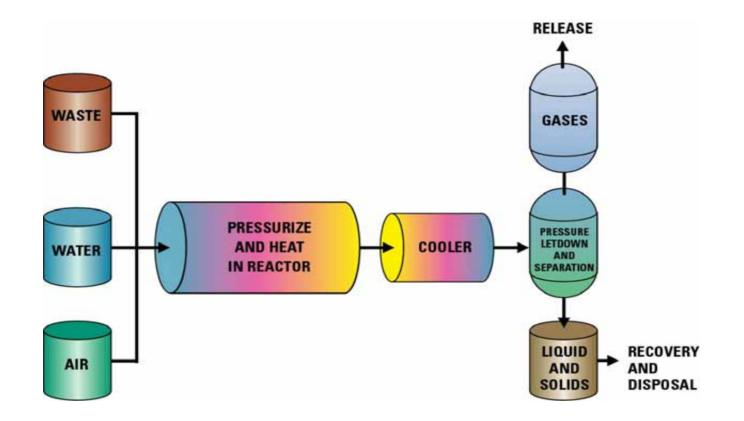


# What is Supercritical Water Oxidation (SCWO)?





#### WHAT IS SCWO?



SCWO is a safe, simple process







#### SCWO

- SCWO destroys organics with no production of NO<sub>X</sub>, SO<sub>X</sub>, dioxins, furans or greenhouse gasses.
- Wastes are mixed with water and oxidized at 3400 psi and 1200F
- Suitable for pumpable organics including slurry mixtures of solid wastes
- Gaseous effluents dischargable to the air
- Liquid effluents dischargable to the sewer





Environmentally friendly waste processing technology





#### **ADVANTAGES OF SCWO**

- SCWO oxidizes organic wastes
  - Oxidation of a combustible material at temperatures and pressures above the critical point of water, 374°C and 22.1 MPa (3200 psi)
  - Complete oxidation to CO<sub>2</sub>, H<sub>2</sub>O, and inorganic acids (or salts) for most organic feeds
  - No acid gases, dioxins, furans, or particulates discharge
  - Minimal Gas Discharge Low NO<sub>X</sub>, SO<sub>X</sub>, CO, and TOC
  - Destruction of organic wastes occurs very quickly
- Process stability
  - Fully automated, easy & safe operation

Ultra clean, environmentally friendly waste processing technology





#### **SCWO DEMIL APPLICATIONS**

- Hydrolysates
- Slurried Energetics (explosives and propellants)
- Dunnage
- Energetics processing waste streams
- Hazardous wastes

**Destroys pumpable wastes** 

M-249(1) 4-16-01





#### **MATERIALS PROCESSED**

- Propellants
  - CYH, M28, UDMH
- Explosives
  - Tetrytol, Tetryl, TNT, Comp B, RDX, HMX, NG, NC
- Dunnage
  - Wood pallets
  - Plastic DPE suits, butyl rubber gloves/boots, carbon
- Hazardous Wastes
  - VX, GB and HD chemical agent hydrolysates and surrogates
  - Navy wastes, including paints, motor oils, hydraulic fluids, grey water, black water, photographic solutions, TCA, PCTFE, glycol, MoS2
  - Pink water, red water and PCB sludges
- Other Wastes
  - Municipal sewage sludges (primary and secondary)
  - Fluorinated organics

M-249(2) 5-8-02

#### Total test time exceeds 18,000 hours





### **History of SCWO**

- SCWO technology issues resolved in the 1990's
- Cost & reliability became impediments to operational demil & commercial applications
- iSCWO developed to resolved cost & operational reliability issues
- iSCWOs now penetrating market for selected demil & commercial applications
- 1<sup>st</sup> iSCWO undergoing operational tests







### GA INDUSTRIAL SCWO (i-SCWO)

#### Objectives

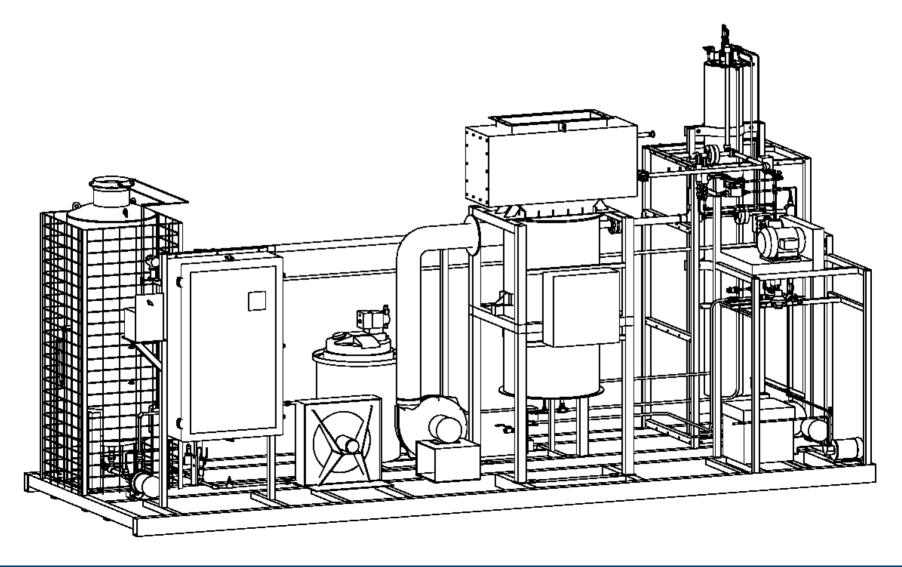
- Simplified design targeted at specific applications
- Low capital cost
- Easy & quick fabrication
- Robust, reliable & industrial hardened
- Easy shipment & installation
- Small foot print
- Readily permitted
- Suitable for 7/24 operation
- Compatible with future energy conversion, HMRS or special feed prep modules
- Low risk

10 ton/day liquid waste processing unit





#### **Conceptual iSCWO Skid Equipment Layout**







#### **iSCWO EQUIPMENT LAYOUT**







# Hydrolysis

# Hydrolysis Production Prototype Plant (HPPP) Located at Tooele Army Depot





#### Status

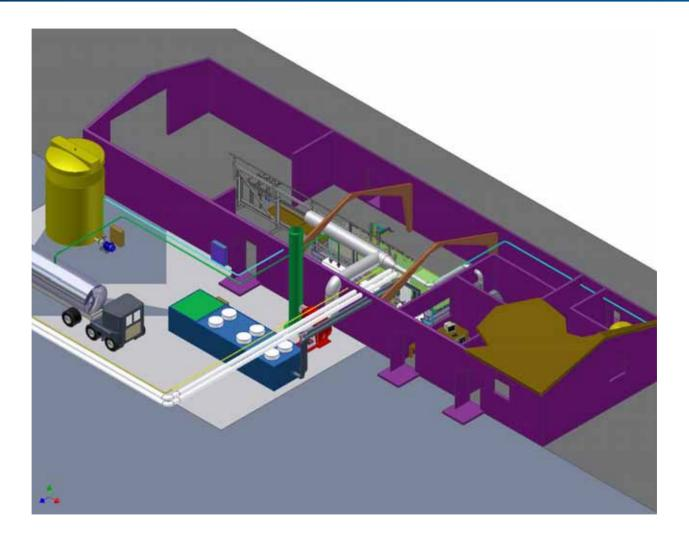
- Designed for demil of aluminum bodied CADs
- Design processing rate = ~2 tons/day
- Design & construction complete
- Checkout & systemization complete
- Optimization testing in progress
- Permitting in progress

Over 360,000 CADs Demil'd





#### CAD HPPP FACILITY







#### CAD HPPP EQUIPMENT PAD







#### **UTILITY BUILDING EQUIPMENT**



#### Back-up Generator

Steam Boiler



Air Compressor







#### MAIN HYDROLYSIS LINE EQUIPMENT













#### MAIN HYDROLYSIS LINE EQUIPMENT







#### MAIN HYDROLYSIS LINE EQUIPMENT









#### **BEAKER TEST AREA AND CONTROL ROOM**









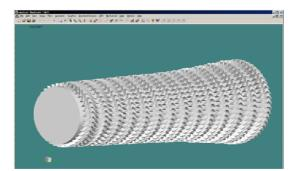
#### FY06 & FY07 Plans

- Support CADs HPPP operations
- Support ROK SCWO shipment, installation & operations
- Design & build iSCWO unit for TEAD
- Design & build iSCWO unit for BGAD
- Continue SCWO energy recovery work
- Continue hydrolysis application engineering





Hydrolysis



**Energy Recovery** 





#### Current Technology Transition Projects

- ROK SCWO 1.2 gpm SCWO unit for Korean DEFAC facility
- TEAD CADs Hydrolysis Facility
- TEAD 2gpm iSCWO facility
- BGAD 10 gpm iSCWO

#### Technology Transition Projects Planned

- Hydrolysis & Slurry Grind system for BGAD
- Slurry Grind System for TEAD
- 10 gpm SCWO for CAAA
- 10 gpm SCWO & slurry Grind System for LMC
- Larger iSCWOs & slurry grind systems also being considered for TEAD, Hawthorne and other Ammo plants





2006 Global Demilitarization Symposium & Exhibition

## Treatment Technologies for Perchlorate-Containing Effluents

**Edward N. Coppola** 

Applied Research Associates, Inc. 430 West 5th Street, Suite 700 Panama City, FL 32401 (850) 914-3188 ecoppola@ara.com

May 3, 2006





## **Overview**

- Perchlorate Background
- Biodegradation of High-Strength Effluents
  - Commercial wastewater treatment systems
  - Treatment of brine from ion exchange resin regeneration
- Ion Exchange of High-Strength Effluents
  - Non-regenerable, single-use
  - New, regenerable technology

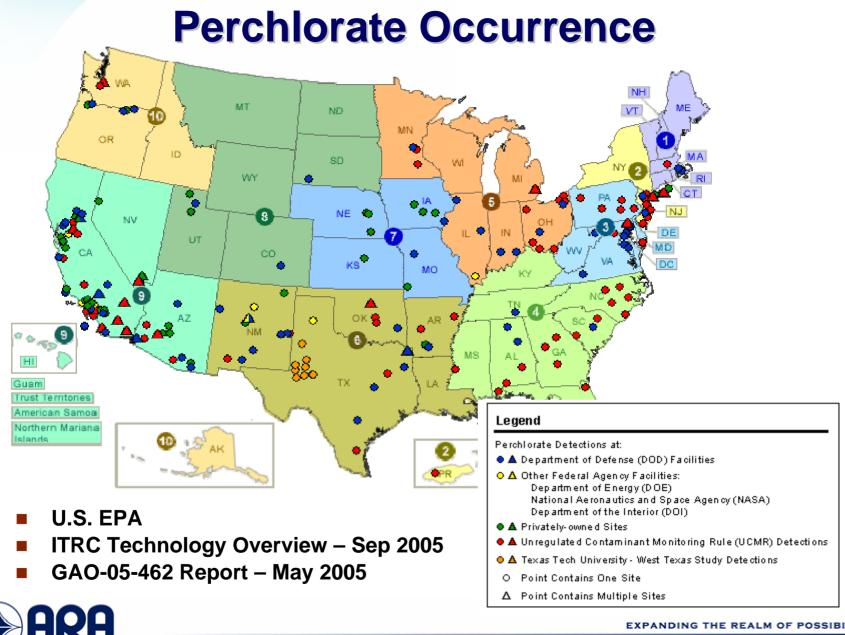


#### **Perchlorate Use**

- Oxidizer in Solid Fuel Rockets
  - 12 strategic & 40 tactical motors
- Oxidizer in Explosives and Fireworks
- Ordnance & Insensitive Munitions
  - Over 250 items
- Gunpowder, Flares, Air Bags
- Found as a Contaminant in:
  - Sodium chlorate-based herbicides
  - Fertilizers and nitrates (imported from Chile)
- Naturally Occurring in U.S.







## **Perchlorate Guidance**

#### Reference Dose (RfD) Established by EPA

- January 26, 2006 U.S. EPA Memorandum to Regional Administrators
- 0.0007 milligram/kilogram-day (mg/kg-day)
- Drinking Water Equivalent Level: 24.5 parts-per-billion
- DoD Guidance Letter Issued January 26, 2006
  - Established 24 ppb as the "Level of Concern"
  - "DoD will comply with applicable state or federal standards whichever is more stringent"
  - Environmental Quality Status Class I under DoDI 4715.6
- Current State Health-Based Goals 1 to 14 ppb
- Impact of RfD on Services and Cleanup Goals TBD

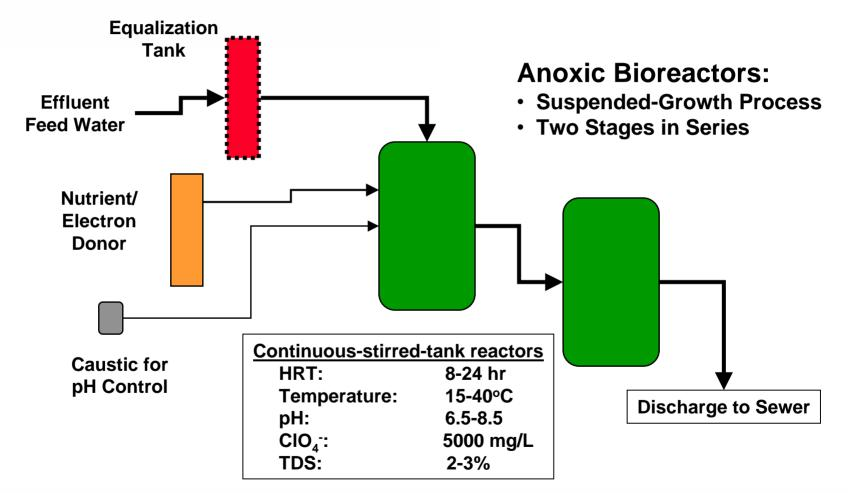


## **Biodegradation of Perchlorate-Contaminated Wastewater**

- Effective for High Concentrations
  - Up to 5000 mg/L or saturated solutions (with dilution)
- Effective for High TDS Effluents
  - From 2-3% salt to over 7% for membrane systems
- Simultaneous Reduction of Co-Contaminants
  - Nitrate, nitrate esters, nitroaromatics, nitramines
  - Heavy metals
- Treated Water can be Discharged to Sewer
- Mature, Robust, Inexpensive Technology
- Demonstrated Track Record



#### The ARA Biodegradation Process for Effluents Containing Perchlorate





## **ARA System at ATK Thiokol**

- 1996-97 Production Prototype
  - AF Research Lab, Tyndall AFB
  - Sponsored by ESTCP & JOCG
- Dec 1997 Inoculation and Start-up
  - First operational CIO<sub>4</sub><sup>-</sup> process
  - Continuous operation thru present
- March 1999 Optimization Project
  - Reduced nutrient costs >90%
  - Desugared molasses
- **2001-2002 Modification Project** 
  - Simultaneously treats 3 effluents
  - Up to 8000 lb/month perchlorate







## Performance of System at ATK Thiokol

- Treats ~1M Gallons of Wastewater per Year
- Destruction Rates During Last 12 Months
  - Perchlorate: average 1500 lb/mo maximum 4000 lb/mo
  - Nitrate: average 1500 lb/mo maximum 6000 lb/mo
- Cost Savings ~\$2M per Year
- Effluent Biodegradation is an Enabling Technology for Perchlorate and Rocket Motor Case Recovery and Reuse
  - Minuteman remanufacture 700, 1<sup>st</sup> and 2<sup>nd</sup> stage motors
    - Reused cases valued at ~\$2M per set
    - > Credit for recovered ammonium perchlorate ~\$15K/mo.
  - Space Shuttle RSRM production and case reclamation
  - Delta Strap-on Solid Rocket motor (SSRM) production
- Supports Energetic Material Development and Production
  - CL20, TTB, PAX, decoy flares, nitration processes



### 2<sup>nd</sup> Generation Biodegradation System for Effluents Containing Perchlorate

- Hodgdon Powder Company Pyrodex Plant
  - Near Herington, Kansas
- Effluent from Gunpowder Manufacturing
  - Perchlorate >3000 mg/L
  - Nitrate >2000 mg/L
- ~3 gpm Treatment Rate
- Inoculated 27 April 03
- Discharge to POTW
  - KDHE Permit <100 ppb
- Additional Effluents
  - Laundry wash water
  - Storm drain water





### **Wastewater Holding Ponds**





### **Two-Stage Bioreactor**





## **Performance of the Pyrodex Plant**

- Over 120 Effluent Tanks Filled, Tested, and Discharged
  - All below discharge limit (100 ppb) and EPA-314 MDL (~20 ppb)
  - Over 2.5 million gallons of wastewater treated
- Kansas Dept. of Health and Environment (KDHE) Reduced Sampling and Analysis Requirement to Every Fourth Tank
- Won Kansas Water Environment Association (KWEA) Award
  - Industrial Wastewater Pretreatment Category
- Lessons Learned
  - Maintain feed under aerobic environment
  - Aerate samples to eliminate false positive IC analyses





## **Biodegradation of Ion Exchange Brine**

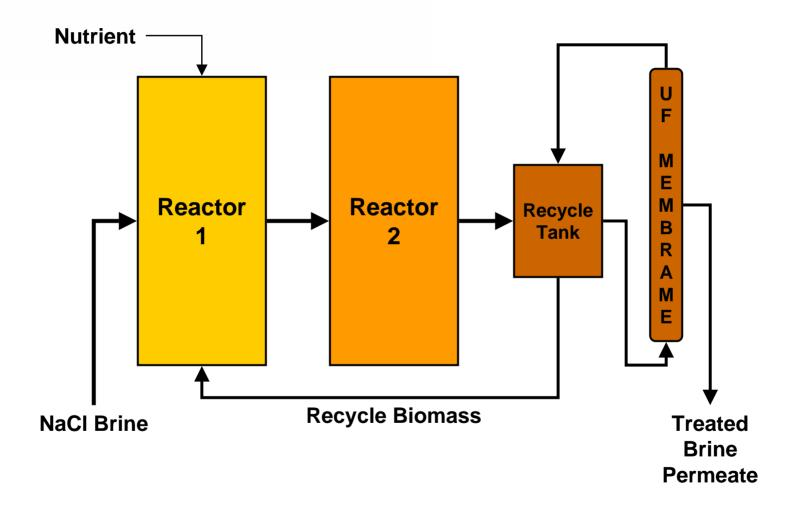
- Regeneration of Strong Base Ion Exchange Resins using Salt (NaCl)
  - Generates large quantities of brine effluent (~1% or more)
  - Brine effluent is difficult and expensive to treat

High TDS is a Major Challenge for Biodegradation

- Biodegradation at high TDS (6-9%) permits reuse
- Dilution of spent brine to 2-3% TDS facilitates biodegradation but limits reuse potential
- Membrane bioreactor (MBR) process was developed to demonstrate brine treatment and reuse



## **Membrane Bioreactor Concept**





### **MBR Field Demonstration System**



**Pilot Membrane** 



**Pilot Reactors and Membrane** 



## **Brine Treatment and Reuse Demo**

- Real-Time Integrated Demo
- 80% to 90% of Brine was Treated and Reused
- Feed Brine: 6% to 8% TDS
- Two Nutrients Evaluated
  - Acetate and corn syrup
- Complete Nitrate Reduction
- Perchlorate Reduced from ~2500 ppb to < 300 ppb</li>
- Treated Brine was Effective for Regenerating IX Resin
  - No detrimental effects from residual organics
  - No disinfection byproducts



Integrated MBR Brine Treatment and ISEP Ion Exchange Demonstration at Water Utility in Southern California



## Ion Exchange for Wastewater Treatment

#### Effective for Concentrated Effluents

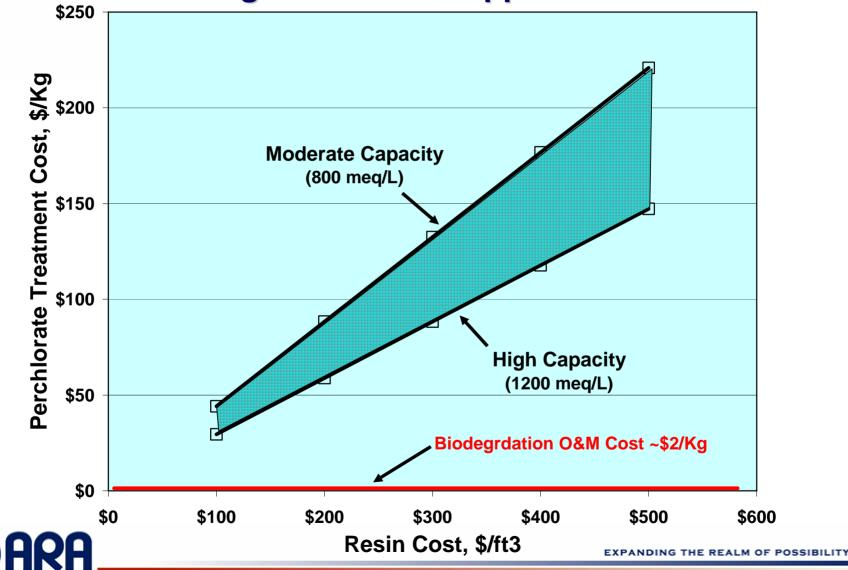
- Process wastewater
- Ion exchange brine, RO rejectate
- Treatment Capacity is a Function of Concentration
  - Performance affected by other anions
  - Most efficient for low flow rate applications

#### Single-Use Approach

- Demonstrated technology
- Resin and perchlorate destroyed by incineration
- Expensive resin replacement and disposal
- Little or no capital expenditure may be required



#### Ion Exchange Cost for High Concentration Effluents Single-Use Resin Approach



## **Regenerable Ion Exchange Technology**

- Brine Regenerable Strong Base Anion (SBA) Resin
  - Generates ≥ 1% perchlorate-contaminated salt brine
- Ferric Chloride Regenerable SBA Process (ORNL)
  - Concentrated HCI and ferric chloride solutions
- ARA & The Purolite Company Developed a Weak Base Anion (WBA) Resin Process (Patent Pending)
  - Ion exchange & regeneration pH dependent
  - Reduces spent regenerating solution to as little as 0.02%
  - Effluent is safely handled and easily treated
    - Scavenger process for low concentration applications
    - > Biodegradation for high concentration applications



## **Weak Base Anion Resin Chemistry**

WBA resin in free-base form  $(R-NH_2)$  is ionized  $(R-NH_3^+)$  by protonating with acid  $(H^+)$ :

#### $R-NH_2 + H^+ \rightarrow R-NH_3^+$

Protonated resin removes anions (A<sup>-</sup>) from aqueous streams:

#### $R-NH_3^+ + A^- \rightarrow R-NH_3-A$

Spent resin (R-NH<sub>3</sub>-A) is regenerated by neutralizing with caustic (NaOH), which liberates anions and returns resin to the free-base form:

 $R-NH_3-A + Na^+OH^- \rightarrow R-NH_2 + HOH + Na^+A^-$ 



## **Pilot Demonstration - Redstone Arsenal**

- ESTCP Sponsored
- 6-inch Groundwater Extraction Well
- Perchlorate: 1500–2200 ppb
- Bicarbonate: 150 ppm
- Nitrate: 4 ppm
- Sulfate: 3 ppm
- Chloride: 4 ppm
- **TCE: 3100 ppb**







## **Pilot System Design & Operation**

- Conventional Lead-Lag Configuration
- Integrated Pre- and Post-Treatment
- 24 hr/day 7 Day/Week Operation
- 2-inch Diameter Ion Exchange Columns
- Macroporous Polystyrene Divinylbenzene
   WBA Resin (Purolite D-4170)
  - 36-inch bed depth
- 12 to 24 BV/hr Treatment Rate
  - 1.5 3 gpm/ft<sup>3</sup>
- Regeneration & Residuals
   Treatment Conducted Off Site





## **Benefits of WBA Resin Process**

#### More Efficient than Brine Regeneration

- Low volume of effluent
- "Zero discharge" potential
- Perchlorate-Selective
  - Perchlorate removal to less than method detection limit
  - High capacity compared to brine-regenerable processes
- Effective Wastewater Treatment Process
  - Feasibility tests conducted on several wastewaters
  - Effective from ppb to 1000s of ppm perchlorate
  - Effective in presence of high anion concentration
    - > 100s to 1000s of ppm  $NO_3^{-1}$ ,  $SO_4^{-2}$ , and  $CI^{-1}$
- Low O&M Cost



## **Drinking Water Demonstration**

- Success of Redstone Demonstration Led to Follow-on Demo Sponsored by ESTCP
- Field Test Scheduled to Begin May 2006
  - Fontana, California
  - Test duration ≥20 weeks
  - Multiple, on-site regenerations
  - Zero-discharge SBA resin scavenging
  - High treatment rate: ≥3 gpm/ft<sup>3</sup>
  - Obtain data necessary to acquire regulatory approval



## Summary

Biodegradation of Perchlorate-Containing Effluents

- Robust, mature in commercial operation since 1997
- Treatment of co-contaminants has been demonstrated
  - Nitrate, nitramines, nitrate esters, nitroaromatics
  - Effluents from insensitive munitions production
- Treatment of ion exchange brine has been demonstrated
- Ion Exchange for Perchlorate-Containing Effluents
  - Single-use processes in commercial operation
- Regenerable WBA Resin Technology Improves Economics for High-Concentration Effluents
- Optimal Technology Application is Site Specific





#### Dynasafe Confined Detonation Chambers - A New Tool for High Production Rate, Environmentally Sound, Low Cost Demil

Global Demil Symposium Indiana Convention Center Indianapolis May 1-4 2006

UXB International 1715 Pratt Dr Blacksburg, VA 24060 Phone: (540) 443-3746 © UXB International Inc All rights reserved

## Presentation Overview

- I. Introduction
- II. Static Detonation Chambers general technology description
- **III.** Application to munitions destruction
- **IV.** Operating and performance considerations
- V. Conclusion

## Introduction

- Typical Challenges of Munitions Destruction
  - Storage & transportation
  - Disassembly of components (*Fuzes, main charge, boosters, etc.*)
  - Irreversible destruction of components
  - Treatment of waste streams
     (Scrap Metal, off-gas, secondary wastes, etc.)
  - Unknowns???

# Preferred Approach for Destruction of Munitions

- Absolute minimum disassembly & manual handling
- Off-gas air quality should exceed US and EU air emission standards
- Recovered scrap metal should exceed US 5X standard

# Dynasafe Confined Detonation Chambers

- An emerging technology for destruction of munitions (Chemical or conventional), bulk explosives, and explosive contaminated items.
- These chambers are production oriented pieces of process equipment-proven in the field
- Handling of munitions/explosives kept to an absolute minimum for safety and high production
- True 5X scrap results (>1000F and more than 15 min)

# Principle of operation

- Heated armored retort (550-600 C, 1000-1100 F)
- Semi-continuous process
  - Munitions fed continuously to retort
  - Explosives in munitions heat up, cook off (pyrolysis)
  - Gasses removed for treatment
  - Scrap remains in retort
    - Feed is stopped and scrap removed when retort full

# General description

- Retort (detonation chamber)
  - High temperature stainless steel
  - Double walled for safety
    - Each wall capable of 100% containment
    - Each wall over designed for long life
    - Replaceable if needed
      - None have required replacement to date

## SDC Models

#### **SDC 2000**

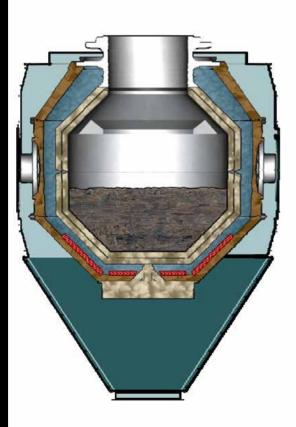




**SDC 1200** 

#### Not shown, SDC 800, SDC 400

## Cutaway view of Destruction Chamber (SDC 2000)





Outer chamber with heat insulation



Inner chamber



Electrical heating elements



## Feed System

### • For all models of SDC


- Interlocked and sealed blast doors (3)
  - prevent escape of gasses, fragments noise
  - Never allows interior of unit to be open to outside
  - Each can contain full rated detonation
- Feed chambers (2)
  - Sealed by blast doors
  - Can contain full rated detonation
  - Cooling systems prevent premature initiation



- Completely automatic
  - Computer/PLC controlled
  - Operator can override to stop at any time
  - Remote feeding operation (unattended)
  - Sensors provide stop in case of problems
  - Interlocked with other systems for safety

# Feed system SDC 2000









# Scrap handling

- When retort is full, feed is stopped and unit uncoupled from feed system after wait period
  - Retort is rotated 180 degrees
  - Scrap is dumped into scrap bins
  - Some scrap is retained to support next cycle
  - Scrap allowed to cool before removal from bins
  - Dust is captured by dust collection system

# Scrap Bin Enclosure SDC 2000



### Gas treatment system

- Treatment system components for SDCs varies depending on:
  - Size and throughput required
  - Host country emissions limits
  - Anticipated feed (Chlorine, heavy metals, WP)

### Minimum gas treatment components

- Equalization tanks
- Secondary combustor
- Quench
- Scrubber(s)
- ID fan
- Stack

# Gas treatment system SDC 2000



## On line instrumentation for emissions control

- Temperature
- Moisture
- O<sub>2</sub>
- Dust
- HCL/HF
- SOx
- NOx
- CO/CO<sub>2</sub>
- TOC
- Flow



# Control System



## SDC Installations Worldwide

- **Bofors LIAB AB, Sweden.** SDC400, delivered in 1997 for destruction of detonators for anti personal mines.
- FAEX, Spain. SDC1200, delivered in 1997 used for destruction of large amounts of different munitions
- Swedish Defense Material Administration, FMV, Sweden. SDC800, delivered in January 1999.
- Sumitomo Corporation Europe Plc, UK for Hokkaido NOF Corporation, Japan. SDC1200, was delivered in May, 2000.
- Technip/Germany IDD/Portugal. SDC1200, delivered in November, 2000.
- NKK/Japan. SDC1200, for project "Destruction of abandoned chemical weapons".
- UXB International, USA: SDC1200 for destruction of munitions, 2002
- **UXB International, USA:** SDC2000 is in operation for all type of munitions, 2003.
- **GEKA Munster, Germany:** SDC2000 for the destruction of old chemical munitions, 2005.

### Actual Production rate experience

SI.	DESCRIPTION	ACTUAL		ACTUAL	CALCULATED	
No.	OF REJECTED	QUANTITY	DEMIL	SHIFTS	PLANT CAPACITY	
	AMMUNITION/	DESTROYED	PROCESS	REQUIRED	UNITS /SHIFT	
	EXPLOSIVE				(10-HOUR SHIFT)	
1	Cap Precussion	74,175	DIRECT FEED	0.1	741750	
	Booster Cup	26,900	DIRECT FEED	2.7	9963	
-	Detonator	16,415	DIRECT FEED	2.1	7817	
4	Cartg. 20mm HE	54,496	DIRECT FEED	7	7785	
	Cartg. 30mm HE	30,005	DIRECT FEED	5.5	5455	
	30mm HE	7,154	DIRECT FEED	1.8	3974	
	Cord Detonating, Meters	200	DIRECT FEED	0.1	2000	
	Cartg. 40mm	19,809	DIRECT FEED	10	1981	
-	Electric Fuze	180	DIRECT FEED	0.1	1800	
	Mine M-3 (A/P)	2,316	DIRECT FEED	1.5	1544	
	Hand Grenade MK-2	3,952	DIRECT FEED	3	1317	
	Mine M-14	2,731	DIRECT FEED	3.5	780	
	Flare Trip Wire	1,200	DIRECT FEED	2.5	480	
	Mortar, 60 HE	1,995	DIRECT FEED	4.5	443	
	Cartg. 57mm Recoilless	4,795	DIRECT FEED	11.8	406	
	Cartg. 75mm Recoilless	32,149	DIRECT FEED	95	338	
	Cartg. 105mm HE	5,647	CUT / FEED	18.5	305	
	Mortar, 81 HE	293	DIRECT FEED	1	293	
	Cartg. 106mm Recoilless HEAT	18,948	CUT / FEED	65	292	
-	FUZED MINE AT 1B ND	14,106	CUT / FEED	50	282	
	Mine M-2 (A/T)	924	DIRECT FEED	3.5	264	
	Rifle Grenade 73 mm HEAT	9,147	CUT / FEED	35	261	
	68mm Rocket Warhead	741	DIRECT FEED	2.9	256	
	Mortar, 4.2" HE	1,654	CUT / FEED	7.5	221	
	Cartg. 100mm HE	871	CUT / FEED	4	218	
	Cartg. 76mm HE	90	CUT / FEED	0.5	180	
	Proj. 75mm WP	5,145	DIRECT FEED	35	147	
	Mortar 60 WP	825	DIRECT FEED	7	118	
	Proj. 155 HE	874	CUT / FEED	9.2	95	
	Mortar 81 WP	276	DIRECT FEED	4	69	
-	Mortar 81 Illum.	475	DIRECT FEED	7	68	
	Proj. 105 WP	1,291	DIRECT FEED	22	59	
	Proj. 155 Illum.	1,305	DIRECT FEED	26	50	
	Mortar 4.2" WP	841	DIRECT FEED	19	44	
35	Proj. 155 WP	990	DIRECT FEED	65	15	

## **Production Demil**

- Most munitions deflagrate rather than detonate
  - Fewer and lower velocity fragments
- Some munition types always detonate
- Fuzed munitions usually detonate

## SDC chamber wear over time

- SDC design has large wear allowance built in
- Retained scrap bed absorbs much of explosion energy
- Variable scrap bed level distributes wear over inside of chamber
  - Eliminates high wear areas
- Measurements to date show no to very little wear even after 2,000,000 lbs munitions processed
- No SDC chamber has ever needed replacement

## Inside of chamber after ~2,000,000 lbs munitions processed

 Very little wear



## Maintenance requirements

- Low maintenance.
  - SDC unit requires occasional gasket or sensor replacement
  - Gas treatment system requires sensors and pump seals
    - Gas treatment system more maintenance intensive if WP is being processed
- 84% availability experience (UXB)

# Scrap is at a 5X condition



## Latest SDC Installation

- SDC 2000 in Munster Germany
  - Designed for recovered chemical munitions (WWI and WWII)
  - Has completed commissioning and plant turnover to client (GEKA)
  - Over 1000 chemical rounds processed as of 06 April 2006 with no problems
  - Open for tours, CWD 2006 Conference, 15-18 May 2006, LÜNEBURG, GERMANY

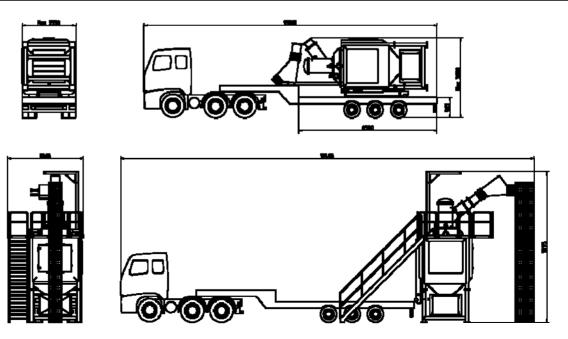
## **GEKA** Installation





## New design for Mobile unit

- Based on SDC 1200
- Truck mounted
- Can be configured for Chemical Ops



## Conclusions

- Static Detonation Chamber is a production oriented piece of process equipment
  - Low maintenance, long life, economical
  - Little to no munitions preparation
  - True 5X scrap from process
  - Meets emissions requirements



**Energetic Materials** Testing Instruments **\*** Technologies **\*** Expert Services

### **KVG-16 INDUSTRIAL DETONATION CHAMBER FOR DISPOSAL OF PYROTECHNIC MUNITIONS**

#### Dr. Marcel Hanus, Dr. Miloslav Krupka

#### 14<sup>th</sup> Global Demilitarization Symposium, Indianapolis, 1 – 4 May 2006



OZM Research, Nadrazni 266, 538 62 Hrochuv Tynec, Czech Republic Tel: +420 608 746 932, Fax: +420 469 692 882, E-mail: <u>hanus@ozm.cz</u>, http://<u>www.ozm.cz</u>

### **INDUSTRIAL DETONATION CHAMBERS**

- Automated remote-controlled machinery designed to withstand repeated detonations (up to 16 kg TNT) as part of a manufacturing process
- Heavy steel structural parts capable to absorb and dissipate detonation shock wave, explosion heat and accelerated fragments and to steadily release stabilized post-explosion gases to the off-gas treatment
- Manufactured since 1960s by Design and Technology Branch of Lavrentyev Institute of Hydrodynamics, Russian Academy of Sciences -Siberian Division, Novosibirsk
- Industrially applied for explosive forming of metals (hardening, welding, pressing, cutting) in continuous operation mode with short working cycle









### **EXPERIENCED FEATURES**

#### High operational safety

- Multiple independent blocking mechanisms against premature firing
- Programmed control panel controlling the proper working sequence
- Operated from a separate room
- Very low noise and vibration emissions even inside buildings
- All contacts of operators with moving parts, high voltage or pressurized fluids eliminated.
- Excellent safety record in more than 40 years of industrial use
- **Excellent service life** (10<sup>4</sup> 10<sup>5</sup> detonations)
- Low investment costs (\$100,000s)
- Low operating costs (very limited maintenance or repairs)
- Cost-effective off-gas treatment due to minimum volume of concentrated and cold post-explosion gases for treatment

#### Short working cycle – high productivity



### PARTNERSHIP IN INDUSTRIAL DETONATION CHAMBERS

- Design and Technology Branch of Lavrentyev Institute of Hydrodynamics, Russian Academy of Sciences - Siberian Division, Novosibirsk
  - Manufacturing industrial detonation chambers for >40 years
  - Leading Russian scientific base for confined explosion effects, high-pressure physics, hydrodynamics, explosive metal-forming
  - Bodies of the detonation chambers and their hydraulic cylinders

#### OZM Research, Czech Republic

- Czech leading manufacturer of testing instruments for explosives
- Supply of EU-certified hydraulic and electrical systems for the detonation chambers
- Programmable control panel with firing circuit
- CE marking according to EU regulations
- Know-how for environmentally safe ammunition disposal
- Marketing and sale of the detonation chambers outside Russia







### **TYPES OF DETONATION CHAMBERS**

#### VERTICAL

KV-0.2 (0.2 kg TNT)
 KV-2 (2 kg TNT)
 KV-5 (5 kg TNT)

#### HORIZONTAL

- RADUGA (2.6 kg TNT)
   KVG-8 (8 kg TNT)
   KVC 16 (16 kg TNT)
- KVG-16 (16 kg TNT)


#### SPECIAL PURPOSE

- BP-2 (2 kg TNT)
   ALFA-2 (2 kg TNT)
   ALFA-7 (7 kg TNT)
   DP D L ab Turaca
- R&D Lab Types
   (0.1 2 kg TM
  - (0.1 2 kg TNT)













### **KV-2 FOR AMMUNITION DISPOSAL**

- Experience with application of three KV-2 (2 kg TNT) vertical chambers for ammunition disposal in the Czech Republic
  - First KV-2 operated by VTUVM Slavicin since 2002
  - Second KV-2 installed there in 3/2006 for parallel use
  - Third KV-2 to be installed in Zeveta Ammunition Bojkovice in 6/2006

#### Disposal of non-recyclable ammunition elements

- Detonators (2,000 5,000 a shot)
- Primers (500 2,000 a shot)
- Mid.cal.fuzes (100 500 a shot)
- Artillery fuzes (50 100 a shot)
- Mid.cal.projectiles (50 200 a shot)
- Bulk explosives, propellants and pyrotechnics (2 kg TNT)
- 1 operator for a shift, working cycle: 20 min

#### 4-step off-gas treatment

- cyclone, particle filter, alkaline scrubber, adsorbers
- >99.999 % Pb/Sb, 99.99 % Hg and solids, 99 % SO<sub>2</sub>









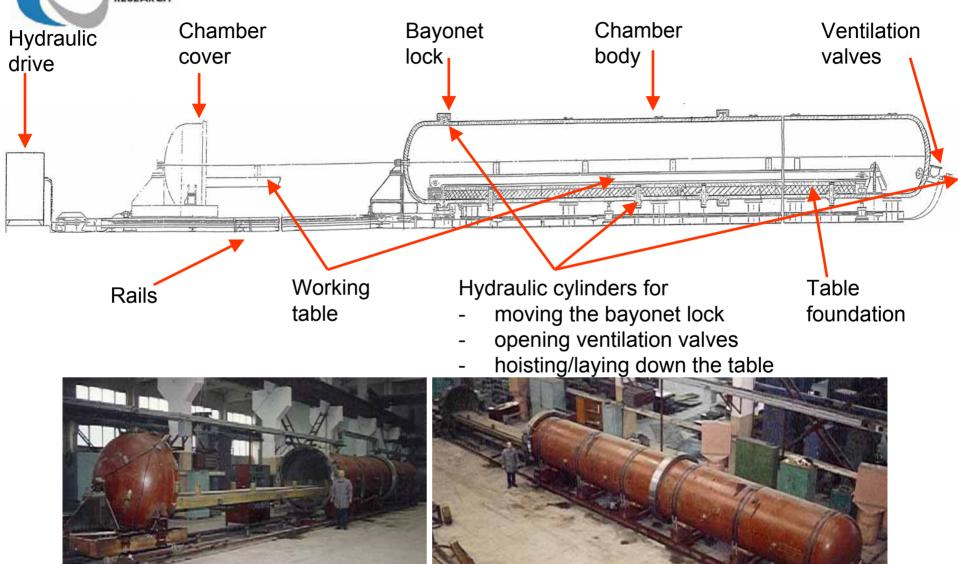
RADUGA

#### KVG-8

#### **KVG-16**

Туре	RADUGA	KVG-8	KVG-16	
Max. charge weight	2.6 kg TNT	8 kg TNT	16 kg TNT	
Max. linear charge weight	1.3 kg/m TNT	2 kg/m TNT	2 kg/m TNT	
Working table dimen. [mm]	2000 x 800	4000 x 800	8000 x 800	
Inside diameter [mm]	1600	1600	1600	
Overall dimen. L/W/H [mm]	5300/2800/2600	16360/2200/2400	27210/2200/2460	
Total weight [tons]	20.5	48	76	

### **KVG-16 DETONATION CHAMBER**





### **NEW TASK – PYROTECHNICS DISPOSAL**

- In connection with the Czech Army ammunition demilitarization program (70 kT)
- Modification of KVG-16 for destruction of pyrotechnic munitions ("K-16" chamber)
- Operated by ZEVETA Ammunition Bojkovice, CZ
- Imitation cartridges (artillery-fire simulants) white flash, red flash
  - KCIO<sub>3</sub>/Mg or KCIO<sub>3</sub>/Mg/Sr(NO<sub>3</sub>)<sub>2</sub>/PVC flash powders in plastic cartridges
  - 16 kg of flash powder each shot
  - > 300 net tons of ammunition in total
  - > 200 net tons of flash powders
  - To be disposed in < 2 years</p>
- Off-gas treatment for trapping solid particles
  - MgO, KCI, SrO, pieces of plastic (PS) body
  - Solidification procedure for waste landfilling
- Installation started: April 2005
- Permitted full-scale operation: September 2005





### **KVG-16 CAPACITY**

- 8-metre long explosive charge from the imitation cartridges connected by 2 lines of detonating cord and initiated by electric detonator
- White flash (without Sr) and red flash (with Sr) cartridges with 16 kg flash powders in one charge for homogeneous composition of the resulting ashes
  - 21 pieces of V-100 size (750 g ea)
  - ✤ 64 pieces of V-30 size (250 g ea)
  - 320 pieces of V-5 size (50 g ea)





- 20 shots per day (2 shifts) nominal capacity (to be increased)
- More than 3,000 shots fired so far (April 2006) without incident/accident
   About 12,000 shots still to be fired for finishing the program (by end of 2007)
- Maintenance and repair costs negligible so far

### **KVG-16 OPERATION SAFETY**

#### PLC control panel

#### Commands

- Firing circuit, siren
- Hydraulic unit/cylinders/drive
- Ventilating fan, compressor
- Particle filter
- 3 CCD cameras

#### Controls

- 20 proximity limit switches
- Signals, entries
- Electrical equipment
- Proper execution of the sequence

#### Ensures high operational safety

- Multiple independent blocking mechanisms against premature firing before full completion of the working sequence or in presence of persons in working area
- Eliminates all contacts of personnel with moving parts, high voltage or pressurized fluids during preparation of an explosive charge
- Locks against unauthorized operations and firing





### **KVG-16 POLLUTION CONTROL**

#### High performance particle filter Herding

- 3600 m<sup>3</sup>.h<sup>-1</sup> nominal air flow
- Particle emissions: 0.33 mg.m<sup>-3</sup>; 1.2 g.h<sup>-1</sup>
  - 600 times lower than emission limits
- Automatic dust flick-off by compressed air
- Air compressor with air drier and filters
- Two parallel pipelines switched by pneu valve
  - Exhaust from chamber ventilation valves
  - "Vacuum cleaner" line with cyclone for ashes

#### Waste processing (outsourced)

- Only non-toxic ashes produced
  - 73 % MgO + 26.5 % KCl + 0.4 % SrO + 0.1 % MgCl<sub>2</sub>
  - Fragments of polystyrene bodies
- Solidification with cements and polymers to blocks
- Land-filling as non-dangerous non-leaching waste

#### Noise issue

- Noise level in the hall during charge preparation: 65 dB (average)
- Noise level in the control room during detonation: 54 dB (average)





#### **KVG-16 VIDEO**



# **THANK YOU FOR YOUR ATTENTION!**

RESEARCH



# GENERAL DYNAMICS Ordnance and Tactical Systems

14<sup>th</sup> Global Demil Symposium May 1 – 5, 2006

# DEMILITARIZATION

# **Demil Database 2<sup>nd</sup> Generation Status** 14<sup>th</sup> Global Demil Symposium May 1 – 5, 2006

Robert Sontheimer Demil Program Planner 727-578-8318 rrsontheimer@gd-ots.com

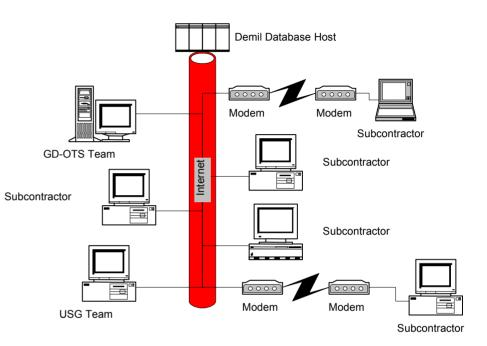
#### GENERAL DYNAMICS

Ordnance and Tactical Systems



## **Existing GD-OTS DEMIL Database**

- A single database to store the inventory and production data
- Maintains accountability of GFM assets
- Internet based accessible worldwide
- Real time access
- Database Manager
- Multi-level security: DB Users are given a PIN which gives them access privileges
- One source of numbers
- Historical data repository



### The System Maintains Real-Time Status and Location of the Demil GFM Assets



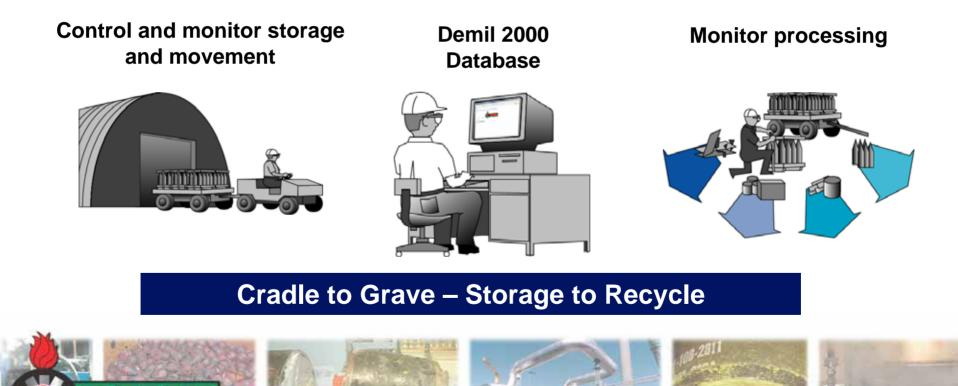
## **Current Database Functions and Capabilities**

- Powerful Communication Tool between GD-OTS, our Customers, and our Demil Subcontractors
- Provides "Cradle-to-Grave" Accountability of the Demil GFM Assets
  - Contract requirements
  - Depot assignments
  - Material Release Orders (MRO) issued to the depots
  - Material receipt at the demil subcontractors
  - Demilitarizarition processing
  - Certificate of Destruction (COD)
  - Contract delivery



## **GD-OTS Subcontractor** – **Inventory Control**

- The GD-OTS Online inventory database system controls the movement, storage, and processing of GFM Assets
- Data entry is controlled with drop-down menus



## **Current Database Reporting Functions and Capabilities**

- Generates reports
  - Automated reports (Inventory, Requirements, Delivery Status, COD, ROD)
  - Download reports into Excel
- Calculates Demil processing data
  - Total Demil units processed
  - Total Demil tons processed
  - Resource Recovery and Recycle (R<sup>3</sup>) percentage
  - Pyrotechnics, Explosives, and Propellants (PEP) tons

### **GD-OTS Demil Database Provides Real-Time Tracking Information**

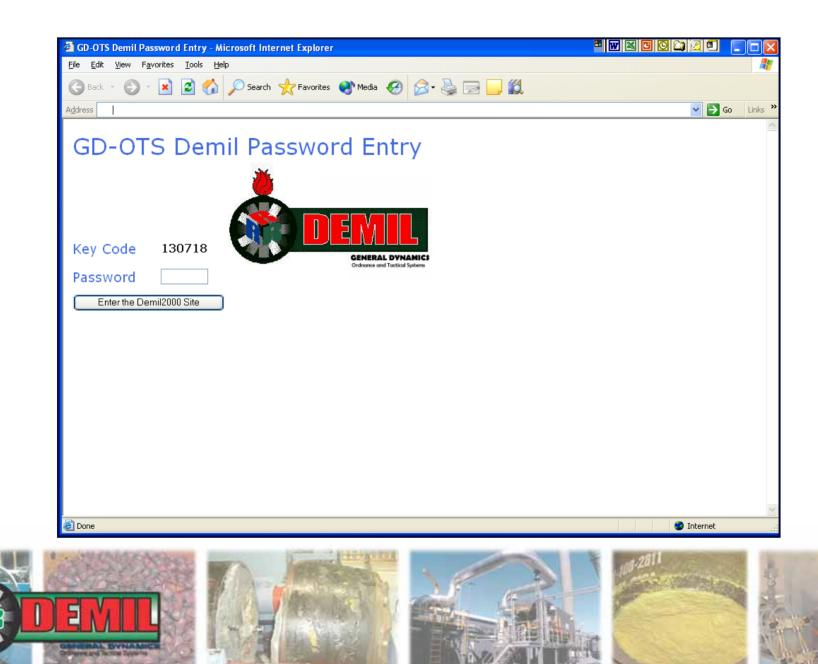


## **Planned Second Generation Enhancements**

- Incorporate an Integrated Data Environment (IDE)
  - Document notice and repository
  - Calendar
  - Bulletin Board
- Establish automated e-mail alerts and task assignments
- Introduce a workflow approval process
- Improve and upgrade the report generation process

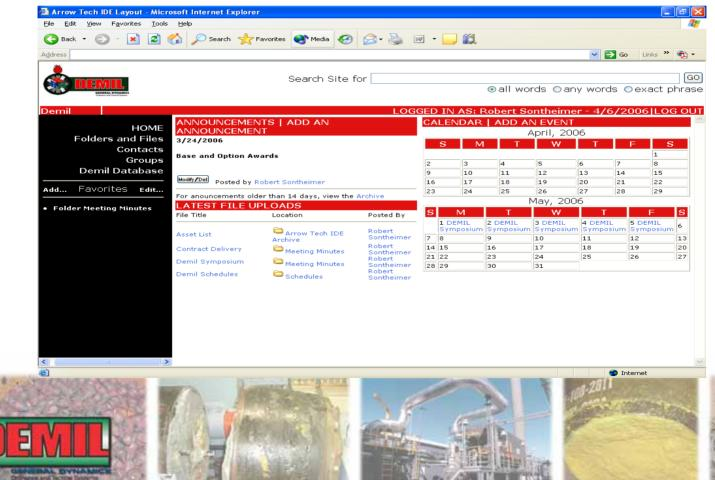


## **Planned Access To Database and IDE Home Page**



## **Planned IDE Document Repository**

- The 2<sup>nd</sup> Generation DEMIL Database will support an Integrated Data Environment
- The IDE HOME page will be available to our Demil Operators, Customers, and GD-OTS users to read, write, store, and announce information



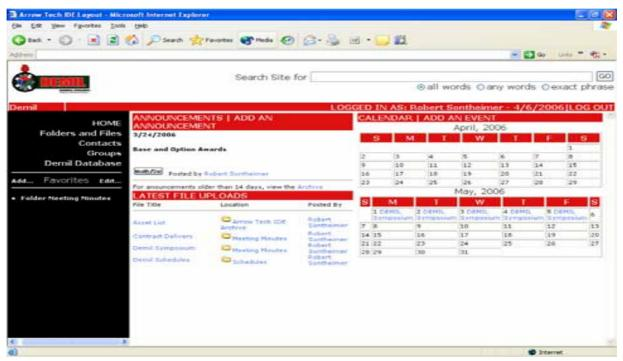
## Integrated Data Environment Document Repository User Groups

- The users will be placed in independent groups and assigned folders for their data requirements
- The users will have the capability to post standard files and documents to the folders (i.e. Word, Excel, Project, PowerPoint)
- The IDE will announce when a new report is uploaded to a folder
- The users' PIN will grant them data privileges within their group assignment
  - A Read privilege limits the user to only reading a data file or saving the file to their personal computer.
  - A Write privilege grants the user capability to generate, change, and upload files to the Website.



## **Integrated Data Environment Communication**

- The IDE HOME page will show a calendar of upcoming meetings, scheduled activities, and task assignments
- The IDE HOME page will have a Bulletin Board to announce DEMIL team news, contract awards, milestones, and events





## **Planned E-mail Announcement Enhancement**

- The system will automatically report the test results for the High Performance Liquid Chromatography (HPLC) lab tests
- The system will generate a test report for all of the manufacturing lot numbers which have been tested
- In addition the system will generate an alert notice for test lot results with less than .20 percent effective stabilizer



Results of HPLC Testing by Admin Lot Number								
TPL								
Admin Lot #			Prog Type	Collection Dete	Analysie Date	Stahilter	Category	
IND-8 1K-070-069	0533	1329010936656	140	6-23/2004	7/30/2004	1.06	i .	
IND-81070-073	2533	1320010936856	58	7/2-2004	97/2004	1 23	ŝ	
ND-81070-073	0533	1323010936656		\$13/2004	5/28/2004	0.01	i i	
IND 82A-073-132	0533	1320010936656	26	7-23/2004	10.11/2004	- 24	é i	
ND-81A-073-132	0533	1320010936656		7123/2004 10		1 04	5	
ND-626-073-135	C533	1320010936656	MO	6/23/2004	7/30/2004	101		
ND-628-070 105	C533	1320010936656	38	6/25/2004	8/9/2004	C 93		
9D-828-073-138	C533	1320010936658	MAG	6/2/2004	6-11-2004	6.94		
ND-626-073-100	C533	1320010938656	C8	6/25/2004	8-23-2004	1 31	ê .	
ND-82C 070-016	C533	1320010936656	CB	7142004	10-1*-2004	1 34		
4D-62C-070-014	C533	1320010938856	N.HC	7132004	9-72-2004	071	5	
ND-62C 070-107	C533	1320010936850	C6	T142004	9 30/2064	0.81	ć i	
ND 62C 370-107	0533	1320010936856	MC	71122004	9/21/2004	0 73		

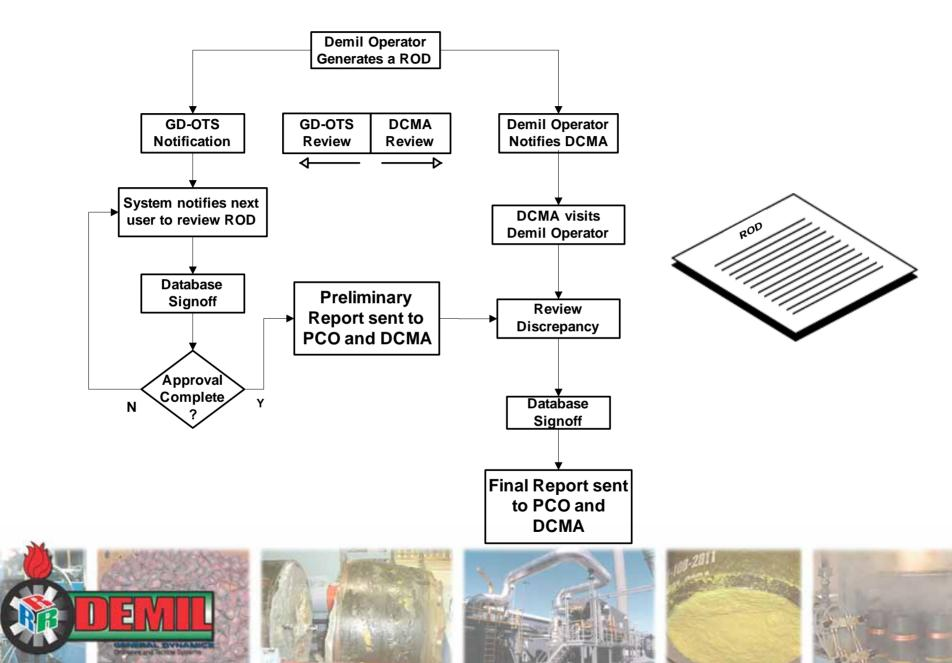


## **Planned Workflow Enhancement**

- Workflow will be added to the Report of Discrepancy (ROD) generation process
- The user's PIN will provide them access to the ROD system
- The PIN will determine the user's ROD responsibility and function
- During the workflow process the approver will have the capability to add data, approve the report, or reject the report.
- The system will generate messages to notify GD-OTS, DCMA and the PCO the status of the ROD generation and approval process



## **Planned Workflow Enhancement**



## **Planned Reporting Enhancement**

- The Monthly Demil Progress Report will be prepared using input from every Demil Subcontractor
- After all data has been input, the report information will be collected and summarized into a progress report and submitted to the Customer
- Some of the data elements to be reported are:
  - Item/DODIC
  - Quantity processed
  - Summary of closed disposal process
  - Results of external reviews and audits











COP

## Summary

- Secure data input and report viewing from across the world
- The Internet access speeds up communication since the data is current and available real-time
- 24/7 access of production data by the System team
- In use for the past nine years by GD-OTS, our customer, and our subcontractors
- Integrated Data Environment for upgraded document repository
- Integrated Data Environment for enhanced communication
- E-mail announcement
- System controlled workflow
- Improved progress reporting to our customer



# **GD-OTS Demil Team**





# Using the Munitions Analytical Compliance Suite (MACS) to Quantify Your ISO 14001 EMS



14<sup>th</sup> Global Demil Symposium May 1-5, 2006 Indianapolis, IN George R. Thompson, Ph.D. Kevin Kennedy Chemical Compliance Systems, Inc.

APPROVED FOR PUBLIC RELEASE; DISTRIBUTION IS UNLIMITED.

## **Environmental Management System (EMS) Implementation Criteria and Metrics\***

- 1. An environmental policy statement consistent with DoD and Component EMS policies.
- 2. A self-assessment consistent with DoD and Component EMS policies
- 3. A written plan with defined dates, identified resources, and organization responsibilities for implementing an EMS consistent with DoD and Component EMS policies
- 4. A prioritized list of aspects.
- 5. Appropriate installation personnel have received awareness-level EMS training
- 6. Completed at least one management review in accordance with the installation's documented procedure for recurring internal EMS management review

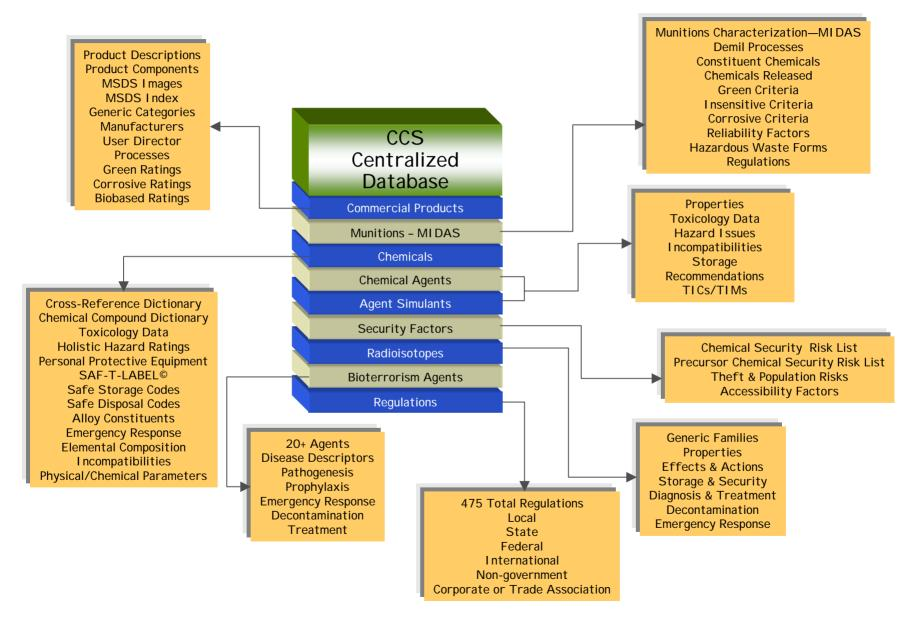
<sup>\*</sup>Assistant Deputy Under Secretary of Defense (Environment) memorandum 30 Jan 2003

### **ISO 14001 EMS Qualitative Requirements**

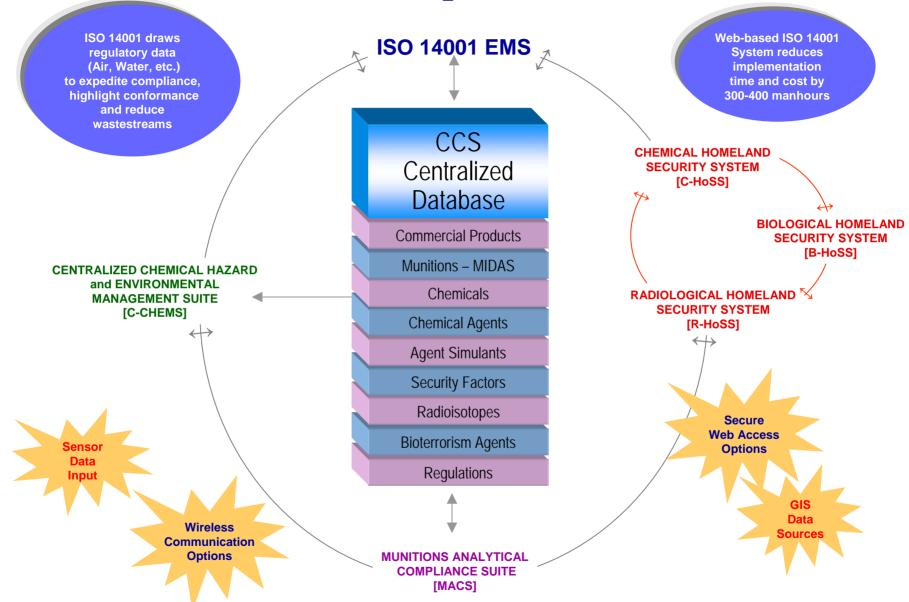


Responsibilities ➤ Schedule ➤ Training ➤ Documentation ➤ Emergency Preparedness Measurements ➤ Recordkeeping ➤ Management Review

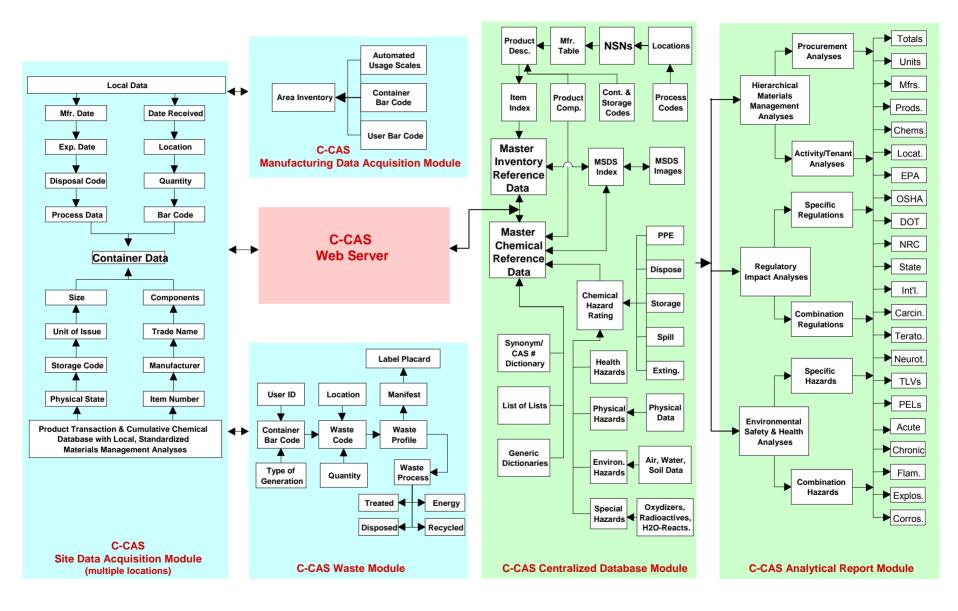
## The CCS Relational Chemical and Product Database (R-CPD)



## **CCS** Capabilities

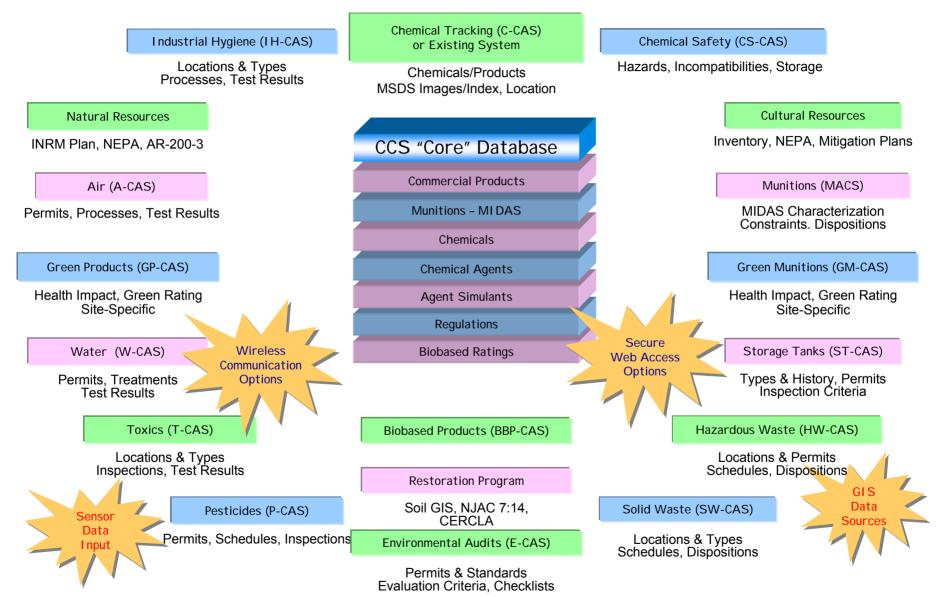


## **Chemical Compliance Analytical System (C-CAS)**



### **Centralized Chemical Hazard and Environmental Management Suite (C-CHEMS)**

**Centralized and Relational Databases** 



# **CCS MSDS Retrieval System Capabilities**

#### MSDS Retrieval System for Product Hazard Information (MRS-PHI)

This basic Web-based system is designed for two specific applications: [1] manufacturer utilization to make their MSDSs electronically available to their customers, and [2] employer utilization to make their MSDSs electronically available to their employees. MRS-PHI includes an image of each MSDS and a simple index that identifies the product of interest to facilitate customer or employee retrieval of the MSDS. This system can be maintained by the manufacturer/employer, or by CCS for a separate fee.

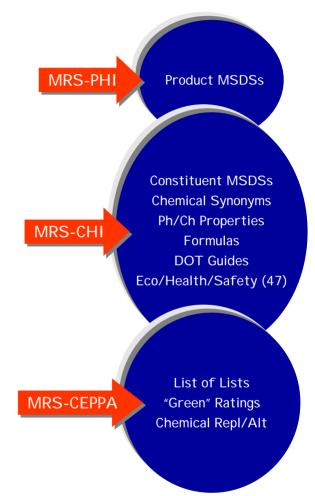
#### MSDS Retrieval System for Chemical Hazard Information (MRS-CHI)

This more sophisticated Web-based system is designed to facilitate comprehensive evaluations of each MSDS. MRS-CHI not only includes an image of each MSDS, but also includes an expanded index and search engine and an MSDS for each product constituent chemical. Additionally, MRS-CHI includes the following files for each constituent chemical: [1] synonyms, [2] physical properties, [3] ecological, health and safety data, and [4] USDOT Transportation Guides. MRS-CHI can, therefore, compile the requisite reference information for the product, all constituent chemicals, or any selected constituent chemicals. This system is maintained by CCS on our Web server.

#### MSDS Retrieval System for Chemical and Environmentally Preferable Product Analyses (MRS-CEPPA)

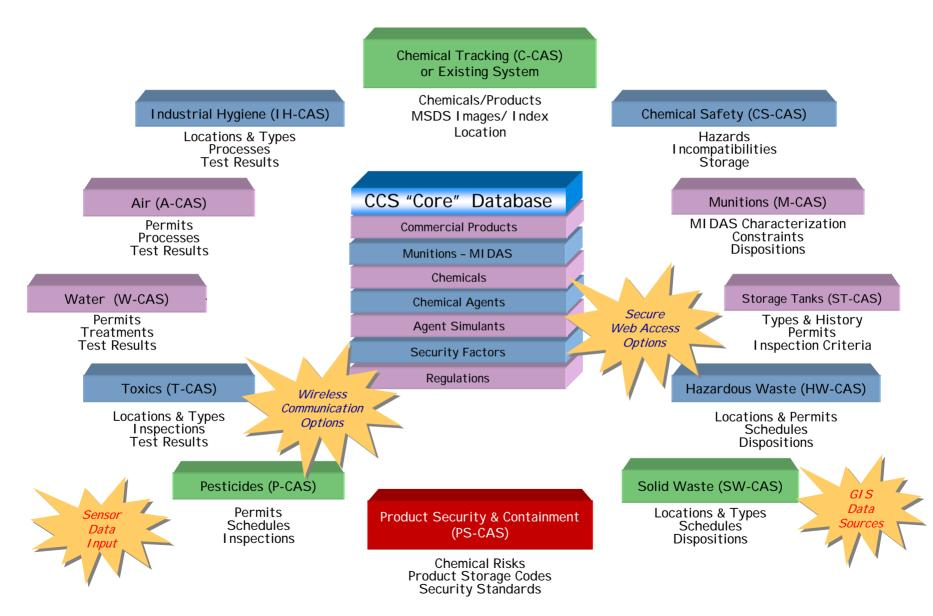
This comprehensive system includes all of the data in MRS-PHI and MRS-CHI and additionally includes 475 state, federal and international regulatory lists of chemicals, chemical formulas, chemical "green" evaluation ratings and a chemical constituent replacement/alternative database. MRS-CEPPA can, accordingly, identify the elemental composition of a product, calculate a "green" rating for a product (0% is worst, 100% is best), identify chemical regulations affected by the product (e.g., TRI, HAPs, ODSs, etc.), and recommend potential chemical constituent replacements/alternatives that will improve the "green" rating, or decrease the regulatory impact, of the product. MRS-CEPPA is also maintained by CCS on our Web Server.

MRS-PHI, MRS-CHI and MRS-CEPPA have been designed so that databases and analytical capabilities can be incrementally added to progress from one system to the next, thereby progressively increasing the analytical sophistication. This approach allows costs to be spread across several budget cycles, if needed.



## **Chemical Homeland Security System (C-HoSS)**

**Centralized and Relational Databases** 



## **C-HoSS Security Criteria and Standards**

- Chemical Hazard Class Rankings (by Hazard Class)
- Chemical Hazard Grades (1-4) (within each ranking)
- Product Concentration Grades (1-4)

Chemical Hazard Factor (CHF) = Ranking & Grade & Concentration

• Theft Risk Grades (1-4) (per product)

Chemical Security Risk Factor (CSRF) = Ranking & Grade & Concentration & Theft Risk

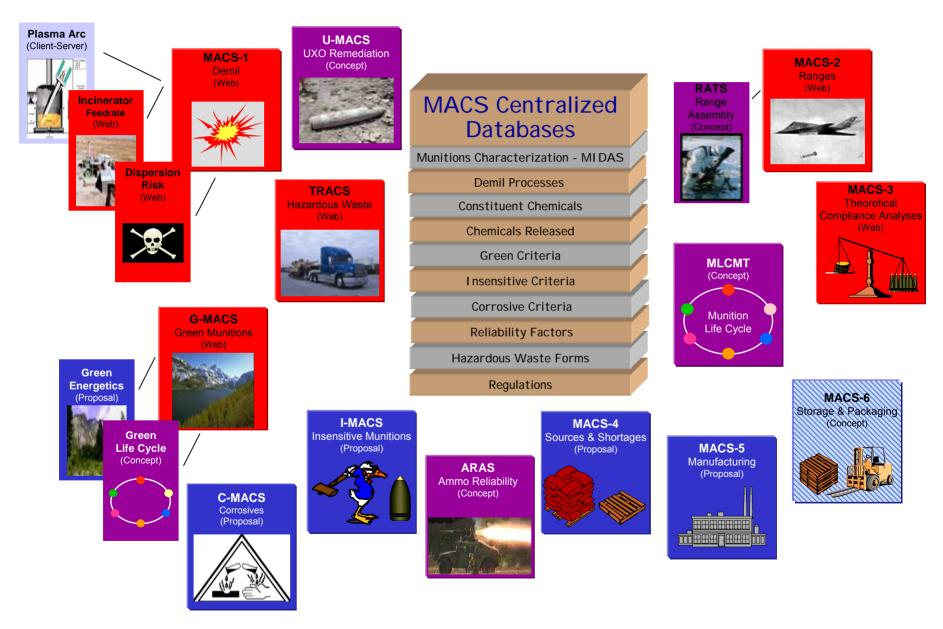
• Population at Risk Grades (1-4)

Chemical Mortality Risk Factor (CMRF) = Ranking & Grade & Concentration & Theft Risk & Population Risk

• Accessibility Factor Levels (Storage Constraint Levels and Descriptors) (0.5 - 4.5)

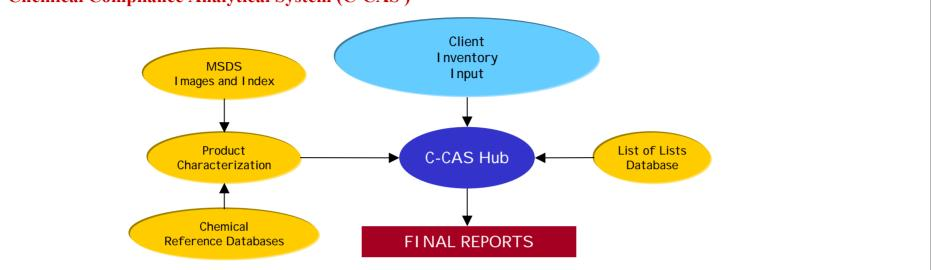
**CMRF O** Accessibility Factor (AF) = Vulnerability Factor (VF)

## **Munitions Analytical Compliance Suite (MACS)**

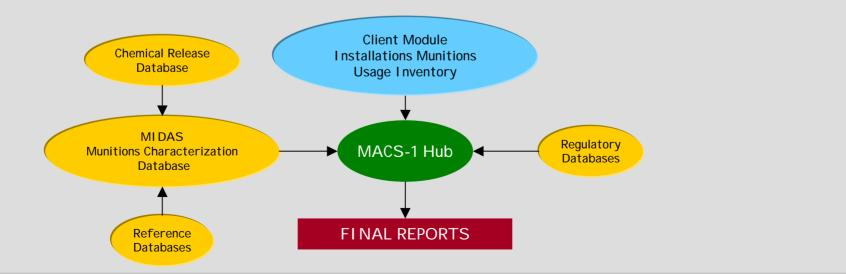


### **C-CAS Derivative Systems**

#### Chemical Compliance Analytical System (C-CAS)

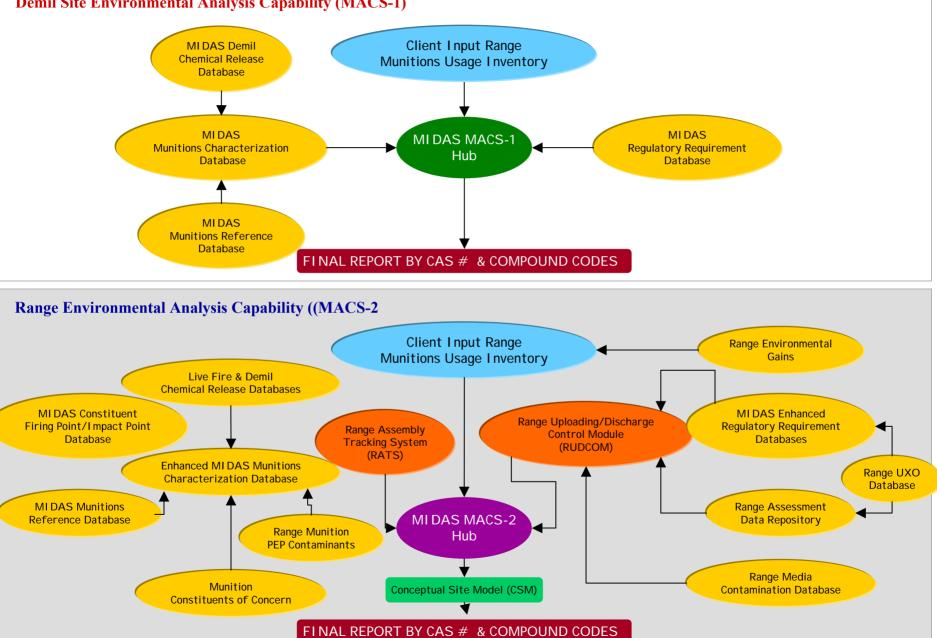


#### Munitions Analytical Compliance System for Demil (MACS-1)

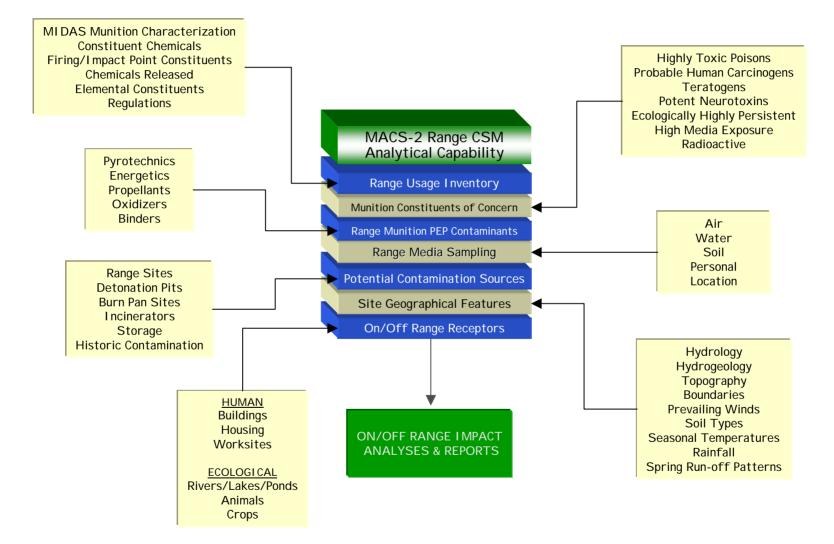


#### Web-based MACS-2 Customization from the Existing MACS-1 Module

#### **Demil Site Environmental Analysis Capability (MACS-1)**



## **MACS-2 Range Conceptual Site Model (CSM)**

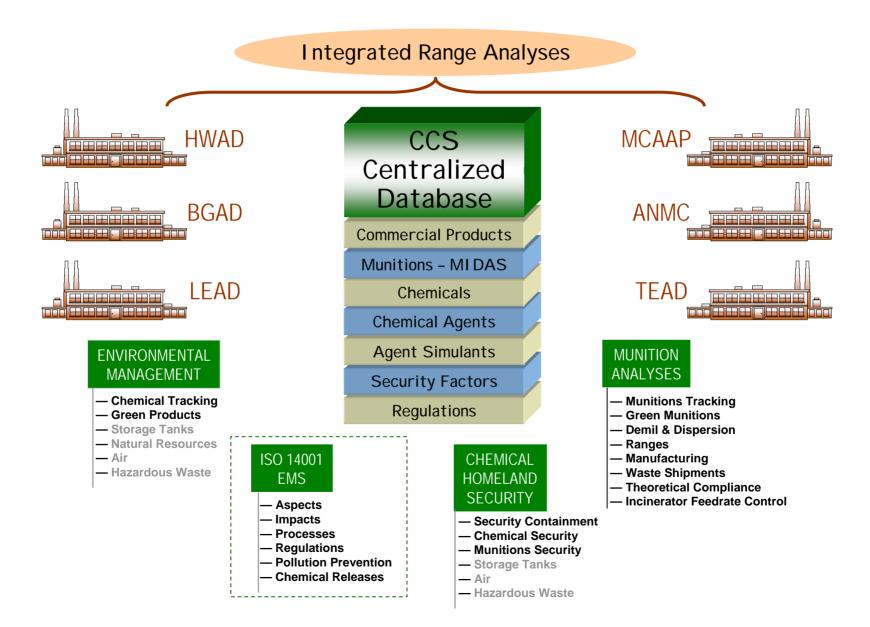


## **MACS Integration Into Facility ISO 14001 EMS**

Obscience       By Specific Range a Operation       (NEW)         For Procurement—Hazard Acquisition Constraints       Plasma Arc       MACS-1         Security Incident Prevention       MACS-1       Demil         Management—Mazard Acquisition Constraints       By Level, Function, Product Type & Restricted Constituents       MACS-1         Within Permit Constraints       By Demil/Range Operation & Regulation       Incinerator         Storage Requirements by Area & Function       Incinerator         MMACTS       Security Risks, Incidences, First Responder Analyses         MANAGEMENT       No Hierarchical Data Calls         "Brood Picture" of Operations, Processes, Areas & Functions       Integration of Munition, Nonmunition & Security Analyses & Compliance         RESPONSIBILITIES       Definable by Area, Level, Function, Process, Operation & Regulation         ScheDule       Periodic Interim Status Reports By & Across Module(s)         Integrated Documentation & Validation       TRACS         Marcelencery       Product & Constituent Data by Hazard, Area, Operation & Process         MACS-3       Theoretical         Imaged Documents       Decreased Incidence Likelihood & Severity         MEASUREMENTS       Within Each Module         Product & Constituent Data by Hazard, Area, Operation & Process       MacS-3         Theoretical       Compliance An						
OBJECTVES GOALS       By Demin Operation For Procurement—Hazard Acquisition Constraints Security Incident Prevention       Plasma Arc Feedrate       MACS-1 Demil       Chemical Securit (NEW)         By Level, Function, Product Type & Restricted Constituents Within Permit Constraints By Demil/Range Operation & Regulation       Incinerator Feedrate       MACS-1 Demil       C-CAS         ASPECTS/ IMPACTS       Decrease/Increase Acquisition, Usage Releases, Exposures & Compliance Security Risks, Incidences, First Responder Analyses       Incinerator Feedrate       C-CAS         MANAGEMENT PROGRAM       No Hierarchical Data Calls "Broad Picture" of Operations, Processes, Areas & Functions Integrated Documentation & Validation       Risk Module       Dispersion       GP-CAS         Green Nonmunition RESPONSIBILITIES       Definable by Area, Level, Function, Process, Operation & Regulation       Fraces       MACS-3 Theoretical Documents       GP-CAS         DOCUMENTATION       Within Each Module       MACS-3 Theoretical Decreased Incidence Likelihood & Severity       MACS-3 Theoretical Compliance Analyses       G-MACS Green Numuniti         MEASUREMENTS       Within Each Module       Manadeements Decreased Incidence Likelihood & Severity       MACS-2	POLICY	Munition/Nonmunition P2 and Regulatory Compliance				
TRRGETS       By Level, Function, Product Type & Restricted Constituents         Within Permit Constraints       Demil         By Devil, Range Operation & Regulation       Incinerator         Storage Requirements by Area & Function       Feedrate         ASPECTS       Decrease/Increase Acquisition, Usage Releases, Exposures & Compliance         Security Risks, Incidences, First Responder Analyses       Risk Module         MANACEMENT       No Hierarchical Data Calls         "Brod Picture" of Operations, Processes, Areas & Functions       Incinerator         Integration of Munition, Nonmunition & Security Analyses & Compliance       Risk Module         RESPONSIBILITIES       Definable by Area, Level, Function, Process, Operation & Regulation         SCHEDULE       Periodic Interim Status Reports By & Across Module(s)         Integrated Documentation & Validation       TRACS         GP-CAS       Gereen Nonmuniti         Operation, Process & Area-Specific       MACS-3         DOCUMENTATION       Within Each Module         EMERGENCE       Product & Constituent Data by Hazard, Area, Operation & Process         MEASUREMENTS       Within Each Module         MEASUREMENTS       Within Each Module         MEASUREMENTS       Within Each Module         MEASUREMENTS       Within Each Module         MANAGEMEN		By Specific Range & Operation For Procurement—Hazard Acquisition Constraints	Chemical Securi			
IMPACTS       Declease Acquase, first Responder Analyses         MANAGEMENT PROGRAM       No Hierarchical Data Calls         "Broad Picture" of Operations, Processes, Areas & Functions Integration of Munition, Nonmunition & Security Analyses & Compliance         RESPONSIBILITIES       Definable by Area, Level, Function, Process, Operation & Regulation         SCHEDULE       Periodic Interim Status Reports By & Across Module(s) Integrated Documentation & Validation         TRAINING       Simplified by Criteria, Pass/Fail Values Operation, Process & Area-Specific         DOCUMENTATION       Within Each Module         EMERGENCY PREPAREDNESS       Product & Constituent Data by Hazard, Area, Operation & Process Imaged Documents Decreased Incidence Likelihood & Severity         MEASUREMENTS       Within Each Module         MANAGEMENT REVIEW       Annual Executive Review & Interim Detailed Reports       MACS-2		Within Permit Constraints By Demil/Range Operation & Regulation	Inc	inerator		
MANAGEEMENT PROGRAM       No Hierarchical Data Calls "Broad Picture" of Operations, Processes, Areas & Functions Integration of Munition, Nonmunition & Security Analyses & Compliance       Dispersion         RESPONSIBILITIES       Definable by Area, Level, Function, Process, Operation & Regulation       Image: Compliance       Image: Compliance         SCHEDULE       Periodic Interim Status Reports By & Across Module(s) Integrated Documentation & Validation       Image: Compliance       Image: Compli			Compliance	Risk Module	Chemical Trackin	
SCHEDULE       Periodic Interim Status Reports By & Across Module(s) Integrated Documentation & Validation       TRACS         TRAINING       Simplified by Criteria, Pass/Fail Values Operation, Process & Area-Specific       TRACS Hazardous Waste       GP-CAS Green Nonmunitie         DOCUMENTATION       Within Each Module       Product & Constituent Data by Hazard, Area, Operation & Process Imaged Documents Decreased Incidence Likelihood & Severity       MACS-3 Theoretical Compliance Analyses       MACS-3 Green Munition         MEASUREMENTS       Within Each Module       MACS-2       MACS-2		No Hierarchical Data Calls "Broad Picture" of Operations, Processes, Areas & Functions				
Integrated Documentation & Validation       GP-CAS         TRAINING       Simplified by Criteria, Pass/Fail Values Operation, Process & Area-Specific       GP-CAS         DOCUMENTATION       Within Each Module       Hazardous Waste         Product & Constituent Data by Hazard, Area, Operation & Process Imaged Documents Decreased Incidence Likelihood & Severity       MACS-3 Theoretical compliance Analyses         MEASUREMENTS       Within Each Module       G-MACS         MANAGEMENT REVIEW       Annual Executive Review & Interim Detailed Reports       MACS-2	RESPONSIBILITIES	Definable by Area, Level, Function, Process, Operation & Regu	ulation			
TRAINING       Simplified by Criteria, Pass/Fail Values Operation, Process & Area-Specific       Hazardous Waste         DOCUMENTATION       Within Each Module         EMERGENCY PREPAREDNESS       Product & Constituent Data by Hazard, Area, Operation & Process Imaged Documents Decreased Incidence Likelihood & Severity       MACS-3 Theoretical Compliance Analyses         MEASUREMENTS       Within Each Module       Hazardos & Compliance         MANAGEMENT REVIEW       Annual Executive Review & Interim Detailed Reports       MACS-2	SCHEDULE	Integrated Documentation & Validation			GP-CAS	
EMERGENCY PREPAREDNESS       Product & Constituent Data by Hazard, Area, Operation & Process Imaged Documents Decreased Incidence Likelihood & Severity       MACS-3 Theoretical Compliance Analyses         MEASUREMENTS       Within Each Module—Hazards & Compliance         RECORDKEEPING       Within Each Module         MANAGEMENT REVIEW       Annual Executive Review & Interim Detailed Reports       MACS-2	TRAINING	Simplified by Criteria, Pass/Fail Values			Green Nonmunitie	
Decision of the second seco	DOCUMENTATION	Within Each Module				
MEASUREMENTS       Within Each Module—Hazards & Compliance       G-MACS         RECORDKEEPING       Within Each Module       G-MACS         MANAGEMENT REVIEW       Annual Executive Review & Interim Detailed Reports       MACS-2		Imaged Documents	ess	Theoretical		
RECORDKEEPING       Within Each Module       Green Munition         MANAGEMENT REVIEW       Annual Executive Review & Interim Detailed Reports       MACS-2	MEASUREMENTS	Within Each Module—Hazards & Compliance		Compliance Analyses		
	RECORDKEEPING	Within Each Module			G-IVIACS Green Munition	
	MANAGEMENT REVIEW	Annual Executive Review & Interim Detailed Reports				

N

### Integrated Environmental, Munitions and Homeland Security System for Range Sustainment



## **Integrated System Benefits**

BROAD BASED CAPABILITY	<ul> <li>Environmental</li> <li>Munitions</li> <li>Homeland Security</li> <li>EMS Enhancements</li> </ul>
STANDARDIZED	<ul> <li>Reference Databases</li> <li>Established Criteria</li> <li>Calculation Algorithms</li> <li>Data Calls Eliminated</li> </ul>
SCALABLE	<ul> <li>Local Control</li> <li>Enterprise System</li> <li>Small Base</li> <li>Military Service</li> </ul>
FLEXIBLE	<ul> <li>Regulatory/Data Changes</li> <li>Diverse Users</li> <li>Summary Reports</li> <li>In-depth Analyses</li> </ul>
EXPANDABLE	<ul> <li>Currently 14 Modules</li> <li>Potentially &gt; 48 Modules</li> <li>Incremental Improvements</li> <li>New Directives</li> </ul>
MINIMAL COST	<ul><li>Development</li><li>Maintenance</li><li>Enhancement</li></ul>

#### **GOVERNMENT CO-OWNED**

#### Using the Munitions Analytical Compliance Suite (MACS) to Quantify Your ISO 14001 EMS

For a remote demonstration, or more information, contact...

## Dr. George Thompson 973-663-2148 georgethompson@chemply.com

Kevin Kennedy 973-663-2148 kevinkennedy@chemply.com

## **Chemical Compliance Systems, Inc.**

706 Route 15 South, Suite 207• Lake Hopatcong, NJ 07849 www.chemply.com

## GENERAL DYNAMICS Ordnance and Tactical Systems

14<sup>th</sup> Global Demil Symposium May 1 – 5, 2006

# DEMILITARIZATION

# Resource Recovery, Recycling and Reuse of JA-2 Propellant

Dave Grymonpré, Ph.D. Systems Engineer 727-578-8363 dgrymonpre@gd-ots.com

#### GENERAL DYNAMICS

Ordnance and Tactical Systems



#### **An Untold Demil Success Story**


- Excellent Recovery and Reuse (R<sup>4</sup>) of Energetics
- Successful effort to sustain the warfighter
- Came from an urgent need to develop a new tank round to respond to a threat in urban fighting for close-in defense
- Compressed timeframe to develop and field a new tank weapon
- Reduced development and production costs





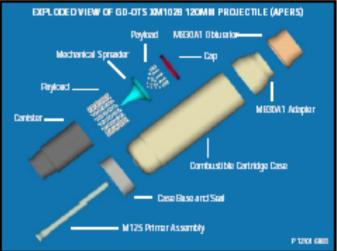
### **Demil Background Information**

- Un-fielded, obsolete M829 Tank Rounds were scheduled for demilitarization beginning in 2002
- Iowa Army Ammunition Plant (IAAP) was awarded a contract to demil the rounds
- JA-2 Propellant was downloaded from the rounds and was stored at IAAP (slated for open burn)
- A total of 2.3 million pounds JA-2 has been open burned



### **Convergence of Demil and Development**

- In 2001/2002 PM MAS, ARDEC and GD-OTS were developing a new 120mm tank round XM1028 for urban fighting
- Usually development of a new round includes a **lengthy** propellant qualification
- One option to compress development time and to reduce cost was to evaluate existing propellant used in similar applications
- A readily available propellant source was sought in place of new expensive propellant
- Interior Ballistic modeling indicated that JA-2 with a similar dimension as the M829 would work
- One alternative was to recover the JA-2 in storage at IAAP





#### **Propellant and Round Verification Steps**


- 1. Design Evaluation Testing (DET)
  - JA-2 Propellant Evaluation
  - Metal Parts Evaluation
- 2. Product Qualification Testing (PQT)
  - Qualification of entire cartridge including JA-2 Propellant
- 3. Recovered JA-2 Propellant approved for Type Classified Round
- 4. Ready for Full Rate Production





#### **Recovered JA-2 Propellant Evaluation**

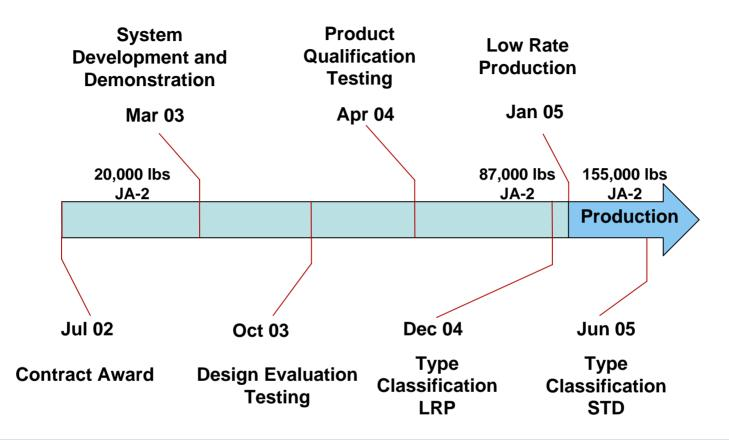
- Specific characteristics evaluated:
  - Chemical Properties
  - Propellant Stability
  - Inherent Energy (Closed Bomb Testing)
- Ballistics Testing of XM1028 cartridges:
  - Charge Establishment
  - Charge Verification and Lethality



Recovered JA-2 passed all performance tests Recovered JA-2 selected as the propellant solution



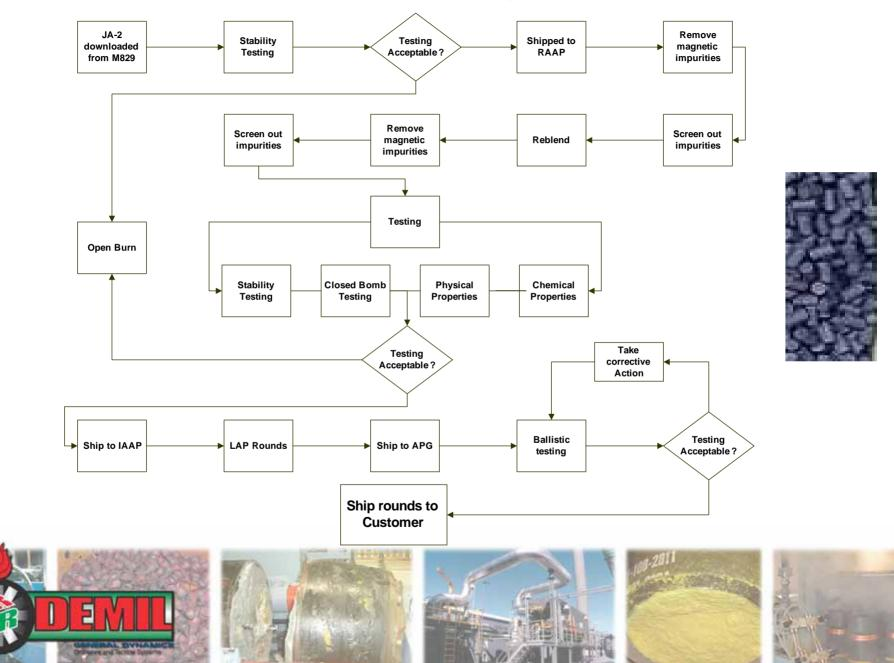
#### **Compressed Development Through PY1**



#### 262,000 pounds of JA-2 reused through Dec 2005



#### **Process Flow Developed for JA-2**



### **JA-2 Individual Blended Lot Testing at RAAP**


- Characteristics evaluated by:
  - Chemical Properties
    - Chemical Composition
  - Physical Properties
    - Propellant Dimensions
  - Propellant Stability and Physical Tests
    - Heat Test and Fume Test
  - Inherent Energy (Closed Bomb Testing)
    - Relative Quickness And Relative Force
  - Hygroscopicity





#### **M1028 Production Phase**

- The Canister Round is currently fielded to the warfighter
- 14,000 M1028 Canister Rounds produced through Dec 2005
- GD-OTS' Production Contract through 2008 will use approximately 544,000 lbs of recovered JA-2 Propellant to produce 34,000 rounds
- FMS Contract was Awarded for 3,700 rounds using 60,000 lbs of recovered JA-2 Propellant



### **Benefits Summary**

- Rapidly met urgent warfighter needs
  - Compressed development
  - Fielding time reduced
- Cost Savings
  - New propellant development cost eliminated
  - Propellant production cost reduced 75%
  - Cost of OB/OD eliminated
- Environmental Benefits
  - No JA-2 OB/OD
  - No Pollution







### **Reuse - Looking Ahead**

- Approximately 262,000 lbs of recovered JA-2 from un-fielded M829 rounds has been reused
- > 588,000 lbs of JA-2 propellant available from fielded M829 rounds stored at IAAP
  - Condition of the propellant is unknown
  - Being evaluated and tested for reuse
  - Planned completion by Dec 06
- > We are looking for more un-fielded JA-2 to be reused in M1028



# **GD-OTS Demil Team**





TOOELE ARMY DEPOT Ammunition Equipment Division (AED)

# Small Arms Brass Recycling and Reclamation



Mr. Brent Hunt (435) 833-5045 Brent.Hunt1@us.army.mil

Presented at: 2006 Global Demilitarization and Exhibition 1-5 May 2006



Small Arms Brass Recycling and Reclamation Agenda

- Situation
- MPPEH
- Turn-In and Certification
- APE 1408 Safety Certification System
- Summary

# Small Arms Brass Recycling and Reclamation Situation

- Fired brass is a revenue generator
- Difficult to certify as free-of-explosive
- Requires QASAS certification before turn-in
  - Uncertified brass accumulates in ASP residue yards
- Regulatory requirements and processes are unclear across services

# Material Potentially Presenting an Explosive Hazard (MPPEH)

- Equipment associated with munitions operations
  - Production, demilitarization, disposal
- Containers and packaging material
- Range-related debris
  - Hard/Soft targets
- Munitions debris remaining after use and demil
  - Range residue
  - Washed-out/autoclaved munitions
  - Small arms brass


Material Potentially Presenting an Explosive Hazard (MPPEH)

- **DoDI 4140.62,** *Management and Disposition of MPPEH*
- **DoD 6055.9-STD**, *DoD Ammunition and Explosives* Safety Standards, Ch. 16 – MPPEH
- **DoD 4160.21-M, Ch4, Para B3.,** *Defense Material Disposition Manual (AEDA)*
- **DoD 4160.21-M-1, App 4 Cat III,** *Defense Demilitarization Manual*
- Army TB 700-4, Decon of Facilities and Equipment
- NAVSEA OP 5, Ch. 13, Paragraph 15 change 4, Material Potentially Presenting and Explosive Hazard

# **Planning Range Management**

Range Residue inspected in accordance with DoD 4160.21-M, Section 4B3 and DoD 6055.9-STD, Chapter 16.





# **Planning Range Management**

DOD 6055.9-STD Chap 16 requires DoD Components shall take actions necessary to ensure transferred MPPEH is either (a) initially 100% inspected and independently 100% reinspected or (b) processed by DDESB approved means and post-inspected (sampled). DDESB approved processing includes thermal treatment (flash burning).

# **Brass Turn-In and Certification**

- Inspectors fill out DD Form 1348-1A, noting that material is inert/free of explosives
- Turn-in to either DRMO or Qualified Recycler Program (QRP)
  - DRMO: segregate to size (demil OCONUS)
  - QRP: demil (crush, shred, etc.) [DoD 4160-21 M, chap 4, para B3.b.(5)(d)]
- APE 1408 Safety Certification System assures brass is free of explosives

# Ammunition Peculiar Equipment (APE)

- AR 700-20, TM 43-0001-47
- Maintenance, Surveillance, Demil, Resource Recovery and Recycling (R3)
- Loaned to Army installations on an as-needed basis
- Installations provide "bricks-and-mortar" support



- SPECIFICATIONS:
  - 1000 pounds per hour process rate, sizes .22 cal to .50 cal (Actual locations ~700 lbs/hr)
  - 1.5 MBTU Propane Burner
  - Available propane powered electric generator
- No explosive siting required [DoD STD 6055.9, para C5.5.21]
- Not a solid waste incinerator [40 CFR 261.4(a)(13)]

- Eight APE 1408s in the inventory
- Currently fielded in six locations:
  - 1. Fort Lewis, WA
  - 2. Fort Hood, TX
  - 3. CASB, Okinawa, Japan
  - 4. CP Kwangsari, ROK
  - 5. Schofield Barracks, HI
  - 6. Picatinny Arsenal, NJ

## Fort Lewis, WA (I CORPS)



## Ft. Hood, TX

#### (III CORPS, 4<sup>th</sup> ID, 1<sup>st</sup> CAV DIV)



## CASB, Kadena AFB, Okinawa, Japan

(83<sup>rd</sup> ORD BN)

## Camp Kwangsari, Republic of Korea (6<sup>th</sup> ORD BN, 17<sup>th</sup> ORD CO)



**Picatinny** Arsenal, NJ (ATF) (with Ft. Dix, NJ (Training Support Center) & and Ft. Drum, NY (10<sup>th</sup> MTN DIV))



### Schofield Barracks, Hawai'i (25<sup>th</sup> ID)



- Remaining APE 1408s to be fielded in:
  - Ft. Knox, KY
  - Ft. Sill, TX
- Customers for Outyears:
  - SWRO-IMA: Ft. Sam Houston, TX; Ft. Polk, LA; Ft. Irwin, CA
  - SERO-IMA: Ft. Bragg, NC; Ft. Campbell, KY; Ft. Jackson, SC; Ft. Rucker, AL; Ft. Stewart, GA; Redstone Arsenal, AL
  - Yakima, WA; Ft. Dix, NJ; Ft. Drum, NY, ...



- MPPEH workgroup developing standardized processes
- Non-certified rounds build up in ASP residue yards
- The APE program is assisting ammunition supply points by supplying the APE 1408 Safety Certification System



# Robotic Assembly of Three-Dimensional Heterogeneous MEMS Devices

# James F. (Red) Jones, Brian A. Kast and James M. Bailar redjone@sandia.gov







#### Sandia's Interest in Assembled Microsystems

Microsystems offer lower mass and smaller volume system components which can provide enhanced capabilities for existing and future systems.

- **Fuses** (Low mass could mean high shock survivability, longer throw, improved accuracy, etc.)
- **Sensors** (Integrate into legacy systems, lower power, expanded capability, more covert, etc.)

System is a group of parts interacting to achieve a common function and typically can include components for:

Power storage and/or transmission Sensing, data storage, and/or data processing Structure/packaging Communication

Functional micro-Systems are comprised of a variety of parts fabricated using a variety of process and/or materials in order to meet required performance characteristics.

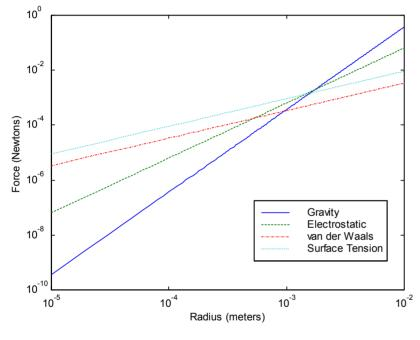
#### Typically, some assembly required....




Allen-Bradley 42EF Photoswitch® Courtesy of Allen-Bradley



#### **Issues with Pick & Place Micro Assembly**



Forces of Attraction<sup>1</sup>




Manual manipulation of 100µm OD gear<sup>2</sup>

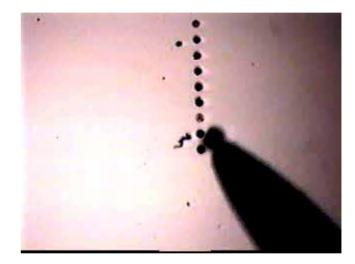
<sup>1</sup>John T. Feddema, Larry K. Warbe, William A. Johnson, Allison J Ogden, David L. Armor, "Assembly of LIGA using Electric Fields", SAND2002-1084 April 2002, p1. <sup>2</sup>Courtesy of John Feddema, Sandia National Laboratories



#### **Issues with Pick & Place Micro Assembly**



Forces of Attraction<sup>1</sup>



Manual manipulation of 100µm OD gear<sup>2</sup>

<sup>1</sup>John T. Feddema, Larry K. Warbe, William A. Johnson, Allison J Ogden, David L. Armor, "Assembly of LIGA using Electric Fields", SAND2002-1084 April 2002, p1. <sup>2</sup>Courtesy of John Feddema, Sandia National Laboratories



#### **3D Operator Directed Micro Assembly**

Permits rapid prototyping of complex assembled micro-systems in order to assess viability of concepts.


Provides a bases for developing economically viable production capability.

Oblique view camera & microscope

> Rendering camera, microscope, & stage

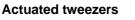


**Operator Console with Phantom Haptic Interface** 



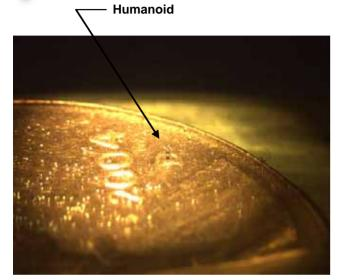
Parts positioner (Parker- Daedal)


Tool manipulator (Adept)






#### **Assembled Devices**







Meso-machined RF Relay



**CCD** Placement



Penny Guy



**Pivot Bearing** 





James F (Red) Jones

14th Annual Global Demilitarization Symposium & Exhibition (May 2006)

#### **3D Visualization**

Resolution improves linearly with increasing numerical aperture Depth of field decreases as a square of numerical aperture Use image processing to synthetically generate 3D view<sup>1</sup> Snap many images as objective lens moves Extract in focus portions of images Use images to render a 3D view Performance

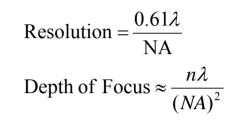
- ~11 Hz rendered 3D images using PC technology
- ~4 Hz using conventional CMOS cameras

Image Sequence



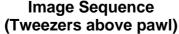
**3D Rendering** 

(Tweezers above pawl)









#### **3D Visualization**

Resolution improves linearly with increasing numerical aperture Depth of field decreases as a square of numerical aperture Use image processing to synthetically generate 3D view<sup>1</sup> Snap many images as objective lens moves Extract in focus portions of images Use images to render a 3D view Performance

- ~11 Hz rendered 3D images using PC technology
- ~4 Hz using conventional CMOS cameras

Image Sequence (Tweezers above pawl)



Resolution =  $\frac{0.61\lambda}{2}$ 

Depth of Focus  $\approx \frac{n\lambda}{(NA)^2}$ 

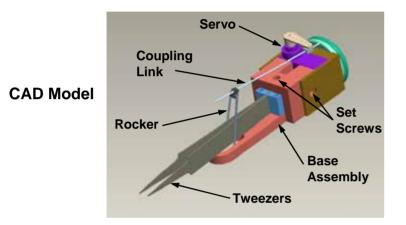
#### 3D Rendering (Tweezers above pawl)


[1] Greminger M.A. and Jones J.F., "Real-Time Three-Dimensional, Visualization of Standard Light Microscope Image Sequence for Microassembly", IEEE International Symposium on Assembly and Task Planning, Montreal, Canada, July 2005



Grasping

#### **Gripper consists of actuated precision tweezers**





Actuated Tweezers with Integrated Loadcell

Tweezers performance releasing micro-scale metallic spheres (two titanium/one alloy)

Tweezers	Sphere	<b>Sphere Diameter</b>	Release	Percent
Manuf.	Material	(micron)	Speed	Release
Optima	440 SS	83-86	Fast	100
Dumont*	Inconel	100	Fast	100
Optima	Inconel	95	Fast	95
Dumont	Inconel	107	Fast	95
Optima	440 SS	82-107	Slow	90
Optima	Inconel	95	Slow	85
Dumont	Inconel	105	Slow	75
Dumont	Inconel	100-104	Slow	45

\* - Dumostar

#### **Observations:**

- Release speed is the dominant criterion mass remains a significant parameter
- 440 SS has higher probability of release magnetism is likely not significant
- Dumostar performed as well as titanium available in biological tips





### **Concluding Remarks**

Have demonstrated the capability to assemble devices where individual components range from a few millimeters to tens of microns.

What have we learned?

The universe is not always intuitive at the micro scale!! Human assembly of micro scale structures is not possible without "aids". Pick & place micro assembly is possible using precision robotics coupled with advanced sensors, controls, and processes.

How does this fit into the Demil world?

One possibility: Lifecycle sensor that determine when a munition should enter the Demil stockpile account

(e.g. missile propellant stability sensor system)



Waste Treatment Using Molten Salt Oxidation Technology

> Tim Rivers MSE Technology Applications, Inc.

14<sup>th</sup> Annual Global Demilitarization Symposium & Exhibition









## Coauthors

- Dr. Solim Kwak, Eddie G. Ansell, Majid Moosavi,U.S. Army Defense Ammunition Center (DAC)
- Francis Sullivan, U.S. Army Armament Research, Development and Engineering Center (ARDEC)
- Joel Kallenberger, Blue Grass Army Depot (BGAD)

## **Program Sponsors**

- Program Sponsor:
  - United States Defense Ammunition Center
- Contract Administered by:
  - Armament Research, Development and Engineering Center
    - Contract Number, W15QKN04-C-1092
  - Naval Surface Warfare Center-Crane
    - Contract Number, N00164-05-C-4721

# **Technology Background**

- Molten salt oxidation (MSO) is a flameless oxidation process
- Operates at lower temperature than incineration
  - Approximately 800<sup>0</sup>C
- Eutectic salt mixture captures acid gas elements
  - Na<sub>2</sub>CO<sub>3</sub> and K<sub>2</sub>CO<sub>3</sub> mixture

## **Process Chemistry**

- Described at previous Global Demilitarization Symposiums
- Contaminants of concern
  - Simple organics (explosive, contaminated carbon)
    - $2C_aH_b + (2a + b/2)O_2 \rightarrow 2aCO_2 + bH_2O$
  - Nitrogen-bearing organic wastes
    - $C_aH_bN_c + O_2 \rightarrow CO_2 + H_2O + N_2 + NO_x$

# Project Background

- MSE Technology Applications, Inc. was tasked to demonstrate MSO technology in the field
  - Package and ship existing pilot-scale MSO system installed at DAC in McAlester, Oklahoma, and install and demonstrate at BGAD in Richmond, Kentucky
  - Demonstration testing to focus on waste TNT destruction at BGAD.

## Project Background (Cont'd)

- Also tasked to design and deliver prototype MSO system for energetic contaminated material and other waste streams at DEFAC facility in South Korea
- Optimized prototype system uses background information developed from pilot-scale system runs at DAC and BGAD

# Pilot-Scale System

- Developed by Lawrence Livermore National Laboratory in 2001 and delivered to DAC
- Tested at DAC in 2002, moved to BGAD in 2004



# **Pilot-Scale Component Description**

- 16-inch diameter reactor
- 17 individual external ceramic heaters



# Offgas Treatment System Description

- Salt trap for capturing salt carryover
- Baghouse for initial particulate filtration
- High-efficiency particulate air (HEPA) filter for final particulate filtration
- Combined CO and NO<sub>x</sub> reduction system
- Continuous emissions monitor
  - NO<sub>x</sub>, SO<sub>x</sub>, CO, CO<sub>2</sub>, THC, and O<sub>2</sub>



# **Demonstration Testing**

- A demonstration test was developed to:
  - Verify that TNT sludge can be safely ground for introduction into the MSO reactor
  - Test process operation of MSO reactor on TNT.



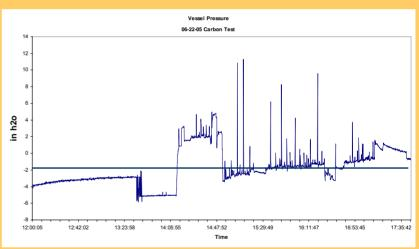
# **TNT** Grinding

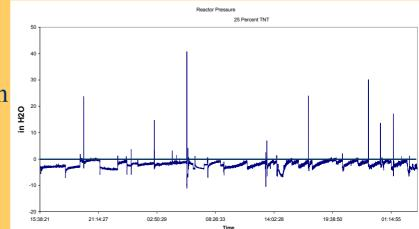
- Research was performed to understand if TNT could be safely introduced into grinder without a detonation
- Based on results of a Hazard Analysis, decided TNT could be ground with the following conditions
  - Sweco mills are low energy grinders
  - TNT/water slurry concentrations safe to handle
  - Grinder and Screen operated from remote location
- 25% TNT in a water slurry was introduced into a Sweco ball mill and safely processed into feed stock for the MSO reactor



# **TNT Processing**

- Test plan was developed to demonstrate performance of MSO system
  - Operated up to 154 ml/min
  - Processed TNT for approximately 40 hours continuous
  - Safely processed feed stock without process excursions
  - Graphs show that TNT is easier to process than carbon based feed stocks





# **TNT Processing**

- Testing successfully accomplished goals
- Testing was suspended when TNT slurry became to viscous to be pumped into MSO reactor
  - Test stopped about two hours earlier than planned
  - Caused by over agitation of feed stock



# Large Scale Prototype System



## **Process Design Basis**

- Designed to treat secondary wastes resulting from operations at DEFAC facility in Korea
  - Explosive, contaminated, activated carbon
  - Water treatment plant deionization resins
  - Synthetic oils
  - Approximately 2.5 times larger feedrate than pilot-scale system

# Feed Preparation System Description

- Designed to grind feedstock to less than 100 mesh
- Continuous batch feed preparation system
- Ceramic ball mill with vibrating screen



# Reactor System General Arrangement



# **Reactor Description**

- 18 inch diameter reactor
- 120 inches high
- Single diameter throughout entire reactor length
- 19 resistance heaters
- Inconel 600 reactor body



# Offgas System Description

- Combined offgas cooler/salt trap
- Process lines heat traced to decrease heat-up time and keep offgas above dew point



- Baghouse
  - High temperature bags
  - Automatic cleaning system
  - Insulated and heat-traced



- High Efficency Particulate Filter
  - HEPA filter
  - insulated



- NOx reduction System
  - Offgas reheater
  - CO catalyst
  - NOx catalyst
    - Ammonia injection



- Continuous Emissions Monitor
  - Heated probe
  - Automatic calibration
  - Multi analyzer
    - CO, CO2, O2, NO, NO2, SO2, THC, Ammonia

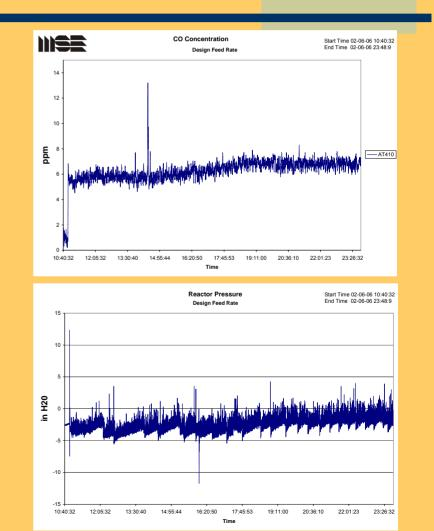


### **Demonstration Test Summary**

- A demonstration test was run in February to define process parameters
- System ran approximately 120% of design basis using simulated feedstocks
- Premature failure of two heater elements caused system to be shutdown

### **Demonstration Test Summary**

- Operated approximately 38 hours at design conditions
- Carbon Monoxide concentrations remained well below emission limits throughout test
- Reactor pressure maintained below atmospheric majority of test



## **DEFAC MSO Project Status**

#### Performing system optimization tasks through June

- Replacing resistance heaters
- Modifying feed system for maintenance issues
- Addressing salt precipitation in reactor exit offgas piping
- Will perform duration testing and training through summer 2006

# Summary

- Successfully ground and treated waste TNT slurry through pilot scale MSO system at BGAD
- Installed and performed checkout testing on production prototype MSO system at DAC
- Questions



Propellant Stabilizers Analysis by Thin-Layer Chromatography (TLC) The Fielding Process

> Rich Whipple, Greg Klunder, Peter Nunes, Marina Chiarappa-Zucca





Gl<mark>obal Demilitarization Symposium</mark> Indianapolis, Indiana May, 2006



Lawrence Livermore National Laboratory





TLC for Field Analysis Propellants Explosives

TLC Propellant Stability Analysis – How We Got Here

**Transition from Lab to the Field** 





## **Propellant Stability is Related to** % Remaining Effective Stabilizer (%RES)

Category	% Remaining Stabilizer	Stabilizer Loss
А	≥ 0.30	Acceptable
С	0.20-0.29	Significant
D	< 0.20	Unacceptable

A (2,4) A (2,2') (2,4')

%RES = Virgin stabilizer + major daughter products:

DPA	<u>2—NDPA</u>
DPA	2–NDPA
2 NDPA (2N)	2,4 DNDPA (2,4
NNO DPA <sup>2</sup> (NNO)	2,2' DNDPA (2,2
4 NDPA (4)	2,4' DNDPA (2,4
2,4 DNDPA (2,4)	
2,2' DNDPA (2,2')	
2,4' DNDPA (2,4')	
4,4' DNDPA (4,4')	
, , , ,	

#### %RES for

Akardite II & Ethyl Centralite = remaining virgin stabilizer

1.

1. Propellant Management Guide, 4<sup>th</sup> Ed., 2003 2. Not used in calculation of %RES by Army



### **Validation Test Results - Summary**

Cutoff Values	Prop. Man. Guide <sub>1</sub>	HPLC	TLC
Cat A	≥0.30	> 0.35	0.45
Cat C	0.20-0.29	0.20-0.29	
Cat D	<0.20	<0.20	C 740

Category by Method			100
HLPC	TLC	Outcome	
Α	Α	True Negative	(TN)
А	С	False Positive	(FP)
С	Α	False Negative	(FN)
С	С	True Positive	(TP)

Lots Analyzed by Stabilizer Type	
DPA	10
EC	7
AKII	2

- Total Number of Lots Analyzed 76
- HPLC Cutoff = 0.35 %RES

<ul> <li>TLC %RES Cuto values</li> </ul>	ff 0.35	0.4	0.45
# FN	7	2	0
# FP	7	16	22
# TP	9	14	16
# TN	53	44	38
Sensitivity Selectivity	0.56 0.88	0.88 0.73	1.00 0.63

(Sensitivity = TN/(TN + FP)) (Selectivity = TP/(TP + FN))



## **Expanding Capabilities**


 High Throughput Screening for Propellant Stability Pre-Screen for strong Cat A Unknowns

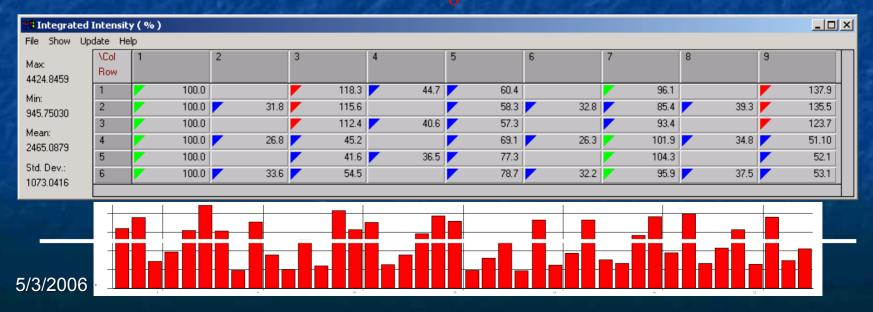
TLC analysis of Explosives
 Bulk & Trace analysis
 IED

### High Throughput Screening for Propellant Stability



- Rapidly screen 50 propellant samples
- Each spot contains all the components in the standard
- Determine strong Category A's
- Samples prepared for TLC analysis
- Spotted and colored with no separation
- Uses same software and camera








### **TLC Analysis of Explosives**

TLC Plate: Normal Phase Visualization: Fluorescence quenching, UV (254nm) excitation



NG and Tetryl overlap, but can be Differentiated based on UV activity.

### **TLC Project – How We Got Here**

2N

2,4

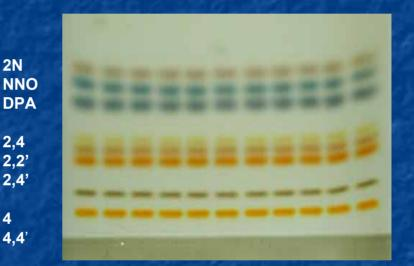
2,4'

4 4,4'



#### **Project Inception -- 1996**

- R & D Effort to Develop TLC for **Propellant Stability**
- From Screening to Quantification
- **Fieldable Kit Development**
- **Validation Trips 2000, 2002**
- Validation testing 2004
- Validation Granted 11/04
- Transition to the Field 2006





### **Transition to the Field**

#### Training

- Operators and Trainers
- Mobile Analysis Teams MAT

#### Commercialization

- Manufacturer Pelatron Inc.
- Marketing PIKA International

#### Locations

- Tooele, Utah
- Yuma, White Sands, or Aberdeen

5/3/2006



## **Transition to the Field-cont**

- Transition process
  - Complete reviews
    - Documentation
    - Safety
    - Wastes
      - Hazardous
      - Non-Hazardous
  - Supply and Distribution
    - Logistics
    - Shelf Life Issues



## **Propellant Analysis Toolbox**

	HPLC	APE 1995	TLC
<b>Overall Process</b>	Involved	Simple	Moderate
Field Portable	No	Yes	Yes
Cutoff % RES	0.35	0.35 EC/AK 0.45 DPA/2NDPA	0.35 EC/AK 0.45 DPA/2NDPA
Propellant Types	All	Library	All
Waste	Yes	No	Yes
General Comments	Gold Standard	Known Propellants	Both Known and Unknown Propellants

## Conclusion



 TLC is Validated for Propellant Stability analysis of most Stabilizer Types

Demonstrated Expanded Capabilities

Final stages of transitioning TLC to the field



### Acknowledgements

**Defense Ammunition Center** 

**Picatinny Arsenal** 

Pelatron Inc.

**PIKA International Inc.** 



14th Annual Global Demilitarization Symposium & Exhibition

# Point-of-Application Microfluidic Synthesis of Sensitive Explosive

SAND2006-2233C

K. Wally\*, M. Bartsch, S. Ferko, Sandia National Laboratories Livermore, CA

\*kwally@sandia.gov



## **Point-of-Application MicroFluidic Synthesis**

- Increase safety by synthesizing and purifying lead azide at the point of application
  - Bulk explosive would no longer be stored or transported in large quantities
  - Two less-hazardous chemicals, sodium azide and lead nitrate, mix to form a lead azide precipitate
  - Use microfluidics to improve process safety and produce consistent product quality



# **Microfluidic Crystallization Systems**

- Microfluidic systems can offer a high degree of control over crystal size and uniformity
- A Microchannels' efficient heat transfer provides means for temperature control, (e.g., to control exothermic reactions)

Examples from the Literature of crystal production in microchannels:

# Microfluidic systems can produce inorganic crystals in continuous-reaction mode:

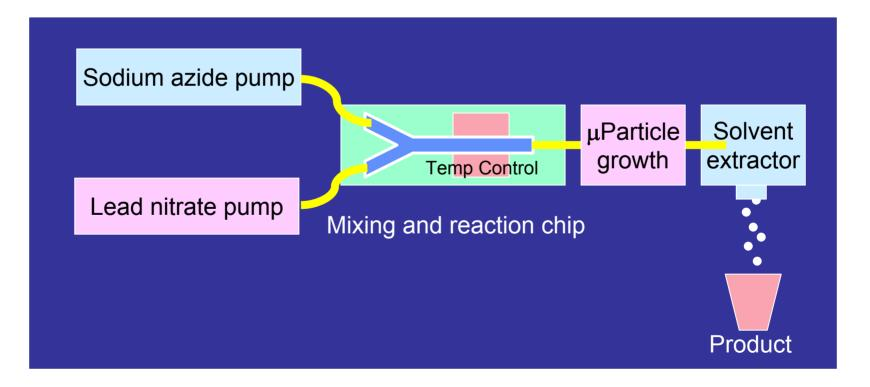
*Continuous synthesis of CdSe–ZnS composite nanoparticles in a microfluidic reactor*, Hongzhi Wang *et al.* Chem. Commun., 2004, (1), 48 - 49

Membrane-free fuel cell on chip generates carbonate crystal byproduct that is flushed: *Microfluidic fuel cell based on laminar flow,* E.R. Choban *et al.*, Journal of Power Sources, 2004



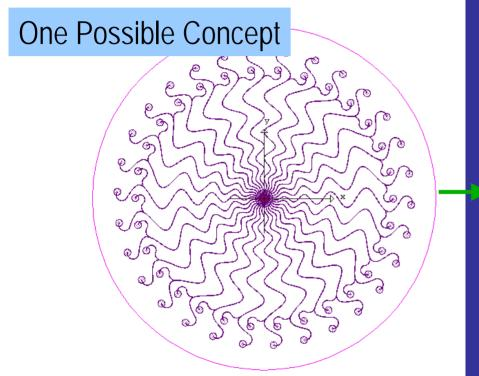
# **Microfluidic Lead Azide Reactor**

Basic Conceptual System: reagent reservoirs, reagent pumps, a mixing/reacting crystallization channel having a temperature-controlled reaction zone, and a microparticle growth chamber, and particle separation/solvent extraction chamber



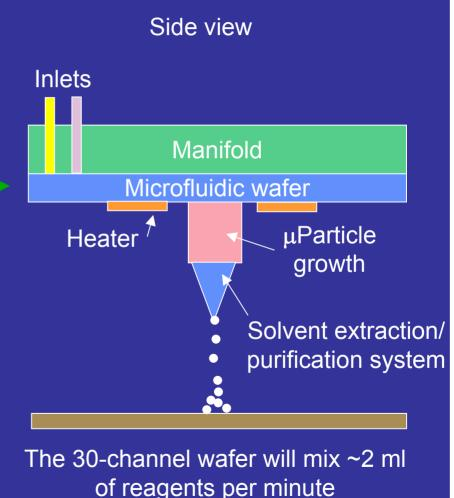


# Use Microreactors in Parallel for Higher Throughput



•30 10-cm mixing channels on a 4-inch wafer bring reaction products to a central port

•Reagents are distributed to inner and outer rings by a manifold





## **Point-of-Application Microfluidic Synthesis** of Sensitive Explosive

Goal	Reduce Primary Explosives Inventory and Minimize Primary Explosives Handling through     Point of Application Microfluidic Synthesis of Sensitive Explosive		
Objectives	Point of Application • Integrated Apparatus • yield ~ 1 gram/min	<ul> <li><u>Synthesis of</u></li> <li>stable, dextrinated particles,</li> <li>~ 40 μm spherical diameter</li> </ul>	<ul> <li><u>Sensitive Explosive</u></li> <li>Lead Azide</li> <li>other primary explosives possible? (lead styphnate?)</li> </ul>
	<ul> <li>microreactors require massively parallel output to achieve quantity</li> </ul>	<ul> <li>all crystallization occurs at nanoscale; particles must be grown to microscale &amp; dextrinated for compatibility w/</li> </ul>	<ul> <li>lead azide is explosive (extremely sensitive); azide is reactive (HN3, metal</li> </ul>
Challenges	<ul> <li>PofA requires insitu characterization to check/confirm proper function</li> </ul>	requires rapid growth and minimal	azides) and toxic
	<ul> <li>applications require dry, flowing microparticles; must separate particles from liquids</li> </ul>	avoid sensitive needle crystals	
	<ul> <li>use microchannel sheet reactor for massively parallel output</li> </ul>	<ul> <li>Separate crystallization from crystal growth; optimize for each</li> </ul>	<ul> <li>Use microfluidic reactor to minimize hazardous inventory</li> </ul>
Approaches	<ul> <li>use dielectrophoresis to concentrate, sort particles</li> </ul>	Crystallize nanoparticles in microreactor for maximum control of concentrations, mixing, termentum reliable deutein addition attacks	Optimize chemistry/conditions for stable particles
	<ul> <li>use laser diode-based optical techniques for characterization</li> </ul>	<ul><li>temperature, pH, dextrin additive, etc.</li><li>Use surrogate crystals for ease, speed, scope</li></ul>	<ul> <li>Destroy azide for safe shutdown, cleaning; (ceric sulphate?)</li> </ul>
Tasking	<ul> <li>Microfluidic system integration for point of application synthesis; incorporate synthesis capacity, laser diode-based</li> </ul>	Develop synthesis process and micro apparatus using surrogate crystals	<ul> <li>develop lead azide-specific processes and optimizations</li> </ul>
	insitu characterization, and particle separations		Sandia National

Laboratories

# Microfluidic Synthesis of Lead Azide - Project Schedule -

1D	Task Name	2006 2007 2008 2009 2010 IF IF I
2	Particle Synthesis Process and Micro Apparatus thru Surrogates	<b>FY06:</b> Synthesis Process Dev.
3	Particle Synthesis Studies	Using Surrogate Crystals
11	Particle Separations and Drying/Extraction	
15		
16	Lead Azide-specific processes and optimizations	
17	Literature search of lead azide particle synthesis	<b>FY07/08:</b> Synthesis Dev.
18	Perform lead azide experiments	w/ Lead Azide
22	Documentation of preferred process for producing lead azide microparticle	\$ 914
23	Demonstrate insitu characterization and DEP particle separation	
26	Benchtop synthesis/purification of lead azide meeting quality standards	<b>FY08:</b> Integrated System Dev.
27	Deliver benchtop system and SOP for producing crystals of lead azide	w/ Lead Azide
28		
29	Microfluidic System Integration	•
43		
44	Point of Application System	
45	Recommendation whether to proceed with Point of Application System	<b>FY09/10:</b> Decision
46	Develop Point of Application System in collaboration with DOD partners	to Build a Prototype
	Task Miestone 🔶	External Taska PASSE System
	t PASSE cond Thu 4/6/06 Progress Project Summary	External Milestone  Deadline
_	Page 1	Sandia
		J National

Laboratories

## Develop Synthesis Process and Micro Apparatus using Surrogate Crystals

Point of Application Microfluidic Synthesis of Sensitive Explosive

#### **Basis Objective** Establish efficacy of proposed processes; optimize apparatus Microfluidic crystallization of nanoparticles is a relatively and process parameters for best generic operation: new, small, but growing research area. Study mixing schemes and geometries for best nanoparticle Sandia has extensive experience and capability in crystallization; microfluidic chemical systems and apparatus from microChemLab. Biobriefcase. etc. Optimize processes for dextrination and particle growth Develop particle separations, solvent extraction Develop insitu characterizations **Deliverables/Schedule** Impact Process and micro apparatus to crystallize surrogate Demonstrates the efficacy of processes and micro inorganic nanoparticles, and to grow them into dextrinated apparatus in achieving synthesis of preferred particles microparticles; Demonstration of the process and apparatus for one or more surrogate crystals; with Defines processes and apparatus to be used in lead sufficient parametric study to select preferred parameters azide-specific development task; important for suggestive of optimization. Institutional Issues. **Milestones** Establishes processes and apparatus to be carried into 9/06 Demonstrate controlled crystallization of Integrated, scaled-up Point of Application apparatus. surrogates Demonstrate controlled growth of surrogates to 4/07 preferred particle size

7/07 Demonstrate insitu characterization; particle separations



### Lead Azide-Specific Processes and Optimizations

Point of Application Microfluidic Synthesis of Sensitive Explosive

Objective	Basis	
Demonstrate proposed microfluidic reactor processes and micro apparatus with lead azide; Alter proposed processes and apparatus to accommodate specific requirements of lead azide. Incorporate lead azide specific features; e.g. azide destruction system (ceric sulphate?) for safe shutdown. Demonstrate compatibility of laser diode-based insitu characterizations; compatibility of DEP E fields to lead azide particles	Sandia chemistry expertise and applied expertise in energetic materials. (SNL/NM, SNL/CA) Sandia/CA experience with energetic microfluidic systems, e.g. microthrusters (EK-pumped monopropellants and hypergolic propellants) Sandia/CA test cell facilities for containment of small quantities of energetic materials, up to 2 lbs. of TNT eqv.	
Impact Demonstrates the efficacy of processes and micro apparatus in achieving synthesis of preferred particles of lead azide	<b>Deliverables/Schedule</b> Process and micro apparatus to crystallize lead azide nanoparticles, and to grow them into dextrinated microparticles;	
Establishes processes and apparatus to be carried into Integrated, scaled-up Point of Application apparatus.	Milestones 10/06 Begin experiments with lead azide 02/07 Demonstrate azide destruction system 03/07 Demonstrate first crystallization of lead azide 06/07 Demonstrate compatibility of characterization, DEP 03/08 Demonstrate controlled growth of lead azide to preferred particle size	



## **Microfluidic system integration**

Point of Application Microfluic	lic Synthesis of Sensitive Explosive
---------------------------------	--------------------------------------

Objective Develop key technologies needed to effectively scale-up particle production to point of application quantities: • microchannel sheet microreactors • particle dextrination and growth microreactors • series interconnections of one sequential process path • parallel interconnection of two subsystems for capacity • develop particle separations (Dielectrophoresis or other) • integration of insitu characterizations	Basis Sandia has extensive experience and capability in fabrication and integration of microfluidic chemical systems and apparatus from microChemLab, Biobriefcase, etc.
Impact Demonstrates key technologies enabling scale-up of synthesis to point of application quantities; Defines processes and apparatus to be used in lead azide-specific development task; Provides a laboratory benchtop prototype microfluidic system to facilitate technology transfer to DoD partners Provides technical basis for decisions to proceed with the engineering and production of a full-scale Point of Application Apparatus	Deliverables/Schedule Laboratory benchtop prototype microfluidic system and operating procedure for synthesizing dextrinated lead azide microparticles; Preliminary Design for a Point of Application system. Recommendation/Decision whether to continue toward Point of Application-scale Engineering. Milestones 05/07 Demonstrate microchannel sheet reactor; 07/07 Demonstrate integrated synthesis of microparticles 03/08 Demonstrate integrated insitu characterization 07/08 Demonstrate integrated particle separations, extraction 09/08 Demonstrate laboratory benchtop prototype for lead azide




## Various Microreactor Designs Can Be Explored for Mixing and Crystallization Performance






## **Borrowed Support Components Facilitate** Our Microfluidic System Development

This initial microfluidic crystallization reactor system has been built up using pumps, valves, controllers, and fittings developed for Sandia's microChemLab and BioBriefcase projects.






## We've Begun Flow and Mixing Experiments Using a Microfluidic Crystallization Reactor





## Mixing in a Microfluidic Crystallization Reactor







With proper flow rates, good diffusional mixing can be achieved downstream in the microchannel



### Crystallizations Using Surrogates Provide Insight Into Effects of Variations in Reaction Parameters




All these crystals are beaker batch-formed, intended to serve as baseline comparison to microfluidic synthesis




Sandia National Laboratories


CaCO<sub>3</sub>: Na<sub>2</sub>CO<sub>3</sub> + CaCl<sub>2</sub> System

## We've Begun to Synthesize Surrogate Crystals in our Microfluidic Crystallization Reactor



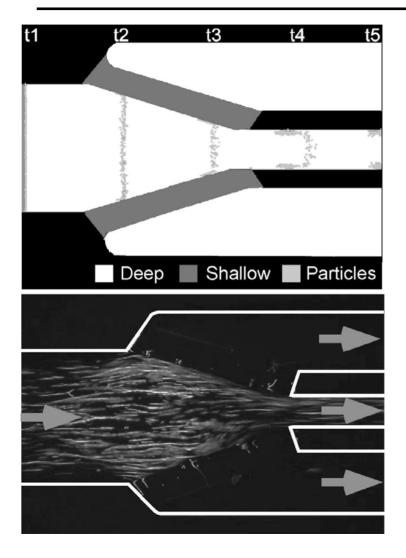


### CaCO<sub>3</sub>: Na<sub>2</sub>CO<sub>3</sub> + CaCl<sub>2</sub> System





# Sandia's Insulative Dielectrophoresis Should be a Key Microfluidic Means to Manipulate Particles



Analytical Modeling showing particle concentration resulting from iDEP "chevron" geometry

> Sandia's iDEP (Insulative Dielectrophoresis) technology can be used to concentrate and separate particles in a microfluidic flow

Experimental concentration of fluorescent polystyrene particles by iDEP "chevron" geometry



## Microfluidic Synthesis of Lead Azide - Summary of Progress Through FY06 Q2 -

- We've completed micromolds for molding plastic wafers containing various crystallization microreactors; We've used these micromolds to produce solvent-bonded wafer sandwiches (microchannels and cover) for experiments.
- For surrogate chemistry crystallization studies, we've assembled a microcapillary-based microreactor apparatus using custom components from related Sandia microChemLab projects. Underway are mixing tests and precipitation trials with 1<sup>st</sup> surrogate (CaCO<sub>3</sub>) and inorganic lead compound surrogates (PbSO<sub>4</sub>, PbWO<sub>4</sub>)
- We've are pursuing methods of materials characterization available at SNL/CA for nanoparticle outflow of microreactors. Dawn Eos light scattering photometer; Raman microprobe; IR; all can be coupled to capillary outflow.



# Acknowledgements

This Project is an FY06 new start project jointly funded by the DOD and DOE through a Memorandum of Understanding between the DOD with the DOE and Sandia National Laboratories.

The project team gratefully acknowledges Sandians Darren Hoke and Walt Wapman for their support for inclusion of this work in Sandia's project activities under the DOD/DOE Memorandum of Understanding. Acknowledgement is also due to former Sandians Brent Horn and Cindy Harnett for their involvement in the technical conception of this project, and to Cindy Harnett for the design of the initial microreactor wafers.

The project team also gratefully acknowledges Mr. James Wheeler and his colleagues at the Defense Ammunition Center for their interest in the potential of this work to improve the safety of storage and handling of lead azide for DOD ammunition applications.



# DEMILITARIZATION Environmental Support for the General Dynamics Demit Team 14<sup>th</sup> Annual Global Demil Symposium May 1 – 5, 2006

Carl S. Christiansen, EASE, Inc. Demil EH&S Specialist 801-539-0100 carlc@ease-inc.com


#### GENERAL DYNAMICS

Ordnance and Tactical Systems



## **Resource Recovery and Recycling (R<sup>3</sup>)**

- Propelling Charge Cans Used to Manufacture Rebar by Border Steel
- Border Steel Rebar Used to Build a Test Stand at Dugway Proving Ground (test new propelling charges and automated firing system)





## **IDIQ Background**

- Solicitation was released in 1998 for IDIQ contracts for the private sector to demil obsolete ammunitions
- One of the solicitation's primary requirements placed a very high priority on Environmental, Health, and Safety (EH&S) issues
- One of the two contracts was issued in May 1999 to General Dynamics
- EASE, Inc. contracted by General Dynamics to provide Environmental, Health, and Safety (EH&S) specialist support



## EASE, Inc. Demil Work


#### **Bomb Washout**



#### Confined Burn



#### **Base Hydrolysis**



#### Propellant Water Gel Blasting Agent





#### **The Beginning**

- EASE, Inc. worked closely with GD prior to the first solicitation, during the proposal process, and on-going since the first award
- EH&S strategy development prior to award in 1999
- Emphasis of EH&S importance written into Teammate contracts
  - EH&S federal, state, and local regulations and standards
  - Army and DoD regulatory and contractual requirements
- Demil database developed to track incoming and outgoing materials
- Close coordination with the Army



#### **General Dynamics EH&S Management**

- EH&S Management was and continues to be integral to the total General Dynamics program
- General Dynamics / Army Mission Statement
  - The Joint Demil Team is dedicated to providing safe, secure, and environmentally friendly demilitarization operations
  - We are committed to the continuous improvement of our systems, processes, and people, and resolution of all issues within the Team



#### **Shared Goals**

- Avoid personal injuries and environmental incidents
- Safe and secure handling of all explosive and explosivecontaminated material including no releases of energetics
- Capitalize on lessons learned and maximize best practices sharing
- Maximize R<sup>3</sup> including alternative technologies



### $R^3$

- The many definitions of R<sup>3</sup>
  - Resource Recovery and Reuse
  - Reduce, Reuse, Recycle
  - Recycle, Recover, Reuse
  - Reclaim, Reuse, and Recycle
  - Resource recovery, Recycle, and Reuse
  - Resource recovery, Reutilization & Recycling



#### **Waste Minimization**

- R<sup>3</sup> of 96+% by the General Dynamics Team
- Waste Minimization = Less Costs + Less Delays + Less Permitting
- Propellant Used to Improve Water Gel Blasting Agents Performance



#### NEW. . . BOOSTER SENSITIVE EXPLOSIVES

SLURRAN 430 Sturnan 430 is a high density, very high velocity explosive designed for severe blasting conditions... deep, wet holes... toe problems and/or the close spacings of ditching/trenching. This patented booster sonsitive explosive combines watergel with a major percentage of energetic propellant. Sturran 430 is proper for use in submarine blasting and extremely cold temperature applications.

CONTACT YOUR LOCAL DISTRIBUTOR OR SEC HALLOWELL OPERATIONS 316.597.2552 FAX 316.597,2905



High Explosives from Bombs used in Commercial Explosives



#### Waste Minimization (continued)

• Propelling Charge Cans used to Manufacture Rebar





#### **Environmental Assistance**

- Environmental Assistance provided to the Teammates by EASE
  - Conducted compliance audits and provided assistance to address and close out associated action items
  - Provided input for response to regulators and associated Code of Federal Regulations (CFR) citations and action items
  - Provided regulatory required training requirements table and summaries
  - Determination of R<sup>3</sup> regulatory requirements
  - Documented and provided 90 day storage area training requirements
  - Investigated and provided regulatory requirements concerning stabilizer content/categories and shipping



#### **Environmental Assistance (continued)**

- Environmental Assistance Provided to the Teammates by EASE
  - Conducted air dispersion modeling to estimate air concentrations resulting from blasting agents use
  - Summarized EPA satellite accumulation area requirements
  - Reviewed and provided regulations concerning article exemption route and associated qualifiers for Lead Toxic Release Inventory (TRI)
  - Ran the EPA's TANKS 4.0 program to estimate emissions from tank sources
  - Notice of Intent (NOI) and other environmental permit support
  - Reviewed hazardous waste and air regulator compliance and permit files




#### **Environmental Assistance (continued)**

- Environmental Assistance Provided to the Teammates
  - Cat D Propellant and Hazardous Waste designation interpretations
  - Provided assistance for completion of Biennial Reports
  - Drafted and updated an Integrated Contingency Plan (ICP)
  - Provided Federal Register regulatory updates and state regulatory updates
  - Regulatory research on fugitive emissions and whether included in Potential Emission Rates
  - Reviewing SARA Title III Section 312 Tier II reporting requirements; created tables of chemicals by amount and location for emergency planning purposes
  - Plus provided over 40 other similar assistance tasks



#### **Useful Tools**

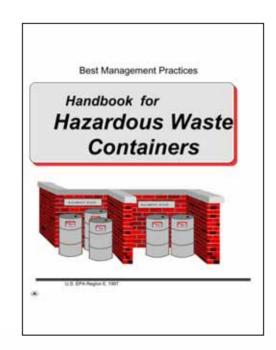
- EPA Protocol for Conducting Environmental Compliance Audits of Hazardous Waste Generators under RCRA
  - http://www.epa.gov/compliance/resources/policies/incentives/ auditing/apcol-rcragen.pdf





#### **Useful Tools**


- EPA Best Management Practices Handbook for Hazardous Waste Containers
  - www.epa.gov/earth1r6/6en/h/handbk4.pdf





#### **Useful Tools**

- DoD 4145.26-M Contractors' Safety Manual for Ammunition and Explosives
  - http://www.dtic.mil/whs/directives/corres/pdf/414526m\_0997/p414526m.pdf





#### **Continuing Support**

#### No reportable incidents, no environmental releases, no lost materials

- Focus on Safe, Environmentally Friendly, and Effective Demil
- Continue to Provide EH&S Support
  - Compliance Reviews
  - Regulatory Interpretations and Alerts
  - Positive Assistance to Teammates, GD, and the Army



#### **GD-OTS** Demil Team





Use of liquid (emulsion) explosives for bulk disposal of ammunition

### Dr. Dov Herskowits EMI (Explosives Manufacturing Industries Ltd) Lt. Col. David Levy IDF

### May 2006





- The problem: disposal of ammunition
- The problem cont.: disposal of high-risk ammunition
- The solution: commercial emulsion explosives
- Emulsion: overview
- Emulsion: properties
- The technology: general description
- The technology: optimized method for each application
- Applications: a non comprehensive list
- Applications: economics
- Examples and Results
- Summary and Conclusion





### THE PROBLEM

### disposal of ammunition



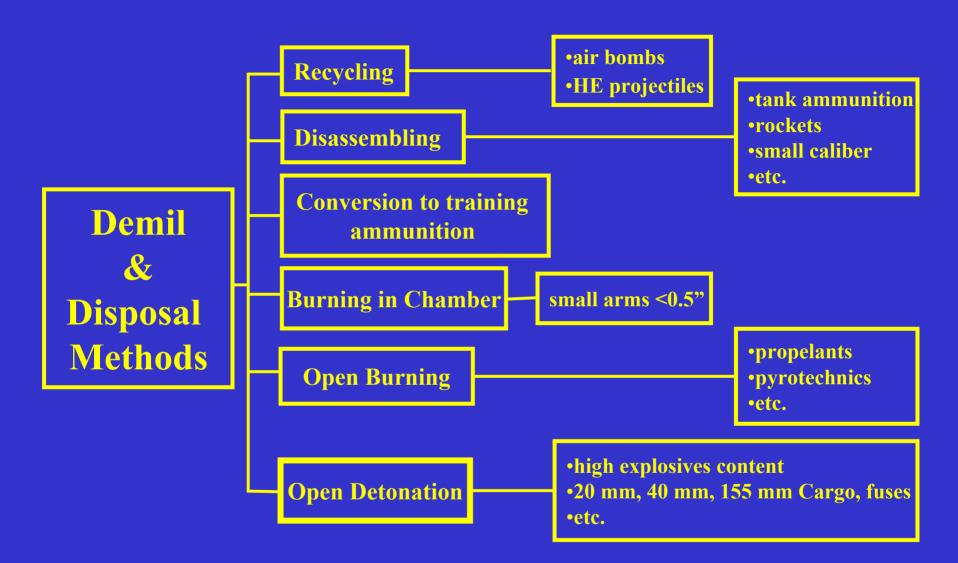


## 

in cooperation with the local industry (IMI, EMI, Red Wings, etc.) performs a large number of demil projects







Some types of ammunition can't be economically or technically disposed of but by OD





### THE PROBLEM cont.

### disposal of high-risk ammunition





- There is a special need for disposal of highrisk ammunition, which:
  - Poses high personal risk when disassembled,
  - Incurs high disposing costs
  - Involves use of sophisticated incinerators and disassembling systems or use of military explosives for OD
- IDF looked for a safe, cost effective method for disposing of such ammunition





### THE SOLUTION

### commercial emulsion explosives





- The solution a well established, low cost, widely available family of commercial emulsion explosives.
- Safely transported, easily handled and poured using a commercial pumping system.
- Millions of tons are yearly manufactured and used in quarries and construction blasting for over 40 years.
- Various technologies serving the market.
- EMI is using the Austin Powder technology owned by Austin Powder corporation of Cleveland, OH.





### **EMULSION**

overview





- The emulsion explosive is comprised of a non-explosive premix and a sensitizer.
- The premix consists of fuel oil and an aqueous solution of ammonium nitrate, and categorized as class 5.1.
- There are two methods of sensitization to get a class 1.5 explosive:

# *Micro-balloons*, which are added during manufacture.

*Gas micro-bubbles*, generated by the addition of two sensitizing\_\_\_\_ solutions to the premix at the blasting site.













### properties

### **EMULSION**

	Micro-balloons sensitized	Gas sensitized
VOD [m/s]	<b>5900</b>	5200
Density [g/cm <sup>3</sup> ]	<b>1.2</b>	< 1.2
		reaction dependent
Shelf life	up to 6 months	hours
Flow [kg/min]	<b>Example 150</b>	

**Impact and friction – no detonation Open fire – no detonation** 







### general description





Placing the ammunition within an open container or pit.

Pouring of a predefined volume of emulsion explosive on top of the confined ammunition.

Initiation of the emulsion explosive.

Which initiates the ammunition.

Almost complete destruction of the ammunition.







### THE TECHNOLOGY

optimized method for each application





### Application related optimization:

- Confinement
- Ratio between emulsion and ammunition volumes
- Batch volume
- Distribution of emulsion within confinement





### **APPLICATIONS**

a non comprehensive list





- Cluster projectiles
- HC based smoke projectiles
- Illumination projectiles
- Fuses
- Small caliber ammunition
- Ammunition with low explosive to metal ratio.





## **APPLICATIONS**

economics





#### **Disposal of 38,000 cluster projectiles M449**

# 32 days 6 workers/day 700 tons of emulsion explosives 0 duds





#### **Disposal of 560,000 20 mm cartridges**

# 4 days 10 workers/day 50 tons of emulsion explosives 0 duds





Description		
Quantity	4600	4600
Capacity per day	800	1600
Manpower	20	4
Disposal duration in days	6	3
Cleaning duration in days	1.5	0
Duds	~2 ‰	0 ‰



with Red Wings permission



#### **EXAMPLES & RESULTS**

# **Cluster Bombs M449**



# 130 mm WP Projectiles Captured in Lebanon











# 130 mm WP Projectiles Captured in Lebanon

**Emulsion versus AT mines** 







#### **Emulsion** – NO DUDS



# AT Mines –Fuming And ... One hour after....







# 155 mm Illumination Projectiles & 155 mm HC Smoke Projectiles











#### 20 mm Cartridges











#### **SUMMARY and CONCLUSION**





- This method enables bulk disposal of high risk types of ammunition
- reducing the risk involved in individual handling of each and every item.
- The bulk disposal, as opposed to the individual disposal, offers
  - a safe,
  - cost and labor effective solution to the disposal of ammunition in general and high risk ammunition in particular.







#### Contact dovh@explosives.co.il





# **Canister charges**

#### Problem with old munitions in the stockpile

Joakim Hägvall



# People behind this presentation

FOI- Swedish Defence Research Agency Joakim Hägvall



FMV- Swedish Defence Materiel Administration Anna-Helena Brandt



SRSA - Swedish Rescue Services Agency

Karin Alverbro



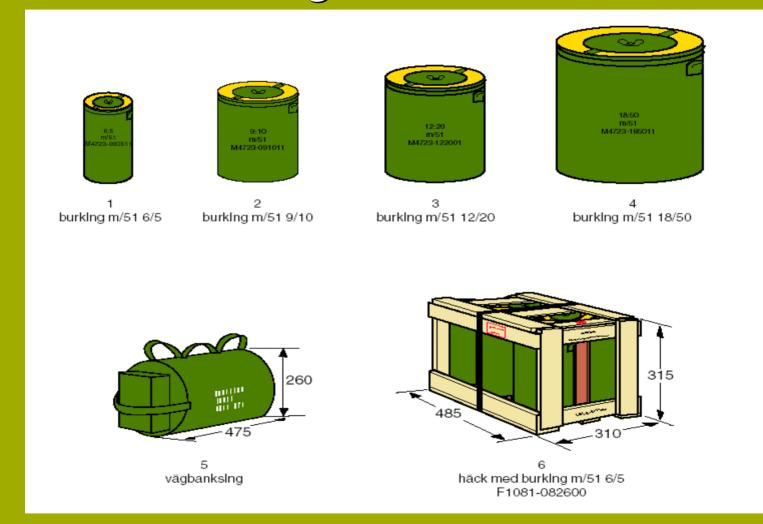


# What is a Canister charge

- Inexpensive
- ----> Easy to use



#### Canister charge





### **Specification of Canister charges**

-----> Based on a explosive called Nitrolite



### Nitrolite

 $\rightarrow$  Ammonium Nitrate (NH4NO3)76,4 % $\rightarrow$  Nitroglycol (NGL)6,4 % $\rightarrow$  TNT products11,7 % $\rightarrow$  Wooden flour2,0 % $\rightarrow$  Silicon iron1,0 % $\rightarrow$  Parrafin0,5 %



### The issue





#### Action taken place before 2000

- → Problem noted ~1950-75 → No action
- Problem noted ~1982, the gas is analyzed, the concentration of hydrogen is below 4%
- → Decision made to vent the swollen canisters → No action
- → Demil decided of canister charges 2000. Problem noted → Assessment ordered





- It was decided to demil the canister charges
   Demil company ask why some canisters has broken the wooden bracers that contains them
- A hazard assessment was made by FOI



#### Results of the assessment

- Risk analysis studied difference between swollen and non-swollen canisters
- The analysis found that the swollen canisters were not more hazardous than non swollen



#### Decision

- Swedish Rescue Service put a handling stop for the canisters due to classification
- An expanded risk analysis was ordered from FOI



### Expanded risk analysis

- -----> How would the canisters be handled?



What had happened with the nitrolite? to react with wood Test were made to see if this is possible Ageing test in 65°C Ammonium nitrate, water and wood powder (dry) Ammonium nitrate probably reacts with wood

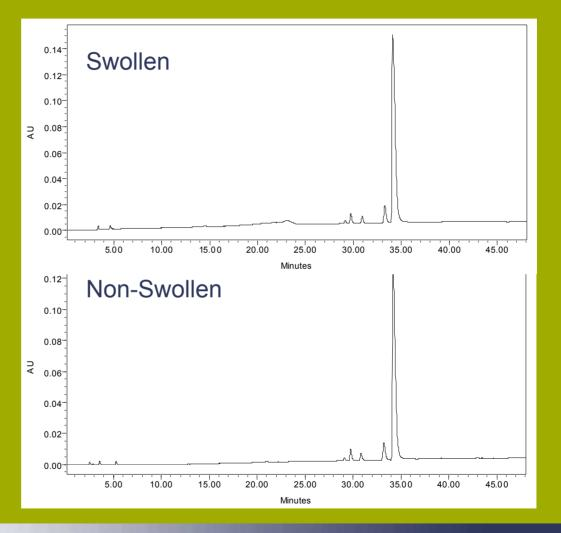


How did this affect sensitivity and hazard
No "new" canister charges available
Not possible to make "new" nitrolite
Previous assessment compared swollen to non-swollen



### Swollen canister compared to non

Swollen HPLC EtOAc

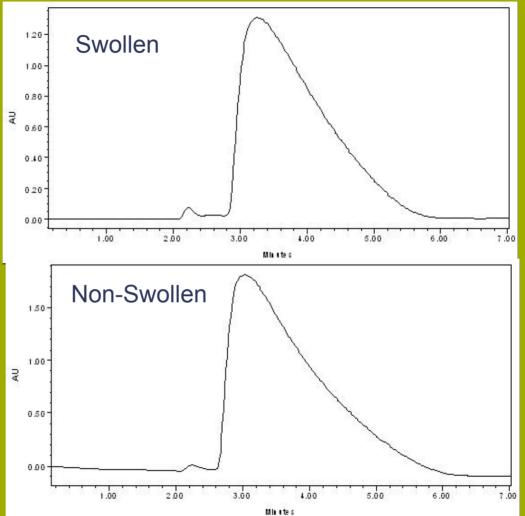




### Swollen canister compared to non

swollen

----> Water





# Sensitivity

Previous assessment didn't tell since swollen and non-swollen were the same

- Old data show that impact sensitivity should be around 20 J (BAM fallhammer, 2 kg)
- New impact test gives result of about 7 J



#### The result of the risk analysis

The swelling of canister are probably because ammonium nitrate reacts with wood

It is possible that the nitrolite is significant more sensitive to impact now than old values suggest

12 m drop test should be done with the canister charges




#### Testing

Five 20 kg canisters were dropped from 12 m
 Swollen canisters were chosen
 The drop orientation differed





# **Testing II**





# **Testing III**

No detonation or deflagrationNo penetration of canister







### Decision 2

Due to the result from the 12 m drop test the canisters were allowed to be transported

Swedish Rescue Service decided that it was allowed to transport the canisters shorter distances within Sweden

Immediate demil of the canisters were ordered and all storage facilities were emptied of canisters



### Progress report

Due to Swedish environmental regulation it was not possible to demil all at once

----> Demil was performed under three year

Summer of 2005, the last of the canisters were destroyed



# The end





#### Discussion

- No one owned the problem
- People got used to the swollen canisters
- Assessment was made on incomplete information
- ----> Decision maker didn't se the problem



## "Success is going from failure to failure with no loss of enthusiasm."

**Winston Churchill** 



#### **2006 Global Demilitarization Symposium & Exhibition**

Indianapolis, IN

Wednesday 3 May 2006

#### AUTOMATED TACTICAL AMMUNITION CLASSIFICATION SYSTEM (ATACS) APE 1996

Bruce G. Ramm Non-Destructive Test Manager SJMAC-DEE DSN 956-8978

bruce.ramm@us.army.mil









- What is ATACS (APE 1996)?
- History
- Actions
- Current Status
- Technological Improvements
- DAC APE NDT Technologies



## What is ATACS (APE 1996)



# <u>Automated Tactical Ammunition Classification</u> <u>System</u>

- Automated Inspection/Sorting Machine for Unlinked Small Arms Ammunition (SAA).
- Function of Machine.
- **Operating Environment.**
- User Friendliness.







#### Email from BG Radin to BG Rafferty, CG JMC, 29 Feb 04

**Guys**:

The scope of effort here has been ~ 10M rounds of A059 alone! There HAS to be a better way to do this, and if not, we need to invest in a better way. We will be doing this RSOI for some time and the potential for savings is great given the amount of ammo we will go through as one unit replaces another.

**BG Bob Radin** 

**CFLCC C-4** 

CG, AMC SWA







- DAC was requested to develop an automated inspection/sorting machine for installation in Camp Arifjan, Kuwait.
- Automated equipment to sort bulk: 5.56mm, 7.62mm, 9mm, 45 caliber and 50 caliber ammunition and inspect for:







- Chambering dimensions and concentricity.
- Bent bullet tips, dents and corrosion.
- Perforated cartridge cases.
- Dents in cartridge cases.
- Discolored and/or corroded cartridge cases.
- Sorting by color of bullet tip (tracer, ball, etc.).
- Sort out foreign SAA .







- Inspection rate to be at an average of 1 2 cartridges per second.
  - 120 cartridges per minute.
  - 7,200 cartridges per hour.
  - 86,400 cartridges per 12 hour shift.
- Small footprint (102"L x 78"W x 96"H).
- One button ease of operation.



### **ATACS (APE 1996) in Action**











- The DAC Equipment Engineering Division identified an existing Small Business Innovative Research Contract (SBIR).
- Reprogrammed existing Ammunition Peculiar Equipment (APE) dollars.







- Initiated a collaborative research project between DAC and Cybernet Systems, Ann Arbor, MI.
- Eight months from problem identification to equipment fielding (only 90 days from design and manufacture to field the ATACS (APE 1996)).



#### **Current Status**



- ATACS #1 installed at Camp Arifjan, Kuwait -25 Oct – 11 Nov 2004
- ATACS #1 in production at Camp Arifjan.
  - To date ATACS #1 has successfully inspected/sorted over 1.5 million rounds of SAA for reclassification for use in training.
  - Use of the ATACS has completed this process using only 1 – 2 personnel, whereas the previous process of manually performing this process took from 20 – 30 personnel.



### **Camp Arifjan Challenges**



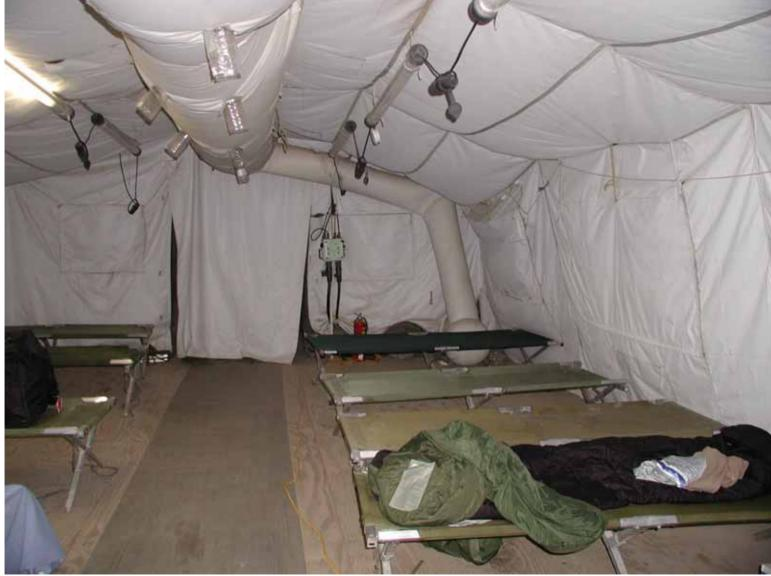
































**Current Status (cont)** 



- ATACS #2 completed and undergoing validation testing at DAC (six sigma continuous improvement process).
- Add-on vibration/downdraft table being designed to pre-clean the SAA prior to automatically being fed into the hopper of the ATACS (APE 1996).



**Current Status (cont)** 



- Once validation testing is completed the second ATACS will be ready for installation at any DOD site, as directed by HQ.
- Possible choices are Forts: Irwin, Polk, Hood, Bragg, Benning or Riley.





#### Technological/Portability Improvements

- Contract is underway to redesign the ATACS to be more robust and transportable.
- Addition of Optical Character Recognition to read head stamps and inspect primers.





### Technological/Portability Improvements (cont)

- Next generation ATACS (APE 1996) designed to interface into a selfcontained enclosure (Milvan, etc.).
- This self-contained Enclosure to be selfsupporting. System will be supplied with all utilities (generator and air compressor) and all ancillary equipment.



### Technological/Portability Improvements (cont)



- Assimilation of this technology to manufacturing plants.
- Determine feasibility of using the ATACS (APE 1996) for the sorting of spent brass.



ON THE LINE







DAC APE NDT Technologies



- Computerized Tomography/Digital Radiography Systems (APE 2257).
- Portable Small Item Automatic Real-Time X-Ray Examination System (PORTEX).
- Automated Conveyor & Robotics System (APE 2263).
- Real-Time X-Ray Systems (Image Intensifiers, Amorphous Silicon Flat Panels, Linear Detector Arrays, etc.) APE 2223.





- Transportable Lead Rooms (APE 2264).
- 4 MeV Linear Accelerators (APE 2224).
- 320 KeV X-Ray Systems (APE 2248).
- Radiographic Inspection & Systems.
- Ultrasonic Inspection & Systems.
- Magnetic Particle Inspection & Systems.
- Liquid Penetrant Inspection & Systems.
- Machine Vision Systems.
- All NDT personnel NAS-410 Certified.

#### **Progress on Recovery of Magnesium** from Obsolete Pyrotechnic Flares

**Stuart Nemiroff** 

Army Armaments Research, Development and Engineering Center Picatinny Arsenal, NJ





Dan Burch Naval Surface Warfare Center, Crane Division Crane, IN

Ralph Hayes

El Dorado Engineering, Inc., Salt Lake City, UT



Kevin Hansen and Thane Morgan TPL, Inc., Albuquerque, NM

2006 Global Demilitarization Symposium and Exposition 1-5 May 2005 Indianapolis, IN



### **Project Team**

#### Joint Service Partners:

- U.S. Army RDECOM-ARDEC
- U.S. Navy NSWC, Crane Division
- U.S. Army Crane Army Ammunition Activity

#### Industrial Partners:

- TPL, Inc.
- El Dorado Engineering, Inc.
- Program Sponsors:
  - U.S. Army Product Manager for Demilitarization
  - U.S. Army Defense Ammunition Center

### **Project Objectives**

- Design, build, and operate a prototype process for the recovery of magnesium (Mg) from obsolete or unserviceable illuminating rounds
- Requalify and use recovered Mg in new munitions





#### Reduce demil backlog of illuminating candles

- Approximately 110,000
- Implement an R<sup>3</sup> effort
  - 350,000 pounds of Mg for reuse or sale
  - 240,000 pounds of sodium nitrate (NaNO3) by-product to sell instead of dispose



## Lowers the cost of Mg to DoD customers Estimated savings is up to \$10 per pound of Mg

## Avoids incineration and potential environmental impact

#### Eliminates single point failure in Mg supply

#### **Supports PM Demil's R<sup>3</sup> strategic goal**

### Project Backgound

- Onder a Navy Phase 1 SBIR Project initiated in 1996, TPL developed a bench-scale process to recover Mg from illuminating flare compositions
  - Used anhydrous ammonia to extract NaNO3 and binder
- Process continued to evolve under Phase 2 SBIR, but problems persisted
  - Working with ammonia at required temperatures and pressures
  - Removal of flare composition from candle cases

### Project Backgound con't

Multi-service interest in recovered Mg fostered Army/Navy partnership in 2000 on Phase III SBIR project funded under Army Demil R&D Program

- Developed pilot-scale waterjet process to remove flare compositions from candle cases
- Switched from ammonia extraction to water extraction; there was no Mg loss to oxide as long as temperature was kept low and contact time was short
- All process steps demonstrated at the pilot-scale by TPL (Waterjet by NSWC)
- Data used to develop a conceptual design for a prototype process
- Recovered Mg successfully tested in M127 Hand Held Signal.

# Results of Waterjet Washout Testing at NSWC-Crane

#### 4.2-inch and 60-mm Illum Flares



## Magnesium Recovered in TPL Pilot Plant



## Current Program

Under the continuing Phase III SBIR Project, a 3-stage effort has been undertaken

- Stage 1: Detailed design of the prototype process
- Stage 2: Procurement, fabrication and shipment of prototype process equipment to CAAA
- Stage 3: Installation, start-up, demonstration and validation
- El Dorado Engineering selected as the engineering contactor
- Process will transition to support demil workload in FY 08.

## General Requirements for Prototype Process

One or two ten-hour shifts per day

- Recover 300 lbs of specification grade Mg for each shift
- Capability to process candles from 14 types of munitions

60-mm Mortars	155-mm Projectiles
81-mm Mortars	2.75" Rockets
4.2" Mortars	Mk 45 Aircraft Flares
105-mm Projectiles	LUU 2B/B Aircraft Flares

 Safely handle any hydrogen generation as well as all waste streams

### Current Status

- Building at CAAA has been selected
- Detailed design is complete
- Procurement, fabrication and pre-shipment testing of long lead-time equipment item is nearly complete
- Plans are in place to complete procurement, fabrication and shipment to CAAA of all remaining equipment this year.

## Magnesium Recovery Prototype Plant

- The MRPP consists of all the required equipment to:
  - Remove illuminant from a wide variety of military flares
  - Separate & recover magnesium in a directly usable form
  - Separate & recover sodium nitrate for reuse

## Magnesium Recovery Prototype Plant

#### The MRPP equipment is sized to produce 300 lbs of Mg / shift

This requires a wide range of production rates

- 60 mm M83A3 1,129 / shift
- 4.2 M335A2
- 105 mm M314A2
- 155 mm M118A2
- LUU2

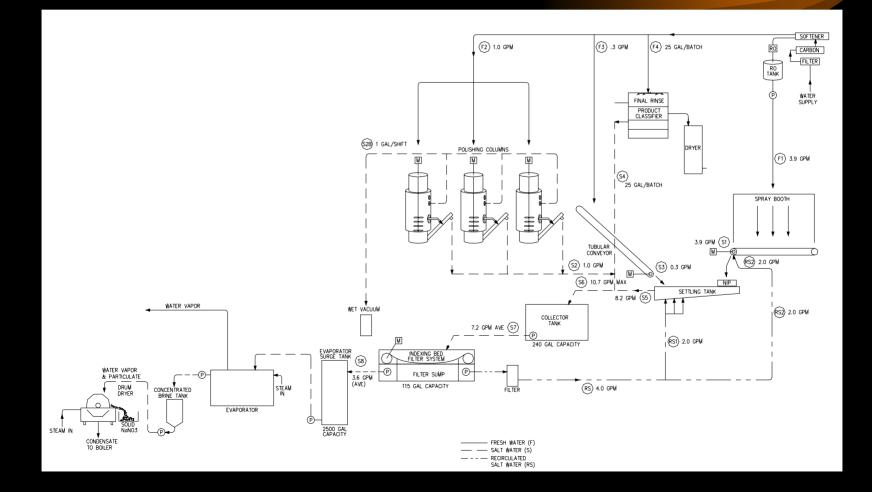
372 / shift

276 / shift

129 / shift

26 / shift

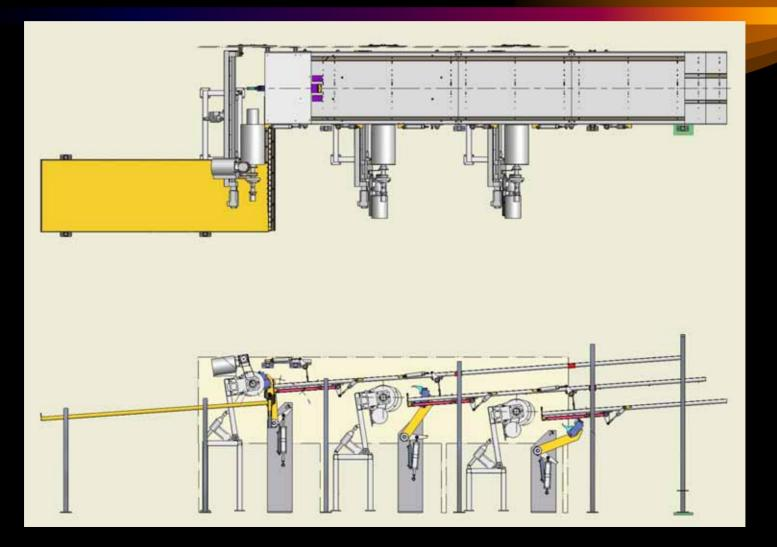
# Magnesium Recovery Prototype Plant Equipment Layout



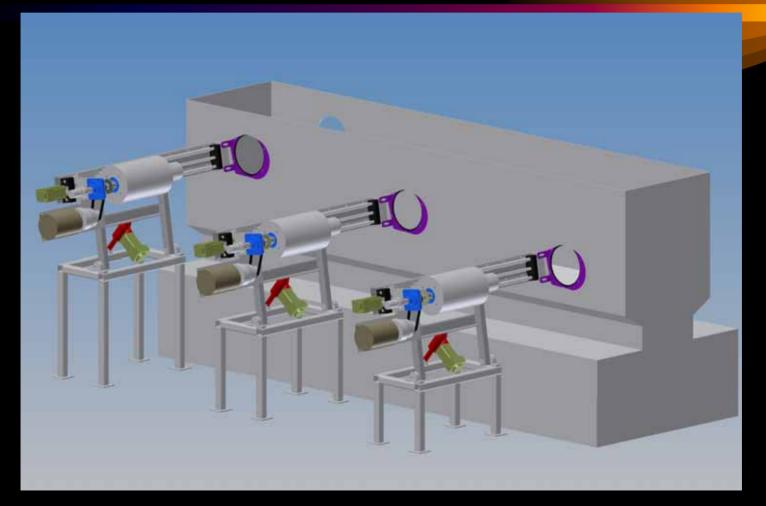
### Current Work

- Prioritized Fabrication
- Candle Handling/Rotary Chuck
- Mg Drying
- Tubular Conveyor

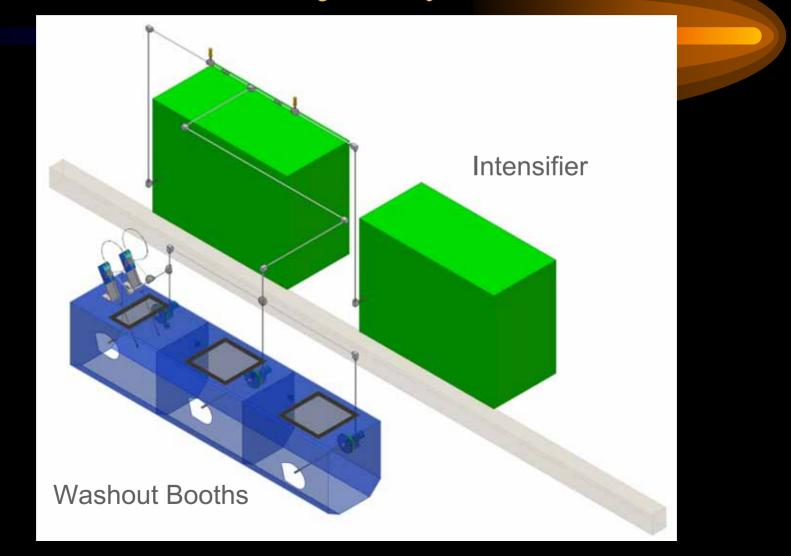
# Magnesium Recovery Prototype Plant Candle Handling System



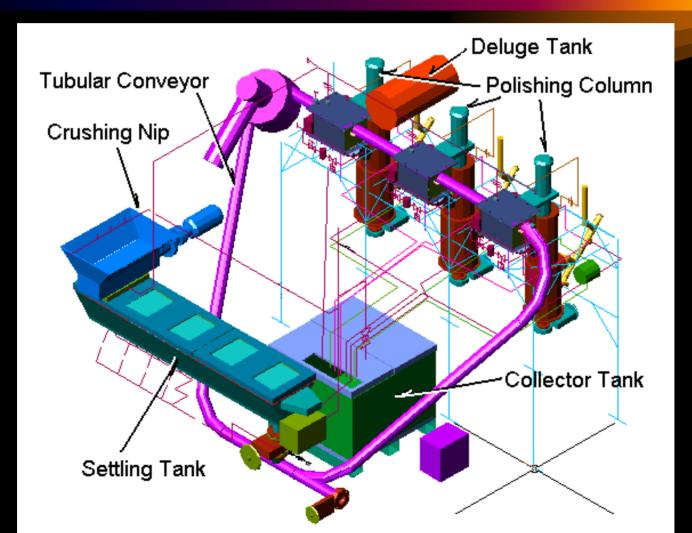
# Magnesium Recovery Prototype Plant Rotary Chuck



# Magnesium Recovery Prototype Plant Waterjet System



# Magnesium Recovery System Plant Tubular Drag Conveyor



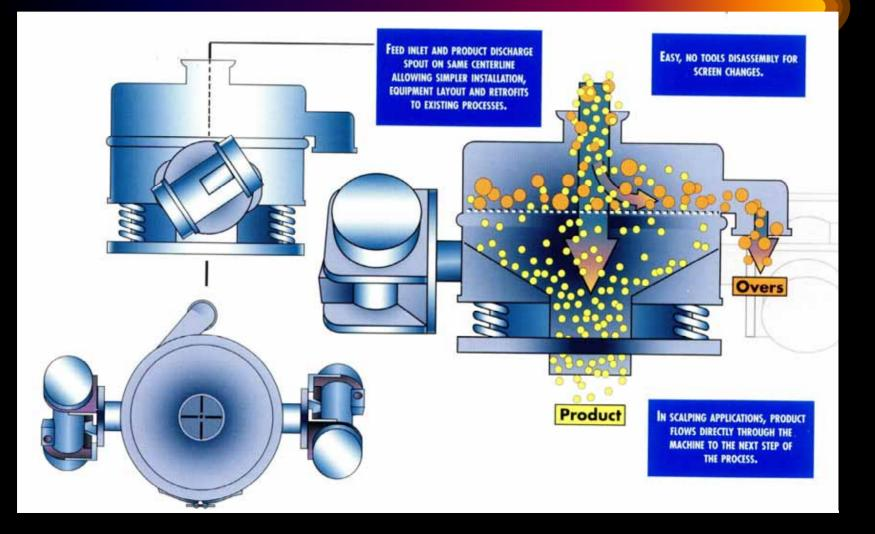
## Tubular Drag Conveyor



- Moves ground magnesium from the settling to the polishing columns.
- Separate discharge gates to fill polishing columns separately.








#### TEST SET-UP

- 2 Horsepower Shop Vacuum
- Duct Section (for velocity/flow measurement)
- Air Capture Drum (Relative Humidity #2)
- Hand Held Hygrometer
- Excess Water Catch Basin (under the SWECO)
- 40" SWECO Low Profile Separator (60 Mesh Screen)
- Air Capture Drum (Relative Humidity #1)
- Industrial Dehumidifier





## Magnesium Recovery Prototype Plant

Project Status

Fabrication of priority items underway

 Next step is to procure and fit up all equipment connected in the flare washout area



- Mg can be recovered via water extraction and purified by agitation in water
- Optimization of the pilot plant has reduced cost to recover Mg
- Customer support has been obtained in both Army and Navy for reuse in illumination rounds, signals, trip flares, and tracers
- Prototype facility start-up is planned for CAAA in FY 07/08
- Implementation of this technology avoids incineration, implements R<sup>3</sup> and provides the Services with cost-effective source of Mg that is no longer dependent on a sole source of supply.



#### Ultrasonic Fragmentation and Separation of Cast Energetic Materials



David Emery U.S. Army Armament Research, Development and Engineering Center Picatinny Arsenal, NJ

> Catherine Malins and Randal Johnson TPL Incorporated, Albuquerque, NM

2006 Global Demilitarization Symposium and Exposition 1-5 May 2006 Indianapolis, IN



- Develop a process to ultrasonically fragment, and recover energetic material
- Design, build, and operate a pilot-scale process for the recovery of energetic materials from obsolete or unserviceable munitions
- Develop a conceptional design for large-scale prototype facility



 Develop and demonstrate technology for cast-loaded explosives (e.g. TNT, Composition B) in medium and large caliber ammunition

 Safely fragment and remove the explosive from projectiles using directed ultrasonic energy

 Apply directed ultrasonic energy to composite type explosives for a novel recovery method (new start SBIR)



#### **Benefits**

 Eliminates OB/OD and implements resource recovery and reuse (R<sup>3</sup>), a strategic goal of PM Demil

#### •For cast loaded munitions provides advantages over autoclaving

-Faster

- -No pink water generation
- -Cleaner metal parts

-Anticipated lower costs

 Sonication is also applicable to high melting point and polymer-bonded materials for which other demil methods are not suitable (new SBIR)



In 1995, ARDEC issued a Broad Agency Announcement requesting new ways of removing cast loaded explosives

- Fluorochem, Inc, Asuza, CA proposed use of ultrasonic energy for removal
- Contract awarded to Fluorochem under the Army Conventional Ammo Demil Program
- Conducted literature search, conducted inert ultrasonic removal tests and investigated sonication fluids



Under an Army SBIR, initiated in 2002, TPL developed a bench-scale process to remove TNT and Comp B from mortar rounds (81-mm)

- Use of ultrasonic energy and alcohol
- TNT recovered as granular material, Type III and Comp B recovered as granular material, Type II



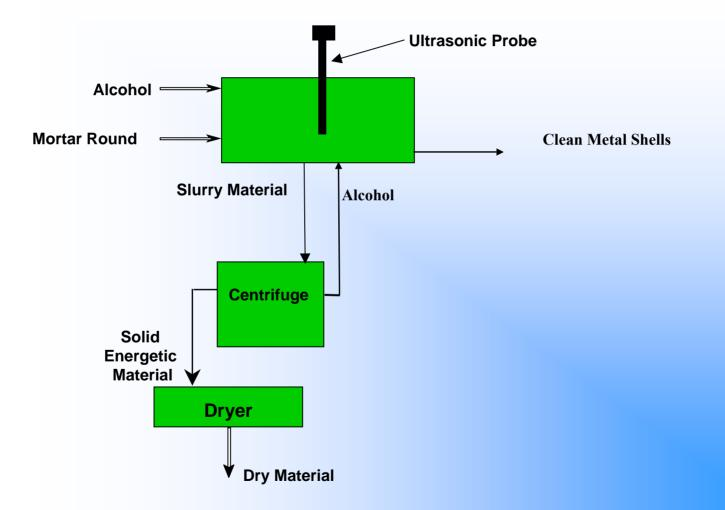
An unexpected outcome of sonication of Comp B was the ability to separate the material into the constituents of TNT and RDX by selecting the appropriate solvent and filtering conditions

 Separation has also been demonstrated for Octol, which can be separated into TNT and HMX

 Separation is being investigated under a new SBIR project



#### **Concept Block Diagram**





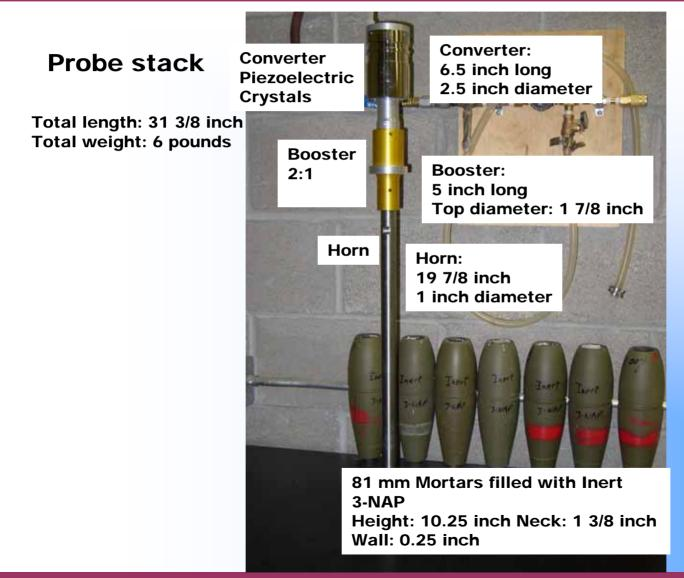
#### Pilot Plant Facility General Requirements

#### •Use the same sonication tank and basic equipment for TNT, Comp B, and polymer-bonded explosives

•Sonication tank is designed to switch between 81mm mortars, 60mm mortars, and 120mm projectiles. Future modifications will allow flexibility in handling other types of munitions



#### **Sonication Equipment**





#### **Sonication Equipment**



Sonication tank positioned above centrifuge.



Sonication tank in movable frame



#### Shells positioned in tank.



Lift plate holds 6 sonic probe converters.



#### **Sonication Equipment**



Sonication tank in bay 6A

Probes attached to lift plate

Vacuum cone dryer in bay 6B



#### Facility at Ft. Wingate Army Depot, Gallup, NM



**Building 542** 



**Control building** 



**Control building interior** 



#### **Ultrasonication Status**

- Pilot plant equipment installation is essentially complete
- Software for remote control is being updated and video system is being installed
- Operations scheduled to begin May 15 2006



#### **Key Pilot Process Features**

- •Manual loading of sonication tank
- High power sonication using6 sonic probes
- •Custom designed sonic horn design
- Alcohol as sonication fluid

•Sonication in batch mode

•After fragmentation and removal from shell, use centrifugation or other methods to separate energetic material from alcohol

•Recycle the alcohol to reduce waste stream

Dry and package the recovered energetic material



Ultrasonication Current work

- Complete the installation and use inert material to demonstrate the pilot plant sonication tank
- Operate using live material: TNT, Comp B and other PBX type materials
- Determine operating parameters



# Sonication

Under a new SBIR contract awarded in Dec 2005 TPL has researched and demonstrated the separation of polymer bonded explosives for:

- PBXN-106 (RDX /BDNPA/F / Polyethylene glycol)
- PBXN-101 (HMX / Laminac / Styrene)
- PBXN-8 (RDX / Steric Acid / Cellulose)
- PBXN-9 (HMX / Polyacrylic elastomer / DOA)
- PBXN-4 (DATB / Nylon)
- Comp A3 (RDX / Wax)
- LX-14 (HMX / Estane)
- Magnesium flares 4.2 (Granular Magnesium / Epoxy / Polysulfide)



- Demonstrations / validation of pilot plant
- Collect data on operating parameters
- Complete conceptual design for large-scale prototype plant
- Continue new SBIR effort on separation



Rate of material removal for autoclave method for 81-mm mortar round:

•TNT:	31 minutes
Comp B:	51 minutes

•Rate of material removal for sonication method for 81-mm mortar round:

TNT: 20 minutes(35% improvement)
Comp B: 23 minutes(55% improvement)



 TNT and Comp B can be safely removed by fragmentation using ultrasonic methods Material will be available for military or commercial reuse Sonication can separate Comp B, Octol, PBX and magnesium flares into their original component materials PBXN type explosives containing HMX, RDX, TATB, and metal containing materials can be safely sonicated, and separated into component materials Implementation of this technology avoids incineration and implements R<sup>3</sup>



# Recovery and Reuse of Core Ingredients from Decommissioned/Obsolete Gun Propellant

N. Orbey, Chunyong Wu, Lev Bormberg, E. Hicks Foster-Miller, Inc. Ed Jahngen, Umass Lowell

2006 Global Demilitarization Symposium May 2006





#### Acknowledgments

- This research is supported by the United States Army RDECOM-ARDEC, Picatinny Arsenal through Small Business Innovation Research (SBIR) funding
  - Phase I Contract No. DAAE30-03-C-1030
    - Completed 12/2003
  - Phase II Contract No. W15QKN-04-C-1012
    - In progress







#### **Presentation Overview**

- Description of the problem
- Brief overview of R<sup>3</sup> demilitarization
- Foster-Miller's demil process
- Process kinetics
- Pilot-plant demonstration





#### **Description of the Problem**

- DOD stockpiles of obsolete, excess, and off-spec munitions
  - Millions of pounds of multi-base gun propellant exist, some as bulk material, some in yet-to-be demilled rounds
  - Stockpiles are growing despite efforts to reduce
  - Basic cost of OB/OD disposal ~\$900/ton
- Currently no domestic source of nitroguanidine (NQ)
- R<sup>3</sup>-type recovery process desired for gun propellant formulations





# Resource Recovery and Reuse (R<sup>3</sup>)

- Requirements for explosive wastes processing
  - Safety
  - Recover valuable energetic materials for reuse and/or produce high value by-products
  - No discharge of toxic-materials to the environment
  - Cost-effective
  - Capable of high throughput for bulk processing



#### **Foster-Miller Solution**

 Develop a cost-effective and safe process for NQ, NC, and NG recovery from waste gun propellants and assess the viability of a commercial-scale operation





#### Foster-Miller Solution R<sup>3</sup> Products

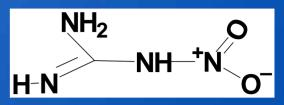
- Nitroguanidine (NQ) suitable for reuse by the military
- Nitrocellulose (NC) in a form useful for industrial and biomedical applications
- Nitroglycerin (NG) suitable as a feedstock for the pharmaceutical and blasting industries

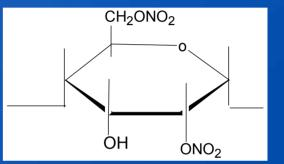




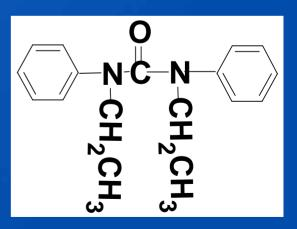
# Gun Propellant Compositions

Component	M30A1*	<b>M31</b>	
Nitroguanidine, NQ	47	54	
Nitrocellulose, NC	27	20	
Nitroglycerine, NG	22.5	19	
Ethyl centralite, CNT	1.5		
Dibutylphthalate, DBP		4.5	
2-Nitrodiphenylamine, NDP		1.5	
Potassium nitrate, KNO <sub>3</sub>	1.85		
Potassium sulfate, K <sub>2</sub> SO <sub>4</sub>		1.0	
Graphite	0.15		
* Used by FMI for process development			





 $\rm CH_2ONO_2CHONO_2CH_2ONO_2$ 

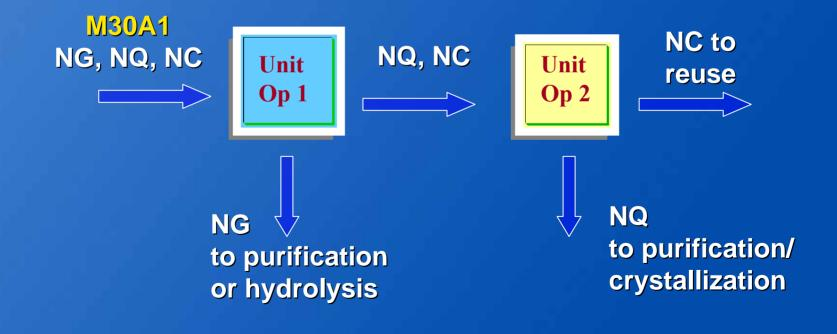






# **Foster-Miller Solution** Simplified Process Schematic

Nitroglycerin Extraction Nitroguanidine Extraction





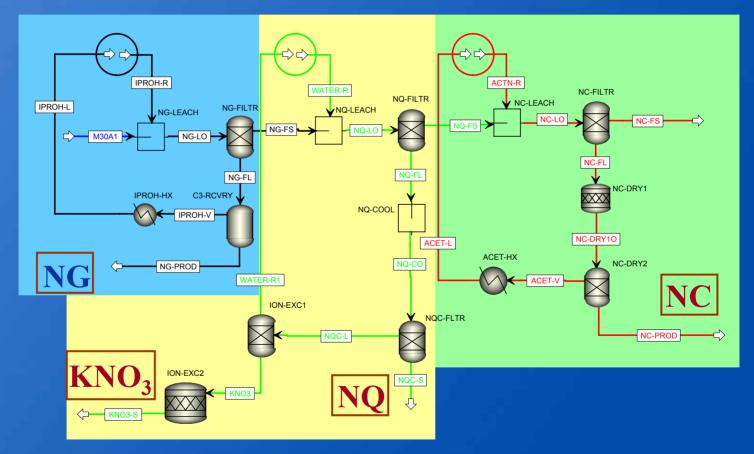
#### Advantages of Foster-Miller's Solution

- ✤ Simplicity
- Safety
- Benign processing conditions
- Non-aggressive reactants
- Operator-friendly
- Recovery of valuable products from hazardous wastes





# Foster-Miller Solution Process Flow Sheet





# Nitroguanidine Recovery

 Recover NQ as a commercially-viable product for propellant manufacture

 Military is target market (NQ is currently imported – sole source of supply is undesirable situation)

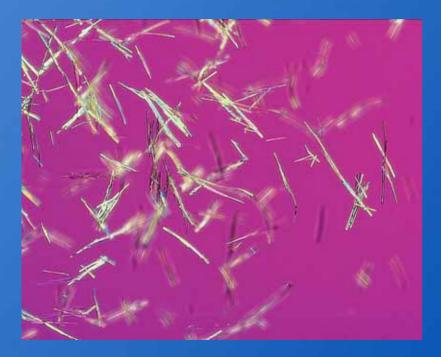
#### **Post-processing**


Purification and re-crystallization





### Nitroguanidine Characterization NQ Crystals From Commercial Sources










# NQ Recovered Via Foster-Miller Process From M30A1 Gun Propellant









#### Nitrocellulose Recovery

- Recover NC as a commercially-viable product
- Products currently under target industry evaluation
- Potential markets include biomedical and coating industries





# **Recovered Nitrocellulose Coating Industry Market**

#### **Evaluated as a coating ingredient**

- 1. Replacement for high-cost component
  - No adverse effects on performance
- 2. Additive to existing formulation
  - Significantly increased hardness

#### **Post-processing**

- 1. Cross-link with diisocyanate
- 2. Adjust viscosity with selected solvents





### Nitroglycerine Recovery

- Recover NG as a commercially-viable product or hydrolyze and discharge to contained landfill
- Commercial markets not yet established
- Potential markets include explosives, medical and organic chemical industries





## Foster-Miller Solution Highlights Past Year

- Dissolution Kinetics
  - Laboratory study
  - Relative extraction rate of each component
  - Amount and temperature of solvents
- Pilot Plant Demonstration (with TPL, Inc)
  - 5 lb batches (30-times scale up)
  - Demonstrate process feasibility
  - Address safety concerns
  - Recover raw products for upgrading studies





#### Foster-Miller Solution Highlights (continued) Past Year

- Planning for Large Scale Prototype
  - Working agreement with Gradient Technology, Inc
  - Sourcing funding for commercial-scale demonstration
- Markets for NC, NQ
  - Income source
  - Reduced costs
  - Potential markets for NG





# **Dissolution Kinetics Objectives**

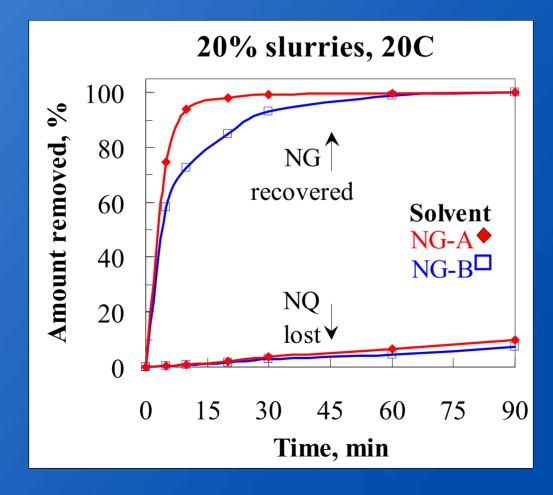
Determine the effect on extraction rate of

- Amount of solvent (slurry concentration)
- Temperature of solvent
- Stirring rate
- Alternative solvents
- Determine relative rates of dissolution
  - NQ losses in NG solvent, etc.
- Product recovery
  - Dissolution time recovery trade off
  - Re-assess slurry filterability





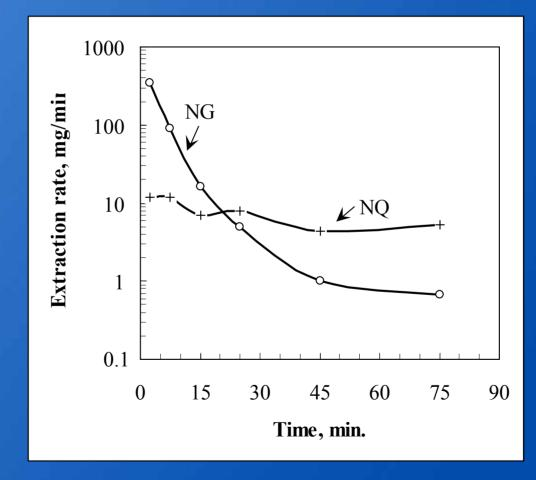
# **Dissolution Kinetics Results - NG Extraction**





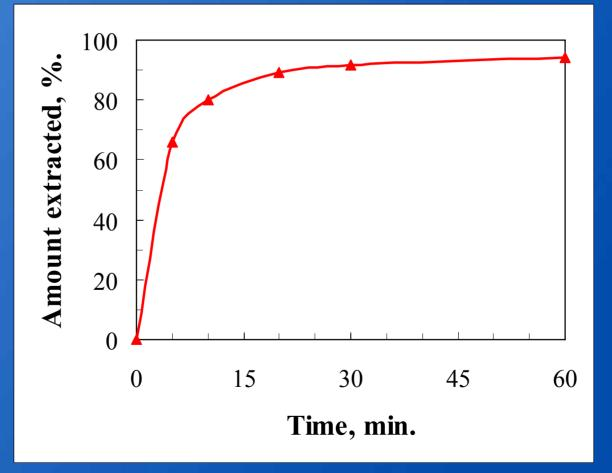


# **Dissolution Kinetics Results - NG/NQ Extraction Rate**





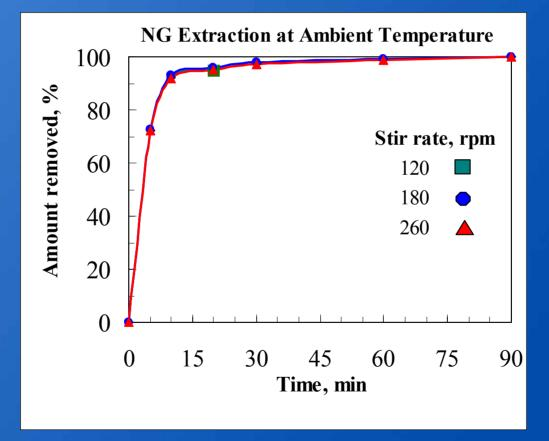
# **Dissolution Kinetics Results - NQ Extraction**







### **Dissolution Kinetics Results - Stir Rate**





# Dissolution Kinetics Conclusions

- Virtually all the NG is extracted within 30 minutes with less than 5% NQ loss
- NG can be effectively extracted in a single batch at a high slurry concentration
- More than 98% of the NQ remaining is extracted within 30 minutes
- NG can be effectively extracted in two batches at a moderately high slurry concentration
- \* Stirring rate has little effect on extraction rate in range investigated (not  $\Delta C$  limited)





#### Scale-Up

 The process was originally developed using 1g quantities of gun propellant

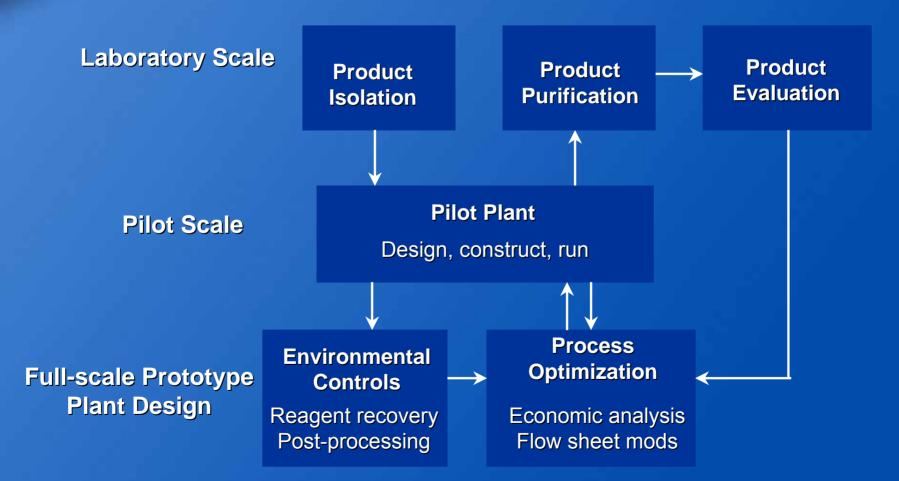
 Recovery of energetic materials in the laboratory has been successfully demonstrated on 10g and 75g batches of gun propellant

 Pilot-plant unit designed and built for processing up to 10 pounds per batch





#### **Foster-Miller Approach**





# Pilot Plant Demonstration Objectives

- Demonstrate Foster-Miller's Demill Process
  - At 5 to 10 lb scale (30 to 60 times scale-up)
- Show feasibility of FMI extraction concept
  - Recovery of each component
  - Determine yields, losses, contamination at large scale
  - Identify potential scale-up problems
- Obtain supply of raw products
  - For developing post-processing methodology
- Demonstrate process safety





#### **Pilot Plant Demonstration**





# Batielle The Business of Innovation

#### Acid Digestion Process For Unexploded Ordnance:

#### **Insensitive Munitions**

14<sup>th</sup> Global Demilitarization Symposium1-5 May, 2006Indianapolis, IN

Presenter: Ed Groth Contributing Authors: Mr. Dennis Wynne Mr. Christopher Livingston Mr. Steve Mullins (Booz Allen Hamilton)

# **Acid Digestion Process**

### Background

- Originally designed to meet chemical demilitarization need.
- Whole munitions are dissolved using acid.
- Chemical fills are neutralized.
- Explosives recovered for reuse or treatment.
- Metals are recoverable.
- Acid recoverable and recyclable.
- Seeking user input for broader application of the technology.



#### **Conceptual Testing - Acid Optimization**



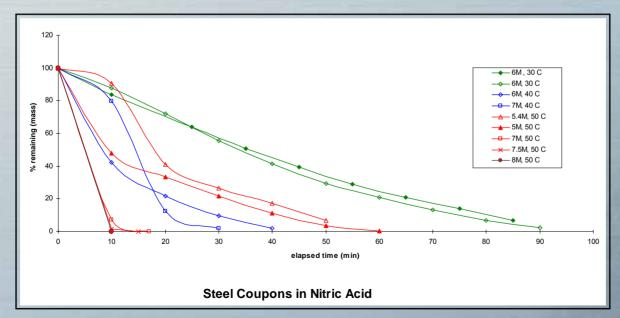






**Lab Studies** 

**Explosives Testing** 




**Coupon Testing** 



### Acid Digestion Process Pilot Scale Demonstration Unit

#### Operation

- Place munition in reactor.
- Seal reactor.



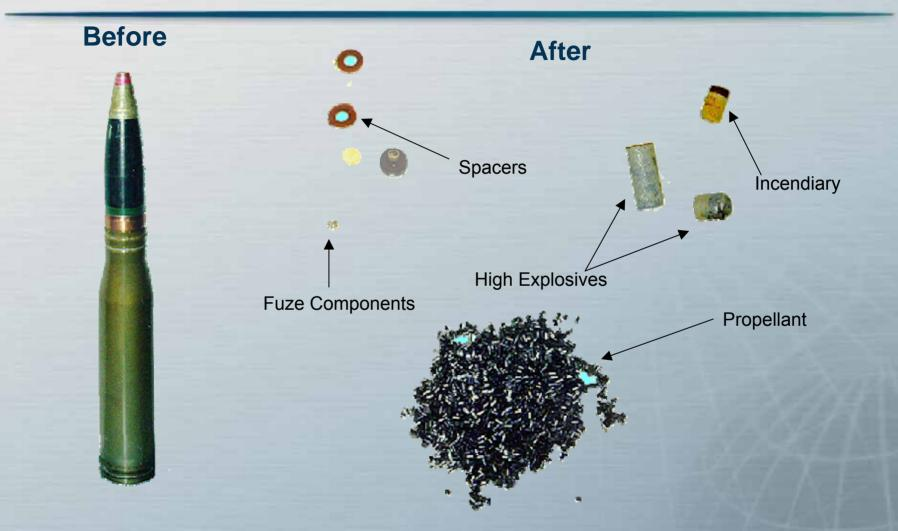


#### - Circulate acid

 Reaction time is dependent upon the target item (wall thickness, fill type, condition of the item, etc).

> Battelle The Basiness of Innovation


#### Acid Digestion Process Initial Testing – Proof of Concept



23 mm High Explosive Incendiary Cartridge

Battelle The Business of Innovation

### Acid Digestion Process Proof of Concept



#### **105 mm Chemical Projectile Before And After Processing**



### Acid Digestion Process Broad Scope of Applications

#### **Energetic Material**

Lead styphanate Lead azide Mercury fulminate Black powder Double base propellant Flash powder Barium chromate/zirconium TNT **RDX** PETN Dinitrobenzene Hexanitrodiphenylamine Picric acid Dinitrotoluene HBU-88B **PBXN-109 AFX-757** 

#### **Chemical Fills**

Diphosgene (DP) Tin tetrachloride (smoke) Sulfur trioxide (smoke) Chloropicrin (PS) Nerve agents VX & G series Arsinöl Nitrogen Mustard (HN) White Phosphorus (smoke) Red Phosphorus (smoke) Hydrogen cyanide (AC) Phosgene (CG) Mustard (Kampfstoff LOST) Oleum (FS) Arsenic trichloride (smoke) Ethyl Iodoacetate (SK) Arsine (SA)

#### **Bench Scale**

**Pilot Scale** 



**Pilot Scale** 

**Bench Scale** 

## **Munitions Treated**

#### **Inert Munitions**

- 75mm to 105mm

#### **High Explosive Munitions**

 23mm to 120mm projectiles and bomblets

#### **Fuzes**

- Armed and Unarmed

#### **Chemical Cylinders**

- CG

#### **Recovered Munitions**

 75 mm to 114mm toxic and smoke fills









**Ballelle** The Business of Innovation

### **Insensitive Munitions Testing**

#### **ARDEC/Battelle Feasibility Testing**

- Future Stockpile Will Be Predominantly Insensitive Munitions (IM).
- IM Disposal Challenges.
  - IMs will require demilitarization in out years.
  - Presence of perchlorates cause deterioration of fire bricks in current incinerators.
  - Inability to remove explosives from munitions bodies precludes melt out.
  - Incineration or bang boxes allow for recovery of metals, but not explosives.
  - Bang box life span degrades as IMs burn hotter than conventional explosives.
  - Mechanical removal of base detonating fuzes and removal of explosive fill by drilling, CO<sub>2</sub> pellets, or water jet is slow and has inherent safety issues.
- Demil Group Focus
  - R3
    - Recover Metals, Recover/Reuse Explosives, Recycle Waste to Product



### **ARDEC/Battelle IM Study**

#### Purpose:

To determine how thermoset, cast-cured explosives behave in 7 Molar (M) nitric acid.

**Two Phases: Bench Scale and Pilot Scale** 

#### Phase 1- Bench Scale

- Identify explosive mixtures found in IM.
- Conduct bench-scale beaker testing of selected explosives to determine preliminary effects in 7M nitric acid.

#### Phase 2- Pilot Scale

 Pilot Scale Demonstration – Digest a 120mm mortar containing HBU-88B in the ADP prototype unit.



## **Bench Scale Testing**

#### **Test Scenario**

- Explosive samples were weighed before and after testing.
- Samples were exposed to 60°C, 7M nitric acid containing representative amounts of iron (simulating digestion of munition body).
- Beaker testing continued at ~ 60°C for 1 hour.
- Samples were dried per Battelle methods.



### **Bench Scale Testing - HBU-88B**

8.951 HBU-SEB

HBU-88B Prior to HNO<sub>3</sub> Exposure



Reaction Mass During Beaker Test



#### HBU-88B Following HNO<sub>3</sub> Exposure

Ballelle The Business of Innovation

### **Bench Scale Testing – HBU-88B**

Granular RDX was tested as a control to help distinguish if the explosive or binder was dissolving, should the HBU-88B exhibit dissolution.

FILL MATERIAL	INITIAL TEMP OF HNO <sub>3</sub>	PEAK OBSERVED TEMP	PRE-REACTION MASS OF EXPLOSIVE	POST-REACTION MASS OF EXPLOSIVE	CHANGE IN MASS	COMMENTS
HBU-88B	64ºC	64ºC	8.4 grams	8.4 grams	0.0 grams	No observed reaction.

Beaker testing showed that Battelle's Acid Digestion Process is compatible with the tested HBU-88B. Operators observed no visible reactions during testing, and the HBU-88B did not dissolve.

Based on these results, Battelle continued with the pilot scale testing of a 120mm HBU-88B mortar in the ADP demonstration unit.



### Pilot Scale Testing Set Up





#### Pilot Scale Testing Results



**120mm Mortar Prior to Acid Digestion** 

#### **120mm Mortar Following Acid Digestion**



1-5 May, 2006

## **Pilot Scale Testing**

A sample of the acid digestion waste stream was collected and analyzed for RDX, the main component of HBU-88B.

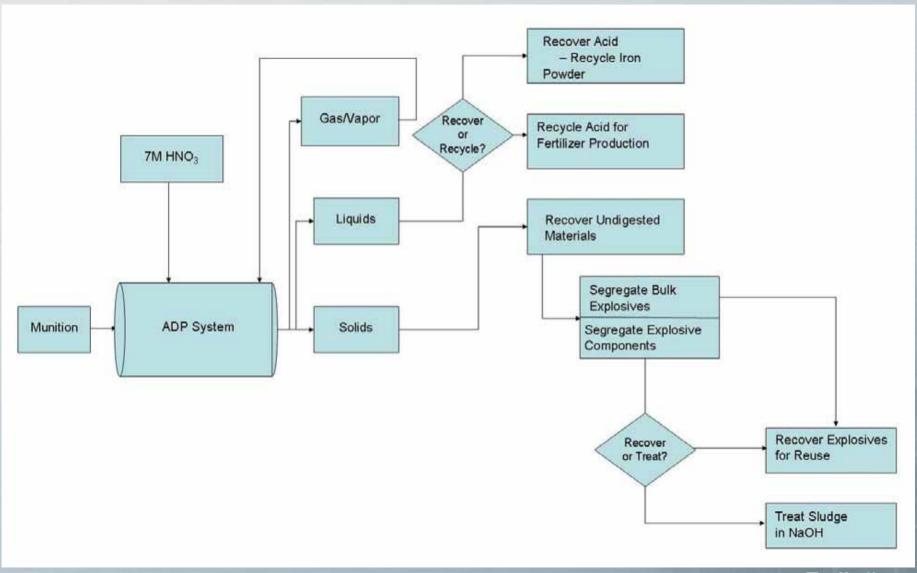
 The analysis consisted of 3 processed nitric acid and 3 water rinse/nitric acid samples for the presence of RDX using HPLC/UV

Analysis of the three nitric acid samples resulted in concentrations of 89.7, 89.4, and 90.7 ug/mL (ppm).

 An analysis of the highest concentration (90.7 ug/mL) shows that the amount of HBU-88B found in the waste stream is ~ 0.008% of the total liquid waste stream, and represents ~ 0.34% of the initial mass of the HBU-88B (~3kg).

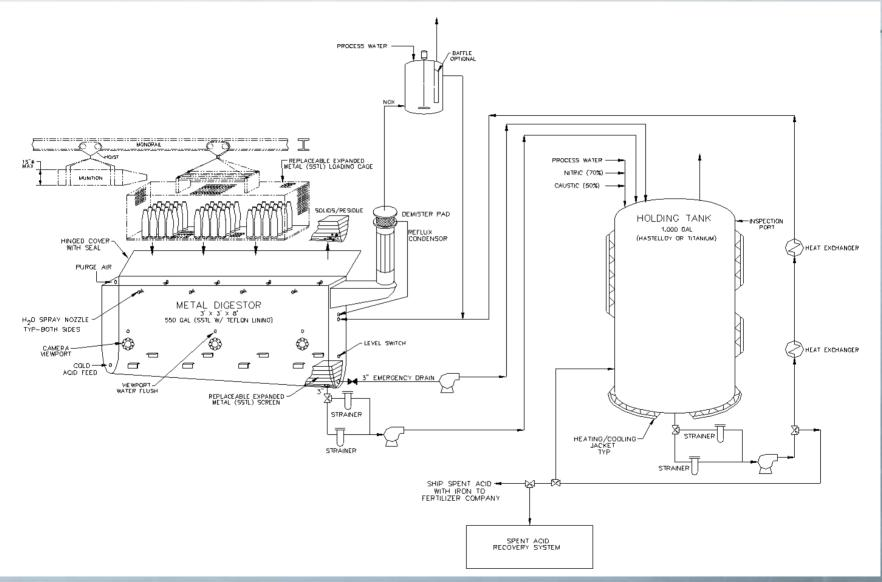


### Future Applications – Concept Acid Digestion Process Flow





#### **Conceptual Design Drawing** of Scaled-Up ADP Process Flow







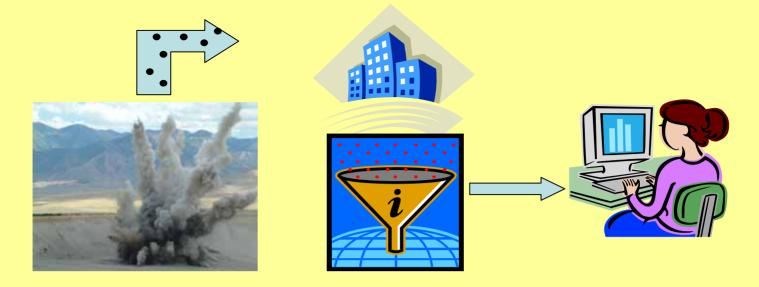
Pilot Scale IM Disposal Feasible

Bench Scale Smokes/Incendiaries Feasible

Recover/Reuse Explosive Recover Metals Recycle Waste to Product Sized to Specific Item Sized to Specific Mission

Requesting User Support For Scale-up From Bench Scale To Pilot Scale Plant/Test



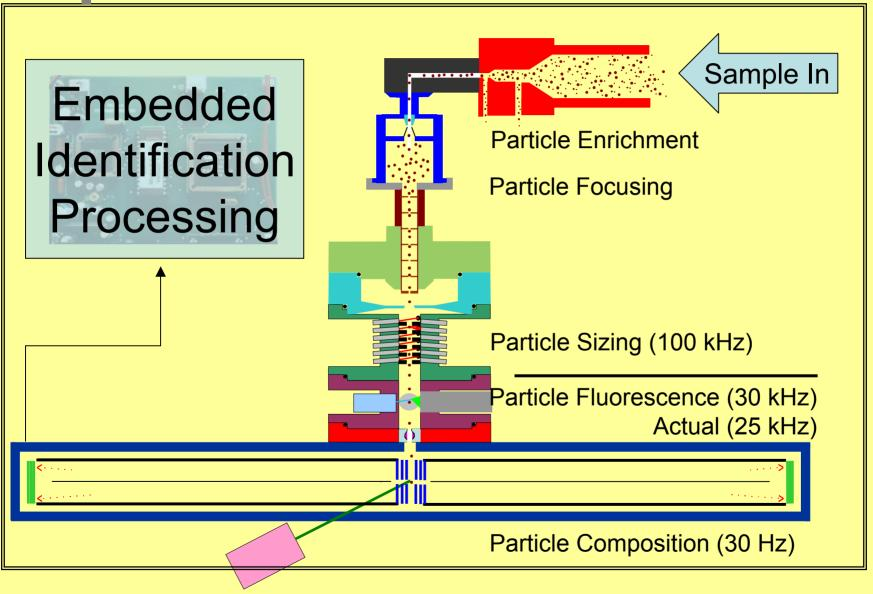


## Instantaneous Detection of Particles Liberated by Open Detonation Treatments

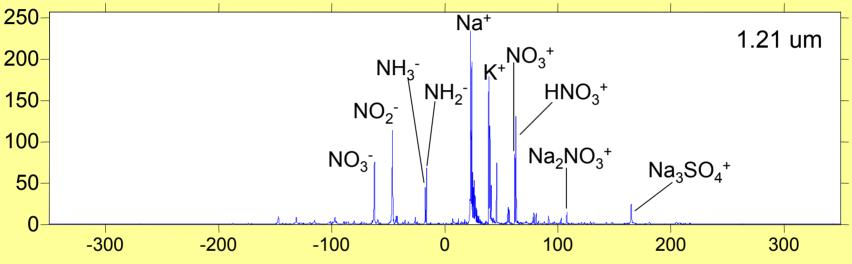
Dr. David P. Fergenson and Dr. George R. Farquar Lawrence Livermore National Laboratory





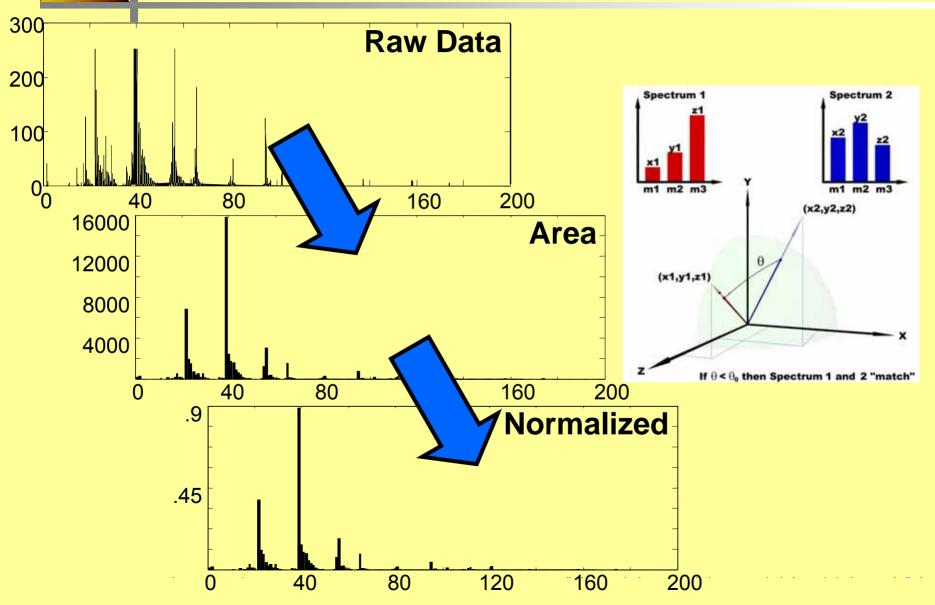






- Two complete mass spectra from each particle
- Size and composition returned in real time
- Data analysis can be performed in real time as well

# **Data Analysis**

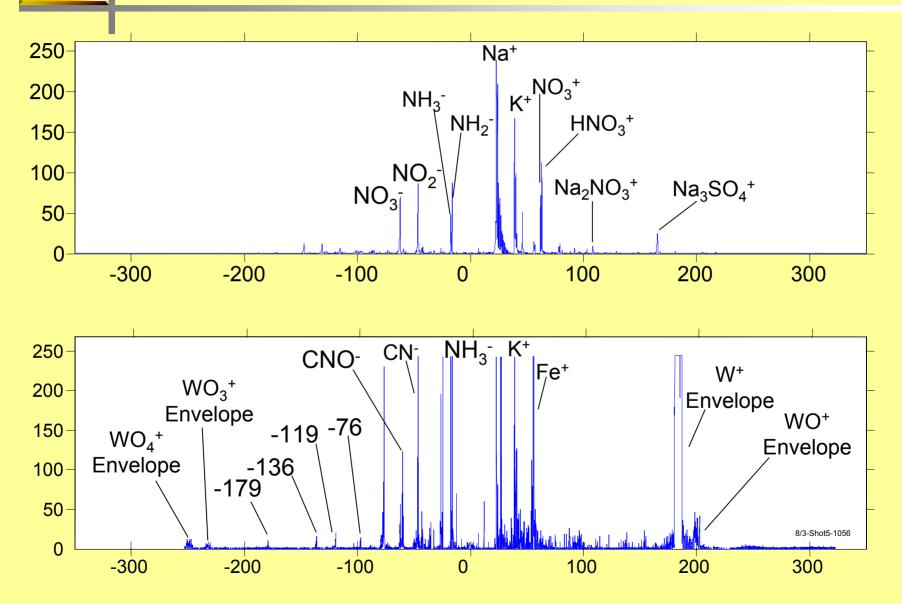


# **Proving the Concept**



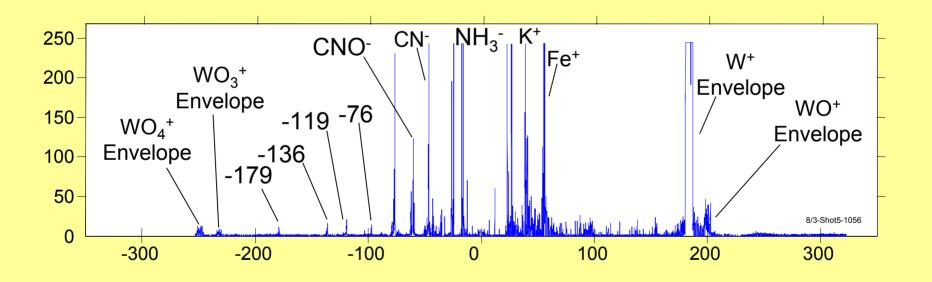
# LLNL Site 300, Bunker 850

# Site 300 Background/Post Shot





# 45% of Post Det Spectra Contained W



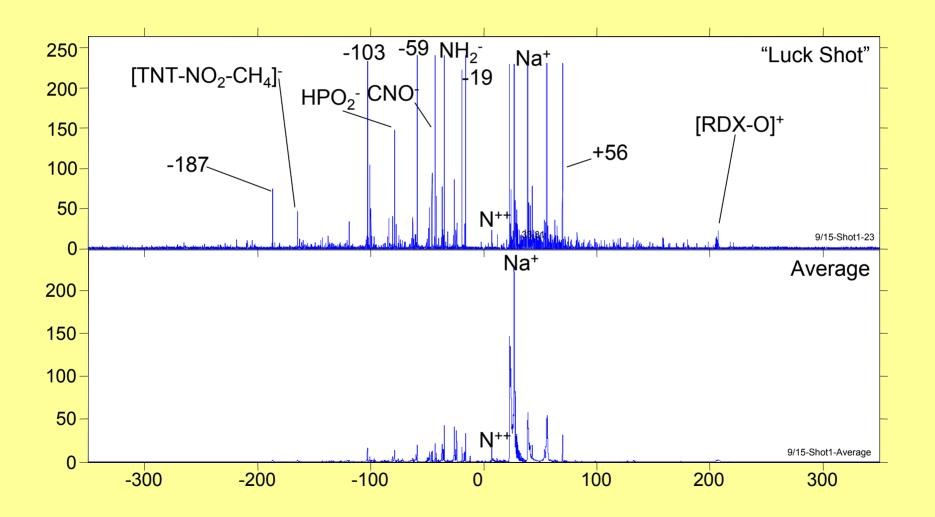
# The BAMS at HEAF



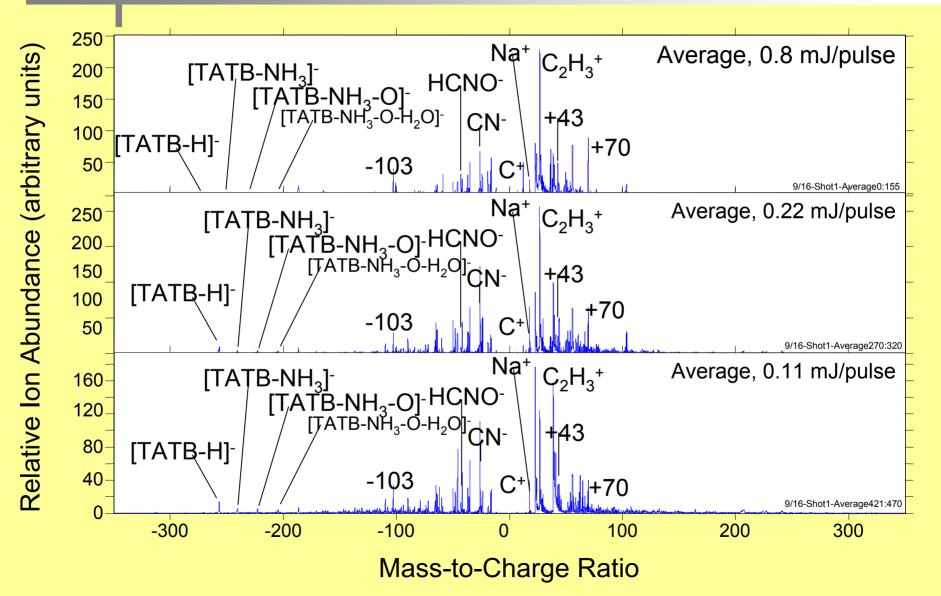
## 150 mg TNT and LX-17 charges.



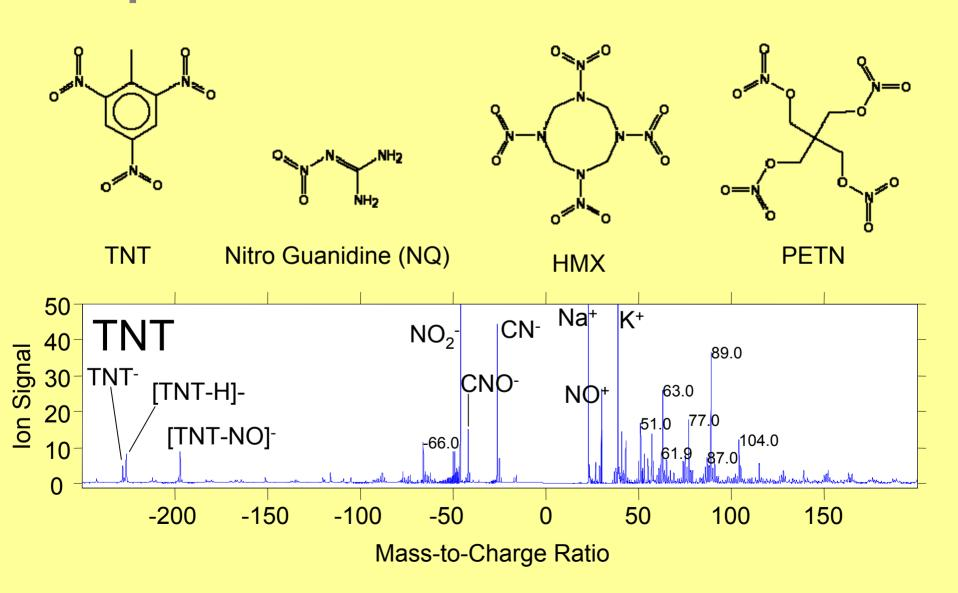
# Comp B, 0.9 mJ/Pulse



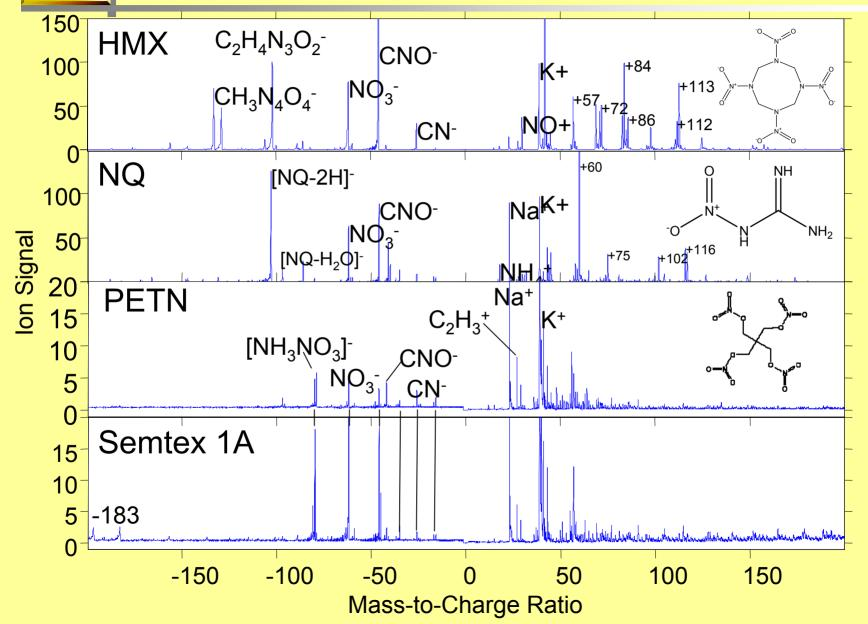
# LX-17, Decreasing Laser Power







# **Other High Explosives**





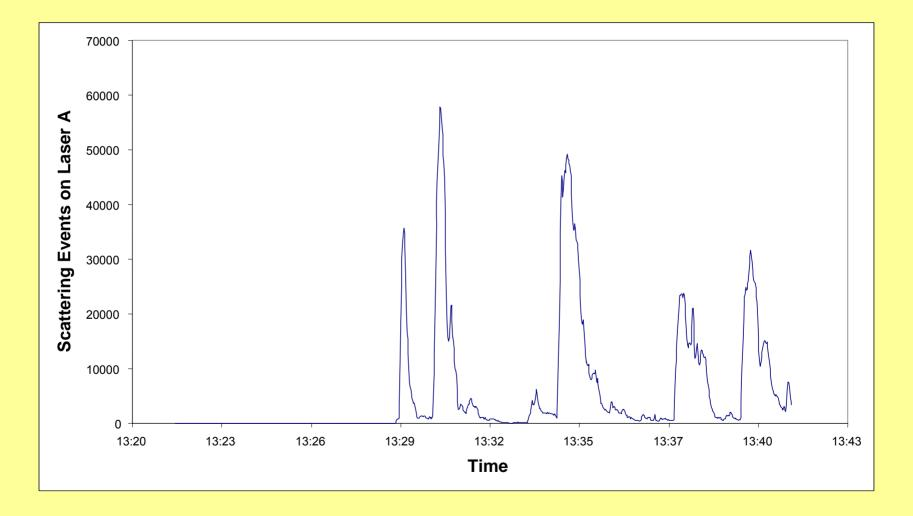
# **Field Testing**

- <u>ONLY</u> <u>QUALITATIVE</u> <u>DATA</u>
- TEAD
- 800 lbs NEW
- Comp B/TNT
- 3 distances
  - 70 M
  - ~200 M
  - Fenceline

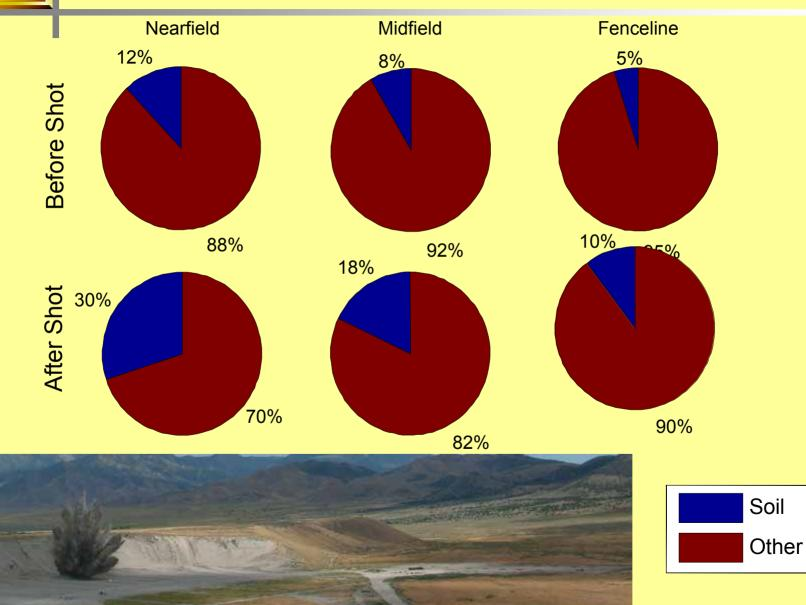




# Plumes



# **Identified Soil Particles**

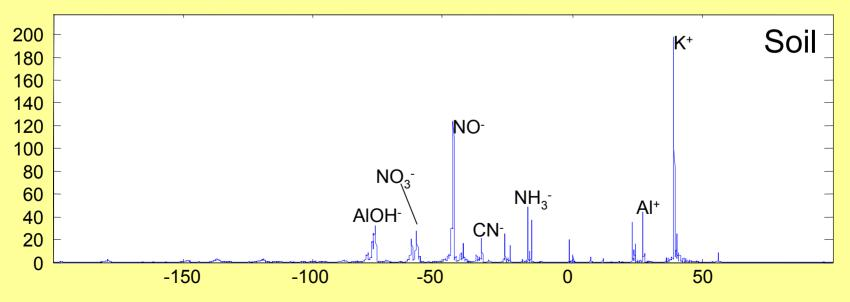


# L

# Near Field Data: 70 Meters

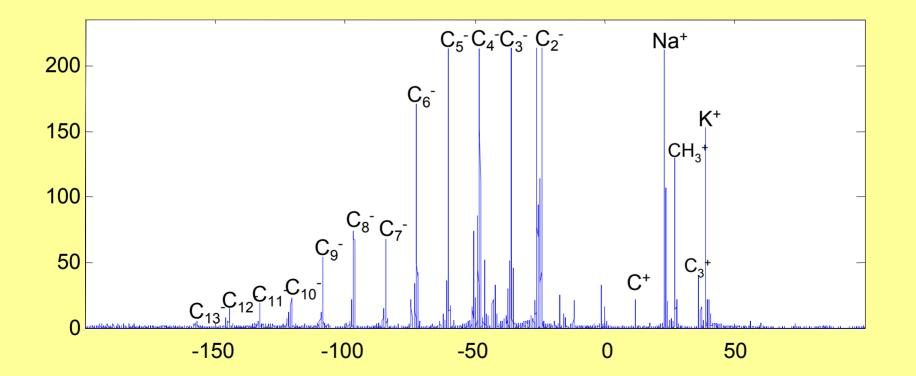
- Background: 1456 Spectra over 21 minutes
- Shot Spectra: 1365 Spectra over ~2 hours

   Different sampling inlet
- Major Clusters Present:
  - Soil, Soot, Ammonium Nitrate with Salts

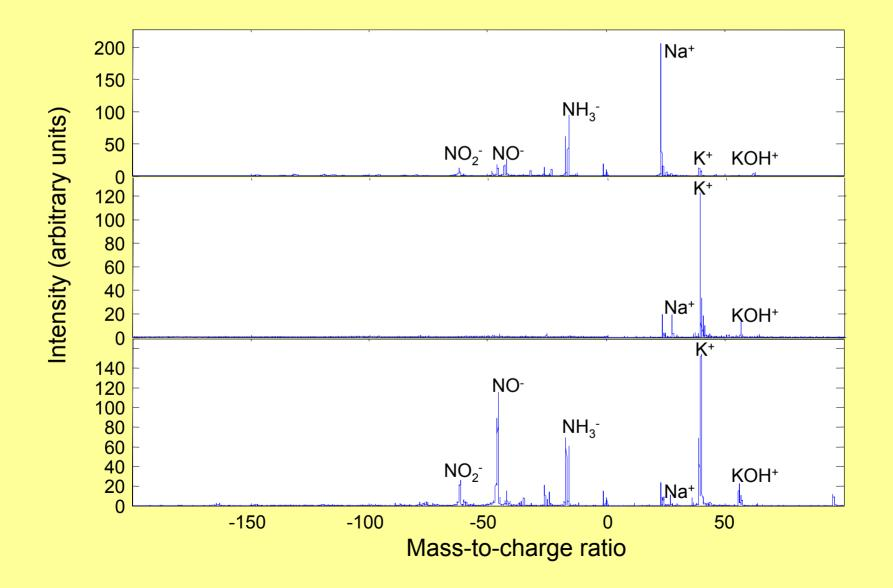




Soot

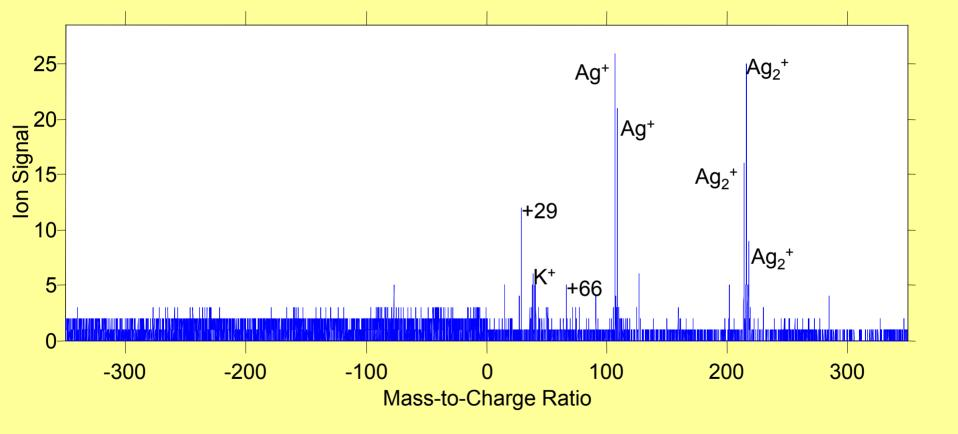


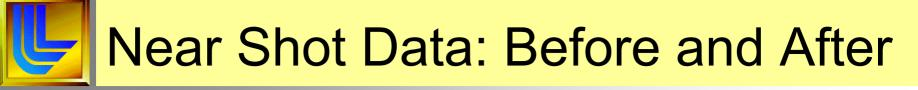


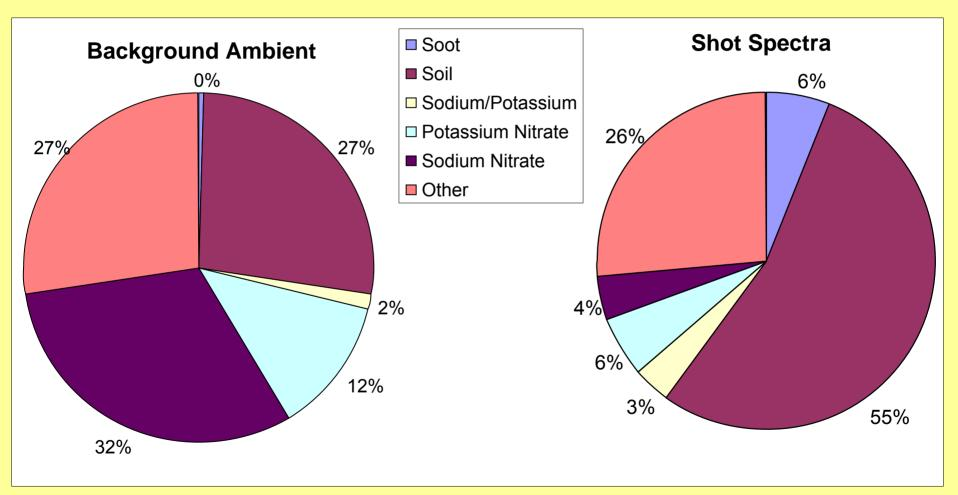




# Silver Particle?

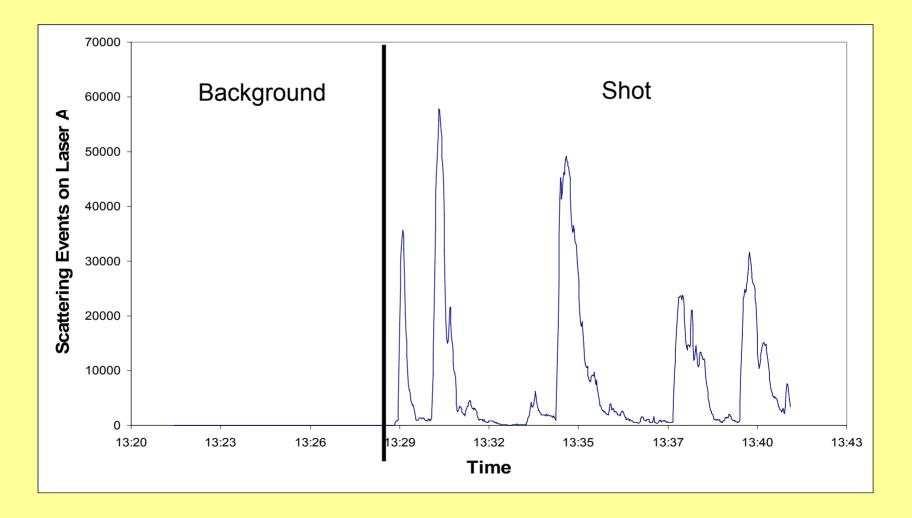






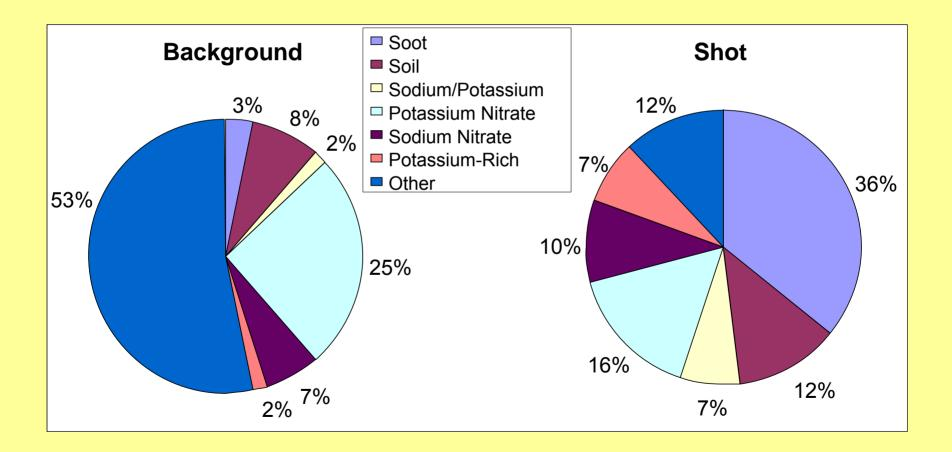


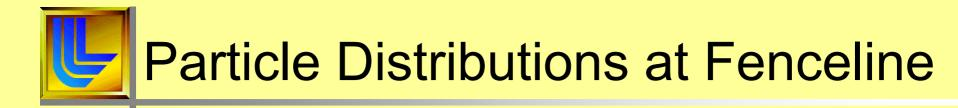
# **Midfield Plumes**

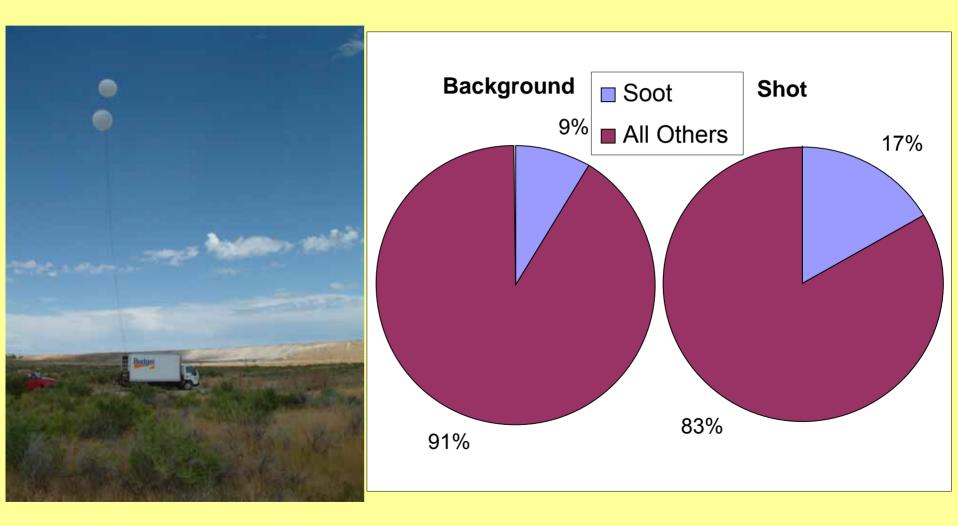




# 200 Meters from shot










# **Conclusions/Future Research**

- We can detect particles liberated from open detonation treatments at fencelines.
- Need to quantify particle concentrations.
- Need to test PAMS 2.0 for this application.



# L

# Acknowledgements

- The BAMS Group at LLNL
- Tooele Army Depot
  - Dave Ayala
  - Keith Siniscalchi
  - Spencer Chamberlain
- The funding agencies:
  - DoD Office Of Munitions TCG-IX
  - DARPA
  - TSWG
  - LLNL LDRD
  - DHS



This work was performed under the auspices of the U. S. Department of Energy by the University of California, Lawrence Livermore National Laboratory under Contract No. W-7405-Eng-48.

Photo-Catalytic Degradation of Organic Molecules Using Free-Base Porphyrins

T.C. Collins, D.F. Scofield, H.J. Harmon,
T.M. Wilson, R. Rahman, C.B. Conner,
R.C. Scott, S. Kwak

Dept Physics, Oklahoma State University
 USAD Center, McAlester, OK



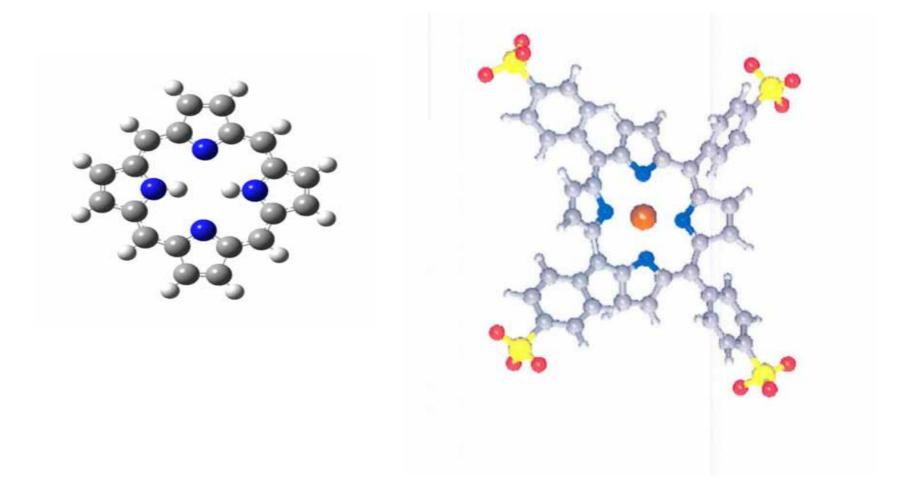


Defense Ammunition Center McAlester, Oklahoma

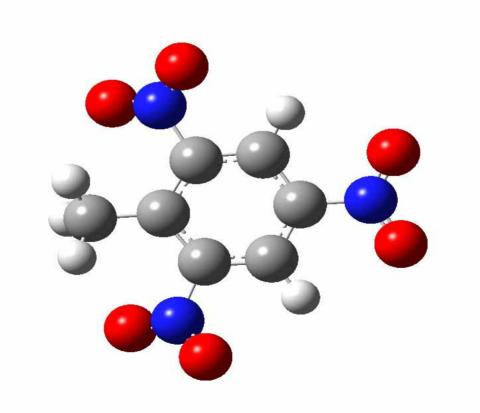
# Aqueous Photo-Catalysis

- Heterogeneous using FePor
- Homogeneous using
- Iron Porphyrin
- Free-Base Porphyrin

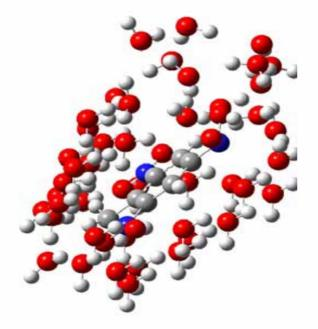
## Free-Base Porphyrins

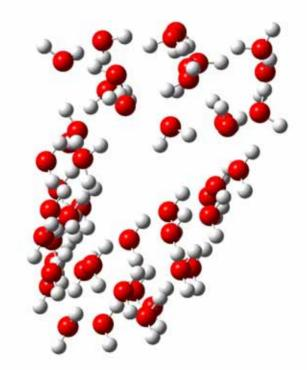


## Target Molecule

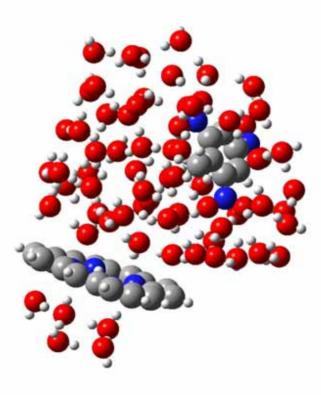


## Solvation Shell

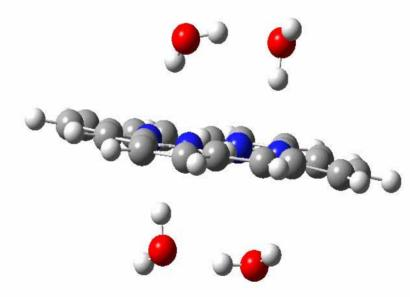




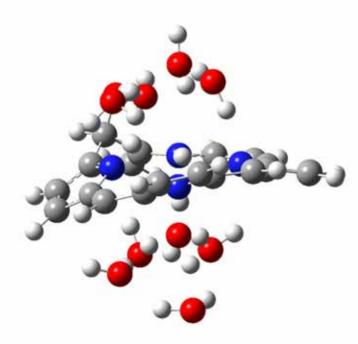
# Docking Catalyst to Target in Water

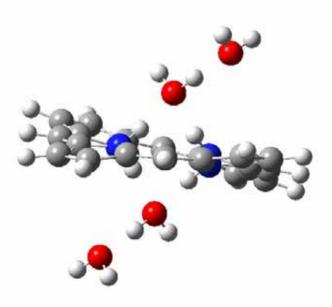


# Absorption / Structure Free-Base Porphyrin

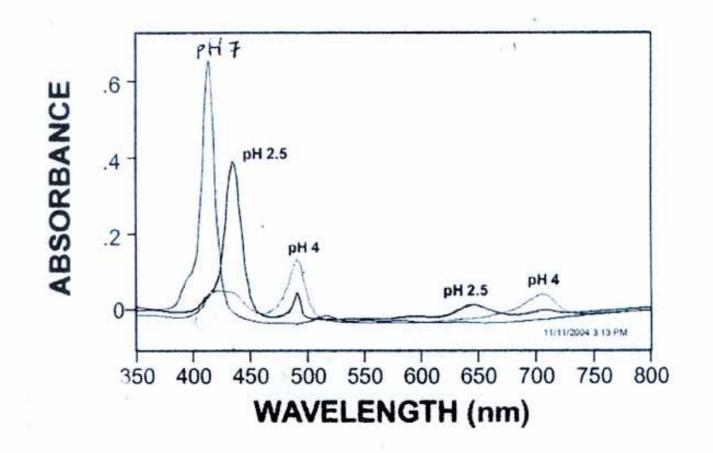


# Absorption / Structure Protonated Porphyrin



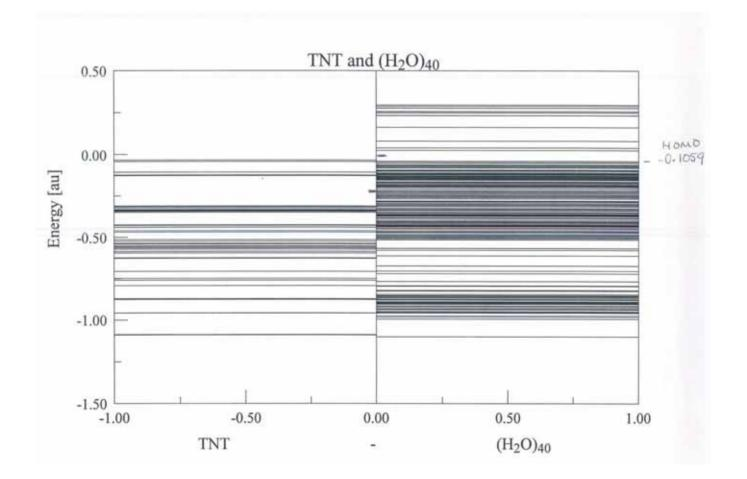


## Absorption Dependence on pH

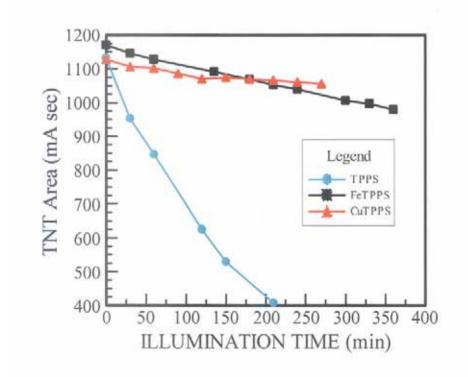


$$\begin{array}{l} \mathsf{H}_2\mathsf{Por} + \mathsf{H}_2\mathsf{O} + h\nu \to \mathsf{PorH}_2^+ \cdot \mathsf{O}^- + \mathsf{H}_2, \\ \mathsf{H}_2^+\mathsf{Por} \cdot \mathsf{O}^- + \mathbb{R}\text{-}\mathsf{CH}_3 \to \mathsf{H}_2\mathsf{Por} + \mathbb{R}\text{-}(\mathsf{C=O})\mathsf{H} + \mathsf{H}_2, \\ \mathsf{H}_2^+\mathsf{Por} \cdot \mathsf{O}^- + \mathsf{R}\text{-}(\mathsf{C=O})\mathsf{H} \to \mathsf{H}_2\mathsf{Por} + \mathsf{R}\text{-}(\mathsf{C=O})\mathsf{OH}, \\ \mathsf{H}_2\mathsf{Por} + \mathsf{H}_2\mathsf{O} + h\nu \to \mathsf{H}_2\mathsf{Por} \cdot \mathsf{H}^+ + \mathsf{OH}^- \qquad [\mathsf{n.b.} \ \mathsf{pH} \ \mathsf{dependent}], \\ \mathsf{H}_3\mathsf{Por} + \mathsf{H}_2\mathsf{O} + h\nu \to \mathsf{H}_3\mathsf{Por} \cdot \mathsf{H}^+ + \mathsf{OH}^- \qquad [\mathsf{n.b.} \ \mathsf{pH} \ \mathsf{dependent}], \\ \mathsf{H}_2\mathsf{Por} \cdot \mathsf{H}^+ + \mathsf{OH}^- + \mathsf{R}\text{-}(\mathsf{C=O})\mathsf{OH} \to \mathsf{H}_2\mathsf{Por} + \mathbb{R}\text{-}\mathsf{H} + \mathsf{CO}_2 + \mathsf{H}_2\mathsf{O}, \\ \mathsf{H}_3\mathsf{Por} \cdot \mathsf{H}^+ + \mathsf{OH}^- + \mathsf{R}\text{-}(\mathsf{C=O})\mathsf{OH} \to \mathsf{H}_3\mathsf{Por} + \mathsf{R}\text{-}\mathsf{H} + \mathsf{CO}_2 + \mathsf{H}_2\mathsf{O}, \\ \mathsf{H}_3\mathsf{Por} \cdot \mathsf{H}^+ + \mathsf{OH}^- + \mathsf{R}\text{-}(\mathsf{C=O})\mathsf{OH} \to \mathsf{H}_3\mathsf{Por} + \mathsf{R}\text{-}\mathsf{H} + \mathsf{CO}_2 + \mathsf{H}_2\mathsf{O}, \\ \mathsf{R}\text{-}(\mathsf{C=O})\mathsf{OH} \xrightarrow{\mathsf{H}_2\mathsf{Por}} \mathsf{R}\text{-}\mathsf{H} + \mathsf{CO}_2. \end{array}$$

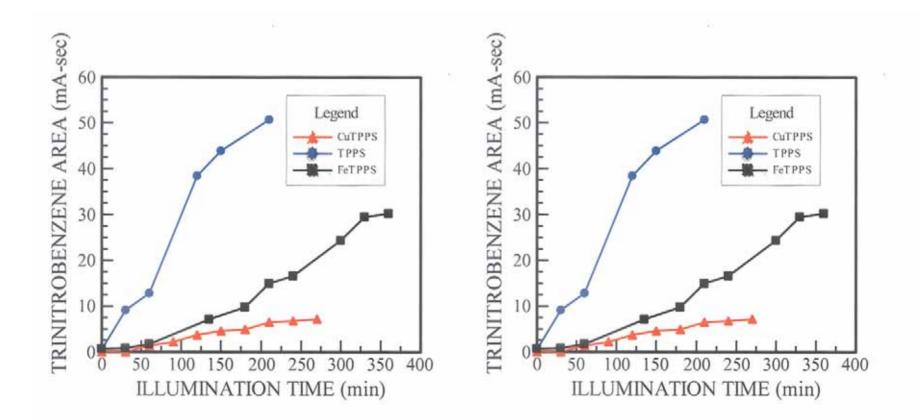
## Donor /Acceptor



# Reaction Yields Remediation of TNT



# Production of TNBA and TNB



Conclusions Optical absorption depends on: Water cage Creation of protonated species

TNB and TNBA produced by catalytic cycle involving these species

# PHOTOCATALYTIC DESTRUCTION OF TNT



#### H. James Harmon

Department of Physics Oklahoma State University



Solim Kwak Defense Ammunition Center McAlester, OK

# What is the advantage of photocatalysis?

- We use a solid-state catalyst that is not consumed in the reaction. We do not need to add chemicals, acids, etc for the reaction. We are water-based.
- Photocatalysis is currently performed at normal ambient temperatures and normal pressures.
- The energy source is sunlight (very inexpensive) or artificial lights and does not require UV lamps, etc.
- Electricity is needed only for pumps, sensors, orientation to the sun unless artificial light is needed.
- Photocatalysis can be done as an on-line process, not a "batch" process.

## **COMPONENTS OF THE OSU-DAC REACTOR**

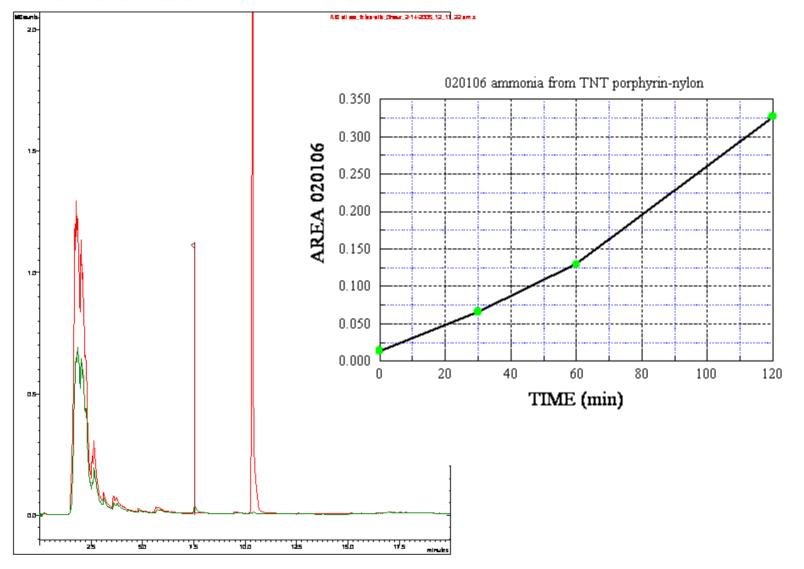
•SOLID-PHASE PHOTOCATALYST IN A TRANSPARENT HOUSING; optimize surface area.

•SOLAR TRACKING PLATFORM to keep the panels oriented to the sun during the day for optimum illumination.


•PUMP to move the material to be treated.

POWER can be provided by batteries or small gas-powered power plant/generator.

Plot 1: d:t., pm\_fetpp-plb\_0tosr\_2-11-2005\_12\_17\_22 p\_R(G all Plot 2: d:tpm\_fetpp-plb\_1tosr\_2-14-2005\_1\_22\_46 pm\_sms\_R(G all



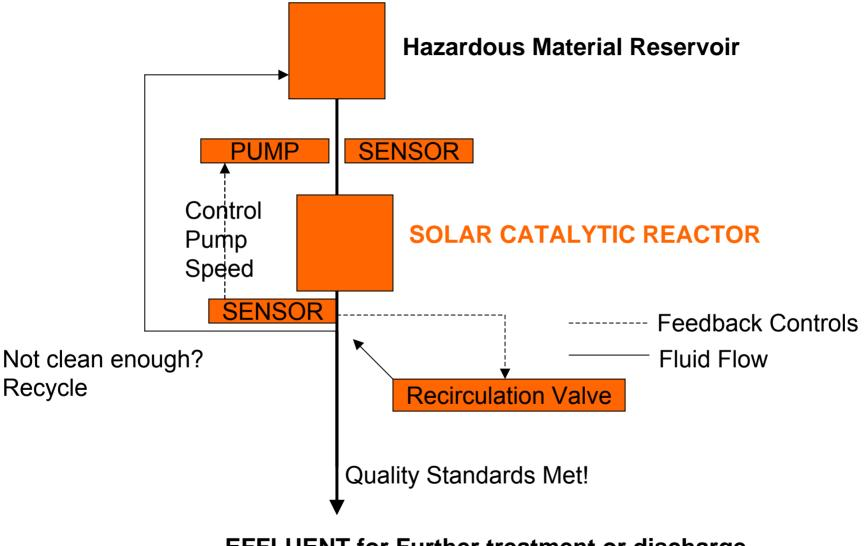
#### SCHEMATIC DIAGRAM OF THE SOLAR REACTOR PANEL



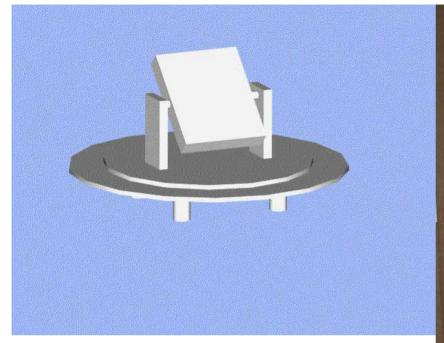
The overall size will be determined from mass and strength of the reactor panel.

.

### **PROCESS DIAGRAM**



**EFFLUENT** for Further treatment or discharge



#### Go visit the prototype at the exhibits!.



## HOW MUCH MATERIAL CAN BE HANDLED?

## A 10 X 30 ft array of solar reactors will handle about 3,000 gallons of pink water every 12 hrs in full sunlight.

Artificial light is only slightly less effective.

The reaction even occurs on an overcast day, albeit slower.



## A 10 x 30 ft reactor would have less than

## \$8,000

## of catalyst to treat 15,000 gallons per 12 hours of sunlight (OVER 5 MILLION GALLONS A YEAR)! (Catalyst is re-useable but not indestructible)

## LETS LOOK AT A REACTOR PANEL

- SIZE: 1.2 X 1.2m
- 80 1.2m tubes with 1 cm ID
- 160 polyethylene connectors
- 6.28 grams of catalyst per tube
- ~1.41 m<sup>2</sup> per tube
- Total surface area per panel: ~112.7 m<sup>2</sup>
- Volume of the panel: 6.3 liter
- Total weight of a panel with liquid: 29.5 lbs.

## What else can be destroyed?

- Benzene and related molecules
- Formaldehyde
- Nitro-energetics
- Dioxane-based molecules
- Chemical warfare agents and their breakdown products; these are very hard to breakdown normally.
- Pesticides
- The full range of susceptible compounds has not been fully explored!

## Key Aspects of this Technology

Mechanical supports, motors, trackers

Sensors for the analyte to be destroyed; this is not a "cookbook process"; it should be controlled and monitored for maximum efficiency.

## Catalyst

- Coating the glass surface
- Packing the glass tubes

## COLLABORATORS



#### Defense Ammunition Center McAlester, Oklahoma


#### Here comes the Sun!



CBEAR

<u>Chemical</u>, <u>B</u>iological, and

Energetic Agent Research







#### Structural Response, Munition Destruction Capabilities and Environmental Testing Results for a Large Controlled Detonation Chamber (CDC)

Presented at 14<sup>th</sup> Annual NDIA Global Demilitarization Conference Indianapolis, Indiana May, 2006

> Presented by Jay Quimby, Ph.D. CH2M HILL, Inc.

© Copyright 2006 CH2M HILL



## **D-200 CDC System**

- D-200 CDC Located at Crane Army Ammunition Activity within NSWC-Crane Division
- Purpose: To augment OB/OD operations during periods of bad weather or high noise propagation
- Built on-site at NSWC-Crane Division by CH2M HILL in 2002

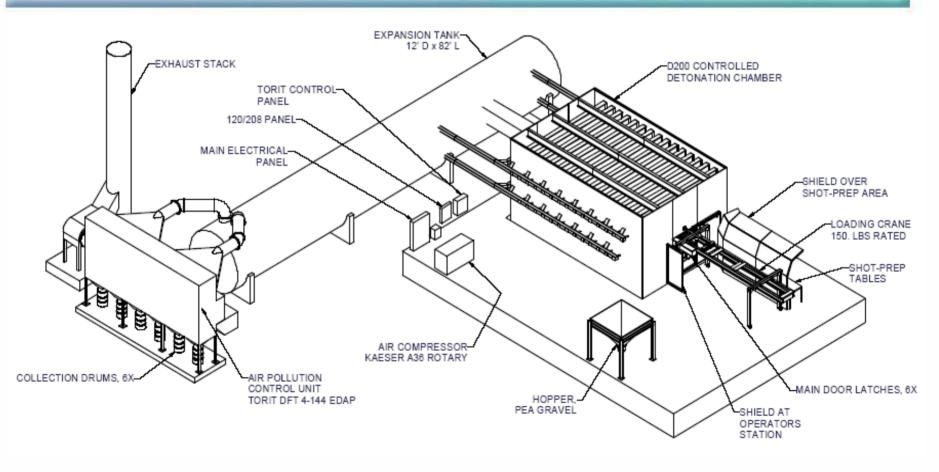


**D-200 CDC Installation at NSWC-Crane Division** 





### **D-200 CDC Layout**





### D-200 CDC System Details (1)

#### Detonation Chamber

- Contains blast overpressure and fragmentation
- 16 ft wide x 14 ft high x 28 ft long (Volume = 6,272 ft<sup>3</sup>)
- Interior lined with AR-500 wear plate (fragmentation protection)
- Passive ventilation via 72 7/8" orifices

#### Expansion Tank

- Allows detonation gases to expand, avoiding very high downstream pressures
- 82-ft-long steel cylinder 12 ft diameter (volume = 9274 ft<sup>3</sup>)
- Operating Pressure <15 psig
- Air Pollution Control System
  - Donaldson Torit Unit (128 Cartridge Filters)
  - Process fan (35,000 scfm)

## D-200 CDC System Details (2)



### **Overview of Testing Program**

- Installation and testing of D-200 CDC as part of the Department of Defense, Joint Demilitarization Technology Demonstration Program
- CH2M HILL Demilitarization contracted by Crane Division, Naval Surface Warfare Center (NSWC Crane)
- System installed at Crane Army Ammunition Activity (2002)
- Testing conducted jointly by:
  - Crane Navy
  - Crane AAA
  - CH2M HILL Demilitarization with assistance from
    - ABS Consulting
    - AST Environmental
    - El Dorado Engineering
- Three phase test program
  - Phase I Structural Response
  - Phase II Environmental/Worker Exposure
  - Phase III Operational Capabilities



#### **Phase I - Structural Response**

- Calibrated instruments and refined the data collection approach – strain (44), pressure (6), acceleration (3) and temperature (6), thermal flux(5) and external overpressure (4)
- Determined working NEW capacity
- Compared bulk explosive materials to determine in-system equivalency on the basis of the D-200's structural response
- Evaluated the system's operational envelope



Strain gage installation



Over-pressure and Thermal Flux Gages



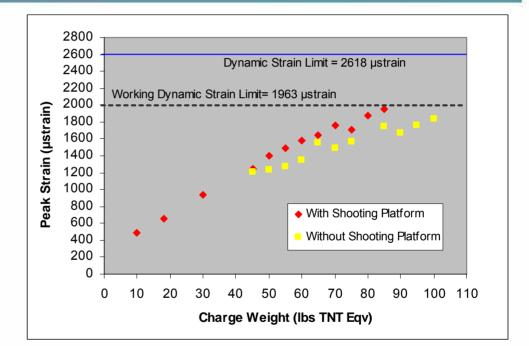
Primary Door Latches and Secondary Door





#### Phase I - Results

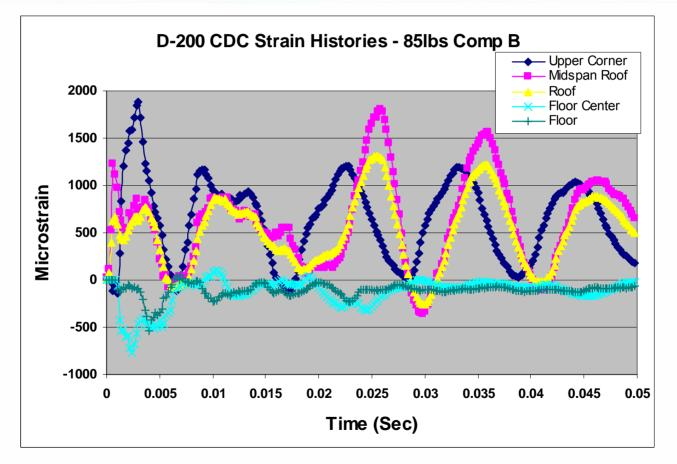
- Identified areas of highest strain as beam-to-beam corner connections (follows modeling predictions)
- Established NEW working limit at 100 lbs Comp B (based on 75% dynamic strain limit set by DDESB)
- Determined in-system TNT explosive equivalencies for C4, Comp B, Comp A-5 and PETN flexible sheet
- Upgraded detonation chamber door closures, installed secondary door for vapor control and installed Plexiglas shielding – complete containment of fragmentation, blast overpressure and thermal flux



#### Strain as a Function of Charge Weight



#### **D-200 CDC - Typical Strain Response**







### Phase II – Environmental Testing

- Collected integrated stack samples during three runs of 12 denotations of 5-in projectiles (over 3 hours)
- Air emissions analyses included - VOCs, SVOCs, metals, energetics, fix gases, PM
- Quantified worker exposures to dust, VOCs, Metals and Noise during operations
- Collected solid waste samples from detonation chamber, expansion tank and Torit filters. Analyses included - TCLP VOCs, SVOCs, metals and corrosivity









#### Phase II – Results

- Stack gas emissions
  - Peak concentrations CO = 210 to 482 ppmv, NOx = 60-104 ppmv, CO2 = 1.64 - 1.92%, hydrogen
     <0.5 percent and methane < 0.1 percent
  - Identified VOCs were primarily C2-C6 olefins, benzene and toluene
  - Metals concentrations similar to background with slight elevation of aluminum
  - Energetic compounds were not detected in stack gas
  - PM10 average = 0.143 mg/dscm
- Worker exposures within applicable limits with the exception of impulse noise – hearing protection required
- Solid waste samples are not RCRA hazardous with exception of pea gravel (high pH)



D-200 CDC Stack Test Set-up





### Phase III – Capabilities Testing

- Destroyed a variety of munitions typical of items in the NSWC–Crane demilitarization inventory
- Evaluated effects of type and amount of donor explosives used and the resulting extent of destruction
- Evaluated effects of amount, arrangement, and ratio of water to net explosive weight used to configure the detonation









#### Phase III – Results

- Destroyed a variety of munitions in the NSWC–Crane demilitarization inventory
  - 3-in/50 cal cartridges
  - 105mm HE cartridges
  - 5-in HE projectiles
  - 155mm HE projectiles
  - 8in/55-cal fuzes
- Demonstrated multiple items per detonation: 2 x 5in/38cal, 2x155mm, 3 x 3in/50 cal
- Subjective evaluation of various donor explosives – Comp A5 showed best shattering effect
- Position and distance of water bags from target item had negligible effects on structural response or off-gas VOC composition -- Water not required for routine operations



Detonation of Triple 3-in/50 cal cartridges





#### **Other Recent CDC Experiences**

- U.S. Army Completion of Demonstration/Validation program for destruction of recovered chemical weapons (TC-60 CDC)
  - Destruction of various agent types: mustard, phosgene, chloropicrin, hexachloroethane/ zinc oxide (HC) smoke
  - Destruction of various fuzed munitions
  - Destruction of H contaminated bursters/fuzes from 4.2-inch UK mortars
  - Destruction of 101 recovered mustard-filled UK 25 pdr projectiles with no fugitive chemical agent emissions
- Belgium MOD destroyed inventory of 2,500 recovered 77mm German WWI Clark-filled projectile (diphenyl chloroarsine)
- Camp Navajo destroyed WP munitions including 57mm and 75mm projectiles and 81mm mortars
- Red Stone Army Ammunition Plant destroyed:
  - CS grenades and 40mm cartridges
  - HC smoke grenades
  - Thermite (TH-3) grenades



UK 25 pdr projectile



Recovered WP Munitions





#### D-200 Path Forward and Other CDC Projects

#### D-200 CDC

- Draft testing report currently under review
- Preparation and submission of final ESS
- Turn-over of D-200 system to Crane Army Ammunition Activity by end of FY 2006

#### Other CDC Systems

- DT/OT Phase for TC-60 CDC chemical system
- Upgrades to increase BGAD D-100 CDC
- Multiple munitions destruction projects with T-10 CDC (DoD and private sector)





Co-Authors: Mr. Phillip Keith NSWC-Crane Division phillip.keith@navy.mil

Dr. Jay Quimby CH2M HILL Demilitarization, Inc. Jay.Quimby@ch2m.com

© Copyright 2006 CH2M HILL

# Explosive D Facility Path from R & D to Execution

## Ryan M Smith

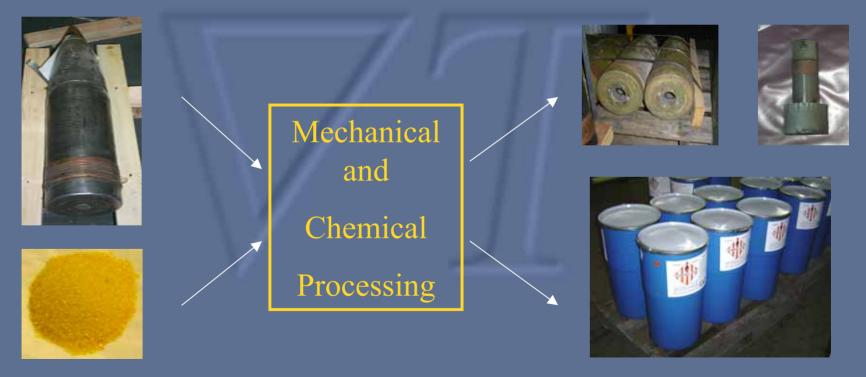
## **Gradient Technology**

**GRADIENT TECHNOLOGY** 

Explosive D Facility Transition 2006 Global Demil Conference

# Explosive D Facility Overview

• Facility developed to process Explosive D from varying stocks into Commercial Chemicals



Explosive D Facility Transition 2006 Global Demil Symposium

# **Mechanical Processing**

# Projectile Accessing System JMC, PB/Nammo, CAAA, Gradient Technology





Explosive D Facility Transition 2006 Global Demil Symposium

# **Chemical Processing**

- Energetic Chemical Conversion System
  - DAC, NSWC-Crane Navy, Gradient Technology



# Program History

- "Exp D" BAA Phase II awarded to GT in 1999
- GT's first large scale program
  - Company Founded in 1996
- "D" Conversion IP developed by GT prior to contract
- R & D Phase, Engineering, and Equipment Fabrication took place at GT Corporate in MN
  - Lab Facilities, Engineering Office, Fabrication Facility

# Keys to Early Program Success

- Full Corporate Commitment to the Program
  - Dedicated staff followed program from R & D Phase through to Installation, Commissioning, and Operations Phase
  - Program was always ranked as GT's top priority for allocating resources and funding
- Tremendous NSWC-Crane Support
  - Army and Navy divisions at Crane provided essential guidance from qualified personnel
  - Both organizations were exceptional as liaisons between GT and the other base activities involved in the program development

# Original Capital Funding for Program

- Crane B105 Facility and Upgrades
  - CAAA (NSWC Tenant) and DAC
- Mechanical Processing Equipment
   JMC via CAAA
- Chemical Processing Equipment
  - Gradient Technology

# Challenges with Funding Arrangement

- Contractor Owned and Operated Equipment Located on a GOGO Facility
  - Equipment Limitations for installation in existing government Facility
  - Government responsibility of daily operations of Contractor owned and operated equipment

• Small Business and a Large Capital Investment

• Difficulty in securing additional capital needs with the uncertainty surrounding long term workload

# Establish Long Term Viability

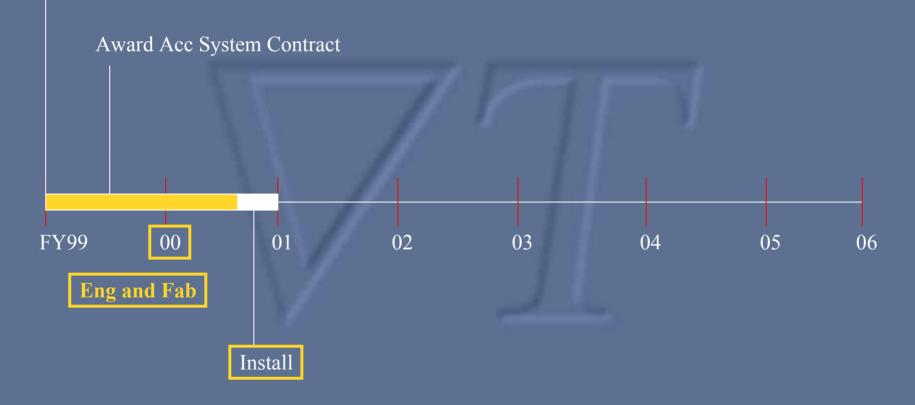
- Necessary Part of the R & D Process was to increase system capabilities when opportunities were present
  - Projectile Workload from Organic and Commercial
  - Major Capital Equipment Investments made based on the Projectile stocks (Gradient and JMC)
  - Essential Support from CAAA (Organic) and PB/Nammo (Commercial) workload to accomplish
- Effect of this opportunistic work and long range goals on the Chemical R & D process
  - Periods of less emphasis on Chemical R & D
  - But, lessons learned resulted in integral changes

**GRADIENT TECHNOLOGY** 

#### Award of R & D Contract



#### Award of R & D Contract



**GRADIENT TECHNOLOGY** 

#### Award of R & D Contract

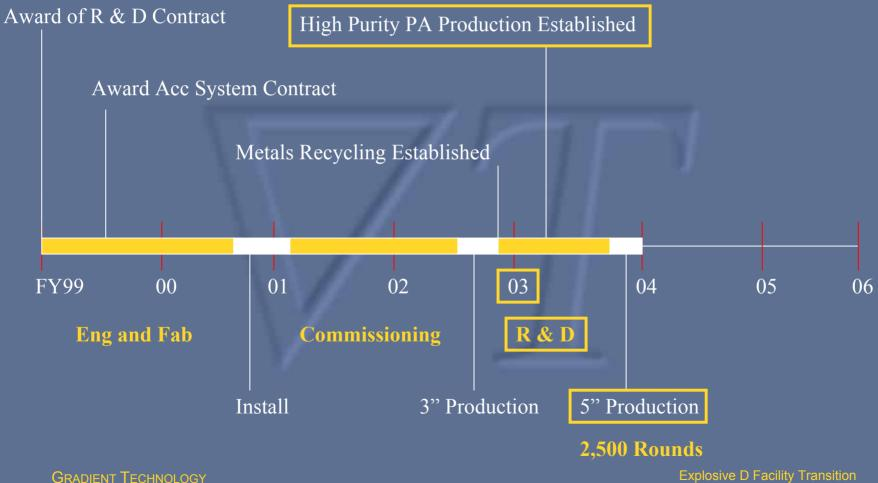


**GRADIENT TECHNOLOGY** 

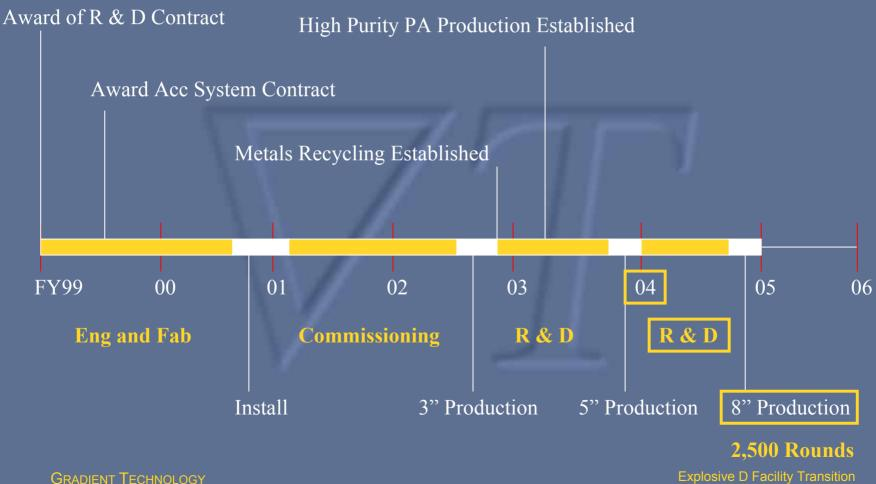
#### Award of R & D Contract



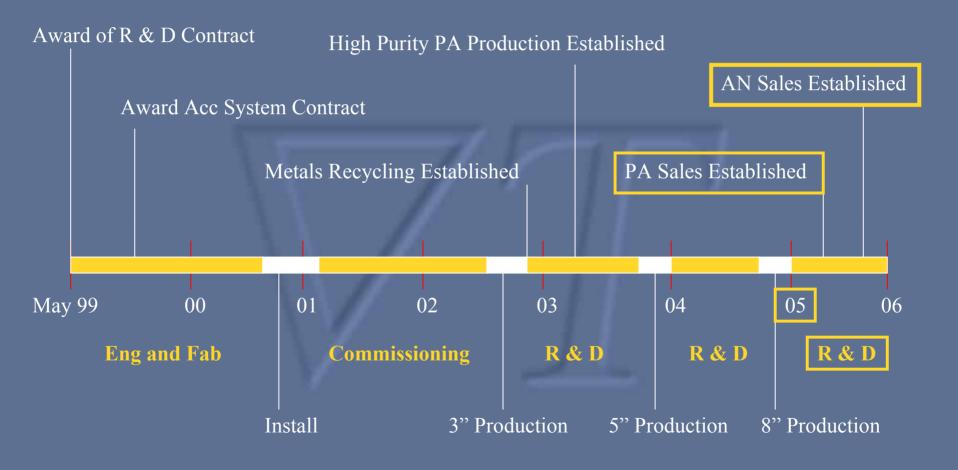
**GRADIENT TECHNOLOGY** 



2006 Global Demil Symposium



2006 Global Demil Symposium



# Transition from R & D to Execution

### • Currently Planned Workload for Facility

- Close out of the R & D Contract
- Beginning of Commercial Demil Contract
- Ongoing Support of the CAAA Organic Mission

# Keys for Continuing Program Success

#### • Sustained commitment from Gradient

- Dedicated to furthering Operational Improvements
- Investments as needed in Processing Capabilities
- Further improvement in Execution Costs
- Commitment from Execution Programs
  - Sufficient Workload to Justify Contractor Investments
    - Resources and Operations Personnel
    - Equipment Improvements
    - Intellectual Property

# **Special Thanks**



Explosive D Facility Transition 2006 Global Demil Symposium

#### Flashless Powder

TPL, INC.

loaies to Products – on the Leadina edae

Flashless Powder for Small Arms Ammunition from Demil Artillery Propellant

> Thane Morgan Principal Investigator

Rick Snow Program Manager

TPL, Inc. • 3921 Academy Parkway North, NE • Albuquerque, NM 87109



Technologies to Products – on the Leading edge

Flashless Powder

#### *Acknowledgements* Program Support and Technical Guidance:

Dan Burch and Josh Geary: Ordnance Engineering Department, NSWC-Crane

Aaron Williams: Technology Directorate, U.S. Army Defense Ammunition Center

**Funding Sponsors:** 

James Q. Wheeler: Director, Defense Ammunition Center LTC Brian Raftery: Product Manager for Demilitarization

TPL, Inc. • 3921 Academy Parkway North, NE • Albuquerque, NM 87109



### Why Small Arms Powder from Artillery Propellant?

# Artillery Propellants provide desirable characteristics to be exploited in Small Arms Ammo

- Low Flash (Flashless) muzzle signature (nighttime)
- Low Smoke muzzle signature (daytime)

Provides enhanced combat effectiveness and soldier survivability in darkness and urban combat



Technologies to Products - on the Leading edge

#### Flashless Powder

### Albuquerque PD SWAT Squad Night Firing



Conventional Ammo Standard Powder .45 ACP

#### TPL Ammo TPL Flashless Powder .45 ACP



TPL, Inc. • 3921 Academy Parkway North, NE • Albuquerque, NM 87109



Technologies to Products – on the Leading edge

#### Flashless Powder

#### Technical Challenge

#### Retain the Desirable Characteristics from the Artillery Propellants and match Small Arms Ballistic Performance (muzzle velocity and chamber pressure)

Approach: Four variables

- Powder: Each powder type burns at a different rate
- Grain Size: Smaller grains burn faster
- Load Size: Loads amounts vary the pressure
- Surface Morphology: High surface area from cracks and crevasses accelerate burning



#### *Potential Artillery Propellant Feed Stocks* Propellants available to TPL from Demil Programs

- M1
- M6 All contain various additives to
- M8 manage some aspect of interior
- M9 ballistic performance (temperature,
- M30 flash, burn rates, ignition, etc.)
- M30A1
- M31
- M31A1

M30 works as 45 ACP and 40 S&W.

May burn too fast for rifle, but we are very close to a desired chamber pressure vs. muzzle velocity



# Development of Flashless Powder

Stage I (1999-2001)

Focused on commercial applications

• No significant price savings, no need for alternative powders.

Stage II (2001-Current)

Focused on law enforcement and Military Applications

- Police and SWAT interest, as night usage is common and critical. 45 ACP is a common police caliber
- SOF commonly use 45 ACP side arms, and are more flexible when purchasing ammunition
- Great interest in developing 5.56mm ammunition for M4/M16



Technologies to Products – on the Leading edge

#### Flashless Powder

### Q30 in 45 Automatic

#### Nighttime SWAT Results with TPL's Powder

•14 Shooters from Albuquerque's SWAT force
•Target Sight picture more readily acquired/reacquired
•30.0% faster second shot average second shot
•37.9% faster six-shots-on-target average
•Multi-shot firing times improved for every shooter
•Muzzle flash not visible from 50 ft

#### Nighttime Sensors Results with TPL's Powder

Much less visual signature No disruption of NOD/NVD equipment

#### **NSWC** Powder Evaluation

Ballistic performance match Much smaller visual nighttime firing signature




Flashless Powder

### How Flashless?

There is no defined, quantitative method for analyzing muzzle flash.

Teamed up with Glen Perram's group at AFIT Wright-Patterson AFB to create a method of analysis

- Experienced at analyzing the flash signature of large explosions.
- Broad array of light spectrum capture and analysis equipment
- Tests performed by Kevin C. Gross, Bryan J. Steward, Trevor W. Warren, Scott B. Ehman
- Coordinated by Mark J. Houle





Technologies to Products – on the Leading edge

#### Flashless Powder

## Flash Testing

### Analysis Equipment

Phantom 7.1 high speed camera High speed visible imaging Cannon XL-1 Video Camera Mounted above the barrel

Two Fleur-Indigo Alpha NIR Camera Near IR imaging ABB Bomem MR 154 FT spectrophotometer Measuring 500 – 6,000 cm-1 ABB Bomem MR 254 FT spectrophotometer Measuring 1,800 – 10,000 cm-1 Analyzed combustion byproducts Acton 0.25mm Grating Spectrophotometer 450 – 900 cm-1





Technologies to Products – on the Leading edge

Flashless Powder

## Flash Testing Results

Ammunition was originally limited to non-lead, frangible bullets by WP-AFB range regulations

Lighter bullets burn differently, created brighter flashes. Q30 Bullets 1/2 to 1/3 as bright in visible spectrum with same cartridge and bullet.

Q30 with 230 grain bullets were  $\sim 1/2$  to 1/4 as bright as lighter Q30 bullets.

Near IR imagers had difficulty catching the flash, all imagers need faster settings.

Image analysis by area and pixel intensity were very effective, both in visible and near-IR.



Technologies to Products - on the Leading edge

#### Flashless Powder

#### Phantom High Speed Visible Camera

#### Standard 125 grain bullet



#### Q30 125 grain bullet





Q30 230 grain bullet



Flashless Powder

## Future Flash Analysis

- Planning second test series with Glen Perram's group
- Military 230 grain ammunition vs. Q30 230 grain ammunition
- Faster camera settings
- More shots for better spectrophotometer resolution



# 5.56 Development Status

Extruded M30 is very close to a ballistic match.

- 3000 fps muzzle velocity, 64,000 KPSI chamber Pressure
- Geometry can give ~10% performance variation
- M30 may simply be too fast for rifle, but is a good pistol powder.
- Testing other propellants, either alone or mixed
- May test additives, but probably cost prohibitive for production



#### Flashless Powder

#### **Development Status**

- .45 ACP Powder development complete. Developing interest with military users and commercial ammunition manufacturers.
- 5.56-mm Powder formulation is close to a match. Now extruding propellants to better control surface area and geometry.
- Teaming with AFIT to quantify flash suppression
- TPL in discussion with ammunition manufacturers for 45 ACP and 5.56mm qualification.



Flashless Powder

#### Future Development

- Test other powders and mixes of powders in the demil inventory
- Examine 7.62mm, .50 Cal rifle applications
- Reexamine near misses in pistol calibers, particularly 9mm, 10mm and .357 Magnum.
- Partner with ammo manufacturer to qualify 45 ACP, 5.56 mm
- Scale-up and automate extruded powder production



Technologies to Products – on the Leading edge

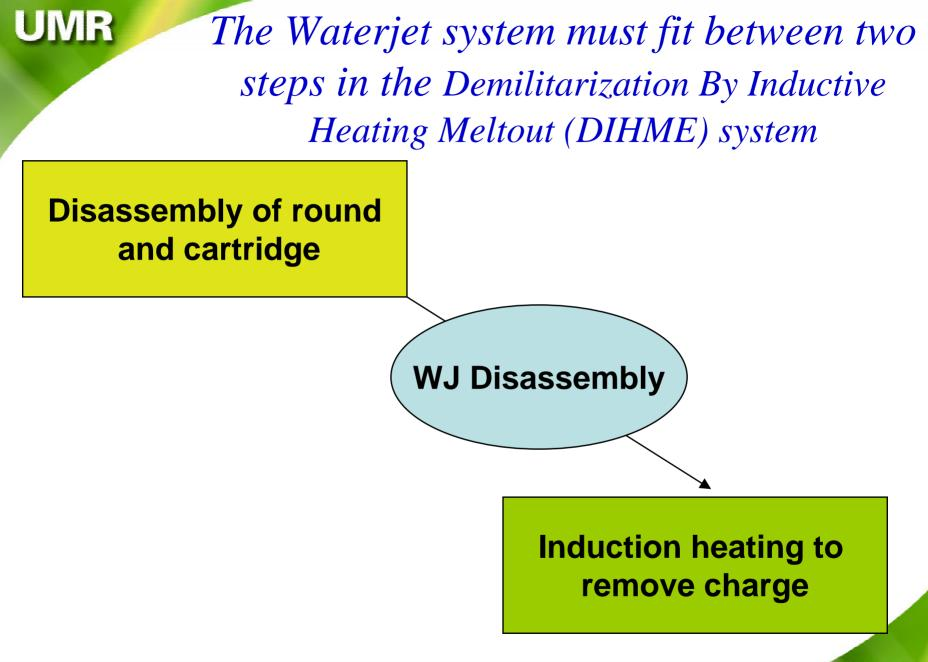
Flashless Powder

## TPL's "Flashless" Powder for Small Arms Ammo has the Potential to Improve Soldier Combat Effectiveness & Increase Soldier and Police Officer Survivability

# Validating the Performance of an Integrated Waterjet Cutting Fixture

Greg Galecki, L. J. Tyler, Robert Fossey, Dave Summers, University of Missouri-Rolla

M.E. Johnson, Naval Surface Warfare Center - Crane Division Crane, IN



14th Global Demilitarization Symposium, Indianapolis IN, May 2006

# Abrasive waterjets have been found to be effective in cutting munitions



But can they meet the time criteria set by the system?

14th Global Demilitarization Symposium, Indianapolis IN, May 2006

## Nozzle performance test geometry

By determining the depth cut as a function pf cutting speed, we could develop a cutting performance production





Cut sample




Sample holder

14th Global Demilitarization Symposium, Indianapolis IN, May 2006

# Although not all nozzles could meet the standard.

UMR

Example from the initial 6 nozzles tested



Abrasive feed = 0.6 lb/min at 40,000 psi and 1.5 inch/minute

14th Global Demilitarization Symposium, Indianapolis IN, May 2006



## Initial cost evaluation steps

- •Abrasive cost \$0.48/lb (to buy
- •Abrasive disposal \$2.18/lb (flash, landfill)
- •Water cost \$1.80/kgal
- •Water disposal \$0.04/gal (carbon treatment)

•Energy cost - \$0.20/kWhr.

a) Dan Burch, John Griggs, Mike Johnson, Greg Olson, David Summers "Abrasive Waterjet Cutting Demilitarization of 40MM Projectiles" 1999 Global Demilitarization Symposium & Exhibition, Tulsa, OK, May 20, 1999
b)Dan Burch, John Griggs, Mike Johnson Greg Olson, "Abrasive Waterjet Cutting Demilitarization of 40MM Projectiles", 2000 Global Demilitarization Symposium & Exhibition Coeur d'Alene, ID, May 18, 2000

14th Global Demilitarization Symposium, Indianapolis IN, May 2006

UNIVERSITY OF

MISSOURI-ROLLA

## **Comparison Table**

Age	Projected	Cut	Abr.	Abr	total	Nozzle	Total
supplier (min)	Cut	Time	Per cut	cost	cuts	cost	Cut
	Depth	(sec)	lb	a cut	made	a cut	Cost
600	48.2	32.1	0.32	\$0.85	1282	\$0.10	\$0.94
1290	47.2	32.9	0.33	0.88	2530	\$0.11	\$0.99
1260	52.1	29.3	0.29	\$0.78	2772	\$0.05	\$0.83
990	48.5	31.9	0.32	\$0.85	2090	\$0.07	\$0.91
270	30.8	54.0	0.54	\$1.44	380	\$0.41	\$1.86
810	50.2	30.6	0.30	\$0.81	1875	\$0.11	\$0.91
	600 1290 1260 990 270	Depth         600       48.2         1290       47.2         1260       52.1         990       48.5         270       30.8	Depth       (sec)         600       48.2       32.1         1290       47.2       32.9         1260       52.1       29.3         990       48.5       31.9         270       30.8       54.0	ConstraintDepth(sec)Ib60048.232.10.32129047.232.90.33126052.129.30.2999048.531.90.3227030.854.00.54	ConstraintDepth(sec)Iba cut60048.232.10.32\$0.85129047.232.90.330.88126052.129.30.29\$0.7899048.531.90.32\$0.8527030.854.00.54\$1.44	Normal (Normal (Normal)Normal (Sec)Iba cutmade60048.232.10.32\$0.851282129047.232.90.330.882530126052.129.30.29\$0.78277299048.531.90.32\$0.85209027030.854.00.54\$1.44380	ConstraintImageImageImageImageImageDepth(sec)lba cutmadea cut60048.232.10.32\$0.851282\$0.10129047.232.90.330.882530\$0.11126052.129.30.29\$0.782772\$0.0599048.531.90.32\$0.852090\$0.0727030.854.00.54\$1.44380\$0.41

Note the high proportion of the cost that is abrasive.

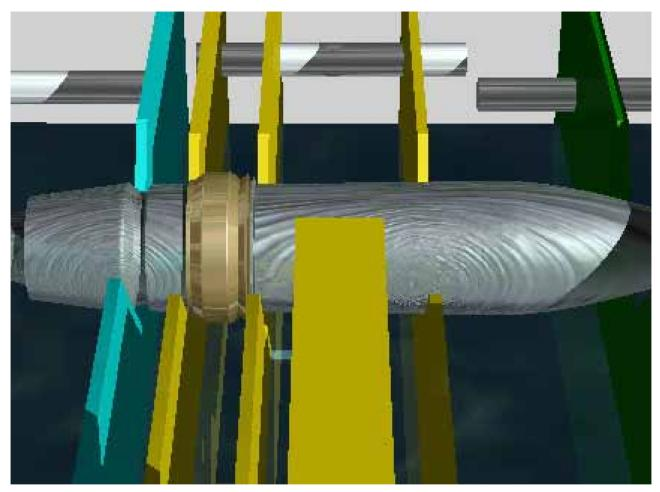
14th Global Demilitarization Symposium, Indianapolis IN, May 2006

# UMR designed and build a prototype fixture to:

- Section 4 x 40mm rounds simultaneously
- Develop a concept that can work for rounds in the size range from 20mm to 120mm.
- Rotate the rounds during cutting
- Make 2 cuts, to remove fuze and tracer ends
- Trim the ends to remove protruding TNT.
- Separate the cut parts to remove loose material
- Place the parts so that they can be picked up.

MISSOURI-ROLLA

## **Initial Design**



The slats are color coded for tracer (blue), body(yellow), and fuze end (green) supports

14th Global Demilitarization Symposium, Indianapolis IN, May 2006


# Must be able to rotate the rounds in the range from 1 - 25 rpm.

- Moving the rotating mechanism forward to grip and rotate the round requires a complex sealing structure.
- The rotation must take place with the presence of abrasive and high pressure water during cutting.
- Any gripping mechanism must also cope with the presence of abrasive in the surrounding water.
- The cutting will take place under water.

UNIVERSI

MISSOURI-ROLLA

# To control noise, and collect the abrasive, the shell is submerged, for cutting.



#### Note

Raising the water level is a standard procedure in cutting tanks and requires an air inflated bladder in a protected position in the tank.

14th Global Demilitarization Symposium, Indianapolis IN, May 2006


# The system was designed by DAC, built around an OMAX cutting table



14th Global Demilitarization Symposium, Indianapolis IN, May 2006

# The initial system used 2 diaphragm chucks to grip and a drive that rotated the shells from both ends.

UMR



14th Global Demilitarization Symposium, Indianapolis IN, May 2006

## Requirements


• The four 40 mm rounds must be on a 5 inch centerline to centerline distance.

UNR

- The longitudinal centerline axis of the four 40mm rounds must be located at 36" above the floor.
- The waterjet nozzles need to be 1" below the waterline during the cutting operations.
- Must have sensors that indicate when cuts have completed for each fuse/tracer on each round.
- Must interface with the waterjet robot end of arm tooling and hardware.

14th Global Demilitarization Symposium, Indianapolis IN, May 2006

# The shell was manually loaded into the grippers



After cutting several thousand simulated shells the fixture has shown the strengths and weakness of the current design.



14th Global Demilitarization Symposium, Indianapolis IN, May 2006



# **Major Findings**

• Rotation speed was found to have the greatest impact on

cutting time.

- The cutting head position has a strong influence on cutting time.
- The abrasive feed rate had some impact on cutting time.

14th Global Demilitarization Symposium, Indianapolis IN, May 2006



## **Observations from Linear Tests**

- Cutting at faster speeds may decrease the size and number of irregularities.
- Compounding irregularities affect the separation of the work piece.
- An optimal balance between cutting speed influenced depth of cut and irregularities may be found

14th Global Demilitarization Symposium, Indianapolis IN, May 2006

#### UMR **Proposed modification to existing holding and** rotation fixture

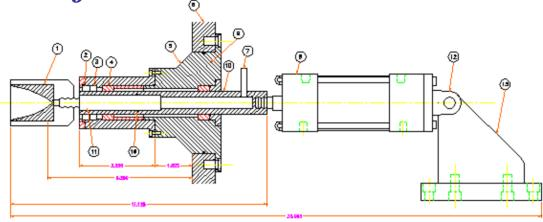
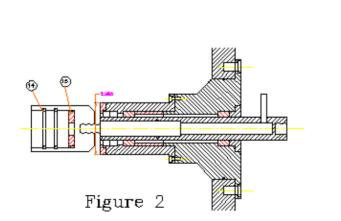



Figure 1





(回) — Ram

ത

🐵 — Clavia Brockat

 Support brookst hale for plate with 3/8°

componente le in the alaskwise direction for Ughting threads

For clarity of the drawing some details are not shown

> UNIVERSITY OF MISSOURI-ROLLA

14th Global Demilitarization Symposium, Indianapolis IN, May 2006

# The fuse end chuck has been replaced with a new idling chuck assembly




The concept of maintaining the fuse end chuck as an idling component, significantly simplifies the mechanism.



14th Global Demilitarization Symposium, Indianapolis IN, May 2006

## Fuse end – dry well

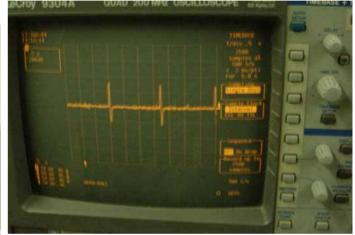


#### ... before and after modifications.

14th Global Demilitarization Symposium, Indianapolis IN, May 2006

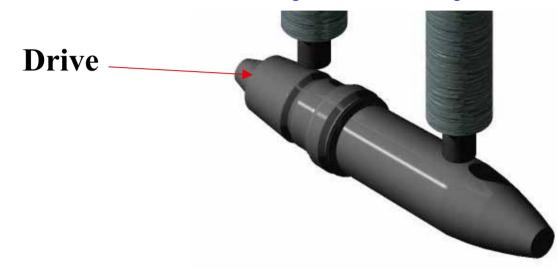
# Sensing technology for this aggressive environment was also a requirement





14th Global Demilitarization Symposium, Indianapolis IN, May 2006

#### JMR The drive was changed from both ends to just rotate from the fuze end



By rotating from just one end, one can sense when the separation cuts are made, by noting when the rotation of the fuze and central sections of the munitions stop, as the drive becomes separated by the cut.

14th Global Demilitarization Symposium, Indianapolis IN, May 2006



### Central section sensor

The central section sensor is located adjacent to the nozzles on the cutting bar, and lowered with them at the start of a cut.



14th Global Demilitarization Symposium, Indianapolis IN, May 2006

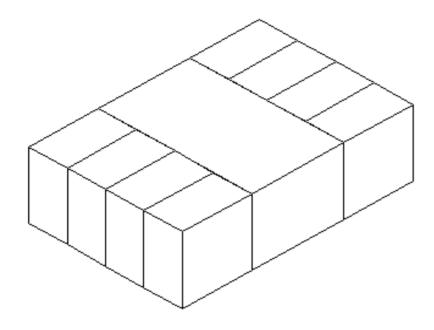
### **Conclusions:**

- A rotational speed of 20 rpm is recommended for process optimization.
- To simplify selection of an abrasive feed rate, an AFR of 0.62 *lb/min is an industry standard for waterjet cutting.*
- *For an AFR of 0.62 lb/min the average cutting time is 22 sec.*
- At this AFR the cutting head position does not influence the cutting time.

UNIVERSIT

MISSOURI-ROLLA

### Different combinations of drive and holder were assessed to cut 4 rounds at once



UMR

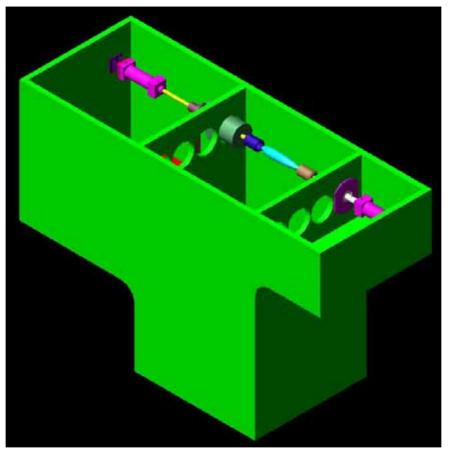
Advantages	Disadvantages
Easier to control water level	Unit alignment issues
Easier to clean water reservoir	Harder to do unit maintenance
An individual unit can be removed for repairs, others can still operate	

Four separate units with one single tank was judged the best.

14th Global Demilitarization Symposium, Indianapolis IN, May 2006

### **Design considerations:**

• The longitudinal centerline axis of the four 40mm rounds must be located 36" above the floor



• The waterjet nozzles need to be 1" below the waterline during the cutting operations

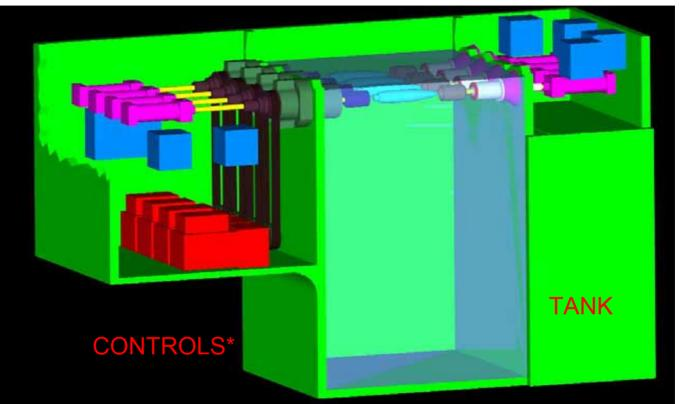
• The four 40mm rounds must be on a 5 inch centerline to centerline distance

14th Global Demilitarization Symposium, Indianapolis IN, May 2006

*Fixture components* 

#### TRACER END ASSEMBLY

#### **FUSE END**

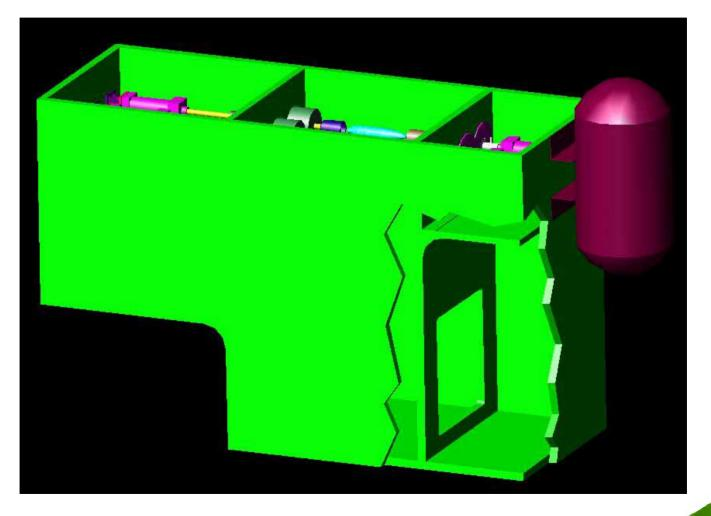


FUSE END CHUCK UMR01-xxx TRACER END CHUCK UMR02-xxx HOLDING TANK UMR03-xxx CONTROLS\*

14th Global Demilitarization Symposium, Indianapolis IN, May 2006

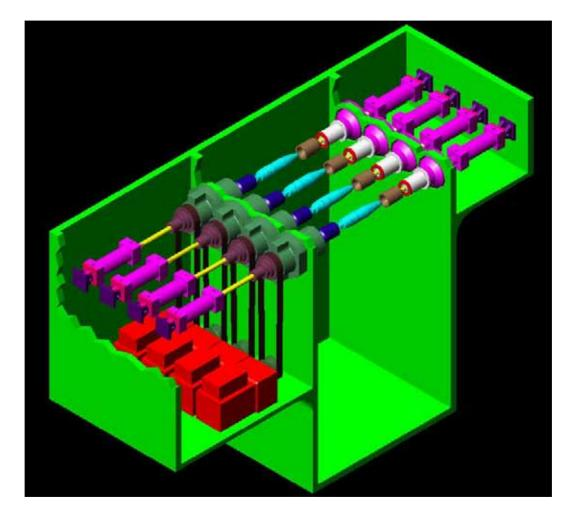
# Used garnet will be continuously removed during normal operation.

UMR



14th Global Demilitarization Symposium, Indianapolis IN, May 2006

### Drive location and components



14th Global Demilitarization Symposium, Indianapolis IN, May 2006

### The Fuze end Chuck was modified



UMR

### The Holding & Rotation Fixture has been built









14th Global Demilitarization Symposium, Indianapolis IN, May 2006

### UMR And, though the fixture will hold the 40-mm rounds, a new "test round" will be used.

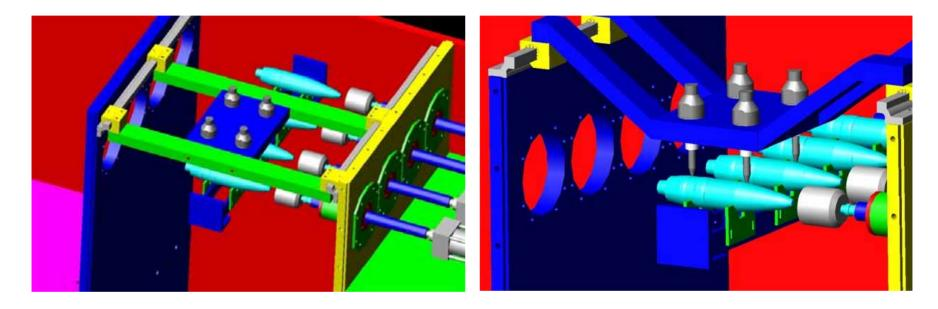




14th Global Demilitarization Symposium, Indianapolis IN, May 2006

# Meanwhile the cutting head assembly is being tested in two configurations

UMR



Either a single sliding fixture of 4 nozzles, or a static array of 8 nozzles, with valve control, will be used, to make the 8 eight cuts. The benefits of the alternatives are currently being assessed.

14th Global Demilitarization Symposium, Indianapolis IN, May 2006



### Thank You for your kind attention

14th Global Demilitarization Symposium, Indianapolis IN, May 2006



# Closed Loop Processing of Energetics to Safely Eliminate Emissions

Brian Butters, P.Eng., MBA Tony Powell, P.Eng.

- The Challenge
- Traditional Method
- As Built
- Operation
- Lessons Learned
- **Conclusion**



- Anneal Solid Rocket Motors
- Hot air driven: Time Temp process
- Generates Air Emissions
   NG
  - Plasticizers






- **Traditional Method**
- As Built
- Operation
- Lessons Learned
- Conclusion











# **Alternative Test Programs**

00

101

200

12 st

www.Purifics.com

## **Photo-Cat Test Program Data**

Influent	Effluent	Energy		
404 ppm	0.28 ppm	158 kwh/m <sup>3</sup>		
409 ppm	18 ppm	79 kwh/m <sup>3</sup>		

- pH 4
- Temp 38° C
- Other TOC Present
- Nitrates (block light) have no effect



- The Challenge
- Traditional Method
- As Built
- Operation
- Lessons Learned
- Conclusion

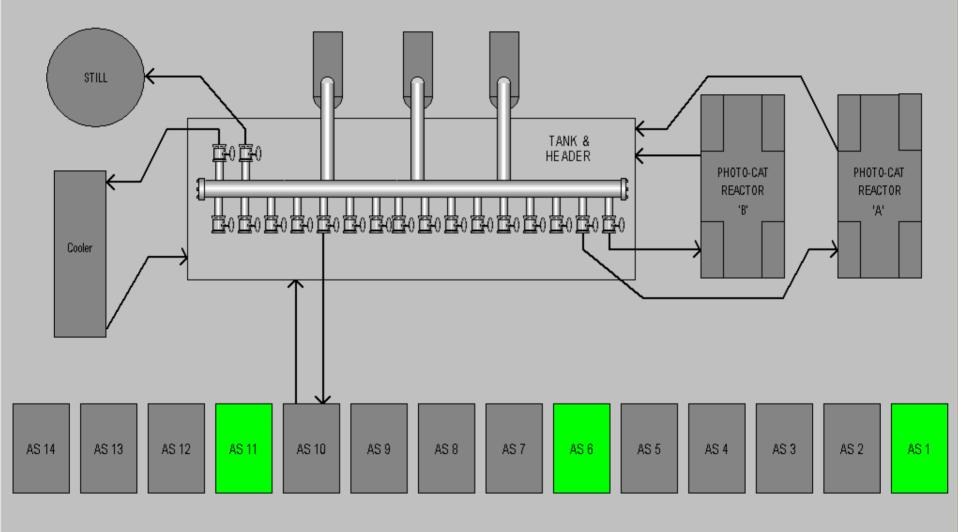


- Anneal NG-based Propellants
- Immediate Off-gas Treatment;
  - o 10,000cfm
  - o 50kg/day of NG
- Closed Loop Working Fluids
- Acid By-Product Recovered
- No NG Discharge to Environment
- Prevent Health & Explosion Hazards





### **ANNEALING & POLLUTION CONTROL FACILITY**



©Emergency Stop	Facility	Annealing	Photo-Cat A	Photo-Cat B	Tank-Header	Still-Chiller	Tech. Support	Config. SP's	log off
www.PURIFICS.com Logged On: Operator1								12 13	











# **Photo-Cat<sup>®</sup> Systems**



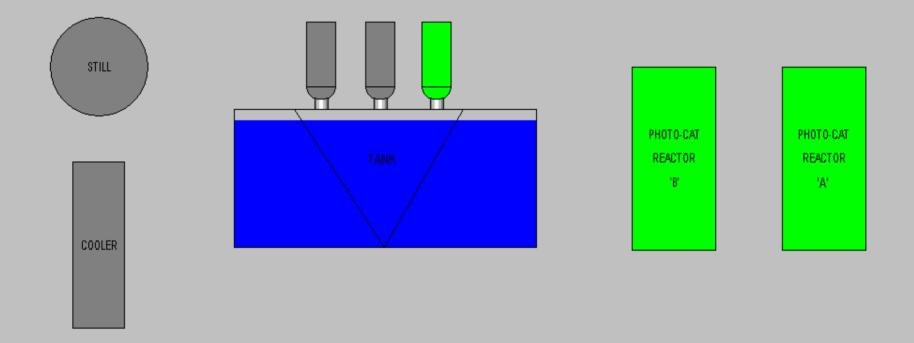




- The Challenge
- Traditional Method
- As Built
- Operation
- Lessons Learned
- Conclusion



### **ANNEALING & POLLUTION CONTROL FACILITY**



AH 14	AH 13	AH 12	AH 11	AH 10	AH 9	AH 8	AH 7	AH 6	AH 5	AH 4	AH 3	AH 2	AH 1

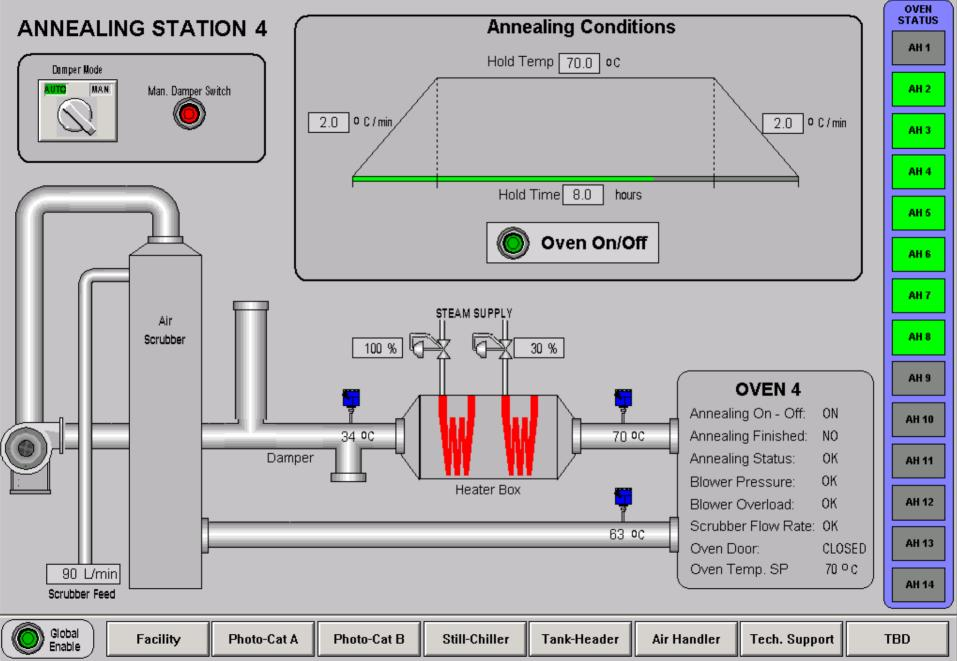
Global Enable Facilit	y Photo-Cat A	Photo-Cat B	Still-Chiller	Tank-Header	Air Handler	Tech. Support	TBD

PURIFICS ENVIRONMENTAL TECHNOLOGIES INC.

www.PURIFICS.com

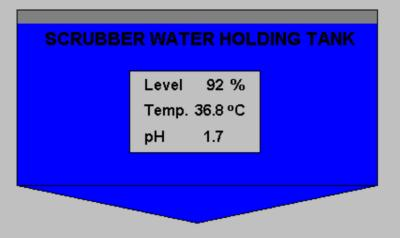
File Logic Special

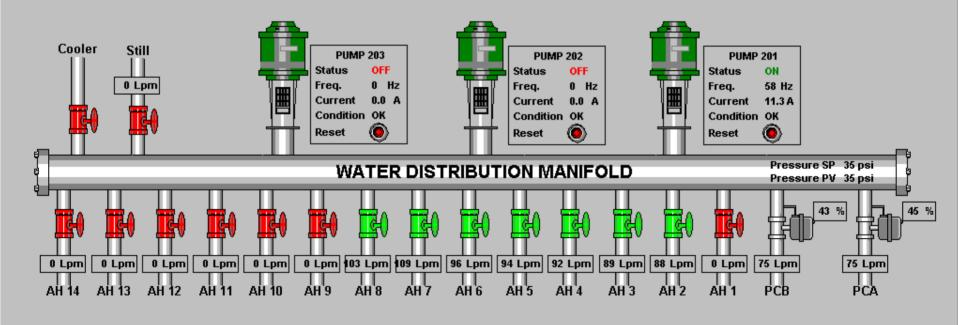





PURIFICS ENVIRONMENTAL TECHNOLOGIES INC.

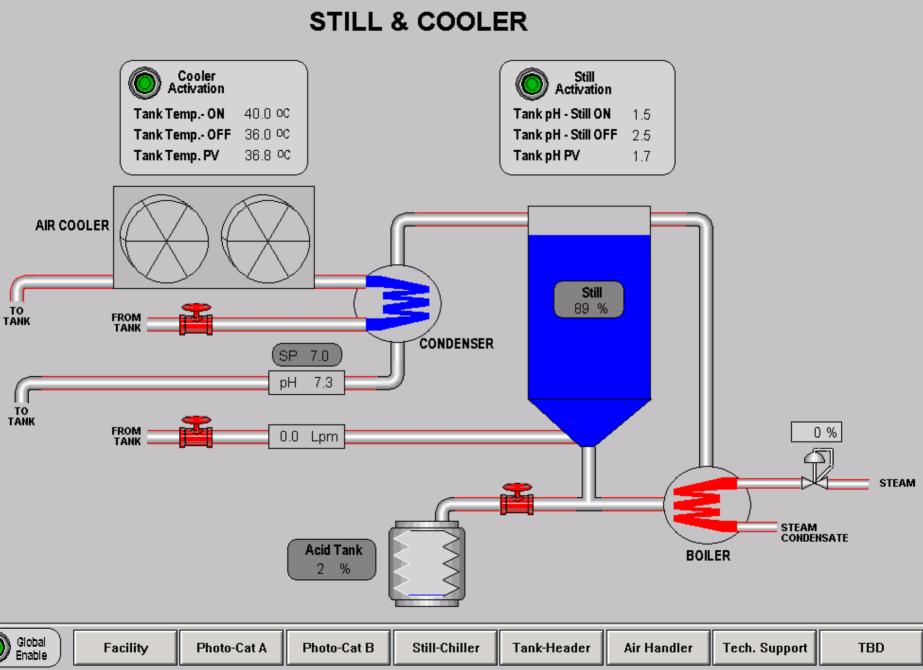
www.PURIFICS.com





Global Enable	Facility	Photo-Cat A	Photo-Cat B	Still-Chiller	Tank-Header	Air Handler	Tech. Support	TBD	
PURIFICS ENVIRONMENTAL TECHNOLOGIES INC.									





PURIFICS ENVIRONMENTAL TECHNOLOGIES INC.

www.PURIFICS.com

- The Challenge
- Traditional Method
- As Built
- Operation
- Lessons Learned 2003-2006
- Conclusion



- The Process Works
- Operated as Low as 0.8 pH
   To max efficiency of still
- Exceeded Materials of Design Spec.
   o Successfully



- If Low pH air is a Concern in Closed Loop
- Operate at Neutral pH



- Lock Out Code Changes
- Oxidant Source Turned Off
- Resulted in Extended Operation Without Purification
- Enhance Instrumentation & Training



- Stick to the Proven Results
- Extreme pH swings without purification can cause precipitates
- Return to baseline operating conditions

# **Presentation Scope**

- The Challenge
- Traditional Method
- As Built
- Operation
- Lessons Learned
- Conclusion



# Conclusion

- Technology is Broadly Applied
- It is Proven
- It is Mature
- High Reliability & Durability
- Mass Transfer Solved
- High Efficiency
- Simple
- Safe !



## **Contact Information**

### **O** Corporate Headquarters

Purifics ES Inc.
 340 Sovereign Rd.
 London, Ontario N6M 1A8
 Canada

o 519.473.5788 (Voice)

519.473.0934 (Fax)

info@Purifics.com

www.Purifics.com

### **Technical & Business Development Inquiries**

o info@Purifics.com

### Presentation Available for One Week Online

- o http://www.purifics.com/login/index.html
- o Select "Presentations"

Username: user1

Password: pieprlup







# Characterization of Particulate Emissions from Missile Motor Detonation Activities

Date 4 May 2006

Mr. Glenn R. Palmer Hill Air Force Base, UT 801-514-5380 Glenn.Palmer@Hill.af.mil







- Michael J. McFarland Utah State University, UT
- Steve L. Rasmussen Hill Air Force Base, UT
- James A. Jensen Bowen Collins and Assoc., Inc.
- Darren Lowe CH2MHill,SLC, UT
- Mitchell H. Lindsay CH2MHill, SLC, UT



- **Ogden** Air Logistics Center
- Utah Test and Training Range (UTTR)
- Naval Surface Warfare Center, Dahlgren, VA
- Hill Air Force Base, UT
- Utah Division of Air Quality (SLC, UT)
- CH2M-Hill, Inc. (Salt Lake City, UT)
- Bowen Collins and Associates, Inc. (Draper, UT)
- Utah State University (Logan, UT)



# Outline



- Background
- Goal and Objectives
- Methodology
- Results
- Conclusions
- Recommendations







- The Utah Test and Training Range (UTTR) is the only US location where energetic materials containing more than 10,000 lbs NEW can be detonated as a means of disposal.
- The forty (40) year mission of the TTU has included the treating of obsolete, surplus or unusable missile propellant, missile components, explosives and munitions.



# Background











 The maximum annual quantity of material permitted to be destroyed by open detonation is 6.55 million lbs NEW.

 As part of its mission, the Department of the Navy has requested the assistance of the TTU to dispose of Submarine Launched Ballistic Missile (SLBM) motors.







 Air emissions for open detonation activities are categorized as fugitive emissions by the state of Utah air quality regulations.

 To date, open detonation is the only field validated means of demilitarizing large missile motors (e.g., greater than 10,000 lbs NEW).





### <u>Goal:</u>

 To qualitatively evaluate the particulate matter (PM) emissions associated with the open detonation (OD) of large missile motors.

### **Objectives:**

- Design a viable sampling method for collection of PM data during OD.
- Evaluate the composition, size distribution, and fate of PM from OD activities.



Methodology



**Ogden Air Logistics Center** 

 On September 13, 2005, the TTU conducted an open detonation of a 39,000 lb NEW class 1.1 Trident Stage 1 missile motor.

 Detonation of the missile motor was initiated by attaching a small C4 explosive (donor) charge, which is detonated by a timed fuse.



# **Stage I Motor in Transit**



#### **Ogden Air Logistics Center**



# **Unloading of Missile Motors**



#### **Ogden Air Logistics Center**







 The sampling intake was positioned at a elevation of approximately <u>7</u> feet above ground level.

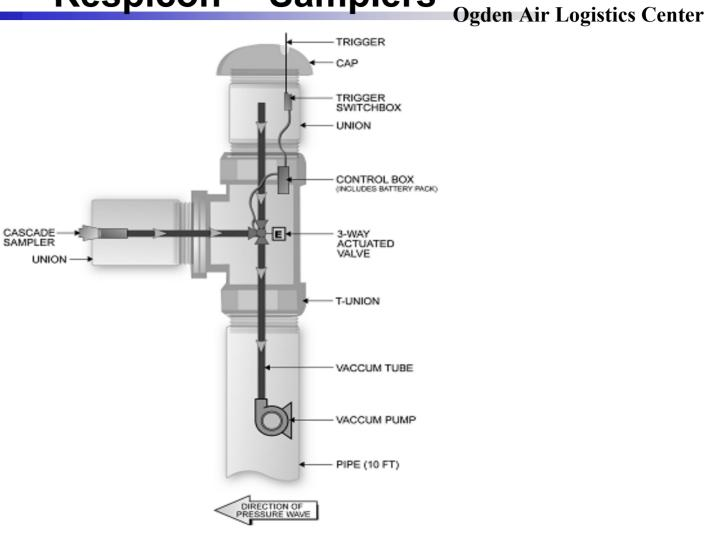
 A total of four (4) multi-stage Respicon<sup>™</sup> samplers were positioned at a 200 feet distance from the detonation event.



# Methodology

### **Respicon<sup>™</sup> Samplers**







# **Respicon<sup>™</sup> Sampler**







Methodology



- The Respicon<sup>™</sup> samplers are cascade impactors utilizing filtering impingement media.
- Each impactor consisted of three different filters with the following cut sizes :

- **2. 2.6**  $\mu$ **m 10**  $\mu$ **m**
- **3.** > 10 μm



Methodology



- The samplers were either fitted with Teflon™ or mixed cellulose ester (MCE) filters.
- Each PM sampling device consisted of a <u>3.11 liter per minute</u> air pump, an actuated three way valve and a multi-stage PM sampler (mechanically triggered)



# **Elevated Air Sampler**



#### **Ogden Air Logistics Center**





### Fitting of Pressure-Induced Sampling Device











- The design approach was to use the detonation shock wave to trigger the device.
- The device directed air flow through the cascade impactor for preset time of 43 seconds.







 The air collection time was based on previous field collection activities and was found to ensure adequate collection of PM without dilution of sample.



# **Placing of Air Sampler**



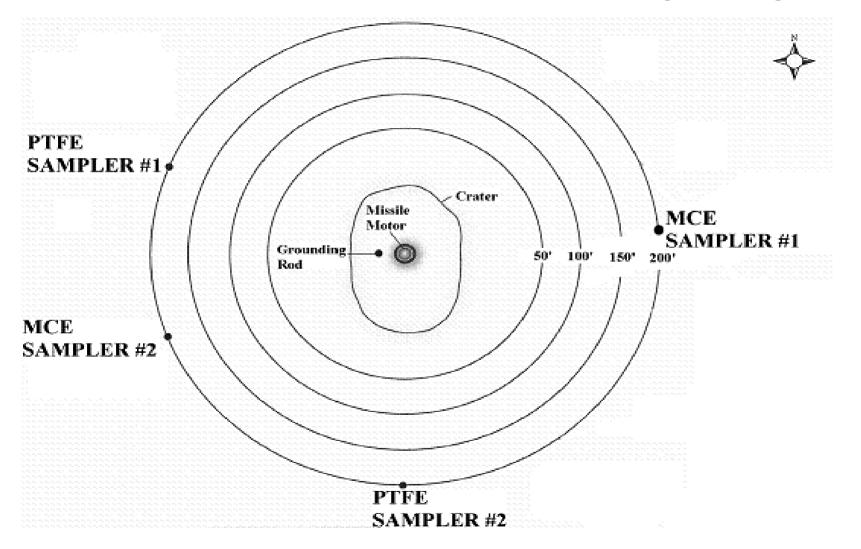
#### **Ogden Air Logistics Center**



# **Sampler Layout**




#### **Ogden** Air Logistics Center





# **Size of Missile Motors**









 Following the detonation, collected samples were analyzed for PM particle sizes using Electrozone<sup>™</sup> technology and for elemental analysis using Scanning Electron Microscopy (SEM).





# Results







 All samplers were recovered after the detonation event but two (2) had damaged sampling pumps.

 Air samples collected by the damaged samplers were not analyzed due to potential artifacts.







Sample ID	Target Cut Size (μm)	Particle Size Distribution: <u>Mean</u> (µm)	Particle Size Distribution: <u>Mode</u> (μm)
Sampler 1 Filter 1	≤ 2.5	1.447	1.273
Sampler 1 Filter 2	2.6 to 10	1.552	1.276
Sampler 1 Filter 3	≥ 10	1.241	0.536
Sampler 2 Filter 1	≤ 2.5	1.189	0.532
Sampler 2 Filter 2	2.6 to 10	1.250	0.536
Sampler 2 Filter 3	≥ 10	1.105	0.532







- The mean size of PM ranged from 1.105 to 1.552  $\mu m.$
- The mode ranged from 0.537  $\mu m$  to 1.276  $\mu m.$
- These results suggests that the overwhelming majority of PM collected is fine ( $\leq 2.5 \ \mu$ m).



# Results



**Ogden Air Logistics Center** 

 On average, 92.2% of PM was found to be ≤ 2.5 µm while 99.9% was smaller than 10 µm (i.e., 7.7% of the PM was between 2.5 and 10 µm).

 Using the pump flow rate, sampling time and the PM<sub>2.5</sub> and PM<sub>10</sub> cumulative percentages, the concentrations of PM at both sampling location could be estimated.







SAMPLER	PM Concentration (μg/liter)	
	<b>PM</b> <sub>2.5</sub>	<b>PM</b> <sub>10</sub>
Sampler 1	1068	5566
Sampler 2	414	1561





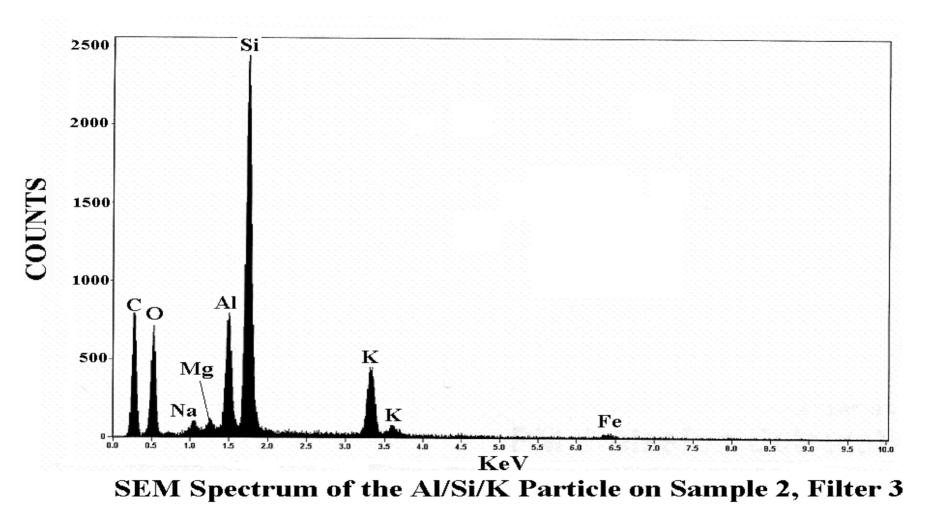


 SEM results indicated that calcium, potassium, silicon, barium, aluminum and sulfur were the predominant chemical species associated with PM

 Chemical analysis indicated that the origin of particles may be native soils.













• The presence of soil minerals on the filters suggests that the  $Al_2O_3$  generated by the detonation is likely <u>larger</u> than 10  $\mu$ m.

 PM fine data collected is not uniformly distributed but was concentrated close to the source of the soil/ground.



# Conclusions



**Ogden Air Logistics Center** 

 The bulk of PM collected during the sampling event appears to originate from native soils.

 The environmental consequences of PM directly attributable to open detonation is minimal since both PM and transport distances are large.





 Sample PM concentrations at elevations higher than 7 ft above ground level


 Extend the size determination for the alumina above 10 microns





 Modify the sampling method to allow for the determination of emission factors for particulate from the propellant

 Determine the plume borne dispersion characteristics (e.g. settling velocities) for the propellant particulates



# UPDATE OF THE USEPA GUIDANCE DOCUMENT

Stacy Braye USEPA NDIA DEMIL Conference May 1-5, 2006

# OPEN BURN/OPEN DETONATION PERMITTING

Status update on the guidance to permitting/closing OB/OD sites



# THIS PRESENTATION WILL COVER:

- Permitting Roadblocks and Proposed Solutions
- Guidance Document Expected Contents.
- Partnering
- Application Development
- Permitting
- Guidance Development
- Proposals and Issues
- Comments on the Checklist
- Additional Issues



# PERMITTING ROAD BLOCKS

- Multiple Regulators
- Inconsistent Permitting Requirements
- No Standardized Guidance or Expectations
- Getting Stakeholder Involvement



### **PROPOSED SOLUTION**




#### • EPA workgroup

Guidance
 Document and
 Checklist


 Web Based Guidance Kit

# GUIDANCE DOCUMENT'S EXPECTED CONTENTS

- Overview of the process
- Checklist
- Guidance text
- Application
- Model permit language
- Special Appendices



### GUIDANCE DOCUMENT PROCESS



THE GUIDANCE DOCUMENT WILL EXPAND ON REQUIREMENTS AS LISTED IN THE CHECKLIST

Strategy: Instead of creating the guidance all at once, we are planning to develop parts of it for approval among the states and regions.

# TYPES OF UNITS



- Permitted Units
- Interim Status Units With Applications Submitted
- Interim Status Units That Are Closing On An Open Range
- Units That Are Wishing To Clean Close/ Certify Closure
- Units With Post Closure Permits
- There are no new units

### CHECKLIST



We now have a final draft of the checklist to be used for aid in:

- Developing applications and
- Providing regulatory assistance and consistency on review of applications for completeness and technical review.

# GUIDANCE DOCUMENT DEVELOPMENT

- This checklist will provide the backbone and structure for the guidance document.
- Each topic in the checklist will be expanded to include special details and other scientific references and guidances.

### APPLICATION

### PART A Contents Of Part A Of The Permit Application [40CFR270.13] PART B Contents Of Part B Of The Permit Application [40CFR270.14(b)]

Section B
Section C
Section D
Section E
Section F
Section G
Section H
Section I
Section J
Section K

General Description Waste Characteristics

Process Units

Procedures To Prevent Hazards

Inspection

Contingency Plan

Personnel Training

Corrective Action

Closure, Post Closure, Financial Assurance

Risk Evaluation

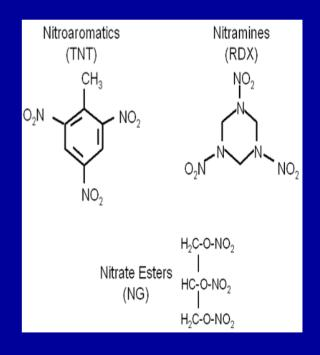


# APPLICATION DEVELOPMENT

Parts of the guidance currently under development:


- Defining The Unit Boundary
- Characterization
- Air emissions factors





# PERMIT DEVELOPMENT

#### CHECKLIST COMPLETENESS AND TECHNICAL REVIEW





### MODEL PERMIT LANGUAGE

TO DEVELOP DRAFT PERMIT, INCORPOPRATING THE INFORMATION PROVIDED IN THE APPLICATION

# SPECIAL PERMITTING REQUIREMENTS

- MONITORING FREQUENCY
- NOISE
- MET CONDITIONS
- REMEDIATION
- WAP
- CLOSURE/
- POST CLOSURE
   MONITORING





# SPECIAL GUIDANCE APPENDICES

- Characterization
- Setting the Unit Boundary
- Monitoring and Testing



# SPECIAL GUIDANCE APPENDICES


- DQOs/ QAPPs on testing results
- Risk assessment protocols
- Using air emissions factors for permitting



Note: air emissions factors must be OAQPS approved

### PARTNERING

- Acceptable guidance cannot be developed in a vacuum
- We need your input



# CHECKLIST REVIEW

- The checklist should NOT be cited or quoted at this point as it is a draft
- The checklist was sent out to DOD for review and comment



 If you do not have a copy of the checklist and you would like to participate in it's development.
 Please e-mail me or sign up with me.

### CHECKLIST SOME COMMENTS

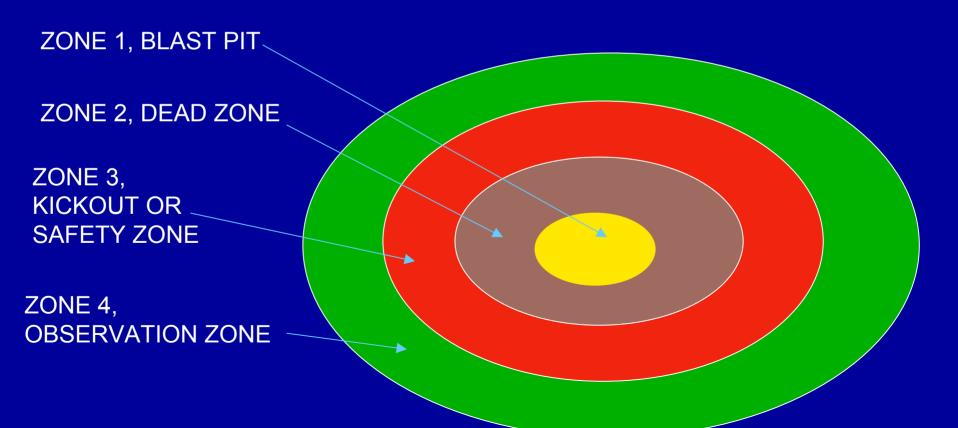
- Unit Boundary setting
- Developing air emissions factors methodology
- Characterization
- Monitoring
- Remediation
- DQOs, SAP, QAPP




 Information for these comments taken from EPA, DOD and DOD guidance documents.

# UNIT BOUNDARY SETTING

- Setting zone
- Low order/high order detonation




### DEVELOPING AIR EMISSIONS FACTORS METHODOLOGY



- Air emission factors by particulate deposition studies
- Realistic scaled down tests
- Representative sample
- Data quality issues

### CHARACTERIZATION


- Sampling difficulties based on random deposition of contaminants
- Guidance differences in requirements for sampling plans
- Inventory problems
- List of constituents to sample for (degradation products and chemical reaction products)
- Sampling pattern



唉,该怎么办,到底该怎么办呢? Oh what to do, what to dooo?

# MONITORING

- Frequency
- Well location
- Sampling and Analysis Plans
- Cleanup action limits
- Noise



# REMEDIATION

- Based on an action level?
- Based on a risk based level?
- Based on number of pounds of munitions detonated?

NOTE: Change in checklist on Remediation



### DQOs, SAP AND QAPP

 Data Quality Objectives (DQOs) are critical for data quality, number of samples and project completeness goals.



 Sampling and Analysis Planning (SAP) is critical for identifying the best sample locations that represent area characterization.

The Quality Assurance
 Project Plan (QAPP) defines
 lab capabilities, accuracy and precision.

## COMMENTS



EPA invites comments and suggestions by the end of July and hopes to finalize before the end of the year.

In the mean time we will continue to work with you on developing more of the contents of the guidance.



Stacy Braye 75 Hawthorne WST-4 San Francisco, CA 94105 415-972-3345 Braye.Stacy@epa.gov

- Subpart X website, home of the future toolkit. <u>http://www.epa.gov/oswer/hazwaste/permit/subpartx.htm</u>
- Region 4 guidance for Subpart X units http://www.epa.gov/region4/sesd/eisoqam/eisoqam.pdf
- EPA Compendium of EPA policy/clarification letters
   <u>http://www.epa.gov/RCRAonline</u>



# Cleanup of White Phosphorus Warehouse Fire and Demilitarization of M825 WP Canisters

## Pine Bluff Arsenal, Arkansas



Presented by: Richard Holthouser, Site Manager Shahrukh Kanga, Program Manager

4 May 2006



## Introduction



### Pine Bluff Arsenal

- Colored Smoke Mix
- White Phosphorus (WP)
- Red Phosphorus (RP)
- Riot Control
- HC/TA Smoke Mix
- Incendiary Mix
- Smoke Pots
- Pyrotechnic Mix
- Conventional Munitions

Little Rock

... one of the few Army sites at which WP-filled weapons are loaded



# Fire at White Phosphorus Warehouse

Arkansas Democra				
	CA	NISTERS FOCUS OF FIRE PROBE		
ARKANSAS DEMOCRAT-GAZETTE Thurs A fire at the Pine Bluff Arsenal early Monday morning destroyed a warehouse that stored about 7,500 containers of a white phoephorous compound used in conventional weapons, officials said Monday. The		y Wilson Brown/OF THE COMMERCIAL STAFF hursday, June 16, 2005 10:04 AM CDT The Pine Bluff Arsenal has finished water and air tests following a fire June 6 that estroyed a warehouse containing white phosphorus.		
Security guards reported the fire shortly after midnight an a.m.	BLAZE BLAMED ON LEAK By Wilson Brown/OF THE COMMERCIAL STAV Friday, June 24, 2005 10:01 AM CDT	is into the cause of the fire that		
ARSENAL BATTLES THE HEAT By Wilson Brown/OF THE COMMERCIAL STAFF Friday, June 10, 2005 10:17 PM CDT	fire at the Pine Bluff Arsenal, an Arsena "The fire originated in the east end of th being exposed to oxygen in the atmosp in a written statement.	CLEANUP BEGINS – ARSENAL: FIRE SITE WORK TO BE COMPLETE BY JANUARY By Wilson Brown/OF THE COMMERCIAL STAFF Thursday, September 22, 2005 10:29 AM CDT		
Crews used light sprays of water Friday to cool debris from a white phosphorus fire the Pine Bluff Arsenal in an effort to keep the flammable product from reigniting. Meanwhile, officials confirmed that about 50 Arsenal workers were moved when flar and thick white smoke suddenly erupted Thursday and that two deputy sheriffs suffe skin irritations during the original fire Monday. Use of shower-like misters was a change in strategy as the Arsenal deals with the w		Cleanup at the site of a warehouse fire at the Pine Bluff Arsenal began this week and could end by mid-January, Arsenal officials said Wednesday. The Arsenal recently awarded a \$2.3 million contract to PIKA International of Houston for the work, said Charlie Neel, the Arsenal's chief of environmental compliance.		
of Monday's 17-hour fire that destroyed a v phosphorus.		Neel said, with PIKA hiring out some of the work to local companies. The June 6 fire destroyed a vintage warehouse on the south side of the Arsenal near the Arkansas River. The fire also destroyed thousands of canisters of white phosphorus being stored in the warehouse.		



## **Project Objective**



Time-Critical Cleanup, Transportation and Disposal of M825 WP Canisters and Hazardous Wastes/Burn Rubble



Identical PBA Warehouse

Aerial View of the Burnt WP Warehouse



## **Project Challenges**



Safety - Detonated/intact canisters with crusted WP
Collapsed transite roof – mixed wastes
WP migrated inside porous debris – transite and blocks
24/7 sprinklers to contain smoke/flash fires
Asbestos certification for UXO personnel
TCRA under Interim RCRA Part-B Permit



### **Task 1 - Work Plans and Regulatory Approvals**


- Hazard Analysis
- PBA Safety & Industrial Hygiene
- PBA WP Production
- Arkansas DEQ (Asbestos)
- 40-hrs Asbestos Worker Training
- PPE Selection
- Interim RCRA Part-B Permit
- PE Approval of Cutting System
- Mixed Waste Profile Approvals
- Community Relations



**1**1

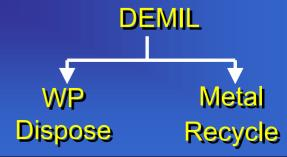


### Task 2 – Design-Build of M825 Canister Demil Equipment



Deformed

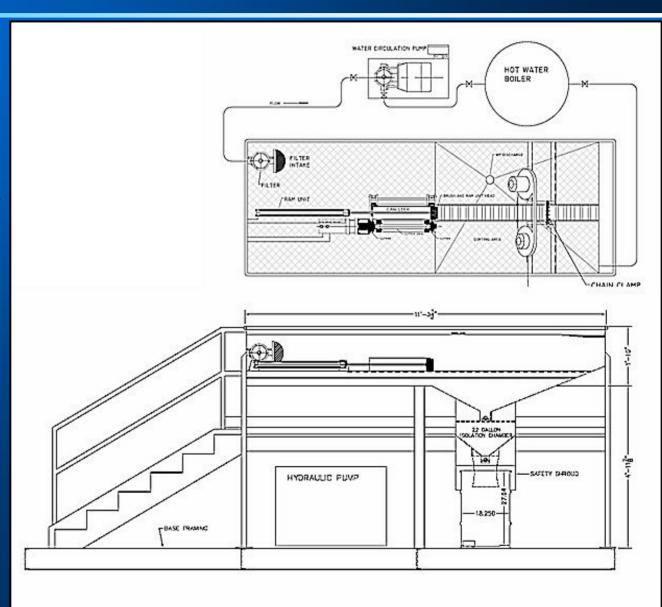






### Components

- Cutting Station
- Intact vs. Deformed
- Hydraulic Ram
- Hot Water Boiler
- Loading Hopper
- Splash Protection
- Control Panel
- Recycle Water









PIKA

### **WP Canister Demil Station**





PIKA

### Task 3 - Removal of WP & Transite Outside Bldg. Footprint



**Task 4 - Removal of Large Metal Debris from Burn Rubble** 



PIKA

### Task 5 – Recovery and Segregation of WP Canisters

Intact  $\rightarrow$  Demil  $\rightarrow$  Incinerator Deformed  $\rightarrow$  Vent  $\rightarrow$  Incinerator Detonated  $\rightarrow$  Incinerator



PIKA

### Task 6 – Segregation of Asbestos Debris (transite roof)





### Task 7 – Packing of WP Contaminated C&D Debris



#### $Flash \rightarrow Landfill$

 $Flash \rightarrow Solidify \rightarrow Landfill$ 



**Demil of WP Canisters** 

PIKA

### **Task 8 – Demilitarization of WP Canisters**





## **Demil of WP Canisters**

### Video - Operation of the Canister Demil Station

Demil of M825
 WP Canisters
 performed <u>under</u>
 <u>water</u>

 Due to safety limitations, the demo video shows cutting of <u>inert</u> canister in fabrication shop





PIKA

### Task 9 – Removal of Concrete Pad and WP Beneath Pad





**PIKA** 

### Video – Removal of WP Migrated Beneath Pad





PIKA

### Task 10 – Transportation and Disposal



700,000 lbs of WP wastes shipped to offsite incinerator



## **Demil of WP Canisters**

### Improvements to Enhance Safety & Production

- Upgrade Hopper Dump Valve
- Thermal Tape on Isolation Chamber
- Delayed Startup Standoff Distance
- Hardening of Cutting Bath
- Increase Bath Temperatures







## Site Cleanup Completed on 27 April 2006 Waste Shipments to be completed 12 May 2006



### Passed State RCRA Inspection on 3 May 2006

#### Fire cleanup to be completed this month

**Courtesy of the Director Risk Management** and Regulatory Affairs

Cleanup efforts at the site of a World War II-vintage warehouse that burned at Pine Bluff Arsenal last June are expected to be completed in April.

Arsenal officials awarded a \$2.3 million dollar contract to PIKA International of Houston, Texas to do the cleanup work last October, according to Charlie Neel, chief of environmental compliance for the Directorate of Risk Management and Regu latory Affairs.

The fire, which was discovered through a routine security check, occurred in the early morning hours last year in a warehouse storing canisters of white phosphorus.

White phosphorus or WP is a white or pale yellow, translucent waxy chemical solid used in mmunition by the military for dense white smoke screenings or signals. In the presence of oxygen, WP spontaneously ignites. The Arsenal is the Army's sole producer of WP ammunition in the Western Hemisphere.

The original estimated completion of the clean-up effort was January. During these efforts PIKA has re-evaluated site operations, assessed new hazrds associated with clean-up and debris removal efforts, and



Workers with PIKA International clean what remains of a World War II-vintage warehouse that burned June 2005. The warehouse stored white phosphorus (WP) contain ers. Cleanup should be completed this month, according to the Directorate for Risk Management and Regulatory Affairs. (U.S. Army file photo)

Once debris is removed from

re-established the requisite controls needed to ensure the safety and health of site personnel, the environment and the public. The canisters, thereby reducing both establishment of these new procedures has also required modi- well as the cost of waste disfication and approval of the site posal. work and safety plans, along Funding for the project was with additional hazard informaprovided by the Joint Munitions tion training for site personnel. Command (JMC) at the Rock Is-

To assist the Arsenal with fuland Arsenal, Illinois, ture demilitarization of canisters filled with white phosphorous, the site it will be segregated into PIKA has also designed, manudifferent types. "If it is metfactured and tested a unique canals or ash it will go to the Jefister processing unit. This equipferson County landfill because ment is currently being used by it is solid waste," said Neel, in PIKA to cut existing canisters underwater for safe shipmen

and disposal. This system may Sentinel. "Anything that is contaminated with hazardous waste also be used at a future date to will go to Von Roll Waste Techremove the WP from the metal nologies Industries at East Livthe hazards to the workers as erpool, Ohio."

PIKA

Arsenal and fire investigators determined that a leaking WP canister caused the fire. According to the final investigation report, the WP leaked from the canister through a pinhole caused by oxidation. Heat gencrated by the exposed WP heated the nearby canisters, igniting the roof framing, and causing total loss of the structure.

There are no immediate plans an October article in the Arsenal to rebuild the warehouse.



- Cutting Station used to Demil 11,000 WP Canisters in CY 2006
- Key Features:
  - All Operations Performed Underwater
  - Splash Protection Using Lexan
  - Delayed Startup Provides Safety Standoff Distance
  - Bath Hardened for Pressurized Canister
  - Heated Bath and Isolation Chamber Keeps WP Mobile
  - Cost Savings by Reducing Disposal Quantities
  - Cost Recovery from Metal Recycling



# THANK YOU FOR ATTENDNG OUR TECHNICAL session

# QUESTIONS?



Presented by: Richard Holthouser, Site Manager Shahrukh Kanga, Program Manager

4 May 2006

# **Induction Heating of Munitions**

# Dan Burch, Mike Johnson NSWC Crane Chris Dilorenzo DAC 2006 Global Demilitarization Symposium & Exhibition May 4, 2006 Indianapolis, Indiana





Harnessing the Power of Technology for the Warfighter

# **Induction Heating of Munitions**

- Program Proposed by El Dorado Engineering under NSWC Crane Broad Agency Announcement N00164-04-R-4711
  - Demilitarization By Inductive Heating Meltout (DIHME):
    - Technology Integration:
      - Abrasive Waterjet Cutting
      - Robotics/Materials Handling
      - Induction Heating
      - Initially Designed for Demilitarization of 60-mm Mortars
         Harnessing the Power of Technology for the Warfighte



# **Demilitarization By Inductive Heating Meltout (DIHME)**

• AWJ:

 Based on Work Performed at NSWC Crane and University of Missouri-Rolla (UMR)

Robotics/Materials Handling:

 Based on Work Performed by EDE and Ajax-Tocco Magnathermic (ATM)

Induction Heating:

Based on Work Performed at NSWC Crane DTF and ATM experience



# **ABRASIVE WATERJET CUTTING**

### **NSWC Crane**

### Tested AWJ vs. ASJ Waterjet Systems

- Downselected to Conventional AWJ System
  - 40-mm HE/HEI Projectiles
  - 60-mm Mortars
  - 81-mm Mortars
  - 105-mm Projectiles
- Test Matrix
  - Water/Abrasive Flow Rate
  - Nozzle/Water Orifice Type
  - Rotational Speed
  - Nozzle Stand-off Distance
  - Cutting Angle
  - Cutting Site



500-Lb Test Cell



AWJ System



# **AWJ RESULTS SUMMARY**

	Cutting Zone	Cutting	Cost Per	
Item	Wall Thickness	Time	Shell	
40-mm HE/HEI	0.18" (Fuze)	21 sec		
	0.25" (Tracer)	30 sec	\$1.02	
60-mm Mortar	0.135" (Fin)	13 sec		
	0.265" (Fuze)	32 sec	\$1.75	
81-mm Mortar	0.243" (Fin)	23 sec		
	0.345" (Fuze)	55 sec	\$2.73	



# **ABRASIVE WATERJET CUTTING**

### **NSWC Crane**

## **FY 06/07 Effort**:

- Abrasive Cutting and Washout of 105-mm Projectiles (1,019 rounds)
  - Testing ROCTEC 100 Diamond Coated Nozzle
  - Period of Performance Feb
     2006 Apr 2007



#### **Severed 105-mm Projectiles**





## **ABRASIVE WATERJET CUTTING**

### **University of Missouri-Rolla**

# Previous Effort

- Completed Evaluation of Commercially Available AWJ nozzles
- Completed Cutting Parameter
   Optimization Testing (40-mm Proj.)
- Completed ASJ Optimization/Testing
- Completed Abrasive Recycle Study
- Completed Full-scale System Design
  - Cut Detection Method
  - Multi-unit Holding and Rotation Fixture



**Cut Sensor Testing** 




Holding and Rotation Fixture



### **ABRASIVE WATERJET CUTTING University of Missouri-Rolla**

# FY 06 Effort:

- 60-mm Mortar Cut Parameter Testing
- HP Pump System Procurement
- System Integration Testing
- FY 07 Effort
  - Nozzle Optimization
  - Abrasive Recycling



Nozzle Optimization Testing



Abrasive Material Testing



# **Induction Heating**

### Previous Work

- Design item specific Heating Coil
  - Produce Temperature of 275-300°F inside
     Shell in 10 Seconds
- Provide Power Supply/Cooling System
  - 5kW Unit used for 40-mm and 60-mm
     Rounds
  - 20kW unit used for 81-mm, Proposed for 105-mm Projectiles



Test Setup in 1 LB Test Cell



# **Induction Heating Results Summary**

	Meltout Heating Cycle	Meltout	TNT	Decon Heating Cycle	Removal
ltem	Time/Power	Time	Removed	Time/Power	Efficiency
40-mm w/band	12 sec @ 70% Power (3.5 kW)	22.9 sec	99.3%	25 sec @ 5 kW	99.99995%
40-mm w/o band	4 sec @ 100% Power (5 kW)	5.0 sec	99.6%	15 sec @ 5 kW	99.99995%
60-mm	10 sec @ 80% Power (4 kW)	11.9 sec	99.1%	20 sec @ 5 kW	99.9997%
81-mm	10 sec @ 45% Power (9 kW)	9.4 sec	99.9%	30 sec @ 9 kW	99.9999%
				40 sec @ 9 kW	99.99999%



# **Induction Heating**

## Current Effort:

- 105-mm Projectile Meltout (79 rounds)
- Awaiting ESO Approval to Conduct Demil Operations in 50-LB Test Cell



105-mm Projectile Induction Heating Coil



# **DIHME Program**

### **NSWC Crane/EDE/ATM/UMR/SMS**

## • Phase I:

- AWJ/IH Integrated System (60-mm)
- Two Phase Project (28 Months)
- Period of Performance 14 Months
  - Preliminary Design Diagram
  - Final Design Diagram
  - Equipment Development
  - Live Demonstration
  - Safety and Hazards Analysis



60-mm Mortar Bodies and Reclaimed Comp B



# **DIHME Program**

## Phase I

### Preliminary Design Diagram:

- Equipment Layout Diagram to Include:
  - 4-Station Coil for Explosive Meltout
  - Robotics/Loading Equipment
  - Material Handling for removal of explosives/Empty Casings
  - Equipment Interface/Function Document

### • Final Design Diagram:

- Component Feeding/Unloading Mechanisms
- Munition Transfer Devices
- Robotic end effectors
- Sensor Orientation



Reclaimed TNT from 40mm Projectiles



## Phase I

#### • Equipment Development:

- Induction Heating Coil Development
- Multi-Coil Design/Fabrication
  - 4-Station Unit
  - Includes temperature sensors and weight sensors
- Materials Handling Development
  - Munition Transport Station from AWJ to Robot
  - Empty Casing/Explosive Transport Station
- Inert Production Simulation
  - Robotic Load/Unload Station
  - Four-unit Induction Heating Station



Severed 81-mm Mortar



### **Phase I**

#### Live Demonstration:

- Duplicate Inert Testing Using M49A43 60-mm Mortar
- Includes Installation of Empty Casing/Explosive Transport Station

## Safety and Hazards Analysis

 HA Performed by Safety Management Services



DTF 50-Lb Test Cell



## Phase II

## Phase II Tasks: (14 Months)

- Preliminary Plant Design
- Final Plant Design
- System Component Integration (AWJ)
- Materials Handling
- Shipping/Installation/Training
- Operational Demonstration



**Coil Designs** 



# Phase II

- Preliminary Plant Design:
  - Processing Equipment
  - Materials Handling Equipment
  - Support Equipment
  - Plant Support Requirements



Melted out TNT from 81-MM Mortar



# Phase II

# • Final Plant Design:

- Completed after Site Location is Determined
- Acquire Safety Approval for Plant Layout
- Material Handling Size Requirements
  - Conveyor Length
  - Power Requirements
  - Building Modifications



40-mm Projectile after Cutting Operation



# Phase II

# System Component Integration:

- Integration of UMR Developed AWJ System with IH/Robotics
- PLC Integration
- Central Communications Software Integration



Induction Heating 5kW Power Supply Unit



# Phase II

- Material Handling System:
  - Munitions Tray (Mortar orientation, interface with robot)
  - Roller Conveyors
  - Indexing Conveyor
  - Transfer Mechanism (transfer energetics/mortar bodies to discharge conveyor)



# Phase II

- Shipping/Installation/Training
- Operational Demonstration:
  - Initial Inert Demonstration
  - Follow-on Live Testing
  - System Modification
  - Provide Training/Operations/Maintenance Manuals



Decontamination of Test Range Metal Debris using a Transportable Flashing Furnace

#### Ralph W. Hayes El Dorado Engineering, Inc.



May 2006



### **TECHNICAL OBJECTIVES**

 Demonstrate the Transportable Flashing Furnace (TFF) can support range cleanup in an effective, efficient and economical manner

 Provide new burn basket design for processing a variety of range scrap configurations and materials (including aluminum)

Establish TFF required processing time and operating costs

### **TECHNICAL OBJECTIVES**

### **Range Scrap Processing**

- Metal potentially contaminated with explosives is known as "3X"
- Explosive contaminated metals are controlled within DOD and cannot be freely sold or disposed of (TB-700-4)
- Heating explosive contaminated metal parts assures the metal is free of contamination - "5X"
- EDE proposed that a Transportable Flashing Furnace can be used to accomplish this work

EDE has developed a simple transportable flashing furnace based on the Army's Contaminated Waste Processor technology but targeted only to explosive contaminated metal parts.



- HARDWARE DESIGN CRITERIA FOR TREATING 3X METALS TO 5X
  - Handle 10,000 lbs non-combustible explosive contaminated 3X metal (flash to 5X)
  - Totally contained on 48 ft trailer
  - Fuel oil fired dual burner with propane pilots
  - Standard operating temperature: 1400-1600°F
  - Unfired afterburner to minimize emissions
  - Cooling air for rapid cool down

# NO PERMITS REQUIRED

 Emissions below *de minimis* levels that require an air permit

Non RCRA material
 Must be verified for each State of interest

# Site Selection Eglin Air Force Base

# TFF Available

## Wide Varieties of Range Scrap

# Potential Benefit to Eglin



# **Two Possible Modes of Operation**

1. Use only one batch time (worse case time)

 Measure temperature of each load and remove when 650°F minimum is achieved at multiple measuring points

## Test Program Divided into 2 Phases

Phase I select Optimum Basket Design

Phase II Test Processing Times at Various Densities

Phase I
Determine Optimum Tray Design

Open enough to have good heat transfer

Strong enough to hold up

Possibly elevated

Phase IIDetermine batch times

Determine if time should be fixed or variable

Estimate operating costs

Coupons with explosive contamination to be processed to verify decontamination

 Phase I Testing Complete
 None of the initial basket designs worked because of high amounts of aluminum in scrap

New design worked well

Initially, five baskets were fabricated or purchased for testing.







#### Off-the-self / Limited Use Baskets

 Examples of the munition types to be processed at Eglin AFB














#### Large quantities of Aluminum became a problem







Two more baskets were designed from the lessons learned on the previous five

#### **Munition Baskets**



# Catch Basins

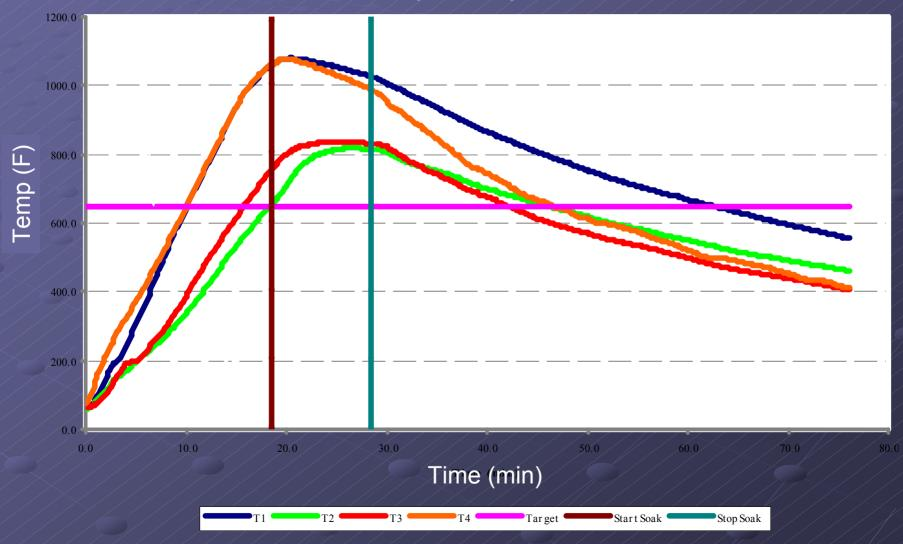
## Final Basket Selection





- Design Benefits
  - Holds up to heat cycle
  - Contains all Aluminum
  - Two pieces for easy loading and unloading

#### Preliminary Heat Cycle Chart



# Next step Conduct Phase 2 Testing Optimization of Operations Each load was instrumented to verify 650°F is reached. Several loads of different density types were processed to determine worst case cycle times. Two explosive test coupons were processed with each load to verify contaminants are eliminated. In addition, two pieces of Target Debris were processed.

#### RESULTS

Explosive Coupon Testing

650°F all explosives and explosive derivatives were at non-detect levels

Proved 650°F is the target flashing temperature

Best to operate in a single batch times

## RESULTS

Worst Case Process Times	Minutes
Load / Unload	8
Purge Cycle	2
Heat Time to 650F	40
Heat Soak with Burners Off	10
Cool Down	5
Total Cycle Time	65



#### Target Debris

### COSTS

 Operating costs, including fuel & labor, vary between 1.5¢ and 3¢ / lb depending on the aluminum content





## **OTHER USES**

Demil Scrap Processing

Process live items with a Strong-Box



# **OTHER USES**

# Smaller version is available





### CONCLUSION

A wide variety of range scrap can be safely processed

High production rates can be achieved

Low Costs



## Processing Gun Propellants Into Blasting Agents

#### Hawthorne Army Depot Case Study

Kevin Hansen, TPL, Inc. Josh Geary, NSWC Crane

TPL, Inc. • 3921 Academy Parkway North, NE . • Albuquerque, NM 87109

May 4, 2006



Nitrocellulose based propellants are the single largest generator into the demil account each year.

**OB/OD** are not acceptable options.

Development of blasting agent manufacturing facilities will provide the DoD with the ability to demil large quantities of propellant in an environmentally sound way.



- NSWC Crane awarded a contract to TPL, Inc. in September 2002 to develop the capability to produce blasting agents from large grain gun propellants.
- TPL developed a blasting agent formulation
- TPL BA was tested and accepted by companies within the mining industry in FY04.



### High propellant content

Maximizes the use of propellant

#### Accepts multiple propellant types

### Competes with and complements, supplements ANFO Higher detonation velocity – better hard rock breakage Higher relative bulk strength – expanded patterns possible Water resistant – no need to pump water



Produces BA and BA ingredient from gun propellants

Design production rate of 2000 tons/year

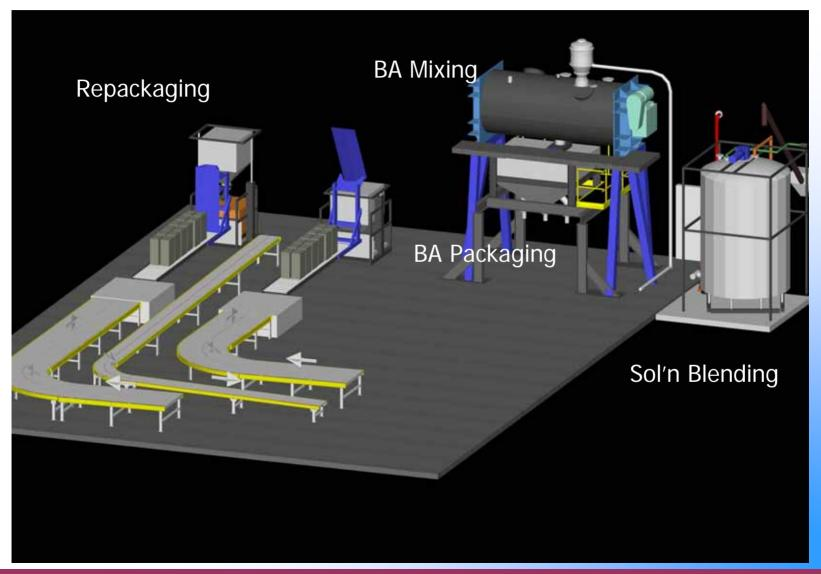
#### **Four Operations**

Repackaging Solution/Filler Blending Blasting Agent Mixing Blasting Agent Packaging

HWAD/D&Z constructing a building to house this system



### Blasting Agent Facility Overview





Input: DoD packaged propellants

**Output: DOT packaged propellants** 

**Design Production Rate: 18 tons/shift** 

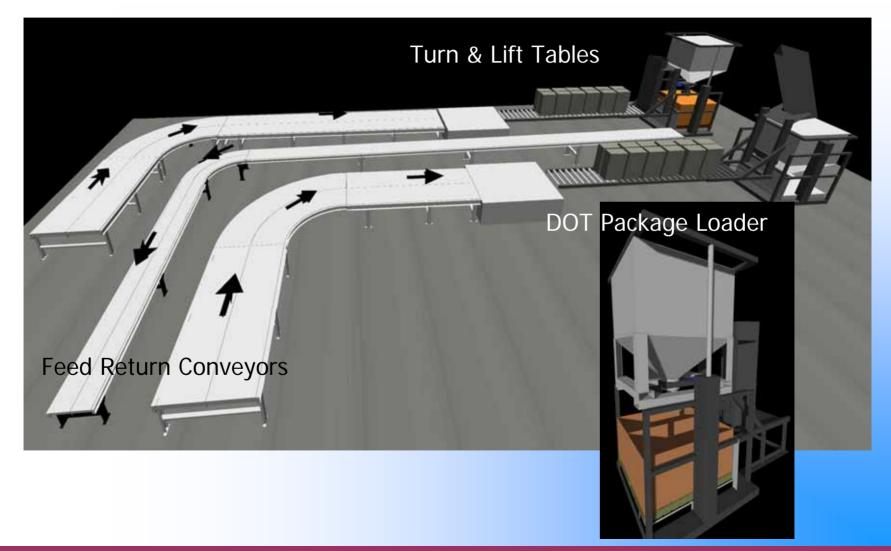
Equipment Material handling, Indexing Container dumpers FIBC loaders

**Operation Description** 



### Propellant Repackaging Ops

DoD to DOT Packages





**Output: viscous oxidizer solution/filler** 

Inputs: water, nitrates, thickener

Design production rate: 9 tons/shift

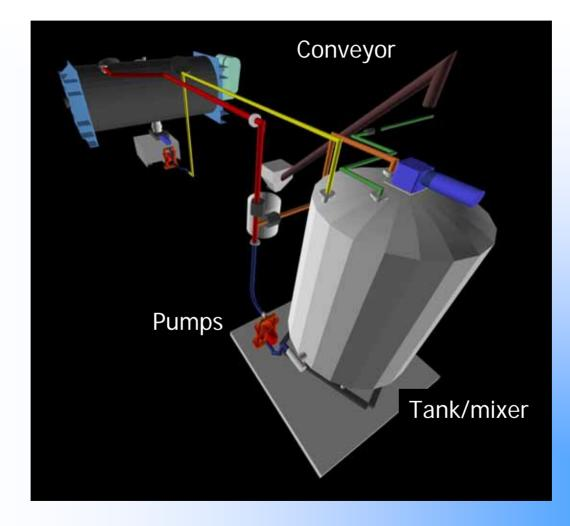
### Equipment:

tank, mixer, pumps, conveyor, controls

### **Operation Description**



### Solution/Filler Blending Ops





Output: blasting agent 1.5D

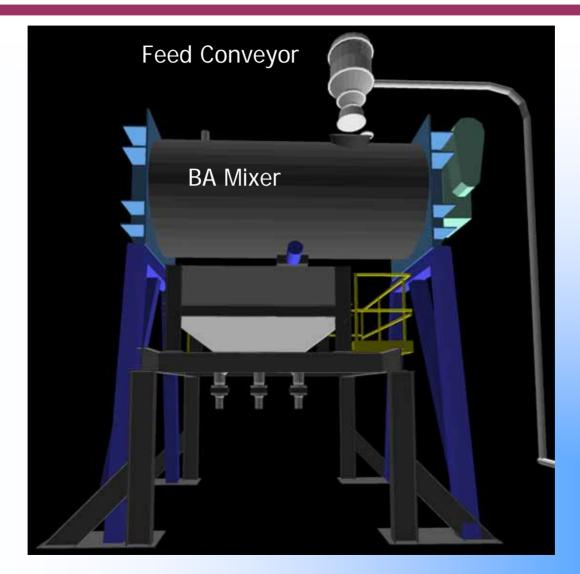
Inputs: solution/filler, propellants

Design production rate: 23 tons/shift

Equipment: ribbon blender, controls, feed conveyor

**Operation Description** 

# Blasting Agent Mixing Ops



'PL,<u>, inc.</u>



Output: packaged blasting agent

Inputs: blasting agent, packaging

Design production rate, 23 tons/shift

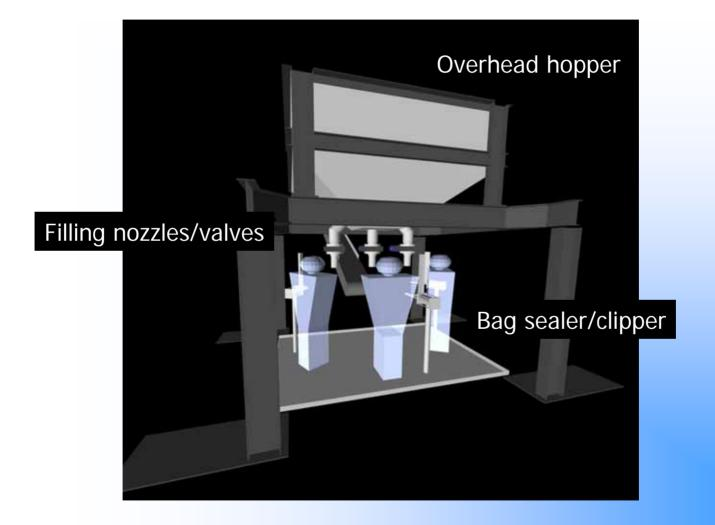
#### Equipment:

elevated hopper, filling nozzles/valves, clippers, conveyors

#### **Operation Description**

Blasting Agent Packaging Ops







As an environmentally friendly alternative to open burning, TPL (with support from HWAD, Day & Zimmermann Hawthorne Corp., NSWC Crane, and DAC) has developed a system to manufacture a high propellant content blasting agent at a rate of about 2000 tons/yr.

That system will begin operations in 4<sup>th</sup> Qtr 2006.



Acknowledgments

#### **NSWC** Crane

Mr. Dan Burch

#### Hawthorne Army Depot

LTC John Summers Mr. Florentino Cardenas

### Day & Zimmermann Hawthorne Corp.

Mr. Tom Fitzgerald

#### **Defense Ammunition Center**

Mr. James Q. Wheeler

#### **PM Demil**

#### LTC Brian Raftery

## **Overview of the**

# Robotic ADAM Projectile Download Workcell for the Munitions Cryofracture Demilitarization Facility and a Robotic MLRS Warhead Download Workcell

Walter Wapman, Jim Majors, Chuck Yagow,

Terry Barber, J. R. Turner, Gina Talandis

Bob Dedig, and Howard Kimberly

Sandia National Laboratories

and

**Greg Olson and Keith Clift** 

**Defense Ammunition Center** 

and

Larry Gunter, Tony King and John Strange

**US Army Aviation and Missile Command** 

May 3, 2006



- Adam Mine and ICM Projectile Overview
- Projectile Download Workcell video
- MLRS Download Simulation and videos




## Automated ICM Projectile Download Workcell



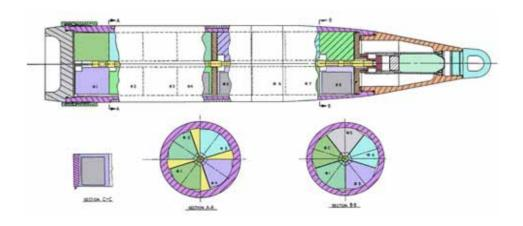


# **ADAM Mine and ICM Projectile**



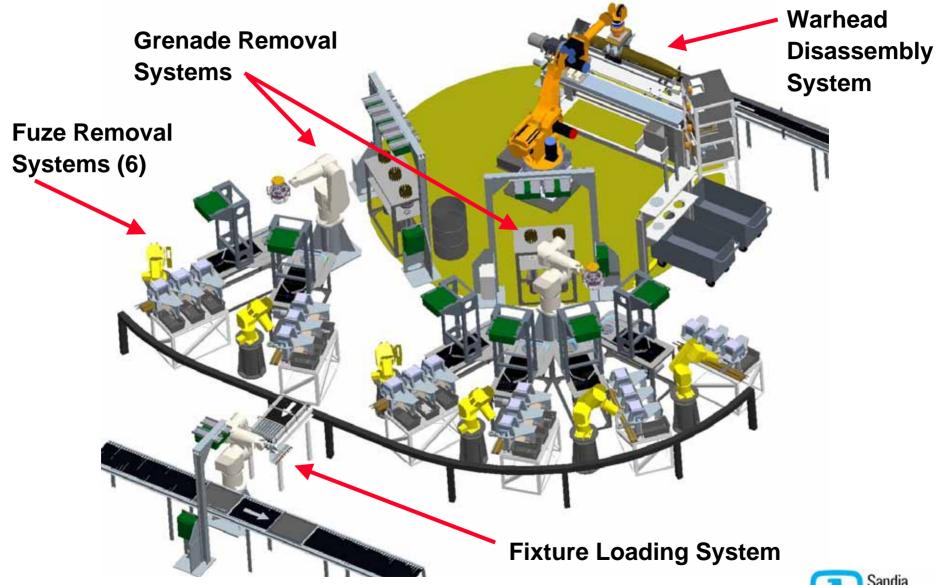






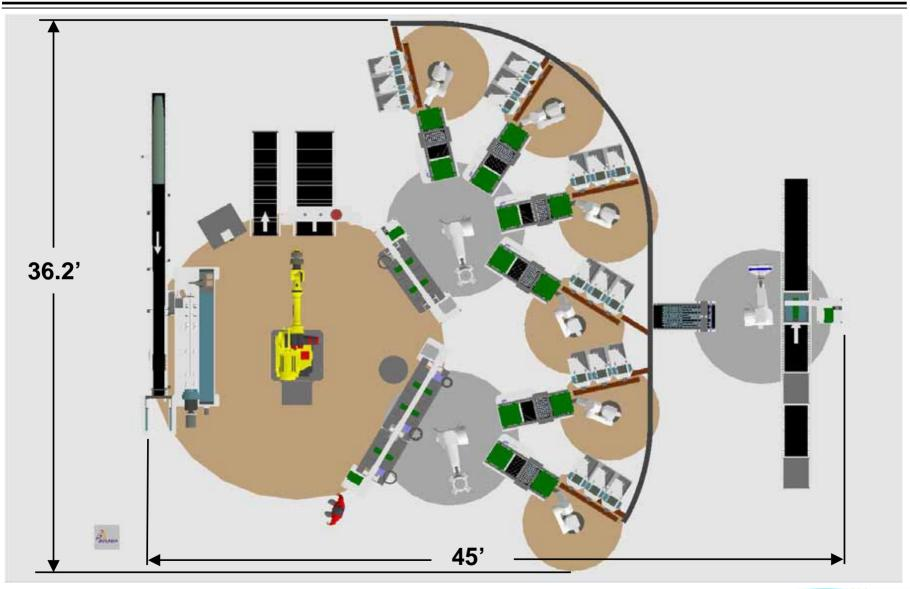


## Automated MLRS Warhead Download Workcell





# Automated MLRS Warhead Download Workcell



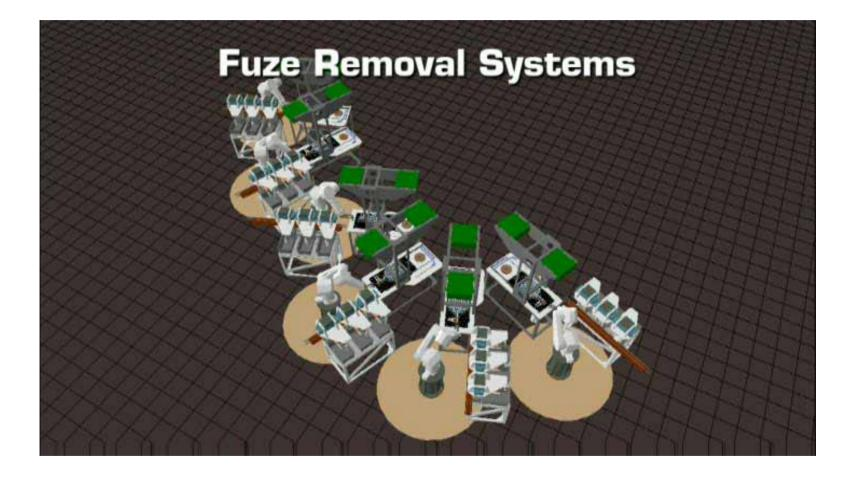


## **Grenade Removal System**





## **Fuze Removal System**









# APE 1995: Propellant Stability Scanner Global Demilitarization Symposium Indianapolis, IN • May 2006

#### Sponsored by: The Defense Ammunition Center and PM-Demil







T. DeAngelis, T. Haskins\*, C. Vincente, L. Kansas Science Applications International Corporation D. Herbst US Army RDECOM-ARDEC



### Background

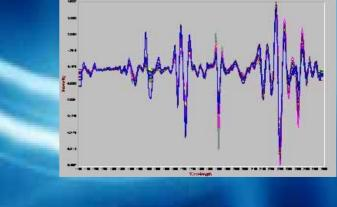
#### Propellant stability screening in the field

- Real-time, non destructive operation
- Operated by field personnel
- Eleven instruments
- Applicable to eleven propellant types:
  - M1-MP, M1-SP, M6-MP, M6+2, M8-S, M9-F, M10-SP, M14, M38, WC\*, SPD\*

### **Deployed in Multiple locations**

- McAlester Army Ammunition Plant
- Kuwait
- Tooele Army Depot
- RDECOM-ARDEC









#### **Demil of 20 mm cartridges**

- Contains WC 872 propellant
- Recycled to Blasting slurry
- Requires real time stabilizer analysis to meet state storage regulations
- Requires high accuracy at low stabilizer levels
- **OB/OD** not possible






#### **Tooele WC Calibration Curve Development**

WC propellant consists of: nitrocellulose, nitroglycerine, diphenylamine, calcium carbonate, sodium sulfate, potassium nitrate, dibutyl pthlalate, and graphite

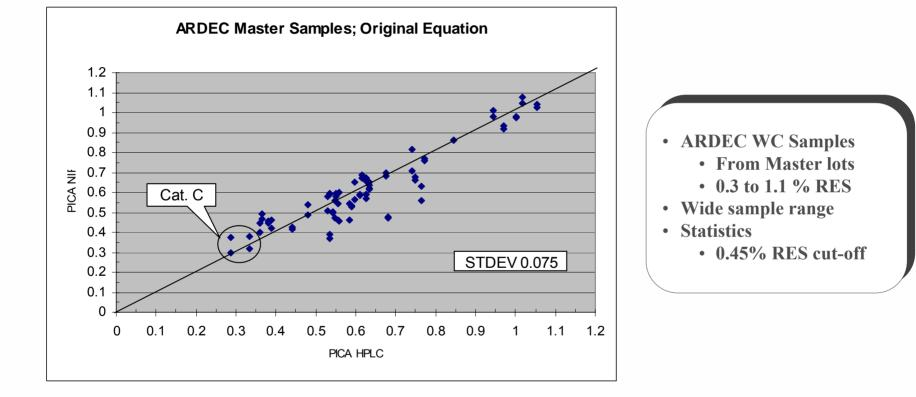
Propellant types in the WC calibration curve include: 814,818,819,842,844,945,846,870,872,890

**Original calibration targeted at 0.45% RES** 

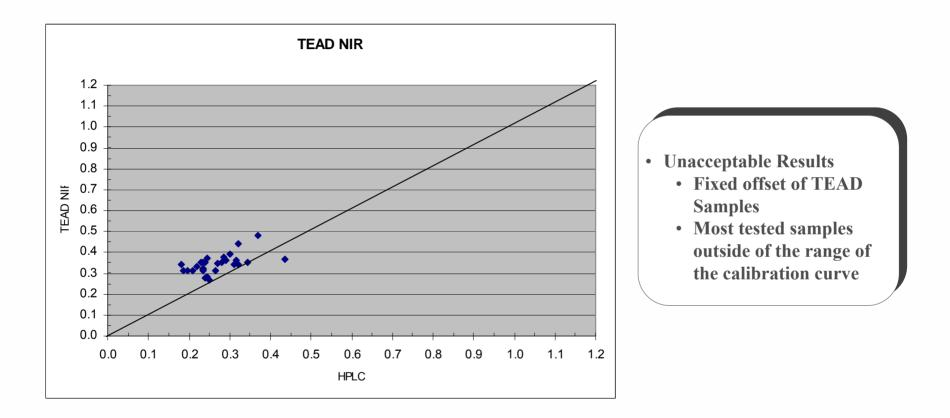
Needed a calibration curve for WC with good accuracy and precision at 0.35% RES





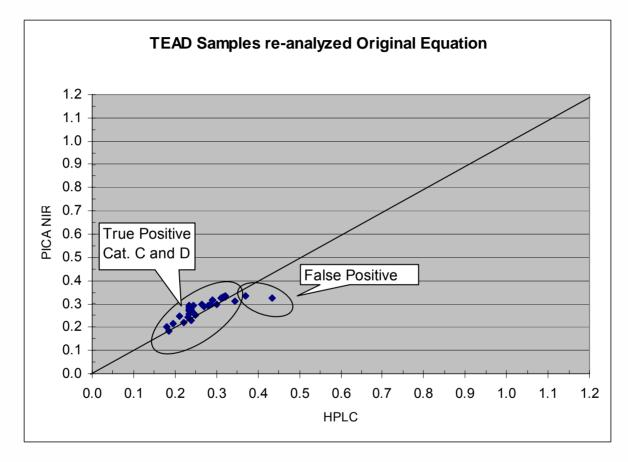






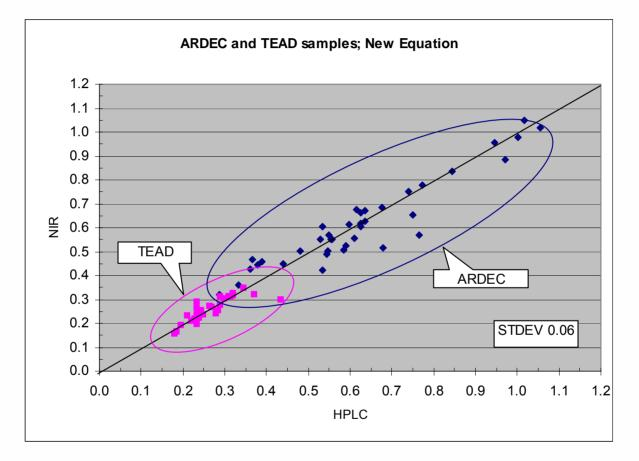
#### Requires refinement/enhancement of the calibration curve Insufficient calibration points at low RES levels





- NIR/HPLC correlation significantly improved at the low end of the calibration curve
- Offset eliminated





#### **Excellent NIR/HPLC correlation through out the range**



#### **Real World Analysis Issues**

#### **Contaminants in 20 mm WC propellant**

- During Demil, fine paint dust and brass shavings are created
- Not observed in laboratory samples
- Studies showed these contaminants did not effect the accuracy of the APE 1995









- Calibration curve completed
- Cut off set at 0.35% RES with SD = 0.06
- Reported to be very user friendly
- No false negatives
- Two instruments in use with good replication between instruments
- In-use, on-line





# Theater operations need real time propellant stability results

To meet this need, theAPE-1995 was deployed to the Third Army/U.S. Army Forces Central Command (ARCENT) /Coalition Forces Land Component Command (CFLCC)







- Defense Ammunition Center and SAIC personnel:
  - Demonstrated system operation
  - Trained operators
  - Testing was done entirely by QASAS and military personnel
  - Tested 112 lots of M1and M6
- Samples shipped to Picatinny for HPLC
  - Results pending





- No instrument/analysis issues other than failure of the battery backup due to extreme heat
- Excellent precision (replicate scans) on both instruments
- Good agreement between replicate scans and between results of the two propellant scanners
- Operators trained and equipment in use in an air conditioned workshop
- Will verify results with laboratory HPLC analysis of samples
- Long term effects of dust and sand within the workshop remains to be seen

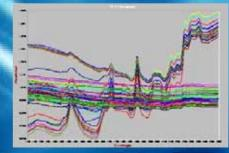




**Future Work – Near-Infrared Propellant Stability Testing** 

- Develop/enhance calibration curves for other propellant types
- Support TEAD and Kuwait operations
- Update calibration curves on all 11 APE 1995 on rotating schedule
- Evaluate new generation NIR instruments
  - More precise and accurate
  - More rugged
  - Improved software
  - Easier to use









## **Spectroscopic Detection of Explosives Global Demilitarization Symposium Indianapolis, IN • May 2006**



T. DeAngelis, K. Shaw\*, T. Haskins C. Vincente, L. Kansas Science Applications International Corporation D. Herbst US Army RDECOM-ARDEC





## FOUR SPECTROSCOPIES IN SEARCH OF EXPLOSIVES:

**Ion Mobility** 

Raman

Mid Range IR

Near IR







- Sample enters instrument
  - Swipe
  - Vacuum draw
- Highest sensitivity
- Can overload sensor
  - Particularly in contaminated environment or analysis of bulk samples







- Compact, hand-held package
- Embedded computer
- Penetrates glass, clear plastic
- Applicable to wider sample range than IR



Energetics

FROM CRADLE TO GRAVE





- Certain energetics, particularly dark samples, absorb laser energy and ignite
- Most energetics won't do this most of the time
- Risk minimized by
  - Using small samples
  - Working behind barrier
  - Avoiding dark samples

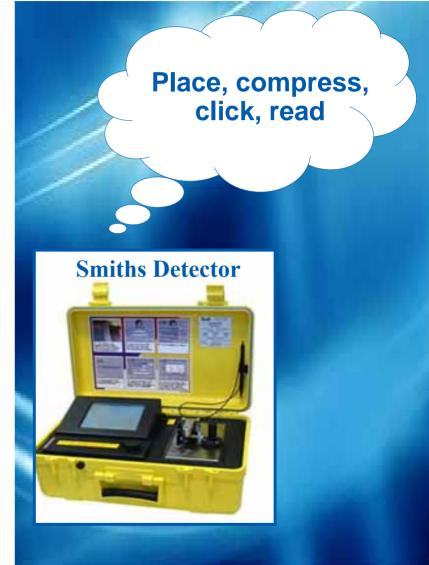


Avoid Dark Samples



## **Mid Range Infrared (MIR) Spectroscopy**

- Crystal sample mount
- Internal computer
- Battery-operated
- Explosives reference Library
- Fourier transform (FT)
  - High discrimination
- Attenuated total reflection
  - Compresses sample








## Near Infrared (NIR) Spectroscopy

- Identifies bulk explosives
- Fiber optic contact probe, lap top computer, battery operation
- Non-contact probe under evaluation
- One lab unit at RDECOM-ARDEC for quality control, R & D
- Two validated units in the field:
  - ARCENT/CFLCC Kuwait
  - McAlester AAP





ASD NIR SPECTROMETER












- Explosives identified and detection precision and accuracy is nearly identical for both probes
- Development of non-contact probe capability is an important safety feature





### **ASD** Internal Probe

- Contact library is used
- Probe is smaller and can go where the larger, non-contact probe cannot







**Comparative Features: Near-IR, Raman, Mid-IR, Ion Mobility** 

	Technology			
Feature	IM	Raman	MIR	NR
Automatic ID display	X	X	X	Χ
Battery operation	X	X	X	X
Low ignition risk	Χ			X
Low level detection		X	X	
Trace detection	X			
<b>Comprehensive explosives library</b>			X	X
Fiber optic probe		X		X
"Sees" thru glass, plastic, etc.		X		X



- Provide Unique Tools for Warfighter Support
- Conduct on-site training for local QASAS
- Evaluate performance under SWA conditions
- Elicit user feedback
- Incorporate new scans and data into existing calibration models
  - Expand library to extend sample range
  - Improve accuracy, reliability











### **Unknown Fill: 60mm Mortar Round**





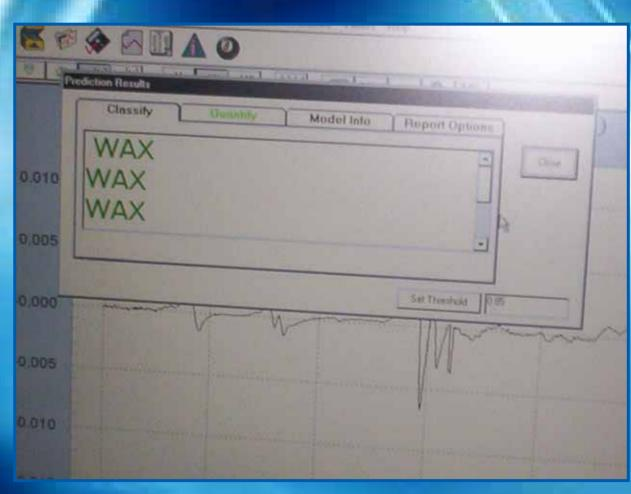


### **Analyzing Mortar Rounds**





### **Results:**









### **Edward Prad Outdoors w/ Explosives Scanner**

SAIC • Building 3028, Picatinny, NJ 07806 • 973.366.3200





• Demonstrate detection capabilities at additional sites

**Future Plans** 

- Support field operations
- Expand explosives libraries
- Evaluate new technologies



## Demilitarization of Munitions Recovered From Burial Sites Using High Production Rate Confined Detonation Chambers

Global Demil Symposium Indiana Convention Center Indianapolis May 1-4 2006

**UXB** International

1715 Pratt Dr

Blacksburg, VA 24060

Phone: (540) 443-3746 © UXB International Inc All rights reserved

## Presentation Overview

- I. Introduction
- **II.** Project description
- **III.** Removal of materials from tunnels
- **IV.** Demil plant description
- V. Demil experience
- **VI.** Conclusion

## Introduction

- 40 year old munitions buried in tunnels required removal and destruction
  - All types of munitions
    - Projectiles
      - *HE*
      - Smoke
      - Illumination
    - Mines
      - -AP
      - -AT
    - Rockets

- Grenades
- Fuzes
- Detonators
- Boosters

**Project Description** 

- Munitions were buried in concrete in tunnels
  - Required careful removal from concrete prior to demil
  - Increased scrap load requiring disposal
- Existing Infrastructure minimal
  - Generator required, plant was built from scratch and was completely removed after project completion

Munitions in Tunnels

- Poor to very poor condition
  - Rusted
  - Corroded fuzes
  - Unstable propellant
  - Identification difficult
  - Mixed munitions

# Munitions in tunnels







# Munitions were in very poor condition







# Unstable Propellant



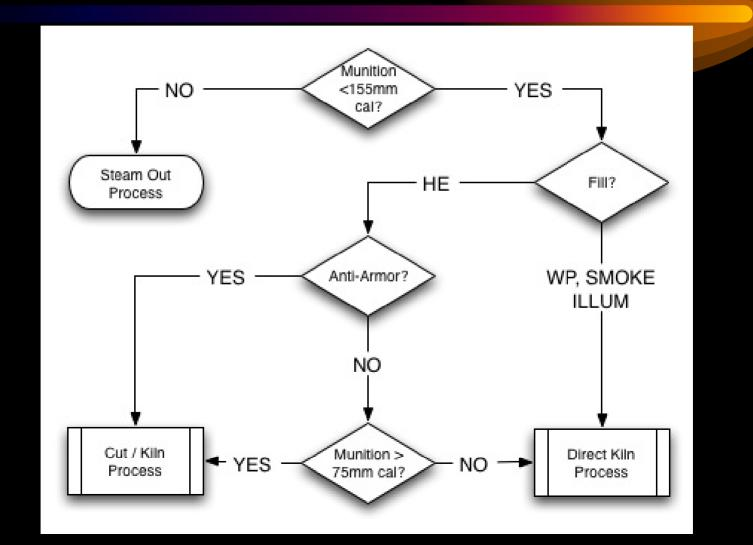
## Removal action

- Removal was done slowly and carefully
  - Manual operation
  - EOD techs used exclusively
  - Procedures developed
  - NO accidents, injuries

# Demil Plant description

- Plant was built from scratch
- Equipment included
  - Robotic water jet cutting
  - Remote water cooled saws
  - Base hydrolysis
  - Steamout/ Meltout
  - Heated Detonation Chambers (2)
    - SDC 1200
    - SDC 2000

## Demil Flow



# Steamout/Meltout



# Munitions for steamout

- TNT Filled
  - 240mm
  - -8 inch
  - 155mm



## Steamout Results

- 45 tons TNT recycled
- Shells flashed, demilled, steel returned to client

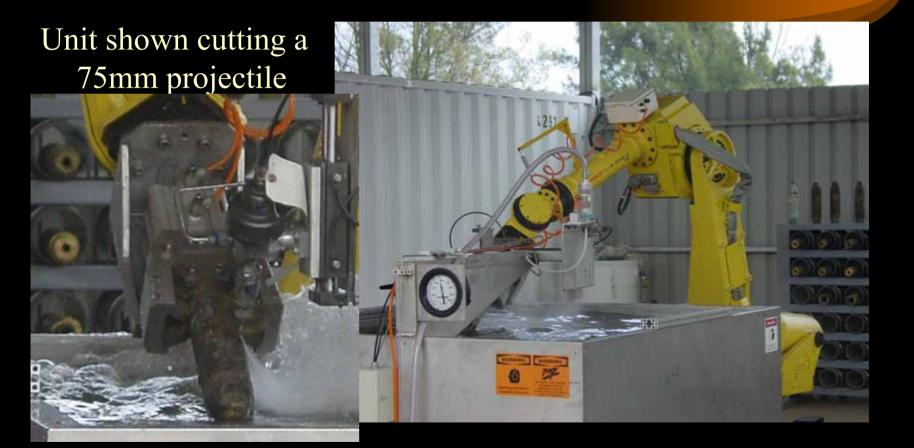


## Robotic Water Jet Cutting

UXB Multi-Axis Programmable Ammunition Cutter (MAPAC)

- Completely automated unmanned operation
  - Robot removed munition from rack
  - Brought munition to cutting head
  - Munition cut with abrasive water jet
  - Robot took cut munition to inspection station
    - Robotic vision system verified cut munition
  - Cut munition placed on belt for delivery to hot detonation chamber

## MAPAC



## Dynasafe Static Detonation Chambers

- 2 units used
  - SDC 1200
  - SDC 2000
- Heated confined detonation chambers
  - High production process equipment
  - Minimal to no feed preparation required

## SDC 1200 Description

All fragments, noise contained

- Detonation gasses treated before release
  - Met all host country emissions requirements
- Scrap treated to 5X conditions (550C/1022F for 15 minutes)


## SDC 1200 Installation



### SDC 2000 Description

- Dual walled chamber design
- Indirect heating
- High temperature Stainless Steel construction
- Automatic feed
- Operating temperature 550 C

## Cutaway view of Destruction Chamber (SDC 2000)





Outer chamber with heat insulation



Inner chamber



Electrical heating elements



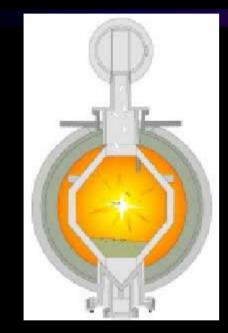
## SDC 2000 - Advantages

- <u>No</u> preparation of feed munitions needed in most cases
- No donor explosives required for
  - Explosively configured rounds or
  - Non-explosively configured rounds
- Scrap metal 5X (1000°F, 15 min)
- SDC is a Production oriented piece of process equipment, built to minimize risk, handling of munitions

## SDC2000 Installation



## SD Operation



During Operation:

Munitions fed into top of inner chamber for thermal pyrolysis destruction





After Operation:

Vessel rotated to discharge scrap materials

## **Destruction Chamber SDC 2000**

- Made of high temperature stainless steel
- Double walls for safety (each wall capable of containing all shock, fragments, gasses)
- Electrically heated, reduces gas treatment requirements

## Munitions Feed System

- Automatic (unattended)
- Munitions passed through 2 airlocks before entering chamber



**Off-gas** Treatment

- Fully compliant with EU Regulation 2000/76/EC.
- Can process conventional munitions, WP, smokes, bulk explosives

Main Components:

- cyclone
- Oxidizer
- quench
- scrubber
- stack

## Scrap was at a 5X condition



### Actual Production rate experience

SI.	DESCRIPTION	ACTUAL		ACTUAL	CALCULATED	
No.	OF REJECTED	QUANTITY	DEMIL	SHIFTS	PLANT CAPACITY	
	AMMUNITION/	DESTROYED	PROCESS	REQUIRED	UNITS /SHIFT	
	EXPLOSIVE				(10-HOUR SHIFT)	
1	Cap Precussion	74,175	DIRECT FEED	0.1	741750	
	Booster Cup	26,900	DIRECT FEED	2.7	9963	
-	Detonator	16,415	DIRECT FEED	2.1	7817	
4	Cartg. 20mm HE	54,496	DIRECT FEED	7	7785	
	Cartg. 30mm HE	30,005	DIRECT FEED	5.5	5455	
	30mm HE	7,154	DIRECT FEED	1.8	3974	
	Cord Detonating, Meters	200	DIRECT FEED	0.1	2000	
	Cartg. 40mm	19,809	DIRECT FEED	10	1981	
-	Electric Fuze	180	DIRECT FEED	0.1	1800	
	Mine M-3 (A/P)	2,316	DIRECT FEED	1.5	1544	
	Hand Grenade MK-2	3,952	DIRECT FEED	3	1317	
	Mine M-14	2,731	DIRECT FEED	3.5	780	
	Flare Trip Wire	1,200	DIRECT FEED	2.5	480	
	Mortar, 60 HE	1,995	DIRECT FEED	4.5	443	
	Cartg. 57mm Recoilless	4,795	DIRECT FEED	11.8	406	
	Cartg. 75mm Recoilless	32,149	DIRECT FEED	95	338	
	Cartg. 105mm HE	5,647	CUT / FEED	18.5	305	
	Mortar, 81 HE	293	DIRECT FEED	1	293	
	Cartg. 106mm Recoilless HEAT	18,948	CUT / FEED	65	292	
-	FUZED MINE AT 1B ND	14,106	CUT / FEED	50	282	
	Mine M-2 (A/T)	924	DIRECT FEED	3.5	264	
	Rifle Grenade 73 mm HEAT	9,147	CUT / FEED	35	261	
	68mm Rocket Warhead	741	DIRECT FEED	2.9	256	
	Mortar, 4.2" HE	1,654	CUT / FEED	7.5	221	
	Cartg. 100mm HE	871	CUT / FEED	4	218	
	Cartg. 76mm HE	90	CUT / FEED	0.5	180	
	Proj. 75mm WP	5,145	DIRECT FEED	35	147	
	Mortar 60 WP	825	DIRECT FEED	7	118	
	Proj. 155 HE	874	CUT / FEED	9.2	95	
	Mortar 81 WP	276	DIRECT FEED	4	69	
-	Mortar 81 Illum.	475	DIRECT FEED	7	68	
	Proj. 105 WP	1,291	DIRECT FEED	22	59	
	Proj. 155 Illum.	1,305	DIRECT FEED	26	50	
	Mortar 4.2" WP	841	DIRECT FEED	19	44	
35	Proj. 155 WP	990	DIRECT FEED	65	15	

## Conclusions

- Project was completed on time, on budget
- No one injured
- Plant was demobilized at conclusion
- Lower life cycle costs
- High safety

#### **Demilitarization/Disposal Challenges**

#### Demilitarization of Training Munitions & Range Residue

2006 Global Demilitarization Symposium & Exhibition May 1-5, 2006

Presented By: UXB International, Inc.

#### Range Residue - Some Issues

- Closed Loop System Chain of Custody
- Cost Benefit Analysis for "Fine" processing of residue
- Value of recovered residue (Scrap Metal)
- Transportation to Fixed Processing Site and/or Insitu Processing
- Risk... when does it cease to be range residue or Material Potentially Presenting an Explosive Hazard (MPPEH)?
- What can "we" afford?







Range-Related Debris and Target Material



Typical Unserviceable Target / Range-Related Debris



Range-Related Debris and Target Material



Range-Related Debris and Target Material



Targets are also MPPEH -- removal, processing, disposal



UXO Lodged in Target / Range-Related Debris



# Range-Related Debris Removal

Range-Related Debris and ordnance removal, processing, disposal



Range-Related Debris and Ordnance removal

## Range-Related Debris Removal

Range-Related Debris removal, processing, disposal



Range Cleanup Before and After

# Range-Related Debris Removal

Range-Related Debris removal, processing, disposal



Range-Related Debris Removal

# **The Desired Result**



# Range-Related Debris Processing

**Old target and Range-Related Debris recycling** 



Range-Related Debris and Target Material

# Range-Related Debris Processing

Old target and range residue recycling



Range-Related Debris and Target Material

#### **LOADS Processing**

Lightweight Ordnance & Armaments Demilitarization System

Designed, Engineered, and Manufactured

Range-Related Debris Processing

for

Provides for certification, separating & grading

- Capable of processing efficiently
- Risk Reduction 100% initial inspection and 100% QC verification and certification after processing
- Mobile... go to the problem

## LOADS Technology

#### Designed for Range-Related Debris Processing



Mobilization Cost Low, Maintenance Low, Salvage \$ Return High

#### **Systems –** LOADS Processing Equipment





#### The UXB LOADS Systems

- LOADS-LB Large Breaker Assembly
  - Processes multiple munitions
  - 40mm to 5 inch munitions
- LOADS-MB & WMB-Mini-Breaker Assemblies
  - Processes multiple munitions
  - firearms, 20mm and 2-6 inch munitions
- LOADS-HC (shear) Hard Case Bomb Assembly
  - Processes 180 200 Mk Series style practice bombs day
  - Under development (4-18 inch munitions)

# LOADS System (History)







# LOADS-LB (Processing BDU-33's)



## LOADS-LB (Three to Four Person Effort)



# LOADS-LB (Graded Metals Separated for Maximum Value)



# LOADS-LB (Fuze Processing)



# LOADS-LB (Fuze Processing)



# LOADS-LB (Fuze Processing)



# **LOADS Processing**

Range-Related Debris , removal, processing, disposal



Range-Related Debris Processing

# **LOADS** Processing

Range-Related Debris, removal, processing, disposal



Ordnance Debris After Processing

# LOADS-LB (Range-Related Debris)



## LOADS-LB (Range-Related Debris Processing)



## LOADS-LB (Range-Related Debris Processing)



# LOADS-LB (Range-Related Debris Processing)



# LOADS-MB/WMB (Range-Related Debris Processing)



# LOADS-MB & WMB (Range-Related Debris Processing)



# LOADS-MB & WMB (Range-Related Debris Processing)



### Practice Bombs Processed and Certified! 0% RISK TO PUBLIC



### 500 lb GP training Bomb – Current method

# **Portable Shear**



500 lb. GP training bomb

### **Additional Support Equipment**

- Portable Shear
- Portable Shredder
- Heavy Equipment
- Plasma Arc Torches
- Oxy/Acetylene & Propane Torches
- Tractor Trailers (Transporters)
- Containers

## Summary

- High Capacity, 30 + ton day
   Machines Designed for Training Munitions
   Totally Self-Contained
   Allows 100% Initial Inspection & Reinspection
- ✓ Firm Fixed Price Bids



### **Contact Information**

UXB International, Inc.

### www.uxb.com



### U.S. ARMY RESEARCH, DEVELOPMENT, AND ENGINEERING COMMAND

# U.S. ARMY ARMAMENT RESEARCH, DEVELOPMENT





### CRYOFRACTURE DEMILITARIZATION PROGRAM UPDATE

**PRESENTED BY:** 

Florence Elie-Delacruz Armament Engineering and Technology Center Energetics, Warheads, and Environmental Technology Directorate

> John F. Follin General Atomics San Diego , CA

2006 Global Demilitarization Symposium & Exhibition Indianapolis, Indiana May 4, 2006



# ACKNOWLEDGEMENTS

### Project Sponsors:

- » Product Manager for Demilitarization
- » US Army Defense Ammunition Center

### • Project Team:

- » PM Demil Project Oversight
- » DAC Project Integration and Coordination
  - Robotics Integration
- » ARDEC Project Execution and Technical Supervision
- » MCAAP Facility Support and Process Operations
- » GA Process Design, Construction/Installation, and Proveout





💠 GENERAL ATOMICS

# **PRESENTATION OUTLINE**



- Background
- Project History
- Prototype Facility
  - » Process Design Basis
  - » Facility Development
  - » Procurement/Construction Status
  - » Schedule
  - » Summary

# BACKGROUND



- There is a potential requirement to demilitarize 6 to 9 million ADAM antipersonnel landmines as well as a variety of other small explosive loaded munitions in the demil inventory (e.g., grenades, mines and submunitions in ICMs and CBUs)
- Conventional methods are not acceptable for the ADAM mine:
  - » Components include explosives (in the overlay/kill mechanism, gas generator, Safe & Arming Device), an ammonia battery and an epoxy housing containing a small amount of DU
  - » OB/OD yields DU/explosives mixed waste which contaminates the soil, air and water and is not exempted under Federal Regulation 10CFR40
  - » Disposal sites will require long-term care, monitoring and maintenance to protect the public health and safety
  - Incineration in a deactivation furnace will result in contamination of the furnace and ultimately require its disposal
- For other small explosive-loaded munitions, there is a hazard associated with detonation in the furnace.

# OBJECTIVE



- Develop a safe, cost effective, environmentally sound technology for the demilitarization of the ADAM mine and other small, explosive-loaded munitions in order to:
  - » Phase out Open Burning/Open Detonation
  - » Increase the throughput in deactivation furnaces
  - » Minimize risk to personnel and equipment
  - Reduce operator exposure to DU/explosive materials during the demilitarization operation
  - » Demonstrate automated projectile download operations

# TECHNICAL APPROACH



- Use an existing large-scale cryofracture test facility at Dugway Proving Ground (DPG) to determine feasibility of process and confirm the proposed prototype design
- Design, procure, install and proveout a high rate prototype cryofracture demil facility at McAlester Army Ammunition Plant (MCAAP), Oklahoma

# CRYOFRACTURE PROJECT HISTORY



- Project has evolved through 5 phases
- Phase I: Proof of Principle for Conventional Ammunition
  - » 1994-1999: Inert and live testing of various munitions at DPG
  - » 1997: ADAM mine selected as primary candidate item

### Phase II: Design of Prototype Facility at McAlester AAP


- » 1997: Cryofracture process conceptual design completed
- » 1999: Detailed process design completed
- » 2000: Building and support equipment design completed
- Phase III: Facility Construction and Equipment

Procurement/Fabrication/Installation/Proveout and Manual Demonstration/Validation

- » 2000-2004
- Phase IV: Addition of Automated Robotically-Based Projectile Disassembly/Downloading Capability
  - » 2001-2005
- Phase V: Process Equipment and Safety Upgrades/Integrated (including robotics) Dem/Val
  - » 2004-Present

# Area Denial Artillery Munition (ADAM) Mine





MCAAP MCDF Development Cryofracture Process Design Basis



- Process ADAM mines
- Process other munitions tested at DPG or at YPG
- Process other "yet-to-be identified" munitions
- Throughput is one fracture per minute
- Each fracture processes multiple munitions
- Interface with existing APE-1236 Deactivation
   Furnace


## MCAAP MCDF Development Projectile Download Design Basis



- Accept fully loaded M732 and M692 projectiles containing 36 ADAM mines
- Remove the ADAM mines from the projectiles
- Collect/segregate all scrap material (metal projectile, spacers, projectile base plate, ogive, pushout rod, etc.)
- Place the ADAM mines in cryofracture transport fixtures for introduction to the cryofracture process

# MCAAP Cryofracture Facility





## Cryofracture Demilitarization Facility Animation Video





### Loading ADAM Mines on Conveyor





### ADAM Mines Cooling in Cryobath





### **ADAM Mines Ready for Cryofracture**





## **ADAM Mines after Cryofracture**





### Cryofractured Overlay Kill/Mechanisms






### **RKS Feed of Accessed O/KMs**





## **Deactivation by Induction Heating**





### ADAM Mine Debris in Drum





### **Control Room Workstations**





### MCAAP MCDF DEVELOPMENT Past Milestones



- Jun 04 Validation testing nearly complete (w/o PDWC)  $\sqrt{}$ 
  - Plant fully operational at full rate (9300 mines)
  - Test terminated due to explosive mishap
  - Minimum damage (\$5k) surrounding equipment and building okay no injuries
- Sep 05 Performed process safety assessment and equipment reconfiguration plan and design  $\ensuremath{\,\sqrt{}}$
- Oct 05 Performed TVT to verify O/KM accessing  $\sqrt{}$
- Mar 06 Final Equipment Improvement Design  $\sqrt{}$ 
  - Press tooling and fragmentation shields
  - O/KM and debris discharge chutes
  - Blast isolation valves
  - Dust Collection System


# **Tooling Verification Test**




- Test to Identify Cryofracture Tooling for
  - Proper O/KM Accessing
  - Elimination of high-order detonation in RKS
  - Proper O/KM Debris Discharge
  - Proper Breakup of the ADAM Mine Housing for Energetic Deactivation by Induction Heating
  - Perform additional MCAAP industrial health monitoring and measurement
- Tests were performed in Oct 2005 and were successful

# New O/KM Accessing Method








# **O/KM Accessing TVT at MCAAP**

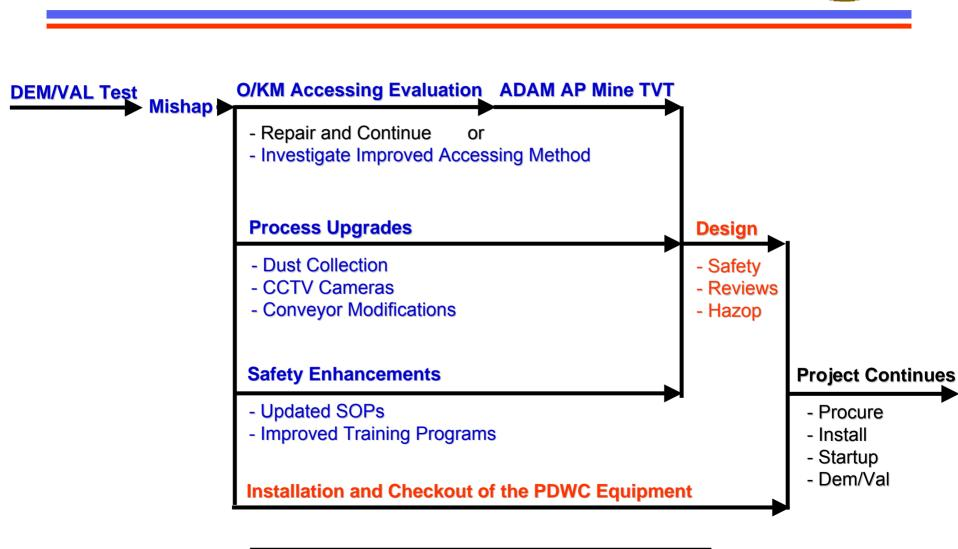






- 958 Simulants (plastic inerts)
- 1,832 Previously functioned ADAM QA mines from YPG
- 2,655 ADAM QA mines
- 9,384 ADAM AP mines

# **Short-Term Path Forward**



## MCAAP MCDF DEVELOPMENT Future Milestones



- May 06 HAZOP and Process Review
- Jun 06 PDWC Installation/Checkout/Testing Complete
- Jul 06 Procure Safety and Upgrade Equipment for Cryofracture
- Aug 06 Equipment Installation
- Oct 06 Integrated Installation/Checkout/Startup complete
- Nov 06 MCAAP Training Program (on-going) complete
- Dec 06 Dem/Val Testing Complete (MCDF and PDWC)
- Feb 07 Transition to Support ADAM mine demil workload

# SUMMARY



- Cryofracture technology has been shown to be an effective means for demilitarizing a variety of small explosive-loaded conventional munitions
- Cryofracture provides a solution to the ADAM mine mixed waste demilitarization problem
- Automated robotic process will demonstrate an effective means for disassembling/downloading cargo-carrying 155mm projectiles
- The SEAS press incident, while disappointing and impacting the schedule, has led to operational and safety improvements
- Development of a prototype facility will provide a safe, cost effective and environmentally sound alternative to OB/OD and significantly enhance deactivation furnace processing

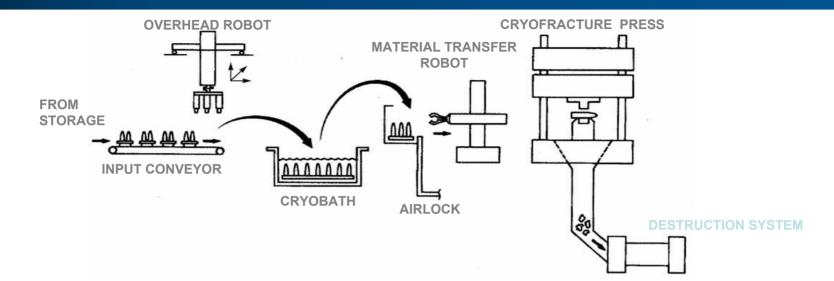
# The Cryofracture Demilitarization Process: An Evolving Technology

#### John Follin General Atomics


2006 Global Demilitarization Symposium & Exhibition Indianapolis, Indiana May 4, 2006



### **MUNITION CRYOFRACTURE PROCESS**









#### **DESTROYS MUNITIONS EFFICIENTLY AND THOROUGHLY**



### **CRYOFRACTURE ATTRACTIVE CHARACTERISTICS**

- Cools munitions in liquid nitrogen prior to fracture in a hydraulic press
- All munition handling performed by remotely controlled robots or automated conveyors (manual item feed)
- Minimum contaminated area (contained within the equipment)
- Simple system processes all munitions
- Completely destroys the munition
- Flexible process is not sensitive to detail design or condition (range from new to poor condition)
- High throughput/competitive cost
- Interfaces with all types of incineration systems (APE-1236, APE-2210, Plasma Arc, SCWO, etc.)



# Dugway Proving Ground Cryofracture Test Facility

Sponsored by ARDEC





### **DPG Munitions Cryofracture Test Facility**



**Processed over 4000 items – Small ICMs to 8 inch Projectiles** 



#### **CRYOFRACTURE DEMONSTRATED FOR LARGE MUNITIONS**



**BOXED 105 mm CARTRIDGES** 



**OVERPACKED MUNITIONS** 




**155 mm PROJECTILES** 




ROCKETS



**DRUMMED MINES** 



4.2 IN. MORTARS



**8 IN. PROJECTILES** 

OVER 4000 EXPLOSIVELY CONFIGURED MUNITIONS SUCCESSFULLY CRYOFRACTURED



### **CRYOFRACTURE COMPLETELY BREAKS UP MUNITION ITEM**



4.2 IN. MORTARS



**155 mm PROJECTILES** 



**BOXED 4.2 IN., MORTARS** 



#### **105 mm PROJECTILES**



**DRUMMED MINES** 




ROCKETS

#### **CRYOFRACTURE ALSO DESTROYS MUNITION BODIES**



### **DPG SMALL ITEM CRYOFRACTURE**





# **McAlester Army Ammunition Plant**



Sponsored by PM-Demil, ARDEC and DAC



Supported by MCAAP





#### **MCAAP Munitions Cryofracture Demilitarization Facility**



**Munition Feed (manual or automatic)** 



tic) Munition immersion in LN2



Automatic placement in press



**Munition Cryofracture** 



Debris discharge in RKS



**Remote/Automatic Control** 

**Processed 14,705 items – Design upgrades with plant restart planned for Fall 2006** 



# Yuma Proving Ground Munitions Cryofracture Facility

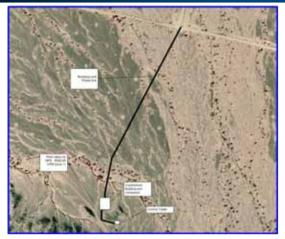


Sponsored by YPG





#### **YPG Munitions Cryofracture Facility**



Site at KOFA Firing Range



**Building, LN2 Tank, Control Room** 



**Munitions unload/load station** 





Munition immersion in LN2Munitions to be fractured in pressMunitions fractured in pressPlant to process ICMs – Later 155mm Projectiles – Startup planned in May 2006



# Yuma Proving Ground Tooling Verification Test Facility



Sponsored by PM-Demil, ARDEC and DAC





Supported by YPG





#### YPG Remote TVT Site for R&D



**Outdoor (covered) test site** 



**Control Room behind berm** 



**Remote cryofracture tests** 



Liquid Nitrogen Cryobath



**Cryofracture Tooling** 




**Energetic Burn Pans** 

TVT tested 10 different unique munition items in March/April for Cryofracture



#### Items Tested at the YPG TVT

M406 and M433 40mm HEDP



M26 Hand Grenade

M379 Fuze

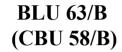
GENERAL ATOMICS

#### CBU 58/B (E803) BLU 63/B Download






#### **BLU Items Tested at the YPG TVT**



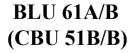




















# Transportable Cryofracture System



Sponsored by PM-Demil, ARDEC and DAC



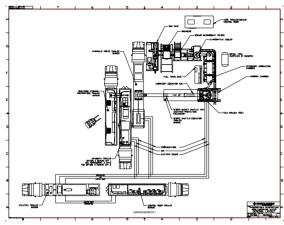


#### **Transportable Cryofracture Project**

- Seven trucks containing equipment to support remote and automatic cryofracture operations
- System, with diesel fuel, self sufficient (electricity, liquid nitrogen, process air, etc.)
- System designed for a wide variety of munition feed
  - ICMs, CBUs, small projectiles, hand grenades
  - Destructor assemblies, burster tubes
  - Other medium/small energetic/explosive items
- System designed for a variety of incineration feeds
  - Plasma Arc
  - APE-1236 and APE-2210 Rotary Kiln Systems
  - High-throughput Thermal Treatment Systems



### **Transportable Munitions Cryofracture Plant**



**Equipment mounted in trailers** 



Plasma Arc thermal treatment system



Transportable cryofracture system



Plant village can be located anywhere


Detail design underway with procurement and truck/trailer assembly next year



- Cryofracture Projects in Europe
- Transportable cryofracture in Europe
- Ukrainian PFM-1 mine demil



#### **Destruction of PFM-1 Stockpile in Ukraine**



Individual PFM-1 Mines



PFM-1 mines in Aluminum Casing



#### Summary – Cryofracture Item Data Base

- Large Items
  - 8 inch, 155mm, and 105mm Projectiles
  - M23 landmines, M55 Rockets (115mm), and 4.2 in. mortars
- Medium/Small Items
  - ADAM mines, Rockeye II (MK 118), ICMs (M42, M46, M77)
  - Hand grenades (M69, M67, M61), M16 mines
- New Items
  - BLUs (BLU 63/B, BLU 86/B, BLU 61)
  - 40mm Cartridge Rounds (M406, M433)
  - Destructors (M10, M4, MK24)
  - Fuzes (M379)
  - Hand Grenades (M26)



#### SUMMARY

- Cryofracture technology has been shown to be an effective means for demilitarizing munitions instead of OB/OD
- The cryofracture process can handle a wide range of munitions – limiting factor is the thermal treatment process
- Process can be simple  $\rightarrow$  cryocool, cryofracture, discharge, incinerate, and recycle
- Process can be complex → cryocool, cryofracture, segregate waste streams, incinerate and/or drum, and recycle
- Cryofracture technology is evolving
  - Some sites are in the implementation/test phase
  - Test site is expanding cryofracture munition data base



U.S. ARMY RESEARCH, DEVELOPMENT AND ENGINEERING COMMAND

AND ENGINEERING CENTER (ARDEC)





#### TESTING AND OPTIMIZATION OF A MOBILE PLASMA **TREATMENT SYSTEM (MPTS)**

#### **Presented by:** Mr. Francis Sullivan

**Armaments Engineering and Technology Center Energetics, Warheads, and Environmental Technology Directorate Picatinny Arsenal, NJ** 

NDIA 2006 Global Demilitarization Symposium & Exhibition Indianapolis, IN 1 – 5 May 2006



### **Presentation Outline**

- Program Objective
- Plasma Technology Overview
- MPTS System Description
- Process Enhancement and Optimization Efforts
- Demonstration/Validation Testing
- Recent Accomplishments
- Summary



# **Program Objective**

 To develop and implement a transportable, environmentally sound technology for the demilitarization of conventional munitions for which open burning/open detonation is not permitted, conventional incineration is not viable, R<sup>3</sup> is not feasible, or no other technology exists.



### Background

- DOD Reducing Dependence on OB/OD
- Problems Have Been Reported with Existing Incinerators in the Demilitarization of Certain Munitions
  - Heat damage, fugitive emissions, particulate filters clogging, incomplete destruction of items
  - Incinerator ash has been classified as a hazardous waste

#### Plasma Arc Technology Addresses Many of These Problems

- High temperature thermal destruction of organic materials; more uniform and reliable DRE
- Smaller volume of process gases; no fugitive emissions
- No hazardous waste; non-hazardous slag or recyclable metal instead
- Transportable Capability Offers Additional Benefits
  - Packaging and transportation costs for munitions eliminated through bringing system to treatment site
  - Simplified permitting can be achieved in some instances



### MPTS Representative Potential Feedstock

#### **Oxidizing Mode**





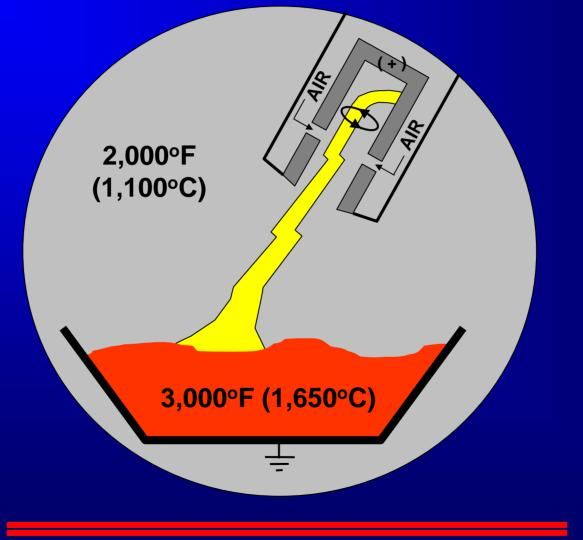


### **Other Candidate Items**

- Riot Control, Incendiary, and Phosphorous Items
- Fuzes and Fuze Components
- Pyrotechnic Items With Rocket Motors
- Propellant & Cartridge Increments
- Cartridge Activated Devices (CADs) & Propellant Activated Devices (PADs)
- Small High Explosive Items (<0.35 lbs. NEW)</li>
- By-products of R<sup>3</sup> Processes




### Transferred Arc Torch Operation





# Mobile Plasma Treatment System (MPTS)

#### **Conceptual Layout**





**Installed System** 



### **MPTS Process Description**

- Three Primary Subsystems
  Feed System
  Primary Chamber/Plasma Torch
  Pollution Control and Monitoring System
- Coordinated through Central Control Trailer



### **Feed System**



#### Key features

- Ordnance feeder consists of pocketed conveyor belt that dumps ordnance through a series of knife valves into a feed tube, where it is forced into the plasma chamber vessel by a pneumatically actuated rammer
- Soil and flux are fed into the top of the primary chamber through a valve using a flexible screw conveyor and hopper (not pictured)
- Transportable, fully integrated feed room



### **Primary Chamber**



### Key features

- Water-cooled chamber
- 500-kW plasma torch for complete destruction of organic materials and melting of inorganic materials
- Oxidizing or reducing environment; capability of supplemental  $O_2$ , air, or nitrogen ( $N_2$ )
- Oxy-lance burning bar for slag tapping







# Pollution Control and Monitoring System



#### Key features

- Secondary Combustion Chamber
- Evaporative Cooler and Dry Scrubber
- Catalytic NO<sub>x</sub> Removal
- Continuous Emissions Monitoring System (CEMS)





### Process Enhancements and Optimization Efforts

our 2 = 254 lbs



### Objectives Met:

- System has been characterized through testing with several different types of munitions in both oxidizing a reducing PPC environments.
- Enhancements were made to improve system performance and increase overall versatility.



# Demonstration/Validation (Dem/Val) Testing

- Extended Dem/Val Testing is being conducted at Talon Manufacturing Company (TMC)
  - Site Preparation and Mobility Assessment (completed)
    - Site prepared and MPTS transported to TMC and installed

#### Environmental Compliance Verification (completed)

Demonstrated reducing-mode operation within requirements of environmental regulations

#### Dem/Val Testing and Extended System Characterization

- Process TMC's inventory of fuzes, under a reducing environment, to recover metal and demonstrate effectiveness of system modifications
- Document system performance in metals recovery operations and evaluate utility of the MPTS for use in other short term remediation campaigns
- Completed first three Dem/Val campaigns with fuzes from TMC stockpile

### **Dem/Val Feed Material**



#### **FUZE COMPONENT INVENTORY**

<b>ITEM/COMPONENT</b>	QTY	NEW/EA
M565 BODIES	672	0.001
M557 BODIES	142588	0.001
MK27 DETS	316000	0.0001
M501 DETS	5280	0.001
M521 DELAYS	23040	0.001
M501 BODIES	169644	0.001
M524 LEADS	342000	0.001
M525 BODIES	271296	0.0028
M739 BODIES	158017	0.001
M572 BODIES	54268	0.001
M8 BODIES	80000	0.001
M532 ELEC DETS	610120	0.0005
M501 NOSE DETS	59400	
M513 BODIES	304785	0.005
MK90 BODIES	20200	0.001







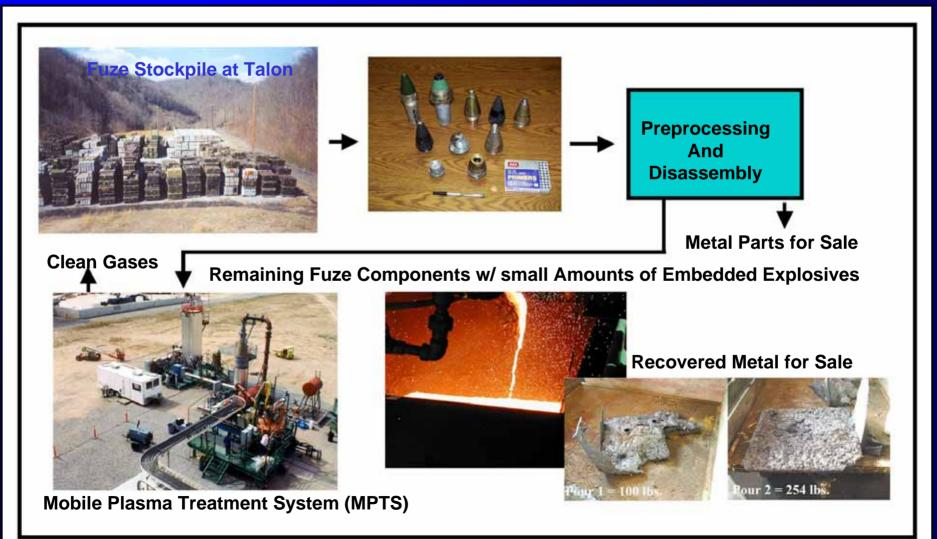




# **Dem/Val Testing Objectives**

- Validate System Design Enhancements
  - Test performance of system with structurally enhanced primary chamber and integrated system utilities
- Characterize/Optimize Performance of MPTS
   in Metals Recovery Operations
  - Demonstrate extended performance capability and robustness of system
  - Identify process characteristics associated with metals recovery operations
- Added Benefit: Help West Virginia Department of Environmental Protection to Solve a Highly Visible Waste Disposal Problem

### TMC Dem/Val Material Flowchart



### Installation and Startup Testing



#### Objectives:

- Install MPTS at TMC
- Integrate all new system equipment
- Develop testing procedures
- Validate reducing mode processing characteristics
- Interface supporting operations





# Installed System at TMC

1



# **Dem/Val Testing Status**

- Completed first three Dem/Val Campaigns during April 05 - June 05
  - Campaign consisted of MK27 Rotors/Housings and M564/565 Fuzes
- Plans developed to enhance system and perform additional Dem/Val campaigns
  - Modify system and validate process enhancements
  - Process additional items from the TMC fuze stockpile.
  - Determine most cost-effective method for processing remainder of TMC fuze stockpile.



### **Future Milestones**

- FY06-FY07 (Depending on Availability of Funding)
  - Implement process upgrades based on lessons learned
  - Recertify MPTS CEMS
  - Conduct stack testing to certify MPTS for operation in either oxidizing mode or reducing mode (PPC environment)
  - Perform additional R&D Dem/Val campaigns to characterize system performance
  - Transition to production mode operations to process remainder of TMC fuze stockpile



### Summary

- A Mobile Plasma Treatment System has been designed, built, tested, enhanced, and evaluated. The system will provide the U.S. Army with the following unique demilitarization capabilities beyond those of Open Burning/Open Detonation and Conventional Incineration:
  - Mobile capability to address a variety of site-specific demilitarization requirements
  - Safe, environmentally compliant process with non-hazardous slag or metal product; Dual modes of operation (oxidizing and reducing)
  - More thorough and reliable destruction of organic and energetic constituents when processing many types of munitions
  - Capability to treat a wide variety of small, fully assembled munitions and components
- The MPTS has been installed at TMC and an extended test program is presently underway

U.S. ARMY RESEARCH, DEVELOPMENT AND ENGINEERING COMMAND ARMAMENT RESEARCH, DEVELOPMENT AND ENGINEERING CENTER

### PLASMA ORDNANCE DEMILITARIZATION SYSTEM (PODS)

FOR THE DESTRUCTION OF PYROTECHNIC ORDNANCE



Presented by: Dan Flynn



Energetics, Warheads, & Environmental Technology Directorate Producibility for Production Readiness Division Picatinny, NJ

2006 Global Demilitarization Symposium & Exhibition Indianapolis, IN 1-4 May 2006



# **PRESENTATION OUTLINE**

- Program Objective
- Background
- PODS System Description
- Project Status
- Testing Overview
- Program Schedule
- Items to be Processed
- Operating Cost Estimate
- Summary



# **PROGRAM OBJECTIVE**

To develop an alternative method of demilitarization for small, fully assembled, smoke and pyrotechnic ordnance - a task which had previously been accomplished by Open Burning/Open Detonation (OB/OD) and conventional incineration.





The Surgeon General Imposed a Moratorium on OB/OD of Smoke and Dye Munitions

Problems Have Been Reported with the Use of Existing Incinerators for the Demilitarization of Smoke and Pyrotechnic Items

- Heat damage to incinerators from flares
- Filters clogging with particulate matter
- Incinerator ash has been classified as a hazardous waste
- Fugitive emissions

In general, the DOD is Reducing Dependence on OB/OD and is Increasing the Use of Closed Disposal Technologies (CDT), Including R3



BACKGROUND (cont.)

Plasma Arc Technology Offers Several Advantages Over Traditional Incineration:

- Non-hazardous solid slag output instead of hazardous ash
- Clean gaseous effluents at lower mass flows
- No fugitive emissions
- Capability to demilitarize the assembled end item without furnace damage
- More uniform and reliable DRE



### CANDIDATE ITEMS

#### Major Focus: Pyrotechnic Items

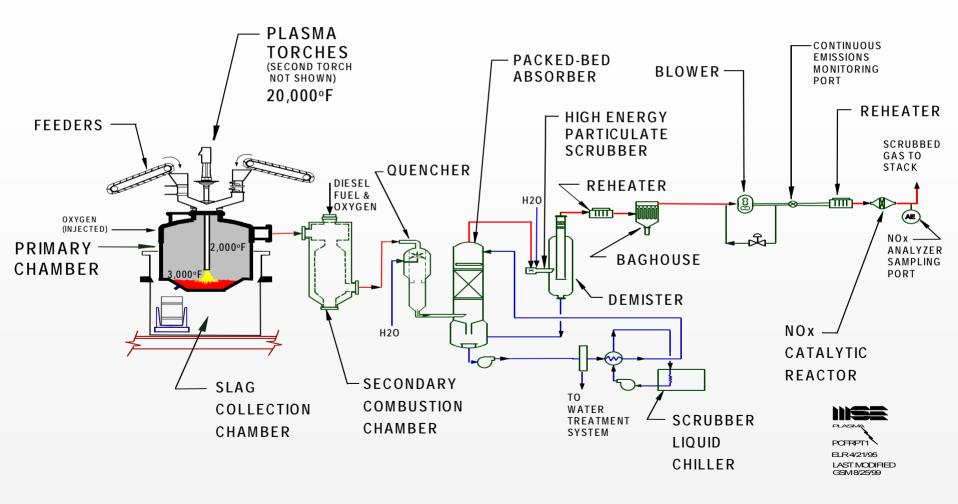



#### Other Items:

- Riot Control
- Incendiary
- Phosphorous
- Propellant & Cartridge Increments
- Cartridge an Propellant Actuated Devices
- By-Products of R<sup>3</sup> (e.g. Mortar Ignition Cartridges
- Fuzes
- Small High Explosive Components & Items



### **PODS PROCESS CONFIGURATION**







### SLAG: PLASMA FURNACE OUTPUT





### **PODS FACILITY** HAWTHORNE ARMY DEPOT, HAWTHORNE, NV





Ordnance Up



### Ordnance In








# **ORDNANCE CRANE & FEEDER**





## Ordnance/Soil Conveyors & PODS Furnace





# SOIL FEEDER & CONTROL ROOM







Slag Collection Chamber & Slag Crane







Pollution Abatement Equipment











# Water Treatment System





# **Evaporation Pond**

## Water Storage Pond





# TESTING OVERVIEW

Operational Verification Testing (OVT)

Status: 7/7 Weeks Completed

- Preliminary Testing (PT) aka "Miniburns": Status: 5/11 Weeks Completed
  - Establishes reliable operation in preparation for the Comprehensive Performance Test (CPT)
  - Four phases:
    - Feed Rate Determination
    - Feed Rate Verification
    - CEMS/COMS
    - CPT/Risk Burn Pre-Run
- Performance Verification Testing (PVT):
  - 1 week-long, 24 hour per day test with ordnance
  - Verifies duration performance
- **CPT / Risk Burn Test:** 
  - 3 replicate 1-day tests
  - Establishes environmental compliance under MACT & RCRA





<u>DODIC</u>	<u>NOMENCLATURE</u>	<u>TYPE</u>	Weight (Ibs.)
D450	Canister, 155mm HC M2 Smoke	Pyro. (Smoke)	21,247
G960	Grenade, Hand Riot, CN,M7	Riot Control	660
G930	Grenade, Hand Smoke HC AN-M8	Pyro. (Smoke)	70.4
G932	Grenade, Hand Smoke Red M48	Pyro. (Smoke)	57
L592	TOW Missile Blast Simulator Assembly	Pyro. (Simulator)	42.85 lbs. ~710 (items)
D445	Canister, 155mm HC M1 Smoke	Pyro. (Smoke)	
L366	Simulator, Projectile, Airburst, M74A1/M74	Pyro. (Simulator)	
L602	Simulator, Flash, Artillery, M21	Pyro. (Simulator)	
F989	Fuze, Bomb, Tail, M905	HE Fuze	
	>> Additional Items TBD <<		









Testing Accomplishments:

- · Maximum Feed Rate of 1500 lbs/hr for the D450.
- · Sustained Feed Rate of 984 lbs/hr for the D450.
- Torch Operation: 374 hrs at HWAD (590 hrs Total)
- Sampling conducted when processing the D450 Smoke Canisters, Naphthalene (POHC), and spiked metals.
  - System DRE: >99.9999%.
  - Emissions were below MACT Limits, except for Hg.
- · Demonstrated the ability to process several other items.

Resolved several technical issues.

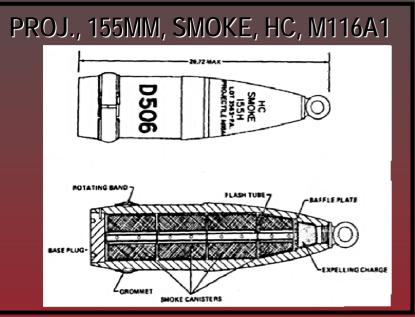
- Currently conducting an upgrade to the Slag Chamber and Slag Tapping operation.
- The Comprehensive Performance Test Plan (CPTP) has been completed and has received approval from the Nevada Division of Environmental Protection.



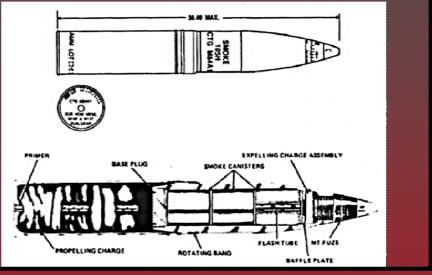
# **PROGRAM SCHEDULE**

Planner, Marine	FY 2006						FY 2007												
TASK	N o v	D e c	J a n	F e b	M a r	A p r	M a y	J u n	J u I	A u g	S e p	O c t	N o v	D e c	J a n	F e b	M a r	A p r	M a y
Preliminary Testing & Performance Verification Testing																			
Comprehensive Performance Test/Risk Burn Test																			
Data Analysis, Report, & Obtain NDEP/RIX Approval																			
Initial Workloading																			

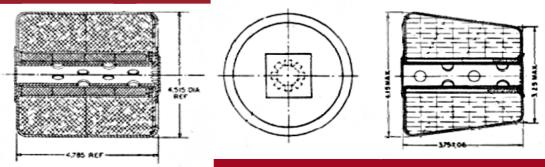
## **PODS PLANNED WORKLOAD** One Million Canisters 1.2 Years at 24/5 Shift



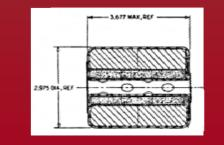
CARTRIDGE, 105MM, SMOKE, HC, M84 SERIES



### CANISTER 155MM SMK HC M1 & M2



#### CANISTER 105MM SMK HC M1



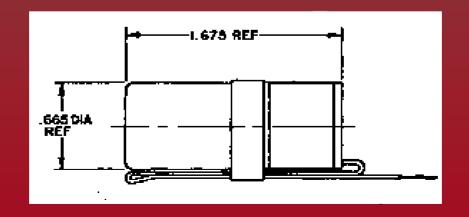


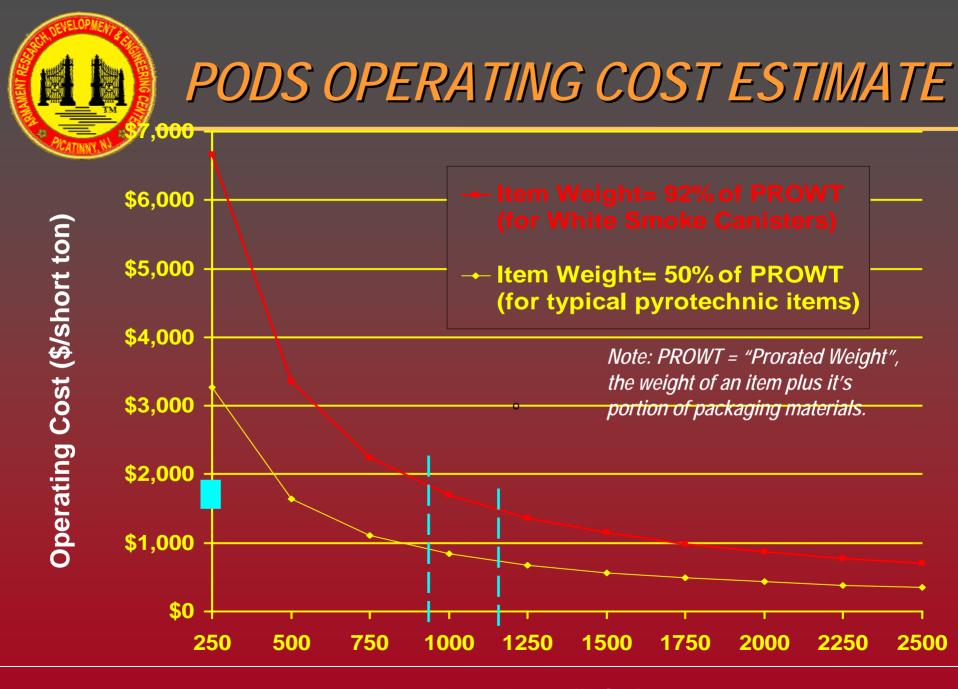


# ADDITIONAL POTENTIAL WORKLOAD

### **TOW Missile Blast Simulator Assembly**

- Approximately 54,000 currently located at HWAD
- AMCOM priority to demil
- Will demonstrate synergy between conventional ammo and tactical missile demil





Item Feed Rate (Ib/hr)





The Plasma Ordnance Demilitarization System at Hawthorne Army Depot Will Provide the US Army with a State-of-the-Art Demilitarization Capability for Completely Assembled, Small Smoke and Pyrotechnic Ordnance, as well as a Variety of Other Ordnance.

PODS:

- Is safe
- Is an environmentally compliant alternative to OB/OD
- Captures hazardous constituents of the ordnance in a low-leachable, non-hazardous final waste form
- Is cost effective

# Requalification of Demilitarized HMX for DOD/DOE Applications

A Joint Program Between:



Surface Warfare Center Division

# Authors

Dan Burch, NSWC/Crane Sheldon Larson, LANL Kerry Clark, NSWC/IHD Tiffany McGregor, NSWC/IHD Randal Johnson, TPL, Inc.

# Why Requalify?

Environmentally responsible
 DOD (Gansler memo of Dec. 00) endorses/promotes military reuse

Available HMX resource
Lower cost
HMX is HMX



# Based Around LX-14 Process

- TPL patented nitric acid degradation
- □ 150 200 lb / batch
- □ No waste generated




By-products recycled into blasting agent

# **HMX Recovery**







**TPL Contribution** 

- **Prepared & provided classified HMX from LX-14.**
- Processes established for demil of PBX-9501 and PBXN-110. Samples provided for analyses.
- □ Tested & established scale-up of classification.
- Provided larger samples of Class 1 and Class 5 LX-14 HMX for formulation testing to IH, LANL, and ATK.
- □ Scale up recovery processes for other explosives.



# Ft. Wingate Construction







# **Future Plans**

- Continue construction of HMX facility
- Specify, purchase, and install equipment
- Prove-out new HMX recovery process facility (600 lbs/batch)
- Supply HMX for testing purposes



INDIAN HEAD

## **QUALIFICATION TESTING FOR PBXN-113 CONTAINING RECLAIMED HMX**

Tiffany C. McGregor Kerry A. Clark Matthew Beyard Karrie Sandagger

2006 Global Demilitarization Symposium

Naval Surface Warfare Center, Indian Head Division Indian Head, MD 20640

Approved for public release; distribution is unlimited

## **Outline**

- Specification Testing
- Formulation & Processing
- Qualification Testing
- Specification Aging Study
- Extremely Insensitive Detonating Substance (EIDS) Testing
- Summary
- Future Plans

## **Specification Testing**

MIL-DTL-45444C, HMX Grade B, Requirement	MIL-DTL-45444C, HMX Grade B, Test Method
<ul> <li>3.2 Purity</li> <li>HMX β-polymorph, 98% by weight, min</li> <li>HMX α-polymorph, 0.01% by weight, max</li> <li>RDX Content, 2.0% by weight, max</li> </ul>	4.7.1 X-ray Diffraction HPLC for HMX Purity & RDX Content
3.2 Melting Point, °C, 277 min	4.7.2 Fisher-Johns or Equivalent
3.2 Number of Insoluble Particles On a USS #40 Sieve-0 max On a USS #60 Sieve-5 max	4.7.3 Per Specification
3.2 Total Acetone Insolubles, 0.05% max	4.7.4 Per Specification
3.2 Inorganic Insolubles, 0.05% max	4.7.5 Per Specification
3.2 Acidity, 0.02% by weight, max	4.7.6 Per Specification
<ul> <li>3.2 Impact Sensitivity</li> <li>17 cm min</li> <li>ERL, Type 12 Tools, 2.5 kg weight</li> </ul>	4.7.7.3 Per Specification
3.2/3.2.1 Granulation by Class	4.7.8 Per Specification
3.2/3.4 Workmanship	4.7.9 Per Specification

## **Specification Testing**

HMX Spec. Tes	sting		PBXN-110	PBXN-110	LX-14	LX-14	PBX 9501	PBX 9501	Mil-Spec
	Tests Performed	Units	Class 1	Class 3	Class 1	Class 5	Class 1	Class 2	
Acetone									
Insoluble	Average	wt %	0.03	0.04	0.013	0.006	0.024	0.023	0.05
	Retained on USSS #40								
Insoluble	Average	number	0	2	0	0	1	1	0
Particles	Retained on USSS #60								5
	Average	number	0	2	0	0			5
Inorganic								1	
Insoluble	Average	wt %	0	0.02	0	0	0	0.007	0.03
	Thru USSS #12 Average	wt %	NA	100	NA	NA			NA
	Thru USSS #50 Average	wt %	96	46	95	NA	95	100	90 +/- 6
Sieve	Thru USSS #100 Average	wt %	57	17	59	NA	1		50 +/- 10
Analysis	Thru USSS #120 Average	wt %	NA	NA	NA	NA			NA
	Thru USSS #200 Average	wt %	21	7	21	NA	4		20 +/- 6
	Thru USSS #325 Average	wt %	7	NA	7	95			8 +/- 5
Acidity	Average	wt %	0	0	0.014	0.009	0.014	0.011	0.02
	FRA10 Average	microns	58.6	49.4	60	15.6			NA
Microtrac	FRA50 Average	microns	149.9	268.8	134.9	32	102	39	NA
	FRA90 Average	microns	343.3	552.7	276.9	53.6			NA
	FRAMV Average	microns	179.6	285.7	156.9	33.7			NA
Melting									
Point	Average	degrees C	269	271	278	279	269	266	277
Purity				1.0					_
%RDX in HMX	Average	wt %	0	0	0.7	0.5	0	0	2
DSC Onset									
Degree C	Average	degrees C	276.73	275.55	282.38	282	282.82	284.27	
DSC Peak									
Degree C	Average	degrees C	277.7	276.83	284.07	283.66	284.2	285.66	

Other tests: Crystal morphology by SEM, TGA, GC/MS, VTS

## **Specification Testing**

Tests Performed		Sensitivity T	esting						
Sample	NOS	ERL	ABL	BAM	ABL				
	Impact	Impact	Friction	Friction	ESD				
	50% hgt.	50% hgt.	20 TIL	10 TIL	20 TIL				
	(mm)	(cm)	(psig)	(newtons)	(joules)				
PBXN-110	169	18	180	84	0.326				
Class 1	М	М	М	М	М				
PBXN-110	209	19	100	72	0.165				
Class 3	Μ	М	М	М	М				
LX-14	178	24	<30	96	0.095				
Class 1	Μ	М	Н	Μ	М				
LX-14	132	24	<30	108	0.037				
Class 5	М	М	Н	М	М				
RDX 'A'	277	17	235	120	0.326				
Standard	Μ	М	М	М	М				
Me	Medium Sensitivity = M								

### **Formulation & Processing**

### Composition

- 45% Class 5 HMX
- 20% Binder Material
- 35% Aluminum
- HMX was recovered from LX-14
  - Indian Head ground the Class 1 using a fluid energy mill into Class 5
  - Two 5-gallon batches were formulated and cast into test charges
  - No processing changes were needed, process was identical for PBXN-113 made with virgin HMX
  - X-Rays of the charges revealed no anomalies

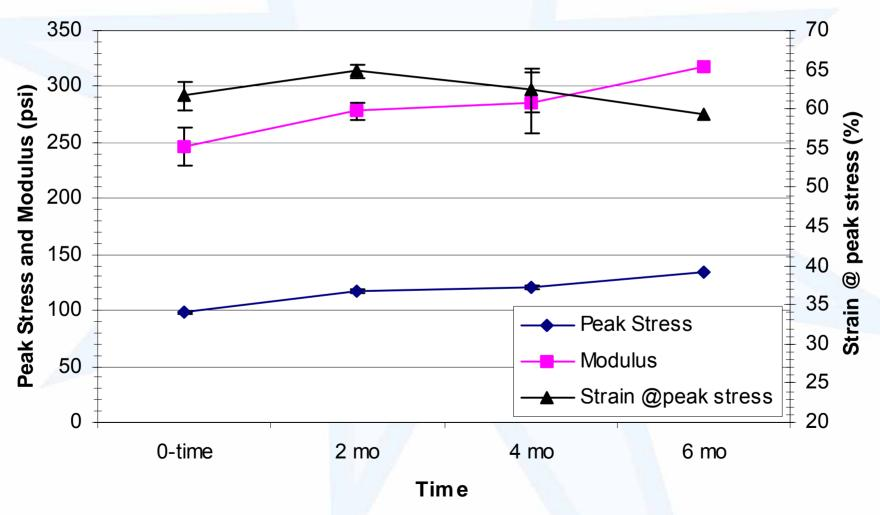
## **Qualification Testing**

- In accordance with MIL-STD-1751A
- Slight increase in sensitivity due to processing of reclaimed HMX

Test	PBXN-113 with Virgin HMX	PBXN-113 with Reclaimed HMX	Units	
Impact Sensitivity	98	83	cm	
Friction Sensitivity	<980	560	psig	
Electrostatic Discharge	.326	.853	Joules	
Vacuum Thermal Stability	.09	.146	ml/g/48hrs	
Gap Test (50% Point)	112	105	Cards	
Cap Test	No detonation	No detonation		
Thermal Stability	No Reaction or changes	No reaction or Changes		
Ignition and Unconfined Burning	Burned	Burned		
Detonation Velocity	6.97	6.98	mm/µs	
Critical Diameter	< 0.250	< 0.375	inches	
Slow Cook Off	Burned	Burned		

### **Specification Aging Study**

- Samples aged at 70°C for 6 months
- No significant changes in Mechanical Properties



## **EIDS Testing**

- PBXN-113 with virgin HMX was qualified as an Extremely Insensitive Detonating Substance (EIDS), NAVSEAINST 8020.8B UN Test Series 7
- PBXN-113 formulated with R-HMX was also put through these tests

#### EIDS Friability - Passed

- Bare samples were projected against a steel plate
  - 9 grams, 18 mm in diameter
- Three low pressure closed bombs were performed on samples
  - Maximum measured 0.05 MPa/ms

#### EIDS Cap - Passed

- Three tests
  - 5lb sample placed on lead cylinder on witness plate.
  - RP-502 detonator perpendicular to sample and initiated
- No detonation

#### EIDS Slow Cook-off - Passed

- Three tests were performed
  - Oven controlled thermal environment, 40°C to 365°C @ 3.3°C/hr
  - Reaction temperatures at 187°C, 193°C, and 191°C. Pressure ruptures and reactions were burning

## **EIDS Testing Continued**

#### EIDS External Fire - Passed

- Three sets of five samples, banded together
  - 1.78" X 7.875" steel pipes
- No fragments found beyond 15 meters weighing more then 1 gram
  - No overpressure for any of the 15 reactions
  - No significant heat flux output
  - No damage to witness screens

#### <u>EIDS Gap - Passed</u>

- Three gap test units were tested
  - No detonations or explosions
  - Recovery of most of the unreacted explosives
  - No damage to witness plates





## **Summary**

- Comparison of the results from the characterization and specification testing of recycled HMX to that of virgin HMX manufactured by Holsten show few qualitative differences
- The replacement of R-HMX for virgin HMX did not cause any significant changes in the explosive's sensitivity, performance, or aging characteristics in PBXN-113

### **Future Plans**

- Expeditionary Fire Support System (EFSS) 120 mm rifled mortar has been identified as a potential customer
  - Holds 9 lbs of PBXW-128 containing 77% Class 5 HMX
  - Currently going through Hazard Assessment / Classification testing required to meet MIL-STD-2105C, Hazard Assessment Testing for Non-Nuclear Munitions and Final Type Qualification in accordance with NAVSEAINST 8020.8C using virgin HMX
- If R-HMX can be used in the EFSS rifled mortar, the Marine Corps Systems Command would be able to purchase more of the EFSS units
- Process for Qualifying
  - Verify the quality of the R-HMX through specification testing
  - Formulate the R-HMX into PBXW-128
  - Perform qualification testing on the formulation
  - Mirror several of the EFSS IM and environmental tests with the PBXW-128 containing recycled HMX

### **Acknowledgements**

- Lori Nock, Dan Burch and Sara Poehlein for their suggestions, technical guidance and program management
- The Chemical Analysis Laboratory and the Energetic Tests Development Division of the Energetics Evaluation Department of NSWC Indian Head Division
- Defense Ammunition Center (DAC) and PM DEMIL for funding this effort



# Operational Experience in Photocatalysis:

# Treatment of Pink Water, Nitroglycerine & CWA

Brian Butters, P.Eng., MBA Tony Powell, P.Eng.

## **Photocatalysis Background**

- Livelihood Since 1990
- Purifics Core Business Since 1993
- Slurry; Commercially Viable & Proven

   Photo-Cat 30+ installations
- Fixed; NOT Commercially Viable
- Barriers to Application

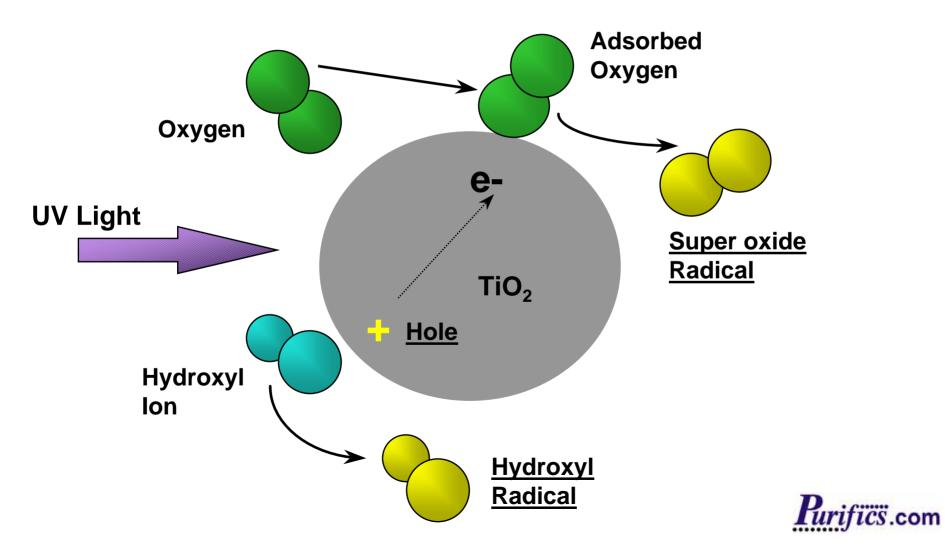
   Underdeveloped Sci/Eng
   Mis-information



- Photocatalysis: What is it?
- Modes of Treatment
- Pink Water
- Nitroglycerine Air Emissions
- Chemical Warfare Agents
- Summary



## **Photochemistry**



## **Oxidative Power**

Oxidizing Species	Relative Power
Photo-Generated Hole on TiO <sub>2</sub> *	2.35
Fluorine	2.23
Hydroxyl Radical *	2.05
Atomic Oxygen	1.78
Ozone	1.52
Hydrogen Peroxide	1.31
Permanganate	1.24
Hypochlorous Acid	1.10
Chlorine	1.00

#### **\*Oxidizing Species Generated by Photo-Cat**



#### Groundwater, Process Water, Air

...contaminated by ...

MTBE/BTEX, PAHs, PCBs, TCE/PCE, NAPL, Dioxins/Furans, Chlorinated Organics, Hydrocarbons, 1,4-Dioxane

#### ...and ...

Acetone, Aniline, Anthracene, Aroclors, Benzene, Benzothiazole, Bis (2chloroethyl) ether, Bis (2-ethylhexyl phthalate) ether, 2-Butanone, Carboxin,Chloroaniline, Chlorobenzene, Chloroethane, Chloroform, Chlorophenol, Cresols, Cyanides, Di-N-butyl phthalate, Diacetaldehyde, Dichlorobenzene, 1,1-Dichloroethane, 1,2-Dichloroethane, Dichloroethlyene, 2,4-Dimethylphenol, 2,6-Dinitrotoluene, 2,4-Dinitrotoluene, 1,3-Dinitrobenzene, Diphenylhydrazine, Dioxane, DMN, Energetics, Ethanol,Ethylbenzene, Formaldehyde, Freon 11, Freon 113, Glycols, Glycerol Trinitrate, HMX, Hydrolysates, IPA,MEK, Mercaptan, 2-Mercaptobenzothiazole, Methanol, 1-Methylnaphthalene, 1-Methly-2-Pyrrolidone, Methylene Chloride, methylphenol, MIBK, Monoacetaldehyde, Monethanolamine (MEA), Naphthalene, NDMA, Nitroaniline, Nitrobenzene,Nitroglycerine, PCBs, Phenols, RDX, Styrene, Tetrahydrofuran (THF), Toluene, 1,1,1-Trichloroethane, 1,1,2-Trichloroethane, 2,4,6-Trinitrotoluene (TNT), 1,3,5-Trinitrobenzene (TNB), Trichlorofluoromethane, Vinyl Chloride and Xylenes among others.



## **Photo-Cat Advantages**

- Lowest Life Cycle Cost
- No Waste Generated
- Reduced Treatment Train & Footprint
- No Quartz or Catalyst Fouling
- Unaffected by Turbidity, Dissolved Solids/Metals
- Community & Regulatory Acceptance
- Modular Components
- Metals Polish; Hg, Tc99, Fe, Chelations etc

# **Photo-Cat**





#### Ballast Cabinet



#### **Control Cabinet**

Ballast Cabinet

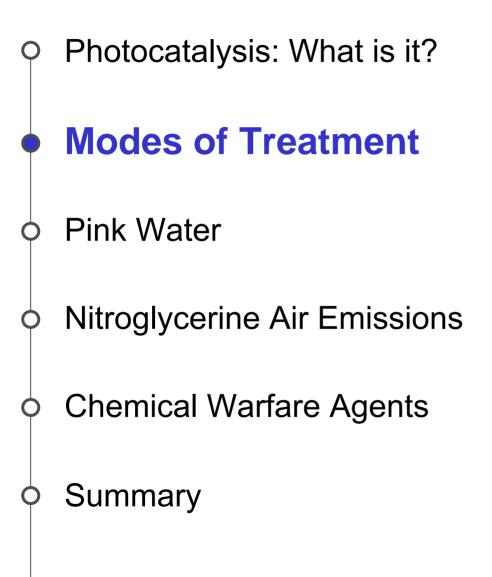
CRU Flow Module = 500L/min

**Reactor Module** 

Pallet


Models	Applications	
RI	Remediation	
	Industrial	
NMP	Nuclear	
	Military	
	Pharmaceutical	
UV+	<b>Disinfection &amp; Photolysis</b>	
MR	Metals Removal	
L	Laboratory	







### **Treatment Modes**





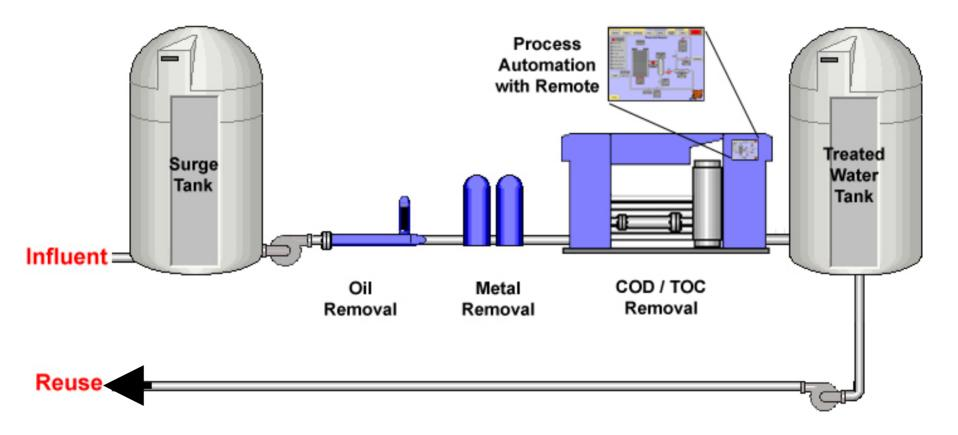
## **Treatment Modes**



#### **Typical Air System**

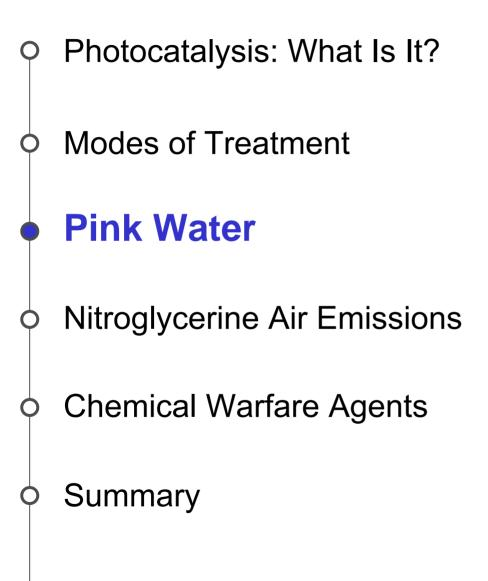


### **Treatment Modes**



#### **Typical Process Water System**







## **Pink Water Remediation**



	Influent	Effluent	Energy
2,4,6-TNT	703 ppb	<1 ppb	10.2 kWh/m3
1,3,5-TNB	570 ppb	<1 ppb	

#### 2006 Data 5 kWh / m3



## **Oxidative/Reductive Pathways**



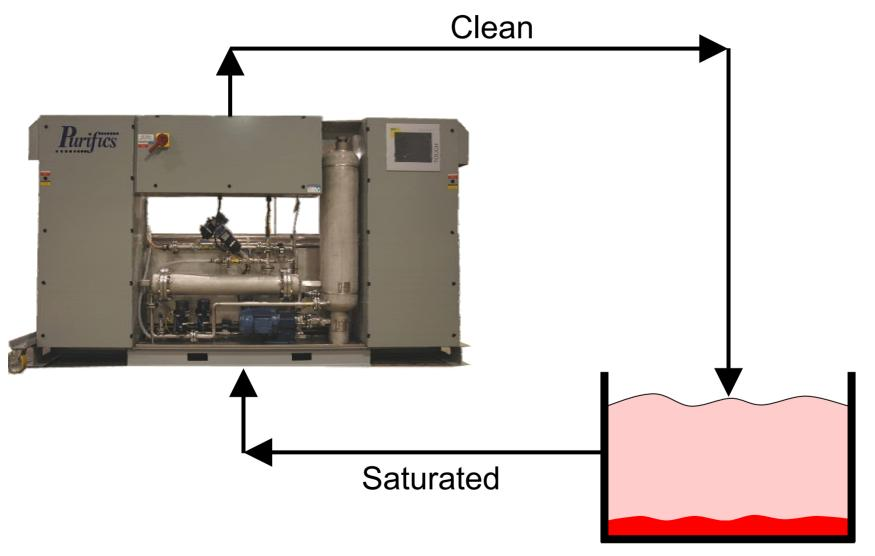


## **Pink Water Remediation**

- Most Effective Treatment Process
- Treated without Peroxide or Ozone
- Detail in Technical Eval. Report
- Avoid Plastic Components



### **Red Water Treatment**





P Photocatalysis: What Is It?

Modes of Treatment

Pink Water

Nitroglycerine Air Emissions

• Chemical Warfare Agents

Summary










## **Shell Extrusion Air Emissions**





P Photocatalysis: What Is It?

Modes of Treatment

Pink Water

Nitroglycerine Air Emissions

• Chemical Warfare Agents

Summary



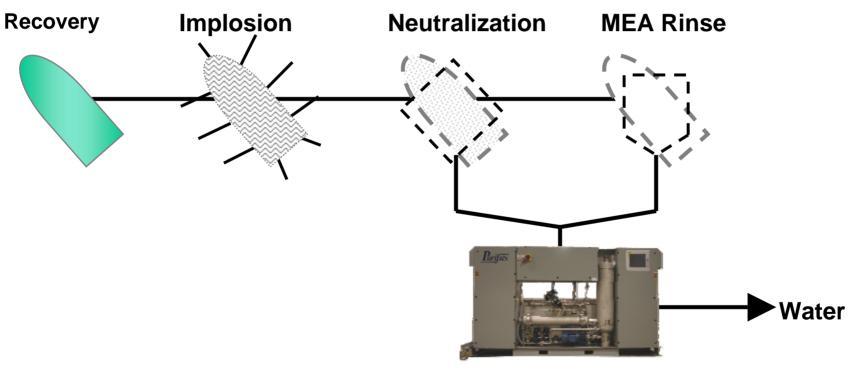



Photo-Cat®



### Aberdeen





Actual

Influent	Effluent	Energy
1,610 ppm TOC	<25 ppm	330 kWh/m <sup>3</sup>

• Surrogate

Influent	Effluent	Energy
2% MEA, 20,000 ppm	ND	1000 kWh/m <sup>3</sup>
7,800 ppm TOC	<25 ppm	



### **Mustard Gas /Aberdeen**

• Big "O" Field

Contaminant	Influent	Effluent
1,4-oxathiane	113 ppb	<0.3 ppb
1,4-dithiane	700 ppb	<0.3 ppb
thiodiglycol	648 ppb	<0.3 ppb

### 2.6kWh/m3



P Photocatalysis: What Is It?

Modes of Treatment

Pink Water

Nitroglycerine Air Emissions

Chemical Warfare Agents

#### Summary



# Summary

- Technology is Broadly Applied
- It is Proven, Mature, Efficient
- High Reliability & Durability
- Mass Transfer Solved
- 18,000 24,000 Service Interval
- Further Application

   Hydrolysates
   Perchlorate
- Simple
- Safe



## **Contact Information**

#### **O** Corporate Headquarters

Purifics ES Inc.
 340 Sovereign Rd.
 London, Ontario N6M 1A8
 Canada

o 519.473.5788 (Voice) 519.473.0934 (Fax)

info@Purifics.com

www.Purifics.com

#### **Technical & Business Development Inquiries**

o info@Purifics.com

#### Presentation Available for One Week Online

- o http://www.purifics.com/login/index.html
- o Select "Presentations"

Username: user1

Password: pieprlup



- Savannah Army Depot, Aberdeen, Michoud Assembly Facility
  - $\circ \mathsf{TNT} \to \mathsf{TNB} \to \mathsf{DNB} \to \ldots$
  - Mustard Gas Break Down Products
  - o Chlorinated VOCs
- Unaffected by Salts
- No Accumulation of Waste



- Indian Head-Naval Surface Warfare Center, Korean Military
  - Nitroglycerin Based Propellant Annealing Off-Gas
  - **o Extrusion Off-Gas Treatment**
- Unaffected by Nitrate Ion
- Closed Loop Fluid Reuse

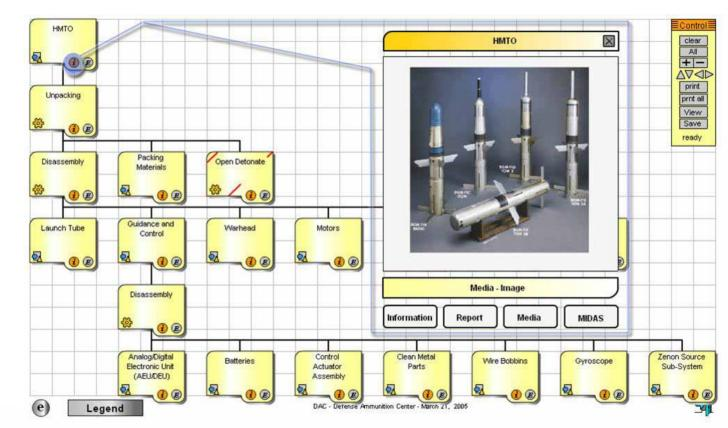


- Anneal NG-based Propellants
- Off-gas Treatment; 10,000cfm; 50kg/day
- Closed Loop Working Fluids
- Acid By-Product Reused
- No NG Discharge to Environment
- Prevent Health & Explosion Hazards





# **MIDAS Technology Trees**





🗚 JMC - On The Line



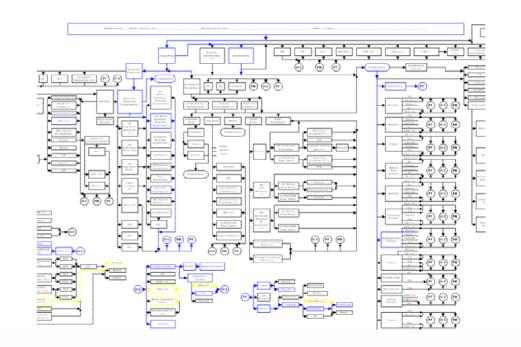
## Web-Based Knowledge Management Tool

- Information visualization via interactive, graphical user interface
- Displays demilitarization process alternatives for each MIDAS family
- Automated tool to assess <u>all</u> demilitarization technology alternatives
- Will Link to MIDAS database for additional munitions information
- Will Link to Ammunition Peculiar Equipment (APE) website
- Customizable to suit user needs and future growth
- Developed by DAC in collaboration with University of Oklahoma through CELDi program



# **Historical Perspective**

- Initial trees developed in FY2000 to support Congressionally mandated Tactical Missile Demilitarization Roundtable Study
- Used to support FY2001 Closed Disposal Study, FY2004 Bulk Energetic Material Economic Analysis Study & MLRS Demil Study Group






## **Current Status**

- Application is online and available for use
- Technology Trees drafted for each MIDAS family
  - Finalization pending review and modification
- Completed Technology Trees
  - 25 Missile Systems
  - 21 Conventional Munitions Families
- Finalizing other families to support R3 demilitarization programs
  - Team effort with DAC LEMC AMCOM
  - Supports the development of R&D for ammunition demilitarization
- Developing interactive links to access other data caches
  - Enhance user capabilities for 'one-stop-shop' DEMIL data access



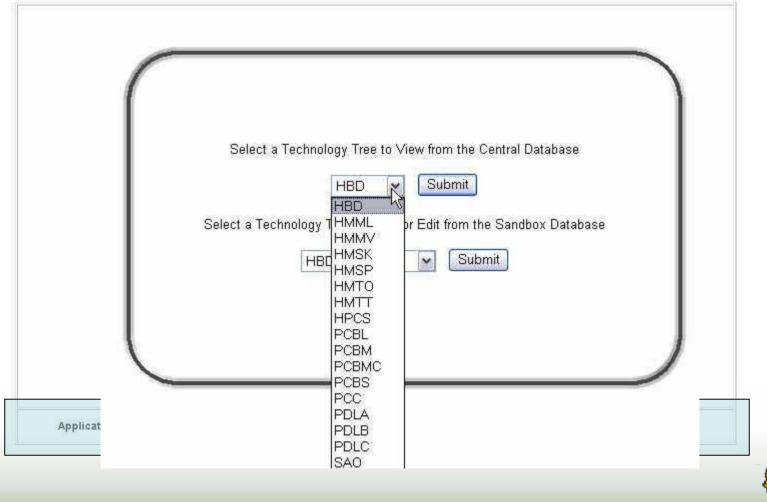
## Access

- Available via MIDAS website
  - <u>https://midas.dac.army.mil</u>
- Related Systems > Tech Trees
  - Register for Tech Tree account
- Currently working on single sign on
- Individual User Accounts
  - Only account holder has visibility

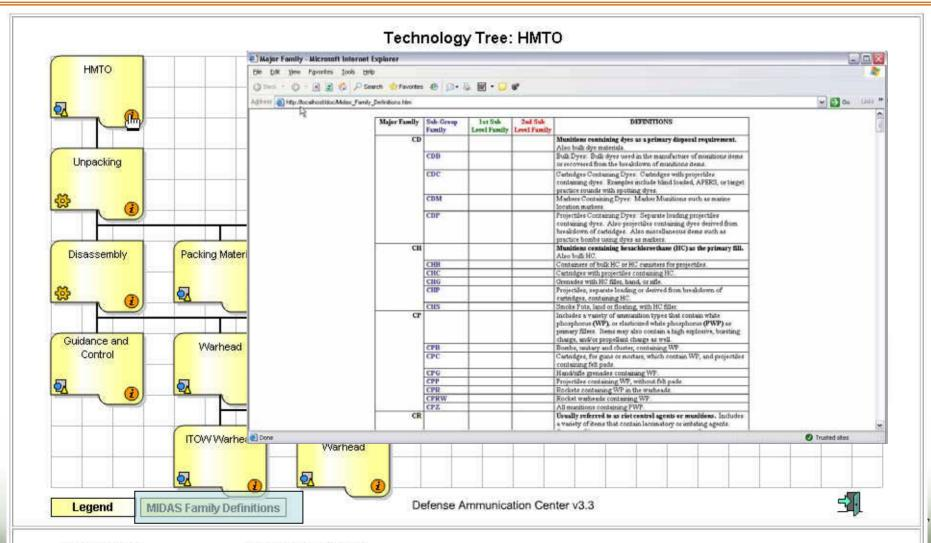




#### Access



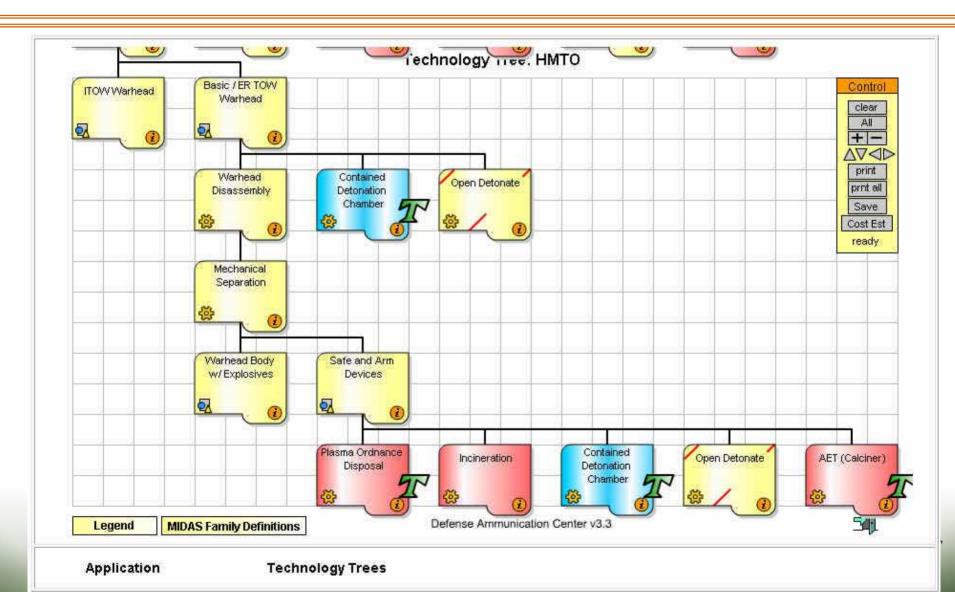
### Application

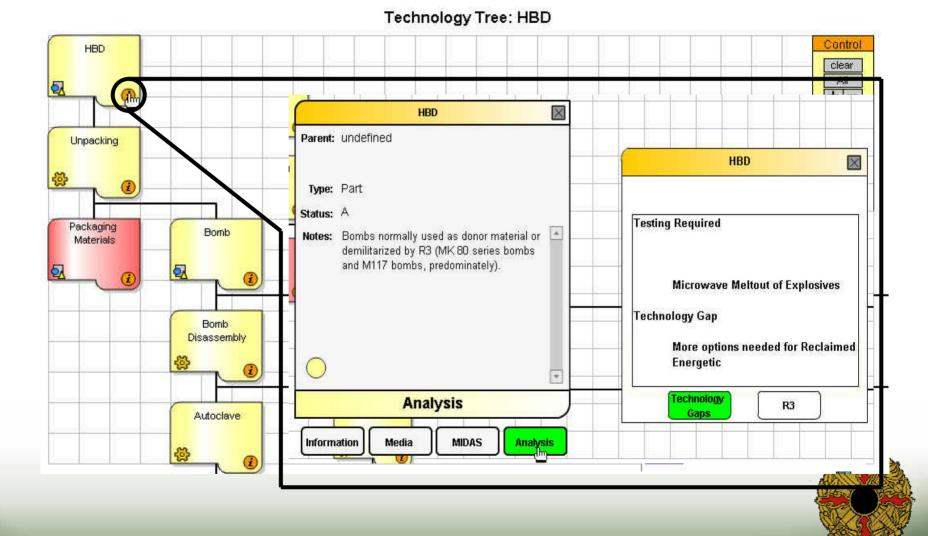


Application

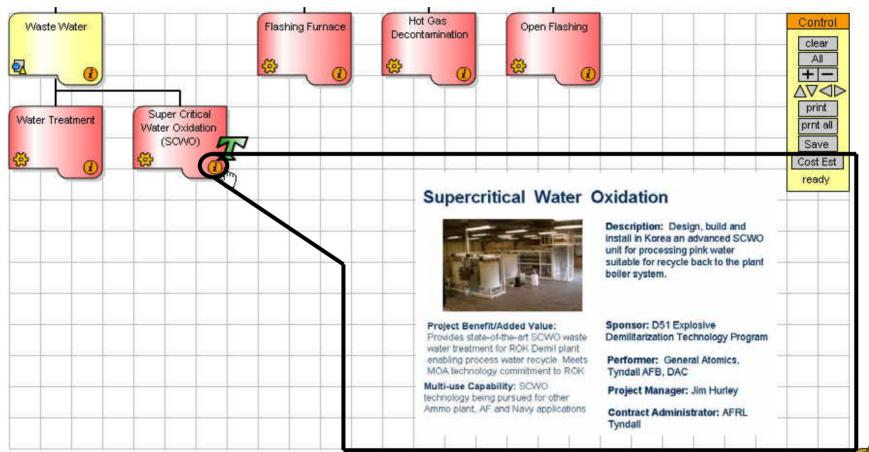
**Technology Trees** 

## Application – Information Visualization



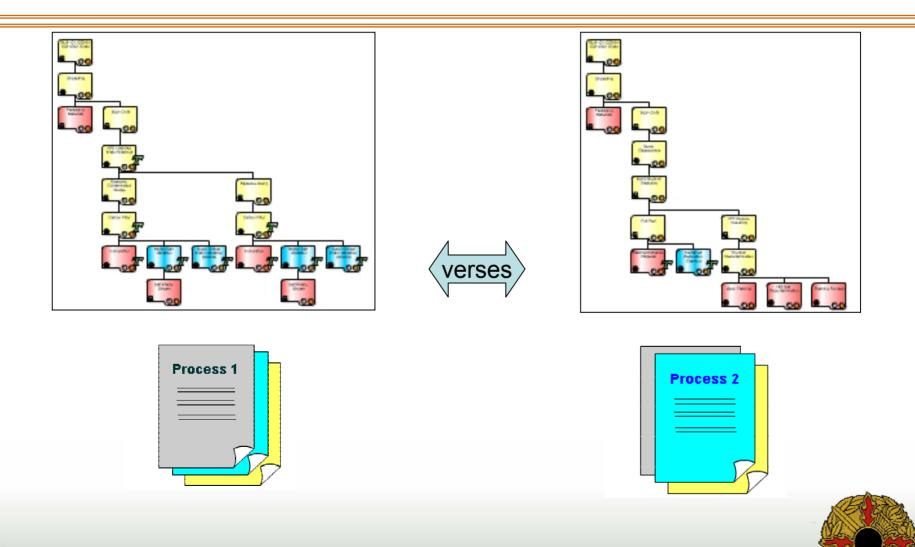


## **Application - Technology Summaries**



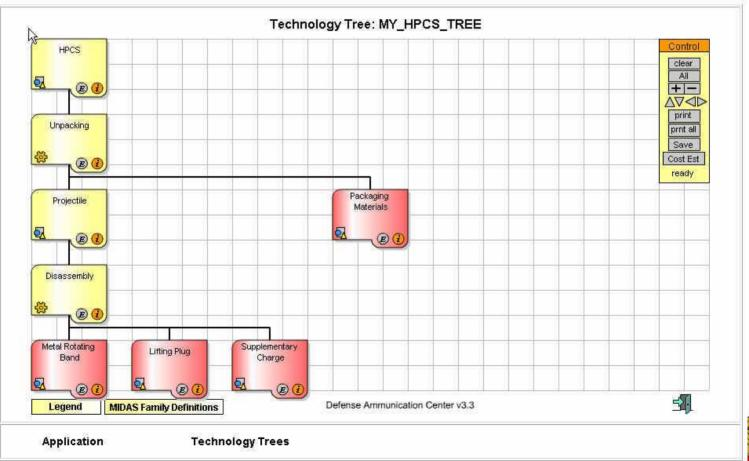


**Application - Nodal Analysis** 

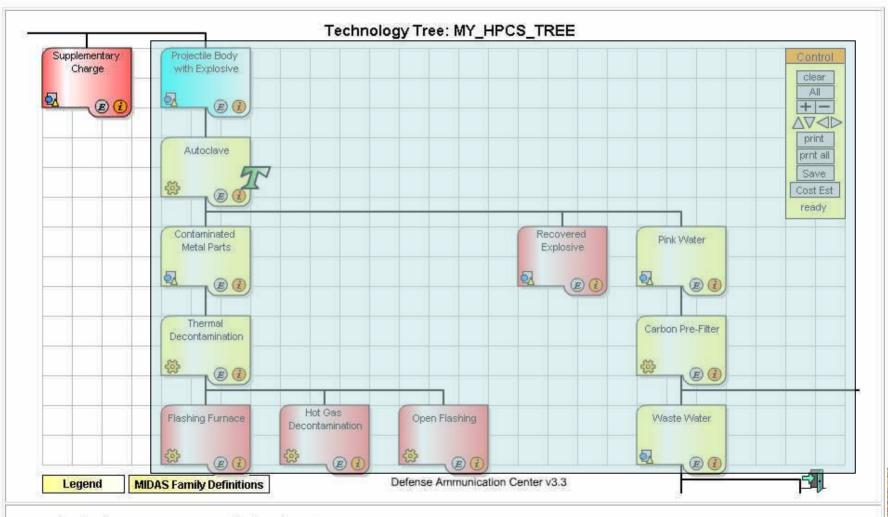


Compare DEMIL processes and generate reports

## **Technology Tree Generation**



## **Technology Tree Generation**



- 10/10

Application

**Technology Trees** 

- Process information comes from DEMIL community technical POC's, Technical Data Packages (TDP'S), and DEMIL plans
- Group meetings
  - Dynamic documentation of discussion
  - Clear visual presentation of information to group
- Online collaboration
  - Web-based application allows for distance communication with shared working document



## Customers

#### **DEMIL Planners**

- Develop process flow charts from the Trees
- Incorporate the SOP operations within the tree
- Presentation tool during Hazard Analysis Work Groups (HAWGs)
- Bid building for DEMIL operations
- Identify technology gaps to request additional funding
- Identifying issues with Safety, Industrial Hygiene, and Environmental along with associated additional cost
- Continuity to fill gaps between personnel changes



## Customers

#### **Depot Environmental offices**

- Demonstrate Demil processes to state and Federal EPA
  - Working to link application to EPA information and tools
- Advance time frame for permitting of future technologies
- Assist with finding additional funding to support the new activity
- Early anticipation of issues

#### Safety/Industrial Hygiene offices

- Identify and assess all risks and hazards
- Request additional funding to support the up coming missions with Safety and Medical capabilities



## Customers

#### **Ammunition Directors at Depots**

- Facilitates familiarity with process and technologies
- Assist funding procurement to support the operation

#### **Commanders and JMC**

- Commanders can carry the fight for funding from JMC to support the added Technologies and DEMIL operations
- JMC Set the priorities to also fight for funding to support environmentally friendly technologies from higher HQs
- JMC Clearly assess cost and man hours associated with a bid



# Summary

- Available now trough the MIDAS web site!
- Easily scalable!
  - Can be adapted to support...
    - Ammo Maintenance
    - Ammo Storage Operations
    - Design for DEMIL (DFD)
- Globally deployable!
- Provides centralized encapsulation of DEMIL community knowledge!
- Benefits majority of members of the DEMIL community!



# Questions

#### **Contact Information**

Christopher DiLorenzo Defense Ammunition Center McAlester, OK 74501 918-420-8962 christopher.dilorenzo@dac.army.mil





# **Tactical Missile Recycling** *"Establishing a Center of Excellence for Tactical Missile Recycling"*



Mr. Jeff Wright Dr. William S. Melvin Mr. Jeff Lee U.S. Army Aviation and Missile Research, Development, and Engineering Center (AMRDEC)

> 2006 Global Demilitarization Symposium & Exhibition 1-4 May 2006

#### **Transitioning AMRDEC Technology to Production**



# **Tactical Missile Recycling**




# Acknowledgements









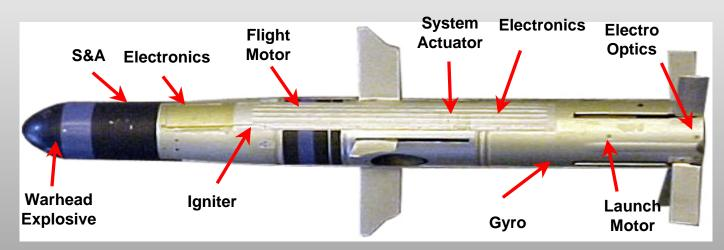
# What is a Missile Recycling Capability?



## •>98% of TOW missile components are recyclable

- Missile Warheads
- Rocket Motor Propellants
- Rocket Motor Cases
- Rocket Motor Nozzles

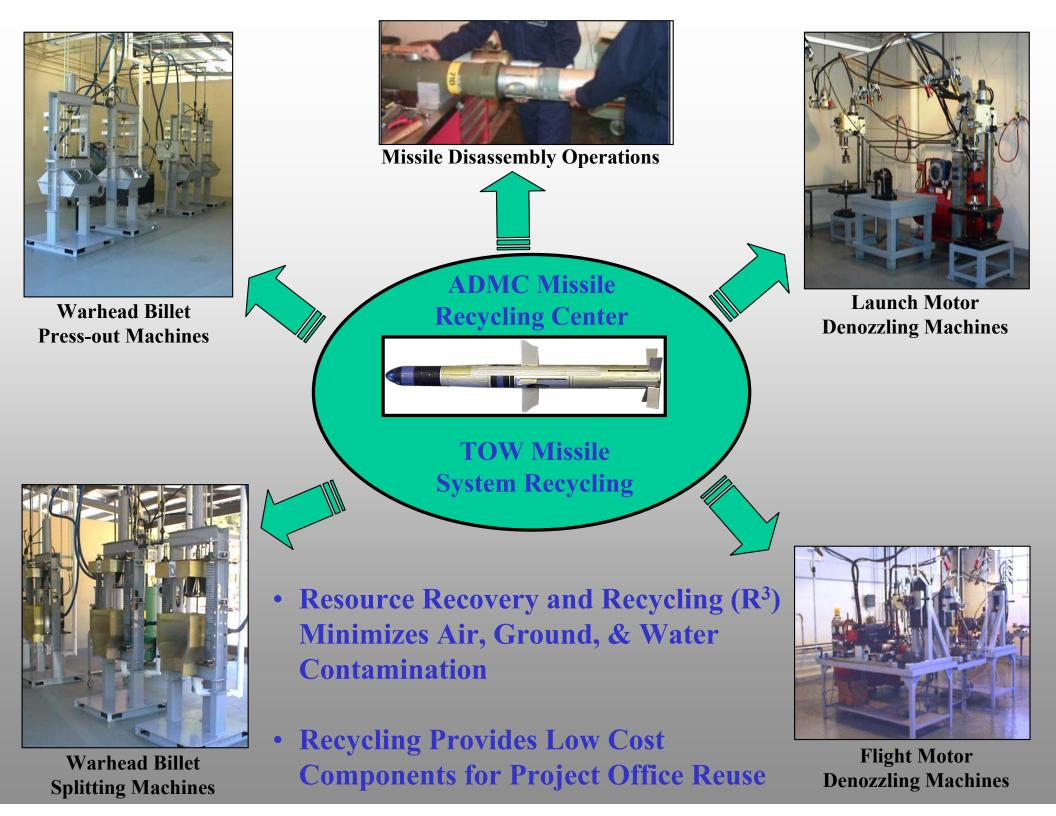
- Launch Tubes
- Guidance & Control Components
- Airframe Components
- Shipping Containers



### Major MRC Modules

- Missile Disassembly
- Rocket Motor Denozzling
- Propellant Removal
- Warhead Explosive Removal
- Energetics Size Reduction

- Energetics Processing
- Slurry Explosive Manufacturing
- Hardware Decontamination
- Material Handling & Shredding Equipment
- Component Reuse



### AMRDEC Technology Transition to Production at the ADMC





Removal of Missile from Launch Tube



Removal of Warhead from Missile



Removal of Crush Switch and Probe from Warhead



Removal of Flight Motor from Missile







TOW Launch Motor Denozzling Machine



**TOW Flight Motor Denozzling Machine** 



Warhead Billet Removal Machine



TOW Igniter Assembly Removal Machine

#### **ADMC MRC Production Facility**

- Processed 5,085 TOW missiles during FY03 LRIP
- Processed 9,640 TOW missiles during FY04
- Processed 14,944 missiles during CY05
- Scheduled to process 13,408 missiles during FY06

# **MRC Denozzling Module**





#### **Flight Motor Denozzling**



- Removes aft closure (nozzle) from forward motor section
- Provides access to rocket motor propellants
- Damage free recovery of motor hardware





# **MRC Propellant Removal Module**






TOW Squib & Retaining Nut Removal Machine



**Recovered TOW Double Base Cartridge-Loaded Grain** 



TOW Igniter Assembly Removal Machine



Squib and Igniter Assembly Components



# **MRC Propellant Removal Modules**





**Vertical Milling Machine** 



### **Typical Propellant Chips**

• **Removes <99% of the propellant from the rocket motor case** 

# MRC Warhead Explosive Removal Module







Warhead Billet Removal Machine

Warhead Billet Splitting Machine

- Removes entire explosive warhead billet from outer casing
- Separates warhead explosive from shaped charge liner



# **ADMC MRC Component Reuse**





Visual/Physical Inspections Performed on Each Launch Tube



Capstan Wire Cutter Assembly Check-out




**Automated System for Validating Electrical Wiring and Connectors** 

# **ADMC MRC Component Reuse**





Launch Tube Reuse





#### **Additional Launch Tube Parts for Reuse:**

Forward Fixed Coupling Flex and Retainer Seal Aft Fixed Coupling Forward Quick Release

Source of Supply for FMS & New Army Missile Builds

 2,858 launch tubes shipped to Raytheon, Inc. in FY 03-05
 ~ 5,000 tubes and additional parts to be shipped for reuse FY 06-07

 Source of Supply for Operation Iraqi Freedom

 3,024 missile boxes & missile packing inserts
 1,700 forward end covers and extension rings

# MRC Energetics Size Reduction Module





Launch Motor Propellant Shear Machine



TOW Flight Motor Grains Before Splitting



**TOW Grain Splitter Currently Being Fabricated** 



TOW Flight Motor Grains After Splitting

- Currently installing SRM equipment and controls
- Scheduled to begin operations in 4<sup>th</sup> QTR. FY 06



# MRC Energetics Size Reduction Module





LX-14 Before Size Reduction





TOW Rocket Motor Grains Before Size Reduction



**Energetics Size Reduction Machine for the ADMC** 



LX-14 After Size Reduction



**TOW Rocket Motor & Igniter Grains After Size Reduction** 

- Reduces the size of recovered bulk energetic materials
  - Warhead, flight motor, launch motor, & igniter grains
- Provides granulated feedstock for EPM and SEM operations

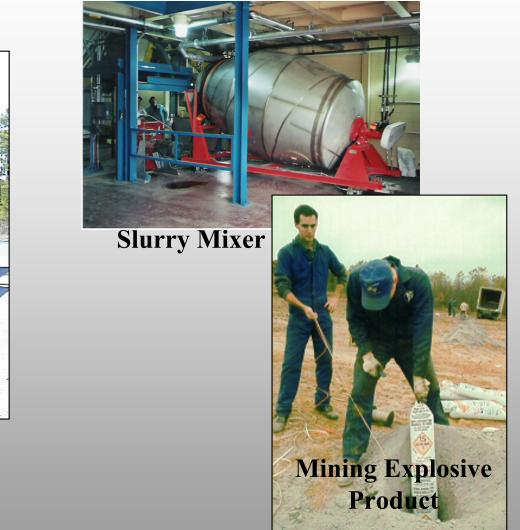


# MRC Slurry Explosive Module (SEM)





Building 65, Designated SEM Site at the ADMC



- Incorporates ~25% low value energetic material into a commercial slurry explosive
- All major components and tanks received at the ADMC
- Component installation and integration scheduled to begin May 06







#### **Slurry Mixer**



**AN Screw Conveyor** 



#### **Solution Tank**



**Construction of Containment Pit for Solution Tank** 

#### MRC Energetics Processing Module (Recovers HMX, RDX, AP)






Front View



Side View, Lower Rear



Structural Modeling of EPM



### MRC Hardware Decontamination Module









**Copper cones prior to flashing furnace** 



Copper cones after flashing furnace

- Transportable Flashing Furnace decontaminates missile hardware components to 5X cleanliness
- DAC funded / El Dorado Engineering manufactured
- Began operations at the ADMC in FEB 06











**MLRS Unloading** 



ADMC Bldg. 670



MLRS Warhead/Rocket Motor Separation Station

• Designed, fabricated, and tested MLRS pod downloading & warhead/motor separation equipment at RSA

• Demonstrated technology at the ADMC SEP 05



#### AMRDEC MLRS Recycling ADMC Demonstration Testing





Removal of MLRS Rocket from the Pod



MLRS Rocket on the Transport Cart







MLRS Warhead/Rocket Motor Separation Station




#### AMRDEC MLRS Recycling ADMC Demonstration Testing






Separation of Warhead and Rocket motor after Cutting Operations




Removal of CCB after Cutting Operation








**CCB** Disassembly Station



**CCB Forward End Plug/Bulkhead Removal** 

#### AMRDEC MLRS Recycling RSA Demonstration Testing





MLRS rocket motor secured in the Nozzle Removal Station








Thermal Image of Cut



#### AMRDEC MLRS Recycling RSA Demonstration Testing





**Nozzle extraction** 



Forward End Plug Removal Performed with Nozzle Removal Station

#### AMRDEC MLRS Recycling Propellant Removal





Propellant & liner removed

- Develop & demonstrate MLRS rocket motor propellant machining
- Total structural dimensions: base- 20' X 20', height- 18'



Installation of Prototype MLRS Milling Station

#### **Missile Warhead Disassembly**

#### LEMC RDT&E

- Perform warhead R3 evaluations
- Demonstrate proto-type warhead disassembly fixtures
- Modify MRC energetics removal processes for warhead recycling



Harm



Phoenix



Sparrow



Shrike






#### Sparrow 17 A/B Warhead Disassembly RSA Technology Demonstrations









Forward Closure Plate/Assembly



Remotely operated billet press-out machine

**Recovered PBXN** 

#### Sparrow 10/B Warhead Disassembly RSA Technology Demonstrations






#### Aft Support Removal





**Bulkhead Cutting and Removal** 



DATB billet and magnesium liner



Warhead in Press-out Machine



**Imbedded Igniter Tube** 

#### Shrike Warhead Disassembly RSA Technology Demonstrations







**Bulkhead Weldment Removal** 



Wire Harness Tube Weldment Removal

Shrike Warhead



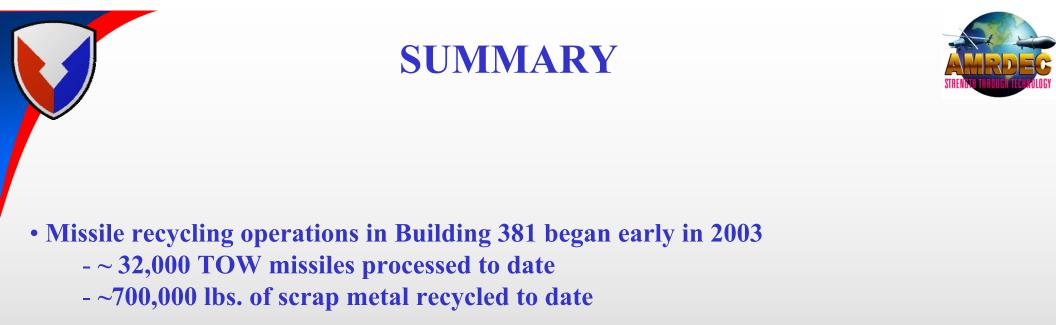
Recovered Billet and Hardware Components



Warhead Billet Press Out



Bulkhead and Igniter Well Removal



- >98% of missile components are recyclable into commercial and military reuse products
  - MRC is source of supply for missile launch tubes and end closure components
  - Investigating reuse/recycle of several other components
- MRC technology being developed and evaluated for MLRS
  - Production scale equipment fabricated and tested at Redstone Arsenal for MLRS
- MRC technology being developed and evaluated for missile warheads stored at the LEMC



# **Controlled Detonation "DA VINCH"** A Further Report on Kanda Port Chemical Weapons Project in Japan

Joseph Kiyoshi ASAHINA, Takao SHIRAKURA

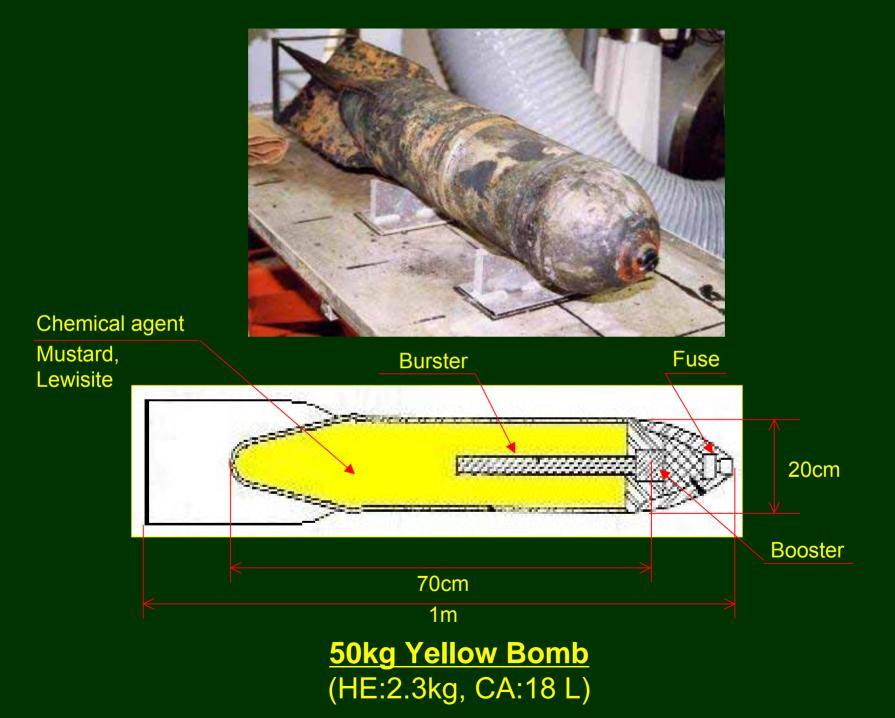
May , 2006 Kobe Steel, Ltd.

# Kanda Port Project

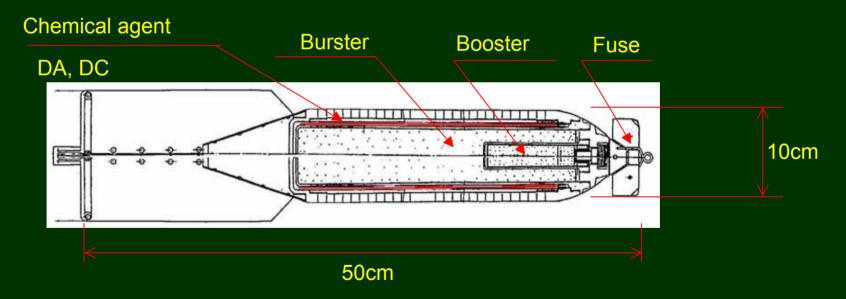
- 2002: High Efficiency Magnetometer Detection
- 2003: Recovery system development of chemical munitions from the sea.
- 2004: ~ Construction, recovering , transportation destruction Environmental monitoring, Support of Public Acceptance.
   50kg Yellow bombs (HD+L) : 100
   15 k g Red bombs (Clark I,II) : 500











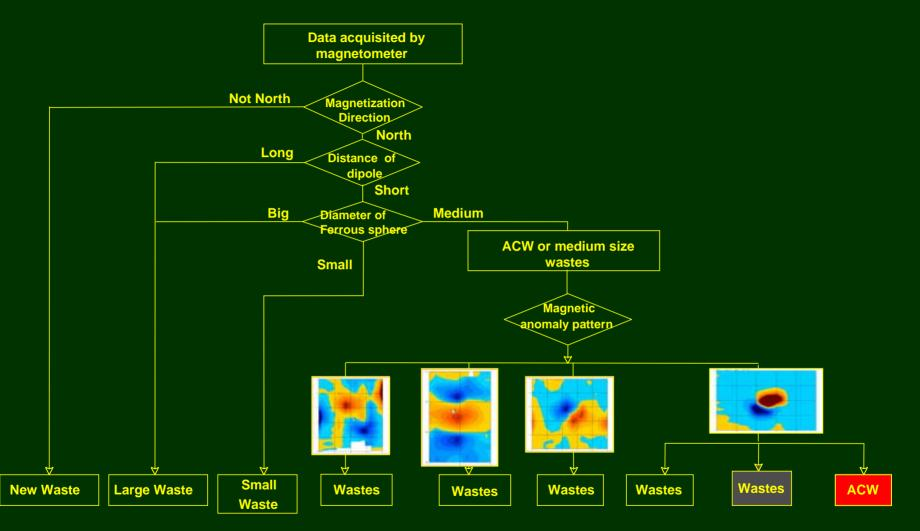
<u>15kg Red Bomb</u> (HE:1.3kg , CA:368 g)



#### Multimagnetometer-detecting System with RKT/GPS







**Identification Flow** 

# Development of Anti Chemical Agent Diving System (ACADS)





Air supply unit with CA filters



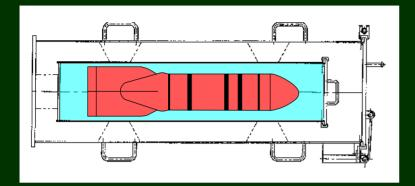



#### Fuse Distinction and Identification System in the Sea

#### X-Ray in the sea, distinction of fuse away From the recovering site, Head Quarters of JDA




#### KOBELCO









### **Double Walled Container**





## **Recovering** Operation

# CA Monitoring system

#### Portable GCMS developed by LLNL





#### **KOBELCO** Recovered Containers on the Pontoon





# Transportation Convoy to KWDF





# DA VINCH<sup>™</sup> Detonation of Ammunit Vacuum INtegrate CHamber



#### **DA VINCH**<sup>TM</sup> is

#### a Process of Controlled Detonation

#### What is Controlled Detonation?

Characteristics of DA VINCH

**Structural Characteristics** 

- 1. Double-walled Structure
- 2. Multi-layered Outer Chamber

**Operational Characteristics** 

- 1. Detonation in Vacuum with minimum Oxygen Supply
- 2. Implosion with Emulsion Explosive
- 3. Simultaneous Multi Detonation

**Maintenance** Characteristics

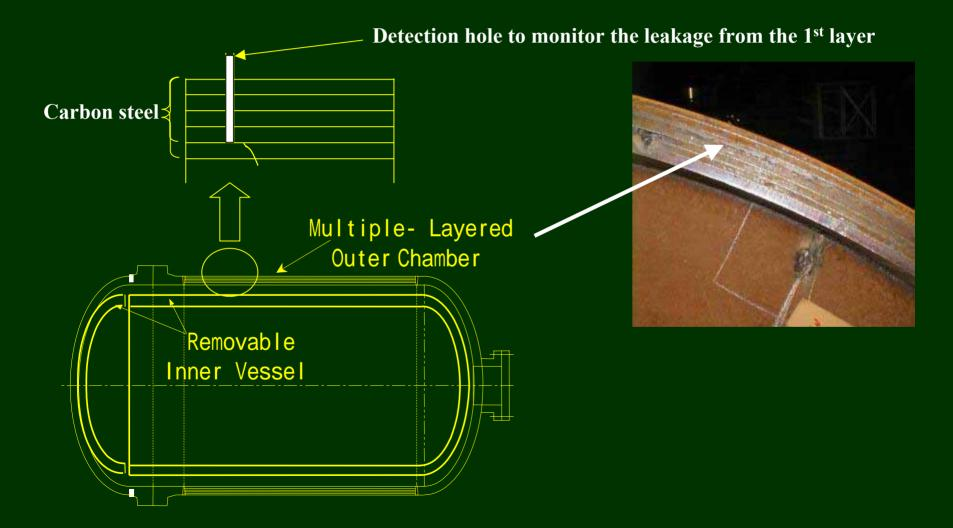
# Structural characteristics Double Walled structure with removable Inner Chamber



# Outer Chamber: HP vessel against impulsive pressure

Inner Chamber: Sacrificial chamber against fragment

# 1 Structural characteristics 2) Multi-layered Outer Chamber



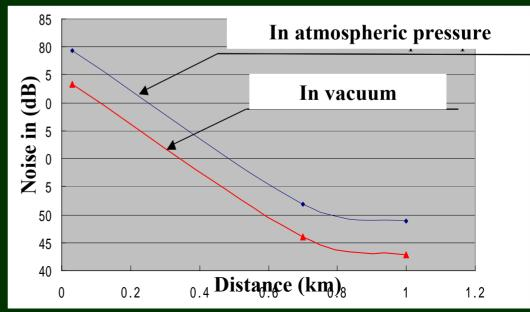
KOBELCO

# 2 Operational characteristics KOBELCO

#### 1) Detonation in Vacuum with minimum Oxygen Supply

- (1) Reduction of impulsive load.
- (2) Reduction of vibration and explosion sound,
- (3) Keeping the internal pressure negative

within 1 minute after detonation.

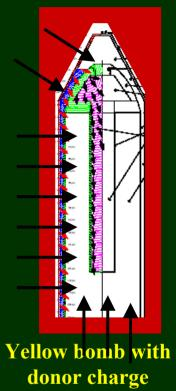


# 2) Emulsion Explosive as donor charge (1) Easier composition control, (2) Manufacturing on site, no storage, no

transportation of explosive necessary.

### 3) Implosion by emulsion on munitions

 Reduction of speed and size of fragments provides the longer life to the chamber.












## 2 Operation characteristics



### 3) Simultaneous Multi Detonation



For higher throughput Welding on site under transportation limit,







Assembly on site


### 3 Easy direct maintenance



 No chemical agent Detected in Detonation off-gas

• DRE for off-gas > 99.9999%

No need to touch the surface



Cleaning the flange automatically by robotic arm after detonation DRE (Destruction Removal Efficiency) 1) High DRE By utilizing explosive Energy for destruction of Chemical Agent 1)High Pressure=10GPa

2)High temperature=3000K

Detonation is a completely different process from incineration

	for off gas		cleansing shot before removal		
DRE	> 99.9999%	> 99.99%	<b>−</b>		

# Operation Monitoring by DESTINY

**FEM Dynamic Analysis** 

**Selection of Points of Interest** 

**Real-time Strain Measurement** 

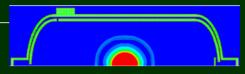
Preparation of Strain Wave by single Detonation

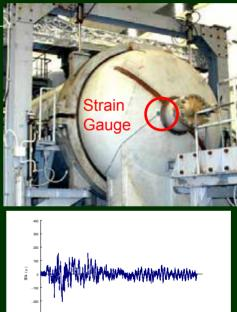
Calculation of cumulative Fatigue Damage n/N for single Detonation

Calculation of Total cumulative Fatigue Damage *n/N* for all experienced Detonations

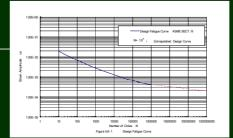
Monitoring of crack initiation

Information for scheduling of Maintenance/Replacement







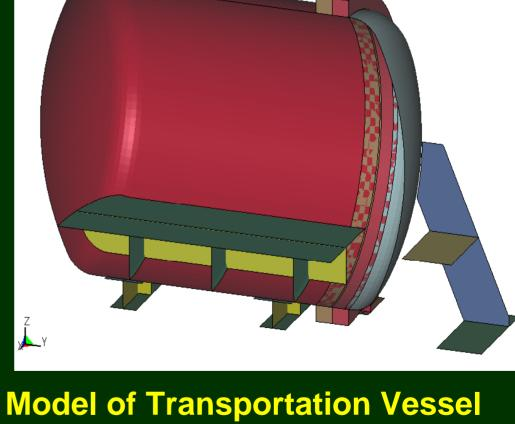


### Verification of Dynamic Analysis 1) Single walled transportation chamber

ne = 0 x displacement factor=10




Explosion Experiment Setting, TNT: 2.2kg




Model of Transportation Vessel (LS-DYNA)

### 5) Dynamic Analysis by AUTODYN-3D



### 6) Dynamic Analysis by LS-DYNA (Behavior of Chamber) 5000 4000 3000 max=0, at elem# 3345 max displacement factor=20 2000 (X10-6) 0000 Strain - 1000 -2000 2 5 6 Δ 1 0.000e+000.000e+00

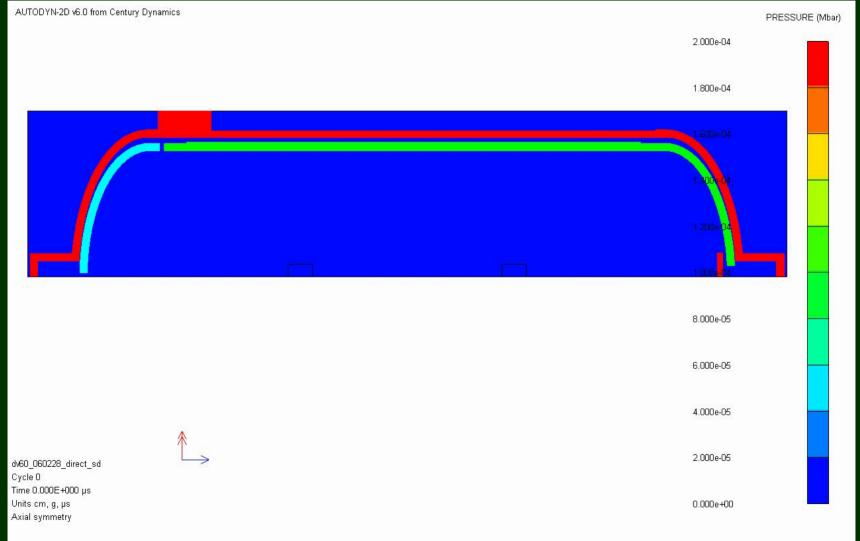







	DV 45	DV 60
Maximum	45 kg	60 kg
TNTeq,	(2~3 sequential detonation)	(3~4 Simultaneous Multi Detonation)
Throughput	8,000/year	12,000/year
Detonation	Sequential detonation	Simultaneous Multi Detonation

## Example of Dynamic Analysis of DV 60 Results of AUTODYN



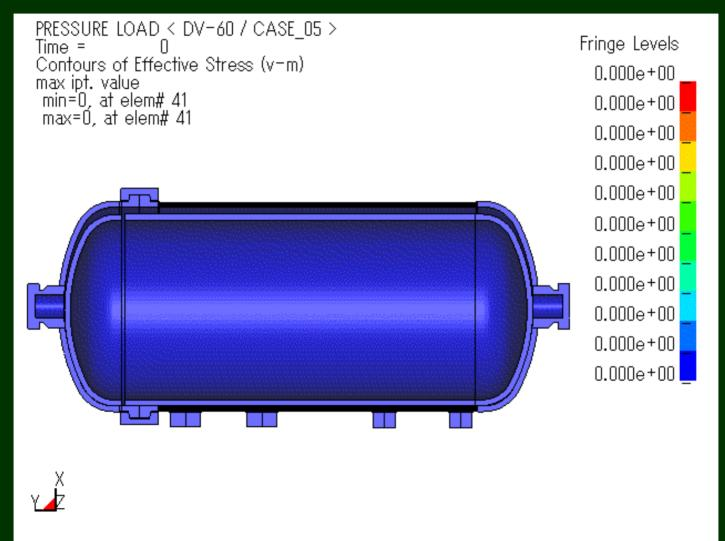
#### Gas Pressure Sequential detonation

## Example of Dynamic Analysis of DV 60 Results of AUTODYN



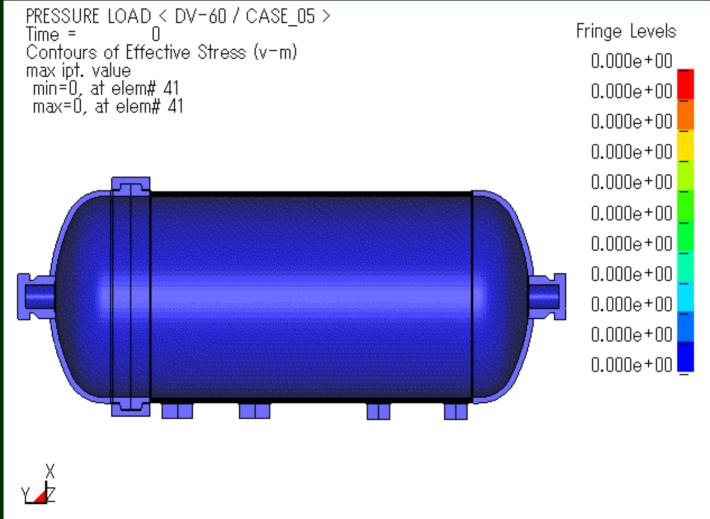
#### Gas Pressure Simultaneous multi detonation

## Example of Dynamic Analysis of DV 60 Results of LS-DYNA



### Equivalent stress of inner chamber

## Example of Dynamic Analysis of DV 60 Results of LS-DYNA



### Equivalent stress of outer chamber

### Expected Life of the Chamber

### 1) Inner Chamber



Outer View of Inner Chamber (test piece removed) **Inner Wall** 

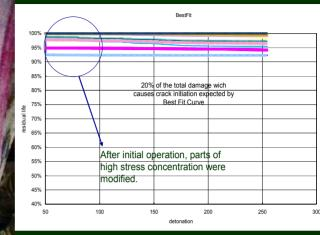
**Mark by Fragments** 

(1) After over 250 shots, no big damages to be found.

(2) Expected to be used for 1,000 ~ 2,000 shots, depending upon the conditions.

### 2) Outer Chamber

### Inner surface: No Cracks are observed



Cumulative fatigue damage of each point of interest for 250 shots

(1)  $3\sim5\%$  of the time to the crack initiation is consumed in 250 shots.

(2) 5,000~8,000 shots can be expected before crack initiation.

(3) Cracks can easily be removed when they are found

Leak-Before-Burst mode of failure

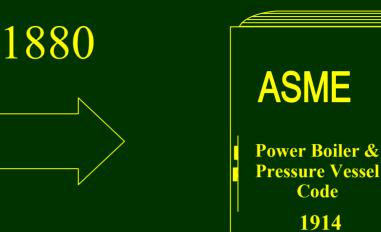
DAVINCH is designed under the failure mode of L-B-B Not under brittle fracture nor plastic deformation



American Society of Mechanical Engineers (ASME) is preparing a new design code on Impulsively Loaded Vessel



burst





burst





before

# Real Operation of DV 60 at Kanda Movie to be shown at the Conference






# Summery : Now you know what is controlled detonation.

- Detonation Timing
- Type and Amount of Donor Charge
- Size and Speed of Fragments
- Duration of Time of Fire-ball
- Maintenance Schedule by DESTINY
- Life of the Chamber
- Mode of Failure





# DA VINCH<sup>TM</sup> Code

## **Controlled** Detonation

### •Thank you very much for your kind attention.

Any question?

### Acknowledgement

The authors wish to express many thanks to

- 1) Mr. K. Kinoshita, Operation bureau, The Japan Defense Agency
- 2) Dr. S. Fujiwara, National Institute of Advanced Industrial Science and Technology, Japan
- 3) Professor M. Lefebvre, Mr. B. Vanclooster, Royal Military Academy, Belgium
- 4) Dr. Robert Nickell, Chair of the Special Working Group for Impulsively Loaded Vessel, American Society of Mechanical Engineers.

2006 Global Demilitarization Symposium, May 2006

## Actual Application of 2005 U.S. Army Regulation on Chemical Agents to DA VINCH

**KOBELCO** 

<u>Ryusuke Kitamura</u> and Shigeo Tachibana Kobe Steel, Ltd.



# **Outline of presentation**

- Introduction
  - What is DA VINCH?
  - Kanda Weapon Destruction Facility
- Detonation test to confirm the compliance of DA VINCH to revised U.S. regulations (AELs)



# What is DA VINCH ?

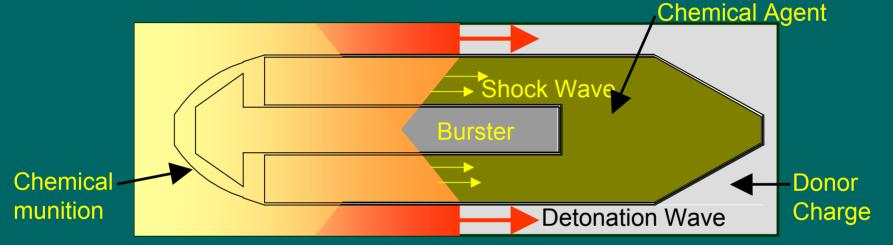
### • DA VINCH<sup>TM</sup>

Detonation of Ammunition inVacuum Integrated Chamber

- Controlled detonation system developed for chemical weapons destruction
- Destroyed more than 600 chemical bombs in Japan



DA VINCH DV60 detonation chamber in Kanda, Japan Destruction of chemical agent and energetic materials in the same time Destruction Mechanism by Implosion



	Chemical Agent Destruction Mechanism					
1 <sup>st</sup> step	Instantaneous compression by shock wave, shock pressure of 10 GPa and temperature of 3000K, and instantaneous quench after shock wave has gone: no time for dioxins formation					
2 <sup>nd</sup> step	High speed mixing and reaction of CA with detonation gas at high pressure and high temperature					
3 <sup>rd</sup> step	Thermal decomposition by the long-lasting fire ball of 2000 degree C for 0.5 sec.					

### KOBELCO

# Emulsion Explosive as donor charge

- (1) Easier handling,
- (2) Safer operation,
- (3) Easier composition control,
- (4) Manufacturing on site, no storage of explosive necessary.

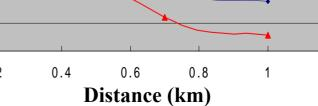




1.2

#### **Detonation in vacuum with** minimum oxygen supply (1) Reduction of impulsive load (2) Reduction of vibration and explosion sound (3) Keeping the 85 internal In atmospheric pressure 80 75 pressure In vacuum Noise in (dB) 70 65 negative 60 within 1 55 50 minute 45 after 40 0.2 0

detonation.



# Double walled structure with removable inner chamber

Inner chamber Sacrificial chamber against fragments



Outer chamber High-pressure vessel against impulsive pressure

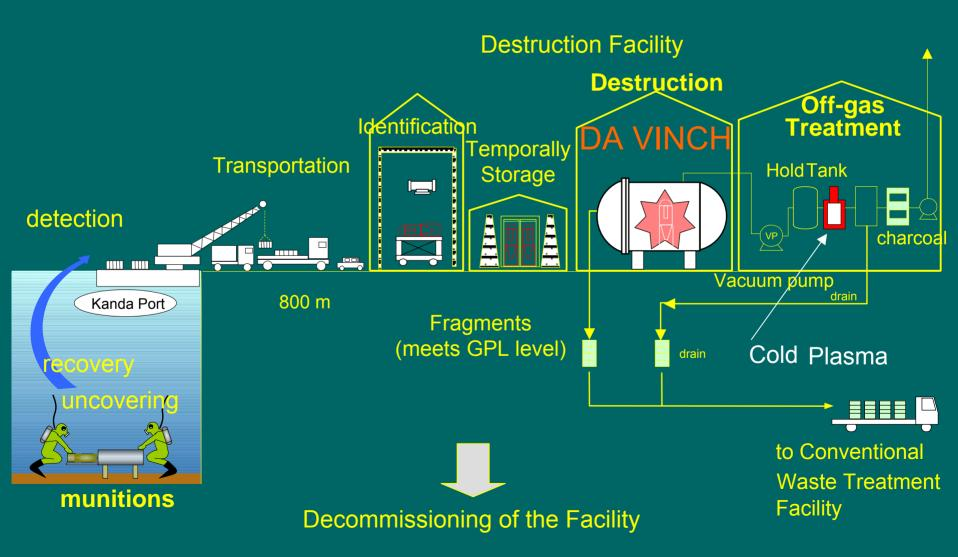
# Kanda Weapon Destruction Facility (KWDF)

- Chemical bombs from WW2 on the sea bed in Kanda Port
- Detection, uncovering, recovery, transportation and destruction
- Destruction by DA VINCH
  - Phase 1: 2004
  - Phase 2: 2005 total of 100 50-kg yellow bombs and 500 15-kg red bombs
  - Phase 3: 740 bombs expected, 2006 (just started)





## **Outline of Kanda Project**





# Being in operation now

- Kanda Phase 3 operation has been started on April 25, 2006
- About 740
   bombs are to be destroyed
- Still more bombs are expected to exist in the sea

Project		Project						
ID.	24 25		26 27		28	29	30	ID.
No.	Mon	Tue	Wed	Thu	Fri	Sat	Sun	No.
KK-001								KK-001
KK-002								KK-002
KK-003								KK-003
KK-004								KK-004
KK-005								KK-005
KK-006								KK-006
KK-007								KK-007
KK-013								KK-013
KK-008								KK-008
KK-009								KK-009
KK-014								KK-014
KK-015								KK-015
KK-010								KK-010
KK-016								KK-016
KK-018								KK-018
KK-011								KK-011
KK-012								KK-012
KK-017								KK-017
KK-019								KK-019
KK-020								KK-020
KK-021								KK-021



## **Throughput of DA VINCH**

### Example for U.S. chemical munitions 10 hours/day, 1.5 hour/shot, 6 shot/day with manual munitions handling

			DV100			DV60		
			munitions	shot per	munitions	munitions	shot per	munitions
			per shot	day	per day	per shot	day	per day
4.2-in mortar	M1	HD	9	6	54	5	6	30
75mm projectile	M64	HD	8	6	48	5	6	30
5-in projectile	MK VI	HD	5	6	30	3	6	18
5-in projectile	MK 54	IGB	3	6	18	2	6	12
155mm projectile	MK II	CG	3	6	18	1	6	6
8-in projectile	T-174	VX	1	6	6	1	6	6
100-lb bomb	M47	HD	1	6	6	1	6	6
115-lb bomb	M70	L	1	6	6	1	6	6
Bomblet	M139	GB	20	6	120	12	6	72
105mm projectile	M60	HD	7	6	42	4	6	24



# Throughput of DA VINCH (continued)

Example for U.S. chemical munitions 10 hours/day, 1.25 hour/shot, 8 shot/day with automated munitions handling

				DV100		DV60		
			munitions	shot per	munitions	munitions	shot per	munitions
			per shot	day	per day	per shot	day	per day
4.2-in mortar	M1	HD	9	8	72	5	8	40
75mm projectile	M64	HD	8	8	64	5	8	40
5-in projectile	MK VI	HD	5	8	40	3	8	24
5-in projectile	MK 54	GB	3	8	24	2	8	16
155mm projectile	MK II	CG	3	8	24	1	8	8
8-in projectile	T-174	VX	1	8	8	1	8	8
100-lb bomb	M47	HD	1	8	8	1	8	8
115-lb bomb	M70	L	1	8	8	1	8	8
Bomblet	M139	GB	20	8	160	12	8	96
105mm projectile	M60	HD	7	8	56	4	8	32



## Detonation tests to demonstrate compliance of DA VINCH to revised U.S. regulation (AELs)



### KOBELCO

# Background

• Revised AELs (2005)

monitoring

Wastes from destruction facilities can be shipped off site 0 when Current and revised chemical warfare agent AELs\* confirmed (in milligrams per cubic meter of air) **AEL type** the agent AEL Agent type General Worker Short-term Immediately Information population limit population limit exposure limit dangerous to life level in the (GPL) (WPL) (STEL) or health (IDLH) Revised limit 0.000001 0.00003 0.0001 0.1 air is lower GA. GB (current limit) (0.000003)(0.0001)(none) (0.2)Averaging time 24 hours 8 hours 15 minutes ≤30 minutes Revised limit than GPL 0.0000006 0.000001 0.00001 0.003 (current limit) VX (0.00001)(0.000003)(none) (0.02)Averaging time 24 hours 8 hours 15 minutes <30 minutes by head Revised limit 0.00002 0.0004 0.003 0.7 HD (current limit) (0.0001)(0.003)(none) (none) Averaging time ≤15 minutes ≤30 minutes 12 hours 8 hours space

\*The Centers for Disease Control and Prevention is responsible for setting airborne exposure limits (AELs). For the current AELs, see FR 53, No. 50, pp. 8504-7 (March 15, 1988). For the revised nerve agent AELs, see FR 68, No. 196, pp. 58348- 51 (October 9, 2003); for the revised mustard agent AELs, see FR 69 No. 85, pp, 24164-8 (May 3, 2004).

#### Table from: http://www.cma.army.mil/publications.aspx?criteria=mission&value=CMA



# **Objectives**

#### 1.To demonstrate;

- Solid wastes (fragments and dust) from DA VINCH can be shipped off site without further treatment in compliant with revised U.S regulation: head space monitoring (in DA VINCH chamber)< GPL
- 2. In order to achieve 1.(above);
- maximum DRE, optimum HE/CA ratio
- effectiveness of cleansing shot (bulk explosive)

by using simulated 50kg yellow bombs filled with surrogates.



# **Objectives** (continued)

- 3. Also to demonstrate;
- destruction of heel (degradation product of CA)
- reduction of Cl in off gas by adding Cl scavenger (CaO<sub>2</sub>)




## Procedures

### (1) Simulated 50kg Yellow Bomb

Actual 50kg yellow bomb <u>Chemical agent</u> Mustard, Lewisite

#### simulated 50kg yellow bomb



Empty weight: 23kg



## (2) Surrogates

#### Yellow agent = HD + L (1:1 mixture)

#### 1) Characteristics to simulate

	Property to be simulated	Point of interest	Selection
Chemical agents	toxicity	chemical / toxic properties ( molecular structure etc.)	
	DRE	chemical bond, (Molecular structure)	Double bond, triple bond
	Monitoring and analytical property	physical properties ( volatility etc.)	
	State of degradation	Physical properties (viscosity etc.) composition	Simulated heel



### H-L Heel in 50kg Yellow Bombs

Heel found in 50kgYellow bombs in Kussharo Project (2000) while discarding yellow agent from bombs





#### •Very viscous

•Difficult to destroy by neutralization or incineration

## (2) Surrogates

### KOBELCO

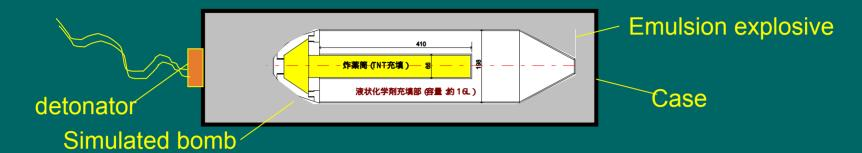
ted

#### 3)Selected surrogates

Selected surrogates	Chemical structure	Reason of selection	quantity	
Oleic acid	H3C-(CH2)7-CH2=CH2-(CH2)7-COOH	Double bond (Lewisite)	4kg	
Dicyanoben- zene	$C \equiv N$ $C \equiv N$ $C \equiv N$	Triple bond; more stable than double bond	4kg	
Octanol	H3C-(CH2)6-CH2-OH	Solvent for dispersing dicyanobenzene	4kg	
Simulated heel	С S Аз ОН + Fe203	Similar properties to actual heel (Synthesized and compounded according to analytical results of Kussharo heel)	2kg	
CEES (Chloroethyl ethyl sulfide)	$\begin{array}{c c} H_2 & H_2 \\ C & C & C \\ H_2 & H_2 \end{array} H$	To simulate mustard Indicator for destruction of heel	0.1kg	Simulat heel



## (3) Donor charge setting and detonation





Simulated bomb and emulsion explosive in case\* \*Case made of aluminum for added fireball effect



Simulated bomb with donor charge hung in DAVINCH chamber



## Results

#### (1) Agent concentration in gas

		Oleic acid (double bond) mg/m <sup>3</sup> N	Dicyanobenzene (triple bond) mg/m <sup>3</sup> N	CEES mg/m <sup>3</sup> N
Aug.26	Kii-01	<0.08	0.013	<0.1
Aug.29	Kii-02	<0.08	0.02	<0.1
Aug.30	After cleansing shot	<0.08	<0.005	<0.02
Aug.31	After replacing gas and sealed for one night	-	-	<0.00002*
Sept.2	Kii-03	<0.08	<0.005	<0.1

\* 0.00002 mg/m<sup>3</sup>N: revised GPL for HD

Solid wastes can be shipped off site



## Results (2) DRE

			Condition	s	DRE of s			DRE of surrogates		
date bomb	Surro- NEQ gates TNTeq.	HE/CA	for CA remaining in off gas		For all remaining CA ( in off gas, fragments, dust and on wall surface)					
		kg	kg		Oleic acid %	Dicyano- benzene %	CEES %	Oleic acid %	Dicyano- benzene %	CEES %
Aug. 26	Kii-01	14.65	22.93	1.57	>99.9999	99.9999	>99.997	99.998	99.950	>99.992
Aug. 29	Kii-02	14.70	32.79	2.23	>99.9999	99.9999	>99.997	99.996	99.978	>99.985
Aug. 30	Cleans- ing shot	0.10	11.33	-	>99.9999	>99.9999	>99.999	>99.999	>99.999	>99.995
Sept. 2	Kii-03	14.1	17.90	1.27	>99.9999	99.9999	>99.997	99.990	99.886	>99.991



# Results (2) DRE (continued)

#### DRE

1) 99.9999 % for agent remaining in off gas (same evaluation method as incineration)

\*Lower DRE of CEES were due to small initial quantity. Analytical results of remaining CEES in OFF gas were ND.

2) 99.99 % for all remaining agent

#### Effect of HE/CA ratio on DRE

No significant difference was observed in the range of HE/CA ratio in these tests, with DRE very high in all cases.

#### Effect of Cleansing shot

DRE improved by cleansing shot with no remaining agents detected after cleansing shot.



# Results (3) Cleansing shot







Inside chamber after cleansing shot

### Amount of dust was reduced by cleansing shot.



# Results (4) Destruction of heel

	Observation	DRE of CEES mixed in heel	
Kii-01	No heel splash found	> 99.992 %	
Kii-02 Cleansing shot	chamber. CEES was not	> 99.985 %	
		> 99.995 %	
Kii-03		> 99.991 %	

#### Heel was successfully destructed.

CEES, the indicator, was destructed to the level below detection limit.



# Results (5) Effect of Cl scavenger

	HCL ppm (volume)	
50kg Yellow bomb detonation tests*	<0.5	Below detection limit
Yellow bombs (actual destruction operation at Kanda site)	6-50	
Red bombs (actual destruction operation at Kanda site)	1-4	
Detection limit	0.5	

\*CaO<sub>2</sub> was added as Cl scavenger (CaO<sub>2</sub> + Cl<sub>2</sub> CaCl<sub>2</sub> + O<sub>2</sub>)

Cl scavenger was effective.



# Summary

(1) Compliance with revised U.S. regulation was confirmed Fragments and dust can be shipped off site chemical agent level in head space (in DA VINCH chamber) < 0.00002 mg/m<sup>3</sup>N (GPL for HD)

#### (2) High DRE was confirmed

 for agents remaining in gas (the same evaluation method as hot detonation and incineration)
 DRE : 99.9999%

2) for all remaining agents(gas + fragments + dust+ wall surface)DRE : 99.99%



# Summary (continued)

(3) Effectiveness of cleansing shot was confirmed Cleansing shot after detonation of simulated bomb destructed remaining agents and reduced dust in the chamber

# (4) Destruction of heel (degradation products) was confirmed

Observation results: heel did not remained after detonation CEES mixed in simulated heel as indicator: DRE>99.985%

(5) Reduction of Cl in off gas was confirmedBy adding chlorine trap, HCl was reduced to the level below detection limit (<0.5ppm(vol.))</li>

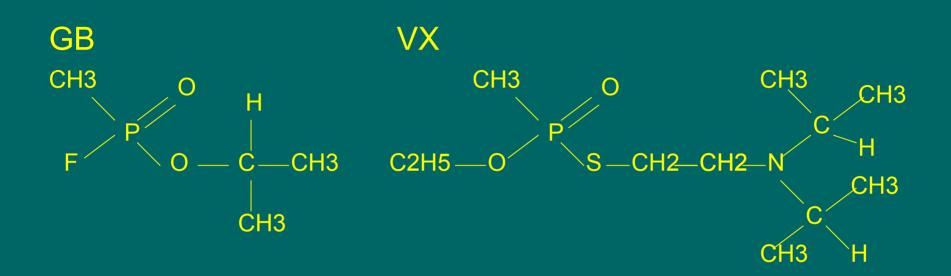


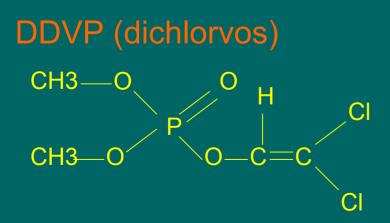
# Latest update – nerve agent destruction test

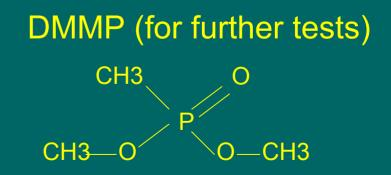
- Preliminary miniature destruction test (April 19, 2006)
- Target: GB, VX residual agent concentration in off-gas < STEL (0.0001mg/m3 for GB, 0.00001 mg/m3 for VX)
- Surrogate: 6.56 g of DDVP (dichlorvos)\*
   \*DMMP (dimethyl methyl phosphonate) for further tests
- Surrogate was detonated with donor charge (40g of PETN)



## Nerve agents / surrogates










## Result

 Surrogate concentration in detonation off-gas
 < 0.1 micro gram/liter (determination limit)

\*gas volume was too small compared to the determination limit to achieve accurate analysis

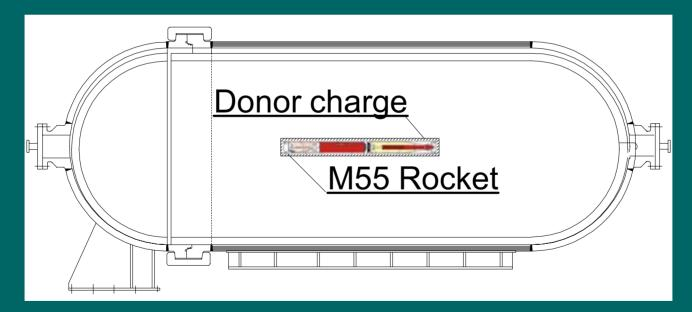
• Further test is planned





# Future plan

• We would like to continue on further tests to achieve STEL for off-gas, GPL for head space monitoring of fragments



## Image of destruction of M55 by DA VINCH



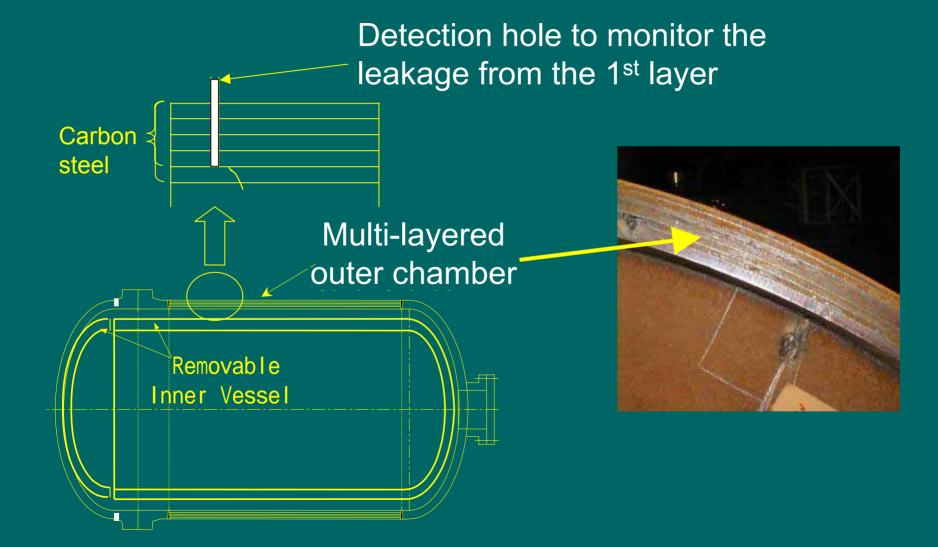
# Thank you for your attention






# Appendix

# Multi-layered Outer Chamber






# **Multi Detonation**



## For higher throughput Welding on site due to transportation limit,





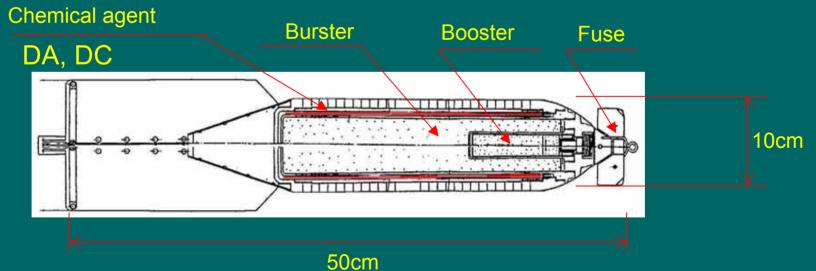


Assembly on site

### KOBELCO

# Munitions destroyed at KWDF





15kg Red Bomb (HE:1.3kg, CA:368 g)



# **DA VINCH in operation**



#### Destroying 15kg-red bombs



## Surrogates

#### Properties of heel (degradation products)

Project	Container	Composition	Characteristics	Environment	Destruction method
Lake Kussharo	shell (bomb)	T-As: 30 to 40 T-S: 1 to 2 Cl: 10 to 17 Fe: 10 to 40 C: 10 to 20	Asphalt-like or gum-like highly viscous material	Freshwater, Container: Low corrosion	NaOH, polar solvent, oxidizing agent
Samukawa	Glass bottle	polymerized Lewisite	Stone-like hard material	Sealed in glass bottle	incineration
Kanda	shell (bomb)	Fe, As, C, Cl, O	Asphalt-like or gum-like highly viscous material	Sea water, Container: highly corroded	detonation
China	shell	Fe, As, C	Asphalt-like or gum-like highly viscous material	Soil Container: Low corrosion	detonation
Detonation test	Mock shell (bomb)	Fe, As, C, Cl, O	Asphalt-like or gum-like highly viscous material		detonation



## (4)Sampling and analysis

	Components	Sampling	Analysis	Detamina- tion limit
	Oleic acid, CEES, Dicyanobenzene	Gas inside DAVINCH	GC-MS	0.1mg/m <sup>3</sup>
Gas	O <sub>2</sub> , N <sub>2</sub> , H <sub>2</sub> , CO	chamber was directly	GC-TCD	0.01~2%
HCI, NOx, etc.	HCI, NOx, etc.	sampled	Detector tube	0.2 ~ 4ppm
Wall sur- face	Oleic acid, Dicyanobenzene, CEES	<ul> <li>Wipe sampling by cloth dipped in acetone</li> <li>5 Square areas of 15cm x 15cm each on 4 segments (door, back and both sides) of inner surface of chamber (total 20 areas)</li> </ul>	GC-MS	0.03 ~ 0.15mg/m²
Solid residu	Oleic acid, CEES, Dicyanobenzene	Sample was taken from collected solid residues (all	GC-MS	0.1 ~ 1mg/kg
es	As	of solid residues were collected)	fluorescent X-ray	0.1mg/kg

# Arsenic treatment and its behavior of the DA and DC destruction process through DA VINCH detonation

Tsuyoshi IMAKITA<sup>1</sup>, Keiichi ISHIYAMA<sup>2</sup>, Kiyoshi Asahina<sup>2</sup> and Yutaka Inada<sup>2</sup> <sup>1</sup> Kobelco Research Institute,Inc., <sup>2</sup> KOBE STEEL, LTD.

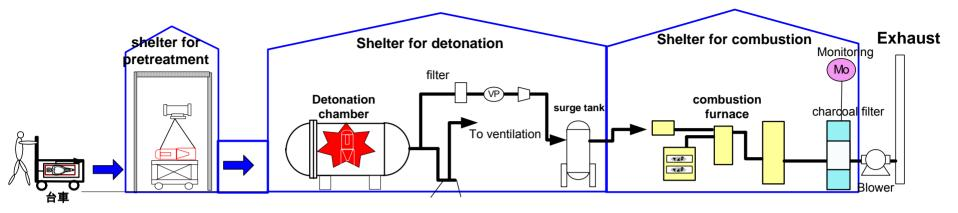
## Outline

➢ Japanese old ammunitions in the Kanda port were destructed by the controlled detonation process named 'DAVINCH<sup>\*1</sup>'.

➢Arsenic contained in the ammunitions was characterized from detonation to waste.

>It was found that arsenic was mostly remained in the detonation chamber and a few part was transferred to gas phase.

\*1 <u>D</u>etonation of <u>a</u>mmunition in <u>v</u>acuum <u>in</u>tegrated <u>ch</u>amber system **KOBELCO** 






## Process diagram

Kanda Chemical Weapon Destruction Facility

**KOBELCO** 

### Objectives of demilitarization Type: 15kg Red Bomb

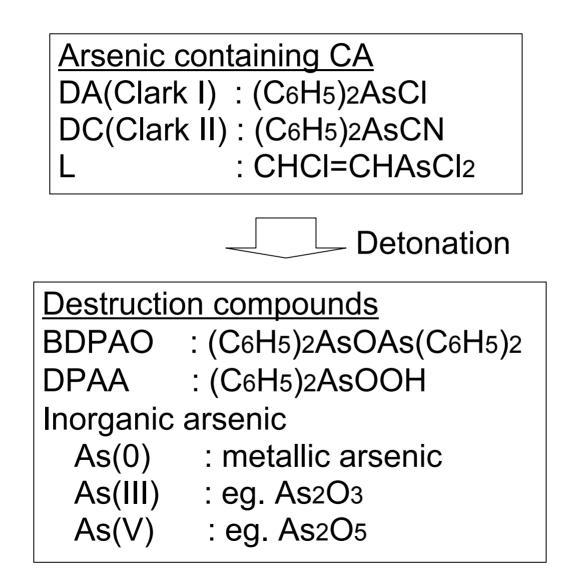


#### Photos of typical red bomb

Chemical Agent	Arsenic calculated
DC 368g	As 108g

**KOBELCO** 

## **Arsenic Deformation**



**KOBELCO** 

# Analysis of Arsenic and its related compounds for the demilitarization of red bomb

#### Analysis for Process control

Object of Sampling	Sampling Position	Target of Analysis	Method
Detonated gas in detonation chamber	Inside the Chamber	Residual DA, DC Decomposition compounds (BDPAO, DPAA)	GC-MS
Chamber		T-As in suspended dust	XRF
Dust on the fragments	Tray of fragment	Residual DA, DC Decomposition compounds (BDPAO, DPAA)	GC-MS
		T-As and Arsenic speciation	ICP-AES

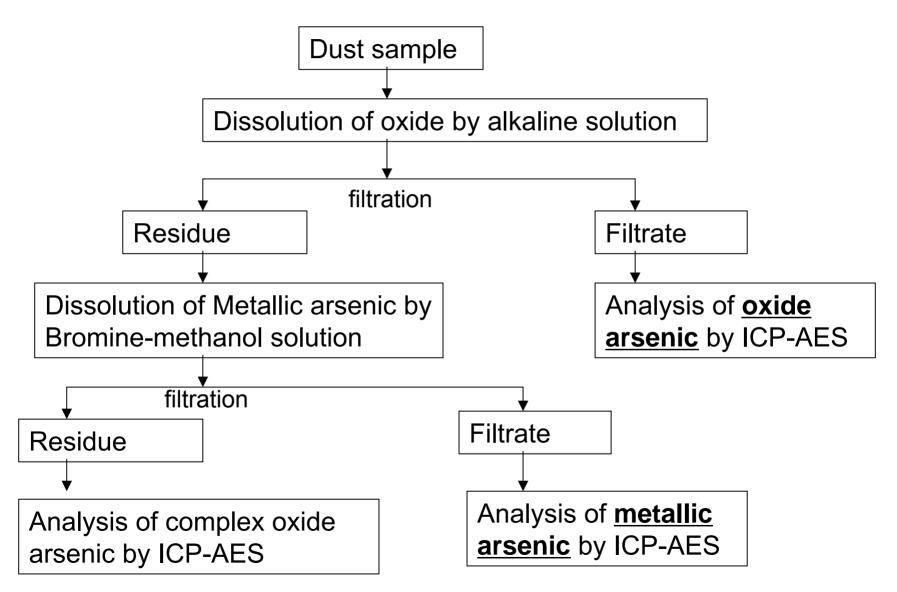
## Analysis of Arsenic and its related compounds for the demilitarization of red bomb Environmental Protection and waste management Analysis

Object of Sampling	Sampling Position	Target of Analysis	Method
Emission from the facility(process gas and ventilation gas)	Stack(near the exit after gathering of ventilation and process gas)	T-As	ICP-AES or Flameless AAS
Liquid waste	Liquid waste tank	DPAA	GC-MS

# Detection limits for Arsenic and its related compounds

Specimen	Target	Method	Detection limit
Chamber gas	DPAA	Solid sorbent extraction-GC-MS	0.05mg/m <sup>3</sup>
Air	T.As	ICP-AES or Flameless AAS (Off-site analysis)	0.001mg/m <sup>3</sup>
Liquid waste	DPAA	Solvent extraction-thiol- derivatization-GC-MS	0.01mg/L
Solid waste	DPAA	Solvent extraction-thiol- derivatization-GC-MS	0.1mg/kg

#### Arsenic Speciation Analysis of Dust sample



#### **Detonation process**




#### **Detonation Chamber**



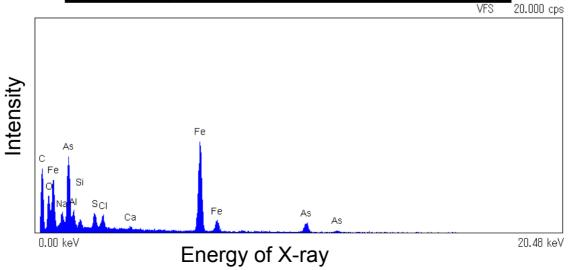
Inside of the chamber after detonation



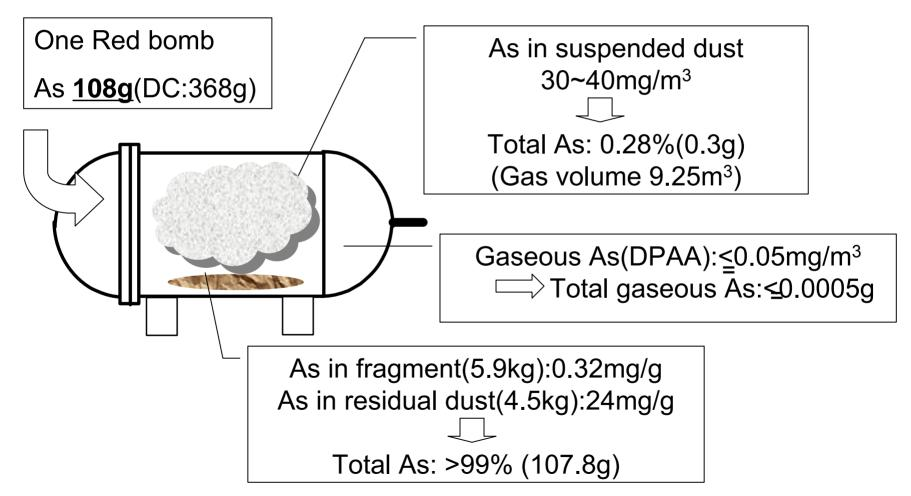
#### Collected dusts in detonated gas



Reflected electron image, X 3000



#### Typical Arsenic Distribution in Detonation Chamber



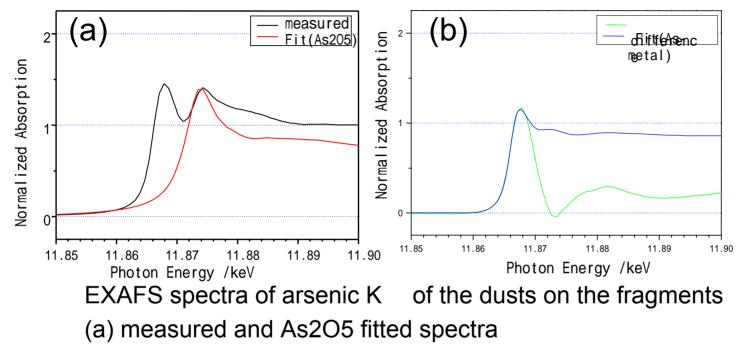
# Typical analytical results of arsenic of dusts of detonated red bomb

	unit	Speciation analysis			
Specimen		DPAA*1	Metallic As	As as Oxide	T.As* <sup>2</sup>
Dusts on frag- ments of red	Concn.(mg/g)	<0.0001	0.22	0.011	0.32
ammunitions	Ratio(%)	<0.1	70	3	-
Dusts in the cmhamber	Concn.(mg/g)	0.1	21	2.4	24
CITINATIDE	Ratio(%)	<0.1	88	10	-

\*1 DPAA means summation of DA, DC, BDPAO and DPAA

\*2 Alkali fusion dissolution-ICP-AES


# Speciation of Arsenic by EXAFS



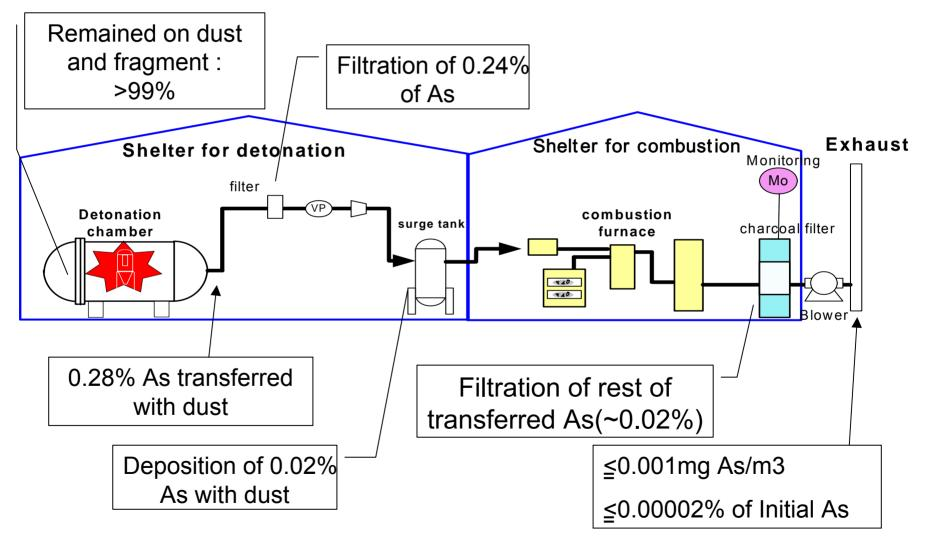
(b) residual spectra and metallic As fitted spectra

Specimen	Ratio of Metallic As(%)		
Specimen	Chemical analysis	EXAFS	
Dusts on fragments of red	70	52	
ammunitions	88	52	

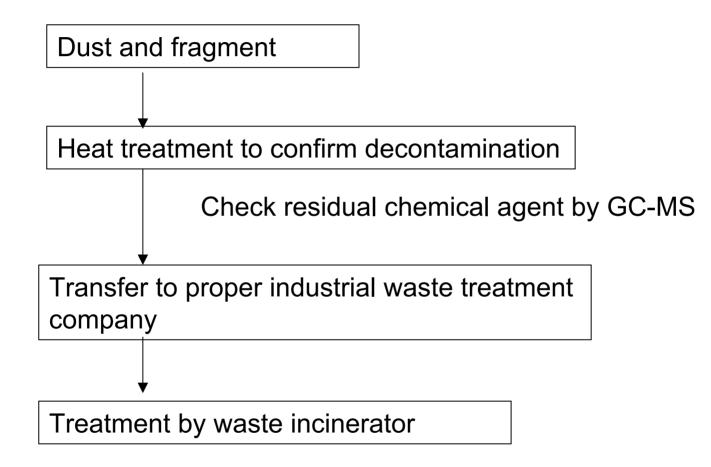
# EPMA analysis of arsenic on fragment



#### Arsenic behavior of system



#### Treatment of fragment and dust



# Summary

➤The arsenic behavior in the Kanda Port Project was studied.

➤As in the red bomb was transformed to inorganic compounds after detonation.

➢Almost all arsenic in the red bomb was remained in the detonation chamber and a few part around 0.3% was transferred to next plant with suspended air dust.

➢Arsenic transferred was filtrated at gas filter and the rest of arsenic transferred was filtrated at the final charcoal filtration system, then the arsenic concentration of exhaust gas was achieved under detection limit, 0.001mg/m<sup>3</sup>.

# Thank you for your attention

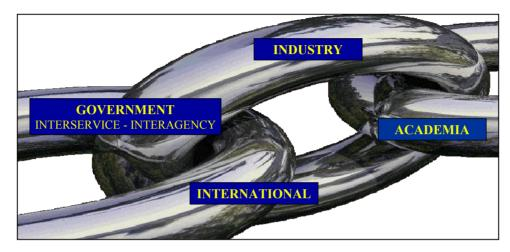


#### 3 May 2006 Briefing to the 14<sup>th</sup> Global Demil Symposium and Exhibition

James Q. Wheeler Chair, Munitions Demil/Disposal Subgroup Director, Defense Ammunition Center



# **JOCG Munition Demil/Disposal Subgroup**



Coordinate munitions demilitarization and disposal programs and activities to include the RDT&E/logistics interface on basic and applied demilitarization and disposal technology; demilitarization and disposal inventories and associated reporting and management; demilitarization and disposal plans and operations; and associated data and information exchanges; monitor and evaluate proposed changes to the Hazardous Waste Disposal Program. Investigate new demilitarization initiatives in advanced disassembly, removal, recovery and reuse, destruction and waste stream treatment.

## **Joint Ordnance Commander's Group**

#### **Principal Members**

- MG Jerome Johnson (Chairman) Commander, AFSC
- MajGen William D. Catto, USMC Commander, MARCORSYSCOM
- BG(P) Paul S. Izzo, USA Commander, Picatinny Arsenal, PEO Ammo
- RDML Archer M. Macy, Jr., USN DC for Warfare Systems Engineering
- MajGen Kevin J. Sullivan, USAF Commander, Ogden Air Logistics Center
- RADM Alan S. Thompson, USN Dir, Supply, Ordnance & Logistics Ops Div Deputy Chief of Naval Operations (Logistics)

#### **Invited Participants**

- BG P. David Gillett, Jr., USAF Director of Maintenance Office DCS for I&L
- CAPT Robin C. Husson, USN Deputy EDCA
- Mr. Anthony J. Melita Deputy Director, Land Warfare and Munitions Office USD (AT&L)
- COL John A. Merkwan, USA Commander, ARDEC
- Mr. Gary Motsek Deputy G3, AMC
- MG James H. Pillsbury, USA Commander, AMCOM
- BGen Martin Post, USMC HQ, USMC Asst. Dep. Commandant, Aviation
- Mr. James Q. Wheeler Director, DAC
- CAPT William Wright, USN Chairman, DDESB

# **Demil / Disposal Subgroup**

#### **Principal Members**

- Mr. James Q. Wheeler (Chair) Director, Defense Ammunition Center
- LTC Brian W. Raftery, USA Product Manager, for Demilitarization
- Mr. James Bracey Hill Air Force Base, 84<sup>th</sup> MUSG
- Mr. Dan Burch Naval Surface Warfare Center – Crane Division
- Mr. Jim Taylor MARCORSYSCOM, PM for Ammunition
- Mr. Jerry Lusk, USN Naval Operational Logistics Support Center

#### <u>Alternates</u>

- MAJ Christopher Duffy, USAF HQ USAF/ILEVQ
- Mr. Wayne Fender Air Force Liaison Office, Rock Island, IL
- Mr. Lou Ligeno US Army Joint Munitions Command
- LtCol Tom Noon, USAF HQ USAF/ILEVQ
- MAJ Steve Veale, USAF Liaison, JMC
- Michael James, USMC MARCORSYSCOM, PM for Ammunition

#### **Invited Participant**

Mr. Gary Radicic Office of the EDCA, Liaison to the JMC



## **Joint Demil/Disposal Efforts**



- DoD 5160.65M, Single Manager for Conventional Ammunition
  - Under revision to replace chapters (e.g., Chapter 13 Demil/Disposal) with Joint Conventional Ammunition Policies and Procedures (JCAPP 7 – Demil/Disposal).
    - ✓ Jun 05 1<sup>st</sup> rewrite as JCAPP 7
    - ✓ Sep 05 V17A and V17B (Generic and Specific)
    - ✓ Dec 05 Revs 18 and 19 with Responsibility Matrix
    - ✓ Jan 06 V20 without Service Responsibilities in Matrix
    - ✓ Apr 06 W1, W2 and W3
  - > Nine JCAPPs approved by JOCG Flag Officers on Jan 2006.
- Collaborations with PM Demil
  - Strategic Planning (PM Demil, Gibbs Lead)
  - Design for Demil IPT (ARDEC, Mescavage Lead)
  - Demil R&D IPT (DAC, Nortunen Lead)



## **Joint Demil/Disposal Efforts**



- MIDAS Initiatives:
  - > Technology Trees Support Service Demil Plans
  - OB/OD Permit Optimization Study
  - Demil Plans Working Group (Joint Service Regulation)
- Joint Demilitarization Technology Demonstrations
- Annual Subgroup Report
- ICAP Demil / NDIA Demil Section Meetings
- Demil Express Spring and Fall Editions
- Global Demilitarization Symposium and Exhibition
- Annual John L. Byrd, Jr. Award
- Demil User's Group Meetings



### **Joint Demil/Disposal Efforts**



"Demil Express" Newsletter - Spring 2006

- > New JMC Commander, BG James E. Rogers
- > Updated MIDAS Website Now Available

Tooling Verification Testing Conducted in Support of Combined Cryofracture/Plasma Demilitarization System Development

- MACS Identification of Chemicals of Concern
- Transition of the Stationary Contained Detonation Chamber
- Magnesium Recovery Technology Moves Closer To Fielding
- DAC Technology Directorate responds to support Eglin AFB
- Ammunition Demil Capability Gaps

El Dorado Engineering Completes Explosive Waste Incinerator In England

Editor: R. Nick Smith, DAC, 918.420.8139 nick.smith@dac.army.mil

# **Demil Symposium History**

1	Arlington VA	May 1993
2	Arlington VA	May 1994
3	St Louis MO	May 1995
4	Sparks NV	May 1996
5	Sparks NV	May 1997
6	Coeur d' Alene ID	May 1998
7	Tulsa OK	May 1999
8	Coeur d' Alene ID	May 2000
9	Sparks NV	May 2001
10	Lexington KY	May 2002
11	Sparks NV	May 2003
12	Dallas TX	May 2004
13	Reno NV	May 2005
14	Indianapolis IN	May 2006



# 14<sup>th</sup> GLOBAL DEMILITARIZATION SYMPOSIUM AND EXHIBITION 1-5 May 2005 The Westin, Indianapolis, IN Demil Tours of Crane AAA and NSWC Crane

2006







# JOHN L. BYRD, JR.

#### EXCELLENCE IN MUNITIONS DEMILITARIZATION CERTIFICATE 2006 Randal Burcham

JEROME JOHNSON Major General, US Army Field Support Command Chair, Joint Ordnance Commander's Group BARRY D. BATES Major General, U.S. Army (Ret) Vice President, Operations National Defense Industrial Association

# **Demil Users Group History**

- 1 Savanna IL
- 2 Davenport IA
- 3 Reno NV
- 4 McAlester OK
- 5 Bloomington IN
- 6 Pine Bluff AR
- 7 Huntsville AL
- 8 Parsippany NJ
- 9 Lexington KY
- 10 Albuquerque NM
- 11 San Diego CA
- 12 Atlanta GA
- 13 Harrisburg PA
- 14 Bettendorf IA
- 15 Las Vegas NV

Jan 1994 **Jul 1994** Jan 1995 **Oct 1995 Oct 1996 Oct 1997 Oct 1998 Oct 1999 Oct 2000 Oct 2001 Oct 2002 Oct 2003 Oct 2004** Nov 2005 **Oct 2004** 

WADF/HWAD tour MCAAP tour CAAA/NSWC tour **PBA** tour **Redstone tour ARDEC** tour **BGAD** tour Sandia NL tour Gen Atomics tour **ANMC** tour LEMC tour

29 Palms tour



15<sup>th</sup> Annual Demil Users Group Meeting 17-19 October 2006 Riviera or Monte Carlo Las Vegas, NV Focus: Demil and Scrap Certification

#### https://www6.osc.army.mil/jg/jdmenu.asp



AA - anti-aircraft

AL&T - Acquisition, Logistics and Technology

AAP - Army ammunition plant

ACA - Anniston Chemical Activity

ACALA - Armament and Chemical Acquisition and Logistics Activity

ACAP - Army Career Alumni Program

ACC - Air Combat Command

ACCMO - Ammunition Civilian Career Management Office

AD – Ammunition Depot

ADD - Agency for Defense Development

ADPA - American Defense Preparedness Association (now NDIA)

AEC - U.S. Army Environmental Center

AEDA - Ammunition Explosive and Dangerous Articles

AEMA - Alabama Emergency Management Agency

AET – Advanced Environmental Technology

AETS - Advanced Environmental Technical Services

AFB - Air Force Base

AFCOMAC – U.S. Air Force Combat Ammunition Center

AFMC - Air Force Materiel Command

AFRL - Air Force Research Laboratory

AFSC - Air Force Safety Center

AKM - Army Knowledge Management

AKO - Army Knowledge On-line

ALAAP - Alabama Army Ammunition Plant

AMC - U.S. Army Materiel Command/Air Mobility Command

AMCCOM - U.S. Army Armament, Munitions and Chemical Command - (now IOC)

AMCOM - U.S. Army Aviation and Missile Command

AMCP - Ammunition Management Career Program

AMCPO - Ammunition Management Career Program Office

ANAD - Anniston Army Depot

ANAD-FD - Anniston Army Depot Fire Department

ANCA - Anniston Chemical Activity

ANCDF - Anniston Chemical Agent Disposal Facility

ANG - Air National Guard

ANL - Argonne National Laboratory

ANMC - Anniston Munitions Center

AO - action officer

AOC - Army Operations Center

AOCI - accredited off-campus instructor/instruction

AOT - Applied Ordnance Technology

AP – anti-personnel/ammonium perchlorate/armor piercing

APE - Ammunition Peculiar Equipment

APEMIS - Ammunition Peculiar Equipment Management Information System

**APEOPS - Ammunition Peculiar Equipment Operations** 

APG - Aberdeen Proving Ground

APGSA - Aberdeen Proving Ground Support Activity

API - Armor Piercing Incendiary

APL - anti-personnel landmine

APPOC - Army Power Projection Operations Center

**APS - Ammunition Prepositioned Stocks** 

AQE - Ammunition Quality Evaluation - (now AQS)

AQS - Ammunition Quality Systems

ARA – Applied Research Associates

ARAR - Applicable or Relevant and Appropriate Requirement

ARCENT - U.S. Army Central

ARDEC - U.S. Army Armament Research, Development and Engineering Center

ARL - U.S. Army Research Laboratory

ARL-ALC - U.S. Army Research Laboratory - Adelphi Laboratory Complex

ARMS - armament retooling and manufacturing support

ARNG - Army National Guard

ARNGRC - Army National Guard Readiness Center

ARPA - Advanced Research Projects Agency

ARPRINT - Army Program for Individual Training

ARPS - ASMIS Retrieval and Processing System

ARS – Automatic Requisitioning System

ARSR - Air Route Surveillance Radar

ARSTAF - Army Staff

ARTASK - U.S. Army Training and Security Kuwait

ARTS - Automated Reports of Discrepancy Tracking System

ASA - Assistant Secretary of the Army

ASAD – Army Safety Augmentation Detachment

ASAIE - Office of Assistant Secretary of the Army for Installations and Environment

ASAP - Army Strategic Action Plan/as soon as possible

ASB - Army Science Board

ASC – Army Support Command (in Korea)

ASD - Assistant Secretary of Defense

ASE - Ammunition Support Equipment

ASF – Army Stock Fund/Army Surveillance Facility

ASI - Advanced Sciences, Inc.

ASIM - Ammunition School Intern Manager

ASIS - Ammunition Surveillance Information System

ASIT - Ammunition Storage Information Team

ASME - American Society of Mechanical Engineers

ASMIS - Army Safety Management Information Systems

ASMP - Army Strategic Mobility Program

ASP - ammunition supply point

ASQ - American Society for Quality

ASQAP - Ammunition Surveillance/Quality Assurance Plan

ASR - Archives Search Report

ASRP - Ammunition Stockpile Reliability Program

ASRS - Air Surveillance Radar Site

AST - Ammunition Support Team

ASTMIS - Army Science and Technology Management Information System ASW - ammunition surveillance workshop ATAAPS - Automated Time Attendance and Production System ATACMS - Army Tactical Missile System ATACS - Automated Tactical Ammunition Classification System ATAMS - Automated Training Ammunition Management System ATC - U.S. Army Aberdeen Test Center ATCOM - U.S. Army Aviation and Troop Command ATEC - Army Test and Evaluation Command ATF – Armament Technology Facility ATGM - anti-tank guided missile ATK – Alliant Techsystems ATKPG - Alliant Techsystems Proving Ground ATM - Anti-Tactical Missile/Automated Teller Machine ATRRS - Army Training Requirements and Resources System AUES – American University Experimental Station AUR - All-Up-Round AUSA - Association of the United States Army AVCRAD - Aviation Classification and Repair Activity Depot AWCF - Army Working Capital Fund AWMA - Air and Waste Management Association AWPA - American Wood Preservers' Association AWPS - Army Workload and Performance System AWR - Army War Reserve AWRSPTCMD - Army War Reserve Support Command AWS - Air Warning System/alternative work schedule BA - biological assessment BAA - Broad Agency Announcement **BAAAP** - Badger Army Ammunition Plant **BAAF** - Briggs Army Airfield BAH - Booz Allen and Hamilton **BASEOPS** – Base Operations BAT - Brilliant Anti-Armor Technology BATF - Bureau of Alcohol, Tobacco, and Firearms BATS - Ballistic Aerial Target System BBS - bulletin board system **BBTS** - Big Black Test Site BCT - BRAC Cleanup Team BCU - Battery Coolant Units BD - base detonating

BDM - Bunker Defeating Munitions

BDO - Battledress Overgarment

BEC - Base Environmental Coordinator

BED - Battlefield Environment Directorate

BER - Budget Execution Review

BES - budget estimate submission **BET - Building Effective Teams** BG - Brigadier General BGAD - Blue Grass Army Depot BGCA - Blue Grass Chemical Activity BGR - Bombing and Gunnery Range BHAD - Black Hills Army Depot BIP - blow-in-place BL - basic load BLAHA - basic load ammunition holding area BLASA - basic load ammunition storage area BLM - Bureau of Land Management BLU - bomb load unit BMO - Business Management Officer BMDO - Ballistic Missile Defense Organization BOD – Board of Directors BOE - Bureau of Explosives BOI - basis of issue/Board of Investigation BOM - Bureau of Mines **BOS** - Battlefield Operating Systems **BPFTF** - Blossom Point Field Test Facility **BPI - Business Process Improvement BPM** - Business Process Model **BPRF** – Blossom Point Research Facility **BPRR - Budget and Program Resources Review** bps - bytes per second BPTA - Baywood Park Training Area BO - best qualified BRAC - Base Realignment and Closure BRDEC - U.S. Army Belvoir Research, Development and Engineering Center **BTC** - Base Transition Coordinators BULLET - Brilliant Life-Cycle Logistical Evaluation Technology BWM - biological warfare materiel BXA – Bureau of Export Administration CA - competent authority CAA - competent authority approval/classification competent authority CAAA - Crane Army Ammunition Activity CAB - current awareness bibliography CABS - cockpit airbag system CAD - cartridge actuated device/conventional ammunition demilitarization CAD/CAE - computer-aided design/computer-aided engineering CADD - computer-aided design and drafting CADS - Containerized Ammunition Distribution System CAI - Controlled Air Incinerator

CAIG - Centralized Accident Investigation, Ground

CAIMS - Conventional Ammunition Information Management System

CAIRA - Chemical Accident and Incident Response and Assistance

CAIS - chemical agent ID set

CAL - College of Army Leadership

CALL - Center for Army Lessons Learned/Combined Automated Lessons Learned

CALS - Committee for Ammunition Logistics Support

CAM - chemical agent monitor

CAMA - California/Arizona Maneuver Area

CAMDEG - Containerized Ammunition Missile Distribution Executive Group

CAMDS - Chemical Agent Munitions Disposal System

CAMIN - Chemical Accountability Management Information Network

CAMO - Conventional Ammunition Management Office

CAMP - Council on America's Military Past

CAP – Corrective Action Plan

CAPEX – Capabilities Exercise

CAPR - Capability Request

CAPT - Captain (Navy)

CAPULDI - Conventional Ammunition Packaging and Unit Load Data Index

CARC - chemical agent resistance coating

CARP - Computerized Ammunition Readiness Predictor

CART - Conventional Ammunition Radiation Training

CAS - Combat Ammunition System

CASARM - Chemical Agent Standard Analytical Reference Material

CASCOM - U.S. Army Combined Arms Support Command

CASHPAC - Chemical Agent Safety and Health Policy Action Committee

CASME - Chemical Agent Safety Management Evaluation

CASY - Chemical Agent Storage Yard

CATF - Combined Arms Training Center

CATM - Captive Air Training Missile

CAWCF - Conventional Ammunition Working Capital Fund

CB - chemical/biological

CBDCOM - U.S. Army Chemical and Biological Defense Command - (now SCBCOM)

CBA - Cost Benefit Analysis

CBI - Clean Burning Igniter

CBIRF - chemical biological initial response force

CBQRF - chemical, biological Quick Response Force

CBT - computer-based training

CBU - cluster bomb unit

CC - condition code

CCAD - Corpus Christi Army Depot

CCB – Configuration Control board

CCC - Command, Control, Communications

CCCB - Corporate Configuration Control Board

CCL - combat configured load

CCPAT - Chemical Container Process Action Team

CCPM - command career program manager

CCR - certificate of compelling reasons

CCS – Chemical Compliance Systems

CCSS - Commodity Command Standard System

CCTV - closed circuit television

CCU - Canard Control Unit

CD – Closed Disposal

CDA - Catalog Data Activity/Central Design Activity

CDC – contained detonation chamber

CDF – Chemical Agent Disposal Facilities

CDi - interactive compact disk

CDIP - Combined Defense Improvement Program

CDR - commander

CDRA - Chemical Demil Research Agency

CD-ROM - Compact Disk - Read Only Memory

CDRS - Container Design Retrieval System

CDT - Closed Disposal Technology

CDTF - Chemical Demilitarization Training Facility

CE - conditioned exemption

CEA – Civilian Executive Assistant

CEB – Combat Equipment Battalion

CEB-AF - U.S. Army Combat Equipment Base - Afloat

CECOM - U.S. Army Communications-Electronics Command

CEE - Civilian Employment Estimate

CEHNC-OE-CX - U.S. Army Engineering and Support Center, Huntsville, Ordance and Explosives Center for Expertise

Explosives Center for Expertise

CEIBO - Chemical Equipment for Industrial Base Operations

CELDi – Center for Engineering Logistics and Distribution

CELMS - Corps of Engineers, Lower Mississippi Valley - St. Louis Division

**CEM - Continuous Emissions Monitoring** 

CENCR - Corps of Engineers, North Central Region

CENTCOM - Central Command

CEO - Career Enhancement Opportunity

CERCLA - Comprehensive Environmental Response, Compensation, and Liability Act

CERL - Construction Engineering Research Laboratory

CERT - Cost Effectiveness Risk Tool

CESWA - Corps of Engineers, Southwest Area

CFC – chlorofluorocarbons/Combined Federal Campaign

CFD - Container Fleet Division

CFE - Conventional Forces Europe

CFM - CONUS freight management

CFR - Code of Federal Regulations

CFTF - climatic firing testing facility

CG - Commanding General/compatibility group

CHA - Container Handling Area

CHAAP – Cornhusker Army Ammunition Plant

CHEMSURETYPAC - Chemical Surety Policy Action Committee

CHP - chemical hazard prediction CHP-DM - Chemical Hazard Prediction for Decision Makers CHU - Container Handling Unit CID - component identification/Criminal Investigation Division **CIM - Corporate Information Management** CINCPAC - Commander in Chief, Pacific CINCUSAREUR - Commander-in-Chief, U.S. Army, Europe CIO - Container Integration Office/Corporate Information Officer CiPPS - Civilian Integration into the Army Personnel Proponent System **CIR - Chemical Investigation Report** CIRS - Command Integrated Resource Submit CLDP - Civilian Leader Development Program **CLEVER - Closed Loop Energetics with VOC Emission Reduction CLRP** - Command Logistics Review Program CLRT - Command Logistics Review Team CLRTX - Command Logistics Review Team - Expanded CLT - Container Load Trailer CLUB – Configured Load Unit Building CMDA - U.S. Army Chemical Materiel Destruction Agency CMSgt - Chief Master Sergeant CMSL - Chemical Materials Screening Laboratory CMT - Configuration Management Team **CNO - Chief**, Naval Operations CNSDP - Chemical Non-Stockpile Disposal Program CO - contracting officer CO2 – Consideration of Others COE - Certificate of Equivalency/chief of engineers **COF** - Civilian Objective Force COFC - container-on-flatcar CofS - Chief of Staff COL - Colonel **COMM** - Department of Commerce COMNAVFORKOREA - Naval Force Commanders, Korea **CONEX** - container express CONUS – Continental United States **CONWEP** - Conventional Weapons Effects Program COOP - Continuity of Operations Plan **COR** - Contracting Officer Representative COREDOC - core documents COSATI - Committee on Scientific and Technical Information COSCOM – corps support command **COSIN** - Control Staff Instruction COTP - Captain of the Port

CP - career program/concrete piercing

CPAC - Civilian Personnel Advisory Center

CPD - Competitive Professional Development

CPIA - Chemical Propulsion Information Agency

CPM - career program manager

CPMS XXI - Civilian Personnel Management System XXI

CPO – chief petty officer/Civilian Personnel Office

CPOS - civilian personnel occupational standards

CPP - Civilian Personnel Pay

CPPC – Career Program Policy Committee

CPRP - Chemical Personnel Reliability Program

CPSC - Consumer Products Safety Commission

CPT - Captain (Army/Air Force)

CPU - central processing unit/Chemical Protective Undergarment

CQE - Certified Quality Engineers

CRA - Continuing Resolution Authority

CRC – CONUS Replacement Center

CRDA - Cooperative R&D Agreement

CREST - Career-Related Experience in Science & Technology

CROP - Container Roll In/Roll Out Platform

CRRC - Construction Requirements Review Committee

CRTC – Cold Regions Test Center

CS – cone stabilized/Combustion Subcommittee

CSA - Chief of Staff, U.S. Army/Corps Storage Area

CSC - Convention for Safe Container/Computer Sciences Corporation

CSDP - Chemical Stockpile Demilitarization Program/Chemical Stockpile

Disposal Program/Command Supply Discipline Program

CSDS - Chemical Stockpile Demilitarization System

CSEPP - Chemical Stockpile Emergency Preparedness Program

CSI - Chemical Surety Inspection

CSM - chemical surety materiel/Command Sergeant Major

CSP - cleanup site plan

CSRFCERP - Chemical Service Response Force Commander's Emergency Response Plan

CSS - Coastal Systems Station/Constant Surveillance Service/chemical site

submission/chemical safety submission

CTC - Chemical Treaty Compliance

CTED - Civilian Training, Education, and Development

CTT - Closed, Transferring, and Transferred

CTX - Center for Technical Exchange

CVRC - Center for Verification Research

CW - chemical weapons

CWC - chemical weapons convention

CWDMUG - Chemical Weapons Data Management Users Group

CWI - Certified Welder's Inspection

CWM - chemical warfare materials

CWO - Chief Warrant Officer

CWP - contaminated waste processor

CWPLU - contaminated waste processor large unit

DA – Department of the Army

DAC - U.S. Army Defense Ammunition Center

DAAMS – Depot Area Air Monitoring System

DACSC – Department of the Army Chemical Agent Safety Council

DAESC - Department of the Army Explosives Safety Council

DAF – Department of the Air Force

DAIG - Department of the Army Inspector General

DAIMBO - DA Installation Management BRAC Office

DAITM - Department of the Army Investigation Team for Malfunctions

DALA - see AMMOLOG

DALP - Digital Ammunition Photo Library

DAM - Demolition Attack Munition

DAO – Directorate for Ammunition Operations/Division Ammunition Officer

DAPC - Defense Ammunition Packaging Council

DAPS - Defense Automated Printing Service

DARSE - Department of the Army Relocation Services for Employees

DAS - Director of the Army Staff

DASA(ESOH) - Deputy Assistant Secretary of the Army (Environment, Safety and Occupational Health)

DASAF - Director of Army Safety

DAU – Defense Acquisition University

DAVIS - Defense Automated Visual Information System

DBA - delivery by appointment

DBE - dry bay extinguisher

DBMS - Data Base Management Systems

DBOF - Defense Business Operating Fund

DCAS - Defense Contracting Administrative Services

DCD - Deseret Chemical Depot

DCG - Deputy Commanding General

DCGPR - Deputy Commanding General for Procurement and Readiness

DCG(T) - Deputy Commanding General – Technologies

DCI – Donovan Commercial Industries

DCMAO - Defense Contract Management Area Office/Defense Contract Management Area Operations

DCMC - Defense Contract Management Command

DCO – deputy commanding officer/Dial Central Office

DCPS - Defense Civilian Pay System

DCSCBM - Deputy Chief of Staff for Chemical and Biological Matters

DCS for Ammo - Deputy Chief of Staff for Ammunition

DCS, G4 - Deputy Chief of Staff, G4

DCSOPS - Deputy Chief of Staff for Operations and Plans

DCSPER - Deputy Chief of Staff for Personnel

DCSPIM - Deputy Chief of Staff for Personnel and Installation Management

DCSRDE - Deputy Chief of Staff for Research, Development and Engineering

DCSRM - Deputy Chief of Staff for Resource Management

DCT - Demilitarization Contracting Team

DCX - Direction and Control Exercise DC-X - Delta Clipper Experimental DD – Decision Documents DDA – Designated Disposition Authority DDC - Defense Distribution Center DDESB - Department of Defense Explosives Safety Board DDESTSG - Department of Defense Explosives Safety Testing Steering Group DDN - Defense Data Network DE - Designer's Edge DEA - Data Exchange Agreement/Drug Enforcement Administration DECM - Directorate of Environmental Complaints and Management DEEWIN - Defense Environmental Explosives Waste Information Network **DEFAC** - Demilitarization Facility DEH - Directorate of Engineering and Housing DENIX - Defense Environmental Network and Information Exchange DEPMED - deployable medical **DERP** - Defense Environmental Restoration Program DERTF - Defense Environmental Restoration Task Force **DES** - Department of Emergency Services DESCIM - Defense Environmental Security Corporate Information Management DESCOM - U.S. Army Depot System Command DESMS - Defense Explosives Safety Management System DESOH - Deputy for Environmental Safety and Occupational Health DFAS - Defense Finance & Accounting Services DFD - Design for Demil DFS - deactivation furnace system DGIS - DOD Gateway Information System DIA - Defense Intelligence Agency DID - data item description DIRT – Depot Incident Response Team **DISA - Defense Information Systems Agency** DISUM – Defense Information Summary DL - Distance Learning DLA - Defense Logistics Agency DLAMP - Defense Leadership and Management Program DLAPS - Defense Logistics Agency Publishing System DLIS - Defense Logistics Information Service/ Defense Logistics Information System **DLN - Defense Libraries Network** DLSC - Defense Logistics System Center DLSIE - Defense Logistics Studies Information Exchange DMA – Director for Munitions and Armaments DMATS - Defense Metropolitan Area Telephone Service DMC - Defense Mega Center/Defense Movement Coordinators **DMIS - Defense Mapping Information Service** DMSMS - Diminishing Manufacturing Sources and Material Shortages DMSO - Defense Modeling and Simulation Office

DMVT - DAC Munitions Virtual Tool

DMWR - depot maintenance work requirements

DN - Department of the Navy

DNA - Defense Nuclear Agency

DNRP - Defense National Relocation Program

DNT - dinitrotoluene

DOC - Department of Corrections

DOD - Department of Defense (Army uses all caps; Department of Defense & other Services use DoD)

DODAC - Department of Defense Ammunition Code

DODCS - DOD Constant Surveillance

DODESTSG - DOD Explosives Safety Testing Steering Group

DODI – Department of Defense Instruction

DODIC - Department of Defense identification code

DODIG - Department of Defense Inspector General

DODSASP - DOD Small Arms Serialization Program

DOE - Department of Energy

DOI - Department of the Interior

DOIM - Director of Information Management

DOJ - Department of Justice

DOL – Director for Logistics

DON - Department Of the Navy

DOS - Disk Operating System

DOT - Demil Operations Team/Department of Transportation

DOTSI – Department of Transportation Safety Institute

DPG - Dugway Proving Ground

DPICM – Dual Purpose Improved Conventional Munitions

DPMS - Demil Planning and Management System

DPR - Defense Performance Review

DPS – Defense Printing Service (now DAPS)

DPVR - Door Post Vertical Retainers

DPW - Department of Public Works

DRB - Division Ready Brigade

DRC - Dynamics Research Corporation

DRD IPT- Demil Research and Development Integrated Processing Team

DRID #20 – Defense Reform Initiative Directive 20

DRMO - Defense Reutilization and Marketing Office

DRMS - Defense Reutilization and Marketing Services

DROLS - Defense RDT&E On-line System

DSACS - Defense Standard Ammunition Computer Subsystem

DSB - Defense Science Board

DSN – Defense Switch Network

DSR - depot surveillance record

DSREDS - Digital Storage and Retrieval Engineering Data System

DSWA - Defense Special Weapons Agency

DTC - Desert Training Center/U.S. Army Developmental Test Command (formerly

TECOM)

DTF - Duck Target Facility

DTIC - Defense Technical Information Center/Defense Technologies and Industrial Cooperative Committee

DTMR - Defense Traffic Management Regulation

DTR - Defense Transportation Regulation

DTS - Defense Transportation System

DTTS - Defense Transportation Tracking System

DTV - Desktop Video

DU - Depleted Uranium

DUSD(ES) - Deputy Under Secretary of Defense (Environmental Security)

DZHC - Day Zimmermann Hawthorne Corporation

E-FAPP – Enhanced – Field Artillery Projectile Pallet

EA – Edgewood Area/Environmental Assessment

EA-CTC - Executive Agent for Chemical Treaties Compliance

EAGLE - Employees' Access to Gainful and Lasting Endeavors

EAT - External Aerial Transport

EBS - Environmental Baseline Survey

EC - Executive Committee

ECA - Edgewood Chemical Activity

ECAB - electronic current awareness bibliography

ECAP - Environmental Considerations for Ammunition Personnel

ECM - earth-covered magazine

ECP - engineering change proposal

ECR - Executive Country Review

ECS - Electronic Communications Systems

ECWCS - extended cold weather clothing system

EDCA - Executive Director for Conventional Ammunition

EDCARS - Engineering Data Computer Assisted Repository System

EDES - Executive Director for Explosives Safety

EDIO - Executive Director for Industrial Operations

EDMS - Engineering Drawings Management System

EDR - Event Data Recorder

EDS – Emergency Destruction System/Explosives Destruction System

EDRE - Emergency Deployment Readiness Exercise

EE/CA - Engineering Evaluation/Cost Analysis

EED - electro-explosive devices

EEO - Equal Employment Opportunity

EFI - Exploding Foil Initiator

EFOGM - Enhanced Fiber Optic Guided Missile

EFT – Electronic Fund Transfer

EGDW - Engineering Graphic Display Workstation

EGW - Engineering Graphics Workstations

EIC - Electronic Imaging Centers

EIS - Enterprise Information System/Environmental Impact Statement

EIT - Emerging Information Technology

EITM - Environmental Information Technology Management

ELDP - Executive Leader Development Program

EM - electromagnetic

EMA - Emergency Management Agency

E-Mail - electronic mail

EMC - Energetic Materials Center/Energetic Materials Conference

EMI - Emergency Management Institute/Ernst Mach Institute

EMIC - Electronic Multimedia Imaging Center

EMIS - Emergency Management Information System

EMR - electromagnetic radiations

EMRTC - Energetic Materials Research and Testing Center

EMT - Emergency Medical Technician

EMWOG - Executive Management Working Group

EO - ethylene oxide/executive order

EOC - Emergency Operations Center

EOD - explosives ordnance disposal

EOM - Expendable Ordnance Management

EOMMAC - Excess and Obsolete Munitions Management Advisory Committee

EOR - Element of Resource

EOSC – Eastern Oklahoma State College

EP – Engineer Pamphlet

EPA - U.S. Environmental Protection Agency

EPC - Environmental Performance Cooperative

EPCA - Environmental Protective Cover Assemblies

EPCRA - Emergency Planning and Community Right-to-know Act

EPF - Enhanced Palletized Flatrack

EPLARS – Enhanced Precision Location Reporting System

EPM - Energetics Processing Module

EPP – Enhanced Producibility Program

EPRI - Energy Producers Research Institute

EPSS - Electronic Performance Support Systems

EQA - Engineer Qualification Area

EQCC - Environmental Quality Control Committee

ERA - Enhanced Researcher Access

ERASDAC - Explosion Risk and Structural Damage Assessment Code

ERDEC - U.S. Army Edgewood Research, Development and Engineering Center

ERGM – Extended Range Guided Munitions

ES - exposed site/extended range

ESAV - Explosives Safety Assistance Visit

ESB – Explosives Safety Bulletin

ESC - Executive Steering Committee

ESD - electrostatic discharge

ESI - expanded site inspection/explosives safety inspection

ESIDB - Explosives Safety Information Data Base

ESIMS - Explosives Safety Information Management System

ESMAM - Explosives Safety Mishap Analysis Module

ESMB - Explosive Standoff Minefield Breaching/Explosives Safety Management Board

ESMDB - Explosives Safety Mishap Data Base

ESMS – Explosives Safety Management System

ESPM - Explosives Safety Policy Memorandum - (now ESSM)

ESS - explosives safety standards/explosives safety submission/Explosives Safety Siting

ESSM - Explosives Safety Standards Memorandums

ESSOLANT - Atlantic Explosives Safety Support Office

ESTC - Explosives Storage and Transport Committee

ESTCP - Environmental Security Technology Certification Program

ESTMS – Explosives Safety Technical Manual System

ETO - Exercise Training Officer

ETOS - Electronic Travel Order System

EUSA - Eighth U.S. Army

EWI - explosive waste incinerator

EXPLAN - exercise plan

FAA - Federal Aviation Administration/Functional Area Assessment

FAASV - Field Artillery Ammunition Supply Vehicle

FAD – Force/Activity Designator/Funding Authorization Document

FAE - fuel air explosive

FAPP - Field Artillery Projectile Pallet

FARP - forward area rearm/refuel point

FARV - Future Armored Resupply Vehicle

FASCAM - family of scatterable mines

FASP – field ammunition supply point

FAT - First Article Test

FC - functional chief

FCC - Federal Communications Commission

FCCB - Functional Configuration Control Board

FCDNA - Field Command, Defense Nuclear Agency

FCP - Field Command Post

FCR/MCPM - Functional Chief Representatives and Major Army Command

Career Program Managers

FCTCLANT - Fleet Command Training Center, Atlanta

FCU - Fragmentation Containment Unit

FDDI - fiber distributed data interface

FEA - Finite Element Analysis/functional economic analysis

FEDLINK - Federal Library and Information Network

FEDLOG - Federal Logistics Data on Compact Disk

FEMA - Federal Emergency Management Agency

FEMIS - Federal Emergency Management Information System

FESWG - Fuze Engineering Standardization Working Group

FFCA - Federal Facility Compliance Act

FHC - final hazard classification

FLICC - Federal Library and Information Center Committee

FLIS - Federal Logistics Information System

FLOW – Focused Logistics Wargame

FMS – Foreign Military Sales

FMTV - Family of Medium Tactical Vehicles

FOIA - Freedom of Information Act

FONSI - Finding of No Significant Impact

FORSCOM - Forces Command

FOST - Finding of Suitability to Transfer

FPUI - First Production Unit Inspection

FRA - Federal Railways Administration/Former Raritan Arsenal

FRC - Federal Records Center

FRTP - Final Range Transfer Plan

FRTR – Final Range Transfer Report

FSAC - Fire Support Armament Center

FSC - Federal supply classification/Functional Standing Committee/U.S. Army Field Support Command (PROV)

FSD - fragmentation suppression device

FSHC – Federal Safety and Health Conference

FSS – Field Storage Site/Federal Supply Schedule/Federal Supply Service/

Fragmentation Suppression Shields

FSX - full-scale exercise

FSU - Former Soviet Union

FTIR - Fourier transform infrared

FTOS - Flight Termination Ordnance System

FTP - file transfer protocol

FUDS - formerly used defense sites

FWDA - Fort Wingate Depot Activity

FWDC - Foster Wheeler Development Corporation

GAC-FBR - Granulated Activated Carbon-Fluidized Bed Reactor

GACIAC – Guidance and Control Information Analysis Center

G&C - guidance and control

GAO - General Accounting Office

GASP - grazing angle strain polarimeter

GAT - Government Acceptance Test

GBI – Ground Base Interceptor

GBL - Government Bill of Lading

GC99 – golden cargo 99

GC00 – golden cargo 00

gc/ms - gas chromatograph/mass spectrometer

GCS - guidance and control sections

GCSS – ground combat and support systems

GDOS – General Dynamics Ordnance Systems

GDW - Graphic Display Workstation

GEM – Green Energetic Materials

GES - Global Environmental Solutions, Inc.

GGG - gas grain generator

GIS - Geographic Information System

GMLR - Guided Missile and Large Rocket

GO - General Officer

GP - general purpose/gun position

GPO – Government Printing Office

GPS - Global Positioning System

GRASS - Geographical Resources Analysis Support System

GSA - General Services Administration

GST - Gulf Strike Team

GTA - Graphic Training Aid

GTN - Global Transportation Network

GTS - Global Transportation System

GUI - Graphical User Interface

G/VLLD - Ground/Vehicular Laser Locator Designator

HAAF - Hunter Army Airfield

H&H - Handy & Harman

HAP - Hazardous Air Pollutants/housing assistance program

HARM - High-Speed Antiradiation Missile

HAS - Headquarters Application System

HAZMAT - hazardous materiels/hazardous materials (49CFR)

HAZWOPER - Hazardous Waste Operations and Emergency Response

HBCU - Historically Black Colleges and Universities

HC - hazard classification/hexachloroethane

HCP - hot cargo pad

HCSDS - hazardous component safety data statement

HD - Hazard Division

HDD - hazardous devices division

HDOGIS - Humanitarian Demining Operations Geographic Information System

HEARTS - Honesty, Ethics, Accountability, Respect, Trust, and Support

HEDP – High Explosive Dual Purpose

HEMAT - Heavy Expanded Mobility Ammunition Trailer

HEMTT - Heavy Expanded Mobility Tactical Truck

HERO - hazards of electromagnetic radiation to ordnance

HETT - Heavy Equipment Transport Trailer

HEW - high explosives weight

HHG – Household Goods

HGD - hot gas decontamination

HIMARS - High Mobility Artillery Rocket System

HMCC - Hazardous Materiel Control Center

HMDS - Hazardous Material Data Sheets

HMIS - Hazardous Materiel Information System

HMMWV - High Mobility Multipurpose Wheeled Vehicle

HMT - High Mobility Trailer

HO - handout

HPE - Hispanic Professional Engineers

HPLC - high performance liquid chromatography

HPM - High-Performance Magazine

HQ – headquarters/highly qualified

HRS - Historical Records Searches

HRSG - Human Resource Subgroup

HSAAP - Holston Army Ammunition Plant

HSMS - Hazardous Substances Management System

HSP – high security padlock/High-Speed Printer

HSS - Hazard Separation System

HTF - Housing, Timing, and Fuzing

HTML - Hyper Text Markup Language

HTO - hydrothermal oxidation

HTRW - hazardous, toxic, and radioactive waste

HTW - hazardous and toxic waste

HW - hazardous waste

HWAD - Hawthorne Army Depot

HWIR - Hazardous Waste Identification Rule

HVAC - Heating, Ventilation, & Air Conditioning

HVAR – High Velocity Aircraft Rocket

IAAAP - Iowa Army Ammunition Plant

IAG - interagency agreement

IART – Impact Area Review Team

IBCT – Initial Brigade Combat Team

IBD - inhabited building distance

IBQD - inhabited building quantity distance

IBS - Integrated Baseline System

IC – Ion Chromatography

ICAP - Industrial Committee for Ammunition Producers

ICAPP - Integrated Conventional Ammunition Procurement Plan

I-CASE - Integrated Computer Aided Systems Engineering

ICBM - Intercontinental Ballistic Missile

ICD - Interface Control Document

ICIEEC - ICI Explosive Environmental Company

ICE - Interagency Committee on Explosives/Inventory Control Effectiveness

ICM - Improved Conventional Munitions

ICT – Integrated Concept Team

IDA - Institute for Defense Analysis

IDEF - Information Definition Language

IDEM - Indiana Department of Environmental Management

IDF – Israeli Defense Force

IDP - Integration Decision Paper

IDS - Intrusion Detection System

IE – Internet Explorer

I&E – Installations & Environment IEC - U.S. Army Industrial Engineering Command **IEE - Institute of Electronic Engineers IEM - Innovative Emergency Management IES - Institute of Environmental Sciences** IH - industrial hygienist IHC - interim hazard classification IHF - Interim Holding Facility IHP - Iron Head Powder IICL - Institute of International Container Lessors IITRI - Illinois Independent Technical Research Institute IJPAT - Information Joint Process Action Team IL - intraline ILDC - Intern Leadership Development Course ILGS - Industrial Logistics System ILL - interlibrary loan **ILLINET - Illinois Library Network** ILS - integrated logistics support/Internet Locator Service ILSC - U.S. IOC Industrial Logistics Systems Center ILSMT - Integrated Logistics Support Management Team ILSP - Integrated Logistics Support Plan IM - information management/insensitive munitions IMA - Information Mission Area IMAAP - Information Mission Area Action Plan IMAC - Information Management Advisory Council IMB - Insensitive Munitions Board IMCC - Insensitive Munitions Coordination Council IMCP - Internal Management Control Program IMDG - International Maritime Dangerous Goods IMHS - Igloo Munitions Handling System IMMC - Integrated Materiel Management Center **IMPACT** - Insensitive Munitions Packaging Technology IMR - Installation Mission Review IMS - International Military Students/Ion Mobility Spectrometer IMSC - Information Management Support Council IMSD - Integrated Management Systems Division -(formerly SPCC) IMSO - International Military Student Officer IMSRC - Information Management Systems Review Committee **INAAP** - Indiana Army Ammunition Plant **INFOCON** – Information Operations Condition INNOLOG - Innovative Logistics Techniques, Inc. **INPR** - Inventory Project Reports **IOB** - Internal Operating Budget IOP - Illinois Ordnance Plant/internal operating procedure IP - Implementation Plan/Informational Program/Internet Protocol **IPF - ISO-Compatible Palletized Flatrack** 

IPR - in-process review

IPT - Integrated Process Team

IR - infrared/interim removal

IR&D - information, research and development/Independent Research and Development

IRC - initial ready company

IRF – Idaho Research Foundation

IRFX - initial response force exercise

IRI - initial receipt inspection

IRIS - Inferential Retrieval Indexing System

IRP - Installation Restoration Program/Installation Restoration Project

IRTC - Infantry Replacement Training Center

IRZ - Initial Response Zone

ISA - Interservice Support Agreement

ISAC - Intermediate Systems Acquisition Course

ISCE - Information Systems Cost Estimate

ISDN - Integrated Services Digital Network

ISM - Installation Support Module

ISO - International Organization for Standardization

ISPI – International Society for Performance Improvement

ISR - Interim Safety Release

ISRC – Intelligent Systems and Robotics Center

ISSN - International Standard Serial Number

ISUG - International Sirsi User's Group

ITC - Instructor Training Course

ITMC - Installation Traffic Management Course

ITO - Installation Transportation Officer

ITR – Independent Technical review

ITRO - Interservice Training Review Organization

ITSB - Information Technology Systems Budget

JACADS - Johnston Atoll Chemical Agent Disposal System

JAD - Joint Application Development

JAG - Judge Advocate General

JAMSS – Joint Ammunition Management Standard System

JANNAF - Joint Army-Navy-NASA-Air Force

JASSM - Joint Air-to-Surface Standoff Missile

JBD - Joint Board of Directorate

JCABS - joint cockpit airbag system

JCAPP - Joint Conventional Ammunition Policies and Procedures

JCS - Joint Chiefs of Staff

JDS - Joint Demil Study

JDT - Joint Demil Technology

JDTC - Joint Development Training Center

JDTP - Joint Demilitarization Technology Program

JEDMICS - Joint Engineering Data Management Information and Control System

JEL - Joint Electronic Library

JHARS - Joint Hazard Automated Retrieval System

JHC - Joint Hazard Classifiers

JHCS - Joint Hazard Classification System

JI - Johnston Island

JIC - Joint Information Center

JICWG - Joint Intermodal Container Working Group

JILWG - Joint Intermodal Logistics Working Group

JIS - Joint Information System

JLC - Joint Logistics Commanders

JLOTS - Joint Logistics Over the Shore

JLSC - Joint Logistics Systems Center

JMC - Joint Mobility Center

JMHA - Japanese Missile Holding Area

JMTCA – Joint Munitions Transportation Coordinating Activity

JOAAP - Joliet Army Ammunition Plant

JOCG - Joint Ordnance Commanders Group

JOCGMMSSG - Joint Ordnance Commanders Group Munitions Management Systems Subgroup

JOCGOSSG - Joint Ordnance Commanders Group Ordnance Safety Subgroup

JOCMTSG - Joint Ordnance Commanders Munitions Training Subgroup

JOCOTAS - Joint Committee on Tactical Shelters

JON - job order number

JORDWAR - Joint Ordnance Wargame

JPG - Jefferson Proving Ground

JRP - Joint Requirements Planning

JRTC - Joint Readiness Training Center

JSC - Joint Steering Committee

J-SIIDS - Joint Services Interior Intrusion Detection System

JSIMIS - Joint Service Insensitive Munitions Information System

JSLRMD - Joint Service Large Rocket Motor Demilitarization

JSLRMDO - Joint Service Large Rocket Motor Disposal Office

JSLRMDP - Joint Service Large Rocket Motor Demilitarization Program

JSOW - Joint Standoff Weapon

JSSC - Joint Service Safety Chief

JTMO - Joint Traffic Management Office

JUSMAG-K - Joint U.S. Military Advisory Group - Korea

JUXOCO – Joint UXO Coordination Office

JWARN - Joint Warning and Reporting Network

KCC - Knowledge Collaboration Center

KIRC - Kaho'olawe Island Reserve Commission

KM – Knowledge Management

KMR - Keaukaha Military Reservation/Kwajalein Missile Range

KOP - Kingsbury Ordnance Plant

KP – potassium perchlorate

KSAAP - Kansas Army Ammunition Plant

KSEA - Korean Scientists and Engineers Association

LAAAP - Louisiana Army Ammunition Plant LAAF - Laguna Army Airfield LAN - local area network LANL - Los Alamos National Laboratory LAP - load, assemble, and pack LAR - Logistics Assistance Representative LASW - Lead Azide Sludge Waste LAW - Light Antiarmor Weapon LB/TS - Large Blast/Thermal Simulator LC - Library of Congress LC-94 - Launch Complex-94 LCA - life-cycle assessment/Logistics Control Activity LCAAP - Lake City Army Ammunition Plant LCC - life cycle cost LCD - local climatologic data LCDR - Lieutenant Commander LCL - less-than-carload LDR - land disposal restrictions LDSP - land disposal site plan LEA - U.S. Army Logistics Evaluation Agency LEAD - Leadership and Development/Letterkenny Army Depot LEDC - Logistics Executive Development Course LEF - Leadership Effectiveness Framework LHAAP - Longhorn Army Ammunition Plant LIA - U.S. Army Logistics Integration Agency LLM - Loader Launcher Module LLNL - Lawrence Livermore National Laboratory LMDC - Logistic Management Development Course LMDF – Labor Master Data File LMF - Labor Master File LMI - Logistics Management Institute LMP - Logistics Modernization Program LMRS - Loose Mine Restraint System LMTV - Light Medium Tactical Vehicle LN - Local National LOA - Letter of Agreement LODA - Leghorn Army Depot Activity LOGRUN - Logistics Remote Users Network LOGSA PSCC - Logistics Support Activity Packaging, Storage, and Containerization Center LOGTECH - Logistics Technology

LOI - Letter of Instruction

LP - lesson plan/Lightning Protection/Liquid Propellant

LPO - Library Program Office

LPRS - Loose Projectile Restraint System

LPS - Lightning Protection System(s)

LRA - Local Reuse Authority

LRMD - Large Rocket Motor Demilitarization

LRP - load and roll pallet

LRTAO - Logistics Review and Technical Assistance Office

LSAAP - Lone Star Army Ammunition Plant

LSC - Linear Shaped Charge

LSE - Logistics Support Element

LSP - Lodging Success Program

LSRM - Large Solid Rocket Motor

LSSI - Limited Scope Surety Inspection

LTC - Lieutenant Colonel

LTG - Lieutenant General

LTIP - Lightning Technology Improvement Program

LTL - less-than-truckload

LTSF - Long-Term Storage Facility

LVS - Logistical Vehicle System

M&RA - Manpower & Reserve Affairs

MAB - Missile Assembly Building

MABS - Military Application of Blast Symposium

MAC - Management Advisory Council/Military Airlift Command

MACS - Modular Artillery Charge System/Munitions Analysis Compliance System

MACT - Maximum Achievable Control Technology

MACOM - major Army command

MAJ - Major

MAMC - Madigan Army Medical Center

M&RA – Manpower and Reserve Affairs

MARC - machine readable cataloging

MARCENT - U.S. Marine Corps, Central Command

MARCORSYSCOM - Marine Corps Systems Command

MARID - Mobile Ammunition Renovation Inspection and Demil

MARRS - Modular Aviation Resupply/Rearm System

MASA – Muldraugh Ammunition Storage Area

MASL - Military Articles and Services Listing

MATCAT - Material Category Structure

MC - Medical Corps

MCA - Military Construction, Army/Minor Construction Authorization

MCAAP - McAlester Army Ammunition Plant

MCAS - Marine Corps Air Station

MCB - Managing the Civilian Work Force to Budget

MCE - maximum credible event

MCL – mission configured load

MCN - Management Control Number

MCPL - Master Corporal

MCPM - Major Army Career Program Manager MCTSSA - Marine Corps Tactical Systems Support Activity MCX - Mandatory Center of Expertise MDA - Maintenance and Demilitarization Activity MDARS - Mobile Detection Assessment Response System MDC - magazine data card **MDEP** - Management Decision Package MDI - modernized demolition initiator MDW - Military District Washington MEC - Munitions and Explosives of Concern MEDALS - Military Engineering Data Asset Locator System MEDDAC - Medical Department Activity MEMS - micro electronic mechanical sensors MERIT - Mission Environmental Requirements Integration Technology MFO – Multinational Force and Observers MFP - Materiel Fielding Plan MG - Major General MGW - maximum gross weight MHE - material handling equipment MI – Minority Institutions MICLIC - Mine Clearing Line Charge MICOM - U.S. Army Missile Command MIDAS - Munitions Items Disposition Action System MIDP - Missile Distribution Program MIF - Malfunction Investigation File MILVAN - military van MINICAM - miniature chemical agent monitor MINS - Missile Information Notices MIP - Monitoring Implementation Plan MIPR - Military Interdepartmental Purchase Request MIS - Market Impact Study MITLA - Microcircuit Technology in Logistics Applications MLAAP - Milan Army Ammunition Plant MLB - Marine Logistics Base M/LPA - Missile/Launch Pod Assembly MLRS - Multiple Launch Rocket System MLRS-ER – Multiple Launch Rocket System – Extended Range MLW - Military Librarian Workshop MM - Material Master MMA – Main Missile Assemblages MMD - Munitions Management Device MMD-1 – Munitions Management Device, Version 1 MMR - Massachusetts Military Reservation/Military Munitions Rule MMR2 – Military Munitions Rule II MMSS - Munitions Management System Subgroup MND - Ministry of National Defense

MNPF - Multinational Peacekeeping Force

MNS - Mission Need Statement

MOA - Memorandum of Agreement

MOADS - Maneuver Oriented Ammunition Distribution System

MOC - Management of Change

MOD - Ministry of Defense

MODS - Mobile Ordnance Destruction System

MOFA – Multi-Option Fuze for Artillery

MOFB- miniature open-front barricade

MOI – Memorandum of Instruction

MOPMS - Modular Pack Mine System

MOS - Military Occupational Specialty

MOTSU - Military Ocean Terminal, Sunny Point

MOU - Memorandum of Understanding

MOW - Model on a Wire

MPPEH – Material that Potentially Presents an Explosives Hazard

MPR - multipurpose range

MPRC – Multi-Purpose Range Complex

MPRC-H - Multi-Purpose Range Complex – Heavy

MR – Munitions Rule

MR2 – Munitions Rule 2

MRC – Missile Recycle Center/Multiple Round Container

MRIC - Munitions Rule Implementation Council

MRICD - Medical Research Institute of Chemical Defense

MRIP - Munitions Rule Implementation Policy

MRO - materiel release order

MRP - missile round pallet

MSAAP - Mississippi Army Ammunition Plant

MSB – missile storage building

MSC - major subordinate command/Military Sealift Command

MSD - minimum safe distance

MSDPF – Molten Salt Destruction Process Facility

MSDS - Material Safety Data Statement

MSEL - master scenario events list

MSESC - Military Services Explosives Safety Council

MSHA - Mine Safety and Health Administration

MSIC - Missile and Space Intelligence Center

MSM - Munitions Storage Module/Munitions Systems Management

MSO - molten salt oxidation

MSS - Modular Securement System

MST - Munitions Survivability Technology

MSTE - Modeling and Simulation of the Transportation Environment

MTA - Management and Technology Associates

MTF - Material Test Facility/mechanical time fuze

MTMC - Military Traffic Management Command

MTMCEA - Military Traffic Management Command - Eastern Area

MTMC-TEA - Military Traffic Management Command - Transportation Engineering Agency

MTS – Mustard Temperature Conditioning System

MTT - mobile training team

MTV - Medium Tactical Vehicle

MTV-LWB - Medium Tactical Vehicle-Long Wheel Base

MVAP - Munition Vulnerability Assessment Panel

MVO - Motor Vehicle Operator

MWG - Military Working Group/Munitions Working Group

MWO - Master Warrant Officer/modification work order

NA - non-availability

NAAF - Naval Auxiliary Airfield

NAAP - Newport Army Ammunition Plant

NAAS - Naval Auxiliary Air Station

NAMSA - NATO Maintenance and Supply Agency

NANP - North American Numbering Plan

NAPA - National Academy of Public Administration

NARA - National Archives and Records Administration

NARCL - Nuclear Accident Response Capability Listing

NAS - Naval Air Station

NASA - National Aeronautics and Space Administration

NATO - North Atlantic Treaty Organization

NAVEODTECHCEN - Naval Explosive Ordnance Disposal Technology Center

NAVFACENGCOM - Naval Facilities Engineering Command

NAVMAG - Naval Magazine

NAVORDCEN - Naval Ordnance Center

NAVSEA - Naval Sea Systems Command

NAVSTA - Naval Station

NAWC - Naval Air Warfare Center

NBC - nuclear, biological, chemical

NC - nitrocellulose

NCA - National Cemetery Administration

NCAD - New Cumberland Army Depot

NCBC - Naval Construction Battalion Center

NCCOSC - Naval Command Control and Ocean Surveillance Center

NCEL - Naval Civil Engineering Laboratory

NCES - National Center for Education Statistics

NCO - noncommissioned officer

NCR - National Capitol Region

NCSC - Naval Coastal Systems Center

NCTS-GC - Naval Computer and Telecommunications Station, Groupware Center

NDI - non-developmental initiative

NDIA – National Defense Industrial Association

NDT - Nondestructive Test

NDU - National Defense University

NEC - National Electrical Code

NECD - Newport Chemical Depot

NEL - Nevada Environmental Laboratories

NEPA - National Environmental Policy Act

NETSAFA - Naval Education and Training Security Assistance Field Activity

NEW - net explosives weight

NFESC - Naval Facilities Engineering Service Center

NFPA - National Fire Protection Association

NG - National Guard

NGB - National Guard Bureau

NGIC - National Ground Intelligence Center

NGTR - National Guard Target Range

NICP - National Inventory Control Point

NILS - Northern Illinois Library System

NIMIS - National Information Management Information System

NIOSH - National Institute of Occupational Safety and Health

NLLS - Navy Lessons Learned System

NLP - New Leader Program

NMD – National Missile Defense

NMP - National Maintenance Point

NMT - New Mexico Tech

NOAA - National Oceanographic and Atmospheric Administration

NOC - Naval Ordnance Center

NOCLANTDIV - Naval Ordnance Center, Atlantic Division

NOCPACDIV - Naval Ordnance Center, Pacific Division

NOFA - no further action

NOP - Naval Ordnance Plant/Nebraska Ordnance Plant

NOS - Network Operating System/Not Otherwise Specified

NOSSA – Naval Ordnance Safety & Security Activity (Indian Head, MD)

NPR - National Performance Review

NPRC - National Personnel Records Center/Navy Personnel Records Center

NPW - net propellant weight

NRC - Nuclear Regulatory Commission

NRDEC - U.S. Army Natick Research, Development and Engineering Center

NRL - Naval Research Laboratory

NSA – National Security Agency/Nonstandard APE

NSC - National Safety Council/Naval Safety Center

NSCM - Non-Stockpile Chemical Materiel

NSCWM - non-stockpile chemical warfare materiel

NSN - national stock number

NSNMDR - National Stock Number Master Data Record

NSSC - Naval Sea Support Center

NSWC - Naval Surface Warfare Center

NTC - National Training Center

NTI - near-term initiative

NTIS - National Technical Information Service

NTS - Nevada Test Site

NTSB - National Transportation Safety Board

NTS-CA - Nevada Test Site - Contractor's Association

NUWC - Naval Undersea Warfare Center

NWS - National Weather Service/Naval Weapons Station

OA – Obligation Authority/on or about

OACISM - Office of the Assistant Chief of Staff for Information Management

OASA - Office of the Assistant Secretary of the Army

OBG - old burning ground

OB/OD - open burning/open detonation

OBOD - Operational Board of Directors

OCLC - On-line Computer Library Center

OCONUS – Outside the Continental United States

ODASA-ESOH - Office of the Deputy Assistant Secretary of the Army (Environment,

Safety, and Occupational Health)

ODASAF – Office of Director of Army Safety

ODCSLOG - Office of the Deputy Chief of Staff for Logistics

ODDS – Ordnance Detection and Discrimination Study

ODEP - Office of the Director of Environmental Programs

ODS - Operation Desert Shield/Operation Desert Storm or Ozone Depleting

Substances

OE - ordnance and explosives

OEES - Ogden Environmental and Energy Services

OEESC - Ordnance Executive Environmental Steering Committee

OEESCM – Operations and Environmental Executive Steering Committee for Munitions

**OES - Office of Emergency Services** 

OESO - Ordnance Environmental Support Office

OEW - Ordnance and Explosives Waste

OIP – Organizational Inspection Program

OIS/FTOS - Ordnance Initiation System, Flight Termination Ordnance System

OJE - Operation Joint Endeavor

OJF – Operation Joint Forge

OJT – On-the-Job Training

OLE - Organizational Leadership for Executives

OLF - Outlying Landing Field

OMA - Operation and Maintenance, Army

OMB - Office of Management and Budget

OMC - Operations and Maintenance Contractor

OMS - Ordnance Management System

OMMCS - Ordnance, Missiles, and Munitions Center and School

ONC - On Site Container

ONE – Operation Noble Eagle

OPA - Other Procurement, Army

OPAC - online public access catalog

OPCW - Office for the Prohibition of Chemical Weapons

OPLAN - operation plan

OPM - Office of Personnel Management

OPNAV - Naval Operations

OPSEC - Operations Security

ORD - Operational Requirements Document

OREMS - Oak Ridge Evacuation Modeling System

ORM - Other Regulated Materials

ORNL - Oak Ridge National Laboratory

ORP - Ordnance Reclamation Program

ORSA - Operations Research Systems Analysis

ORT – Operational Review Team

OSC - On-Scene Commander/On-Scene Coordinator

OSCAR - Outside Cable and Rehabilitation

OSD - Office of the Secretary of Defense

OSEC – Ocean Systems Engineering Company

OSHA - Occupational Safety and Health Act

OSIA - On-site Inspection Agency

OSU – Oklahoma State University

OT – operational testing

OTA - Ordnance Transfer Assemblies

OTC - Oshkosh Truck Corporation

OU – Oklahoma University

OUSD - Office of the Under Secretary of Defense

P2-CTX - Pollution Prevention Center of Technical Exchange

PA - public affairs

PAA - Procurement of Ammunition, Army

PAC - patriot advanced capabilities

PA&E - Program Analysis & Evaluation

PACOM - Pacific Command

PAD - propellant actuated devices/Product Assurance Directorate/protective action decision

PADRE - Protective Action Dose Reduction Estimator

PAED - public access exclusion distance

PALS - prestaged ammunition loading system

PAM - Penetrator Augmented Munition

PAO - Public Affairs Officer

P&P - Preservation and Packaging

PAPR - powered air purifying respirators

PAR - protective action recommendation

PARDOS - Partial Dosage

PAS - Pollution Abatement System

PAT - process action team

PAZ - Protective Action Zone

PBA - Pine Bluff Arsenal

PBCA - Pine Bluff Chemical Activity

PBD - Program Budget Decision PBG – Program Budget Guidance PBMA - U.S. Army Production Base Modernization Activity PBO - Property Book Officer PBR - Precision Bombing Range PBXN - Plastic-Bonded Molding Powder PCD - Pueblo Chemical Depot PCH&T - packaging, crating, handling, and transporting PCO - procurement contracting officer PCS - permanent change of station PD – point detonating/position description/purchase description PDB - Project Development Brochure PDEA - Preliminary Draft Environmental Assessment PDF - Page Definition Format PDL - permanent duty location PE - practical exercise/program element PEAT - Plasma Energy Applied Technology PEC - Professional Education Center **PEG - Program Evaluation Group** PEO-CS - Program Executive Office - Combat Support PEP - propellants, explosives, and pyrotechnics PERC - Pittsburgh Energy Research Center PERSCOM - U.S. Total Army Personnel Command PES - potential explosion site/Pacific Environmental Solutions PETC - Pittsburgh Energy Technology Center PFS - Pollution Filter System PHA - preliminary hazards analysis PHC - Patrick Harrison Constructors PHETS - Permanent High Explosives Test Site PHS&T - Packaging, Handling, Storage, and Transportation PHSH - Propulsion Systems Hazards Subcommittee PI - periodic inspection PII - pre-issue inspection PIN - Personal Identification Number PINS - Portable Neutron Isotopic Spectoscopy PLC - Programmable Logic Controller PLM – Product Lifecycle Management PLS - Palletized Loading System PM - Project Manager/Program Manager/Provost Marshal/Product Manager PMAP1 - Performance Measurement Analysis Package 1 PMCD - Program Manager for Chemical Demilitarization PME - Personnel Management for Executives PMFVS - Protective Mask Fit Validation System PMNSCM - Project Manager for Non-Stockpile Chemical Materiel

PMO - Program/Project Management Office/Provost Marshal Office

PMS - Pilot Model Shop

PMSA - Product Manager for Small Arms

PMUAST - Program Manager for Underground Ammunition Storage Technologies

PODS - PlasmaArc Ordnance Demilitarization System

POI - program of instruction

POM - Program Objective Memorandum/preparation for overseas movement

POMFLANT - Polaris Missile Fleet Atlantic

POP - Performance Oriented Packaging/Proof of Principle

PORTEX - Portable Small Item Automatic Real Time X-Ray Examination System

POSH - Prevention of Sexual Harassment

PPE - personal protective equipment/preproduction engineering

PPOA – Pollution Prevention Opportunity Assessment

PPP - Priority Placement Program

PPQT - preproduction qualification tests

PRD – potential for recycling or disposition

PREPO - Prepositioned Ships Afloat

PRON - Procurement Request Order Number

PSAB – Prince Sultan Air Base

PSC - personnel support complex/physical security code

PSEMO - U.S. Army Physical Security Equipment Management Office

PSF - pounds per square foot/Presidio of San Francisco

PSHS - Propulsion Systems Hazards Subcommittee

psi – pounds per square inch

PSM - Personnel System Managers

PSN - Proper Shipping Name

PSP - prepositioned stockage point/prestock point/propellant stability program

PSS - Physical Security Survey/Protective Security Service

PSSB - Propellant Safety Surveillance Board

PTA - Pohakuloa Training Area

PTR - public traffic route

PUCD – Pueblo Chemical Depot

PUDA - Pueblo Depot Activity

PURE – Packaging/Unitization Re-engineering

PWD - Procurement Work Directive

PWG - Planning Working Group/Public Working Group

QA - quality assurance

QANET – Quality Assurance Network

QASAS - Quality Assurance Specialist (Ammunition Surveillance)

QC - quality control

QD - quantity distance

QDC - quantity distance class

QMAT - Quality Management Advisory Team

QRC - qualified recycling program

R3 – resource recovery and recycling

R3M - Range Rule Risk Assessment Model

RAAF - Redstone Army Airfield RAB - Restoration Advisory Board R&D - research and development RAC - Resource Allocation Committee/risk assessment code RADM - Rear Admiral RAM - Reliability, Availability, & Maintainability RAP - rocket-assisted projectile **RAPS** - Retrieval and Processing System RASA - Redstone Arsenal Support Activity **RBAAP** - Riverbank Army Ammunition Plant RBESC - Risk-Based Explosive Safety Criteria RBESCT - Risk-Based Explosive Safety Criteria Team **RBLS** - River Bend Library System RCRA - Resource Conservation and Recovery Act RCW - reinforced concrete wall RCWM - recovered chemical warfare materiel RDA - Research, Development, and Acquisition RDD - required delivery date RDECOM – US Army Development Research and Engineering Command RDTE - research, development, test, and evaluation **REACH - RDTE Excess Ammunition Clearing House** rebar - reinforcing bar REC - Record of Environmental Consideration/Regional Environmental Coordinator **REP** - Radiological Emergency Preparedness RF - radio frequency **RFAAP - Radford Army Ammunition Plant** RFID – radio frequency identification RFP - request for proposal **RFS** - Request for Service RFTA - Reserve Forces Training Area **RI** - receipt inspection RIA - Rock Island Arsenal/Robotics Industry Association RIBS – Rapid International Bracing System RIC - Routing Identifier Code RIF - reduction in force **RIM - Retrieval Interface Manager RIT - Receipt and Issue Transaction RITA - Relocation Income Tax Allowance** RMA - Rocky Mountain Arsenal/Resource Management Analysis **RMAT - Real Property Management Automation Tools** 

RMBCS - Rocky Mountain Bank Card System

RMEW - Resource Management Executive Workshop

RMIS - Risk Management Information System

RMO - Resource Management Office

RMSEL - Robotic Manufacturing Science and Engineering Laboratory

ROC - Required Operational Characteristics/RESHAPE Operations Center

ROD - Report of Discrepancy

ROK - Republic of Korea

RO-RO - roll-on roll-off

RONA - Royal Ordnance of North America

RP - red phosphorus

RPO - Radiological Protection Officer

RPRS - Redundant Parachute Release System

RRAD - Red River Army Depot

RRAPDS – Remote Readiness Asset Prognostic/Diagnostic System

RRB – Resource Review Board

RRDA - Resource, Recovery, and Disposition Account

RRGDMT - Range Rule Guidance Development Management Team

RRIS - Range Rule Implementation Strategy

RRMC – Red River Munitions Center

RRPR – reduced range practice rocket

RRS - Rapid Response System/Recovery and Remediation Safety

RRSC – Range Response Subcommittee

RSA - Reserve Storage Activity/Redstone Arsenal

- RSC Regional Service Center
- RSF Residual Storage Facility

RSIC - Redstone Scientific Information Center

RSLP - Rocket Systems Launch Program

RSM - Resource Staff Member

RSNF - Royal Saudi Naval Forces

RSPA – Research and Special Program Administration

RSS - Remote Stuffing Site

RST - Re-Supply Trailer

RSV - Re-Supply Vehicles

RTAG - Range Technical Advisory Group

RTAP - Real-Time Analytical Platforms

RTCH - rough terrain container handler

RTR – Range Transfer Report

RTTC - Redstone Technical Test Center

RVAAP - Ravenna Army Ammunition Plant

RWG - Requirements Working Group

SA - small arms/Secretary of the Army

SAA - small arms ammunition

S&A - safety and arming

S&I – Substitutability and Interchangeability

S&T - Science and Technology

SAAS - Standard Army Ammunition System

SAASMOD - Standard Army Ammunition System Modernization

SABRE – Simplot Anaerobic Biological Remediation

SAC - Strategic Air Command

SACC - Strategic Arms Control and Compliance

SADARM - sense and destroy armor
SAEDA - Subversion and Espionage Directed Against the U.S. Army
SAF - Sample Analysis Facility
SAFER - Safety Assessment for Explosives Risk
SAIC - Science Applications International Corporation
SALWG - Senior Ammunition Logistics Working Group
SAMS - support agreement management system
SAN - Security Assistance Network
SAP - Systems, Applications, Products in Data Processing/Special Access

Program/Systems Applications Products

SAPAS – Standard Army Procurement Accounting System

SARDA - Secretary of the Army for Research, Development and Acquisition

SATFA – Security Assistance Training Field Activity

SATO - Scheduled Airline Traffic Office

SAV - staff assistance visit

SAW – Strategic Army Workforce

SBCCOM – Solider and Biological Chemical Command

SBCT – Stryker Brigade Combat Team

SBIR - Small Business Innovative Research

SBIS - Sustaining Base Information Systems

SBT - Sustaining Base Training

SCA - small caliber ammunition SCAAP - Scranton Army Ammunition Plant

SCANS – Single Chemical Agent Identification Set (CAIS) Access and Neutralization System

SCBA - self-contained breathing apparatus

SCBCOM - Soldier and Chemical Biological Command (now SBCCOM)

SCEP – Student Career Experience Program

SCFR - supercritical fluid recovery

SCG - storage compatibility group

SCL - strategic configured load

SCM - Security Consultative Meeting

SCR - system change request/Senior Command Representative

SCS - Security Construction Statement

SCSI - Small Computer Systems Interface

SCWM - stockpile chemical warfare materiel

SCWO - supercritical water oxidation

SDA – Small Disposal Area

SDO - Supply Depot Operations

SDS - Standard Depot System

SDTF - Standard Data Task Force

SDW - substantial dividing wall

SECDEF - Secretary of Defense

SEDA - Seneca Army Depot Activity

SEEP - Scientist and Engineer Exchange Program

SEL - School of Engineering and Logistics

SERDP - Strategic Environmental Research and Development Program

SERPP – Surplus Energetics Reprocessing Pilot Plant

SES - Senior Executive Service

SETAF - Southern European Task Force

SEW - Safety Exemptions and Waivers

SFAAP - Sunflower Army Ammunition Plant

SFC - Sergeant First Class

SGM - Sergeant Major

SI - site inspection/site investigation

SIAD - Sierra Army Depot

SIMA - Systems Integration and Management Activity

SIRE - surveillance, inert storage and ammunition return center

SJON - Somards Job Order Number

SKA - skills, knowledge and abilities

SKAP - skills, knowledge, abilities, and personal characteristics

SLA - Service Level Agreement/Strategic Logistics Agency

SLAM - Selectable Lightweight Activated Munition

SLAP - Sabotaged Light Armor Penetrator

SLAPS - Standardized Laboratory Analytical Procedures

SLEP - Service Life Extension Program

SLP - Separate Loading Projectile

SLPC - Separate Loading Propelling Charge

SM – service member

SM1 – Standard Missile Type 1

SMAW - Shoulder-Launched Multi-Purpose Assault Weapon

SMAW-D - Shoulder-Launched Multi-Purpose Assault Weapon - Disposable

SMC - Space and Missile Center

SMCA - Single Manager for Conventional Ammunition

SMCO - Standard Missile Company

SMD - Surveillance of Maintenance Demilitarization

SMDR - Structure Manning Decision Review

SME - subject matter expert

SMEDP - Senior Managers Executive Development Program

SMI - Storage Monitoring Inspection

SMR - Surety Management Review

SN-CIE - Statement of Need - Clothing and Individual Equipment

SNL - Sandia National Laboratory

SOAR - Specific Operation Assistance Review

SOCC - Senior Officer Chemical Course

SOCCENT - Special Operations Command Center

SOCOM – U.S. Army Special Operation Command

SOG - Stockpile Operations Group

SOHFP - Safety, Occupational Health and Fire Protection

SOLIC – Special Operations and Low Intensity Conflict

SOMARDS - Standard Operations and Maintenance Army Research and Development System

SORI - Southern Research Institute

SOTF - U.S. Army Security Operations Training Facility

SOW - statement of work/scope of work

SPAL - Simulator, Projectile Airburst Liquid

SPAR - Safety Program Assistance Review

SPC - Statistical Process Control

SPCC - Ship Parts Control Center - (now IMSD)

SPEI - Solid Propellant Environmental Issue

SPG - Southwestern Proving Ground

SPI - special packaging instructions

SQL - Structured Query Language

SR - short range/site report

SRAM - Short Range Attack Missile

SRC - Single Round Container

SRCX - Single Round Container (Large)

SRF - Service Response Force

SRFC - Service Response Force Commander

SRFX - Service Response Force Exercise

SRIB - Structures Response to Impact and Blast

SRM - Solid Rocket Motor

SRP – Stockpile Reliability Program

SSA - Security Support Activity/supply support activity

SSC - Secondary Steel Container

SSCC - Site Security Control Center

SSD - Safety, Security, and Dismantlement

SSEB - Source Selection Evaluation Board

SSES - Supporting Studies for Explosives Safety

SSHP - Site Safety and Health Plan

SSP - safety site plan/Strategic Systems Programs

SSS – site safety submission

SSSC - self-service supply center

SST - Safe Secure Trailer

SSWAP - Safety, Security and Wellness Awareness Program

SSWG - System Safety Working Group

STAC - Special Technical Ammunition Course

STAF - Simulation/Test Acceptance Facility

STAFF - Smart Target Activated Fire and Forget

STANAG - Standardization Agreement

START - Strategic Arms Reduction Talks

STEPO - Self-Contained Toxic Environment Protective Outfit

STILAS - Scientific and Technical Information Library Automation System

STO - Science and Technology Objective

STON - short ton

STRICOM - U.S. Army Simulation, Training and Instrumentation Command

STS - Shipboard Transportation Simulator

SUS - Signal, Underwater Sound

SVDA - Savanna Army Depot Activity

SWA - Southwest Asia

SWPG - Southwest Proving Ground

SwRI - Southwest Research Institute

TAA – Total Army Analysis

TAAF - Tipton Army Airfield

TAB – Thumrait Air Base

TAC - Technical Advisory Committee/Technical Ammunition Course

TA/CE - Technical Assessment and Cost Estimate

TACITS - Total Army Centralized Individual Training Solicitation

TACMIS - Tactical Management Information System

TACMS - Tactical Missile System

TACOM - U.S. Army Tank-automotive and Armaments Command

TAD - Transatlantic Division

TaDD – Tactical Demilitarization Development

TAG - Technical Advisory Group

TAIL – TACOM Integrated Armor Laboratory

TALPRS - Time, Attendance, Labor and Productivity Reporting System

TAMIS - Training Ammunition Management Information System

TAMMC - Theater Army Materiel Management Center

TAP - Toxicological Agent Protective

TAPES - Total Army Performance Evaluation System

TAQ - Total Army Quality

TARDEC - Tank-Automotive Research, Development and Engineering Center

TAV - Technical Assistance Visit/Total Asset Visibility

TBI - Through Bulkhead Initiator

TC94 - TURBO CADS 94

TC94 - TURBO CADS 94

TC95 - TURBO CADS 95

TC97 - TURBO CADS 97

TC99 – TURBO CADS 99

TC00 – TURBO CADS 00

TCAAP - Twin Cities Army Ammunition Plant

TCAT – Toxic Chemical Agent Team

TCC - telecommunications center

TCCH - toxic chemical change house

TCE - trichloroethylene

TCF - Treaty Compliance Facility

TCG III – Technology Coordination Group III

TCG IX - Technology Coordination Group IX

TCM - toxic chemical munitions

TCMF - toxic chemical maintenance facility

TCRA - Time Critical Removal Action

TCRI -

TCSM - Technical Chemical Surety Materiel

TCU - temperature conditioning unit

TDA - tables of distribution and allowances TDCMS - Technical Data Configuration Management System TDL - tunable diode laser TDP - technical data package TDR - Technical Data Repository/transportation discrepancy report TEAD - Tooele Army Depot TECOM - U.S. Army Test and Evaluation Command (now DTC) TEGDN - triethylene glycol dinitrate TEMP - Test and Evaluation Master Plan **TEP - Technical Evaluation Panel** TEU - U.S. Army Technical Escort Unit TEXCOM - U.S. Army Test and Experimentation Command TFE - Technology Feasibility Evaluation/Task Force Eagle TFF - Task Force Falcon THAAD - Theater High Altitude Air Defense THAADS - Theater High Altitude Air Defense System **TIAMS - TECOM Integrated Ammunition Management System** TIPA - Treaty Implementation for Panama TIM - Transformation of Installation Management **TIWG - Test Integration Working Group** TLC - Thin Layer Chromatography TM – Technical Manual TMDE - test, measurement, and diagnostic equipment TMETN - trimethylolethane trinitrate TNGSPTCEN - U.S. Army Training Support Center TNT - trinitrotoluene **TOCD** - Tooele Chemical Depot TOCDF - Tooele Chemical Agent Disposal Facility TOF - transfer of function TOFC - trailer-on-flatcar TOR - Terms of Reference TPDS-T - Target Practice Discarding Sabot with Tracer **TPE - Technical Planning and Evaluation** TPS - transportation protective service TPT – Target Practice w/Tracer TQSE – Temporary Quarters Subsistence Expense TRAC – TRADOC Analysis Center TRADOC - U.S. Army Training and Doctrine Command TRADOC-MSM - U.S. Army Training and Doctrine Command - Munitions System Manager **TRANSCOM - U.S. Transportation Command** TRAP - Training Resources Arbitration Panel **TRAVISS - Training and Visual Information Support System** TRI - Toxic Release Inventory TSC – Theater Support Command TSM - TRADOC System Manager

TSP - Technical Support Plan/thrift savings plan

TSSAM - Tri-Service Standoff Attack Missile

TSSCA - Third Stage Separation Charge Assembly

TTF - Transportability Test Facility

TTP - Technology Transfer Plan/Total Training Packages

TTT - Train-the-Trainer

TTU - thermal treatment unit

TTX - Tabletop Exercise

TUSA - Third U.S. Army

TVA - Tennessee Valley Authority

TWG - Technical Working Group

TYAD - Tobyhanna Army Depot

UAE - United Arab Emirates

UAPB - University of Arkansas-Pine Bluff

UARC – University Applied Research Center

UAV - Unmanned Aerial Vehicle

UBL - unit basic load

UFR - unfinanced requirement

UFTR - Universal Function Test Range

UGS/AHWG - Underground Storage/Ad Hoc Working Group

UIT – Unique Item Tracking

ULO - Unliquidated Obligation

UMC - Unit Movement Coordinators

UMI - University Microfilm Incorporated

UMCD - Umatilla Chemical Depot

UMCDF - Umatilla Chemical Agent Disposal Facility

UMDA - Umatilla Depot Activity

UMTU - Unserviceable Munitions Treatment Unit

UN - United Nations

UNMIH - United Nations Mission in Haiti

UOFSA - UXO-Contaminated Land Management Functional Subactivity/Unexploded Ordnance Functional Subactivity

UPS - Uninterrupted Power Supplies

URC - Unclassified Reference Center

USAADA - U.S. Army Ammunition Depot, Akizuki

USAADASCH - U.S. Army Air Defense Artillery School

USAARMC - U.S. Army Armor Center and Fort Knox

USACAP - U.S. Army Chemical Activity, Pacific

USACDRA - U.S. Army Chemical Demilitarization and Remediation Agency

USACE - U.S. Army Corps of Engineers

USACMDA - U.S. Army Chemical Materiel Destruction Agency

USACMLS - U.S. Army Chemical School

USACOM - EST used in 13 May 96 staff notes!

USACHPPM - U.S. Army Center for Health Promotion and Preventative Medicine

USACSTA - U.S. Army Combat Systems Test Activity

USAEDH - U.S. Army Engineering Division, Huntsville USAESCH - U.S. Army Engineering and Support Center, Huntsville USAEWES - U.S. Army Engineer Waterways Experiment Station USAF - U.S. Air Force USAFAC - U.S. Army Field Artillery Center and Fort Sill USAFE - U.S. Air Forces in Europe USAFSTC - U.S. Army Foreign Science and Technology Center USAG - U.S. Army Garrison USAINSCOM - U.S. Army Intelligence and Security Command USAISC-AMCCOM - U.S. Army Information Systems Command - AMCCOM USAISEC - U.S. Army Information Systems Engineering Command USAKA - U.S. Army Kwajalein Atoll USAMCLS - U.S. Army Military Police and Chemical School-check out! USANCA - U.S. Army Nuclear and Chemical Agency USAOMMCS - U.S. Army Ordnance Missile and Munitions Center and School USAPPC - U.S. Army Printing and Publications Command USAR - U.S. Army Reserve USARAK - U.S. Army, Alaska USARC - U.S. Army Reserve Command USAREUR - U.S. Army, Europe USARJ - U.S. Army, Japan USARPAC - U.S. Army, Pacific USARSO - U.S. Army, South USARSPACE - U.S. Army Space Command USASAC - U.S. Army Security Assistance Command USASC - U.S. Army Safety Center USASC&FG - U.S. Army Signal Center and Fort Gordon USASCH - U.S. Army Support Command, Hawaii USASMDC – U.S. Army Space and Missile Defense Command USASOC - U.S. Army Special Operations Command USASSDC - U.S. Army Space and Strategic Defense Command - now USASMDC USASSC – U.S. Army Soldier Systems Center USATCES - U.S. Army Technical Center for Explosives Safety USATSCH - U.S. Army Transportation School USCG - U.S. Coast Guard USDA - U.S. Department of Agriculture USFK - U.S. Forces, Korea USGS - U.S. Geological Survey USMA - U.S. Military Academy USMC - U.S. Marine Corps USN - U.S. Navy USPACOM - U.S. Pacific Command USPFO - U.S. Property and Fiscal Office UT – University of Texas UTTR - Utah Test and Training Range UV - ultraviolet

UWARS - Universal Water Activated Release System UXM - unexploded ordnance module UXO - unexploded ordnance

UXO(C) – unexploded ordnance and other constituents

VADS - Vulcan Air Defense System

VCEP - Value Engineering Change Proposal

VCR - Vapor Containment Room

VCS - vapor containment structure

VCSA - Vice Chief of Staff, U.S. Army

VEM - Validation, Establishment, or Modification

VENUS - video enhanced user system

VERA - Voluntary Early Retirement Authority

VI - visual information

VISTA - Visibility Information Storage Tool for Ammunition

VLA - Vertical Launch ASROC/Very Large Array

VRA - Veteran's Readjustment Appointment

VRRTFLT - variable reach rough terrain forklift

VSIP - Voluntary Separation Incentive Pay

VTC - video teleconference

VTF - Vibration Test Facilities

WAAF - Wheeler Army Airfield

WADF - Western Area Demilitarization Facility

WAIS - Wide Area Information Service

WAM - Wide Area Mine/Wide Area Munitions

WAMS - Wide Area Mines System

WAN - Wide Area Network

WAP – Waste Analysis Plan

WARS - Worldwide Ammunition Reporting System

WASP - Wholesale Ammunition Stockpile Program

WBT - web-based training

WC50 - West Center 50

WDTC - West Desert Test Center

WGA - Western Governors' Association

WIC - Workload Indicator Code

WMD - weapons of mass destruction

WMDC – Western Management Development Center

WO - Warrant Officer

WP - white phosphorous

WPA – Works Progress Administration

WPAFB - Wright-Patterson Air Force Base

WP-PAC - White Phosphorous to Phosphoric Acid Conversion Plant

WRS-T - War Reserves Stocks - Thailand

WSA - Weilerbach Storage Area

WSC - Waste Stream Characterization

WSMD - Weapons System Management Directorate

WSMR - White Sands Missile Range

WSOW - Weldon Springs Ordnance Works

WTA - Wildflecken Training Area

WUIS - Work Unit Information System

WVA - Watervliet Arsenal

WWPS - Worldwide Port Study

WWW - Worldwide Web

YPG - Yuma Proving Ground YTC - Yakima Training Center