CONTRACT, LEASE, AGREEMENT CONTROL FORM

Date:

11/05/2021

Contract/Lease Control #: C97-0025-HD

Procurement#:

<u>NA</u>

Contract/Lease Type: CONTRACT

Award To/Lessee:

FLORIDA DEPARTMENT OF HEALTH

Owner/Lessor:

OKALOOSA COUNTY

Effective Date:

<u>10/01/2021</u>

Expiration Date:

09/30/2022

Description of:

OPERATION OF THE HEALTH DEPARTMENT

Department:

<u>HD</u>

Department Monitor: CHAPMAN

Monitor's Telephone #: 850-833-9240

Monitor's FAX # or E-mail: KCHAPMAN@MYOKALOOSA.COM

Closed:

Cc: BCC RECORDS

Mission:

To protect, promote & improve the health of all people in Florida through integrated state, county & community efforts.



Ron DeSantis Governor

Joseph A. Ladapo, MD, PHD State Surgeon General

Vision: To be the Healthiest State in the Nation

November 30, 2021

The Honorable Carolyn Ketchel Okaloosa Board of County Commissioners 302 N Wilson Street, Suite 203 Crestview, FL 32536 CONTRACT: C97-0025-HD FLORIDA DEPARTMENT OF HEALTH OPERATION OF THE HEALTH DEPARTMENT EXPIRES: 09/30/2022

RE: FY 20-21 Contract between the Okaloosa Board of County Commissioners and the Department of Health for operation of the Okaloosa County Health Department

Dear Chairman Ketchel:

The above-referenced Core Contract and Section 154.02, Florida Statutes, require that the Department of Health submit quarterly reports to the County with the following information.

As specified in Section 4., Paragraph d., enclosed are updated Attachment II Part II and Part III Revenue and Expenditure Attachments. These attachments reflect any revenue or expenditure adjustments since the previous guarter.

As specified in Section 6., Paragraphs o.i and ii, also enclosed are the DE385L1 Contract Management Variance Report and the DE580L1 Analysis of Fund Equities Report. A written explanation is provided for any service level expenditure variance that deviates more than 25 percent from the planned service expenditure amount and exceeds three percent of the total planned expenditures for the corresponding level of service at the end of the contract year.

If you have any questions, please feel free to contact Alexis Wallace at (850)344-0516.

Sincerely,

Elizabeth Smith Smith Spirit Visions 0.9 DOH, CN-Ekzebeth Smith Sm

Elizabeth Smith, MSN, RN Health Officer Okaloosa County Health Department

Enclosures

Cc: Demonica Connell, Office of Budget and Revenue Management

1. GENERAL REVENUE - STATE 015040 AIDS PATIENT CARE 100.000 n 100.000 0 100,000 015040 AIDS PREVENTION & SURVEILLANCE · GENERAL REVENUE 20.920 0 20.920 n 20.920 015040 CHD · TB COMMUNITY PROGRAM 55,108 0 55,108 n 55.108 015040 CORONAVIRUS GENERAL REVENUE 484,770 n 484 770 0 484,770 DENTAL SPECIAL INITIATIVE PROJECTS 015040 10.252 n 10,252 0 10.252 FAMILY PLANNING GENERAL REVENUE 015040 61.769 0 61,769 0 61.769 015040 PRIMARY CARE PROGRAM 245.068 0 245.068 O 245.068 SCHOOL HEALTH SERVICES · GENERAL REVENUE 015040 177.240 n 177,240 O 177,240 015050 CHD GENERAL REVENUE NON-CATEGORICAL 1.681.640 0 1,681,640 0 1.681,640 GENERAL REVENUE TOTAL 2,836,767 0 2.836,767 0 2 836 767 2. NON GENERAL REVENUE - STATE 015010 TOBACCO STATE AND COMMUNITY INTERVENTIONS 150 688 0 150.688 0 150.688 NON GENERAL REVENUE TOTAL 150.688 n 150.688 O 150,688 3. FEDERAL FUNDS - STATE AIDS DRUG ASSISTANCE PROGRAM ADMIN HQ 31,479 0 31,479 0 31 479 WIC BREASTFEEDING PEER COUNSELING PROG 007000 28,200 28.200 0 0 28,200 007000 COASTAL BEACH WATER QUALITY MONITORING 8.344 0 8,344 0 8,344 007000 COMPREHENSIVE COMMUNITY CARDIO - PHBG 27,990 0 27,990 0 27.990 ELC COVID ENHANCED DETECTION EXPANSION GRANT 007000 1,135,406 0 1.135.406 n 1.135.406 EPID & LAB FOR INFECTIOUS DISEASE COVID-19 007000 117.564 Λ 117,564 0 117,564 007000 FAMILY PLANNING TITLE X - GRANT 213.937 0 213,937 0 213,937 007000 HURRICANE CRISIS COAG ENVIRONMENTAL HEALTH 4.500 0 4.500 0 4 500 007000 IMMUNIZATION & VACCINES CHILDREN COVID 19 RESPON 640,623 0 640,623 0 640,623 IMMUNIZATION & VFC COVID RESPONSE FOR VACCINES 007000 51.558 O 51,558 O 51,558 007000 IMMUNIZATION ACTION PLAN 43,423 0 43,423 0 43,423 007000 MCH SPECIAL PRICT UNPLANNED PREGNANCY 40,187 0 40,187 0 40,187 MCH BLOCK GRANT FLORIDA'S HEALTHY BABIES 007000 16,342 16,342 0 n 16,342 007000 BASE COMMUNITY PREPAREDNESS CAPABILITY 90,216 0 90,216 0 90,216 BASE PUB HLTH SURVEILLANCE & EPI INVESTIGATION 007000 58,590 0 58,590 Û 58 590 007000 BASE REGIONAL PREPAREDNESS CAPABILITY 186,315 O 186 315 a 186.315 007000 WIC PROGRAM ADMINISTRATION 824.163 0 824,163 0 824,163 FEDERAL FUNDS TOTAL 3,518,837 0 3.518.837 3,518,837 4. FEES ASSESSED BY STATE OR FEDERAL RULES \cdot STATE 001020 CHD STATEWIDE ENVIRONMENTAL FEES 122.186 0 122.186 0 122,186 001092 CHD STATEWIDE ENVIRONMENTAL FEES 231,236 231,236 0 0 231,236 ON SITE SEWAGE DISPOSAL PERMIT FEES 001206 19,990 0 19.990 0 19.990 SANITATION CERTIFICATES (FOOD INSPECTION) 001206 2.872 n 2.872 n 2,872 001206 SEPTIC TANK RESEARCH SURCHARGE 3.138 0 3,138 0 3,138 001206 SEPTIC TANK VARIANCE FEES 50% 150 0 150 0 150 001206 PUBLIC SWIMMING POOL PERMIT FEES-10% HQ TRANSFER 8.963 0 8.963 8.963

unice de la constant		nation .	医多种腺形态	006050	
001206 DRINKING WATER PROGRAM OPERATIONS	95	0	95	0	` 95
001206 TANNING FACILITIES	265	0	265	0	265
001206 ONSITE SEWAGE TRAINING CENTER	1.557	0	1,557	0	1.557
001206 MOBILE HOME & RV PARK FEES	1.299	0	1,299	0	1,299
FEES ASSESSED BY STATE OR FEDERAL RULES TOTAL	391,751	0	391,751	0	391,751
5. OTHER CASH CONTRIBUTIONS - STATE:					
b. OTHER CASH CONTRIBUTIONS STATE.	0	0	0	0	0
090001 DRAW DOWN FROM PUBLIC HEALTH UNIT	217,679	0	217,679	0	217,679
OTHER CASH CONTRIBUTION TOTAL	217,679	0	217,679	0	217,679
OTHER ORDIT CONTRIBUTION TOTAL	211,013	V	217,070	v	211,015
6. MEDICAID - STATE/COUNTY:					
001057 CHD CLINIC FEES	0	164,559	164,559	0	164,559
001148 CHD CLINIC FEES	0	1,067,464	1.067.464	0	1.067,464
MEDICAID TOTAL	0	1.232.023	1,232,023	0	1,232,023
7. ALLOCABLE REVENUE - STATE:					
018000 CHD LOCAL ENVIRONMENTAL FEES	9,669	0	9,669	0	9,669
ALLOCABLE REVENUE TOTAL	9.669	0	9.669	0	9,669
8. OTHER STATE CONTRIBUTIONS NOT IN CHD TRUST FUND · STATE					
ADAP	0	0	0	239,434	239,434
PHARMACY DRUG PROGRAM	0	0	0	18,320	18,320
WIC PROGRAM	0	0	0	3,340,174	3.340,174
BUREAU OF PUBLIC HEALTH LABORATORIES	0	0	0	22,287	22,287
IMMUNIZATIONS	0	0	0	567.049	567,049
OTHER STATE CONTRIBUTIONS TOTAL	0	0	0	4.187,264	4.187,264
9. DIRECT LOCAL CONTRIBUTIONS - BCC/TAX DISTRICT					
008005 CHD LOCAL REVENUE & EXPENDITURES	Û	601,661	601,661	0	601,661
008040 LOCAL COVID-19 RESPONSE	0	571,077	571,077	0	571.077
008040 LOCAL COVID-19 RESPONSE · VACCINATION	0	298,314	298,314	0	298,314
DIRECT COUNTY CONTRIBUTIONS TOTAL	0	1.471,052	1,471,052	0	1.471,052
10. FEES AUTHORIZED BY COUNTY ORDINANCE OR RESOLUTION - COUNTY					
001073 340B PRESCRIPTION DRUG SERVICE AGREEMENT	0	1,403,423	1,403,423	0	1,403,423
001073 CHD CLINIC FEES	0	22,750	22,750	0	22,750
001077 CHD CLINIC FEES	0	57,988	57,988	0	57,988
001094 CHD LOCAL ENVIRONMENTAL FEES	0	289,909	289,909	0	289,909
001110 VITAL STATISTICS CERTIFIED RECORDS	0	304.705	304,705	0	304,705
FEES AUTHORIZED BY COUNTY TOTAL	0	2,078,775	2,078,775	0	2.078,775
- <u>-</u>		•			
11. OTHER CASH AND LOCAL CONTRIBUTIONS - COUNTY					
001029 340B PRESCRIPTION DRUG SERVICE AGREEMENT	0	511.448	511,448	0	511,448
001029 CHD CLINIC FEES	0	81,621	81,621	0	81,621

			bis da i b		
001090 CHD CLINIC FEES		393	393	0	393
007010 RYAN WHITE TITLE III - DIRECT TO CHD	0		259,285	0	259,285
007010 RYAN WHITE TITLE III - DIRECT TO CHD	0	259,285 70,015	70,015	0	70,015
007010 RYAN WHITE TILLE III - DIRECT TO CHD	0	35,702	35,702	0	35,702
010300 STATE UNDERGROUND PETROLEUM RESPONSE ACT	0	3,650	3.650	0	3.650
011001 HEALTHY START DATA MANAGEMENT	0	2,993	2,993	0	2,993
031000 CHD CLINIC FEES	0	130.663	130.663	0	130,663
090002 DRAW DOWN FROM PUBLIC HEALTH UNIT	0	•798,432	•798,432	0	·798.432
OTHER CASH AND LOCAL CONTRIBUTIONS TOTAL	0	297.338	297,338	0	297,338
12. ALLOCABLE REVENUE · COUNTY					
018000 CHD LOCAL ENVIRONMENTAL FEES	0	9,669	9,669	0	9,669
COUNTY ALLOCABLE REVENUE TOTAL	0	9,669	9,669	0	9,669
13. BUILDINGS · COUNTY					
ANNUAL RENTAL EQUIVALENT VALUE	0	0	0	768.890	768.890
JANITORIAL	0	0	0	76,000	76,000
UTILITIES	0	0	0	O	0
BUILDING MAINTENANCE	0	0	0	0	0
GROUNDS MAINTENANCE	0	0	0	0	0
INSURANCE	0	0	0	O	0
OTHER (Specify)	0	0	0	0	0
OTHER (Specify)	0	0	0	0	0
BUILDINGS TOTAL	0	0	0	844,890	844.890
14. OTHER COUNTY CONTRIBUTIONS NOT IN CHD TRUST FUND - COUNTY					
EQUIPMENT / VEHICLE PURCHASES	0	0	0	0	0
VEHICLE INSURANCE	0	0	0	0	0
VEHICLE MAINTENANCE	0	0	0	0	0
OTHER COUNTY CONTRIBUTION (SPECIFY)	0	0	0	0	0
OTHER COUNTY CONTRIBUTION (SPECIFY)	0	0	0	0	0
OTHER COUNTY CONTRIBUTIONS TOTAL	0	0	0	0	0
GRAND TOTAL CHD PROGRAM	7,125,391	5.088,857	12,214,248	5.032.154	17,246,402

(2) (1) (1) (1) (1) (1) (1) (1) (1) (1) (1										
A. COMMUNICABLE DISEASE CONTROL:										
IMMUNIZATION (101)	29.63	31.676	41,279	363,038	311,252	363,038	311,252	1,021,401	327,179	1,348,580
SEXUALLY TRANS. DIS. (102)	5.06	1,522	2,775	131,039	112,347	131,039	112,348	8,330	478,443	486,773
HIV/AIDS PREVENTION (03A1)	0.45	0	683	7,997	6,856	7,997	6,855	29,705	0	29,705
HIV/AIDS SURVEILLANCE (03A2)	0.00	0	0	0	0	0	0	0	0	0
HIV/AIDS PATIENT CARE (03A3)	11.67	338	1,308	497,820	426,809	497.820	426,808	97.783	1,751,474	1,849,257
ADAP (03A4)	0.83	151	441	11.315	9,701	11.315	9,701	42,032	0	42,032
TUBERCULOSIS (104)	1.03	26	385	22,920	19,651	22.920	19,652	85,143	0	85,143
COMM. DIS. SURV. (106)	31.17	0	12,072	911,145	781,175	911,145	781,176	2,463,565	921,076	3,384,641
HEPATITIS (109)	0.02	0	0	586	502	586	503	2,177	0	2,177
PREPAREDNESS AND RESPONSE (116)	8.19	0	161	148,358	127,196	148,358	127,196	551,108	0	551,108
REFUGEE HEALTH (118)	0.00	0	0	0	0	0	0	0	0	0
VITAL RECORDS (180)	1.61	8,192	20.433	27,141	23,270	27.141	23,270	0	100,822	100,822
COMMUNICABLE DISEASE SUBTOTAL	89.66	41.905	79,537	2,121.359	1,818.759	2,121,359	1,818,761	4,301,244	3,578,994	7,880.238
B. PRIMARY CARE:										
CHRONIC DISEASE PREVENTION PRO (210)	1.10	2,354	153	21.993	18,856	21.993	18,856	81,698	0	81,698
WIC (21W1)	17.16	7,144	44.282	315,667	270,639	315,667	270,639	1,172,612	0	1,172,612
TOBACCO USE INTERVENTION (212)	2.84	0	448	26.420	22.651	26.420	22,652	98,143	0	98,143
WIC BREASTFEEDING PEER COUNSELING (21W2)	1.64	0	3,039	11,181	9,587	11,181	9,587	41,536	0	41,536
FAMILY PLANNING (223)	13.54	4,050	7,824	238,627	204,588	238,627	204,589	435,578	450,853	886,431
IMPROVED PREGNANCY OUTCOME (225)	0.00	0	0	0	0	0	0	0	0	0
HEALTHY START PRENATAL (227)	0.12	2,495	10,365	1.723	1,477	1,723	1,478	0	6,401	6,401
COMPREHENSIVE CHILD HEALTH (229)	0.00	0	0	0	0	0	0	0	0	0
HEALTHY START CHILD (231)	0.00	0	0	0	0	0	0	0	0	0
SCHOOL HEALTH (234)	3.21	0	256,213	47.717	40,910	47.717	40,909	177,253	0	177,253
COMPREHENSIVE ADULT HEALTH (237)	0.24	237	279	3,767	3,230	3,767	3,230	8,166	5,828	13,994
COMMUNITY HEALTH DEVELOPMENT (238)	3.61	0	510	29,011	24,872	29.011	24,872	107,766	0	107,766
DENTAL HEALTH (240)	12.02	3,927	7,029	259,412	222,409	259,412	222,409	135,316	828,326	963,642
PRIMARY CARE SUBTOTAL	55.48	20.207	330,142	955,518	819,219	955,518	819,221	2,258,068	1,291,408	3,549,476
C. ENVIRONMENTAL HEALTH:										
Water and Onsite Sewage Programs										
COSTAL BEACH MONITORING (347)	0.27	335	349	5,762	4,941	5.762	4,941	21,406	0	21,406
LIMITED USE PUBLIC WATER SYSTEMS (357)	0.27	12	49	4.909	4,209	4,909	4,210	17,949	288	18,237
PUBLIC WATER SYSTEM (358)	0.00	0	0	0	0	0	0	0	0	0
PRIVATE WATER SYSTEM (359)	0.03	0	14	632	542	632	542	1,429	919	2,348
ONSITE SEWAGE TREATMENT & DISPOSAL (361)	4.77	1,147	2,186	89,211	76,486	89.211	76,485	201,735	129,658	331,393
Group Total	5.34	1.494	2,598	100,514	86.178	100.514	86,178	242,519	130,865	373,384
Facility Programs										
TATTOO FACILITY SERVICES (344)	0.00	0	0	0	0	0	0	o	o	0

FOOD HYGIENE (348)	1.02	192	709	17.693	15,169	17.693	15,168	52,739	12,984	65,723
BODY PIERCING FACILITIES SERVICES (349)	0.00	0	0	0	13.108	17.050	0	0	0	05,725
GROUP CARE FACILITY (351)	0.59	83	157	11.431	9,801	11.431	9,801	24,923	17,541	42.464
MIGRANT LABOR CAMP (352)	0.29	0	0	826	708	826	709	3,069	0	3,069
HOUSING & PUB. BLDG. (353)	0.00	0	0	0	0	0	0	0	0	0
MOBILE HOME AND PARK (354)	0.95	103	316	15.747	13,501	15,747	13,502	56,553	1,944	58,497
POOLS/BATHING PLACES (360)	1.36	447	1,688	23,561	20.200	23.561	20,201	37,672	49,851	87,523
BIOMEDICAL WASTE SERVICES (364)	0.00	0	0	0	0	0	0	0	0	0
TANNING FACILITY SERVICES (369)	0.07	17	62	1,219	1,045	1,219	1,045	2,908	1,620	4,528
Group Total	4.28	842	2,932	70,477	60.424	70.477	60,426	177,864	83,940	261,804
Groundwater Contamination										
STORAGE TANK COMPLIANCE SERVICES (355)	0.00	0	0	0	0	0	o	0	0	0
SUPER ACT SERVICES (356)	0.09	0	5	1,669	1,430	1,669	1,430	2,548	3,650	6,198
Group Total	0.09	0	5	1,669	1,430	1,669	1,430	2,548	3,650	6,198
Community Hygiene										
COMMUNITY ENVIR. HEALTH (345)	0.00	0	0	0	0	0	0	0	0	0
INJURY PREVENTION (346)	0.00	0	0	721	619	721	619	2,680	0	2,680
LEAD MONITORING SERVICES (350)	0.00	0	0	0	0	0	0	0	0	0
PUBLIC SEWAGE (362)	0.00	0	0	0	0	0	0	0	0	0
SOLID WASTE DISPOSAL SERVICE (363)	0.00	0	0	0	0	0	0	0	0	0
SANITARY NUISANCE (365)	0.40	270	351	6,914	5,928	6,914	5,929	25,685	0	25.685
RABIES SURVEILLANCE (366)	1.20	72	252	15,589	13.365	15,589	13,364	57,907	0	57. 9 07
ARBORVIRUS SURVEIL. (367)	0.00	0	0	0	0	0	0	0	0	0
RODENT/ARTHROPOD CONTROL (368)	0.00	0	0	0	0	0	0	0	0	0
WATER POLLUTION (370)	0.00	0	0	0	0	0	0	0	0	0
INDOOR AIR (371)	0.00	0	0	0	0	0	0	0	0	0
RADIOLOGICAL HEALTH (372)	0.00	0	0	0	0	0	0	0	0	0
TOXIC SUBSTANCES (373)	0.00	0	0	0	0	0	0	0	0	0
Group Total	1.60	342	603	23,224	19,912	23.224	19,912	86,272	0	86,272
ENVIRONMENTAL HEALTH SUBTOTAL	11.31	2,678	6,138	195,884	167,944	195,884	167,946	509,203	218,455	727,658
D. NON-OPERATIONAL COSTS:										
NON-OPERATIONAL COSTS (599)	0.00	0	0	4,469	3,831	4,469	3,831	16,600	0	16,600
ENVIRONMENTAL HEALTH SURCHARGE (399)	0.00	0	0	10.318	8,846	10,318	8,847	38,329	0	38,329
MEDICAID BUYBACK (611)	0.00	0	0	524	449	524	450	1,947	0	1,947
NON-OPERATIONAL COSTS SUBTOTAL	0.00	0	0	15.311	13.126	15,311	13,128	56,876	0	56,876
TOTAL CONTRACT	156.45	64,790	415,817	3,288.072	2,819,048	3,288,072	2,819,056	7,125,391	5,088,857	12,214,248

					Yor Penick 1	Co 10 0 1/20 20 00 04/30/2020	1202705760-0					
Communicable Disease Section	agraes.		j.								ij	ij
01:Immunization	15.72	29.63	-46.95	19,662	31,676	-37.93	30.062	41.279	71.75	C1 138 574 48	on one or cap	
02:Sexually Trans. Dfs.	6.84	5.06	35.18	1,695	1,522	11.37	3,246	2,775	16.97	\$495,978,54	5486,773,00	1.89
03:AIDS	15.79	12.95	21.93	308	489	-37.01	1,174	2.432	-51.73	\$1.934,839.51	\$1,920,994.00	0.72
04: Tuberculosis	7.	1.03	49.51	16	26	-38.46	449	385	16.62	\$64,077.19	\$85,143.00	-1.25
Ob:Comm. Dis. Surv.	41.63	31.17	33.56	0	О		51,093	12.072	323.24	\$3.029,260.84	\$3.384,641.00	-10.50
09:Hepatitis	0.00	0.02	-100.00	55	c		22	0		\$28.15	\$2,177.00	-98.71
16.Preparedness and Response	23.55	8.14	187.55	ð	9		34	161	.78.88	\$486.537.95	\$551,108.00	-11.72
18:Refugee Health	0.00	0.00	: .	0	0		0	. 0		80.00	20.00	
BO:Vital Records	2.33	1.61	44.72	8.503	8,192	3.80	22.343	20,433	9.35	\$117,161.98	\$100,822.00	16.21
Communicable Disease Totals	G-101	98,00	14.79	90,73	8,4		5		1	25,000,000	9.862.88	*
Primary Care Section												
10:Chronk Disease Prevention Pro	2.67	1.10	142.73	193	2,354	-91.80	217	153	41.83	\$101,887,80	\$81.698.00	24.71
12:Tobacco Use Intervention	3.74	2.84	31.69	D	0			448	80.54	\$110.609.92	\$98,143.00	12.70
21:WIC	20.70	18.80	10,11	5,260	7,144	-26.37	34,05!	47,321	-28.04	\$1,679,86	\$1,214,148,(3)	90 01-
23. Family Planning	15.96	13.54	17.87	3,307	4,050	-18.35	5,960	7.824	-23.82	\$899,167.54	\$886,431.00	4.
25:Improved Pregnancy Outcome	0.00	0.00		С	0		0	0		\$0.00	\$0.00	
27:Healthy Start Prenatal	0.11	0.12	4.33	1.939	2,495	-22.28	6.736	10.365	-35.01	\$4,744.07	\$6,401.00	-25.89
29:Comprehensive Child Health	0.00	0.00		9	0			0		\$0.00	\$0.00	
31:Healthy Start Child	0.00	0.00		717	0		2,619	0		541.76	\$0.00	:
34:School Health	3.74	3.21	16.51	0	0		199,111	256,213	67.22.	\$179,810.60	\$177.253.00	4
37:Comprehensive Adult Heatth	60:0	0.24	-62.50	25.6	237	-60.76	117	279	-58.06	59,183,39	\$13,994.00	-34.38
38:Community Health Development	2.05	3.61	-43.21	0	0		52	510	08.80	\$99,085.57	\$107,766.00	-8.05
40: Dental Health	11.51	12.02	-4.24	3,742	3,927	4.71	5,948	7.029	1.15	\$946,581.13	\$963.642.00	477
Sales Care Transfer									NAMES OF TAXABLE PARTY OF TAXABLE PARTY.			27.1-

Sewage	5.35	5.35 5,34 0.19	0.19	1,632	1,494	9.24	2,914	2,598	12.16	\$361.785.47	\$373,384.00	47.14
2:Facility Programs	20.0	4.28 18.46	18.46	1,309	842	55.46	2,515	2,932	-14.22	5258,035,77	\$261,804.00	-1 44
3:Groundwater Contamination Program	0.24	60.0	0.09 166.67	0		-	6 0	ις.	90'09	\$10,956.80	\$6,198.00	76.78
4: Community Hygiene	1.70	1.60	6.25	302	342	-11.70	402	603	-33.33	\$85.695.64	\$86,272.00	19:0-
Environmental Spatth Totals					1 6							



Okaloosa DE580 Analysis of Fund Equities Report

Note: This report is based upon Schedule C, FIRS and year-to-date FLAIR transactions as of 09/30/2021

Get this report as an Excel worksheet...

Okaloosa CHD (643646) DE580 Analysis of Fund Equities Report for fiscal year 2021-2022 as of 09/30/2021

65400	Actual Year so-Date (hrough Sep)				
	Teller (medical property)				Centified	4-2-2-1
OCA	OCA THUE	Beginning	Revenues	Expenditures	Forward	Cash
		Cash	YTD	YTD	Expenditures YTD	YTO
State						
1E000	ON SITE SEWAGE DISPOSAL PERMIT FEES	2,269.20	64,025.00	32,985,19	0.00	33,309.01
10000	SANITATION CERTIFICATES (FOOD INSPECTION)	0.00	2,439,25	1,590.50	0.00	848.75
4B000	ADS PATIENT CARE	275314	25,000.00	23,315.02	2,253,84	1,884.98
4BAPS	AIDS PREVENTION & SURVEILLANCE - GENERAL REVENUE	0.00	5,230.00	2,423.35	0.00	2,806.65
7F000	CHD - TB COMMUNITY PROGRAM	(60.00)	11,194.00	11,811,49	0.00	(677.49)
97/000	STATE UNDERGROUND PETROLEUM RESPONSE ACT	0.00	0.00	8.76	0.00	(8.76)
ADA22	AIDS DRUG ASSISTANCE PROGRAM ADMIN HQ	(5,327.74)	10,356.18	6,608.52	0.00	(1,580.08)
ADA23	AIDS DRUG ASSISTANCE PROGRAM ADMIN HQ	0.00	0.00	0.00	0.00	0.00
B9000	SEPTIC TANK RESEARCH SURCHARGE	375.00	795.00	0.00	0.00	1,170.00
BPC19	WIC BREASTFEEDING PEER COUNSELING PROG	(840.40)	2,382.42	1,503.48	602.34	(563.80)
BPC20	WIC BREASTFEEDING PEER COUNSELING PROG	257.40	2,183.32	2,450.79	0.00	(10.07)
BPC21	WIC BREASTFEEDING PEER COUNSELING PROGRAMMENT AND	0.60	0.00	0.00	0.00	0.00
BY000	SEPTIC TANK VARIANCE FEES 50%	0.00	0.00	0.00	0.00	0.00
CBM21	COASTAL BEACH WATER QUALITY MONITORING	(477.41)	1,744.42	1,396.76	0.00	(129.75)
CBM22	COASTAL BEACH WATER QUALITY MONITORING	0.00	272.52	926.36	0.00	(653.84)
CIP20	COMPREHENSIVE COMMUNITY CARDIO - PHBG	(15,041.00)	20,609.44	8,437.55	0.00	(2,869.11)
CIP21	COMPREHENSIVE COMMUNITY CARDIO - PHBG	0.00	0.00	0.00	0.00	0.00
DNSPJ	DENTAL SPECIAL INITIATIVE PROJECTS	0.00	1,699.00	0.00	0.00	1,699.00
ECD21	ELC COVID ENHANCED DETECTION EXPANSION GRANT	(78,790.74)	332,026.90	208,316.23	39,614.16	5,305.77
ECP20	EPID & LAB FOR INFECTIOUS DISEASE COVID-19	(36,100.46)	36,100.46	0.00	0.00	0.00
ECR20	EPID & LAB FOR INFECTIOUS DISEASE COVID-19	(1,341,66)	22,286,38	15,800.30	3,874,83	1,269.59
ENVFE	CHD STATEWIDE ENVIRONMENTAL FEES	4,370.67	63,040.45	43,600.87	4,370.67	19,439.58
FMP22	FAMILY PLANNING TITLE X - GRANT	0.00	72,850.85	92,150.93	0.00	(19,300.08)
FMPGR	FAMILY PLANNING GENERAL REVENUE	0.00	15,443.00	0.00	0.00	15,443.00
HUEH9	HURRICANE CRISIS COAG ENVIRONMENTAL HEALTH	(1,143.71)	1,143,71	0.00	0.00	0.00
IC3R1	IMMUNIZATION & VACCINES CHILDREN COVID 19 RESPON	•	(225,409.74)	47,550.66	1,113.43	(5,123.88)
JCV21	IMMUNIZATION & VFC COVID RESPONSE FOR VACCINES	(4,383.37)	4,808,97	0.00	0.00	0.00
IMM18	IMMUNIZATION ACTION PLAN	(205.11)	0.00	0.00	0.00	(205.11)
IMM21	IMMUNIZATION ACTION PLAN	(8,187.69)	8,187.69	102.89	937.42	(1,040.31)
IMM22	IMMUNIZATION ACTION PLAN	0.00	5,357,65	0,938.55	0.00	(1,580.90)
K3000	PUBLIC SWIMMING POOL PERMIT FEES-10% HQ TRANSFER	5,712.50	3,212.50	8,925.00	0.00	0.00
M5000	DRINKING WATER PROGRAM OPERATIONS	9.00	52.50	54.00	0.00	7.50
MC231	MCH SPECIAL PRICT UNPLANNED PREGNANCY	0.00	1,213,30	1,581,34	0.00	(368,04)
MCHB0	MCH BLOCK GRANT FLORIDAS HEALTHY BABIES	(4,830.00)	•	0.00	0.00	0.00
MCHB1	MCH BLOCK GRANT FLORIDAS HEALTHY BABIES	0.00	0.00	0.00	0.00	0.00
NCGRV	CHD GENERAL REVENUE NON-CATEGORICAL	17,037.47	420,410.00	325,803.17	17,037,47	94,506.83
PCG00	PRIMARY CARE PROGRAM	0.71	61,267.00		0.00	21,632.82
PHCP1	BASE COMMUNITY PREPAREDNESS CAPABILITY	(6,158.72)	7,420.95	0.00	1,060.07	202.16
ng für Stein ist.				este allegation	MARKELER STATELIA	an Stude Otto

PHCP2	BASE COMMUNITY PREPAREDNESS CAPABILITY	0.00	27,068,38	31,890,02	0.00	(4,821.84)
PHEI0	BASE PUB HLTH SURVEILLANCE & EPI INVESTIGATION	65.28	0.00	0.00	0.00	65.28
PHEI1	BASE PUB HLTH SURVEILLANCE & EPI INVESTIGATION	(18,243.51)	18,990.17	0.00	906.48	(159.82)
PHEI2	BASE PUB HUTH SURVEILLANCE & EPI INVESTIGATION	# d = # # 0.00	12,061,82	15,310.96	0.00	(3,240,14)
PHRP0	BASE REGIONAL PREPAREDNESS CAPABILITY	342.21	0.00	0.00	0.00	342.21
PHRP1	BASE REGIONAL PREPAREDNESS CAPABILITY	(7,422.79)	13,169.32	3,247.83	2,498.70	0.00
PHRP2	BASE REGIONAL PREPAREDNESS CAPABILITY	0.00	27,899.74	36,580.45	0.00	(6,660.71)
R9000	TANNING FACILITIES	0.00	234.00	202.50	0.00	31.50
RSIRB	PUBLIC HLTH RESEARCH - IRB PROGRAM	2,094.00	0.00	0.00	0.00	2,094.00
SCHGR	SCHOOL HEALTH SERVICES - GENERAL REVENUE	5,148.33	44,310.00	41,245,20	3,473,50	4,739.63
SEWTN	ONSITE SEWAGE TRAINING CENTER	140.00	330.00	0.00	0.00	470.00
TCI21	TOBACCO STATE AND COMMUNITY INTERVENTIONS	85,314.95	0.00	2,355.93	1,485.65	81,473.37
TCI22	TOBACCO STATE AND COMMUNITY INTERVENTIONS	Č00	44,724.00	30,071.66	0.00	14,652.34
UQ000	MOBILE HOME & RV PARK FEES	0.00	1,053.00	918.60	0.00	134.40
WIC21	WIC PROGRAM ADMINISTRATION	(29,603.97)	175,154.73	171,890.31	11,959.00	(38,298.55)
WIC22	WIC PROGRAM ADMINISTRATION	0.00	0.00	0.00	0.00	0.00
	State Total	472 482.74	1,246,742.66	1,217,730.06	91,187.56	214 BOT 59
	the state of the s					
Local					4	***
340BP	340B PRESCRIPTION DRUG SERVICE AGREEMENT	535,897.27	460,026.45	423,728.83	3,639.44	568,555.45
CLFEE	CHD CLINIC FEES	249,687.87	342,427.20	328,126.28	29,566.31	234,422.48
COR19	CORONAVIRUS	(75.00)	0.00	0.00	0.00	(75.00)
ENVLF :	CHD LOCAL ENVIRONMENTAL FEES	489,829.78	103,940.55	38,598.18	0.00	555,172.15
ICGOV	LOCAL COVID-19 RESPONSE - VACCINATION	(231,130.87)	0.00	0.00	11.74569747778862444444	(247,546.07)
JV000	MITAL STATISTICS CERTIFIED RECORDS	149,593.44	85,305.00	69,866.09	910.84	164,101.51
LOGOV	CHD LOCAL REVENUE & EXPENDITURES	(20,149.66)	150,930.99	108,680.53	29,537.49	(7,436.69)
MLH2A	MIGRANT LABOR HOUSING INSPECTION H-2A PROGRAM	260.82	0.00	156.50	0.00	104.32
PSL22	POOL SAFETY CNTY GRANT - US CPS COMMISSION	0.00	0.00		0.00	0.00
RWT22	RYAN WHITE TITLE III - DIRECT TO CHD	(28,439.02)	77,292.88	69,532,85	6,792.19	(27,471.18)
RWT23	RYAN WHITE TITLE III - DIRECT TO CHD	0.00 <u>44104</u> 6748866666 (441066	0.00	0.00	0.00	0.00
SALGS	CHD SALE OF SERVICES IN OR OUTSIDE OF STATE GOVT	0.00	4.0	(115.05)	0.00	115.05
TFAH9.	TRUST FOR AMERICAS HEALTH AGREEMENT	5,000.00	0.00	0.00	0.00	5,000.00
TSIRM	HURRICANE IRMA EXECUTIVE ORDER 17-235	17.00	0.00	0.00	0.00	17.00
XXXXC	All Collocated OCAs	0.00	0.00	7,246.00	0.00	(7,246.00)
	Specified by the Local Total	1,160,497,63	1,210,923,07	1,045,840,21	86,861.47	1,297,713,83
	Grand Total	1,326,673.86	2.866 BEE 75	2,263,570,27	178.040.04	1,481,120,31
	A STATE OF THE PROPERTY OF THE	(Targets) and				

PROCUREMENT/CONTRACT/LEASE INTERNAL COORDINATION SHEET

Procurement/Contract/Lease Number: 97-005-HD Tracking Number: 133-8
Procurement/Contractor/Lessee Name: 00 H Grant Funded: YESNO_X
Purpose: Offration of Heath Upritut
Date/Term: 930/2022 1. © GREATER THAN \$100,000
Department #: 2. GREATER THAN \$50,000
Account #: 3. \$50,000 OR LESS
Amount: (601, 661.00)
Department: BCC Dept. Monitor Name: Hafstad
Purchasing Review Procurement or Contract/Lease requirements are met:
When Date: 9-1-21
Purchasing Manager or designee Jeff Hyde, DeRita Mason, Jesica Darr, Angela Etheridge
2CFR Compliance Review (if required)
Approved as written: No Fedral Grant Name:
Grants Coordinator
Risk Management Review /
Approved as written: Seo snaw attack 91-21
Risk Manager or designee Lisa Price
County Attorney Review
Approved as written: See mail attack Date: 94-21
County Attorney Lynn Hoshihara, Kerry Parsons or Designee
Department Funding Review
Approved as written:
Approved as written:
Date:

Revised September 22, 2020

DeRita Mason

From: Lynn Hoshihara

Sent: Wednesday, September 1, 2021 8:39 AM

To: DeRita Mason
Cc: Lisa Price

Subject: Re: Any chance of getting the Health Department Core Contract Coordinated :)

This is approved as to legal sufficiency.

Lynn M. Hoshihara County Attorney Okaloosa County, Florida

Please note: Due to Florida's very broad public records laws, most written communications to or from County employees regarding County business are public records, available to the public and media upon request. Therefore, this written e-mail communication, including your e-mail address, may be subject to public disclosure.

From: DeRita Mason

Sent: Wednesday, September 1, 2021 9:33:11 AM

To: Lynn Hoshihara
Cc: Lisa Price

Subject: FW: Any chance of getting the Health Department Core Contract Coordinated :)

Good morning,

Can you ladies look at this quickly?

Roland wants to get it on the agenda for next week.

Thank you.

DeRita Mason



DeRita Mason, CPPB, NIGP-CPP Senior Contracts and Lease Coordinator Okaloosa County Purchasing Department 5479A Old Bethel Road Crestview, Florida 32536 (850) 689-5960 dmason@myokaloosa.com

DeRita Mason

From:

Lisa Price

Sent:

Wednesday, September 1, 2021 9:58 AM

To:

DeRita Mason

Subject:

RE: Any chance of getting the Health Department Core Contract Coordinated :)

This is approved by Risk.

Lisa Price
Risk Management
Public Records & Contracts Specialist
302 N Wilson Street, Suite 301
Crestview, FL. 32536
(850) 689-5979
lprice@myokaloosa.com



For all things Wellness please visit: http://www.myokaloosa.com/wellness

Due to Florida's very broad public records laws, most written communications to or from county employees regarding county business are public records, available to the public and media upon request. Therefore, this written e-mail communication, including your e-mail address, may be subject to public disclosure.

From: DeRita Mason <dmason@myokaloosa.com>
Sent: Wednesday, September 1, 2021 8:33 AM
To: Lynn Hoshihara <lhoshihara@myokaloosa.com>

Cc: Lisa Price < lprice@myokaloosa.com>

Subject: FW: Any chance of getting the Health Department Core Contract Coordinated:)

Good morning,

CONTRACT: C97-0025-HD

FLORIDA DEPARTMENT OF HEALTH

OPERATION OF THE HEALTH DEPARTMENT

FXPIRES: 09/30/2022

ONTRACT BETWEEN OKALOOSA COUNTY BOARD OF COUNTY COMMISSIONERS AND

STATE OF FLORIDA DEPARTMENT OF HEALTH FOR OPERATION OF THE OKALOOSA COUNTY HEALTH DEPARTMENT CONTRACT YEAR 2021-2022

This contract is made and entered into between the State of Florida, Department of Health ("State") and the Okaloosa County Board of County Commissioners ("County"), through their undersigned authorities, effective October 1, 2021.

RECITALS

- A. Pursuant to Chapter 154, Florida Statutes, the intent of the legislature is to "promote, protect, maintain, and improve the health and safety of all citizens and visitors of this state through a system of coordinated county health department services."
- B. County Health Departments were created throughout Florida to satisfy this legislative intent through "promotion of the public's health, the control and eradication of preventable diseases, and the provision of primary health care for special populations."
- C. Okaloosa County Health Department ("CHD") is one of the created County Health Departments.
- D. It is necessary for the parties hereto to enter into this contract in order to ensure coordination between the State and the County in the operation of the CHD.

NOW THEREFORE, in consideration of the mutual promises set forth herein, the sufficiency of which are hereby acknowledged, the parties hereto agree as follows:

- 1. <u>RECITALS</u>. The parties mutually agree that the foregoing recitals are true and correct and incorporated herein by reference.
- 2. <u>TERM</u>. The parties mutually agree that this contract shall be effective from October 1, 2021, through September 30, 2022, or until a written contract replacing this contract is entered into between the parties, whichever is later, unless this contract is otherwise terminated pursuant to the termination provisions set forth in paragraph 8. below.
- 3. <u>SERVICES MAINTAINED BY THE CHD</u>. The parties mutually agree that the CHD shall provide those services as set forth on Part III of Attachment II hereof, in order to maintain the following three levels of service pursuant to section 154.01(2), Florida Statutes, as defined below:
- a. "Environmental health services" are those services which are organized and operated to protect the health of the general public by monitoring and regulating activities in the environment which may contribute to the occurrence or transmission of disease. Environmental health services shall be supported by available federal, state and local funds

and shall include those services mandated on a state or federal level. Examples of environmental health services include, but are not limited to, food hygiene, safe drinking water supply, sewage and solid waste disposal, swimming pools, group care facilities, migrant labor camps, toxic material control, radiological health, and occupational health.

- b. "Communicable disease control services" are those services which protect the health of the general public through the detection, control, and eradication of diseases which are transmitted primarily by human beings. Communicable disease services shall be supported by available federal, state, and local funds and shall include those services mandated on a state or federal level. Such services include, but are not limited to, epidemiology, sexually transmissible disease detection and control, HIV/AIDS, immunization, tuberculosis control and maintenance of vital statistics.
- c. "Primary care services" are acute care and preventive services that are made available to well and sick persons who are unable to obtain such services due to lack of income or other barriers beyond their control. These services are provided to benefit individuals, improve the collective health of the public, and prevent and control the spread of disease. Primary health care services are provided at home, in group settings, or in clinics. These services shall be supported by available federal, state, and local funds and shall include services mandated on a state or federal level. Examples of primary health care services include, but are not limited to: first contact acute care services; chronic disease detection and treatment; maternal and child health services; family planning; nutrition; school health; supplemental food assistance for women, infants, and children; home health; and dental services.
- 4. <u>FUNDING</u>. The parties further agree that funding for the CHD will be handled as follows:
- a. The funding to be provided by the parties and any other sources is set forth in Part II of Attachment II hereof. This funding will be used as shown in Part I of Attachment II.
 - i. The State's appropriated responsibility (direct contribution excluding any state fees, Medicaid contributions or any other funds not listed on the Schedule C) as provided in Attachment II, Part II is an amount not to exceed \$4,226,743 (State General Revenue, State Funds, Other State Funds and Federal Funds listed on the Schedule C). The State's obligation to pay under this contract is contingent upon an annual appropriation by the Legislature.
 - ii. The County's appropriated responsibility (direct contribution excluding any fees, other cash or local contributions) as provided in Attachment II, Part II is an amount not to exceed \$601,661 (amount listed under the "Board of County Commissioners Annual Appropriations section of the revenue attachment).
- b. Overall expenditures will not exceed available funding or budget authority, whichever is less, (either current year or from surplus trust funds) in any service category. Unless requested otherwise, any surplus at the end of the term of this contract in the County Health Department Trust Fund that is attributed to the CHD shall be carried forward to the next contract period.

- c. Either party may establish service fees as allowed by law to fund activities of the CHD. Where applicable, such fees shall be automatically adjusted to at least the Medicaid fee schedule.
- d. Either party may increase or decrease funding of this contract during the term hereof by notifying the other party in writing of the amount and purpose for the change in funding. If the State initiates the increase/decrease, the CHD will revise the Attachment II and send a copy of the revised pages to the County and the Department of Health, Office of Budget and Revenue Management. If the County initiates the increase/decrease, the County shall notify the CHD. The CHD will then revise the Attachment II and send a copy of the revised pages to the Department of Health, Office of Budget and Revenue Management.
 - e. The name and address of the official payee to whom payments shall be made is:

County Health Department Trust Fund Okaloosa County 221 Hospital Dr. NE Fort Walton Beach, FL 32548

- 5. <u>CHD DIRECTOR/ADMINISTRATOR</u>. Both parties agree the director/administrator of the CHD shall be a State employee or under contract with the State and will be under the day-to-day direction of the Deputy Secretary for County Health Systems. The director/administrator shall be selected by the State with the concurrence of the County. The director/administrator of the CHD shall ensure that non-categorical sources of funding are used to fulfill public health priorities in the community and the Long Range Program Plan.
- 6. <u>ADMINISTRATIVE POLICIES AND PROCEDURES</u>. The parties hereto agree that the following standards should apply in the operation of the CHD:
- a. The CHD and its personnel shall follow all State policies and procedures, except to the extent permitted for the use of County purchasing procedures as set forth in subparagraph b., below. All CHD employees shall be State or State-contract personnel subject to State personnel rules and procedures. Employees will report time in the Health Management System compatible format by program component as specified by the State.
- b. The CHD shall comply with all applicable provisions of federal and state laws and regulations relating to its operation with the exception that the use of County purchasing procedures shall be allowed when it will result in a better price or service and no statewide Department of Health purchasing contract has been implemented for those goods or services. In such cases, the CHD director/administrator must sign a justification therefore, and all County purchasing procedures must be followed in their entirety, and such compliance shall be documented. Such justification and compliance documentation shall be maintained by the CHD in accordance with the terms of this contract. State procedures must be followed for all leases on facilities not enumerated in Attachment IV.
- c. The CHD shall maintain books, records and documents in accordance with the Generally Accepted Accounting Principles (GAAP), as promulgated by the Governmental

Accounting Standards Board (GASB), and the requirements of federal or state law. These records shall be maintained as required by the Department of Health Policies and Procedures for Records Management and shall be open for inspection at any time by the parties and the public, except for those records that are not otherwise subject to disclosure as provided by law which are subject to the confidentiality provisions of paragraphs 6.i. and 6.k., below. Books, records and documents must be adequate to allow the CHD to comply with the following reporting requirements:

- The revenue and expenditure requirements in the Florida Accounting Information Resource (FLAIR) System;
- ii. The client registration and services reporting requirements of the minimum data set as specified in the most current version of the Client Information System/Health Management Component Pamphlet;
- iii. Financial procedures specified in the Department of Health's Accounting Procedures Manuals, Accounting memoranda, and Comptroller's memoranda:
- iv. The CHD is responsible for assuring that all contracts with service providers include provisions that all subcontracted services be reported to the CHD in a manner consistent with the client registration and service reporting requirements of the minimum data set as specified in the Client Information System/Health Management Component Pamphlet.
- d. All funds for the CHD shall be deposited in the County Health Department Trust Fund maintained by the state treasurer. These funds shall be accounted for separately from funds deposited for other CHDs and shall be used only for public health purposes in Okaloosa County.
- e. That any surplus/deficit funds, including fees or accrued interest, remaining in the County Health Department Trust Fund account at the end of the contract year shall be credited/debited to the State or County, as appropriate, based on the funds contributed by each and the expenditures incurred by each. Expenditures will be charged to the program accounts by State and County based on the ratio of planned expenditures in this contract and funding from all sources is credited to the program accounts by State and County. The equity share of any surplus/deficit funds accruing to the State and County is determined each month and at contract year-end. Surplus funds may be applied toward the funding requirements of each participating governmental entity in the following year. However, in each such case, all surplus funds, including fees and accrued interest, shall remain in the trust fund until accounted for in a manner which clearly illustrates the amount which has been credited to each participating governmental entity. The planned use of surplus funds shall be reflected in Attachment II, Part I of this contract, with special capital projects explained in Attachment V.
- f. There shall be no transfer of funds between the three levels of services without a contract amendment unless the CHD director/administrator determines that an emergency exists wherein a time delay would endanger the public's health and the Deputy Secretary for County Health Systems has approved the transfer. The Deputy Secretary for County Health

Systems shall forward written evidence of this approval to the CHD within 30 days after an emergency transfer.

- g. The CHD may execute subcontracts for services necessary to enable the CHD to carry out the programs specified in this contract. Any such subcontract shall include all aforementioned audit and record keeping requirements.
- h. At the request of either party, an audit may be conducted by an independent CPA on the financial records of the CHD and the results made available to the parties within 180 days after the close of the CHD fiscal year. This audit will follow requirements contained in OMB Circular A-133 and may be in conjunction with audits performed by County government. If audit exceptions are found, then the director/administrator of the CHD will prepare a corrective action plan and a copy of that plan and monthly status reports will be furnished to the contract managers for the parties.
- i. The CHD shall not use or disclose any information concerning a recipient of services except as allowed by federal or state law or policy.
- j. The CHD shall retain all client records, financial records, supporting documents, statistical records, and any other documents (including electronic storage media) pertinent to this contract for a period of five (5) years after termination of this contract. If an audit has been initiated and audit findings have not been resolved at the end of five (5) years, the records shall be retained until resolution of the audit findings.
- k. The CHD shall maintain confidentiality of all data, files, and records that are confidential under the law or are otherwise exempted from disclosure as a public record under Florida law. The CHD shall implement procedures to ensure the protection and confidentiality of all such records and shall comply with sections 384.29, 381.004, 392.65 and 456.057, Florida Statutes, and all other state and federal laws regarding confidentiality. All confidentiality procedures implemented by the CHD shall be consistent with the Department of Health Information Security Policies, Protocols, and Procedures. The CHD shall further adhere to any amendments to the State's security requirements and shall comply with any applicable professional standards of practice with respect to client confidentiality.
- I. The CHD shall abide by all State policies and procedures, which by this reference are incorporated herein as standards to be followed by the CHD, except as otherwise permitted for some purchases using County procedures pursuant to paragraph 6.b.
- m. The CHD shall establish a system through which applicants for services and current clients may present grievances over denial, modification or termination of services. The CHD will advise applicants of the right to appeal a denial or exclusion from services, of failure to take account of a client's choice of service, and of his/her right to a fair hearing to the final governing authority of the agency. Specific references to existing laws, rules or program manuals are included in Attachment I of this contract.
- n. The CHD shall comply with the provisions contained in the Civil Rights Certificate, hereby incorporated into this contract as Attachment III.

- o. The CHD shall submit quarterly reports to the County that shall include at least the following:
 - i. The DE385L1 Contract Management Variance Report and the DE580L1 Analysis of Fund Equities Report;
 - ii. A written explanation to the County of service variances reflected in the year end DE385L1 report if the variance exceeds or falls below 25 percent of the planned expenditure amount for the contract year. However, if the amount of the service specific variance between actual and planned expenditures does not exceed three percent of the total planned expenditures for the level of service in which the type of service is included, a variance explanation is not required. A copy of the written explanation shall be sent to the Department of Health, Office of Budget and Revenue Management.
- p. The dates for the submission of quarterly reports to the County shall be as follows unless the generation and distribution of reports is delayed due to circumstances beyond the CHD's control:
 - March 1, 2022 for the report period October 1, 2021 through December 31, 2021;
 - ii. June 1, 2022 for the report period October 1, 2021 through March 31, 2022;
 - iii. September 1, 2022 for the report period October 1, 2021 through June 30, 2022; and
 - iv. December 1, 2022 for the report period October 1, 2021 through September 30, 2022.

7. FACILITIES AND EQUIPMENT. The parties mutually agree that:

- a. CHD facilities shall be provided as specified in Attachment IV to this contract and the County shall own the facilities used by the CHD unless otherwise provided in Attachment IV.
- b. The County shall ensure adequate fire and casualty insurance coverage for County-owned CHD offices and buildings and for all furnishings and equipment in CHD offices through either a self-insurance program or insurance purchased by the County.
- c. All vehicles will be transferred to the ownership of the County and registered as County vehicles. The County shall ensure insurance coverage for these vehicles is available through either a self-insurance program or insurance purchased by the County. All vehicles will be used solely for CHD operations, and the CHD is responsible for the costs of their maintenance and repair. Vehicles purchased through the County Health Department Trust Fund shall be sold at fair market value when they are no longer needed by the CHD and the proceeds returned to the County Health Department Trust Fund.

8. TERMINATION.

- a. <u>Termination at Will</u>. This contract may be terminated by either party without cause upon no less than one-hundred eighty (180) calendar days notice in writing to the other party unless a lesser time is mutually agreed upon in writing by both parties. Said notice shall be delivered by certified mail, return receipt requested, or in person to the other party's contract manager with proof of delivery.
- b. <u>Termination Because of Lack of Funds</u>. In the event funds to finance this contract become unavailable, either party may terminate this contract upon no less than twenty-four (24) hours notice. Said notice shall be delivered by certified mail, return receipt requested, or in person to the other party's contract manager with proof of delivery.
- c. <u>Termination for Breach</u>. This contract may be terminated by one party, upon no less than thirty (30) days notice, because of the other party's failure to perform an obligation hereunder. Said notice shall be delivered by certified mail, return receipt requested, or in person to the other party's contract manager with proof of delivery. Waiver of breach of any provisions of this contract shall not be deemed to be a waiver of any other breach and shall not be construed to be a modification of the terms of this contract.

9. MISCELLANEOUS. The parties further agree:

- a. <u>Availability of Funds</u>. If this contract, any renewal hereof, or any term, performance or payment hereunder, extends beyond the fiscal year beginning July 1, 2022, it is agreed that the performance and payment under this contract are contingent upon an annual appropriation by the Legislature, in accordance with section 287.0582, Florida Statutes.
- b. <u>Contract Managers</u>. The name and address of the contract managers for the parties under this contract are as follows:

For the State:	For the County:
Susan Wagner	John Hofstad
Name	Name
Business Manager	County Administrator
Title	Title
221 Hospital Dr. NE	1250 N. Eglin Parkway Suite 102
Fort Walton Beach, FL. 32548	Fort Walton Beach, FL. 32579
Address	Address
<u>(850)</u> 344-0515	(850)651-7515
Telephone	Telephone

If different contract managers are designated after execution of this contract, the name, address and telephone number of the new representative shall be furnished in writing to the other parties and attached to originals of this contract.

c. <u>Captions</u>. The captions and headings contained in this contract are for the convenience of the parties only and do not in any way modify, amplify, or give additional notice of the provisions hereof.

In WITNESS THEREOF, the parties hereto have caused this eight page contract, with its attachments as referenced, including Attachment I (two pages), Attachment II (six pages), Attachment III (one page), Attachment IV (one page), and Attachment V (one page), to be executed by their undersigned officials as duly authorized effective the 1st day of October, 2021.

STATE OF FLORIDA

DEPARTMENT OF HEALTH

BOARD OF COUNTY COMMISSIONERS

FOR OKALOOSA COUNTY

SIGNED BY: Carolyle Lotolel	SIGNED BY: Minhle Tall to
NAME: Carolyn Ketchel	NAME: Joseph A. Ladapo, M.D., Ph.D.
TITLE: Chairman SEAL	TITLE: State Surgeon General
DATE: SEP 0 7 2021	DATE: 10/19 /a1
ATTESTED SIGNED BY: NAME: J.D Peacock, II	SIGNED BY: Chyclical Sont
TITLE: Clerk of Courts & Comptroller	TITLE: CHD Administrator
DATE: SEP 0 7 2021	DATE: 9/30/2021

ATTACHMENT I

OKALOOSA COUNTY HEALTH DEPARTMENT

PROGRAM SPECIFIC REPORTING REQUIREMENTS AND PROGRAMS REQUIRING COMPLIANCE WITH THE PROVISIONS OF SPECIFIC MANUALS

Some health services must comply with specific program and reporting requirements in addition to the Personal Health Coding Pamphlet (DHP 50-20), Environmental Health Coding Pamphlet (DHP 50-21) and FLAIR requirements because of federal or state law, regulation or rule. If a county health department is funded to provide one of these services, it must comply with the special reporting requirements for that service. The services and the reporting requirements are listed below:

	Service	Requirement
1.	Sexually Transmitted Disease Program	Requirements as specified in F.A.C. 64D-3, F.S. 381 and F.S. 384.
2.	Dental Health	Periodic financial and programmatic reports as specified by the program office.
3.	Special Supplemental Nutrition Program for Women, Infants and Children (including the WIC Breastfeeding Peer Counseling Program)	Service documentation and monthly financial reports as specified in DHM 150-24* and all federal, state and county requirements detailed in program manuals and published procedures.
4.	Healthy Start/ Improved Pregnancy Outcome	Requirements as specified in the 2007 Healthy Start Standards and Guidelines and as specified by the Healthy Start Coalitions in contract with each county health department.
5.	Family Planning	Requirements as specified in Public Law 91-572, 42 U.S.C. 300, et seq., 42 CFR part 59, subpart A, 45 CFR parts 74 & 92, 2 CFR 215 (OMB Circular A-110) OMB Circular A-102, F.S. 381.0051, F.A.C. 64F-7, F.A.C. 64F-16, and F.A.C. 64F-19. Requirements and Guidance as specified in the Program Requirements for Title X Funded Family Planning Projects (Title X Requirements)(2014) and the Providing Quality Family Planning Services (QFP): Recommendations of CDC and the U.S. Office of Population Affairs published on the Office of Population Affairs website. Programmatic annual reports as specified by the program office as specified in the annual programmatic Scope of Work for Family Planning and Maternal Child Health Services, including the Family Planning Annual Report (FPAR), and other minimum guidelines as specified by the Policy Web Technical Assistance Guidelines.
6.	Immunization	Periodic reports as specified by the department pertaining to immunization levels in kindergarten and/or seventh grade pursuant to instructions contained in the Immunization Guidelines-Flortda Schools, Childcare Facilities and Family Daycare Homes (DH Form 150-615) and Rule 64D-3.046, F.A.C. In addition, periodic reports as specified by the department pertaining to the surveillance/investigation of reportable vaccine-preventable diseases, adverse events, vaccine accountability, and assessment of immunization

		levels as documented in Florida SHOTS and supported by CHD Guidebook policies and technical assistance guidance.
7.	Environmental Health	Requirements as specified in Environmental Health Programs Manual 150-4* and DHP 50-21*
8.	HIV/AIDS Program	Requirements as specified in F.S. 384.25 and F.A.C. 64D-3.030 and 64D-3.031. Case reporting should be on Adult HIV/AIDS Confidential Case Report CDC Form DH2139 and Pediatric HIV/AIDS Confidential Case Report CDC Form DH2140.
		Requirements as specified in F.A.C. 64D-2 and 64D-3, F.S. 381 and F.S. 384. Socio-demographic and risk data on persons tested for HIV in CHD clinics should be reported on Lab Request DH Form 1628 in accordance with the Forms Instruction Guide. Requirements for the HIV/AIDS Patient Care programs are found in the Patient Care Contract Administrative Guidelines.
9.	School Health Services	Requirements as specified in the Florida School Health Administrative Guidelines (May 2012). Requirements as specified in F.S. 381.0056, F.S. 381.0057, F.S. 402.3026 and F.A.C. 64F-6.
10.	Tuberculosis	Tuberculosis Program Requirements as specified in F.A.C. 64D-3 and F.S. 392.
11.	General Communicable Disease Control	Carry out surveillance for reportable communicable and other acute diseases, detect outbreaks, respond to individual cases of reportable diseases, investigate outbreaks, and carry out communication and quality assurance functions, as specified in F.A.C. 64D-3, F.S. 381, F.S. 384 and the CHD Epidemiology Guide to Surveillance and Investigations.
12.	Refugee Health Program	Programmatic and financial requirements as specified by the program office.

^{*}or the subsequent replacement if adopted during the contract period.

ATTACHMENT II

OKALOOSA COUNTY HEALTH DEPARTMENT

PART I. PLANNED USE OF COUNTY HEALTH DEPARTMENT TRUST FUND BALANCES


		Estimated State Share of CHD Trust Fund Balance	Estimated County Share of CHD Trust Fund Balance	Total	
1.	CHD Trust Fund Ending Balance 09/30/21	176182	2	1150492	1326674
2.	Drawdown for Contract Year October 1, 2021 to September 30, 2022	-176182	2	149022	-27160
3.	Special Capital Project use for Contract Year October 1, 2021 to September 30, 2022	(0	0
4.	Balance Reserved for Contingency Fund October 1, 2021 to September 30, 2022	<u> </u>)	1299514	1299514

Special Capital Projects are new construction or renovation projects and new furniture or equipment associated with these projects, and mobile health vans.

	2 (1.15 (K)		and element of the Property of the	a mandala dan kanasa sa ca	A
					1
1. GENERAL REVENUE - STATE					
015040 AIDS PATIENT CARE	100,000	0	100,000	0	100,000
015040 AIDS PREVENTION & SURVEILLANCE - GENERAL REVENUE	20,920	0	20,920	0	20,920
015040 CHD · TB COMMUNITY PROGRAM	44,776	0	44,776	0	44,776
015040 DENTAL SPECIAL INITIATIVE PROJECTS	6,797	0	6,797	0	6,797
015040 FAMILY PLANNING GENERAL REVENUE	61,770	o	61,770	0	61,770
015040 PRIMARY CARE PROGRAM	245,068	0	245,068	0	245,068
015040 SCHOOL HEALTH SERVICES GENERAL REVENUE	177,240	0	177,240	0	177,240
015050 CHD GENERAL REVENUE NON-CATEGORICAL	1,681,640	0	1,681,640	0	1,681,640
GENERAL REVENUE TOTAL	2,338,211	0	2,338,211	0	2,338,211
2. NON GENERAL REVENUE - STATE					
015010 TOBACCO STATE AND COMMUNITY INTERVENTIONS	178,898	0	178,898	0	178,898
NON GENERAL REVENUE TOTAL	178,898	0	178,898	0	178,898
3. FEDERAL FUNDS · STATE					
007000 AIDS DRUG ASSISTANCE PROGRAM ADMIN HQ	31,074	0	31.074	D	31,074
007000 WIC BREASTPEEDING PEER COUNSELING PROG	60,000	0	60,000	0	60,000
007000 COASTAL BEACH WATER QUALITY MONITORING	8,511	0	8,511	0	8,511
007000 COMPREHENSIVE COMMUNITY CARDIO - PHBG	35,000	D	35,000	0	35,000
007000 FAMILY PLANNING TITLE X · GRANT	231,296	0	231,296	0	231,29
007000 IMMUNIZATION ACTION PLAN	43,509	0	43,509	0	43,50
007000 MCH SPECIAL PRICT UNPLANNED PREGNANCY	40,187	D	40,187	o	40,18
007000 MCH BLOCK GRANT FLORIDA'S HEALTHY BABIES	16,342	0	16,342	0	16,34
007000 BASE COMMUNITY PREPAREDNESS CAPABILITY	91.690	0	91,690	0	91,69
007000 BASE ENVIROMENTAL HEALTH	58,590	0	58,590	0	58,59
007000 BASE REGIONAL PREPAREDNESS CAPABILITY	190,975	0	190,975	0	190.97
007000 WIC PROGRAM ADMINISTRATION	964,380	0	964,380	0	964,38
FEDERAL FUNDS TOTAL	1,771,554	0	1,771,554	0	1,771,58
4. FEES ASSESSED BY STATE OR FEDERAL RULES - STATE			105 4 40		122.4
001020 CHD STATEWIDE ENVIRONMENTAL FEES	122,148	0	122,148	0	122,1
001092 ON SITE SEWAGE DISPOSAL PERMIT FEES	222,968	0	222,968	0	222,9
001092 CHD STATEWIDE ENVIRONMENTAL FEES	1,370	0	1,370	0	1,3'
001206 ON SITE SEWAGE DISPOSAL PERMIT FEES	19,367	0	19.367	0	19,3
001206 SANITATION CERTIFICATES (FOOD INSPECTION)	2,835	0	2,835	0	2,8
001206 SEPTIC TANK RESEARCH SURCHARGE	3,040	0	3,040	0	3,0
001206 SEPTIC TANK VARIANCE FEES 50%	250	0	250	0	2
001206 PUBLIC SWIMMING POOL PERMIT FEES-10% HQ TRANSFER	9,012	0	9,012	0	9,0
001206 DRINKING WATER PROGRAM OPERATIONS	72	0	72	0	
901206 TANNING FACILITIES	271	0	271	0	\$
001206 ONSITE SEWAGE TRAINING CENTER	1,545	0	1,545	0	1,8
001206 MOBILE HOME & RV PARK FEES	1,273	0	1,273	0	I,i
FEES ASSESSED BY STATE OR FEDERAL RULES TOTAL	384,151	0	384,151	0	384,

5. OTHER CASH CONTRIBUTIONS · STATE:					
	0	0	0	0	. 0
090001 DRAW DOWN FROM PUBLIC HEALTH UNIT	176, 182	0	176,182	0	176,182
OTHER CASH CONTRIBUTION TOTAL	176,182	0	176,182	0	176,182
A MEDICATO OF ASSUMPTIONS					
6. MEDICAID - STATE/COUNTY:	0	150 500	157 700	0	157,786
001057 CHD CLINIC FEES 001148 CHD CLINIC FEES	0	157,786	157,786 1.097,913	0	1,097,913
MEDICAID TOTAL	0	1,097,913	1,255,699	0	1,255,699
MEDICAID TOTAL	v	1,255,699	1,208,009	Ü	1,230,033
7. ALLOCABLE REVENUE - STATE:					
018000 CHD CLINIC FEES	1,420	0	1,420	0	1,420
ALLOCABLE REVENUE TOTAL	1,420	0	1,420	0	1,420
imoomaa iii, aroo to iim	1, 120	J	£, 1#0	Ů	.,
8. OTHER STATE CONTRIBUTIONS NOT IN CHI TRUST FUND - STATE					
ADAP	0	0	O	150,729	150,729
PHARMACY DRUG PROGRAM	0	0	O	17,014	17,014
WIC PROGRAM	0	0	0	2,329,840	2,329,840
BUREAU OF PUBLIC HEALTH LABORATORIES	0	0	0	23,941	23,941
IMMUNIZATIONS	0	0	0	438,741	438,741
OTHER STATE CONTRIBUTIONS TOTAL	0	0	0	2,960,265	2,960,26
9. DIRECT LOCAL CONTRIBUTIONS - BCC/TAX DISTRICT					
008005 CHD LOCAL REVENUE & EXPENDITURES	0	601,661	601,661	0	601,66
DIRECT COUNTY CONTRIBUTIONS TOTAL	0	601,661	601,661	0	601,66
	v	22 5,000	004,200		224,44
10. FEES AUTHORIZED BY COUNTY ORDINANCE OR RESOLUTION · COUNTY					
001073 340B PRESCRIPTION DRUG SERVICE AGREEMENT	0	1,398,907	1,398,907	0	1,398,90
001073 CHD CLINIC FEES	0	21,970	21,970	0	21,97
001077 CHD CLINIC FEES	0	56,425	56,425	0	56,41
001094 CHD LOCAL ENVIRONMENTAL FEES	0	282,048	282,048	0	282.04
001110 VITAL STATISTICS CERTIFIED RECORDS	0	276,500	276,500	o	276.5
FEES AUTHORIZED BY COUNTY TOTAL	0	2.035,850	2,035,850	0	2,035,8
11. OTHER CASH AND LOCAL CONTRIBUTIONS - COUNTY					
001029 340B PRESCRIPTION DRUG SERVICE AGREEMENT	0	500,209	500.209	0	500,2
001029 CHD CLINIC FEES	0	90,231	90.231	Ō	90.2
001090 CHD CLINIC FEES	0	431	431	0	4
007010 POOL SAFETY CNTY GRANT - US CPS COMMISSION	0	130,249	130,249	Ð	130,2
007010 RYAN WHITE TITLE III - DIRECT TO CHD	0	233,497	233,497	O	233,4
007010 RYAN WHITE TITLE III - DIRECT TO CHD	0	76,764	76,764	0	76,1
010300 STATE UNDERGROUND PETROLEUM RESPONSE ACT	0	2,500	2,500	0	2.8
010300 MIGRANT LABOR HOUSING INSPECTION H-2A PROGRAM	0	130	130	0	\$
090002 DRAW DOWN FROM PUBLIC HEALTH UNIT	Ó	149,022	149,022	0	-149,0
OTHER CASH AND LOCAL CONTRIBUTIONS TOTAL	ø	884,989	884,989	o	884,
12 ALLOCABLE DEVENTER COLLEGE					
a					

018000 CHD CLINIC FEES	0	1,420	1,420	0	1,420
COUNTY ALLOCABLE REVENUE TOTAL	0	1,420	1.420	0	1,420
18. BUILDINGS · COUNTY					
ANNUAL RENTAL EQUIVALENT VALUE	0	o	0	768,890	768,890
JANITORIAL	0	0	Ð	76,000	76,000
UTILITIES	0	0	o	0	0
BUILDING MAINTENANCE	0	0	0	û	0
GROUNDS MAINTENANCE	0	0	0	0	C
INSURANCE	0	0	o	Ð	(
OTHER (Specify)	0	O	o	0	(
OTHER (Specify)	0	0	0	0	(
BUILDINGS TOTAL	0	0	0	844,890	844,890
14. OTHER COUNTY CONTRIBUTIONS NOT IN CHD TRUST FUND - COUNTY					
EQUIPMENT / VEHICLE PURCHASES	0	0	0	0	1
VEHICLE INSURANCE	o	0	0	0	
VEHICLE MAINTENANCE	0	0	o	0	
OTHER COUNTY CONTRIBUTION (SPECIFY)	o	0	0	0	
OTHER COUNTY CONTRIBUTION (SPECIFY)	0	0	0	O	
OTHER COUNTY CONTRIBUTIONS TOTAL	o	0	ø	O	
GRAND TOTAL CHD PROGRAM	4,850,416	4,779,619	9,630,035	3,805,155	13,435, 19



			C. V. Caker	THE REPORT OF THE PARTY OF	CONTRACTOR CONTRACTOR	MPD STATES AND STATES	California (Contraction Contraction Contra	annu alderthumanida arthurus care an	Meldhalda maladataran et sites taxe	are resistante de la companya del companya de la companya de la companya del companya de la comp
A. COMMUNICABLE DISEASE CONTROL:										
IMMUNIZATION (101)	3.80	4,395	6,762	73,710	63,196	73.710	63, 196	250,181	23,631	273,812
SEXUALLY TRANS. DIS. (102)	3. 96	1.876	3,511	167,951	143,994	167,951	143,993	63,069	560,820	623,889
HIV/AIDS PREVENTION (03A1)	0,55	0	152	11,495	9,856	11.495	9,856	42,702	0	42,702
HIV/AIDS SURVEILLANCE (03A2)	0.00	0	0	ũ	0	0	0	0	o	0
HIV/AIDS PATIENT CARE (03A3)	11.71	255	1,029	548.949	470,646	548,949	470,645	218,220	1.820,968	2,039,188
ADAP (03A4)	1.09	102	159	15,445	13,242	15,445	13,241	57.373	0	57,373
TUBERCULOSIS (104)	1.16	16	321	27,196	23,317	27,196	23,316	101,025	O	101,025
COMM. DIS. SURV. (106)	5.25	0	5,977	116,178	99,606	116,178	99,606	308,590	122,978	431,568
HEPATETIS (109)	0.03	0	0	854	732	864	732	3.172	0	3,172
PREPAREDNESS AND RESPONSE (116)	8,20	0	2	175,253	150,254	175,253	150,254	622,665	28,349	651,014
REFUGEE HEALTH (118)	0.00	0	0	0	0	0	0	o	0	0
VITAL RECORDS (180)	2.03	8,496	22,673	33,961	29,117	33,961	29,117	0	126,156	126,156
COMMUNICABLE DISEASE SUBTOTAL	39.78	15,140	40,586	1,170,992	1,003,959	1,170,992	1,003,956	1,656.997	2,682,902	4,349,899
B. PRIMARY CARE:										
CHRONIC DISEASE PREVENTION PRO (210)	1.18	152	43	27,958	23,970	27,958	23,969	103,855	0	103,855
WIC (21W1)	17.88	6,230	31,899	314,707	269,816	314,707	269,816	1,169,046	Ð	1,169,048
TOBACCO USE INTERVENTION (212)	2.99	0	64	54,852	47,028	54,852	47,028	203,760	0	203,760
WIC BREASTFEEDING PEER COUNSELING (21W2)	1.42	0	2,490	20,766	17,804	20,766	17,803	77,139	0	77,139
FAMILY PLANNING (223)	14.29	3,339	6,178	272,546	233,669	272,546	233,668	583,443	428,986	1,012,429
EMPROVED PREGNANCY OUTCOME (225)	0.00	0	0	0	0	0	0	9	0	(
HEALTHY START PRENATAL (227)	0.06	1.174	4,340	782	671	782	671	2,906	0	2,906
COMPREHENSIVE CHILD HEALTH (229)	0.00	0	0	0	0	a	0	0	0	•
HEALTHY START CHILD (231)	0.00	0	0	0	0	0	0	0	0	•
SCHOOL HEALTH (234)	3.30	0	287,447	69,995	60,011	69,995	60,012	260,013	0	260.01
COMPREHENSIVE ADULT HEALTH (237)	0.21	215	266	4.208	3,606	4,208	3,609	10,638	4,995	15,63
COMMUNITY HEALTH DEVELOPMENT (238)	3.68	0	346	82,243	70,512	82,243	70,512	164,395	141,115	305,51
DENTAL HEALTH (240)	12.03	4,165	7,585	287,015	246,074	287.015	246,074	197,615	868,563	1,066,17
PRIMARY CARE SUBTOTAL	57.04	15,275	340,658	1.135.072	973,163	1,135,072	973,162	2,772,810	1,443,659	4,216,46
C. ENVIRONMENTAL HEALTH:										
Water and Onsite Sewage Programs										
COSTAL BEACH MONITORING (347)	0.25	338	359	6,108	5,237	6,108	5.238	8,511	14,180	22,6
LIMITED USE PUBLIC WATER SYSTEMS (357)	0.16	27	43	3,012	2,583	3,012	2,583	1,018	10,172	11,1
PUBLIC WATER SYSTEM (358)	0.01	0	0	241	207	241	206	0	895	8
PRIVATE WATER SYSTEM (359)	0.06	0	42	1,083	928	1,083	928	0	4,022	4,0
ONSITE SEWAGE TREATMENT & DISPOSAL (361)	4.46	1,263	2,303	89,632	76,847	69,632	76,847	206,438	126,520	332,9
Group Total	4.94	1,628	2,747	100,076	85,802	100,076	85.802	215,967	155,78 9	371.5
Facility Programs										
TATTOO FACILITY SERVICES (344)	0.00	o	0	0	0	Û	o	o	0	
FOOD HYGIENE (348)	1.44	285	977	28,993	24,857	28,993	24,858	27,315	80,386	107,

	74.50		ta a a caractería							
BODY PIERCING FACILITIES SERVICES (349)	0.00	0	0	0	0	0	0	0	0	0
GROUP CARE FACILITY (351)	0.71	129	241	15.123	12,965	15,123	12,965	28,329	27.847	56,176
MIGRANT LABOR CAMP (352)	0.00	0	0	44	38	44	39	81	84	165
HOUSING & PUB. BLDG. (353)	0.00	0	0	0	0	o	0	Û	0	0
MOBILE HOME AND PARK (254)	1.10	125	469	20,243	17,356	20,243	17,356	27,988	47,210	75,198
POOLS/BATHING PLACES (360)	1.69	578	1.559	33,371	28,611	33,371	28,611	52,828	71,136	123,964
BIOMEDICAL WASTE SERVICES (364)	0.00	0	0	o	Ü	0	o	đ	0	0
TANNING FACILITY SERVICES (369)	0.19	38	137	3,659	3,137	3,659	3,138	2,489	11,104	13,593
Group Total	5.13	1, เจิอิ	3,383	101,433	86,964	101,433	86,967	139,030	237,767	376,797
Groundwater Contamination										
STORAGE TANK COMPLIANCE SERVICES (355)	0.00	g	0	G	0	0	0	0	0	0
SUPER ACT SERVICES (356)	0.10	0	5	2,139	1,833	2,139	1,833	Đ	7,944	7,944
Group Total	0.10	0	5	2,139	1,833	2,139	1,833	0	7,944	7,944
Community Hygiene										
COMMUNITY ENVIR. HEALTH (345)	0.00	0	0	0	0	ø	0	0	0	0
INJURY PREVENTION (346)	0.00	a	0	42,828	36,719	42,828	36,720	0	159,095	159,095
LEAD MONITORING SERVICES (350)	0.00	0	Ð	0	0	0	0	Û	0	0
PUBLIC SEWAGE (362)	0.00	0	0	0	0	0	0	0	Û	0
SOLID WASTE DISPOSAL SERVICE (363)	0.00	a	0	0	0	0	0	0	0	0
SANITARY NUISANCE (366)	0,51	397	446	10,055	8,620	10,055	8,620	0	37,350	37,350
RABIES SURVEILLANCE (366)	0.98	41	86	14,836	12,720	14,836	12,721	0	55,113	55,113
ARBORVIRUS SURVEIL. (367)	0.00	0	O	0	0	o	0	0	0	Ç
RODENT/ARTHROPOD CONTROL (368)	0.00	0	0	0	0	o	0	0	o	C
WATER POLLUTION (370)	0.00	a	0	0	O	0	0	0	0	(
INDOOR AIR (371)	0.00	0	D	0	0	0	0	0	Û	1
RADIOLOGICAL HEALTH (872)	0.00	O	0	0	0	0	Ð	0	0	1
TOXIC SUBSTANCES (373)	0.00	0	0	0	0	Û	O	0	0	
Group Total	1.49	438	532	67,719	5 8,0 59	67,719	58,061	0	251,558	251,55
ENVIRONMENTAL HEALTH SUBTOTAL	11.66	3,221	6.667	271,367	232,658	271,367	232,663	354,997	653,058	1,008,05
D. NON-OPERATIONAL COSTS:										
NON-OPERATIONAL COSTS (598)	0.00	Ð	0	4,307	3,693	4,307	3,693	16,000	0	16,0C
ENVIRONMENTAL HEALTH SURCHARGE (399)	0.00	Ü	0	10,139	8,693	10,139	8,694	37.665	0	37.6€
MEDICAID BUYBACK (611)	0,00	0	0	524	449	524	450	1,947	0	1,9-
NON-OPERATIONAL COSTS SUBTOTAL	0.00	0	0	14,970	12,835	14,970	12.837	55,612	0	55.6
TOTAL CONTRACT	108.48	33,636	387,911	2,592,401	2,222,615	2,592,401	2,222,618	4,850,416	4,779.619	9,630.0

 $\mathbb{P}^{H_{p,p}(t)} = \mathbb{P}^{H_{p,p}(t)} \cap \mathbb{P}$

ATTACHMENT III

OKALOOSA COUNTY HEALTH DEPARTMENT

CIVIL RIGHTS CERTIFICATE

The applicant provides this assurance in consideration of and for the purpose of obtaining federal grants, loans, contracts (except contracts of insurance or guaranty), property, discounts, or other federal financial assistance to programs or activities receiving or benefiting from federal financial assistance. The provider agrees to complete the Civil Rights Compliance Questionnaire, DH Forms 946 A and B (or the subsequent replacement if adopted during the contract period), if so requested by the department.

The applicant assures that it will comply with:

- Title VI of the Civil Rights Act of 1964, as amended, 42 U.S.C., 2000 Et seq., which prohibits
 discrimination on the basis of race, color or national origin in programs and activities receiving or
 benefiting from federal financial assistance.
- Section 504 of the Rehabilitation Act of 1973, as amended, 29 U.S.C. 794, which prohibits discrimination on the basis of handicap in programs and activities receiving or benefiting from federal financial assistance.
- Title IX of the Education Amendments of 1972, as amended, 20 U.S.C. 1681 et seq., which prohibits
 discrimination on the basis of sex in education programs and activities receiving or benefiting from
 federal financial assistance.
- 4. The Age Discrimination Act of 1975, as amended, 42 U.S.C. 6101 et seq., which prohibits discrimination on the basis of age in programs or activities receiving or benefiting from federal financial assistance.
- The Omnibus Budget Reconciliation Act of 1981, P.L. 97-35, which prohibits discrimination on the basis of sex and religion in programs and activities receiving or benefiting from federal financial assistance.
- 6. All regulations, guidelines and standards lawfully adopted under the above statutes. The applicant agrees that compliance with this assurance constitutes a condition of continued receipt of or benefit from federal financial assistance, and that it is binding upon the applicant, its successors, transferees, and assignees for the period during which such assistance is provided. The applicant further assures that all contracts, subcontractors, subgrantees or others with whom it arranges to provide services or benefits to participants or employees in connection with any of its programs and activities are not discriminating against those participants or employees in violation of the above statutes, regulations, guidelines, and standards. In the event of failure to comply, the applicant understands that the grantor may, at its discretion, seek a court order requiring compliance with the terms of this assurance or seek other appropriate judicial or administrative relief, to include assistance being terminated and further assistance being denied.

Attachment IV

Fiscal Year - 2021 - 2022

Okaloosa County Health Department

Facilities Utilized by the County Health Department

Complete Location	Facility Description	Lease/	Type of	Complete	SQ	Employee
(Street Address, City, Zip)	And Officel Building	Agreement	Agreement	Legal Name	Feet	Count
}	Name (if applicable)	Number	(Private Lease thru	of Owner		(FTE/OPS/
	(Admin, Clinic, Envn Hith,		State or County, other -			Contract)
	etc.)		please define)			
221 Hospital Drive Northeast Fort Walton Beach, Florida 32548	Med Svcs, Env Hith, Epi, CHi, PHP, WIC 525A	N/A	County In-kind	Okaioosa County	34,599	94
810 East James Lee Blyd Crestview, Florida 32539	Med Svcs, Dental, Env Hith, WIC ,013A	NA	County in-kind	Okatoosa County	10,052	40
13010# 02003	MODION	***	COUNTY BI-RING	Oraliogaa County	10,082	49
,						
· · · · · · · · · · · · · · · · · · ·						
ļ	\$ 				ł	<u> </u>
	**************************************				Í	
					 	
According to the second	- Andrews					
				 	1	<u> </u>
	- Company					
		······································				
	<u> </u>	······	<u> </u>	<u> </u>	<u></u>	<u></u>

Facility - a fixed site managed by DOH/CHD personnel for the purpose of providing or supporting public health services. Includes county-owned, state-owned, and leased facilities. Includes DOH/CHD warehouse and administrative sites. Includes facilities managed by DOH/CHD that may be shared with other organizations.

Does not include schools, jails or other facilities where DOH/CHD staff are out-posted or sites where services are provided on an episodic basis.

ATTACHMENT V OKALOOSA COUNTY HEALTH DEPARTMENT SPECIAL PROJECTS SAVINGS PLAN

CASH RESERVED OR ANTICIPATED TO BE RESERVED FOR PROJECTS

CONTRACT YEAR	STATE		COUNT	<u>Y</u>	Ţ	<u>OTAL</u>
2020-2021*	\$	0	\$	0	\$	0
2021-2022**	\$	0	s	0	\$	0
2022-2023***	\$	0	s	0	\$	0
2023-2024***	\$	0	\$	0	\$	0
PROJECT TOTAL	\$	0	\$	0	\$	0
	SPECIAL PROJECTS	CONSTRU	JCTION/RENOVATION F	LAN		
PROJECT NUMBER:		······································				
PROJECT NAME:	•	······································				
LOCATION/ADDRESS:	**************************************					
PROJECT TYPE:	NEW BUILDING		ROOFING			
	RENOVATION		PLANNING STUDY		***************************************	
	NEW ADDITION		OTHER			
SQUARE FOOTAGE:		0				
PROJECT SUMMARY: De	escribe scope of work in reas	onable deta	nil.			
START DATE (Initial expenditure of fund	fs) ;					
COMPLETION DATE:						
DESIGN FEES:	\$	0				
CONSTRUCTION COSTS:	\$	0				
FURNITURE/EQUIPMENT:	\$	0				
TOTAL PROJECT COST:	\$	0				
COST PER SQ FOOT:	\$	0				

Special Capital Projects are new construction or renovation projects and new furniture or equipment associated with these projects and mobile health vans.

^{*} Cash balance as of 9/30/21

^{**} Cash to be transferred to FCO account.

^{***} Cash anticipated for future contract years.

CONTRACT, LEASE, AGREEMENT CONTROL FORM

Date:

09/08/2020

Contract/Lease Control #: C97-0025-HD

Procurement#:

<u>NA</u>

Contract/Lease Type: <u>CONTRACT</u>

Award To/Lessee:

FLORIDA DEPARTMENT OF HEALTH

Owner/Lessor:

OKALOOSA COUNTY

Effective Date:

<u>10/01/2020</u>

Expiration Date:

09/30/2021

Description of:

OPERATION OF THE HEALTH DEPARTMENT

Department:

<u>HD</u>

Department Monitor: CHAPMAN

Monitor's Telephone #: 850-833-9240

Monitor's FAX # or E-mail: KCHAPMAN@MYOKALOOSA.COM

Closed:

Cc: BCC RECORDS

CONTRACT#: C97-0025-HD FLORIDA DEPARTMENT OF HEALTH OPERATION OF THE HEALTH DEPARTMENT

EXPIRES: 09/30/2021

CHARGE OF THE PROPERTY OF THE state, county & community efforts.



Ron DeSantis Governor

Scott A. Rivkees, MD State Surgeon General

Vision: To be the Healthiest State in the Nation

May 24, 2021

The Honorable Carolyn Ketchel Okaloosa Board of County Commissioners 302 N Wilson Street, Suite 203 Crestview, FL 32536

RE: FY 20-21 Contract between the Okaloosa Board of County Commissioners and the Department of Health for operation of the Okaloosa County Health Department

Dear Chairman Ketchel:

The above-referenced Core Contract and Section 154.02, Florida Statutes, require that the Department of Health submit quarterly reports to the County with the following information.

As specified in Section 4., Paragraph d., enclosed are updated Attachment II Part II and Part III Revenue and Expenditure Attachments. These attachments reflect any revenue or expenditure adjustments since the previous quarter.

As specified in Section 6., Paragraphs o.i and ii, also enclosed are the DE385L1 Contract Management Variance Report and the DE580L1 Analysis of Fund Equities Report. A written explanation is provided for any service level expenditure variance that deviates more than 25 percent from the planned service expenditure amount and exceeds three percent of the total planned expenditures for the corresponding level of service at the end of the contract year.

If you have any questions, please feel free to contact Alexis Wallace at (850)344-0516.

Sincerely,

Karen A. Chapman, MD, MPI

Director

Okaloosa County Health Department

Enclosures

Cc: Demonica Connell, Office of Budget and Revenue Management

Accredited Health Department Public Health Accreditation Board

ATTACHMENT II

OKALOGRA COUNTY HEALTH DEPARTMENT

Part II., Service of Contact rates at a County Houte Description of County Houte Description of County II. (1988) 11 (1988) 16 (1998) 11 (1988) 11

			Black CHD	County -	Test OID		
DISCORDING ALIS PATIENT CARE			True Post	OHD		The second secon	real
1950 10 10 10 10 10 10 10 1	1. GENE	ral revenue - State					Dis Managagaman S. 170
015040 CHD - TB COMMUNITY PROGRAM	015040	AIDS PATIENT CARE	100,000	(100,000	0	100,000
10,000 1	015040	AIDS PREVENTION & SURVEILLANCE - GENERAL REVENUE	20,920	(20,920	Ð	20,920
105016 DENTAL SPECIAL INITIATIVE PROJECTS 10,252 0 10,252 0 10,252 0 10,252 0 10,252 0 10,252 0 10,252 0 10,252 0 10,252 0 10,252 0 10,252 0 10,252 0 10,252 0 10,250 0 0 1,762 0 1,762	015040	CHD - TB COMMUNITY PROGRAM	55.108	ſ	55,108	0	55,108
0.15010 FAMILY PLANNING GENERAL REVENUE	015040	CORONAVIRUS GENERAL REVENUE	484,770	(1 484,770	0	484,770
DISOID PRIMARY CARE PROGRAM 245.068 0 245.068 0 245.068 0 10500 SCHOOL HEALTH SERVICES GENERAL REVENUE 177.240 0 1881.640 0 1.681.640 0 2.889.767 0 2.889.76	015040	DENTAL SPECIAL INITIATIVE PROJECTS	10,252	(10,252	0	10,252
015040 SCHOOL HEARTH SERVICES - GENERAL REVENUE 177,240 0 177,240 0 177,240 19030 CHD GENERAL REVENUE NON-CATEGORICAL 1881,640 0 1.881	015040	FAMILY PLANNING GENERAL REVENUE	61.769	(61.769	υ	61.769
1.681.640 0 1.681.640 0 1.681.640 0 1.681.640 0 1.681.640 0 1.681.640 0 1.681.640 0 1.681.640 0 1.681.640 0 2.883.767	015040	PRIMARY CARE PROGRAM	245,068	(245.068	0	245,068
### RESTRICT OF STATE 2,830,767 0 2,830,767 0 2,830,767 0 2,830,767 0 2,830,767 0 2,830,767 0 2,830,767 0 2,830,767 0 2,830,767 0 2,830,767 0 2,830,767 0 2,830,767 2 2,800,767 0 150,688 0 150,	015040	SCHOOL HEALTH SERVICES - GENERAL REVENUE	177.240	(177,240	0	177,240
2. NON GENERAL REVENUE - STATE 016010 TOBACCO STATE AND COMMUNITY INTERVENTIONS 150,688 0 150,688 0 150,688 0 150,688 8. FEDERAL FUNDS - STATE 007000 AIDS DRUG ASSISTANCE PROGRAM ADMIN HQ 31,074 0 31,074 0 31,074 007000 WIC BREASTPEEDING PEER COUNSELING PROG 50,000 0 60,000 0 60,000 007000 COMPREHESSIVE COMMUNITY CARDIO - PHRG 27,990 0 27,980 0 27,980 007000 COMPREHESSIVE COMMUNITY CARDIO - PHRG 27,990 0 1,185,406 0 1,185,406 007000 PID & LAB POR INSECTIOLS DISEASE COVID-19 1,175,564 0 117,554 0 117,554 007000 FAMILY PLANNING TITLE X - GRANT 21,3937 0 213,3937 0 213,3937 007000 HURRICANE CRISIS COAG ENTRONMENTAL HEALTH 4,800 0 4,500 0 4,500 007000 IMMUNIZATION & VACCINES CHILDREN COVID 19 RESPON 540,623 0 640,623 0 640,623 007000 IMMUNIZATION & VECCOVID RESPONSE FOR VACCINES 15,558 0 61,558 007000 MICH SPECIAL PRICT ENPLANNED PREGNANCY 40,187 0 40,187 007000 MICH SPECIAL PRICT ENPLANNED PREGNANCY 40,187 007000 MICH SPECIAL PRICT ENPLANNED SE CAPABILITY 90,216 0 90,216 007000 MICH SPECIAL PRICT ENPLANNED PREGNANCY 40,187 007000 MICH SPECIAL PRICT ENPLANNED SE CAPABILITY 90,216 0 90,216 007000 BASE PLOB HILTH SLRYEILLANCE & EPI INVESTIGATION 56,590 0 88,590 0 88,590 007000 BASE PLOB HILTH SLRYEILLANCE & EPI INVESTIGATION 56,590 0 88,799 007000 MICH SPECIAL PRICT ENPRANCENTEL FEES 12,1572 0 121,372 0 88,729 FEDERAL FUNDS TOTAL 3,900,790 121,372 007000 CHO STATEWIDE ENVIRONMENTAL FEES 121,572 0 121,372 0 20,1529 007000 CHO STATEWIDE ENVIRONMENTAL FEES 121,572 0 121,572 0 121,572 007000 CHO STATEWIDE ENVIRONMENTAL FEES 11,7531 0 17,531 001000 SANITATION CERTIFICATES (POOD INSPECTION) 28,861	015050	CHD GENERAL REVENUE NON-CATEGORICAL	1.681,640	(1,681.640	0	1,681,640
150.688	GENERA	L BEVENUE TOTAL	2,836,767	(2.836,767	0	2,836,767
NON GENERAL REVENUE TOTAL 150,688 0 150,689 0 150,689 0 150,000 0	2. NON (BENERAL REVENUE - STATE					
8. FEDERAL FUNDS - STATE 070000 AIDS DRUG ASSISTANCE PROGRAM ADMIN HQ 070000 WIC BREASTFEEDING PEER COUNSELING PROG 070000 COASTAL BEACH WATER QUALITY MONITORING 070000 COASTAL BEACH WATER QUALITY MONITORING 070000 COMPREHENSIVE COMMUNITY CARDIO - PHBG 070000 COMPREHENSIVE COMMUNITY CARDIO - PHBG 070000 EPID & LAB FOR INFECTIOUS DISEASE COVID-19 117.564 0 117.564 070000 EPID & LAB FOR INFECTIOUS DISEASE COVID-19 117.564 0 117.564 070000 EPID & LAB FOR INFECTIOUS DISEASE COVID-19 117.564 0 117.564 070000 EPID & LAB FOR INFECTIOUS DISEASE COVID-19 117.564 0 117.564 070000 EPID & LAB FOR INFECTIOUS DISEASE COVID-19 117.564 0 117.564 070000 EPID & LAB FOR INFECTIOUS DISEASE COVID-19 117.564 0 117.564 070000 EPID & LAB FOR INFECTIOUS DISEASE COVID-19 117.564 0 117.564 070000 EPID & LAB FOR INFECTIOUS DISEASE COVID-19 117.564 0 1	015010	TOBACCO STATE AND COMMUNITY INTERVENTIONS	150,688	(150,688	0	150.688
007000 AIDS DRUG ASSISTANCE PROGRAM ADMIN HQ 31.074 0 31.074 0 31.074 007000 WIC BREASTFEEDING PEER COUNSELING PROG 50.000 0 50.000 0 50.000 007000 COASTAL BEACH WATER QUALITY MONITORING 8.344 0 8.344 0 8.344 007000 COMPREHENSIVE COMMUNITY CARDIO - PHRG 27.990 0	NON GE	neral revenue total	150,688	•	150,688	0	150,688
007000 WIC BREASTFEEDING PEER COUNSELING PROG 50,000 0 50,000 0 50,000 007000 COASTAL BEACH WATER QUALITY MONITORING 8,344 0 8,344 0 8,344 0 8,344 0 8,344 0 8,344 0 8,344 0 8,344 0 8,344 0 8,344 0 8,344 0 8,344 0 8,344 0 8,344 0 21,996 0 27,996 0 27,996 0 27,996 0 27,996 0 27,996 0 27,996 0 27,996 0 27,996 0 27,996 0 27,996 0 1,135,406 0 1,135,406 0 1,135,406 0 1,135,406 0 1,135,406 0 1,135,406 0 1,135,406 0 1,135,406 0 1,135,406 0 1,135,406 0 1,135,406 0 1,135,406 0 1,135,406 0 1,135,406 0 1,135,406 0<	s. FEDE	ral funds - state					
007000 COASTAL BEACH WATER QUALITY MONITORING 8.344 0 8.344 0 8.344 007000 COMPREHENSIVE COMMUNITY CARDIO - PHRG 27.990 0 27.990 0 27.990 0 27.990 0 27.990 0 27.990 0 27.990 0 27.990 0 27.990 0 27.990 0 27.990 0 27.990 0 27.990 0 27.990 0 27.990 0 27.990 0 27.990 0 27.990 0 27.990 0 1.35.406 0 1.135.406 0 1.135.406 0 1.135.406 0 1.135.406 0 1.135.406 0 1.135.406 0 1.135.406 0 1.135.406 0 1.135.406 0 1.135.406 0 1.135.406 0 1.135.406 0 1.135.406 0 1.135.406 0 1.135.406 0 1.135.406 0 1.135.406 0 1.135.406 0 1.135.406 0 1.	007000	AIDS DRUG ASSISTANCE PROGRAM ADMIN HQ	31.074	(31,074	0	31,074
007000 COMPREHENSIVE COMMUNITY CARDIO - PHBG 27,990 0 27,990 0 27,990 007000 EPID & LAB FOR INFECTIOUS DISEASE COVID-19 1,135,406 0<	007000	WIC BREASTFEEDING PEER COUNSELING PROG	50,000	1	50,000	0	50,000
007000 EPID & LAB FOR INFECTIOUS DISEASE COVID-19 1.135,406 0 1.135,406 0 1.135,406 0 1.135,406 0 1.135,406 0 1.135,406 0 1.17,564 0 1.17,564 0 1.17,564 0 1.17,564 0 1.17,564 0 1.17,564 0 1.17,564 0 1.17,564 0 1.17,564 0 1.17,564 0 1.17,564 0 1.17,564 0 1.17,564 0 1.17,564 0 1.17,564 0 1.17,564 0 1.17,564 0 1.13,500 0 2.13,937 0 213,937 0 213,937 0 213,937 0 213,937 0 213,937 0 213,937 0 213,937 0 213,937 0 213,937 0 213,937 0 213,937 0 213,937 0 213,937 0 213,937 0 640,623 0 640,623 0 640,623 0 640,623 0 50,622	007000	COASTAL BEACH WATER QUALITY MONITORING	8,344	1	8,344	0	8,344
007000 EPID & LAB FOR INFECTIOUS DISEASE COVID-19 117,564 0 117,564 0 117,564 0 117,564 0 117,564 0 117,564 0 117,564 0 117,564 0 117,564 0 117,564 0 117,564 0 117,564 0 213,937 0 640,623 0 640,623 0 640,623 0 640,623 0 640,623 0 640,623 0 640,623 0 640,623 0 640,623 0 610,622 0 640,623 0 640,623 0 640	007000	COMPREHENSIVE COMMUNITY CARDIO - PHBG	27.990	(27.990	0	27,990
007000 FAMILY PLANNING TITLE X - GRANT 213,937 0 213,937 0 213,937 007000 HURRICANE CRISIS COAG ENVIRONMENTAL HEALTH 4,500 0 4,500 0 4,500 007000 IMMUNIZATION & VACCINES CHILDREN COVID 19 RESPON 640,623 0 640,623 <	007000	EPID & LAB FOR INFECTIOUS DISEASE COVID-19	1.135,406	1) 1,135,406	0	1,135,406
007000 HURRICANE CRISIS COAG ENVIRONMENTAL HEALTH 4,500 0 4,500 0 4,500 007000 IMMUNIZATION & VACCINES CHILDREN COVID 19 RESPON 640,623 0 640,623	007000	EPID & LAB FOR INFECTIOUS DISEASE COVID-19	117.564		0 117,564	0	117,564
007000 IMMUNIZATION & VACCINES CHILDREN COVID 19 RESPON 640,623 0 640,623 0 640,623 0 640,623 0 640,623 0 640,623 0 640,623 0 640,623 0 640,623 0 640,623 0 640,623 0 640,623 0 640,623 0 640,623 0 51,558 0 51,558 0 51,558 0 51,558 0 51,558 0 51,558 0 51,558 0 51,558 0 51,558 0 51,558 0 51,558 0 51,558 0 51,558 0 43,423 0 43,423 0 43,423 0 43,423 0 43,423 0 40,187 0 40,187 0 40,187 0 40,187 0 40,187 0 40,187 0 16,342 0 16,342 0 16,342 0 16,342 0 16,342 0 16,342 0 0 28,590 </td <td>007000</td> <td>FAMILY PLANNING TITLE X - GRANT</td> <td>213,937</td> <td>į</td> <td>213.937</td> <td>0</td> <td>213,937</td>	007000	FAMILY PLANNING TITLE X - GRANT	213,937	į	213.937	0	213,937
007000 IMMUNIZATION & VFC COVID RESPONSE FOR VACCINES 51,558 0 51,558 0 51,558 007000 IMMUNIZATION ACTION PLAN 43,423 0 43,423 0 43,423 0 43,423 0 43,423 0 43,423 0 43,423 0 43,423 0 43,423 0 43,423 0 43,423 0 43,423 0 43,423 0 43,423 0 43,423 0 43,423 0 43,423 0 43,423 0 40,187 0 40,187 0 40,187 0 40,187 0 40,187 0 40,187 0 40,187 0 40,187 0 40,187 0 40,187 0 40,187 0 40,187 0 40,187 0 40,187 0 40,187 0 16,342 0 16,342 0 16,342 0 16,342 0 0 20,216 0 90,216 0 90,216 0 90,216 0	007000	HURRICANE CRISIS COAG ENVIRONMENTAL HEALTH	4,500		0 4,500	0	4,500
007000 IMMUNIZATION ACTION PLAN 43.423 0 43.423 0 43.423 0 43.423 0 43.423 0 43.423 0 43.423 0 43.423 0 43.423 0 43.423 0 43.423 0 43.423 0 43.423 0 43.423 0 43.423 0 43.423 0 43.423 0 43.423 0 43.423 0 40.487 0 40.187 0 40.487 0 40.187 0 40.487 0 40.487 0 40.487 0 40.487 0 16.342 0 16.342 0 16.342 0 16.342 0 16.342 0 16.342 0 16.342 0 16.342 0 16.342 0 16.342 0 0 90.216 0 90.216 0 90.216 0 90.216 0 90.216 0 90.216 0 90.216 0 90.216 0 90.216 0 90.216 0 90.216 0 90.216 0 90.216 0 8	007000	IMMUNIZATION & VACCINES CHILDREN COVID 19 RESPON	640,623		640.623	0	640,623
007000 MCH SPECIAL PRJCT UNPLANNED PREGNANCY 40.187 0 40.187 0 40.187 007000 MCH BLOCK GRANT FLORIDA'S HEALTHY BABIES 16.342 0 18.6785 0 18.6785	007000	IMMUNIZATION & VFC COVID RESPONSE FOR VACCINES	51,55 8		0 51.558	0	51,558
007000 MCH BLOCK GRANT FLORIDA'S HEALTHY BABIES 16,342 0 16,342 0 16,342 007000 BASE COMMUNITY PREPAREDNESS CAPABILITY 90,216 0 90,216 0 90,216 007000 BASE PUB HLTH SURVEILLANCE & EPH INVESTIGATION 58,590 0 58,590 0 58,590 007000 BASE REGIONAL PREPAREDNESS CAPABILITY 186,785 0 186,785 0 186,785 0 186,785 007000 WIC PROGRAM ADMINISTRATION 87,259 0 87,259 0 87,259 0 887,259 0 3603,798 0 3,603,798 0 3,603,798 0 3,603,798 0 3,603,798 0 3,603,798 0 3,603,798 0 3,603,798 0 3,603,798 0 3,603,798 0 3,603,798 0 3,603,798 0 3,603,798 0 3,603,798 0 3,603,798 0 3,603,798 0 3,603,798 0 3,603,798 0 3,603,798 0 12,372 0 121,372 0 121,372 0 121,372 0 121,37	007000	IMMUNIZATION ACTION PLAN	43,423		0 43.423	0	43, 423
007000 BASE COMMUNITY PREPAREDNESS CAPABILITY 90.216 0 90.216 0 90.216 007000 BASE PUB HLTH SURVEILLANCE & EPI INVESTIGATION 58.590 0 58.590 0 58.590 0 58.590 0 58.590 0 58.590 0 58.590 0 58.590 0 58.590 0 58.590 0 58.590 0 186.785 0 186.785 0 186.785 0 186.785 0 186.785 0 186.785 0 186.785 0 186.785 0 186.785 0 186.785 0 186.785 0 186.785 0 186.785 0 186.785 0 186.785 0 186.785 0 186.785 0 0 887.259 0 887.259 0 887.259 0 3.603.798 0 3.603.798 0 3.603.798 0 3.603.798 0 3.603.798 0 3.603.798 0 121.372 0 121.372 0 121.372 0 121.372 0 121.372 0 201.529 0 201.529 0 <td>007000</td> <td>MCH SPECIAL PRICT UNPLANNED PREGNANCY</td> <td>40.187</td> <td></td> <td>0 10.187</td> <td>0</td> <td>40.187</td>	007000	MCH SPECIAL PRICT UNPLANNED PREGNANCY	40.187		0 10.187	0	40.187
007000 BASE PUB HLTH SURVEILLANCE & EPI INVESTIGATION 58,590 0 58,590 0 58,590 007000 BASE REGIONAL PREPAREDNESS CAPABILITY 186,785 0 186,785 0 186,785 007000 WIC PROGRAM ADMINISTRATION 887,259 0 887,259 0 887,259 0 887,259 FEDERAL FUNDS TOTAL 3,603,798 0 12,372 0 121,372 0 121,372 0 121,372 0 121,522 0 201,529 0 201,529 0 201,529 0 <td>007000</td> <td>MCH BLOCK GRANT FLORIDA'S HEALTHY BABIES</td> <td>16,342</td> <td></td> <td>0 16.342</td> <td>0</td> <td>16,342</td>	007000	MCH BLOCK GRANT FLORIDA'S HEALTHY BABIES	16,342		0 16.342	0	16,342
007000 BASE REGIONAL PREPAREDNESS CAPABILITY 186,785 0 186,785 0 186,785 0 186,785 007000 WIC PROGRAM ADMINISTRATION 887,259 0 887,259 0 887,259 0 3,603,798 FEDERAL FUNDS TOTAL 3,603,798 0 3,603,798 0 3,603,798 4. FEES ASSESSED BY STATE OR FEDERAL BULES - STATE 001020 CHD STATEWIDE ENVIRONMENTAL FEES 121,372 0 121,372 0 121,372 0 121,372 001092 CHD STATEWIDE ENVIRONMENTAL FEES 201,529 0 201,529 0 201,529 0 201,529 001206 ON SITE SEWAGE DISPOSAL PERMIT FEES 17,531 0 17,531 0 17,53 001206 SANITATION CERTIFICATES (FOOD INSPECTION) 2,861 0 2,861 0 2,861	007000	BASE COMMUNITY PREPAREDNESS CAPABILITY	90,216		0 90,216	0	90.216
007000 WIC PROGRAM ADMINISTRATION \$87,259 0 \$87,259 0 \$87,259 FEDERAL FUNDS TOTAL 3,603,798 0 3,603,798 0 3,603,798 4. FEES ASSESSED BY STATE OR FEDERAL BULES - STATE 001020 CHD STATEWIDE ENVIRONMENTAL FEES 121,372 0 121,372 0 121,372 0 121,372 0 201,529 0 201,529 0 201,529 0 201,529 0 201,529 0 17,531 0 17,531 0 17,531 0 17,531 0 17,531 0 17,531 0 2,861 0 2,861 0 2,861 0 2,861	007000	BASE PUB HLTH SURVEILLANCE & EPI INVESTIGATION	58,590		0 58.590	0	58,590
### FEDERAL FUNDS TOTAL 3.603,798 0 3.603,798 0 3.603,798 4. FEES ASSESSED BY STATE OR FEDERAL RULES - STATE 001020 CHD STATEWIDE ENVIRONMENTAL FEES 121,372 0 121,372 0 121.372 001092 CHD STATEWIDE ENVIRONMENTAL FEES 201.529 0 201,529 0 201,529 001206 ON SITE SEWAGE DISPOSAL PERMIT FEES 17.531 0 17.531 0 17.53 001206 SANITATION CERTIFICATES (FOOD INSPECTION) 2.861 0 2.861 0 2.86	007000	BASE REGIONAL PREPAREDNESS CAPABILITY	186,785		0 186,785	0	186.785
4. FEES ASSESSED BY STATE OR FEDERAL RULES - STATE 001020 CHD STATEWIDE ENVIRONMENTAL FEES 121.372 0 121.372 0 121.372 0 120.529 001092 CHD STATEWIDE ENVIRONMENTAL FEES 201.529 0 201.529 0 201.529 001206 ON SITE SEWAGE DISPOSAL PERMIT FEES 17.531 0 17.531 0 17.53 001206 SANITATION CERTIFICATES (FOOD INSPECTION) 2.861 0 2.861 0 2.861	007000	WIC PROGRAM ADMINISTRATION	887,259		0 887.259	0	887,259
001020 CHD STATEWIDE ENVIRONMENTAL FEES 121,372 0 121,372 0 121,372 0 121,372 0 121,372 0 121,372 0 121,372 0 121,372 0 121,372 0 201,529 0 201,529 0 201,529 0 201,529 0 201,529 0 17,531 0 17,531 0 17,531 0 17,531 0 17,531 0 17,531 0 17,531 0 2,861	FEDER!	L FUNDS TOTAL	3.60 3 ,79 8		0 3,603,798	0	3,603,798
001092 CHD STATEWIDE ENVIRONMENTAL FEES 201.529 0 201.529 0 201.529 001206 ON SITE SEWAGE DISPOSAL PERMIT FEES 17.531 0 17.531 0 17.531 001206 SANITATION CERTIFICATES (FOOD INSPECTION) 2.861 0 2.861 0 2.861	4. FEES	assessed by state or federal rules - state					
001206 ON SITE SEWAGE DISPOSAL PERMIT FEES 17.531 0 17.531 0 17.531 001206 SANITATION CERTIFICATES (FOOD INSPECTION) 2,861 0 2,861 0 2,861 0 2,861	001020	CHD STATEWIDE ENVIRONMENTAL FEES	121,372		0 121,372	0	121.372
001206 ON SITE SEWAGE DISPOSAL PERMIT FEES 17.531 0 17.531 0 17.531 001206 SANITATION CERTIFICATES (FOOD INSPECTION) 2,861 0 2,861 0 2,861 0 2,861	001092	CHD STATEWIDE ENVIRONMENTAL FEES	201.529		0 201,529	0	201,529
	001206	ON SITE SEWAGE DISPOSAL PERMIT FEES	17.531		0 17.531	0	17.531
	001206	SANITATION CERTIFICATES (FOOD INSPECTION)	2,861		0 2,861	0	2.861
001206 SEPTIC TANK RESEARCH SURCHARGE 2.953 0 2.953 0 2.95	001206	SEPTIC TANK RESEARCH SURCHARGE	2.953		0 2,953	0	2,953
001206 SEPTIC TANK VARIANCE FEES 50% 150 0 150 0 150	001206	SEPTIC TANK VARIANCE FEES 50%	150		0 150	0	150
001206 PUBLIC SWIMMING POOL PERMIT FEES-10% HQ TRANSFER 8.963 0 8.963 0 8.963	001206	PUBLIC SWIMMING POOL PERMIT FEES-10% HQ TRANSFER	8,963		0 8.963	9	8.963

Attachment_il_Part_il - Page 1 of 3

ATTACHMENT II

OKALOGIA COUNTY HEALTH DEPARTMENT

Part II, Sporces of Contributions to County Health Department October 1, 2020 to September 20, 2021

	State CED	County	Total CHD		
	Trust Fund (cost)	CHD Truck Fund	Trust Fund	Other Contribution	Total
001206 DRINKING WATER PROGRAM OPERATIONS	81	0	81	0	81
001206 TANNING FACILITIES	286	0	286	0	286
001206 ONSITE SEWAGE TRAINING CENTER	1.202	0	1.202	o	1,202
001206 MOBILE HOME & RV PARK FEES	1,225	0	1.225	0	1,225
fers assessed by state or federal rules total	358,153	0	358,153	0	358, 153
6. OTHER CASH CONTRIBUTIONS - STATE:					
	0	0	0	0	0
090001 DRAW DOWN FROM PUBLIC HEALTH UNIT	217.679	0	217.679	0	217,679
OTHER CASH CONTRIBUTION TOTAL	217,679	0	217,679	0	217,679
6. MEDICAID - STATE/COUNTY:					
001057 CHD CLINIC FEES	0	159,060	159.060	0	159,060
001148 CHD CLINIC FEES	0	1.071,794	1.071,794	0	1,071,794
MEDICAID TOTAL	0	1.230,854	1.230.854	0	1,230,854
7. ALLOCABLE REVENUE - STATE:					
018000 CHD LOCAL ENVIRONMENTAL FEES	9.669	0	9.669	0	9,669
ALLOCABLE REVENUE TOTAL	9.669	0	9,669	0	9,669
8. OTHER STATE CONTRIBUTIONS NOT IN CHD TRUST FUND - STATE					
ADAP	0	0	0	289,434	239,434
PHARMACY DRUG PROGRAM	0	0	0	18,320	18,320
WIC PROGRAM	0	σ	0	3.340.174	3,340,174
BUREAU OF PUBLIC HEALTH LABORATORIES	Ü	0	O	22.287	22,287
IMMUNIZATIONS	0	0	0	567,049	567,049
OTHER STATE CONTRIBUTIONS TOTAL	0	0	0	4.187,264	4,187.264
9. DIRECT LOCAL CONTRIBUTIONS - BCC/TAX DISTRICT					
008005 CHD LOCAL REVENUE & EXPENDITURES	Û	601,661	601.661		601,661
008040 LOCAL COVID-19 RESPONSE	0	571,077	571.077		571.077
DIRECT COUNTY CONTRIBUTIONS TOTAL	0	1.172,738	1,172,738	0	1,172,738
10. FEES AUTHORIZED BY COUNTY ORDINANCE OR RESOLUTION - COUNTY	Y				
001073 340B PRESCRIPTION DRUG SERVICE AGREEMENT	0	1,381,423	1,381,423	0	1.381.423
001073 CHD CLINIC FEES	0	19,174	19,174	0	19, 174
001077 CHD CLINIC FEES	0	51,222	51.222	0	51,222
001094 CHD LOCAL ENVIRONMENTAL FEES	0	276,893	276.893	0	276.893
001110 VITAL STATISTICS CERTIFIED RECORDS	θ	304,705	304, 705	o o	304,705
PEES AUTHORIZED BY COUNTY TOTAL	0	2,033,417	2,033,417	θ	2,033,417
11. OTHER CASH AND LOCAL CONTRIBUTIONS - COUNTY					
001029 340B PRESCRIPTION DRUG SERVICE AGREEMENT	0				
001029 CHD CLINIC FEES	0				
001090 CHD CLINIC FEES	0	485	485	0	485

Attachment_II_Part_II - Page 2 of 3

ATTACHMENT II

OKALOORA COUNTY HEALTH DEPARTMENT

Part II, Success of Contributions to County Re-life Department Conser 1, 2000 of Spiceros 7, 8, 201

	Bride CRO	County	Total CHD		
	Trust Paul (GIB)	OID Treat Fami	Treat Fund		Total
007010 RYAN WHITE TITLE III - DIRECT TO CHD	0	259,285	259.285	0	259,285
007010 RYAN WHITE TITLE III - DIRECT TO CHD	0	72,670	72,670	0	72,670
007010 RYAN WHITE PART C - COVID-19 RESPONSE	0	35,702	35,702	0	35.702
010300 STATE UNDERGROUND PETROLEUM RESPONSE ACT	ō	2,500	2,500	0	2,500
011001 HEALTHY START DATA MANAGEMENT	0	2,993	2,993	0	2,993
031000 CMD CLINIC FEES	0	130,663	130,663	0	130,663
090002 DRAW DOWN FROM PUBLIC HEALTH UNIT	θ	575,417	575,417	0	-575,417
OTHER CASH AND LOCAL CONTRIBUTIONS TOTAL	Û	510, 137	510.137	0	510,137
12. ALLOCABLE REVENUE - COUNTY					
018000 CHD LOCAL ENVIRONMENTAL FEES	0	9.669	9.669	0	9,669
COUNTY ALLOCABLE REVENUE TOTAL	0	9,669	9,669	0	9,669
18. BUILDINGS - COUNTY					
ANNUAL RENTAL EQUIVALENT VALUE	0	0	0	768,890	768,890
JANITORIAL	0	0	o	76,000	76,000
UTILITIES	0	0	0	ij	0
BUILDING MAINTENANCE	0	0	ø	0	C
GROUNDS MAINTENANCE	0	0	0	0	(
INSURANCE	0	0	0	θ	(
OTHER (Specify)	θ	0	0	θ	£,
OTHER (Specify)	0	0	0	0	6
BUILDINGS TOTAL	0	0	0	844,890	844,890
14. OTHER COUNTY CONTRIBUTIONS NOT IN CHD TRUST FUND - COUNT	ľY				
EQUIPMENT / VEHICLE PURCHASES	0	ð	o	0	(
VEHICLE INSURANCE	O	0	0	0	(
VEHICLE MAINTENANCE	0	0	0	ø	(
OTHER COUNTY CONTRIBUTION (SPECIFY)	0	0	0	0	1
OTHER COUNTY CONTRIBUTION (SPECIFY)	0	0	0	0	(
OTHER COUNTY CONTRIBUTIONS TOTAL	0	0	0	0	(
GRAND TOTAL CHD PROGRAM	7.176.754	4.956.815	12,133,569	5.032.154	17,165,728

ATTACHMENT II

OKALOGIA COUNTY HEALTH DEPARTMENT

Pari III (mare) (mare)

				9•	erecty Repo	alkery Plan				
	77 6 4 6.60	Citizanto Sa Tirida	Tele	, LA	المد بالمالات	and saly)	44	State	County	Chronid Total
A. COMMUNICABLE DISEASE CONTROL:							remails hab			-
IMMUNIZATION (101)	29.63	31.676	41,279	359.366	308,104	359,366	308,104	1,310,907	24.033	1,334,940
SEXUALLY TRANS. DIS (102)	5.06	1.522	2.775	140,511	120,468	140,511	120,469	9.266	512.693	521.959
HIV/AIDS PREVENTION (03A1)	9.45	υ	683	8,090	6,936	8,090	6,936	30.052	Ú	30,052
HIV/AIDS SURVEILLANCE (03A2)	0.00	o	ú	o	0	ø	Ð	0	9	0
HIV/AIDS PATIENT CARE (03A3)	11.67	338	1,308	505,795	433,616	505,795	433.645	110,627	1,768,254	1,878,881
ADAP (03A4)	0.83	151	441	11,378	9,755	11,378	9,754	42,265	0	42,265
TUBERCULOSIS (104)	1.03	26	385	23,135	19,835	23,135	19,836	75,108	10,833	85,941
COMM. DIS. SURV. (106)	31.17	0	12,072	800,474	686.290	800,474	686,291	2,402,452	571.077	2.973,529
HEPATITIS (109)	0.02	0	0	591	507	591	507	2,196	0	2,196
PREPAREDNESS AND RESPONSE (116)	8.20	0	161	164,042	140,642	164,042	140,643	609.369	Ó	609,369
REFUGEE HEALTH (118)	0.00	θ	0	Ð	0	9	Ó	0	0	0
VITAL RECORDS (180)	1.61	8.192	20.433	27,806	23,840	27,806	23.840	0	103,292	103,292
Communicable disease subtotal	89.67	41,905	79,537	2,041,188	1,750,023	2,041,188	1,750,025	4,592.242	2,990,182	7,582,424
B. PRIMARY CARE:										
CHRONIC DISEASE PREVENTION PRO (210)	1.10	2.354	153	22,091	18,940	22.091	18,941	\$2,063	0	82,063
WIC (21W1)	17.17	7,148	44,368	282,983	242,616	282,983	242,616	1,051.198	0	1,051,198
TOBACCO USE INTERVENTION (212)	2.84	9	148	30,194	25.887	30,194	25,888	112.163	0	112,163
WIC BREASTFEEDING PEER COUNSELING (21W2)	1.64	9	3,039	17,196	14,743	17,196	14,743	63,878	0	63.878
FAMILY PLANNING (223)	13.54	4,050	7.824	245,923	210.843	245,923	210,842	434,361	479,170	913,531
IMPROVED PREGNANCY OUTCOME (225)	0.00	0	Û	0	0	0	o	0	0	C
HEALTHY START PRENATAL (227)	0.12	2,495	10,365	1,733	1.486	1,733	1,486	()	6,438	6,438
COMPREHENSIVE CHILD HEALTH (229)	0.00	0	0	O	(I	0	0	0	ō	6
HEALTHY START CHILD (231)	0.00	υ	0	0	0	ú	Ð	0	О	(
SCHOOL HEALTH (234)	3 21	ø	256,213	62,038	53,188	62,038	53,188	230,452	Ð	230.452
COMPREHENSIVE ADULT HEALTH (237)	0.24	237	279	3.817	3.273	3,817	3,272	10.688	1,991	14,178
COMMUNITY HEALTH DEVELOPMENT (238)	3.61	9	510	70,628	60,553	70,628	60,553	216,707	45,655	262,36;
DENTAL HEALTH (240)	12.02	3,927	7,029	268,214	229.954	268,214	229,954	11,533	954,803	996,331
PRIMARY CARE SUBTOTAL	55.49	20.211	330.168	1,004,817	861,483	1.004,817	861,483	2,242,413	1,490,157	3,732,600
C. ENVIRONMENTAL HEALTH:										
Water and Onsite Sewage Programs										
COSTAL BEACH MONITORING (347)	0.27	335	349	6,001	5,145	6,001	5,145	8.344	13,948	22,299
LAMITED USE PUBLIC WATER SYSTEMS (357)	0.27	12	19	5, 1.47	4,413	5,147	4,412	949	18,170	19,119
PUBLIC WATER SYSTEM (358)	9.00	0	0	0	0	0	0	0	0	(
PRIVATE WATER SYSTEM (359)	9.03	0	14	66 1	567	661	568	ű	2,45?	2, 15
ONSITE SEWAGE TREATMENT & DISPOSAL (361)	4.78	1,149	2,190	94,408	80,942	94,408	80,942	200.399	150,301	350,700
Group Total	5.35	1,496	2,602	106.217	91,067	106,217	91,067	209.692	184.876	394,568
Facility Programs										
TATTOO FACILITY SERVICES (344)	0.00	Q.	U	0	0	0	0	0	0	ſ

OKALOOSA COUNTY HEALTH DEPARTMENT

Part III, Parasid Series, Character Series and Association Series (Series Series Serie

			Windson is	Q#	بينة زايب	ditoro Plan				
	ZZE.	Cliebe B	-744	la .			//			Grand
	(0.00)	Velta	Viete :		بالدا علم(٧)	us only)		State	County	Total
FOOD HYGIENE (348)	1.02	192	709	18,598	15,945	18,598	15,945	27,244	41.842	69,086
BODY PIERCING FACILITIES SERVICES (349)	0.00	Ú	0	Ð	0	0	0	9	0	0
GROUP CARE FACILITY (351)	0.59	83	157	11,948	10.244	11,948	10,245	9	44,385	44.385
MIGRANT LABOR CAMP (352)	0.00	o	0	o	0	ō	o	0	0	0
HOUSING & PUB. BLDG. (353)	0.00	0	Ü	0	0	0	0	0	0	ij
MOBILE HOME AND PARK (351)	0.95	103	316	16.586	14.221	16,586	14.221	11,027	50.587	61,614
POOLS/BATHING PLACES (360)	1.36	447	1,688	24,760	21,228	24,760	21,227	37.688	54,287	91.975
BIOMEDICAL WASTE SERVICES (364)	0.00	9	0	0	1)	0	0	0	0	0
TANNING FACILITY SERVICES (369)	0.07	17	62	1.279	1,096	1,279	1,096	2,619	2.131	4,750
Group Total	3.99	842	2,932	73,171	62,734	73,171	62,734	78,578	193,232	271.810
Groundwater Contamination										
STORAGE TANK COMPLIANCE SERVICES (355)	90.60	o	0	0	0	0	Ð	0	0	Q
SUPER ACT SERVICES (356)	0.09	0	á	1,751	1,501	1,751	1,501	0	6,504	6,504
Group Total	0.09	0	å	1,751	1,501	1,751	1,501	0	6,504	6,594
Community Hygiene										
COMMUNITY ENVIR. HEALTH (345)	0.00	0	o	0	0	0	0	o	0	0
INJURY PREVENTION (346)	0.00	9	0	721	619	721	619	0	2,680	2,680
LEAD MONITORING SERVICES (350)	0.00	0	0	0	0	0	0	0	0	0
PUBLIC SEWAGE (362)	0.00	Ð	Ð	0	θ	0	0	0	0	0
SOLID WASTE DISPOSAL SERVICE (363)	0.00	0	0	0	o	0	0	0	0	θ
SANITARY NUISANCE (365)	0.40	270	351	7.267	6,231	7,267	6,231	0	26.996	26,996
RABIES SURVEHLIANCE (368)	1.20	72	252	16,643	14,269	16,643	14.268	0	61.823	61.823
ARBORVIRUS SURVEIL, (367)	0.00	0	0	θ	0	0	0	Ü	Ü	o
RODENT/ARTHROPOD CONTROL (968)	0.00	0	0	Ð	ŋ	0	Ü	0	0	υ
WATER POLLUTION (370)	s) 00	0	o	0	ø	0	0	0	0	0
INDOOR AIR (371)	0.00	0	0	Ů	0	Ü	0	θ	a	0
RADIOLOGICAL HEALTH (372)	0.00	ø	0	Ö	0	0	Û	0	0	0
TOXIC SUBSTANCES (373)	0.00	Ü	0	0	Ų	0	ø	0	9	n
Group Total	1 60	342	603	24.631	21,119	24,631	21,118	o	91,499	91,499
ENVIRONMENTAL HEALTH SUBTOTAL	11 03	2,680	6,142	205,770	176,421	205,770	176,420	288,270	476,111	764,381
D. NON-OPERATIONAL COSTS:										
NON-OPERATIONAL COSTS (599)	0.00	O	Ú	4,469	3.831	1,469	3,831	16,600	9	16,600
ENVIRONMENTAL HEALTH SURCHARGE (399)	0.00	θ	0	9,588	8,220	9,588	8,221	35, 252	36â	35,617
MEDICAID BUYBACK (611)	0.00	0	0	524	149	524	450	1,947	0	1,947
non-operational costs subtotal	6.00	0	1)	14,581	12,500	14,581	12,502	53,799	365	54,164
TOTAL CONTRACT	156.19	64.796	415,847	3,266,356	2,800,127	3.266,356	2,800,430	7, 176, 75-1	4,956,815	12,133.569

35.17 35.17 35.17 35.17 35.17	Ultimorunization (8.48 79.63 64.63 02.55multy from 06. 478 5.06 4.63 02.55multy from 06. 478 5.06 4.18 0.15multy from 06. 478 5.06 4.18 0.15multy from 06. 478 0.10multy from 06. 478 0.10multy from 06. 478 0.10multy from 06. 470 0.00 0.16 0.10multy from 06. 470 0.00 0.10multy from 06.	789,4 1887 1987 1988 1988 1988 1988 1988 1988	15,828 786 786 789 789 199 199 199 199 199 199 199 199 199 1	-0.10 -0.00 -0.00	7,886 1,537 620 12,446 13,446 0 0	20,640 1,388 197 196 198 198 198 198 198 197 198 198 198 198 198 198 198 198 198 198	22.10 10.77 24.03 48.10 10.00 8.44	22.174.778 22.174.778 22.174.738 23.171.738 24.171.738 24.171.738 24.171.738 24.171.738 25.171	00.000; 00.000	22.72 2.22 2.24 2.45 2.45 3.46
	29.17:		3			4.	77.76	\$21,598.46 \$24,48).24	Srt.(33); 00 Srt.(33); 00 SSt,(38); 00	47.36
	5.63	786.1	5,000 (200.5	26.57	3,103	1,912	-35.36 20.68	\$539,927.66 5412,026.93 \$0.00	\$987,538.00 94%,766.us \$0.00	91. g.
	5.5	, .	1,246	34.49	20 A A A A A A A A A A A A A A A A A A A	2 db 3 60	4 8 8 8 8 8 8 8 8 8 8 8 8 8 8 8 8 8 8 8	28.69.698 190.08 190.08	50,215.40 50,00 50,00	47
	79.99	9 9	•	5.7k	3	2 3	* *		\$191,116.00	17776
	A 5.7	2.046	741,	4.20	3.798	3.515	407	SAR6. 772. ut	CAM 444 144	7.28

Programs 1,44	\$.	Š	4.26
Foreign			
Foreign			
Foreign	7. 20. ci		750
Control of the control of th		14.0	i).
Programs 1.50 42.1 4.004 1.004 1.646 27.51 Programs 1.91 3.99 -1.50 42.2 42.1 0.24 1.004 1.446 27.51 Programs 1.00 4.00 4.00 4.00 1.00 1.00 Introduction 1.40 4.68 1.59 17.7 7.00 192 30.0 36.23	9 3	604	Я
Opportune Laboration Laboration Annual	11 31	Į	3
Programs 3.93 3.99 3.99 3.99 3.99 3.99 3.99 3.99 3.99 1.50 422 421 0.24 1,004 1,446 Mills implement 1.60 4.60 1.50 1.71 7.02 192 302			
Programs 3.93 3.99 -1.50 422 421 0.24 1,004 1 Programs 3.93 3.99 -1.50 422 421 0.24 1,004 1 Internal Int	3 2	8	36.32
1,000 1,00	200		
Digital Digi	1		
Programs 3.93 3.99 -1.50 422 421 0.24 1,50 Residence in the interpretation of the inte	1		302
Programs 3.93 3.99 1.50 422 421 0.24 1 1 1 1 1 1 1 1 1 1 1 1 1 1 1 1 1 1 1			
Programs 3.93 3.99 1.50 422 421 0.24 1 1 1 1 1 1 1 1 1 1 1 1 1 1 1 1 1 1 1	<u>.</u>	****	
Pougrants 3.93 3.99 1.530 422 421 Programs 1.93 3.99 1.530 422 421 Mily hygiene 1.40 1.40 4.88 179 171	9		68
Control			
Control	H,		8
Programs 1.93 3.99 -1.30 Programs 1.93 3.99 -1.30 Programs 1.91 4.99 -1.80	0		7.
Programs 3.93 3.79 -1.30 Programs 1.93 3.79 -1.30 Programs 1.91 4.92 4.88			
Programs 3.93 3.99 1.50	Ę	5 Sid 5 (4)	171
Programs 1.93 3.99 -1.30 Programs 1.93 3.99 -1.30 Programs 1.91 4.99 -1.80			
Programs 1.93 3.99 -1.30 Programs 1.93 3.99 -1.30 Programs 1.91 4.99 -1.80			 *
Programs 393 3.79 Programs 393 3.79 Programs 1.99 Programs 1.49 Programs 1.49	4		£
Programs 393 3.79 Programs 393 3.79 Programs 1.99 Programs 1.49 Programs 1.49	1		
Programs 393 3.79 Programs 393 3.79 Programs 1.99 Programs 1.49 Programs 1.49	35.		3
Programs 3.93 3	iona. A		
Programs 133	A 5	9	3
Programs 135	(3)		
y Programs Thought The Control of th	5 6		¥.
Programs Programs Front Committee Co			
			tystene
- 智 が充す 悪 (羅 (雅) 手 (S A	11	munity E
21 - Contention		Signal	#:Cam

.

•



Okaloosa DE580 Analysis of Fund Equities Report

Note: This report is based upon Schedule C, FIRS and year-to-date FLAIR transactions as of 03/31/2021

Get this report as an Excel worksheet...

Okaloosa CHD (643646) DE580 Analysis of Fund Equities Report for fiscal year 2020-2021 as of 03/31/2021

Actual Year-to-Date (through Mar)

	Lother regulation fur	ioogn mai)			Continue	
OCA	OCA Title	Beginning Cash	Revenues YTD	Expenditures YTD	Certified Forward Expenditures YTD	Actual Cash YTD
State						
1E000	ON SITE SEWAGE DISPOSAL PERMIT FEES	1,768.00	14,577.60	15,472.40	0.00	873.20
10000	SANITATION CERTIFICATES (FOOD INSPECTION)	9.50	2,833.00	2,842.50	0.00	0.00
4B000	AIDS PATIENT CARE	(178.38)	70,500.00	65,718.12	0.00	4,603.50
4BAPS	AIDS PREVENTION & SURVEILLANCE - GENERAL REVENUE	0.00	14,748.00	15,527.20	0.00	(779.20)
7F000	CHD - TB COMMUNITY PROGRAM	11,372.83	38,850.00	49,103.75	0.00	1,119.08
9V000	STATE UNDERGROUND PETROLEUM RESPONSE ACT	0.00	0.00	2,500.00	0.00	(2,500.00)
ADA21	AIDS DRUG ASSISTANCE PROGRAM ADMIN HQ	(2,140.81)	16,937.42	16,126,22	0.00	(1,329.61)
ADA22	AIDS DRUG ASSISTANCE PROGRAM ADMIN HQ	0.00	0.00	0.00	0.00	0.00
B9000	SEPTIC TANK RESEARCH SURCHARGE	275.00	2,340.00	2,480.00	0.00	135.00
BPC18	WIC BREASTFEEDING PEER COUNSELING PROG	(1,837.44)	1,837.44	0.00	0.00	0.00
BPC19	WICH BREASTFEEDING PEER COUNSELING PROG	(65.05)	15,269.75	15,670,52	920.91	(1,386.73)
BPC20	WIC BREASTFEEDING PEER COUNSELING PROG	0.00	(3.75)	89.41	0.00	(93.16)
BY000	SEPTIC TANK VARIANCE FEES 50%	(722.40)	0.00	(722.40)	0.00	0.00
CBM20	COASTAL BEACH WATER QUALITY MONITORING	23.26	1,020.74	1,044.00	0.00	0.00
CBM21	COASTAL BEACH WATER QUALITY MONITORING	0.00	3,841.28	3,984.19	0.00	(142.91)
CIP19	COMPREHENSIVE COMMUNITY CARDIO - PHBG	806.84	932.71	1,739.55	0.00	0.00
CIP20	COMPREHENSIVE COMMUNITY CARDIO - PHBG	0.00	4, 171.40	5,900.70	0.00	(1,729.30)
COVGR	CORONAVIRUS GENERAL REVENUE	0.00	484,769.91	484,657.66	0,00	112.25
DNSPJ	DENTAL SPECIAL INITIATIVE PROJECTS	0.00	7,227.00	4,680.00	0.00	2,547.00
ECP20	EPID & LAB FOR INFECTIOUS DISEASE COVID-19	0.00	259,000.40	483,787.72	9.00	(224,787.32)
ECR20	EPID & LAB FOR INFECTIOUS DISEASE COVID-19	0.00	60,566.18	70,696.00	0.00	(10,129.82)
ENVFE	CHD STATEWIDE ENVIRONMENTAL FEES	1,671.73	220,272.00	222,136.12	1,671.73	(1,864.12)
FMP21	FAMILY PLANNING TITLE X - GRANT	(17,830.78)	226,544.46	208.816.64	0.00	(102.96)
FMPGR	FAMILY PLANNING GENERAL REVENUE	0.00	43,548.00	21,070.35	0.00	22,477.65
HUEH9	HURRICANE CRISIS COAG ENVIRONMENTAL HEALTH	0.00	2,887.41	2,887.41	0.00	0.00
IC3R1	IMMUNIZATION & VACCINES CHILDREN COVID 19 RESPON	0.00	47,058.31	109,024.33	0.00	(61,966.02)
ICV21	IMMUNIZATION & VFC COVID RESPONSE FOR VACCINES	0.00	6,654.19	18,092.73	0.00	(11,438.54)
IMM18	IMMUNIZATION ACTION PLAN	(205.11)	0.00	0.00	0.00	(205.11)
IMM21	IMMUNIZATION ACTION PLAN	0.00	25,327.60	26,863.68	0.00	(1,536.08)
K3000	PUBLIC SWIMMING POOL PERMIT FEES-10% HQ TRANSFER	6,233.75	1,275.00	7,508.75	0.00	0.00
M5000	DRINKING WATER PROGRAM OPERATIONS	0.00	94.50	94.50	0.00	0.00
MC230	MCH SPECIAL PRICT UNPLANNED PREGNANCY	0.00	40,187.00	42,155.62	0.00	(1,968.62)
MCHB0	MCH BLOCK GRANT FLORIDAS HEALTHY BABIES	0.00	0.00	4,464.15	0.00	(4,464.15)
NCGRV	CHD GENERAL REVENUE NON-CATEGORICAL	334,643.82	1,185,556.00	1,096,264.03	18,879.01	405,056.78
PCG00	PRIMARY CARE PROGRAM	1,615.24	172,773.00	111,541.71	1,615.24	61,231,29
PHCP0	BASE COMMUNITY PREPAREDNESS CAPABILITY	(4,655.44)	4,655.44	0.00	0.00	0.00
PHCP1	BASE COMMUNITY PREPAREDNESS CAPABILITY	0.00	49,937.20	53,562.45	0.00	(3,625.25)
PHEI0	BASE PUB HLTH SURVEILLANCE & EPI INVESTIGATION	(3,661.23)	4,398.2	65.28	671.74	0.00

PHEI1	BASE PUB HLTH SURVEILLANCE & EPI INVESTIGATION	0.00	38,929.07	33,381.60	0.00	5,547.47
PHRP0	BASE REGIONAL PREPAREDNESS CAPABILITY	(18,274.59)	21,358.19	730.98	2,010.41	342,21
PHRP1	BASE REGIONAL PREPAREDNESS CAPABILITY	0.00	113,872.63	126,702.55	0.00	(12,829.92)
R9000	TANNING FACILITIES	0.00	265.50	265.50	0.00	0.00
RSIRB	PUBLIC HLTH RESEARCH - IRB PROGRAM	2,094.00	0.00	0.00	0.00	2.094.00
SCHGR	SCHOOL HEALTH SERVICES - GENERAL REVENUE	1,490.34	124,954.00	109,206.31	2,523.82	14,714.21
SEWTN	ONSITE SEWAGE TRAINING CENTER	135.00	1,102.04	1,197.04	0.00	40.00
TC120	TOBACCO STATE AND COMMUNITY INTERVENTIONS	613.85	0.00	104.25	509.60	0.00
TCI21	TOBACCO STATE AND COMMUNITY INTERVENTIONS	11,021.73	113,016.00	37,594.72	0.00	86,443.01
UQ000	MOBILE HOME & RV PARK FEES	0.00	1,253.20	1,253.20	0.00	0.00
WIC20	WC PROGRAM ADMINISTRATION	(63,370.05)	270,899.64	198,418.76	9,110.83	0.00
WIC21	WIC PROGRAM ADMINISTRATION	0.00	348,892.36	381,597.30	0.00	(32,704.94)
	State Total	260,833.61	4,065,130.07	4,056,297.50	37,913.29	231,752,89
Local						
340BP	340B PRESCRIPTION DRUG SERVICE AGREEMENT	199,678.09	1,384,999.66	1,188,552.58	569.85	395,555.32
CLFEE	CHD CLINIC FEES	38,979.21	1.185,723 39	1,419,395.03	27,078.37	(221,770.80)
COR19	CORONAVIRUS	0.00	5,090.72	75.00	5,090.72	(75.00)
CVGOV	LOCAL COVID-19 RESPONSE	0.00	571,077.17	712,113.60	0.00	(141,036.43)
ENVLF	CHD LOCAL ENVIRONMENTAL FEES	306,069.14	174,141.70	161,556.85	4,869.43	313,784.56
HSDMT	HEALTHY START DATA MANAGEMENT	0.00	1,821.45	598.33	0.00	1,223.12
JV000	VITAL STATISTICS CERTIFIED RECORDS	40,210.43	232,992.00	183,164.49	649.78	89,388.16
LOGOV	CHD LOCAL REVENUE & EXPENDITURES	(51,373.09)	451,293.35	196,105.22	4,164.33	199,650.71
MLH2A	MIGRANT LABOR HOUSING INSPECTION H-2A PROGRAM	0.00	260.82	0.00	0.00	260.82
RWT20	RYAN WHITE TITLE III - DIRECT TO CHD	(1,556.28)	0.00	(1,069.68)	0.00	(486.60)
RWT21	RYAN WHITE TITLE III - DIRECT TO CHD	(6,716.84)	186,346.08	203,789,23	2,292.63	(26,452.62)
RWT22	RYAN WHITE TITLE III - DIRECT TO CHD	0.00	0.00	0.00	0.00	0.00
RWTC0	RYAN WHITE PART C - COVID-19 RESPONSE	(11,854.73)	41,375.19	37,331.31	0.00	(7,810.85)
SALGS	CHD SALE OF SERVICES IN OR OUTSIDE OF STATE GOVT	0.00	0.00	(214.96)	0.00	214.96
TFAH9	TRUST FOR AMERICAS HEALTH AGREEEMENT	5,000.00	0.00	0.00	0.00	5,000.00
TSIRM	HURRICANE IRMA EXECUTIVE ORDER 17-235	17.00	0.00	0.00	0.00	17.00
4	Local Total	518,452.93	4,235,121.53	4,101,397.00	44,715.11	607,462.35
	Grand Total	779,286.54	8,300,251.60	8,157,694.50	82,628.40	839,215.24

Mission:

To protect, promote & improve the health of all people in Florida through integrated state, county & community efforts.



Ron DeSantis

Scott A. Rivkees, MD State Surgeon General

Vision: To be the Healthiest State in the Nation

Februari 10 2021

The Honorable Carolyn Ketchel Okaloosa Board of County Commissioners 302 N Wilson Street, Suite 203 Crestview, FL 32536 CONTRACT#: C97-0025-HD FLORIDA DEPARTMENT OF HEALTH OERATION OF THE HEALTH DEPARTMENT EXPIRES: 09/30/2021

RE: FY 20-21 Contract between the Okaloosa Board of County Commissioners and the Department of Health for operation of the Okaloosa County Health Department

Dear Chairman Ketchel:

The above-referenced Core Contract and Section 154.02, Florida Statutes, require that the Department of Health submit quarterly reports to the County with the following information.

As specified in Section 4., Paragraph d., enclosed are updated Attachment II Part II and Part III Revenue and Expenditure Attachments. These attachments reflect any revenue or expenditure adjustments since the previous quarter.

As specified in Section 6., Paragraphs o.i and ii, also enclosed are the DE385L1 Contract Management Variance Report and the DE580L1 Analysis of Fund Equities Report. A written explanation is provided for any service level expenditure variance that deviates more than 25 percent from the planned service expenditure amount and exceeds three percent of the total planned expenditures for the corresponding level of service at the end of the contract year.

If you have any questions, please feel free to contact Alexis Wallace at (850)344-0516.

Sincerely,

Karen A. Chapman, M. Mel Saren A. Chapman, M.

Karen A. Chapman, MD, MPH Director Okaloosa County Health Department

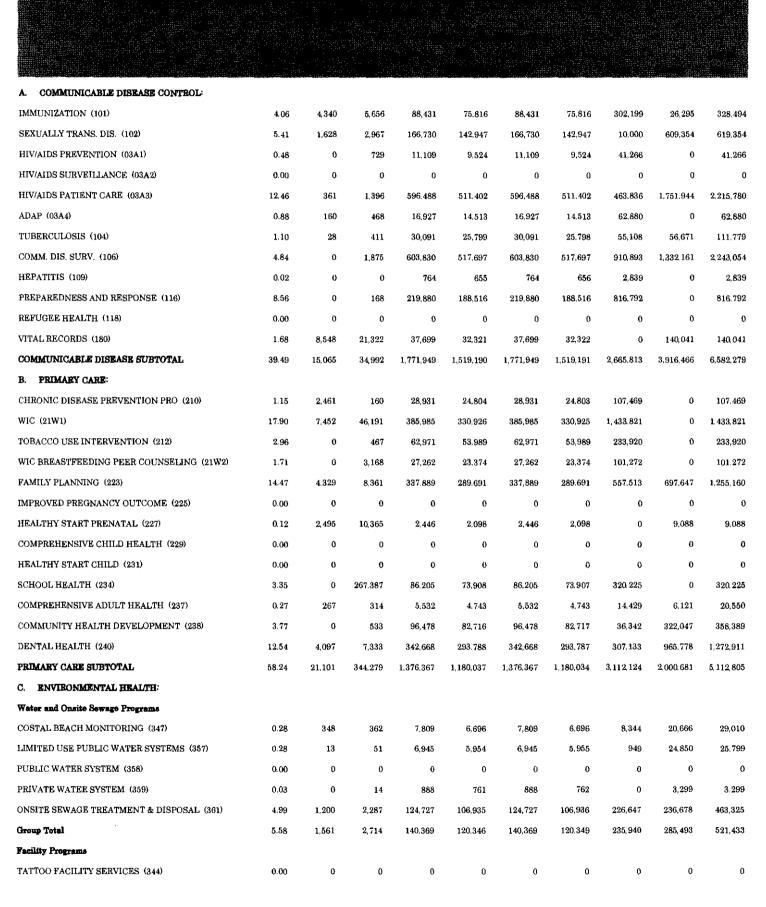
Enclosures

Cc: Demonica Connell, Office of Budget and Revenue Management

	alega, ega Ripagagajájájájájá. Geografia				
1. GENERAL REVENUE · STATE					
015040 AIDS PATIENT CARE	100,000	0	100,000	0	100,000
015040 AIDS PREVENTION & SURVEILLANCE · GENERAL REVENUE	20,920	0	20,920	0	20,920
015040 CHD · TB COMMUNITY PROGRAM	55,108	0	55, 108	0	55,108
015040 CORONAVIRUS GENERAL REVENUE	596,423	0	596,423	0	596,423
015040 DENTAL SPECIAL INITIATIVE PROJECTS	10,252	0	10,252	0	10,252
015040 FAMILY PLANNING GENERAL REVENUE	61,769	0	61,769	0	61,769
015040 PRIMARY CARE PROGRAM	245,068	0	245,068	0	245,068
015040 SCHOOL HEALTH SERVICES - GENERAL REVENUE	177,240	0	177,240	0	177,240
015050 CHD GENERAL REVENUE NON-CATEGORICAL	1,648,395	0	1,648,395	0	1,648,395
GENERAL REVENUE TOTAL	2,915,175	0	2,915,175	0	2,915,175
2. NON GENERAL REVENUE - STATE					
015010 TOBACCO STATE AND COMMUNITY INTERVENTIONS	150,688	0	150,688	0	150,688
NON GENERAL REVENUE TOTAL	150,688	0	150,688	0	150,688
3. FEDERAL FUNDS - STATE					
007000 AIDS DRUG ASSISTANCE PROGRAM ADMIN HQ	31,074	0	31,074	0	31,074
007000 WIC BREASTFEEDING PEER COUNSELING PROG	50,000	0	50,000	0	50,000
007000 COASTAL BEACH WATER QUALITY MONITORING	8,344	0	8,344	0	8,344
007000 COMPREHENSIVE COMMUNITY CARDIO - PHBG	27,990	0	27,990	0	27,990
007000 EPID & LAB FOR INFECTIOUS DISEASE COVID-19	735,406	0	735,406	0	735,406
007000 EPID & LAB FOR INFECTIOUS DISEASE COVID-19	117,564	0	117,564	0	117,564
007000 FAMILY PLANNING TITLE X · GRANT	213,937	0	213,937	0	213,937
007000 HURRICANE CRISIS COAG ENVIRONMENTAL HEALTH	4,500	0	4,500	0	4,500
007000 IMMUNIZATION ACTION PLAN	43,423	0	43,423	0	43, 423
007000 MCH SPECIAL PRJCT UNPLANNED PREGNANCY	40, 187	0	40,187	0	40,187
007000 MCH BLOCK GRANT FLORIDA'S HEALTHY BABIES	16,342	0	16,342	0	16,342
007000 BASE COMMUNITY PREPAREDNESS CAPABILITY	90,216	0	90,216	O	90,216
007000 BASE PUB HLTH SURVEILLANCE & EPI INVESTIGATION	58,590	0	58,590	0	58,590
007000 BASE REGIONAL PREPAREDNESS CAPABILITY	186,785	0	186,785	0	186,785
007000 WIC PROGRAM ADMINISTRATION	887,259	0	887,259	0	887,259
FEDERAL FUNDS TOTAL	2,511,617	0	2,511,617	0	2,511,617
4. FEES ASSESSED BY STATE OR FEDERAL RULES · STATE					
001020 CHD STATEWIDE ENVIRONMENTAL FEES	121,861	0	121,861	0	121,861
001092 CHD STATEWIDE ENVIRONMENTAL FEES	199,439	0	199,439	0	199,439
001206 ON SITE SEWAGE DISPOSAL PERMIT FEES	17,336	0	17,336	0	17,336
001206 SANITATION CERTIFICATES (FOOD INSPECTION)	2,896	0	2,896	0	2,896
001206 SEPTIC TANK RESEARCH SURCHARGE	2,994	0	2,994	0	2,994
001206 SEPTIC TANK VARIANCE FEES 50%	150	0	150	0	150
001206 PUBLIC SWIMMING POOL PERMIT FEES:10% HQ TRANSFER	8,963	0	8,963	0	8,963
001206 DRINKING WATER PROGRAM OPERATIONS	81	0	81	0	81
001206 TANNING FACILITIES	301	0	301	0	301

001206 ONSITE SEWAGE TRAINING CENTER	1, 105	0	1,105	0	1,105
001206 MOBILE HOME & RV PARK FEES	1,225	0	1,225	0	1,225
FEES ASSESSED BY STATE OR FEDERAL RULES TOTAL	356,351	0	356,351	0	356,351
6. OTHER CASH CONTRIBUTIONS - STATE:					
ACCORD TO A HU DOWN TO DAY DAY DAY DAY DAY DAY DAY DAY	0	0	0	0	0
090001 DRAW DOWN FROM PUBLIC HEALTH UNIT	217,679	0	217,679	0	217,679 217,679
OTHER CASH CONTRIBUTION TOTAL	217,679	0	217,679	0	217,679
6. MEDICAID - STATE/COUNTY:					
001057 CHD CLINIC FEES	0	222,573	222,573	0	222,573
001148 CHD CLINIC FEES	0	1,037,504	1,037,504	0	1,037,504
MEDICAID TOTAL	0	1,260,077	1,260,077	0	1,260,077
7. ALLOCABLE REVENUE - STATE:					
018000 CHD LOCAL ENVIRONMENTAL FEES	9,669	0	9,669	0	9,669
ALLOCABLE REVENUE TOTAL	9,669	0	9,669	0	9,669
8. OTHER STATE CONTRIBUTIONS NOT IN CHD TRUST FUND · STATE					
ADAP	0	0	0	239,434	239,434
PHARMACY DRUG PROGRAM	0	0	0	18,320	18,320
WIC PROGRAM	0	0	0	3,340,174	3,340,174
BUREAU OF PUBLIC HEALTH LABORATORIES	0	0	0	22,287	22,287
IMMUNIZATIONS	0	0	0	567,049	567.049
OTHER STATE CONTRIBUTIONS TOTAL	0	0	0	4,187,264	4,187,264
9. DIRECT LOCAL CONTRIBUTIONS \cdot BCC/TAX DISTRICT					
008005 CHD LOCAL REVENUE & EXPENDITURES	0	601,661	601,661	0	601,661
008040 LOCAL COVID-19 RESPONSE	0	2,205,389	2,205,389	0	2,205,389
DIRECT COUNTY CONTRIBUTIONS TOTAL	0	2,807,050	2,807,050	0	2,807,050
10. FEES AUTHORIZED BY COUNTY ORDINANCE OR RESOLUTION - COUNTY					
001073 340B PRESCRIPTION DRUG SERVICE AGREEMENT	0	1,360,474	1,360,474	0	1,360,474
001073 CHD CLINIC FEES	0	20,081	20.081	o	20,081
001077 CHD CLINIC FEES	0	45,769	45,769	0	45,769
001094 CHD LOCAL ENVIRONMENTAL FEES	0	274,783	274,783	0	274,783
001110 VITAL STATISTICS CERTIFIED RECORDS	0	258,305	258,305	0	258,305
FEES AUTHORIZED BY COUNTY TOTAL	0	1,959,412	1,959,412	0	1,959,412
11. OTHER CASH AND LOCAL CONTRIBUTIONS - COUNTY					
001029 340B PRESCRIPTION DRUG SERVICE AGREEMENT	0	508,999	508,999	0	508,999
001029 CHD CLINIC FEES	0	62,533	62,533	0	62,533
001090 CHD CLINIC FEES	0	845	845	0	845
007010 RYAN WHITE TITLE III - DIRECT TO CHD	0	259,285	259,285	0	259,285
007010 RYAN WHITE TITLE III - DIRECT TO CHD	0	76,403	76.403	0	76,403

007010 RYAN WHITE PART C · COVID-19 RESPONSE	0	35,702	35,702	0	35,702
010300 STATE UNDERGROUND PETROLEUM RESPONSE ACT	0	2,500	2,500	0	2,500
011001 HEALTHY START DATA MANAGEMENT	0	2,993	2,993	0	2,993
031000 CHD CLINIC FEES	0	130,663	130,663	0	130,663
090002 DRAW DOWN FROM PUBLIC HEALTH UNIT	0	-495,987	-495,987	0	-495,987
OTHER CASH AND LOCAL CONTRIBUTIONS TOTAL	0	583,936	583,936	0	583.936
12. ALLOCABLE REVENUE - COUNTY					
018000 CHD LOCAL ENVIRONMENTAL FEES	0	9,669	9,669	0	9,669
COUNTY ALLOCABLE REVENUE TOTAL	0	9,669	9,669	0	9,669
13. BUILDINGS - COUNTY					
ANNUAL RENTAL EQUIVALENT VALUE	0	0	0	768,890	768,890
JANITORIAL	0	0	0	76,000	76,000
UTILITIES	0	0	0	0	0
BUILDING MAINTENANCE	0	0	0	0	0
GROUNDS MAINTENANCE	0	0	0	0	0
INSURANCE	0	0	0	0	0
OTHER (Specify)	0	0	0	0	0
OTHER (Specify)	0	0	0	0	0
BUILDINGS TOTAL	0	0	0	844,890	844.890
14. OTHER COUNTY CONTRIBUTIONS NOT IN CHD TRUST FUND \cdot COUNTY					
EQUIPMENT / VEHICLE PURCHASES	0	0	0	0	0
VEHICLE INSURANCE	0	0	0	0	0
VEHICLE MAINTENANCE	0	0	0	0	0
OTHER COUNTY CONTRIBUTION (SPECIFY)	0	0	0	0	0
OTHER COUNTY CONTRIBUTION (SPECIFY)	0	0	0	0	0
OTHER COUNTY CONTRIBUTIONS TOTAL	0	0	0	0	0
GRAND TOTAL CHD PROGRAM	6,161,179	6,620,144	12,781,323	5,032,154	17,813,477



FOOD HYGIENE (348)	1.07	201	744	25,464	21,832	25,464	21,832	28,399	66,193	94,592
BODY PIERCING FACILITIES SERVICES (349)	0.00	0	0	0	0	0	0	0	0	0
GROUP CARE FACILITY (351)	0.61	86	163	15,953	13,677	15,953	13,676	0	59,259	59,259
MIGRANT LABOR CAMP (352)	0.00	0	0	0	0	0	0	0	0	0
HOUSING & PUB. BLDG. (353)	0.00	0	0	0	0	0	0	0	0	0
MOBILE HOME AND PARK (354)	0.99	107	330	22,948	19.674	22,948	19.674	11,027	74.217	85.244
POOLS/BATHING PLACES (360)	1.42	467	1,763	33,847	29,018	33,847	29,018	51,520	74,210	125,730
BIOMEDICAL WASTE SERVICES (364)	0.00	0	0	0	0	0	0	0	0	0
TANNING FACILITY SERVICES (369)	0.07	17	62	1,731	1,484	1,731	1,485	2,758	3,673	6,431
Group Total	4.16	878	3,062	99,943	85,685	99,943	85,685	93,704	277,552	371,256
Groundwater Contamination										
STORAGE TANK COMPLIANCE SERVICES (355)	0.00	0	0	0	0	0	0	0	0	0
SUPER ACT SERVICES (356)	0.09	0	5	2,373	2,034	2,373	2,034	0	8,814	8,814
Group Total	0.09	0	5	2,373	2,034	2,373	2,034	0	8,814	8.814
Community Hygiene										
COMMUNITY ENVIR. HEALTH (345)	0.00	0	0	0	0	0	0	0	0	0
INJURY PREVENTION (346)	0.00	0	0	721	619	721	619	0	2,680	2.680
LEAD MONITORING SERVICES (350)	0.00	0	0	0	0	0	0	0	0	0
PUBLIC SEWAGE (362)	0.00	0	0	0	0	0	0	0	0	0
SOLID WASTE DISPOSAL SERVICE (363)	0.00	0	0	0	0	0	0	0	0	0
SANITARY NUISANCE (365)	0.42	283	369	9.945	8,526	9,945	8,525	0	36.941	36,941
RABIES SURVEILLANCE (366)	1.25	75	263	24,636	21,122	24,636	21,123	0	91.517	91,517
ARBORVIRUS SURVEIL. (367)	0.00	0	0	0	0	0	0	0	0	0
RODENT/ARTHROPOD CONTROL (368)	0.00	0	0	0	0	0	0	O	0	0
WATER POLLUTION (370)	0.00	0	0	0	0	0	0	0	0	0
INDOOR AIR (371)	0.00	0	0	0	0	0	0	0	0	0
RADIOLOGICAL HEALTH (372)	0.00	0	0	0	0	0	0	0	0	0
TOXIC SUBSTANCES (373)	0.00	0	0	0	0	0	0	0	0	0
Group Total	1.67	358	632	35,302	30,267	35,302	30,267	0	131,138	131,138
ENVIRONMENTAL HEALTH SUBTOTAL	11.50	2,797	6.413	277,987	238,332	277,987	238,335	329,644	702,997	1,032,641
D. NON-OPERATIONAL COSTS:										
NON-OPERATIONAL COSTS (599)	0.00	0	0	4,469	3,831	4,469	3,831	16,600	0	16,600
ENVIRONMENTAL HEALTH SURCHARGE (399)	0.00	0	0	9.436	8,090	9,436	8,089	35,051	0	35,051
MEDICAID BUYBACK (611)	0.00	0	0	524	449	524	450	1,947	0	1.947
NON-OPERATIONAL COSTS SUBTOTAL	0.00	0	0	14,429	12,370	14,429	12,370	53,598	0	53,598
TOTAL CONTRACT	109.23	38,963	385,684	3, 440, 732	2,949,929	3, 440, 732	2,949,930	6,161,179	6,620,144	12,781,323

						Obstan						
in the sure of			3 44		Contra	omaco: et Managerment		5.50				
		1000	a Saluti	10.4		ried 10/01/202	3 A S S S S S S S S S S S S S S S S S S	原原 计程序				
医脑膜膜 医海绵			*			atomic .			Stronge		and the second	
	e en	198		(Included)	gradustra (enium diale	ALCOHOL:	(Consultance)	gestallaries)	e issuiden est	1 manufactures
Communicable Diseas	e Section	leas) de di	a) became a					territorio de la composição				
01:Immunization	4.15	4.06	2.22	677	1,085	-37.60	835	1,414	-40.95	\$49,293,49	\$88,431.00	-44.25
02:Sexually Trans. Dis.	4.64	5.41	-14,23	409	407	0.49	739	742	-0.37	\$116,221.11	\$166,730.00	-30.29
03:AIDS	11.08	13.82	-19.83	59	130	-54.70	293	648	-54.80	\$438,110.93	\$624,524.00	-29.85
04:Tubercutosis	0.56	1,10	-49,09	4 .	7	-42, B6	68	103	-33.82	\$19,896.73	\$30,091.00	-33,88
D6:Comm. Dis. Surv.	36.56	4.84	655.37	0	0		21,529	469	4,492.85	\$1.095,710.89	\$603,830.00	81.46
09:Hepatitis	0.00	0.02	-100.00	6	0	1 1	6	0		\$26.47	\$764.00	-96.54
16:Preparedness and Response	23.55	8.56	175.12	o	0		0	42	-100.00	\$110.973.12	\$219,880.00	-49.53
18.Refugee Health	0.00	0.00		0	0	****	0 :	D		\$0,00	\$0.00	
BO: Vital Records	2.00	1.68	19.05	1,697	2,137	-20.59	5,DSB	5,331	-5.11	\$28,785.84	\$37,699.00	-23.64
Communicable	£2.54	39.46				446	est ente					Filmento ng gr
Disease Totals		27. TE	109.01	2,952	3,766	:MI	28,398	3,74	224.11	\$1,839,016.58	\$1,773,149.60	
Primary Care Section								1564 (1564) (1564) (1564) (1564) (1564) (1564) (1564) (1564) (1564) (1564) (1564) (1564) (1564) (1564) (1564)		49.39.51.65.66		
10:Chronic Disease Prevention Pro	0.23	1.15	-80.00	0	615	-100.00	3	40	-92,50	\$3,376,75	528,931.00	-88.33
12:Tobacco Use Intervention	0.49	2.96	-83,45	0	0		0	117	-100.00	56,888.98	\$62.971.00	89.06
21:WIC	16.45	19.61	-16.11	920	1,863	-50.62	7,558	12,34D	-38.75	\$263,792.59	\$413,247.00	-36.17
23:Family Planning	11.86	14,47	-18.04	794	1.082	-26.63	1,617	2.090	-22.64	\$210.282.14	\$337,689,00	-37.77
25:(mproved Pregnancy Outcome	0.00	0.00		0	0		0 .	0		\$0.00	\$0.90	
27:Healthy Start Prenatal	0.11	0.12	-8,33	460	624	-26.25	1,645	2,591	-36.52	51.486.03	52,446.00	-39,25
29: Comprehensive Child Health	0.00	0.00		0 .	0		0	٥		\$0.00	\$0.00	
31:Healthy Start Child	0.00	0.00		156	Ō		631	6		\$0.00	\$0.00	
34:School Health	1.25	3.35	-62.69		0		o ¹	66,847	-100,00	\$22,353.41	\$86,205.00	-74.07
37:Comprehensive Adult Health	D.06	0.27	-77.78	23	67	-65.54	26	79	-66.88	\$1,086.78	\$5,532.00	-80.35
38:Community Health Development	0.58	3.77	-84.62	0	0	:	49	133	-63,23	\$12,287.67	\$96,478.00	87.26
40 Dental Health	10.92	12.54	-12.92	1.256	1.024	22.63	1,850	1.833	0.91	\$252.816.74	\$342,668.00	-26.27
Primary Care Totals Environmental Health	ei.99 Section	55.24	9-17-97	3,609	52 %	des productions Transposed	E 19,979	ecoro		sment o	\$1,376,367.00	40.74

1:Water & Onsite 4.97 5.58 -10.93 346 390 -11.34 563 679 -17.02 \$99,801.62 \$140,369.00 -28. 2:Facility Programs 3.79 4.16 -8.89 356 220 62.19 61b 766 -19.53 563,567.86 \$99,943.00 -35. 3:Groundwater 0.20 0.09 122.72 0 0 0 0 1 -100.00 \$6,993.67 \$2,373.00 194. 4:Community Hygiene 1.49 1.67 -10.78 86 90 -3.91 104 158 -34.18 \$24,617.90 \$35,302.00 -30.													
2:Facility Programs 3.79 4.16 -8.89 356 220 62.19 616 766 -19.53 \$63,567.86 \$99,943.00 36 3:Groundwater 0.20 0.09 122.72 0 0 0 1 -100.00 \$6,993.67 \$2,373.00 194.		4.97	5,58	-10.93	346	390		5 6 3	679	-17.02	\$99,801.62	\$140,369.00	28.90
3:Groundwater 0.20 0.09 122.22 0 0 0 1 -100.00 \$6,993.67 \$2,373.00 194.	2:Facility Programs		4.16	-8.89	356	220	62.19				\$63,567.88		-36.40
4:Community Hygiene 1.49 1.67 -10.78 86 90 -3.91 104 158 -34.18 \$24,617.90 \$35,302.00 -30.			0.09	122.72	0	0	:	9	1		\$6,993.67	\$2,373.00	194.72
	4:Community Hygiene	1.49	1.67	-10.78	86	90	-3.91	104	158	-34.18	524,617.90	\$35,302.00	-30.26
Environmental Health 10.6 (1.50 4.1) 765 (4.5 12.4 (2.2) *,665 (4.50 (3.2) (2	Envirormental Health Totals Hawarat I in 1997	10.45	11.90	4.0	a m	14 53 1	12.60	1,283	1,60	119,13	\$194,941.07	\$277,487.00	

2020-2021 ▼ 06 (Dec) ▼ Get report for selected FY & Period Ended...



Okaloosa DE580 Analysis of Fund Equities Report

Note: This report is based upon Schedule C, FIRS and year-to-date FLAIR transactions as of 12/31/2020

Get this report as an Excel worksheet...

Okaloosa CHD (643646) DE580 Analysis of Fund Equities Report for fiscal year 2020-2021 as of 12/31/2020

1 1 1	Aditus Yeardo-Cata (II)	Rough Chr.)				
		Bestroins	Roverupe	Ergendfüret	Corollect - Focusing	Actual
GCA	CATION AND ADDRESS OF THE PARTY	Cest	410	YTO	Egginilizati	
_					770	
State	ON OUR ORIGINAL BIOLOGIC BERLET PERO	4 700 00	0.547.00	40.000.00	7.00	(00.00)
1E000	ON SITE SEWAGE DISPOSAL PERMIT FEES	1,768.00	8,517.60	10,373.60		(88.00)
10000	SANITATION CERTIFICATES (FOOD INSPECTION)	9.50	2,833.00	2,842.50	0.00	0.00
48000	AIDS PATIENT CARE	(178.38)	47,000.00	19,537.06	CONTRACTOR OF STREET,	27,284.56
4BAPS	AIDS PREVENTION & SURVEILLANCE - GENERAL REVENUE	0.00	9,832.00	2,030.50	0.00	7,801.50
7F000	CHD - TB COMMUNITY PROGRAM	11,372.83	25,900.00	4,983.27	0.00	32,289.56
97000	STATE UNDERGROUND PETROLEUM RESPONSE ACT	a (11.65.12 0.00	0.00	289.09	MANAGER MANAGEMENT TO COMPANY OF THE CO.	(289,09)
ADA21	AIDS DRUG ASSISTANCE PROGRAM ADMIN HQ	(2,140.81)	8,495,94	6,355.13	0.00	0.00
ADA22	AIDS DRUG ASSISTANCE PROGRAM ADMIN HQ	0.00	0.00	0.00	0.00	0.00
89000 BBC44	SEPTIC TANK RESEARCH SURCHARGE	275.00	1,440,00	1,710.00	0.00	5.00
BPC18	WIC BREASTFEEDING PEER COUNSELING PROG	(1,837.44)		0.00		0.00
BPC19	WIC BREASTFEEDING PEER COUNSELING PROG	(65.05)	9,160.85	8,799.90	920.91	(625.01)
BPC20	MC BREASTFEEDING PEER COUNSELING PROG		159.31	43.68	0.00	109.63
BY000	SEPTIC TANK VARIANCE FEES 50%	(722.40)	0.00	0.00	0.00	(722.40)
CBM20	COASTAL BEACH WATER QUALITY MONITORING	23.26	1,020.74	1,044.00	0.00	0.00
CBM21	COASTAL BEACH WATER QUALITY MONITORING	0.00	3,832.91	3,832.91	0.00	0.00
CIP19 CIP20	COMPREHENSIVE COMMUNITY CARDIO - PHBG	806.84	932.71	1,739.55	0.00	0.00
COVGR	COMPREHENSIVE COMMUNITY CARDIO - PHBG CORONAVIRUS GENERAL REVENUE	0.00	1,180.38	1,180.38	0.00 0.00	0.00
DNSPJ	1 - 1 - 1 - 1 - 1 - 1 - 1 - 1 - 1 - 1 -	0.00	365,081.99	463,818.51 0.00	0.00	AND DESCRIPTION OF THE PROPERTY OF THE PARTY
ECP20	DENTAL SPECIAL INITIATIVE PROJECTS EPID & LAB FOR INFECTIOUS DISEASE COVID-19	0.00	2,910.00	38,926.01	0.00	2,910.00
ECR20	EPID & LAB FOR INFECTIOUS DISEASE COVID-19	0.00	33,861.97		0.00	(5,064.04)
ENVFE	CHD STATEWIDE ENVIRONMENTAL FEES	4 674 70	43,476,11	61,397,88		(7,921.77)
FMP21	er kall til Mad Form engal kall i för til första skälliga skällar i vall Första och kall at med skall för skäl Skälliga	1,671.73	149,895.00	186,739.49	0.00	(36,844,49)
FMPGR	FAMILY PLANNING TITLE X - GRANT FAMILY PLANNING GENERAL REVENUE	(17,830.78) 0.00	147,750.22 29,032.00	129,919.44 3,933,28	0.00	0.00 25.098.72
HUEH9	HURRICANE CRISIS COAG ENVIRONMENTAL HEALTH	0.00	1,732.42	1,732.42	0.00	0.00
IMM18	IMMUNIZATION ACTION PLAN	(205.11)	0.00	0.00	0.00	(205.11)
IMM21	IMMUNIZATION ACTION PLAN	(203.11) 0.00	14,272.00	14,272,00	0.00	0.00
K3000	PUBLIC SWIMMING POOL PERMIT FEES-10% HQ TRANSFER	6.233.75	1,262.50	7,796.25	0.00	(300,00)
M5000	DRINKING WATER PROGRAM OPERATIONS	0.00	76.50	85.50	0.00	(9.00)
MC230	MCH SPECIAL PRICT UNPLANNED PREGNANCY	0.00	8,532,44	8,532,44	0.00	0.00
MCHB0	MCH BLOCK GRANT FLORIDAS HEALTHY BABIES	0.00	0.00	0.00	0.00	0.00
NCGRV	CHD GENERAL REVENUE NON-CATEGORICAL	334,643.82	790,371.00	698,792.36	18,879.01	407,343.45
PCG00	PRIMARY CARE PROGRAM	1,615.24	115,182.00	62,447.68	1,616.24	52,734.32
PHCP0	BASE COMMUNITY PREPAREDNESS CAPABILITY	(4,655.44)	4,655.44	0.00	0.00	0.00
PHCP1	BASE COMMUNITY PREPAREDNESS CAPABILITY	0.00	32,869.53	35,076.41	0.00	(2,206.88)
PHEI0	BASE PUBLICH SURVEILLANCE & EPLINVESTIGATION	(3,661.23)	4,398.25	65.28	671.74	, juioo
PHEI1	BASE PUB HLTH SURVEILLANCE & EPI INVESTIGATION	0.00	30,040.86	32,205.59	0.00	(2,164.73)
PHRP0	BASE REGIONAL PREPAREDNESS CAPABILITY	(18,274.59)	21,358.19	730.98	2,010,41	342.21
		(,	,		1	·

PHRPI	BASE REGIONAL PREPAREDNESS CAPABILITY	0.00	78,020,21	83,511.78	0.00	(5,491,57)
R9000	TANNING FACILITIES	0.00	265.50	265.50	0.00	0.00
RSIRB	PUBLIC HLTH RESEARCH - IRB PROGRAM	2,094.00	0.00	0.00	0.00	2,094.00
SCHGR	SCHOOL HEALTH SERVICES - GENERAL REVENUE	1,490.34	83,303,00	79,296,07	2,623,82	2.978.45
SEWTN	ONSITE SEWAGE TRAINING CENTER	135.00	580.00	735.00	0.00	(20.00)
TCI20	TOBACCO STATE AND COMMUNITY INTERVENTIONS	11,635.58	0.00	105.91	509.60	11,020.07
TCI21	TOBACCO STATE AND COMMUNITY INTERVENTIONS	0.00	75,344.00	26,785,36	0.00	49,558,64
UQ000	MOBILE HOME & RV PARK FEES	0.00	1,225.70	1,225.70	0.00	0.00
WIC20	WIC PROGRAM ADMINISTRATION	(63,370.05)	270,899.64	198,418.76	9,110.83	0.00
WIC21	WIC PROGRAM ADMINISTRATION	0.00	182,838.79	188,962,24	0.00	(26,123.45)
	。	3 15 5 5	Paris A			
	Substitute 10 to 1	250,633,63	2,591,372.14	2,379,539,41	37,913,29	434,753,06
Local						
340BP	340B PRESCRIPTION DRUG SERVICE AGREEMENT	400 078 00	0.40.000.00	740.040.00	ECO 0E	400 007 07
CLFEE	en distribution of the contract of the contrac	199,678.09	948,999.63	740,019.90	569.85	408,087.97
COR19	CHD CLINIC FEES CORONAVIRUS	38,979.21	841,994.83	1,085,125.13		(231,229.46)
CVGOV	LOCAL COVID-19 RESPONSE	0.00	5,090.72	75.00	5,090.72	(75,00)
ENVLF	CHD LOCAL ENVIRONMENTAL FEES	0.00	247,539,82	496,992.36		(249,452.54)
HSDMT	HEALTHY START DATA MANAGEMENT	306,069.14	131,254.70	95,366.16 403.90	4,869.43 0.00	337,088.25 1,200.05
JV000	VITAL STATISTICS CERTIFIED RECORDS	40,210,43	1,603.95 149.027.50	118.896.36	649.78	69.691.79
LOGOV	CHD LOCAL REVENUE & EXPENDITURES			and the second s	4,164,33	
RWT20	RYANWHITE TITLE III - PIRECT TO CHD	(51,373.09) (1,556.28)	300,848.03	178,000.14 (1.069.68)	4,104.33	67,310.47 (486.60)
RWT21	RYAN WHITE TITLE III - DIRECT TO CHD	(6,716,84)	120,511,45	146, 130.21	2.292.63	(34,628.23)
RWT22	RYAN WHITE TITLE III - DIRECT TO CHD	0.00	0.00	0.00	0.00	0.00
RWTCO	RYAN WHITE PART C - COVID-19 RESPONSE	(11,854,73)	22 097 54	16.856.32	0.00	(6,413,51)
SALGS	CHD SALE OF SERVICES IN OR OUTSIDE OF STATE GOVT	0.00	0.00	(256.00)	0.00	256.00
TFAH9	TRUST FOR AMERICAS HEALTH AGREEMENT	5,000.00	0.00	0.00	0.00	5,000.00
TSIRM	HURBICANE IRMA EXECUTIVE ORDER 17-235	3,000:00 17.00	0.00	0.00		17.06
, with				10.00	0.00	
						Turner to
	Local Land	STEAR SO	2.763.008.17	2.678,336.98	447/611	368,388,19
3.5	。 [1] [1] [1] [1] [1] [1] [1] [1] [1] [1]				16月4年	
	Const of Total	778.265.54	5,380,340,31	1,258,679.11	82,628.40	801,119,24

Mission:

To protect, promote & improve the health of all people in Florida through integrated state, county & community efforts.



Ron DeSantis Governor

Scott A. Rivkees, MD State Surgeon General

Vision: To be the Healthiest State in the Nation

December 17, 2020

The Honorable Trey Goodwin Okaloosa Board of County Commissioners 302 N Wilson Street, Suite 203 Crestview, FL 32536

CONTRACT#: C97-0025-HD FLORIDA DEPARTMENT OF HEALTH OPERATION OF THE HEALTH DEPARTMENT EXPIRES: 09/30/2021

RE: FY 2019-20 Contract between the Okaloosa Board of County Commissioners and the Department of Health for operation of the Okaloosa County Health Department

Dear Chairman Goodwin:

The above-referenced Core Contract and Section 154.02, Florida Statutes, require that the Department of Health submit quarterly reports to the County with the following information.

As specified in Section 4., Paragraph d., enclosed are updated Attachment II Part II and Part III Revenue and Expenditure Attachments. These attachments reflect any revenue or expenditure adjustments since the previous quarter.

As specified in Section 6., Paragraphs o.i and ii, also enclosed are the DE385L1 Contract Management Variance Report and the DE580L1 Analysis of Fund Equities Report. A written explanation is provided for any service level expenditure variance that deviates more than 25 percent from the planned service expenditure amount and exceeds three percent of the total planned expenditures for the corresponding level of service at the end of the contract year.

If you have any questions, please feel free to contact Susan Wagner at (850)344-0515.

Sincerely.

Clyaliett Smith For Karen A. Chapman, MD, MPH

Director

Okaloosa County Health Department

Enclosures

Cc: Demonica Connell, Office of Budget and Revenue Management

Tentalement of the light conservation of the content of the conten

og the term of the man the state of the stat

20,600 pt. 10, 20, 40, 40, 40, 40, 40, 40, 40, 40, 40, 4	Collocky Silve	BORN Record States Length Control of States			
	The Reserve		or or Other		
				log estáltán a 🕍	ं प्रदेशिक हे
1. GENERAL REVENUE · STATE					
015040 AIDS PATIENT CARE	100,000	0	100,000	0	100,000
015040 AIDS PREVENTION & SURVEILLANCE · GENERAL REVENUE	20,920	0	20,920	0	20,920
015040 CHD TB COMMUNITY PROGRAM	59,363	0	59,363	0	59,363
015040 CORONAVIRUS GENERAL REVENUE	55,000	0	55,000	0	55,000
015040 DENTAL SPECIAL INITIATIVE PROJECTS	5,977	0	5,977	0	5,977
015040 HEALTHY BEACHES MONITORING	14,388	0	14,388	D	14,388
015040 FAMILY PLANNING GENERAL REVENUE	54,671	0	54,671	0	54,671
015040 PRIMARY CARE PROGRAM	245,068	0	245,068	0	245,068
015040 SCHOOL HEALTH SERVICES - GENERAL REVENUE	177,240	0	177,240	0	177,240
015050 CHD GENERAL REVENUE NON-CATEGORICAL	1,525,874	0	1,525,874	0	1,525,874
GENERAL REVENUE TOTAL	2,258,501	0	2,258,501	0	2,258,501
2. NON GENERAL REVENUE · STATE					
015010 STATE UNDERGROUND PETROLEUM RESPONSE ACT	300	0	300	0	300
015010 TOBACCO STATE AND COMMUNITY INTERVENTIONS	150,688	0	150,688	0	150,688
NON GENERAL REVENUE TOTAL	150,988	0	150,988	0	150,988
3. FEDERAL FUNDS - STATE					
007000 WIC BREASTFEEDING PEER COUNSELING PROG	25,553	0	25,553	0	25,553
007000 COASTAL BEACH WATER QUALITY MONITORING	7 ,817	0	7,817	0	7,817
007000 COMPREHENSIVE COMMUNITY CARDIO PHBG	35,000	0	35,000	0	35,000
007000 EPID & LAB FOR INFECTIOUS DISEASE COVID-19	7,500	0	7,500	0	7,500
007000 FAMILY PLANNING TITLE X · GRANT	197,591	0	197,591	0	197,591
007000 HURRICANE CRISIS COAG FOOD AND WATER	1,501	0	1,501	0	1,501
007000 IMMUNIZATION ACTION PLAN	43,423	0	43,423	0	43,423
007000 MCH SPECIAL PRICT UNPLANNED PREGNANCY	56,969	0	56,969	0	56,969
007000 MCH BLOCK GRANT FLORIDA'S HEALTHY BABIES	16,342	0	16,342	0	16,342
007000 BASE COMMUNITY PREPAREDNESS CAPABILITY	123,835	0	123,835	0	123,835
007000 BASE EMERGENCY OPERATIONS COORDINATON (ESF8)	47,889	0	47,889	0	47,889
007000 BASE REGIONAL PREPAREDNESS CAPABILITY	122,533	0	122,533	0	122,533
007000 WIC PROGRAM ADMINISTRATION	852,037	o	852,037	0	852,037
018005 AIDS DRUG ASSISTANCE PROGRAM ADMIN HQ	31,074	0	31,074	0	31,074
FEDERAL FUNDS TOTAL	1,569,064	0	1,569,064	0	1,569,064
4. FEES ASSESSED BY STATE OR FEDERAL RULES - STATE					
001020 CHD STATEWIDE ENVIRONMENTAL FEES	124,498	0	124,498	0	124,498
001092 CHD STATEWIDE ENVIRONMENTAL FEES	182,819	0	182,819	0	182,819
001206 ON SITE SEWAGE DISPOSAL PERMIT FEES	15,746	0	15,746	0	15,746
001206 SANITATION CERTIFICATES (FOOD INSPECTION)	3,094	0	3,094	0	3,094
001206 SEPTIC TANK RESEARCH SURCHARGE	2,349	0	2,349	0	2,349
001206 SEPTIC TANK VARIANCE FEES 50%	250	0	250	0	250
001206 PUBLIC SWIMMING POOL PERMIT FEES-10% HQ TRANSFER	8,928	0	8,928	0	8,928
001206 DRINKING WATER PROGRAM OPERATIONS	63	0	63	0	63
001206 TANNING FACILITIES	301	0	301	0	301

AMINAC SEASON SEEDS

(a)(/(a)(a)a) v/(i)(b)(g)ans (a)anzivagat (b)a/-/(i)agatantaga

re a chiadh feil fheadan is ann an comhair ag bagadh agus bhaidh ag ag an da gheil ag bha ag bhair ag bhair ag

CONSTRUCT STREET HORSE RESIDENCE STREET LANGE

	- 13/4×13(6)(841)		(847) (1203) (847) (1203)		
	હાં કહે કે ઉપયોગ કે ઉપયોગ છે. જારા કો કહેલાં કે મામણે હતા છે	ignitakings	bannaan Genna	(%) in Eighertin (und So	No. W
001206 ONSITE SEWAGE TRAINING CENTER	1,154	0	1,154	0	1,15
001206 MOBILE HOME & RV PARK FEES	1,335	0	1,335	0	1,336
EES ASSESSED BY STATE OR FEDERAL RULES TOTAL	340,537	0	340,537	0	340,53
OTHER CASH CONTRIBUTIONS - STATE:					
	0	0	0	0	(
090001 DRAW DOWN FROM PUBLIC HEALTH UNIT	47,834	0	47,834	0	47,88
THER CASH CONTRIBUTION TOTAL	47,834	0	47,834	0	47,83
MEDICAID · STATE/COUNTY:					
901057 CHD CLINIC FEES	0	218,224 .	218,224	0	218,22
001148 CHD CLINIC FEES	0	875,914	875,914	0	875,91
IEDICAID TOTAL	0	1,094,138	1,094,138	0	1,094,13
ALLOCABLE RÉVENUE · STATE:					
18000 CHD CLINIC FEES	2,164	0	2,164	0	2,16
31005 CHD CLINIC FEES	95	0	95	0	9
LOCABLE REVENUE TOTAL	2,259	0	2,259	0	2,25
other state contributions not in chd trust fund \cdot state					
ADAP	0	0	0	672,751	672,75
PHARMACY DRUG PROGRAM	0	0	0	32,892	32,89
WIC PROGRAM	0	0	0	3,385,550	3,385,55
BUREAU OF PUBLIC HEALTH LABORATORIES	0	0	0.	19,182	19,18
IMMUNIZATIONS	0	0	0	706,724	706,72
THER STATE CONTRIBUTIONS TOTAL	0	0	0	4,817,099	4,817,09
DIRECT LOCAL CONTRIBUTIONS · BCC/TAX DISTRICT				_	
008005 CHD LOCAL REVENUE & EXPENDITURES	0	601,661	601,661	0	601,66
08040 LOCAL COVID-19 RESPONSE	0	10,000	10,000	0	10,00
RECT COUNTY CONTRIBUTIONS TOTAL	0	611,661	611,661	0	611,66
EFES AUTHORIZED BY COUNTY ORDINANCE OR RESOLUTION · CO		1.001.014	1 201 024	0	1 501 63
01073 340B PRESCRIPTION DRUG SERVICE AGREEMENT	0	1,381,914	1,381,914	0	1,381,91
01078 CHD CLINIC FEES	0	42,780 40,855	42,780 40,855	0	42,78 40,85
01077 CHD CLINIC FEES 01094 CHD LOCAL ENVIRONMENTAL FEES	0.	260,524	260,524	0	260,52
01110 VITAL STATISTICS CERTIFIED RECORDS	0	258,283	258,283	0	258,28
EES AUTHORIZED BY COUNTY TOTAL	0	1,984,356	1,984,356	0	1,984,35
OTHER CASH AND LOCAL CONTRIBUTIONS - COUNTY	·	.,,			. ,
01029 340B PRESCRIPTION DRUG SERVICE AGREEMENT	0	542,983	542,983	0	542,98
01029 S40B PRESCRIPTION DRUG SERVICE AGREEMENT 01029 CHD CLINIC FEES	0	61,829	61,829	0	61,82
01029 CHD CLINIC FEES	0	704	704	0	70
DANNE WALL WALLIE A MAIN					
05000 CHD LOCAL REVENUE & EXPENDITURES	0	2,000	2,000	0	2,000

Pario (caratay yung

เขาจากจาก ระบบให้เการ์ ปลุ่มจากการ์ เป็น และเกา

	Aleman Santi		દુવર કરોની હોઇ છે. દેશના જોવિયાની હો		
		Buryasanii 💮	(0.413)	esan digreson	7000
007010 RYAN WHITE TITLE III - DIRECT TO CHD	0	69,886	69,886	0	69,886
007010 RYAN WHITE PART C · COVID-19 RESPONSE	0	32,572	32,572	0	32,572
010300 STATE UNDERGROUND PETROLEUM RESPONSE ACT	0	3,100	3,100	0	3,100
011001 HEALTHY START DATA MANAGEMENT	0	1,721	1,721	0	1,721
090002 DRAW DOWN FROM PUBLIC HEALTH UNIT	0	188,355	188,355	0	188,355
OTHER CASH AND LOCAL CONTRIBUTIONS TOTAL	0	1,159,109	1,159,109	0	1,159,109
12. ALLOCABLE REVENUE - COUNTY					
018000 CHD CLINIC FEES	0	2,164	2,164	0	2,164
031005 CHD CLINIC FEES	0	95	95	0	95
COUNTY ALLOCABLE REVENUE TOTAL	0	2,259	2,259	0	2,259
13. BUILDINGS · COUNTY					
ANNUAL RENTAL EQUIVALENT VALUE	0	0	0	790,101	790,101
JANITORIAL	0	0	0	76,000	76,000
UTILITIES	0	0	0	0	0
BUILDING MAINTENANCE	0	0	0	0	0
GROUNDS MAINTENANCE	0	O	0	0	0
INSURANCE	0	0	0	0	0
OTHER (Specify)	0	C	0	0	0
OTHER (Specify)	0	0	0	0	0
BUILDINGS TOTAL	0	0	0	866,101	866,101
14. OTHER COUNTY CONTRIBUTIONS NOT IN CHD TRUST FUND - COU	NTY				
EQUIPMENT / VEHICLE PURCHASES	0	0	0	0	0
VEHICLE INSURANCE	0	0	0	0	0
VEHICLE MAINTENANCE	0	0	0	0	0
OTHER COUNTY CONTRIBUTION (SPECIFY)	0	0	0	0	0
OTHER COUNTY CONTRIBUTION (SPECIFY)	0	0	0	0	O
OTHER COUNTY CONTRIBUTIONS TOTAL	0	0	0	.0	0
GRAND TOTAL CHD PROGRAM	4,369,183	4,851,523	9,220,706	5,683,200	14,903,906

The starting of the

ere) (Careere) (Sicretary contrates a final and the contrates and the con-

a contractor de la gravita de la casa de en la combeta antida en la casa de casa antido de la combeta de la co

The second secon

					13 X 36 11 10					
		ingagada Managada			Karat sash			JOS WIZ		anorta Skirita
BODY PIERCING FACILITIES SERVICES (349)	0.00	0	0	0	0	0	0	0	0	0
GROUP CARE FACILITY (951)	0.46	57	119	8,021	9,356	9,856	8,020	0	34,753	34,753
MIGRANT LABOR CAMP (352)	0.02	2	4	488	511	511	438	1,898	0	1,898
HOUSING & PUB. BLDG. (363)	0.00	0	0	0	0	0	0	0	0	0
MOBILE HOME AND PARK (954)	0.98	112	378	15,942	18,595	18,595	15,942	60,704	8,370	69,074
POOLS/BATHING PLACES (360)	1.51	436	1,757	25,589	29,846	29,846	25,590	45,687	65,184	110,871
BIOMEDICAL WASTE SERVICES (864)	0.00	0	0	0	o	0	0	0	0	0
TANNING PACILITY SERVICES (369)	0.14	24	154	2,452	2,859	2,859	2,452	8,449	2,173	10,622
Group Total	4.66	827	3,155	78,975	92,115	92,115	78,976	178,302	163,879	342,181
Groundwater Contamination										
STORAGE TANK COMPLIANCE SERVICES (355)	0.00	0	0	0	0	0	0	0	0	0
SUPER ACT SERVICES (356)	0.11	o	15	2,380	2,776	2,776	2,379	7,211	3,100	10,311
Group Total	0.11	0	15	2,380	2,776	2,776	2,379	7,211	3,100	10,311
Community Hygiene										
COMMUNITY ENVIR. HEALTH (845)	0.00	o	0	0	0	o	0	0	0	0
INJURY PREVENTION (846)	0.59	0	0	4,789	5,586	5,586	4,790	0	20,751	20,751
LEAD MONITORING SERVICES (950)	0.00	0	0	0	0	0	0	0	0	0
PUBLIC SEWAGE (362)	0.01	0	0	227	265	265	228	985	θ	985
SOLID WASTE DISPOSAL SERVICE (363)	0.00	0	0	0	0	0	0	0	0	o
SANITARY NUISANCE (965)	0.46	336	397	7,785	9,021	9,021	7,735	0	33,512	83,512
RABIES SURVEILLANCE (366)	0.16	8	47	10,527	12,278	12,278	10,527	0	45,610	45,610
ARBORVIRUS SURVEIL. (367)	0.00	0	0	0	0	0	0	•	0	0
RODENT/ARTHROPOD CONTROL (368)	0.00	0	0	0	0	0	0	0	0	0
WATER POLLUTION (370)	0.00	0	0	0	0	0	0	0	0	o
INDOOR AIR (371)	0.00	0	0	o	0	0	0	0	0	0
RADIOLOGICAL HEALTH (372)	0.00	0	0	0	0	0	0	0	0	0
TOXIC SUBSTANCES (873)	0.00	0	0	0	0	0	0	0	0	0
Group Total	1.22	344	444	23,278	27,150	27,150	23,280	985	99,873	100,858
ENVIRONMENTAL HEALTH SUBTOTAL	10.98	2,340	5,772	197,731	230,630	230,630	197,735	478,544	378,182	856,726
D. NON-OPERATIONAL COSTS:										
NON-OPERATIONAL COSTS (599)	0.00	0	0	1,802	2,102	2,102	1,803	7,809	0	7,809
ENVIRONMENTAL HEALTH SURCHARGE (399)	0.00	0	0	7,667	8,943	8,943	7,667	33,220	0	33,220
MEDICAID BUYBACK (611)	0.00	0	0	502	586	586	503	2,177	0	2,177
NON-OPERATIONAL COSTS SUBTOTAL	0.00	0	0	9,971	11,631	11,631	9,973	43,206	0	43,206
TOTAL CONTRACT	106.52	36,156	393,230	2,128,136	2,482,212	2,482,212	2,128,146	4,369,183	4,851,523	9,220,706

《数据编集数据数据数据数据数据

(1981年) 17年4月20日 2月 - 76年32日本26年2日 17年1月17日 17日 18日本18日 11日 11日本11日

the Confirmations, have a Charley the entry were transported by the property of the extrapolation of each generally see The confirmation of the entry of the entry of the confirmation of

	354956 (6 543)	, 1316 - 615 - 73. - 1454de j	ando s Sucha		944 3024 33 53 4	Siek (a. smit))			કું ^{ક્} રિક્ લા કું,	GCANA Breaks
A. COMMUNICABLE DISEASE CONTROL:										
IMMUNIZATION (101)	8.86	4,139	5,508	56,654	66,079	66,079	56,654	221,046	24,420	245,466
SEXUALLY TRANS. DIS. (102)	5.45	1,612	2,443	156,056	182,021	182,021	156,056	112,214	563,940	676,154
HIV/AIDS PREVENTION (08A1)	1.62	0	1,814	29,157	34,008	34,008	29,158	126,331	0	126,331
HIVAIDS SURVEILLANCE (0SA2)	0.00	0	0	0	0	0	0	o	0	0
HIV/AIDS PATIENT CARE (08A8)	13.72	387	1,401	475,722	554,871	554,871	475,722	100,000	1,961,186	2,061,186
ADAP (03A4)	0.67	108	467	10,489	12,235	12,285	10,489	45,448	0	45,448
TUBERCULOSIS (104)	0.95	22	130	17,643	20,578	20,578	17.642	76,441	0	76,441
COMM. DIS. SURV. (106)	5.91	0	2,347	60,903	71,035	71,035	60,903	111,890	151,986	263,876
HEPATITIS (109)	0.01	O	0	116	135	135	116	502	0	502
PREPAREDNESS AND RESPONSE (116)	5.29	0	111	303,643	354,162	354,162	303,643	1,039,822	275,788	1,815,610
REFUGEE HEALTH (118)	0.00	0	0	0	0	0	0	0	0	0
VITAL RECORDS (180)	1.69	9,886	21,399	24,730	28,845	28,845	24,730	0	107,150	107,150
COMMUNICABLE DISEASE SUBTOTAL	89.17	15,654	35,620	1,135,113	1,323,969	1,323,969	1,135,113	1,839,694	3,084,470	4,918,164
B. PRIMARY CARE:										
CHRONIC DISEASE PREVENTION PRO (210)	1.15	955	159	20,158	23,512	23,512	20,159	87,341	0	87,341
WIC (21W1)	18.43	7,814	51,112	229,559	267,753	267,753	229,560	994,625	0	994,625
TOBACCO USE INTERVENTION (212)	2.75	0	606	34,779	40,565	40,565	34,779	150,688	0	150,688
WIC BREASTFEEDING PEER COUNSELING (21W2)	1.71	0	1,883	11,628	13,563	13,563	11,628	50,382	0	50,382
FAMILY PLANNING (223)	11.20	3,454	6,887	184,053	214,675	214,675	184,054	397,056	400,401	797,457
IMPROVED PREGNANCY OUTCOME (225)	0.00	0	0	0	0	0	0	0	0	0
HEAL/THY START PRENATAL (227)	0.11	1,718	6,190	1,433	1,671	1,671	1,433	0	6,208	6,208
COMPREHENSIVE CHILD HEALTH (229)	0.00	0	0	0	o	0	0	0	0	0
HEALTHY START CHILD (281)	0.00	0.	o	0	0	0	0	0	o	0
SCHOOL HEALTH (234)	8.31	0	276,236	40,907	47,718	47,713	40,907	177,240	0	177,240
COMPREHENSIVE ADULT HEALTH (237)	0.14	69	84	1,870	2,182	2,182	1,870	2,992	5,112	8,104
COMMUNITY HEALTH DEVELOPMENT (238)	4.70	0	819	56,475	65,871	65,871	56,476	113,734	130,959	244,693
DENTAL HEALTH (240)	12.87	4,157	7,862	204,459	238,477	238,477	204,459	39,681	846,191	885,872
PRIMARY CARE SUBTOTAL	56.37	18,162	351,83 8	785,321	915,982	915,982	785,325	2,013,739	1,388,871	3,402,610
C. ENVIRONMENTAL HEALTH:										
Water and Onsite Sewage Programs										
COSTAL BEACH MONITORING (847)	0.18	228	245	7,262	8,470	8,470	7,262	31,464	0	31,464
LIMITED USE PUBLIC WATER SYSTEMS (357)	0.28	12	47	4,087	4,768	4,768	4,087	17,018	692	17,710
PUBLIC WATER SYSTEM (358)	0.00	0	0	0	Ð	0	0	0	0	0
PRIVATE WATER SYSTEM (359)	0.08	0	34	1,506	1,757	1,757	1,507	4,879	1,648	6,527
ONSITE SEWAGE TREATMENT & DISPOSAL (361)	4.50	929	1,832	80,243	93,594	93,594	80,244	238,685	108,990	347,675
Group Total	4.99	1,169	2,158	93,098	108,589	108,589	93,100	292,046	111,330	403,376
Facility Programs										
TATTOO FACILITY SERVICES (344)	0.00	0	0	O	0	0	0	0	0	0
FOOD HYGIENE (848)	1.56	196	748	26,533	30,948	30,948	26,534	61,564	53,399	114,968

Communicable Disease Section 01:Immunization 4.92 3.86 27.46 2,930 -29.21 4,139 3,854 5,508 -30.03 \$220,387.66 \$245,466.00 10.22 02:Sexually Trans. Dis. 1,612 4.98 5.45 -8.62 1,466 9.06 2,627 2,443 7.53 \$619,052.46 \$676,154.00 -8.45 O3:AIOS 13.39 16.01 16.36 415 495 -16.16 1,149 3,682 49.78 \$1,917,760.29 52,232,965.00 14.12 04:Yuberculosis 1.15 0.95 21.05 15 22 -31.82 200 130 53.45 \$53,859.98 \$76,441.00 -29.54 2,347 06:Comm. Dis. Surv. 8.56 5.93 44,84 2,653 13.04 \$425,497.32 \$263,876.00 61.25 09:Hepatitis 0.01 0.01 6.00 0 5179.62 5502.00 64.22 16:Preparedness and 40.70 0 230 5.29 669.38 ٥ 113 107.21 \$1,637,657.68 \$1,315,610.00 24.48 Response 18:Refugee Health 9.00 0.00 a 50.00 50.00 80: Vital Records 1.93 1.69 14.20 7,445 9,386 -20.68 20,131 21,399 5.93 \$100,831.25 \$107,150.00 -5.90 Communicable 75.64 39,17 93.11 12,307 35,620 \$4,975,226.26 \$4,918,164.00 1.16 Disease Totals **Primary Care Section** 10:Chronic Disease 1.15 535 955 2.61 -43.98 159 -48.43 \$50,340.23 \$87,341.00 42.36 Prevention Pro 12:Tobacco Use 2.57 2.75 -6.55 0 0 -53.14 \$130,661.43 \$150,688.00 -13.29 intervention 21:WIC 18.40 28.14 6.64 6,424 7,814 -17.79 39,545 52.995 -25.38 \$1,006,763.61 \$1,045,007.00 -3.66 23: Family Planning 6,887 12.39 11.20 10.63 3,085 3,454 -10.68 6, 144 -10.79 \$843,393.10 \$797,457.00 5.76 25:improved 0.00 0.00 0 ٥ ٥ \$0.00 50.00 Pregnancy Outcom 27:Healthy Start 0.10 0.11 9.09 1,611 1,713 -5.95 7,196 6, 190 16.25 \$5,854.50 \$6,208.00 -5.69 Prenatal 29:Comprehensive 0.00 0.00 0 0 0 \$0.00 \$0.00 Child Health 31:Healthy Start Child 0.04 0,00 651 9 3,586 0 \$874.02 \$0.00 34: School Health 3.10 3.31 6.34 262,828 276.236 4.85 \$167,491.92 \$177,246.00 -5.50 37:Comprehensive 0.09 0.14 -35.71 78 13,04 7.14 \$5,382.45 \$8,104.00 -33.58 Adult Health 38:Community Health 4.23 4.70 -10.00 ٥ 0 -58.00 \$227,271.45 \$244,693.00 -7.12 Development 40: Dental Health 12,62 12.87 1.94 3,270 4,157 -21.34 6,124 7,862 -22.11 \$869,637.45 \$885,872.00 0.43

-13.81

326,223

351,838

53,327,670.16

\$3,402,610.00

Primary Care Totals

Environmental Health Section

54.72

54.37

-2.93

18,162

1:Water & Onsita Sewage	5.46	4.99	9.42	1,473	1,189	26.01	2,491	2,158	15.43	\$424,237.07	\$403,376.00	5.17
2:Facility Programs	4.75	4.66	1.93	1,926	827	132.89	2,470	3,155	-21.71	\$298,174.88	\$342,181.00	-12.86
3:Groundwater Contamination Program	0.09	0.11	-18.18	o	o		2	15	-86_67	\$4,137.74	\$10,311.00	-59.87
4: Community Hygiene	1,71	1.22	40.16	318	344	-7.56	537	444	20.95	591,716.47	\$100,858.00	9.06
Environmental Health Totals CRD Toxas	- en	10.98 208.52	9.38 33866	Δyn Hên	7 (1250 F) (1250 F) (1356 F)	14 (14.65) 14 (14.65) 14 (14.37)	\$500 300 300	5 5 72 75	19 3 6 4 19 8 4 4	\$38764.16 \$472.36238	\$856,726.00 \$59,577,500.00	



Okaloosa DE580 Analysis of Fund Equities Report Note: This report is based upon Schedule C, FIRS

and year-to-date FLAIR transactions as of 09/30/2020

Okaloosa CHD (643646) DE580 Analysis of Fund Equities Report for fiscal year 2020-2021 as of 09/30/2020 Actual Year-to-Date (through Sep)

OCA	OCA Title	Beginning Cash	Revenues YTD	Expenditures YTD	Certified Forward Expenditures YTD	Actual Cash YTD
State	•					
1E000	ON SITE SEWAGE DISPOSAL PERMIT FEES	1,768.00	4,552.40	6,383.60	0.00	(63.20)
10000	SANITATION CERTIFICATES (FOOD INSPECTION)	9.50	2,246.00	1,373.50	0.00	882.00
4B000	AIDS PATIENT CARE	(178.38)	25,000.00	6,798.99	0.00	18,022.63
4BAPS	AIDS PREVENTION & SURVEILLANCE - GENERAL REVENUE	0.00	5,230.00	1,511.17	0.00	3,718.83
7F000	CHD - TB COMMUNITY PROGRAM	11,372.83	11,669.00	1,883.26	0.00	21,158.57
9V000	STATE UNDERGROUND PETROLEUM RESPONSE ACT	0.00	0.00	0.00	0.00	0.00
ADA21	AIDS DRUG ASSISTANCE PROGRAM ADMIN HQ	(2,140.81)	5,428.58	3,287.77	0.00	0.00
ADA22	AIDS DRUG ASSISTANCE PROGRAM ADMIN HQ	0.00	0.00	0.00	0.00	0.00
B9000	SEPTIC TANK RESEARCH SURCHARGE	275.00	845.00	1,095.00	0.00	25.00
BPC18	WIC BREASTFEEDING PEER COUNSELING PROG	(1,837.44)	2,851.30	1,013.86	0.00	0.00
BPC19	WIC BREASTFEEDING PEER COUNSELING PROG	(65.05)	4,271.39	3,731.53	920.91	(446.10)
BY000	SEPTIC TANK VARIANCE FEES 50%	(722.40)	0.00	0.00	0.00	(722.40)
CBM20	COASTAL BEACH WATER QUALITY MONITORING	23.26	1,020.74	1,044.00	0.00	0.00
CBM21	COASTAL BEACH WATER QUALITY MONITORING	0.00	1,402.83	1,402.83	0.00	0.00
CIP19	COMPREHENSIVE COMMUNITY CARDIO - PHBG	806.84	(128.70)	678.14	0.00	0.00
CIP20	COMPREHENSIVE COMMUNITY CARDIO - PHBG	0.00	0.00	0.00	0.00	0.00
COVGR	CORONAVIRUS GENERAL REVENUE	0.00	39,845.89	210,128.60	111.75 (170,394.46)
DNSPJ	DENTAL SPECIAL INITIATIVE PROJECTS	0.00	1,548.00	635.75	0.00	912.25
ECR20	EPID & LAB FOR INFECTIOUS DISEASE COVID-19	0.00	7.045.21	15,682.10	0.00	(8,636.89)
EHHBM	HEALTHY BEACHES MONITORING	0.00	0.00	0.00	0.00	0.00
ENVFE	CHD STATEWIDE ENVIRONMENTAL FEES	1,671.73	93,791.40	90,118.53	6,079.07	(734.47)
FMP21	FAMILY PLANNING TITLE X - GRANT	(17,830.78)	56,277.26	38,446.48	0.00	0.00
FMPGR	FAMILY PLANNING GENERAL REVENUE	0.00	14,515.00	3,933.28	0.00	10,581.72
IMM18	IMMUNIZATION ACTION PLAN	(205.11)	0.00	0.00	0.00	(205.11)
IMM20	IMMUNIZATION ACTION PLAN	0.00	0.00	401.89	0.00	(401.89)
IMM21	IMMUNIZATION ACTION PLAN	0.00	5,326.81	5,326.81	0.00	0.00

K3000	PUBLIC SWIMMING POOL PERMIT FEES-10% HQ TRANSFER	6,233,75	1,225.00	7.758.75	0.00	(200,00)
M5000	DRINKING WATER PROGRAM OPERATIONS	0,233.13		40.50	0.00	(300.00) 9.00
MC230	MCH SPECIAL PRICT UNPLANNED PREGNANCY	0.00		8,532,44	0.00	0.00
MCHB0	MCH BLOCK GRANT FLORIDAS HEALTHY BABIES	0.00	0.00	0.00	0.00	0.00
NCGRV	CHD GENERAL REVENUE NON-CATEGORICAL	334,643.82		346,155.76	18,121.94	336.042.12
PCG00	PRIMARY CARE PROGRAM	1,615.24	61,267.00	27,743.70	0.00	35,138.54
PHCP0	BASE COMMUNITY PREPAREDNESS CAPABILITY	(4,655.44)		0.00	757.07	(757.07)
PHCP1	BASE COMMUNITY PREPAREDNESS CAPABILITY	0.00		29,269.64	0.00	(3,233.59)
PHEI0	BASE PUB HLTH SURVEILLANCE & EPI INVESTIGATION	(3,661.23)	•	65.28	671.74	0.00
PHEI1	BASE PUB HLTH SURVEILLANCE & EPI INVESTIGATION	0.00		14,537.10	0.00	(3,533.68)
PHRP0	BASE REGIONAL PREPAREDNESS CAPABILITY	(18,274.59)		730.98	2,010.41	0.00
PHRP1	BASE REGIONAL PREPAREDNESS CAPABILITY	0.00		38,412.80	0.00	(9,073.95)
R9000	TANNING FACILITIES	0.00		202.50	0.00	0.00
RSIRB	PUBLIC HLTH RESEARCH - IRB PROGRAM	2,094.00		0.00	0.00	2,094.00
SCHGR	SCHOOL HEALTH SERVICES - GENERAL REVENUE	1,490.34		45,367.98	2,523.82	(2,091.46)
SEWTN	ONSITE SEWAGE TRAINING CENTER	135.00	•	425.00	0.00	(35.00)
TCI20	TOBACCO STATE AND COMMUNITY INTERVENTIONS	11,635.58		105.91	509.60	11,020.07
TCI21	TOBACCO STATE AND COMMUNITY INTERVENTIONS	0.00		16,176.16	0.00	21,495.84
UQ000	MOBILE HOME & RV PARK FEES	0.00		837.00	0.00	30.00
WIC20	WIC PROGRAM ADMINISTRATION	(63,370.05)		165,194.48	9,110.83	
WIC21	WIC PROGRAM ADMINISTRATION	0.00	•	0.00	0.00	0.00
	Ount Title					
	State Total	260,833.61	1,094,095.27	1,096,433.07	40,817.14	217,678.67
Local						
340BP	340B PRESCRIPTION DRUG SERVICE AGREEMENT	199,678.09	470,713.01	377,356.59	0.00	293,034.51
CLFEE	CHD CLINIC FEES	38,979.21	345,438.50	461,822.71	29,263.46	(106,668.46)
COR19	CORONAVIRUS	(6,946.77)	0.00	15.71		(12,053.20)
CVGOV	LOCAL COVID-19 RESPONSE	0.00	0.00	19,220.43	0.00	(19,220.43)
CVSAL	COVID SALARIES	0.00	0.00	15,119.96	0.00	(15,119.96)
ENVLF	CHD LOCAL ENVIRONMENTAL FEES	306,069.14	69,941.70	36,996.14	0.00	339,014.70
HSDMT	HEALTHY START DATA MANAGEMENT	0.00	1,067.70	226.49	0.00	841.21
		10.010.10		40.044.54	724.28	69,549.11
JV000	VITAL STATISTICS CERTIFIED RECORDS	40,210.43	79,977.50	49,914.54	124.20	20,0 .0
LOGOV	CHD LOCAL REVENUE & EXPENDITURES	40,210.43 (51,373.09)	•	49,914.54 98,320.51	4,626.42	(3,899.86)
LOGOV RWT20		· ·	150,420.16	•	4,626.42 0.00	(3,899.86) 27.09
LOGOV RWT20 RWT21	CHD LOCAL REVENUE & EXPENDITURES RYAN WHITE TITLE III - DIRECT TO CHD RYAN WHITE TITLE III - DIRECT TO CHD	(51,373.09) (1,556.28) (6,716.84)	150,420.16 0.00 54,296.87	98,320.51 (1,583.37) 59,378.81	4,626.42 0.00 2,292.63	(3,899.86)
LOGOV RWT20 RWT21 RWT22	CHD LOCAL REVENUE & EXPENDITURES RYAN WHITE TITLE III - DIRECT TO CHD RYAN WHITE TITLE III - DIRECT TO CHD RYAN WHITE TITLE III - DIRECT TO CHD	(51,373.09) (1,556.28) (6,716.84) 0.00	150,420.16 0.00 54,296.87 0.00	98,320.51 (1,583.37) 59,378.81 0.00	4,626.42 0.00 2,292.63 0.00	(3,899.86) 27.09 (14,091.41) 0.00
LOGOV RWT20 RWT21	CHD LOCAL REVENUE & EXPENDITURES RYAN WHITE TITLE III - DIRECT TO CHD RYAN WHITE TITLE III - DIRECT TO CHD	(51,373.09) (1,556.28) (6,716.84)	150,420.16 0.00 54,296.87 0.00	98,320.51 (1,583.37) 59,378.81	4,626.42 0.00 2,292.63	(3,899.86) 27.09 (14,091.41)

	Grand Total	772,339.77 2,2	79,161.75	2,222,273,51	82.814.65	746,413,36
	Local Total	511,506.16 1,1	85,066.48	1,125,840.44	41,997.51	528,734.69
xxxxC	All Collocated OCAs	0.00	0.00	7,089.00	0.00	(7,089.00)
TSIRM	HURRICANE IRMA EXECUTIVE ORDER 17-235	17.00	0.00	0.00	0.00	17.00
TFAH9	TRUST FOR AMERICAS HEALTH AGREEEMENT	5,000.00	0.00	0.00	0.00	5,000.00
SALGS	CHD SALE OF SERVICES IN OR OUTSIDE OF STATE GOVT	0.00	0.00	(28.10)	0.00	28.10

OKALOOSA COUNTY HEALTH DEPARTMENT PROGRAM SERVICE VARIANCE ANALYSIS REPORT PERIOD: OCTOBER 2019 - SEPTEMBER 2020

PROGRAM SERVICE	VARIANCE AMOUNT	VARIANCE PERCENTAGE	EXPLANATION
06:Comm. Dis. Surv.	161,621	61.25%	Increased employee time coding to Communicable Disease Surveillance program due to COVID-19 response activities.
		4474444	

Mission:

To protect, promote & improve the health of all people in Florida through integrated state, county & community afforts.



Ron DeSentis Governor

Scott A. Rivkees, MD State Surgeon General

Vision: To be the Healthlest State in the Nation

MEMORANDUM

DATE:

December 4, 2020

TO:

pun or Elizabeth H. Smith, Executive Community Health Nursing Director - SES

FROM:

Mark S. Lander, Interim, Deputy Secretary for County Health Systems

SUBJECT:

Delegation for Interim Administrator, FDOH-Okaloosa County

This memorandum serves as notice that effective Monday, December 7, 2020, the delegation of authority for the Florida Department of Health in Okaloosa County resides with you, Elizabeth H. Smith, until January 23, 2021 or you are otherwise notified. With this assignment, you are hereby delegated the authority to effectively operate and manage the Florida Department of Health in Okaloosa County.

I appreciate your willingness to take on these duties and responsibilities. Please know that the Office of the Deputy Secretary for County Health Systems is here to assist you. I look forward to working with you during this interim assignment.

PROCUREMENT/CONTRACT/LEASE INTERNAL COORDINATION SHEET

2							
Procurement/Contract/Lease Number: <u>C91-0025-H0</u> Tracking Number: <u>4108-2</u>							
Procurement/Contractor/Lessee Name: Pl lypt of Half Grant Funded: YES_NO_X							
Purpose: Romal							
Date/Term: 9-30-21 1. CGREATER THAN \$100,000							
Department #: 1550 2. GREATER THAN \$50,000							
Account #: 581603 3. \$50,000 OR LESS							
Amount: 601,601.00							
Department: BE HO Dept. Monitor Name: Work!							
U U							
Purchasing Review							
Procurement or Contract/Lease requirements are met:							
My 1/2 M/2 Date: 8-24-2020							
Purchasing Manager or designee Jeff Hyde, DeRita Mason, Jesica Darr, Angela Etheridge							
2CFR Compliance Review (if required)							
Approved as written: Mo Reduced And Grant Name:							
Grants Coordinator Danielle Garcia							
Risk Management Review							
Approved as written: See encel Octobed Date: 8-25-2026							
Risk Manager or designee Edith Gibson or Karen Donaldson							
County Attorney Review							
Approved as written: Su unail attack Date: 8-24-2020							
County Attorney Lynn Hoshihara, Kerry Parsons or Designee							
Approved as written:							
Date:							

DeRita Mason

From:

Lynn Hoshihara

Sent:

Monday, August 24, 2020 2:44 PM

To:

DeRita Mason

Cc:

Kerry Parsons; Lisa Price

Subject:

Re: Non BCC agency 11020 Health Department Contract Renewal

This is approved as to legal sufficiency. The Chairman's signature block does not list his full legal name. I see that Dr. Chapman already signed the agreement, but let's see if it can be changed. If not, it does not affect the legality of the agreement.

Lynn M. Hoshihara County Attorney Okaloosa County, Florida

Please note: Due to Florida's very broad public records laws, most written communications to or from County employees regarding County business are public records, available to the public and media upon request. Therefore, this written e-mail communication, including your e-mail address, may be subject to public disclosure.

From: DeRita Mason

Sent: Monday, August 24, 2020 3:11:19 PM

To: Lynn Hoshihara

Cc: Kerry Parsons; Lisa Price

Subject: FW: Non BCC agency 11020 Health Department Contract Renewal

Good afternoon,

Can you ladies please review this for the upcoming meeting?

Thank you,

DeRita Mason



DeRita Mason
Contracts and Lease Coordinator
Okaloosa County Purchasing Department
5479A Old Bethel Road
Crestview, Florida 32536
(850) 689-5960
dmason@myokaloosa.com

DeRita Mason

From: Lisa Price

Sent: Tuesday, August 25, 2020 8:12 AM

To: DeRita Mason

Subject: RE: Non BCC agency 11020 Health Department Contract Renewal

This is approved by Risk Management, Insurance is in place.

Lisa Price
Public Records & Contracts Specialist
302 N Wilson Street, Suite 301
Crestview, FL. 32536
(850) 689-5979
lprice@myokaloosa.com



Due to Florida's very broad public records laws, most written communications to or from county employees regarding county business are public records, available to the public and media upon request. Therefore, this written e-mail communication, including your e-mail address, may be subject to public disclosure.

From: DeRita Mason <dmason@myokaloosa.com>

Sent: Monday, August 24, 2020 2:11 PM

To: Lynn Hoshihara < lhoshihara@myokaloosa.com>

Cc: Kerry Parsons < kparsons@myokaloosa.com>; Lisa Price < lprice@myokaloosa.com>

Subject: FW: Non BCC agency 11020 Health Department Contract Renewal

Good afternoon,

Can you ladies please review this for the upcoming meeting?

Thank you,

DeRita Mason



DeRita Mason

CONTRACT#: C97-0025-HD
FLORDIA DEPARTMENT OF HEALTH
OPERATION OF THE HEALTH DEPARTMENT

EXPIRES: 09/30/2021

CONTRACT BETWEEN OKALOOSA COUNTY BOARD OF COUNTY COMMISSIONERS AND STATE OF FLORIDA DEPARTMENT OF HEALTH FOR OPERATION OF THE OKALOOSA COUNTY HEALTH DEPARTMENT CONTRACT YEAR 2020-2021

This contract is made and entered into between the State of Florida, Department of Health ("State") and the Okaloosa County Board of County Commissioners ("County"), through their undersigned authorities, effective October 1, 2020.

RECITALS

- A. Pursuant to Chapter 154, Florida Statutes, the intent of the legislature is to "promote, protect, maintain, and improve the health and safety of all citizens and visitors of this state through a system of coordinated county health department services."
- B. County Health Departments were created throughout Florida to satisfy this legislative intent through "promotion of the public's health, the control and eradication of preventable diseases, and the provision of primary health care for special populations."
- C. Okaloosa County Health Department ("CHD") is one of the created County Health Departments.
- D. It is necessary for the parties hereto to enter into this contract in order to ensure coordination between the State and the County in the operation of the CHD.

NOW THEREFORE, in consideration of the mutual promises set forth herein, the sufficiency of which are hereby acknowledged, the parties hereto agree as follows:

- 1. <u>RECITALS</u>. The parties mutually agree that the foregoing recitals are true and correct and incorporated herein by reference.
- 2. <u>TERM</u>. The parties mutually agree that this contract shall be effective from October 1, 2020, through September 30, 2021, or until a written contract replacing this contract is entered into between the parties, whichever is later, unless this contract is otherwise terminated pursuant to the termination provisions set forth in paragraph 8. below.
- 3. <u>SERVICES MAINTAINED BY THE CHD</u>. The parties mutually agree that the CHD shall provide those services as set forth on Part III of Attachment II hereof, in order to maintain the following three levels of service pursuant to section 154.01(2), Florida Statutes, as defined below:
- a. "Environmental health services" are those services which are organized and operated to protect the health of the general public by monitoring and regulating activities in the environment which may contribute to the occurrence or transmission of disease. Environmental health services shall be supported by available federal, state and local funds

and shall include those services mandated on a state or federal level. Examples of environmental health services include, but are not limited to, food hygiene, safe drinking water supply, sewage and solid waste disposal, swimming pools, group care facilities, migrant labor camps, toxic material control, radiological health, and occupational health.

- b. "Communicable disease control services" are those services which protect the health of the general public through the detection, control, and eradication of diseases which are transmitted primarily by human beings. Communicable disease services shall be supported by available federal, state, and local funds and shall include those services mandated on a state or federal level. Such services include, but are not limited to, epidemiology, sexually transmissible disease detection and control, HIV/AIDS, immunization, tuberculosis control and maintenance of vital statistics.
- c. "Primary care services" are acute care and preventive services that are made available to well and sick persons who are unable to obtain such services due to lack of income or other barriers beyond their control. These services are provided to benefit individuals, improve the collective health of the public, and prevent and control the spread of disease. Primary health care services are provided at home, in group settings, or in clinics. These services shall be supported by available federal, state, and local funds and shall include services mandated on a state or federal level. Examples of primary health care services include, but are not limited to: first contact acute care services; chronic disease detection and treatment; maternal and child health services; family planning; nutrition; school health; supplemental food assistance for women, infants, and children; home health; and dental services.
- 4. <u>FUNDING</u>. The parties further agree that funding for the CHD will be handled as follows:
- a. The funding to be provided by the parties and any other sources is set forth in Part II of Attachment II hereof. This funding will be used as shown in Part I of Attachment II.
 - i. The State's appropriated responsibility (direct contribution excluding any state fees, Medicaid contributions or any other funds not listed on the Schedule C) as provided in Attachment II, Part II is an amount not to exceed \$ 5,260,717 (State General Revenue, State Funds, Other State Funds and Federal Funds listed on the Schedule C). The State's obligation to pay under this contract is contingent upon an annual appropriation by the Legislature.
 - ii. The County's appropriated responsibility (direct contribution excluding any fees, other cash or local contributions) as provided in Attachment II, Part II is an amount not to exceed \$601,661 (amount listed under the "Board of County Commissioners Annual Appropriations section of the revenue attachment).
- b. Overall expenditures will not exceed available funding or budget authority, whichever is less, (either current year or from surplus trust funds) in any service category. Unless requested otherwise, any surplus at the end of the term of this contract in the County Health Department Trust Fund that is attributed to the CHD shall be carried forward to the next contract period.

- c. Either party may establish service fees as allowed by law to fund activities of the CHD. Where applicable, such fees shall be automatically adjusted to at least the Medicaid fee schedule.
- d. Either party may increase or decrease funding of this contract during the term hereof by notifying the other party in writing of the amount and purpose for the change in funding. If the State initiates the increase/decrease, the CHD will revise the Attachment II and send a copy of the revised pages to the County and the Department of Health, Office of Budget and Revenue Management. If the County initiates the increase/decrease, the County shall notify the CHD. The CHD will then revise the Attachment II and send a copy of the revised pages to the Department of Health, Office of Budget and Revenue Management.
 - e. The name and address of the official payee to whom payments shall be made is:

County Health Department Trust Fund Okaloosa County 221 Hospital Dr. NE Fort Walton Beach, FL 32548

- 5. <u>CHD DIRECTOR/ADMINISTRATOR</u>. Both parties agree the director/administrator of the CHD shall be a State employee or under contract with the State and will be under the day-to-day direction of the Deputy Secretary for County Health Systems. The director/administrator shall be selected by the State with the concurrence of the County. The director/administrator of the CHD shall ensure that non-categorical sources of funding are used to fulfill public health priorities in the community and the Long Range Program Plan.
- 6. <u>ADMINISTRATIVE POLICIES AND PROCEDURES</u>. The parties hereto agree that the following standards should apply in the operation of the CHD:
- a. The CHD and its personnel shall follow all State policies and procedures, except to the extent permitted for the use of County purchasing procedures as set forth in subparagraph b., below. All CHD employees shall be State or State-contract personnel subject to State personnel rules and procedures. Employees will report time in the Health Management System compatible format by program component as specified by the State.
- b. The CHD shall comply with all applicable provisions of federal and state laws and regulations relating to its operation with the exception that the use of County purchasing procedures shall be allowed when it will result in a better price or service and no statewide Department of Health purchasing contract has been implemented for those goods or services. In such cases, the CHD director/administrator must sign a justification therefore, and all County purchasing procedures must be followed in their entirety, and such compliance shall be documented. Such justification and compliance documentation shall be maintained by the CHD in accordance with the terms of this contract. State procedures must be followed for all leases on facilities not enumerated in Attachment IV.
- c. The CHD shall maintain books, records and documents in accordance with the Generally Accepted Accounting Principles (GAAP), as promulgated by the Governmental

Accounting Standards Board (GASB), and the requirements of federal or state law. These records shall be maintained as required by the Department of Health Policies and Procedures for Records Management and shall be open for inspection at any time by the parties and the public, except for those records that are not otherwise subject to disclosure as provided by law which are subject to the confidentiality provisions of paragraphs 6.i. and 6.k., below. Books, records and documents must be adequate to allow the CHD to comply with the following reporting requirements:

- The revenue and expenditure requirements in the Florida Accounting Information Resource (FLAIR) System;
- ii. The client registration and services reporting requirements of the minimum data set as specified in the most current version of the Client Information System/Health Management Component Pamphlet;
- iii. Financial procedures specified in the Department of Health's Accounting Procedures Manuals, Accounting memoranda, and Comptroller's memoranda;
- iv. The CHD is responsible for assuring that all contracts with service providers include provisions that all subcontracted services be reported to the CHD in a manner consistent with the client registration and service reporting requirements of the minimum data set as specified in the Client Information System/Health Management Component Pamphlet.
- d. All funds for the CHD shall be deposited in the County Health Department Trust Fund maintained by the state treasurer. These funds shall be accounted for separately from funds deposited for other CHDs and shall be used only for public health purposes in Okaloosa County.
- e. That any surplus/deficit funds, including fees or accrued interest, remaining in the County Health Department Trust Fund account at the end of the contract year shall be credited/debited to the State or County, as appropriate, based on the funds contributed by each and the expenditures incurred by each. Expenditures will be charged to the program accounts by State and County based on the ratio of planned expenditures in this contract and funding from all sources is credited to the program accounts by State and County. The equity share of any surplus/deficit funds accruing to the State and County is determined each month and at contract year-end. Surplus funds may be applied toward the funding requirements of each participating governmental entity in the following year. However, in each such case, all surplus funds, including fees and accrued interest, shall remain in the trust fund until accounted for in a manner which clearly illustrates the amount which has been credited to each participating governmental entity. The planned use of surplus funds shall be reflected in Attachment II, Part I of this contract, with special capital projects explained in Attachment V.
- f. There shall be no transfer of funds between the three levels of services without a contract amendment unless the CHD director/administrator determines that an emergency exists wherein a time delay would endanger the public's health and the Deputy Secretary for County Health Systems has approved the transfer. The Deputy Secretary for County Health

Systems shall forward written evidence of this approval to the CHD within 30 days after an emergency transfer.

- g. The CHD may execute subcontracts for services necessary to enable the CHD to carry out the programs specified in this contract. Any such subcontract shall include all aforementioned audit and record keeping requirements.
- h. At the request of either party, an audit may be conducted by an independent CPA on the financial records of the CHD and the results made available to the parties within 180 days after the close of the CHD fiscal year. This audit will follow requirements contained in OMB Circular A-133 and may be in conjunction with audits performed by County government. If audit exceptions are found, then the director/administrator of the CHD will prepare a corrective action plan and a copy of that plan and monthly status reports will be furnished to the contract managers for the parties.
- i. The CHD shall not use or disclose any information concerning a recipient of services except as allowed by federal or state law or policy.
- j. The CHD shall retain all client records, financial records, supporting documents, statistical records, and any other documents (including electronic storage media) pertinent to this contract for a period of five (5) years after termination of this contract. If an audit has been initiated and audit findings have not been resolved at the end of five (5) years, the records shall be retained until resolution of the audit findings.
- k. The CHD shall maintain confidentiality of all data, files, and records that are confidential under the law or are otherwise exempted from disclosure as a public record under Florida law. The CHD shall implement procedures to ensure the protection and confidentiality of all such records and shall comply with sections 384.29, 381.004, 392.65 and 456.057, Florida Statutes, and all other state and federal laws regarding confidentiality. All confidentiality procedures implemented by the CHD shall be consistent with the Department of Health Information Security Policies, Protocols, and Procedures. The CHD shall further adhere to any amendments to the State's security requirements and shall comply with any applicable professional standards of practice with respect to client confidentiality.
- I. The CHD shall abide by all State policies and procedures, which by this reference are incorporated herein as standards to be followed by the CHD, except as otherwise permitted for some purchases using County procedures pursuant to paragraph 6.b.
- m. The CHD shall establish a system through which applicants for services and current clients may present grievances over denial, modification or termination of services. The CHD will advise applicants of the right to appeal a denial or exclusion from services, of failure to take account of a client's choice of service, and of his/her right to a fair hearing to the final governing authority of the agency. Specific references to existing laws, rules or program manuals are included in Attachment I of this contract.
- n. The CHD shall comply with the provisions contained in the Civil Rights Certificate, hereby incorporated into this contract as Attachment III.

- o. The CHD shall submit quarterly reports to the County that shall include at least the following:
 - The DE385L1 Contract Management Variance Report and the DE580L1 Analysis of Fund Equities Report;
 - ii. A written explanation to the County of service variances reflected in the year end DE385L1 report if the variance exceeds or falls below 25 percent of the planned expenditure amount for the contract year. However, if the amount of the service specific variance between actual and planned expenditures does not exceed three percent of the total planned expenditures for the level of service in which the type of service is included, a variance explanation is not required. A copy of the written explanation shall be sent to the Department of Health, Office of Budget and Revenue Management.
- p. The dates for the submission of quarterly reports to the County shall be as follows unless the generation and distribution of reports is delayed due to circumstances beyond the CHD's control:
 - March 1, 2021 for the report period October 1, 2020 through December 31, 2020;
 - ii. June 1, 2021 for the report period October 1, 2020 through March 31, 2021;
 - iii. September 1, 2021 for the report period October 1, 2020 through June 30, 2021; and
 - *iv.* December 1, 2021 for the report period October 1, 2020 through September 30, 2021.

7. FACILITIES AND EQUIPMENT. The parties mutually agree that:

- a. CHD facilities shall be provided as specified in Attachment IV to this contract and the County shall own the facilities used by the CHD unless otherwise provided in Attachment IV.
- b. The County shall ensure adequate fire and casualty insurance coverage for County-owned CHD offices and buildings and for all furnishings and equipment in CHD offices through either a self-insurance program or insurance purchased by the County.
- c. All vehicles will be transferred to the ownership of the County and registered as County vehicles. The County shall ensure insurance coverage for these vehicles is available through either a self-insurance program or insurance purchased by the County. All vehicles will be used solely for CHD operations, and the CHD is responsible for the costs of their maintenance and repair. Vehicles purchased through the County Health Department Trust Fund shall be sold at fair market value when they are no longer needed by the CHD and the proceeds returned to the County Health Department Trust Fund.

8. TERMINATION.

- a. <u>Termination at Will</u>. This contract may be terminated by either party without cause upon no less than one-hundred eighty (180) calendar days notice in writing to the other party unless a lesser time is mutually agreed upon in writing by both parties. Said notice shall be delivered by certified mail, return receipt requested, or in person to the other party's contract manager with proof of delivery.
- b. <u>Termination Because of Lack of Funds</u>. In the event funds to finance this contract become unavailable, either party may terminate this contract upon no less than twenty-four (24) hours notice. Said notice shall be delivered by certified mail, return receipt requested, or in person to the other party's contract manager with proof of delivery.
- c. <u>Termination for Breach</u>. This contract may be terminated by one party, upon no less than thirty (30) days notice, because of the other party's failure to perform an obligation hereunder. Said notice shall be delivered by certified mail, return receipt requested, or in person to the other party's contract manager with proof of delivery. Waiver of breach of any provisions of this contract shall not be deemed to be a waiver of any other breach and shall not be construed to be a modification of the terms of this contract.

9. MISCELLANEOUS. The parties further agree:

- a. <u>Availability of Funds</u>. If this contract, any renewal hereof, or any term, performance or payment hereunder, extends beyond the fiscal year beginning July 1, 2021, it is agreed that the performance and payment under this contract are contingent upon an annual appropriation by the Legislature, in accordance with section 287.0582, Florida Statutes.
- b. <u>Contract Managers</u>. The name and address of the contract managers for the parties under this contract are as follows:

For the State:	For the County:
Susan Wagner	Jordan Steffens
Name	Name
Business Manager	Finance Director
Title	Title
221 Hospital Dr. NE	101 E James Lee Blvd
Fort Walton Beach, FL. 32548	Crestview, FL. 32536
Address	Address
(850) 344-0515	850) 689-5000 Ext 3441
Telephone	Telephone

If different contract managers are designated after execution of this contract, the name, address and telephone number of the new representative shall be furnished in writing to the other parties and attached to originals of this contract.

c. <u>Captions</u>. The captions and headings contained in this contract are for the convenience of the parties only and do not in any way modify, amplify, or give additional notice of the provisions hereof.

In WITNESS THEREOF, the parties hereto have caused this eight page contract, with its attachments as referenced, including Attachment I (two pages), Attachment II (six pages), Attachment III (one page), Attachment IV (one page), and Attachment V (one page), to be executed by their undersigned officials as duly authorized effective the 1st day of October, 2020.

BOARD OF COUNTY COMMISSIONERS FOR OKALOOSA COUNTY	STATE OF FLORIDA DEPARTMENT OF HEALTH
SIGNED BY: SEAL NAME: Robert A. "Trey" Conduit II	SIGNED BY:
TITLE: Chairman	TITLE: State Surgeon General
DATE:SEP 0 1 2020	DATE:
ATTESTED TO:	SIGNED BY: Karan and Care
NAME: Jerdan/Steffens	NAME: Karen A. Chapman, MD, MPH
TITLE: Finance Director	TITLE: CHD Director
DATE: SEP 0 1 2020	DATE: 8 25 2020

ATTACHMENT I

OKALOOSA COUNTY HEALTH DEPARTMENT

PROGRAM SPECIFIC REPORTING REQUIREMENTS AND PROGRAMS REQUIRING COMPLIANCE WITH THE PROVISIONS OF SPECIFIC MANUALS

Some health services must comply with specific program and reporting requirements in addition to the Personal Health Coding Pamphlet (DHP 50-20), Environmental Health Coding Pamphlet (DHP 50-21) and FLAIR requirements because of federal or state law, regulation or rule. If a county health department is funded to provide one of these services, it must comply with the special reporting requirements for that service. The services and the reporting requirements are listed below:

	Service	Requirement
1.	Sexually Transmitted Disease Program	Requirements as specified in F.A.C. 64D-3, F.S. 381 and F.S. 384.
2.	Dental Health	Periodic financial and programmatic reports as specified by the program office.
3.	Special Supplemental Nutrition Program for Women, Infants and Children (including the WIC Breastfeeding Peer Counseling Program)	Service documentation and monthly financial reports as specified in DHM 150-24* and all federal, state and county requirements detailed in program manuals and published procedures.
4.	Healthy Start/ Improved Pregnancy Outcome	Requirements as specified in the 2007 Healthy Start Standards and Guidelines and as specified by the Healthy Start Coalitions in contract with each county health department.
5.	Family Planning	Requirements as specified in Public Law 91-572, 42 U.S.C. 300, et seq., 42 CFR part 59, subpart A, 45 CFR parts 74 & 92, 2 CFR 215 (OMB Circular A-110) OMB Circular A-102, F.S. 381.0051, F.A.C. 64F-7, F.A.C. 64F-16, and F.A.C. 64F-19. Requirements and Guidance as specified in the Program Requirements for Title X Funded Family Planning Projects (Title X Requirements)(2014) and the Providing Quality Family Planning Services (QFP); Recommendations of CDC and the U.S. Office of Population Affairs published on the Office of Population Affairs website. Programmatic annual reports as specified by the program office as specified in the annual programmatic Scope of Work for Family Planning and Maternal Child Health Services, including the Family Planning Annual Report (FPAR), and other minimum guidelines as specified by the Policy Web Technical Assistance Guidelines.
6.	Immunization	Periodic reports as specified by the department pertaining to immunization levels in kindergarten and/or seventh grade pursuant to instructions contained in the Immunization Guidelines-Florida Schools, Childcare Facilities and Family Daycare Homes (DH Form 150-615) and Rule 64D-3.046, F.A.C. In addition, periodic reports as specified by the department pertaining to the surveillance/investigation of reportable vaccine-preventable diseases, adverse events, vaccine accountability, and assessment of immunization

		levels as documented in Florida SHOTS and supported by CHD Guidebook policies and technical assistance guidance.
7.	Environmental Health	Requirements as specified in Environmental Health Programs Manual 150-4* and DHP 50-21*
8.	HIV/AIDS Program	Requirements as specified in F.S. 384.25 and F.A.C. 64D-3.030 and 64D-3.031. Case reporting should be on Adult HIV/AIDS Confidential Case Report CDC Form DH2139 and Pediatric HIV/AIDS Confidential Case Report CDC Form DH2140.
		Requirements as specified in F.A.C. 64D-2 and 64D-3, F.S. 381 and F.S. 384. Socio-demographic and risk data on persons tested for HIV in CHD clinics should be reported on Lab Request DH Form 1628 in accordance with the Forms Instruction Guide. Requirements for the HIV/AIDS Patient Care programs are found in the Patient Care Contract Administrative Guidelines.
9.	School Health Services	Requirements as specified in the Florida School Health Administrative Guidelines (May 2012). Requirements as specified in F.S. 381.0056, F.S. 381.0057, F.S. 402.3026 and F.A.C. 64F-6.
10.	Tuberculosis	Tuberculosis Program Requirements as specified in F.A.C. 64D-3 and F.S. 392.
11.	General Communicable Disease Control	Carry out surveillance for reportable communicable and other acute diseases, detect outbreaks, respond to individual cases of reportable diseases, investigate outbreaks, and carry out communication and quality assurance functions, as specified in F.A.C. 64D-3, F.S. 381, F.S. 384 and the CHD Epidemiology Guide to Surveillance and Investigations.
12.	Refugee Health Program	Programmatic and financial requirements as specified by the program office.

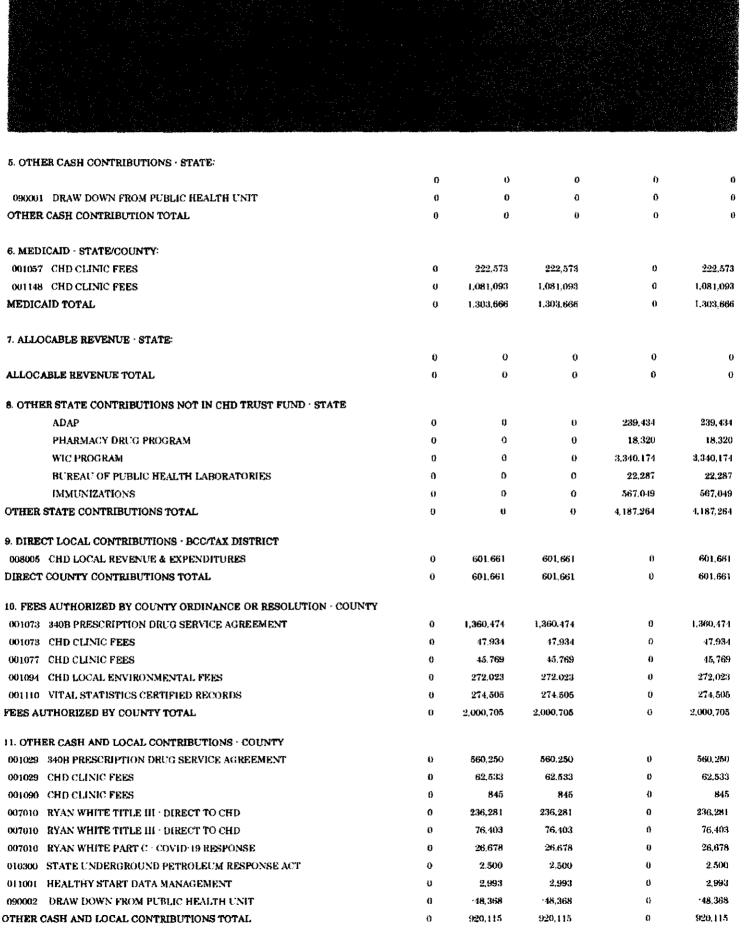
for the subsequent replacement if adopted during the contract period.

ATTACHMENT II OKALOOSA COUNTY HEALTH DEPARTMENT PART I. PLANNED USE OF COUNTY HEALTH DEPARTMENT TRUST FUND BALANCES

		Estimated State Share of CHD Trust Fund Balance	Estimated County Share of CHD Trust Fund Balance	Total	
1.	CHD Trust Fund Ending Balance 09/30/20		0	444332	444332
2.	Drawdown for Contract Year October 1, 2020 to September 30, 2021		0	48368	48368
3.	Special Capital Project use for Contract Year October 1, 2020 to September 30, 2021		0	D	0
4.	Balance Reserved for Contingency Fund October 1, 2020 to September 30, 2021		0	492700	492700

Special Capital Projects are new construction or renovation projects and new furniture or equipment associated with these projects, and mobile health vans.

						Ž.
1 GENT	ERAL REVENUE STATE				<u> </u>	<u> </u>
	AIDS PATIENT CARE	100,000	0	100,000	(100,000
015040	AIDS PREVENTION & SURVEILLANCE - GENERAL REVENUE	20,920	0	20,920	(20,920
015040	CHD - TB COMMUNITY PROGRAM	55,108	Ü	55.108	f	55,108
015040	CORONAVIRUS GENERAL REVENUE	1.015,653	0	1.015,653	t	1,015,653
015040	DENTAL SPECIAL INITIATIVE PROJECTS	6,191	0	6,191	0	6,191
015040	HEALTHY BEACHES MONITORING	14,388	0	14,388	()	14,388
015040	FAMILY PLANNING GENERAL REVENUE	61.769	0	61,769	O	61,769
015040	PRIMARY CARE PROGRAM	245,068	0	245.068	0	245,068
015040	SCHOOL HEALTH SERVICES - GENERAL REVENUE	177,240	0	177,240	0	177,240
	CHD GENERAL REVENUE NON-CATEGORICAL	1,525,874	0	1,525,874	0	
GENER	AL REVENUE TOTAL	3.222,211	0	3,222,211	O	3,222,211
2 NON	GENERAL REVENUE · STATE					
	TOBACCO STATE AND COMMUNITY INTERVENTIONS	150,688	Ð	150.688	U	150,688
	CHERAL REVENUE TOTAL	150,688	0	150,688	0	·
3. FEDE	RAL FUNDS - STATE					
007000	WIC BREASTFEEDING PEER COUNSELING PROG	50,000	0	50,000	0	50,000
007000	COASTAL BEACH WATER QUALITY MONITORING	7,921	0	7,921	0	7,921
007000	COMPREHENSIVE COMMUNITY CARDIO - PHBC	35,000	0	35,000	0	35,000
007000	FAMILY PLANNING TITLE X - GRANT	213,937	0	213,937	0	213,937
007000	IMMUNIZATION ACTION PLAN	43,423	O	43,423	Ó	43.423
007000	MCH SPECIAL PRICT UNPLANNED PREGNANCY	10,187	0	40,187	0	40,187
	MCH BLOCK GRANT FLORIDA'S HEALTHY BABIES	16,342	0	16,342	0	16,342
007000	·	90,216	0	90,216	0	90.216
	BASE PUB HLTH SURVEILLANCE & EPI INVESTIGATION	58,590	0	58,590	0	58,590
	BASE REGIONAL PREPAREDNESS CAPABILITY MICO DECCEASE ADMINISTRACTION	186,785 941,681	0	186,785 941,681	0	186,785 941,681
	WIC PROGRAM ADMINISTRATION AIDS DRUG ASSISTANCE PROGRAM ADMINING	31,074	0	31,074	U	31,074
	L FUNDS TOTAL	1,715,156	0	1,715.156	0	1,715,156
		********		.,,,,,,,,,		*********
4. FEES	ASSESSED BY STATE OR FEDERAL RULES - STATE					
001020	CHD STATEWIDE ENVIRONMENTAL FEES	121,861	0	121,861	0	121,861
001092	CHD STATEWIDE ENVIRONMENTAL FEES	196,199	Õ	196.199	Û	196, 199
001206	ON SITE SEWAGE DISPOSAL PERMIT FEES	16,971	0	16,971	0	16,971
001206	SANITATION CERTIFICATES (FOOD INSPECTION)	2,896	0	2,896	0	2, 896
001206	SEPTIC TANK RESEARCH SURCHARGE	2,885	0	2,885	0	2.885
001206	SEPTIC TANK VARIANCE FEES 50%	150	0	150	a	150
	PUBLIC SWIMMING POOL PERMIT FEES-10% HQ TRANSFER	8,963	0	8,963	0	8,963
	DRINKING WATER PROGRAM OPERATIONS	81	0	81	0	81
	TANNING FACILITIES	301	0	301	0	301
	ONSITE SEWAGE TRAINING CENTER	1,105	0	1,105	0	1,105
	MOBILE HOME & RV PARK FEES SPECIED BY STATE OF EPIDEDAL BY II BE TOTAL	1,225	0	1,225 259 627	0	1,225 459 637
reed AS	SESSED BY STATE OR FEDERAL RULES TOTAL	352,637	0	352,637	13	352,637



12. ALLOCABLE REVENUE · COUNTY					
	0	0	0	0	0
COUNTY ALLOCABLE REVENUE TOTAL	0	n	0	0	0
13. BUILDINGS - COUNTY					
ANNUAL RENTAL EQUIVALENT VALUE	0	Û	θ	790.101	790,101
JANITORIAL	o	0	Ö	76,000	76,000
UTILITIES	0	O	ø	0	0
BUILDING MAINTENANCE	0	0	0	0	0
GROUNDS MAINTENANCE	O	0	0	0	ø
INSURANCE	0	o	0	0	0
OTHER (Specify)	0	0	Û	6	Û
OTHER (Specify)	o	Ü	o	0	0
BUILDINGS TOTAL	0	0	0	86 6,101	866, 101
14. OTHER COUNTY CONTRIBUTIONS NOT IN CHD TRUST FUND - COUNTY					
EQUIPMENT / VEHICLE PURCHASES	o	0	n	0	Ú
VEHICLE INSURANCE	o	0	O	Ó	o
VEHICLE MAINTENANCE	0	0	0	0	0
OTHER COUNTY CONTRIBUTION (SPECIFY)	0	0	0	O	0
OTHER COUNTY CONTRIBUTION (SPECIFY)	Ü	0	Ø	0	0
OTHER COUNTY CONTRIBUTIONS TOTAL	0	0	0	0	0
GRAND TOTAL CHD PROGRAM	5,440,692	4,826,147	10,266,839	5,053,365	15, 320, 204

A. COMMUNICABLE DISEASE CONTROL:					<u> </u>					
IMMUNEZATION (101)	4,06	4.340	5,656	72,123	61,835	72,123	61,834	241.620	26,295	267,915
SEXUALLY TRANS, DIS. (102)	5.41	1,628	2,967	144.947	124,271	144,947	124,272	8,588	529,849	538 ,437
HIV/AIDS PREVENTION (03A))	0.48	0	729	9,188	7,877	9,188	7,877	34,130	0	34.130
HIV/AIDS SURVEILLANCE (03A2)	9.00	0	0	0	0	0	C	0	0	0
HIV/AIDS PATIENT CARE (03A3)	12.46	361	1,396	542,159	464,823	542,159	464,823	266,194	1.747,770	2,013,964
ADAP (03A4)	0.88	160	468	13,396	11,485	13.396	11,484	49.761	0	49,761
TUBERCULOSIS (104)	1.10	28	411	25,664	22,004	25,664	22,004	83.963	11,373	95,336
COMM. DIS. SURV. (106)	4.84	U	1,875	374.843	321,374	374,843	321,373	1.078.705	313,728	1,392,433
HEPATITIS (199)	0.02	o	o	654	561	654	562	í)	2,431	2.431
PREPAREDNESS AND RESPONSE (110)	8,56	n	168	179,208	153,644	179,208	153,644	665,704	0	665.704
RBFUGEE HEALTH (118)	6.00	0	0	0	0	0	O	0	0	Ú
VITAL RECORDS (180)	1.68	8,548	21.322	29,066	24,920	29,066	24.921	0	107,973	107,973
COMMUNICABLE DISEASE SUBTOTAL	39.49	15,065	34,992	1,391,248	1,192,794	1.391.248	1,192,794	2,428,665	2,739,419	5,168,084
B. PRIMARY CARE:										
CHRONIC DISEASE PREVENTION PRO (210)	1.15	2,461	160	23,373	20,039	23,373	20,638	86,823	O	86,823
WIC (21W1)	17.90	7,452	46,191	312,747	268,135	312,747	268,134	1,161,763	Ó	1.161.763
TOBACCO USE INTERVENTION (212)	2.96	0	467	58,662	50,294	58,662	50,294	217,912	Ð	217.912
WIC BREASTFEEDING PEER COUNSELING (21W2)	1.71	0	3,168	19,009	16,297	19,009	16,297	70,612	0	70,612
FAMILY PLANNING (223)	14.47	4.329	8.361	275,150	235,901	275,150	235,901	506,229	515,873	1,022,102
IMPROVED PREGNANCY OUTCOME (225)	0.00	Ü	Ŏ	0	0	6	0	0	Ü	a
HEALTHY START PRENATAL, (227)	6,12	2,495	10,365	1.862	1,596	1,862	1,595	0	6.915	6,915
COMPREHENSIVE CHILD HEALTH (229)	0.00	0	υ	Ú	t)	0	o	0	o	0
HEALTHY START CHILD (201)	0.00	Ü	U	Û	ø	ø	Ü	ò	0	0
SCHOOL HEALTH (234)	3.35	o	267,387	68,470	58,7 03	68,470	58,703	254,346	0	254,346
COMPREHENSIVE ADULT HEALTH (237)	0.27	267	314	4,485	3,845	4,185	3.846	10,540	6,121	16,661
COMMUNITY HEALTH DEVELOPMENT (238)	3.77	ō	533	83,330	71,443	83,330	71.442	135,458	174,087	309,545
DENTAL HEALTH (240)	1254	4,097	7,333	286,785	245,877	286,785	245,878	174,831	890.474	1,065,325
PRIMARY CARE SUBTOTAL	58.24	21,101	344,279	1,133,873	972,130	1,133,873	972.128	2,618,534	1,593.470	1,212,004
C. ENVIRONMENTAL HEALTH:										
Water and Onsite Sewage Programs										
COSTAL BEACH MONITORING (347)	0.28	348	362	8,739	7,493	8,739	7,493	22,309	10,155	32,464
LIMITED USE PUBLIC WATER SYSTEMS (357)	0.28	13	51	5,607	4.807	5,607	4,806	949	19,378	20,827
PUBLIC WATER SYSTEM (358)	0.06	0	Ú	0	Ů	0	0	Ü	0	Ú
PRIVATE WATER SYSTEM (359)	60.03	Ð	14	720	617	720	617	0	2.674	2,674
ONSITE SEWAGE TREATMENT & DISPOSAL (361)	1.99	1,2(0)	2,287	100,120	85,838	100,120	85,837	233,700	138,215	371,915
Group Total	5.58	1,561	2,714	115,186	98,753	115,186	98,753	256,958	170,922	427,860
Facility Programs										
TATTOO FACILITY SERVICES (844)	0.00	0	ü	ß	0	Ð	Ü	0	Ó	Ď
FOOD HYGIENE (348)	1.07	201	744	20.355	17.451	20,355	17,451	28,399	47,213	75,612

BODY PIERCING FACILITIES SERVICES (349)	0,00	U	ø	Ó	0	0	0	O	·نــــــــــــــــــــــــــــــــــــ) 0
GROUP CARE FACILITY (351)	0,61	86	163	13,020	11,163	13,020	11,164	0	48,36	7 48,367
MIGRANT LABOR CAMP (352)	0.00	0	ø	n	n	9	0	ð	ı	0
HOUSING & PUB. BLDG. (353)	0.00	0	Ü	0	0	0	0	Ð	,) Ö
MOBILE HOME AND PARK (354)	0.99	107	3:30	18,214	15,616	18,214	15.617	11.027	56,634	67,661
POOLS/BATHING PLACES (980)	1.42	467	1,763	27,084	23,221	27.084	23,222	11.227	59.384	100.611
BIOMEDICAL WASTE SERVICES (364)	6.00	Ü	O	o	Ò	0	Ü	ឋ	ι	0
TANNING FACILITY SERVICES (369)	0.07	17	62	1,394	t.196	1,394	1,196	2,758	2,422	5,180
Group Tetal	4.16	878	3,062	80,067	68,647	80,067	68,650	83,411	214,020	297,431
Groundwater Contamination										
STORAGE TANK COMPLIANCE SERVICES (355)	0.00	ø	Ů	ø	0	0	0	O	0	0
SUPER ACT SERVICES (356)	0.09	G	3	1.910	1,638	1.910	1.637	0	7.095	7,095
Group Total	0.09	0	5	018,1	1,638	1,910	1.637	0	7,095	7,095
Community Hygiene										
COMMUNITY ENVIR. HEALTH (3:15)	0.00	0	0	0	o	a	0	o	0	Ð
INJURY PREVENTION (346)	0.00	Ü	Ü	589	505	\$69	504	ø	2.187	2,187
LEAD MONITORING SERVICES (350)	00.0	ø	0	0	U	0	0	0	0	0
PUBLIC SEWAGE (362)	00,0	0	Û	0	υ	U	0	0	0	ð
SOLID WASTE DISPOSAL SERVICE (369)	0.00	U	0	U	0	Ú	υ	0	U	n
SANITARY NUISANCE (365)	0.42	283	369	7,952	6,818	7,952	6,819	0	29,541	29.541
RABIES SURVEILLANCE (366)	1.25	75	263	18,798	16,039	18,708	16,038	0	69,493	69,493
ARBORVIRUS SURVEIL. (367)	0,00	Û	0	0	0	ø	ø	o	0	0
RODENT/ARTHROPOD CONTROL (368)	0.00	0	v	0	ð	ò	ũ	0	0	0
WATER POLLUTION (370)	0.00	0	9	ð	o	O	Ü	ı)	0	0
INDOOR AIR (371)	0,00	0	Ó	θ	0	a	0	0	Ü	0
RADIOLOGICAL HEALTH (372)	0.00	0	0	i)	0	0	0	0	0	0
TOXIC SUBSTANCES (373)	0.00	0	0	0	O	o	0	0	0	0
Group Total	1.67	358	632	27,249	23.362	27,249	23.361	0	101,221	101,221
environmental health subtotal	11.50	2,797	6,413	224,412	192,402	224,412	192,401	340,369	493,258	833.627
D. NON-OPERATIONAL COSTS:										
NON-OPERATIONAL COSTS (599)	0.00	0	0	1,469	3.831	4,469	3,531	16,600	0	16,600
ENVIRONMENTAL HEALTH SURCHARGE (399)	0.00	0	0	9,308	7,980	9,308	7.981	34,577	Ò	84,577
MEDICAID BUYBACK (611)	0.00	0	Ó	524	449	524	450	1,947	ø	1.947
NON-OPERATIONAL COSTS SUBTOTAL	0,00	o	Ð	14,301	12.260	14.301	12.262	58,124	0	53,124
TOTAL CONTRACT	109.23	38,963	385,684	2,763,834	2,369,586	2,763,834	2,369,585	5,440,692	4,826,147	10,266,839

ATTACHMENT III

OKALOOSA COUNTY HEALTH DEPARTMENT

CIVIL RIGHTS CERTIFICATE

The applicant provides this assurance in consideration of and for the purpose of obtaining federal grants, loans, contracts (except contracts of insurance or guaranty), property, discounts, or other federal financial assistance to programs or activities receiving or benefiting from federal financial assistance. The provider agrees to complete the Civil Rights Compliance Questionnaire, DH Forms 946 A and B (or the subsequent replacement if adopted during the contract period), if so requested by the department.

The applicant assures that it will comply with:

- Title VI of the Civil Rights Act of 1964, as amended, 42 U.S.C., 2000 Et seq., which prohibits discrimination on the basis of race, color or national origin in programs and activities receiving or benefiting from federal financial assistance.
- Section 504 of the Rehabilitation Act of 1973, as amended, 29 U.S.C. 794, which prohibits discrimination
 on the basis of handicap in programs and activities receiving or benefiting from federal financial
 assistance.
- Title IX of the Education Amendments of 1972, as amended, 20 U.S.C. 1681 et seq., which prohibits
 discrimination on the basis of sex in education programs and activities receiving or benefiting from
 federal financial assistance.
- The Age Discrimination Act of 1975, as amended, 42 U.S.C. 6101 et seq., which prohibits discrimination on the basis of age in programs or activities receiving or benefiting from federal financial assistance.
- The Omnibus Budget Reconciliation Act of 1981, P.L. 97-35, which prohibits discrimination on the basis of sex and religion in programs and activities receiving or benefiting from federal financial assistance.
- 6. All regulations, guidelines and standards lawfully adopted under the above statutes. The applicant agrees that compliance with this assurance constitutes a condition of continued receipt of or benefit from federal financial assistance, and that it is binding upon the applicant, its successors, transferees, and assignees for the period during which such assistance is provided. The applicant further assures that all contracts, subcontractors, subgrantees or others with whom it arranges to provide services or benefits to participants or employees in connection with any of its programs and activities are not discriminating against those participants or employees in violation of the above statutes, regulations, guidelines, and standards. In the event of failure to comply, the applicant understands that the grantor may, at its discretion, seek a court order requiring compliance with the terms of this assurance or seek other appropriate judicial or administrative relief, to include assistance being terminated and further assistance being denied.

Attachment IV

Fiscal Year - 2020 - 2021

Okaloosa County Health Department

Facilities Utilized by the County Health Department

Complete Location	Facility Description	Lease/	Type of	Complete	SQ	Employee
(Street Address, City, Zip)	And Offical Building	Agreement	Agreement	Legal Name	Feet	Count
	Name (if applicable)	Number	(Private Lease thru	of Owner		(FTE/OPS/
	(Admin, Clinic, Envn Hith,		State or County, other -		į	Contract)
	etc.)		please define)			
221 Hospital Drive Northeast Fort Walton Beach, Florida 32548	Med Svcs, Env Hith, Epi, CHi, PHP, WIC 525A	NA	County in-kind	Okaloosa County	34599	BS
810 East James Lee Blvd	Med Svcs, Dental, Env			Okaloosa		
Crestview, Florida 32539	Hith, WIC 013A	N/A	County In-kind	County	10052	22
90 College Boulevard East Niceville, FL 32578	Okaloosa County Emergency Operations Center-COVID-19 Call Center.	N/A	County In-kind	Okaloosa County	4300	22
1804 Lewis Turner BLVD Fort	Okaloosa County Water & Sewer 4th			Okaloosa		
Walton Beach, Fl. 32647	Floor-COVID-19 Reponse	N/A_	County-Lease	County	6390	50
						· · · · · · · · · · · · · · · · · · ·
		<u> </u>				
						-

Facility - a fixed site managed by DOH/CHD personnel for the purpose of providing or supporting public health services. Includes county-owned, state-owned, and leased facilities. Includes DOH/CHD warehouse and administrative sites. Includes facilities managed by DOH/CHD that may be shared with other organizations. Does not include schools, jails or other facilities where DOH/CHD staff are out-posted or sites where services are provided on an episodic basis.

ATTACHMENT V OKALOOSA COUNTY HEALTH DEPARTMENT SPECIAL PROJECTS SAVINGS PLAN

CASH RESERVED OR ANTICIPATED TO BE RESERVED FOR PROJECTS

CONTRACT YEAR	STATE	<u>STATE</u> <u>COUNTY</u>		COUNTY		TOTAL
2019-2020*	\$	0	\$	150000	\$	150000
2020-2021**	\$	0	\$	0	S	0
2021-2022***	\$	0	\$	0	\$	0
2022-2023***	s	0	\$	0	\$	0
PROJECT TOTAL	\$	0	s	150000	\$	150000
	SPECIAL PROJECT	S CONSTRI	UCTION/RENOVATION P	PLAN		
PROJECT NUMBER:	61946100			·		
PROJECT NAME:	FDOH-Okaloosa Fort	Walton Bea	ch Renovations			
LOCATION/ADDRESS:	FDOH-Okaloosa, 121	Hospital Dr	NE, Fort Walton Beach, I	FL 32548		<u>-</u>
PROJECT TYPE:	NEW BUILDING		ROOFING			
	RENOVATION		X PLANNING STUDY	_		
	NEW ADDITION		OTHER	_		
SQUARE FOOTAGE:		0				
PROJECT SUMMARY:	Describe scope of work in reas Yower Bathrooms - Replace s needed in 6 stacked bathrooms 1st Floor Tile Re-grout - Deep	stall dividers/ s in the three	doors, plumbing fixtures, e-story portion of the build	ling.		r updates as

START DATE (Initial expanditure of funds)	March 2021	
COMPLETION DATE:	September 2021	
DESIGN FEES:	\$	0
CONSTRUCTION COSTS:	s	150000
FURNITURE/EQUIPMENT:	s	0
TOTAL PROJECT COST:	\$	150000
COST PER SQ FOOT:	s	13

Special Capital Projects are new construction or renovation projects and new furniture or equipment associated with these projects and mobile health vans.

^{*} Cash balance as of 9/30/20

[&]quot;" Cash to be transferred to FCO account.

^{***} Cash anticipated for future contract years.

Mission:

To protect, promote & improve the health of all people in Florida through integrated state, county & community efforts.



Ron DeSantis
Governor

Scott A. Rivkees, MD State Surgeon General

Vision: To be the Healthiest State in the Nation

BOARD OF COUNTY COMMISSIONERS

AGENDA REQUEST

DATE:

August 20, 2020

TO:

Honorable Chairman and Members of the Board

FROM:

Karen A. Chapman, M.D., M.P.H.

SUBJECT:

Approval of the Annual Contract between BCC and FDOH for the Operations

of the OCHD for Contract Year 2020-2021

DISTRICT:

All

REQUESTING DEPARTMENT: Health Department

STATEMENT OF ISSUE: Approval of Annual Contract between Okaloosa County Board of County Commissioners and the Florida Department of Health for the Operation of the Okaloosa County Health Department for Contract Year 2020-2021.

BACKGROUND: Annually, pursuant to Chapter 154, F.S., a contract is prepared to outline the services to be offered by the County Health Department along with funding for the operation.

RECOMMENDATIONS: Board approval and Chairman signs three sets of the contract for the operation of the Okaloosa County Health Department for the contract year 2020-2021. The three signed sets should be returned to the Okaloosa County Health Department to the attention of Susan Wagner, 344-0515. Okaloosa County Health Department will obtain signatures from the State Surgeon General of the Florida Department of Health and return a signed original to the Board of County Commissioners.

ENCLOSURE: Contract for Fiscal Year 2020-2021

RECOMMENDED BY:

DEPARTMENT HEAD

DATE

8/52/5050

APPROVED BY:

JUNTY ADMINISTRATOR

DATE:

7/31/2

CONTRACT, LEASE, AGREEMENT CONTROL FORM

Date: <u>11/13/2019</u>

Contract/Lease Control #: C97-0025-HD

Procurement#: NA

Contract/Lease Type: <u>CONTRACT</u>

Award To/Lessee: <u>FLORIDA DEPARTMENT OF HEALTH</u>

Owner/Lessor: OKALOOSA COUNTY

Effective Date: <u>10/01/2018</u>

Expiration Date: 09/30/2020

Description of

Contract/Lease: OPERATION OF THE HEALTH DEPARTMENT

Department: <u>HD</u>

Department Monitor: CHAPMAN

Monitor's Telephone #: <u>850-833-9240</u>

Monitor's FAX # or E-mail: KCHAPMAN@MYOKALOOSA.COM

Closed:

Cc: BCC RECORDS

Mission:

To protect, promote & improve the health of all people in Florida through integrated state, county & community efforts.



Ron DeSantis Governor

Scott A. Rivkees, MD State Surgeon General

Vision: To be the Healthiest State in the Nation

C97-0075-40

August 19, 2020

CONTRACT#: C97-0025-HD FLORIDA DEPARTMENT OF HEALTH OPERATION OF HEALTH DEPARTMENT EXPIRES: 09/30/2020

The Honorable Trey Goodwin Okaloosa Board of County Commissioners 302 N Wilson Street, Suite 203 Crestview, FL 32536

RE: FY 2019-20 Contract between the Okaloosa Board of County Commissioners and the Department of Health for operation of the Okaloosa County Health Department

Dear Chairman Goodwin:

The above-referenced Core Contract and Section 154.02, Florida Statutes, require that the Department of Health submit quarterly reports to the County with the following information.

As specified in Section 4., Paragraph d., enclosed are updated Attachment II Part II and Part III Revenue and Expenditure Attachments. These attachments reflect any revenue or expenditure adjustments since the previous quarter.

As specified in Section 6., Paragraphs o.i and ii, also enclosed are the DE385L1 Contract Management Variance Report and the DE580L1 Analysis of Fund Equities Report. A written explanation is provided for any service level expenditure variance that deviates more than 25 percent from the planned service expenditure amount and exceeds three percent of the total planned expenditures for the corresponding level of service at the end of the contract year.

If you have any questions, please feel free to contact Susan Wagner at (850)344-0515.

Sincerely.

Karen A. Chapman, MD, MPH

Director

Okaloosa County Health Department

Enclosures

Cc: Demonica Connell, Office of Budget and Revenue Management

Aveny Xorayan and m

er Millians, and Charletine face East James Alle Wiest person in s

ê viji Ç	Secretaria de la compansión de la compan	Caracility (School of 1910) is	A\$\$ (41)			
		There is a constant	Control of the contro	SEAR HESTERS	. Ostabel Park	
¥:		1. 2. (Q.(10) a.c.	જીવા જુકાઈક,		(Cane dour on	isin ti
1. GENE	RAL REVENUE - STATE					
015040	AIDS PATIENT CARE	100,000	0	100,000	0	100,000
015040	AIDS PREVENTION & SURVEILLANCE · GENERAL REVENUE	20,920	0	20,920	0	20,920
015040	CHD - TB COMMUNITY PROGRAM	59,363	0	59,363	0	59,363
015040	DENTAL SPECIAL INITIATIVE PROJECTS	5,977	0	5,977	0	5,977
015040	HEALTHY BEACHES MONITORING	14,388	0	14,388	0	14,388
016040	FAMILY PLANNING GENERAL REVENUE	54,671	0	54,671	0	54,671
015040	PRIMARY CARE PROGRAM	245,068	0	245,068	0	245,068
015040	SCHOOL HEALTH SERVICES - GENERAL REVENUE	177,240	0	177,240	0	177,240
015050	CHD GENERAL REVENUE NON-CATEGORICAL	1,525,874	0	1,525,874	0	1,525,874
GENERA	AL REVENUE TOTAL	2,203,501	0	2,203,501	0	2,203,501
2. NON	GENERAL REVENUE · STATE					
015010	STATE UNDERGROUND PETROLEUM RESPONSE ACT	300	0	300	0	300
015010	TOBAÇCO STATE AND COMMUNITY INTERVENTIONS	150,688	0	150,688	0	150,688
NON GE	NERAL REVENUE TOTAL	150,988	0	150,988	0	150,988
3. FEDE	ral funds · state					
007000	WIC BREASTFEEDING PEER COUNSELING PROG	25,553	0	25,553	0	25,553
007000	COASTAL BEACH WATER QUALITY MONITORING	7,817	0	7,817	0	7,817
007000	COMPREHENSIVE COMMUNITY CARDIO · PHBG	35,000	0	35,000	0	35,000
007000	FAMILY PLANNING TITLE X · GRANT	197,591	0	197,591	0	197,591
007000	HURRICANE CRISIS COAG FOOD AND WATER	1,501	0	1,501	0	1,501
007000	IMMUNIZATION ACTION PLAN	43,423	0	43,423	0	43,423
007000	MCH SPECIAL PRICT UNPLANNED PREGNANCY	56,969	0	56,969	0	56,969
007000	MCH BLOCK GRANT FLORIDA'S HEALTHY BABIES	16,342	0	16,342	0	16,342
007000	BASE COMMUNITY PREPAREDNESS CAPABILITY	123,835	0	123,835	0	123,835
007000	BASE EMERGENCY OPERATIONS COORDINATON (ESF8)	47,889	0	47,889	0	47,889
007000	BASE REGIONAL PREPAREDNESS CAPABILITY	122,533	0	122,533	0	122,533
007000	WIC PROGRAM ADMINISTRATION	852,037	0	852,037	0	852,037
018005	AIDS DRUG ASSISTANCE PROGRAM ADMIN HQ	31,074	0	31,074	0	31,074
FEDER	AL FUNDS TOTAL	1,561,564	0	1,561,564	0	1,561,564
4. FEES	ASSESSED BY STATE OR FEDERAL RULES - STATE					
001020	CHD STATEWIDE ENVIRONMENTAL FEES	124,498	o	124,498	0	124,498
001092	CHD STATEWIDE ENVIRONMENTAL FEES	182,819	0	182,819	0	182,819
001206	ON SITE SEWAGE DISPOSAL PERMIT FEES	15,746	C	15,746	0	15,746
001206	SANITATION CERTIFICATES (FOOD INSPECTION)	3,094	C	3,094	0	3,094
001206	SEPTIC TANK RESEARCH SURCHARGE	2,349	C	2,349	0	2,349
001206	SEPTIC TANK VARIANCE FEES 50%	250	C	250	0	250
001206	PUBLIC SWIMMING POOL PERMIT FEES-10% HQ TRANSFER	8,928	C	8,928	0	8,928
001206	DRINKING WATER PROGRAM OPERATIONS	63	C	63	0	63
001206	TANNING FACILITIES	301	(301	0	301
00120€	ONSITE SEWAGE TRAINING CENTER	1,154	C	1,154	. 0	1,154
001206	MOBILE HOME & RV PARK FEES	1,335	() 1,335	0	1,335

7(4.11, (4.1.17) 10) (41,11)

(c)transotolina retorational anniversity and transportation

Macchifelinger Constitute Supering and beauty Substitute of the extent

estant and Milliant paradonal Courts

	Transcount -		ivacidation d ivacidation d	This is a second of the second	
		ulaipididi j	s (é nu)	(છા) (જેમાં માર્કાલેલ 🖖	Syric Harris
011001 HEALTHY START DATA MANAGEMENT	0	1,721	1,721	0	1,721
090002 DRAW DOWN FROM PUBLIC HEALTH UNIT	0	260,855	260,855	0	260,855
OTHER CASH AND LOCAL CONTRIBUTIONS TOTAL	0	1,231,609	1,231,609	0	1,231,609
12. ALLOCABLE REVENUE - COUNTY					
918000 CHD CLINIC FEES	0	2,164	2,164	0	2,164
031005 CHD CLINIC FEES	0	95	95	0	95
COUNTY ALLOCABLE REVENUE TOTAL	0	2,25 9	2,259	0	2,259
13. BUILDINGS · COUNTY					
ANNUAL RENTAL EQUIVALENT VALUE	0	0	0	440,412	440,412
JANITORIAL	0	0	0	76,000	76,000
UTILITIES	0	0	0	0	0
BUILDING MAINTENANCE	0	0	0	0	0
GROUNDS MAINTENANCE	0	0	0	0	0
INSURANCE	Ð	0	0	O	0
OTHER (Specify)	0	0	0	0	0
OTHER (Specify)	0	0	0	0	0
BUILDINGS TOTAL	0	0	0	516,412	516,412
14. OTHER COUNTY CONTRIBUTIONS NOT IN CHI TRUST FUND - COUNT	'Y				
EQUIPMENT / VEHICLE PURCHASES	0	0	0	0	0
VEHICLE INSURANCE	0	0	0	0	0
VEHICLE MAINTENANCE	0	0	0	0	0
OTHER COUNTY CONTRIBUTION (SPECIFY)	0	0	0	0	0
OTHER COUNTY CONTRIBUTION (SPECIFY)	0	0	0	0	0
OTHER COUNTY CONTRIBUTIONS TOTAL	0	0	0	0	0
GRAND TOTAL CHD PROGRAM	4,306,683	4,914,023	9,220,706	5,338,511	14,554,217

VVI etti ili Casic

्रको। वीर्यक्रम प्रकृतिका स्टिति (के) हे दूर स्टिप्ट के दिल्ली के एक स्टिति है के स्टिति है के स्टिति है के स्

كالما الأنات والمراكز والمراكزة المناطرة والمراكز والمراك

	texto:	apriles			ા માટેલ પ્રાથમાં લોકોમ	11901 Na 201 9)		dinka.	Prophy.	terent
A. COMMUNICABLE DISEASE CONTROL:										
IMMUNIZATION (101)	3.86	4,139	5,508	56,654	66,079	66,079	56,654	221,046	24,420	245,466
SEXUALLY TRANS. DIS. (102)	5.45	1,612	2,443	156,056	182,021	182,021	156,056	112,214	563,940	676,154
HIV/AIDS PREVENTION (03A1)	1.62	0	1,814	29,157	34,008	34,008	29,158	126,331	0	126,331
HIV/AIDS SURVEILLANCE (03A2)	0.00	0	0	0	0	0	0	0	0	0
HIV/AIDS PATIENT CARE (03A3)	13.72	387	1,401	475,722	554,871	554,871	475,722	100,000	1,961,186	2,061,186
ADAP (08A4)	0.67	108	467	10,489	12,235	12,235	10,489	45,448	0	45,448
TUBERCULOSIS (104)	0.95	22	130	17,643	20,578	20,578	17,642	76,441	.0	76,441
COMM. DIS. SURV. (106)	5.91	0	2,347	94,369	110,069	110,069	94,369	93,602	315,274	408,876
HEPATITIS (109)	0.01	0	o	116	195	135	116	502	0	502
PREPAREDNESS AND RESPONSE (116)	5.29	0	111	128,966	150,423	150,428	128,965	558,777	0	558,777
REFUGEE HEALTH (118)	0.00	0	O	0	0	0	0	0	0	0
VITAL RECORDS (180)	1.69	9,386	21,399	24,730	28,845	28,845	24,780	0	107,150	107,150
COMMUNICABLE DISEASE SUBTOTAL	39.17	15,654	35,620	993,902	1,159,264	1,159,264	993,901	1,334,361	2,971,970	4,306,331
B. PRIMARY CARE:										
CHRONIC DISEASE PREVENTION PRO (210)	1.15	955	159	20,158	23,512	23,512	20,159	87,341	0	87,841
WIC (21W1)	18.43	7,814	51,112	264,179	308,133	308,133	264,180	1,144,625	0	1,144,625
TOBACCO USE INTERVENTION (212)	2.75	:0	606	45,441	53,002	53,002	45,441	196,886	Đ	196,886
WIC BREASTFEEDING PEER COUNSELING (21W2)	1.71	0	1,883	11,628	13,563	13,563	11,628	50,382	0	50,382
FAMILY PLANNING (223)	11.20	3,454	6,887	184,053	214,675	214,675	184,054	397,056	400,401	797,457
IMPROVED PREGNANCY OUTCOME (225)	0.00	0	0	0	0	0	0	0	0	0
HEALTHY START PRENATAL (227)	0.11	1.713	6,190	1,433	1,671	1,671	1,433	0	6,208	6,208
COMPREHENSIVE CHILD HEALTH (229)	0.00	0	0	0	0	0	0	0	0	0
HEALTHY START CHILD (231)	0.00	0	0	0	0	0	0	0	0	0
SCHOOL HEALTH (234)	3.31	0	276,236	57,210	66,728	66,728	67,209	247,875	0	247,875
COMPREHENSIVE ADULT HEALTH (237)	0.14	69	84	1,870	2,182	2,182	1,870	2,992	5,112	8,104
COMMUNITY HEALTH DEVELOPMENT (238)	4.70	0	819	95,711	111,635	111,635	95,712	283,734	130,959	414,69 8
DENTAL HEALTH (240)	12.87	4,157	7,862	244,849	285,587	285,587	244,849	39,681	1,021,191	1,060,872
PRIMARY CARE SUBTOTAL	56.37	18,162	351,838	926,532	1,080,688	1,080,688	926,535	2,450,572	1,563,871	4,014,448
C. ENVIRONMENTAL HEALTH:										
Water and Onsite Sewage Programs										
COSTAL BEACH MONITORING (347)	0.18		245	7,262	8,470	8,470	7,262	31,464	0	91,464
LIMITED USE PUBLIC WATER SYSTEMS (367)	0.23		47	4.087	4,768	4,768	4,087	17,018	692	17,710
PUBLIC WATER SYSTEM (358)	0.00		0	0	0	0	0	0	0	0
PRIVATE WATER SYSTEM (359)	0.68		34	1,506	1,757	1,757	1,507	4,879	1,648	6,527
ONSITE SEWAGE TREATMENT & DISPOSAL (361)	4.50		1,882	80,243	93,594	93,594	80,244	238,685	108,990	847,675
Group Total	4.99	1,169	2,158	93,098	108,589	108,589	93,100	292,046	111,330	403,376
Facility Programs					_	-	_	_	_	
TATTOO FACILITY SERVICES (344)	0.00		0	0	0	0	0	0	*0.000	
FOOD HYGIENE (348)	1.56	196	748	26,533	30,948	30,948	26,534	61,584	53,399	114,963

Communication Disease Section Chimumistation Disease D	28 \$147,649.19 \$188,872.00 28 \$147,649.19 \$188,872.00 23 \$294,172.02 \$250,096.00 24 \$1462,433.35 \$1,17,596.00 24 \$182,766.11 \$314,507.00 24 \$180,90 \$250,172.00	5147,649.19 5147,649.19 5147,648.11 5140.20 51,122,106.68 51,122,106.68 51,122,106.68 51,122,106.68
1.86 -3.40 1,703 1,104 -6.14 2,291 4,131 -172.28 1,104 1,1	\$147,646.19 \$504,172.02 \$1,462,433.35 \$56,184.38 \$184,766.11 \$180.30	\$147,646.19 \$504,172.02 \$1,462,413.35 \$56,184.38 \$184,766.11 \$180.30 \$1,122,306.68 \$2.00 \$77,173.66 \$2.00 \$77,173.66
1,17 1,18 1,50 1,001	\$147,646.19 \$204,172.02 \$1,442,413.35 \$1,641.38 \$184,766.11 \$180.90	\$147,646.19 \$204,172.02 \$1,462,433.35 \$26,144.28 \$184,766.11 \$180.20 \$1,122,306.68 \$20.00 \$572,173.62 \$20.00 \$52,173.62 \$20.00 \$52,173.62 \$20.00 \$20.
1.12 5.6 6.064 943 1.209 1.824 1.985 1.433 8.34	\$504,172.02 \$1,462,413.35 \$50,184.28 \$184,766.11 \$180.90 \$1,122,306.68	5504,172.02 51,462,433.35 526,144.28 538,144.28 511,122,104.48 50.00 572,173.46 572,173.46 548,507.70
11.5 16.00 17.24 17.0 17.1	51,462,413.35 51 556,184.58 5184,766.11 5180.90 51,122,306.68	51,462,433.35 526,184.38 5184,766.11 5180.30 51,122,136.68 50.00 572,173.62 572,173.62
1,13 0,55 2,165 13, 13 13 13 13 13 13 13	5164,764,11 \$186,766,11 \$180,90 \$1,122,306,68	514.56.11 5180.90 51,122,106.68 50.00 572,173.62 51,02,173.62
1.3.4 1.3.	\$184,766.11 \$180.90 \$1,122,306.68	\$184,766.11 \$180.90 \$1,122,306.68 \$2.00 \$77,173.66 \$1,23.99.846.66
13.71 5.29 196.17 0 0 0 225.42 13.513 17.516 5.20 17.516 5.20 17.516 5.20 17.516 5.20 17.516 5.20 17.516 5.20 17.516 5.20 17.516 5.20 17.516	\$180.90	51,122,306.68 51,122,306.68 52,00 577,173,60
11.10 0.00	\$1,122,306.68	51,12,306.68 50.00 577,173,62 53,579,844,60
1.00 0.00		\$0.00 \$72,173.62 \$2.59.806.40
1.00 1.00 2.00	8	572,173.62 532,599,886.63 548,597.70
1.00 1.00 3.53 3.120 1.00 1.00 2.53 1.00 1.00 2.53 1.00 2.53 1.00 1.00 2.53 1.00 2.53 1.00 2.53 2.50	8	S. S
Secretion 1.18 1.15 2.61 535 714 725.31 77 119 -33.75 12.51 1.18 1.15 2.61 535 714 725.31 77 119 -33.75 12.51 2.51 2.51 2.64 2.645 2.647 37.76 -37.51 12.52 2.524 2.526 2.541 -7.845 -7.84 -7.545 -7.75 12.74 11.20 10.63 2.026 2.571 -7.17 4,775 5,165 -7.76 12.50 0.00 0	35.05.05.05.05.05.05.05.05.05.05.05.05.05	20. 709.
Secrition 1.18 1.15 2.61 535 716 -75.31 79 119 -33.75 2.51 2.51 2.51 2.52 5.861 -56.65 2.84 455 -37.51 5 17.42 2.01 2.026 2.541 -56.65 2.776 4785 5,465 -7.78 5 18 0.00 0.00 <		
Resident 1.18 1.15 2.61 535 716 25.31 779 119 -33.75 5.35 5.36 -33.75 5.35		
17.43 2.51 2.75 4.73 6		
17.43 20.14 -13.46 2.329 5,8641 -56.85 226,73 39,746 -27.86 5 1	1,51 \$138,597.25 \$151,445.00	\$138,597.25
17.43 2014 13.46 2.026 2.791 30.00 4.785 5.165 7.78 5.1	ON ORL OLD STATE OF CALL NOWS AND AND	OF C77 SORS
11.38 0.09 0.01 0.09 0.11 1.28 0.09 0.11 1.28 0.09 0.11 1.28 0.09 0.11 0.09 0.11 0.09 0.11 0.09 0.11 0.09 0.11 0.09 0.11 0.09 0.11 0.09 0.11 0.09 0.11 0.09 0.11 0.09 0.14	5662,589.70	5662,589.70
6.00 6.00 0 0 0 0 0 0 0 0 0 0 0 0 0 0 0		
Child 0.00 0.11 18.18 1,023 1,285 -20.37 5,171 4,643 11.38 Child 0.00 0 0 0 0 0 0 Child 0.04 0.00 385 0 2,693 0 0 19.09 3.31 4,645 0 0 192,343 207,177 -7.16 5	\$0.00	8.38
th th the scart child 0.04 0.00 0 0 0 0 0 0 th th the scart child 0.04 0.00 335 0 2,693 0 2,693 0 2,716 \$ 5 th the scart child 0.04 0.00 3.31 4.65 0 0 142,343 2007,177 7.16 \$ 5 th the scart child 0.09 0.14 35.71 59 52 14.01 68 63 7.94	.M \$2,076.54	
Py Start Child 0.04 0.00 385 0 2,693 0 7.16 5 Feath 3.09 3.31 -6.65 0 0 192,343 207,177 -7.16 5 Feath 5.09 0.14 -35.71 59 52 14.01 66 63 53 7.94	90.03	\$0.00
Tealth 3.09 3.31 6.65 0 0 (92,343 207,177 7.16 5 Sherith 0.09 0.14 -35.71 59 52 14.01 66 63 7.94	5776.21	5776.21
Abbridge 0.09 0.14 -35.71 59 52 14.01 68 63 7.94	7.16 \$139,366.11 \$190,666.00	•
	54,946.94	
anky Health 4.23 4.70 -10.00 0 0 313 614 -49.04	,04 \$325,522,67 \$318,981.00	
1.0 1.0 1.0 1.0 1.0 1.0 1.0 1.0 1.0 1.0	\$717,166.50	\$717,166.50
	9.55 - 52.76,991.72 - 53.087,508.00.	2,74,991.12



Okaloosa DE580 Analysis of Fund Equities Report

Note: This report is based upon Schedule C, FIRS and year-to-date FLAIR transactions as of 06/30/2020

Okaloosa CHD (643646) DE580 Analysis of Fund Equities Report for fiscal year 2019-2020 as of 06/30/2020 Actual Year-to-Date (through Jun)

OCA	OCA Title	Beginning Cash	Revenues YTD	Expenditures YTD	Certified Forward Expenditures YTD	Actual Cash YTD
State						
1E000	ON SITE SEWAGE DISPOSAL PERMIT FEES	158.40	15,794.00	14,184.40	0.00	1,768.00
10000	SANITATION CERTIFICATES (FOOD INSPECTION)	0.00	2,965.75	2,956.25	0.00	9.50
4B000	AIDS PATIENT CARE	0.00	100,000.00	100,178.38	0.00	(178.38)
4BAPS	AIDS PREVENTION & SURVEILLANCE - GENERAL REVENUE	0.00	20,920.00	20,920.00	0.00	0.00
7F000	CHD - TB COMMUNITY PROGRAM	2,443.58	59,363.00	47,990.23	2,443.52	11,372.83
9V000	STATE UNDERGROUND PETROLEUM RESPONSE ACT	0.00	2,790.00	2,790.00	0.00	0.00
ADA20	AIDS DRUG ASSISTANCE PROGRAM ADMIN HQ	0.00	24,858.00	24,858.00	0.00	0.00
ADA21	AIDS DRUG ASSISTANCE PROGRAM ADMIN HQ	0.00	3,670.17	5,810.98	0.00	(2,140.81)
B9000	SEPTIC TANK RESEARCH SURCHARGE	30.00	2,430.00	2,185.00	0.00	275.00
BPC17	WIC BREASTFEEDING PEER COUNSELING PROG	(1,370.92)	1,370.92	0.00	0.00	0.00
BPC18	WIC BREASTFEEDING PEER COUNSELING PROG	0.00	24,189.42	24,875.74	1,151.12	(1,837.44)
BPC19	WIC BREASTFEEDING PEER COUNSELING PROG	0.00	71.26	136.31	0.00	(65.05)
BY000	SEPTIC TANK VARIANCE FEES 50%	(746.00)	23.60	0.00	0.00	(722.40)
CBM19	COASTAL BEACH WATER QUALITY MONITORING	(871.76)	2,450.79	1,192.26	386.77	0.00
CBM20	COASTAL BEACH WATER QUALITY MONITORING	0.00	5,811.26	5,788.00	0.00	23.26
CIP18	COMPREHENSIVE COMMUNITY CARDIO - PHBG	0.00	8,750.00	8,750.00	0.00	0.00
CIP19	COMPREHENSIVE COMMUNITY CARDIO - PHBG	0.00	27,056.84	26,250.00	0.00	806.84
DNSPJ	DENTAL SPECIAL INITIATIVE PROJECTS	0.00	5,977.00	5,977.00	0.00	0.00
EHHBM	HEALTHY BEACHES MONITORING	0.00	14,388.00	14,388.00	0.00	0.00
ENVFE	CHD STATEWIDE ENVIRONMENTAL FEES	13,168.63	310,461.89	308,790.16	13, 168 .63	1,671.73
FMP20	FAMILY PLANNING TITLE X - GRANT	0.00	179,630.54	179,630.54	0.00	0.00
FMP21	FAMILY PLANNING TITLE X - GRANT	0.00	129.22	17,960.00	0.00	(17,830.78)
FMPGR	FAMILY PLANNING GENERAL REVENUE	0.00	54,671.00	54,671.00	0.00	0.00
HUFW9	HURRICANE CRISIS COAG FOOD AND WATER	0.00	1,501.13	1,501.13	0.00	0.00
IMM18	IMMUNIZATION ACTION PLAN	(205.11)	0.00	0.00	0.00	(205.11)
IMM20	IMMUNIZATION ACTION PLAN	0.00	43,423.00	43,423.00	0.00	0.00

page: 1 of 3

0-400-4

Gresham, Kristy L

From:

Chapman, Karen A

Sent:

Thursday, March 5, 2020 11:11 AM

To:

Wagner, Susan; Gresham, Kristy L; Colwell, Amanda R; Wadsworth, Lynn; Dall, Trisha;

Beedie, Katherine A

Cc:

Ziegler, Carolyn H; Scott, Katie E

Subject:

Delegation of Authority

I am delegating authority to Carrie Ziegler beginning now and until I rescind for the normal day to day operations of the CHD effective immediately and until I rescind in order to focus my activities on my role as the incident manager for our COVID-19 response in Okaloosa County. I will continue to work with each of you as relates to COVID-19 activities. Thanks.

Karen A. Chapman, MD, MPH

Director

Florida Department of Health in Okaloosa County

Medical Director

Florida Department of Health Statewide Family Planning Program

Email address: Karen.Chapman@fihealth.gov

www.HealthyOkaloosa.com

221 Hospital Drive, NE

Fort Walton Beach, FL 32548

office (850) 833-9245

fax

(850) 833-9252

Mission: To protect, promote & improve the health of all people in Florida through integrated state, county & community efforts.

LIKE US on Facebook FLDepartmentolHealth FOLLOW US on Twitter @FLHealthEmerald

DOH Online Newsroom http://newsroom.doh.state.fl.us

Please note: FL has a very broad public records law. Most written communication to or from state officials regarding state business are public records available to the public and the media upon request. Your email communication may therefore be subject to public disclosure.

Mission:

To protect, promote & improve the health of all people in Florida through integrated state, county & community efforts.



Ron DeSantis Governor

Scott A. Rivkees, MD State Surgeon General

Vision: To be the Healthlest State in the Nation

May 29, 2020

The Honorable Trey Goodwin Okaloosa Board of County Commissioners 302 N Wilson Street, Suite 203 Crestview, FL 32536 CONTRACT#: C97-0025-HD FLORIDA DEPARTMENT OF HEALTH OPERATION OF HEALTH DEPARTMENT EXPIRES: 09/30/2020

RE: FY 2019-20 Contract between the Okaloosa Board of County Commissioners and the Department of Health for operation of the Okaloosa County Health Department

Dear Chairman Goodwin:

The above-referenced Core Contract and Section 154.02, Florida Statutes, require that the Department of Health submit quarterly reports to the County with the following information.

As specified in Section 4., Paragraph d., enclosed are updated Attachment II Part II and Part III Revenue and Expenditure Attachments. These attachments reflect any revenue or expenditure adjustments since the previous quarter.

As specified in Section 6., Paragraphs o.i and ii, also enclosed are the DE385L1 Contract Management Variance Report and the DE580L1 Analysis of Fund Equities Report. A written explanation is provided for any service level expenditure variance that deviates more than 25 percent from the planned service expenditure amount and exceeds three percent of the total planned expenditures for the corresponding level of service at the end of the contract year.

If you have any questions, please feel free to contact Susan Wagner at (850)344-0515.

Sincerely,

Karen A. Chapman, MD, MPH

Director

Okaloosa County Health Department

Enclosures

Cc: Demonica Connell, Office of Budget and Revenue Management



AMOUNT (C) SEX EST SENT THE

(a) the selection of the contraction of the contrac

12 femily thought and thousand in Glorius (thou do 1990) the William Common (1990) (19

		his high street	(Courty) (HIII) Sparitanti	*:50=31(c)\$13) '15011:13(c)613) '(6+13)	1978îtus 1850-le 119 (1886)	ava it
1 GENE	RAL REVENUE · STATE		*(1.12.40.00.50.		A. 19.11, W.A. (19.14)	
	AIDS PATIENT CARE	100,000	0	100,000	0	100,000
	AIDS PREVENTION & SURVEILLANCE · GENERAL REVENUE	20,920	0	20,920	0	20,920
	CHD - TB COMMUNITY PROGRAM	59,363	0	59,363	0	59,363
	DENTAL SPECIAL INITIATIVE PROJECTS	5,977	0	5,977	0	5,977
	HEALTHY BEACHES MONITORING	14,388	0	14,388	0	14,388
015040	FAMILY PLANNING GENERAL REVENUE	54,671	0	54,671	0	54,671
015040	PRIMARY CARE PROGRAM	245,068	0	245,068	0	245,068
015040	SCHOOL HEALTH SERVICES - GENERAL REVENUE	177,240	0	177,240	0	177,240
016050	CHD GENERAL REVENUE NON-CATEGORICAL	1,525,874	0	1,525,874	0	1,525,874
*	L REVENUE TOTAL	2,203,501	0	2,203,501	0	2,203,501
2. NON (BENERAL REVENUE - STATE					
015010	TOBACCO STATE AND COMMUNITY INTERVENTIONS	150,688	0	150,688	0	150,688
NON GE	NERAL REVENUE TOTAL	150,688	0	150,688	0	150,688
3. FEDE	RAL FUNDS - STATE					
007000	WIC BREASTFEEDING PEER COUNSELING PROG	68,553	0	68,553	0	68,553
007000	COASTAL BEACH WATER QUALITY MONITORING	8,860	0	8,860	0	8,860
007000	COMPREHENSIVE COMMUNITY CARDIO - PHBG	35,000	0	35,000	0	35,000
007000	FAMILY PLANNING TITLE X · GRANT	179,631	0	179,631	0	179,631
007000	HURRICANE CRISIS COAG FOOD AND WATER	1,501	0	1,501	0	1,501
007000	IMMUNIZATION ACTION PLAN	43,423	0	43,423	0	43,423
007000	MCH SPECIAL PRICT UNPLANNED PREGNANCY	56,969	0	56,969	0	56,969
007000	MCH BLOCK GRANT FLORIDA'S HEALTHY BABIES	16,342	0	16,342	0	16,342
007000	BASE COMMUNITY PREPAREDNESS CAPABILITY	123,835	0	123,835	0	123,835
007000	BASE EMERGENCY OPERATIONS COORDINATON (ESF8)	47,989	0	47,989	0	47,989
007000	BASE REGIONAL PREPAREDNESS CAPABILITY	122,533	0	122,533	0	122,533
007000	WIC PROGRAM ADMINISTRATION	896,437	0	896,437	0	896,437
018005	AIDS DRUG ASSISTANCE PROGRAM ADMIN HQ	31,074	0	31,074	0	31,074
FEDER	AL FUNDS TOTAL	1,632,147	0	1,632,147	0	1,632,147
4. FEES	ASSESSED BY STATE OR FEDERAL RULES - STATE					
001020	CHD STATEWIDE ENVIRONMENTAL FEES	124,861	0	124,861	ı 0	124,861
001092	CHD STATEWIDE ENVIRONMENTAL FEES	165, 101	0	165,10	. 0	165,101
001206	ON SITE SEWAGE DISPOSAL PERMIT FEES	13,779	O	13,779	0	13,779
001206	SANITATION CERTIFICATES (FOOD INSPECTION)	3,094	C	3,094	4 0	3,094
001206	SEPTIC TANK RESEARCH SURCHARGE	2,292	C	2,29	2 0	2,292
001206	SEPTIC TANK VARIANCE FEES 50%	250	C	250	0	250
001206	PUBLIC SWIMMING POOL PERMIT FEES-10% HQ TRANSFER	8,928	(8,92	в 0	8,928
001206	DRINKING WATER PROGRAM OPERATIONS	63	C	6	3 0	63
001206	TANNING FACILITIES	301	(30	1 0	301
001206	ONSITE SEWAGE TRAINING CENTER	1,154	(1,15	4 0	1,154
001206	MOBILE HOME & RV PARK FEES	1,335	(1,33	5 0	1,335
FEES A	ASSESSED BY STATE OR FEDERAL RULES TOTAL	321,158	(321,15	8 0	321,158

Avitua Xeles Variation

- until de la companie de la compani

tka 2011. Romanio goldenniki thakom simbolmangyttes (filmit) og ammonfo Granden og skilitelnikistegge milio 1802-1800

		Glatikari), 20 00 badiga mlas 199	2.80/891			
		5046 (4(6)310)	(Chady)	akik i (Gitti)		
		વધારાજીમાની ૧૯૧૧) માત્ર માત્ર (ઉપા પ	्राप्टर्वा (त्राहरू) वर्षेट्राच्या (त्राहरू)	18 activingit Gerrin	(0)4(t); (0)((4)(4)(t)	ages .
o other cash co	ONTRIBUTIONS · STATE:					
		C	0	0	0	
090001 DRAW DO	OWN FROM PUBLIC HEALTH UNIT	47,834	. 0	47,834	0	47,8
OTHER CASH CON	TRIBUTION TOTAL	47,834	0	47,834	0	47,8
. MEDICAID · STA	ATE/COUNTY:					
001057 CHD CLIN	NIC FEES	(244,243	244,243	0	244,2
001148 CHD CLIN	NIC FEES	(1,065,483	1,065,483	0	1,065,4
MEDICAID TOTAL		C	1,309,726	1,309,726	0	1,309,7
7. ALLOCABLE RE	VENUE - STATE:					
018000 CHD CLIN	NIC FEES	2,164	. 0	2,164	0	2,1
ALLOCABLE REVE	ENUE TOTAL	2,164	. 0	2,164	0	2,1
. OTHER STATE C	CONTRIBUTIONS NOT IN CHD TRUST					
ADAP				0	•	672,
PHARMA	CY DRUG PROGRAM	(0	·	32,
WIC PRO		(0	• -	3,385,
	OF PUBLIC HEALTH LABORATORIES			0	• • •	19,
	ZATIONS) 0	0	•	706,
OTHER STATE CO	NTRIBUTIONS TOTAL	•) 0	0	4,817,099	4,817,
	CONTRIBUTIONS · BCC/TAX DISTRIC			201 801	٥	con
	AL REVENUE & EXPENDITURES		601,661	601,661		601,
DIRECT COUNTY	CONTRIBUTIONS TOTAL	•	601,661	601,661	0	601,
	IZED BY COUNTY ORDINANCE OR RI		1000 454	1 260 454	. 0	1,360,
	SCRIPTION DRUG SERVICE AGREEM		1,360,474		_	1,360, 53,
001073 CHD CLI			53,322		•	54,
001077 CHD CLI			54,273		_	249,
	AL ENVIRONMENTAL FEES		249,499 279,123			279,
	ATISTICS CERTIFIED RECORDS ED BY COUNTY TOTAL		1,996,691			1,996,
II. OTHER CASH A	AND LOCAL CONTRIBUTIONS - COUN	VTY				
	SCRIPTION DRUG SERVICE AGREEM		542,983	542,983	. 0	542,
001029 CHD CLI			0 68,256	68,256	. 0	68,
001090 CHD CLI		4	0 995	995	. 0	
	CAL REVENUE & EXPENDITURES	I	0 2,000	2,000	0	2,
	HITE TITLE III - DIRECT TO CHD	I	0 255,959	255,959	0	255,
	HITE TITLE III · DIRECT TO CHD	I	0 76,898	76,898	. 0	76
010300 STATE U	NDERGROUND PETROLEUM RESPON	SE ACT	0 3,100	3,100	0	3,
	Y START DATA MANAGEMENT		0 3,786	3,786	s 0	3,
	OWN FROM PUBLIC HEALTH UNIT		0 328,574	328,574	. 0	328
OTHER CASH ANI	LOCAL CONTRIBUTIONS TOTAL		0 1,282,551	1,282,551	. 0	1,282,

/.Ymm/.Ye):1/10):\mili

THE COMPLETE CONTROL OF THE CONTROL

			h: H(c):131		
	uranganat ((33)11)		30 (3) 3 (4) (6: 1) 3) (6)	(*)Higa medinidada (*)	ini il
12. ALLOCABLE REVENUE - COUNTY					
018000 CHD CLINIC FEES	0	2,164	2,164	0	2,164
COUNTY ALLOCABLE REVENUE TOTAL	0	2,164	2,164	0	2,164
13. BUILDINGS - COUNTY					
ANNUAL RENTAL EQUIVALENT VALUE	0	0	0	440,412	440,412
JANITORIAL	0	0	0	76,000	76,000
UTILITIES	0	0	0	0	0
BUILDING MAINTENANCE	0	0	0	0	0
GROUNDS MAINTENANCE	0	0	0	0	0
INSURANCE	0	0	0	0	0
OTHER (Specify)	0	0	0	0	0
OTHER (Specify)	0	0	0	0	0
BUILDINGS TOTAL	0	0	0	516,412	516,412
14. OTHER COUNTY CONTRIBUTIONS NOT IN CHD TRUST FUND - COUNTY					
EQUIPMENT / VEHICLE PURCHASES	0	0	0	0	0
VEHICLE INSURANCE	0	0	0	0	0
VEHICLE MAINTENANCE	0	0	0	0	0
OTHER COUNTY CONTRIBUTION (SPECIFY)	0	0	0	0	0
OTHER COUNTY CONTRIBUTION (SPECIFY)	0	0	0	0	0
OTHER COUNTY CONTRIBUTIONS TOTAL	0	0	0	0	0
GRAND TOTAL CHD PROGRAM	4,357,492	5,192,793	9,550,285	5,333,511	14,883,796

116/2/2016 (1975)

(६) १५ में १० वर्ष प्रतिकार के स्वतिकार के स्वतिकार के स्वतिकार के स्वतिकार के स्वतिकार के स्वतिकार के स्वतिकार

ar famjoring opp diggen in detacte er nord grotti dend krog den et arte er til matticar den eget falle. Oppde og kontrettet at til den beter med er falle er til den er t

Carte and a collection

	្សែង(មុ	(e) from the state	,	1000 110	13 13 13 13 13 14 13 14		.∡147€			(6) (1) (1)
		المراقة المراقة			titisettetu)			स्थर <i>ा</i>	(6)	Will Har
A. COMMUNICABLE DISEASE CONTROL:										
IMMUNIZATION (101)	3.87	4,150	5,523	58,143	67,817	67,817	58,143	222,462	29,458	251,920
SEXUALLY TRANS. DIS. (102)	5.45	1,612	2,443	136,661	159,398	159,398	136,662	98,824	493,295	592,119
HIV/AIDS PREVENTION (03A1)	1.62	0	1,814	29,710	34,653	34,653	29,710	20,920	107,806	128,726
HIV/AIDS SURVEILLANCE (03A2)	0.00	0	0	0	0	0	0	0	0	0
HIV/AIDS PATIENT CARE (03A3)	13.73	387	1,402	517,614	603,734	603,734	517,614	100,000	2,142,696	2,242,696
ADAP (03A4)	0.67	108	467	10,717	12,500	12,500	10,718	46,435	0	46,435
TUBERCULOSIS (104)	0.95	22	130	20,551	23,971	23,971	20,551	89,044	0	89,044
COMM. DIS. SURV. (106)	5.92	0	2,351	101, 99 4	118,964	118,964	101,994	167,512	274,404	441,916
HEPATITIS (109)	0.01	0	0	118	137	137	118	510	0	510
PREPAREDNESS AND RESPONSE (116)	5.29	0	111	134,808	157,236	157,236	134,808	584,088	0	584,088
REFUGEE HEALTH (118)	0.00	0	0	0	0	0	0	0	0	0
VITAL RECORDS (180)	1.69	9,386	21,399	25,142	29,324	29,324	25,142	0	108,932	108,932
COMMUNICABLE DISEASE SUBTOTAL	39.20	15,665	35,640	1,035,458	1,207,734	1,207,734	1,035,460	1,329,795	3,156,591	4,486,386
B. PRIMARY CARE:										
CHRONIC DISEASE PREVENTION PRO (210)	1.15	955	159	20,303	23,681	23,681	20,302	87,967	0	87,967
WIC (21W1)	17.88	7,580	49,586	271, 99 5	317,249	317,249	271,996	1,178,489	0	1,178,489
TOBACCO USE INTERVENTION (212)	2.75	0	606	43,943	51,254	51,254	43,943	190,394	0	190,394
WIC BREASTFEEDING PEER COUNSELING (21W2)	1.71	0	1,883	21,406	24,968	24,968	21,407	92,749	0	92,749
FAMILY PLANNING (228)	11.20	3,454	6,887	187,876	219,134	219,134	187,876	385,576	428,444	814,020
IMPROVED PREGNANCY OUTCOME (225)	0.00	0	0	0	0	0	0	0	0	0
HEALTHY START PRENATAL (227)	0.11	1,713	6,190	1,466	1,710	1,710	1,467	0	6,353	6,353
COMPREHENSIVE CHILD HEALTH (229)	0.00	0	0	0	0	0	0	0	0	0
HEALTHY START CHILD (231)	0.00	0	0	0	0	0	0	0	0	0
SCHOOL HEALTH (234)	3.32	0	277,071	56,990	66,472	66,472	56,990	246,924	0	246,924
COMPREHENSIVE ADULT HEALTH (237)	0.14	69	84	1,916	2,234	2,234	1,916	2,900	5,400	8,300
COMMUNITY HEALTH DEVELOPMENT (298)	4.71	0	821	102,286	119,304	119,304	102,285	283,734	159,445	443,179
DENTAL HEALTH (240)	12.88	4,160	7,868	257,295	300,103	300,103	257,295	32,886	1,081,910	1,114,796
PRIMARY CARE SUBTOTAL	55.85	17,931	351,155	965,476	1,126,109	1,126,109	965,477	2,501,619	1,681,552	4,183,171
C. ENVIRONMENTAL HEALTH:										
Water and Onsite Sewage Programs										
COSTAL BEACH MONITORING (347)	0.18	228	245	7,575	8,835	8,835	7,574	32,819	0	32,819
LIMITED USE PUBLIC WATER SYSTEMS (357)	0.23	12	47	4,178	4,873	4,873	4,179	13,472	4,631	18,103
PUBLIC WATER SYSTEM (358)	0.00	0	0	0	0	0	0	0	0	0
PRIVATE WATER SYSTEM (359)	0.08	0	34	1,540	1,796	1,796	1,540	4,824	1,848	6,672
ONSITE SEWAGE TREATMENT & DISPOSAL (361)	4.50	929	1,832	80,233	93,582	93,582	80,233	250,281	97,349	347,630
Group Total	4.99	1,169	2,158	93,526	109,086	109,086	93,526	301,396	103,828	405,224
Pacility Programs										
TATTOO FACILITY SERVICES (344)	0.00	0	0	0	0	0	0	0	0	0
FOOD HYGIENE (348)	1.57	197	753	27,167	31,686	31,686	27,167	61,275	56,431	117,706

AVERAGED ENGINEE

(e):@4.weis1.k/@is16154.Weis1.kkkhha: 0a):#74.hh. (1):26.k

an experimental supported by the states of the second continues and the second states of the second second

(4).1	120.3	Hickory)	- , H	11. 1	ÿl.i	A.

	10,600,000	(Shipp) (st		11 %	State.	in in a sure	3336			(elevate)
	N. 17.	things -			$(t!M)^{2}$ t $t'(t)$ t		(11.71.2.111.14.14.14.14.14.1		definings.	ARREA .
BODY PIERCING FACILITIES SERVICES (349)	0.00	0	0	0	0	0	0		0	0
GROUP CARE FACILITY (351)	0.45	57	119	8,202	9,567	9,567	8,201	0	35,537	35,537
MIGRANT LABOR CAMP (952)	0.02	2	4	448	522	522	448	1,940	0	1,940
HOUSING & PUB. BLDG. (353)	0.00	0	0	0	0	0	0	0	0	0
MOBILE HOME AND PARK (354)	0.98	112	373	16,337	19,056	19,056	16,837	59,851	10,935	70,786
POOLS/BATHING PLACES (360)	1.51	436	1,757	26,199	30,557	30,557	26,199	46,775	66,737	113,512
BIOMEDICAL WASTE SERVICES (364)	0.00	0	0	0	0	0	0	0	0	0
TANNING FACILITY SERVICES (869)	0.14	24	154	2,509	2,926	2,926	2,510	5,767	5,104	10,871
Group Total	4.67	828	8,160	80,862	94,314	94,314	80,862	175,608	174,744	350,352
Groundwater Contamination										
STORAGE TANK COMPLIANCE SERVICES (355)	0.00	0	0	0	0	0	0	0	0	0
SUPER ACT SERVICES (356)	0.11	0	15	2,358	2,750	2,750	2,359	7,117	3,100	10,217
Group Total	0.11	0	15	2,358	2,750	2,750	2,359	7,117	3,100	10,217
Community Hygiene										
COMMUNITY ENVIR. HEALTH (345)	0.00	0	0	0	0	0	0	0	0	0
INJURY PREVENTION (346)	0.59	0	0	5,069	5,912	5,912	5,070	0	21,963	21,963
LEAD MONITORING SERVICES (350)	0.00	0	0	0	0	0	0	0	0	0
PUBLIC SEWAGE (362)	0.01	0	0	232	271	271	231	1,005	0	1,005
SOLID WASTE DISPOSAL SERVICE (363)	0.00	0	0	0	0	0	0	0	0	0
SANITARY NUISANCE (365)	0.46	336	397	7,921	14,238	6,738	5,421	0	34,318	34,318
RABIES SURVEILLANCE (966)	0.16	8	47	3,854	9,495	1,995	1,353	0	16,697	16,697
ARBORVIRUS SURVEIL. (367)	0.00	0	0	0	O	0	0	0	0	0
RODENT/ARTHROPOD CONTROL (368)	0.00	0	0	0	0	0	0	0	0	0
WATER POLLUTION (370)	0.00	0	0	0	0	0	0	0	0	0
INDOOR AIR (371)	0.00	0	0	0	0	0	0	0	0	0
RADIOLOGICAL HEALTH (372)	0.00	0	0	0	0	0	0	0	0	0
TOXIC SUBSTANCES (373)	0.00	0	0	0	0	0	0	0	0	0
Group Total	1.22	344	444	17,076	29,916	14,916	12,075	1,005	72,978	79,983
ENVIRONMENTAL HEALTH SUBTOTAL	10.99	2,341	5,777	193,822	236,066	221,066	188,822	485,126	354,650	839,776
D. NON-OPERATIONAL COSTS:										
NON-OPERATIONAL COSTS (599)	0.00	0	0	1,802	2,102	2,102	1,803	7,809	0	7,809
ENVIRONMENTAL HEALTH SURCHARGE (399)	0.00	0	0	7,200	8,398	8,398	7,200	31,196	0	31,196
MEDICALD BUYBACK (611)	0.00	0	0	449	524	524	450	1,947	0	1,947
non-operational costs subtotal	0.00	0	0	9,451	11,024	11,024	9,453	40,952	0	40,952
TOTAL CONTRACT	106.04	35,937	392,572	2,204,207	2,580,933	2,565,933	2,199,212	4,357,492	5,192,793	9,550,285

					Na translation (Live	Okaloosa		**;				
		interpretation			100	Management Va	riance Report	That year is a second				are of the
						d 10/01/2019 b		rodukus ur ko	C. 2005.	Section 2	s Caracida e de Santo	i.
Property (A THE		-		Contail United			State of the state		elemajorea (il		N Variance Discontinues
	翻動物源	A STATE OF THE	n.k	LOS CARROLLES		CHIEFE PUR. ST.	Flatfille Berger	即用語傳統的		SMERINDEN, SUSS	and the	ra superior de la composition de la co
Communicable Disease 01:Immunization	3.72	3.87	-3.88	1,434	2,075	-30.89	2, 181	2,762	-21.02	\$120,804,74	£131 040 00	4.00
02:Semally Trans. Dis.	4.87	5.45	-10.64	690	2,075 806	-14.39	1,344	1,222	10.03	\$120,804.74 \$295,125.61	\$175,960.00 \$296,059.00	-4.09 -0.32
02:399884(y 172HS, 1/4). 03:AIDS	13.25	16.02	-17.29	143	248	-42.22	1,128	1,842	-38.75	\$1,101,679,68	51,208,928.00	-0.32 -8.87
04:Tubercules is	1.15	0.95	21.05	11	11	0.00	118	65	81.54	\$53,132.12	\$44,522.00	19,34
06:Comm. Dis. Surv.	6.56	5.92	44.59	0	0		1,313	1,176	11.70	\$174,181.40	\$220,958.00	-21.17
09:Hepatitis	0.01	0.01	0.00	24	0		28	0	•	\$160.14	\$255.00	-37.20
16:Preparedness and				_	_							
Response	6.32	5.29	19.47	8	0		217	56	290.99	\$395,601.58	\$292,044.00	35.46
18:Refugee Health	0.00	0.00		0	0		0	0		\$0.00	\$0.00	
80: Vital Records	1.60	1.69	-5.33	3,750	4, 693	-20.09	9, 380	10,700	-12.33	549,311,51	\$54, 466.00	-9.46
Communicable	39,48	39.20	0.71	6,052	7,833	-22.73	15,709	17,820	-11.85	\$2,189,996,78	\$2,243,192.00	-2.37
Disease Totals		,,,,,,	ш.	4	,,				-111.00	,,,,,,,,,,,,,,,,,,,,,,,,,,,,,,,,,,,,,,,	44,240,136,300	-2.37
Primary Care Section												
10:Chronic Disease Prevention Pro	1,18	1.15	2.61	535	478	12.04	79	BÓ	-0.63	\$42,489.71	\$43,984.00	-3.40
12:Tobecco Use Intervention	2.51	2.75	-8.73	0	0		284	303	-6.27	594,955.00	595, 197.00	-0.25
21:WIC	17.43	19.59	-11.03	3,906	3,790	3.11	23,672	25,735	-8.01	\$525,645.01	\$635,618.00	-17.30
23:Family Planning	12.39	11.20	10.63	1,568	1,727	-9.21	3,514	3,444	2.05	\$462,638.44	\$407,010.00	13.67
25:Improved Pregnancy Outcome	0.00	0.00		O	0		0	0		\$0.00	\$0.00	
27:Healthy Start Prenatal	0,09	0.11	-18,18	729	857	-14.89	3,426	3,095	10.69	\$1,662.60	\$3,176.00	-47.65
29:Comprehensive Child Health	0.00	0.00		0	0		o	o		\$0.00	\$0.00	
31:Healthy Start Child	0.04	0.00		281	0		1,810	0		\$371.30	\$0.00	
34:School Health	3.09	3.32	-6.93	0	o		192, 342	138,536	38,84	\$116,094.77	\$123,462.00	-5.97
37:Comprehensive Adult Health	0.09	0.14	-35.71	49	35	42.03	55	æ	30.95	\$3,405.04	\$4,150,00	-17.95
38:Community Health Development	4.23	4.71	-10.19	0	0		311	411	-24.24	\$196,638.27	\$221,590.00	-11.26
40: Dental Health	12.62	12.88	-2.02	1,638	2,080	-21.25	3, 352	3,934	-14.79	\$524,337.34	\$557,398.00	-5.93
Primary Care Totals	53.67	55.85	-3.90	8,708	2,966	-2.87	228,845	175,578	30.34	\$1,968,237.48	\$2,091,585.00	-5.90

Environmental Health Section

1;Water & Onsite Sewage	273	\$	1979	3	28 28	23.52	1,179	1.079	4.27	225,425.77	\$202,612.00	11.26
2:Facility Programs	4.6	4.67	0.21	80	‡	1.45	1,69,1	1,580	ž.	\$1.70,509.43	\$175,176.00	-2.66
3:Groundwater Contamination Program	60.0	£3	-16.18	•	۰		~	•	.73.33	\$3,596.67	53, 106.00	23.59
4:Community Hygiene	1.71	1.71	40.36	\$2	ţ.	-13.95	287	77	33,76	\$55,030.63	544, 992.00	17,11
Environmental Health Totals	2		7.0	75)	161		\$.	÷.	5454,562.30	X23,000.00	ă
439,46	1000	1000	The second	12. 12. E	17.50	25.151	30,000		282	\$4,612,7%6.76	4,74,645,00	



Okaloosa DE580 Analysis of Fund Equities Report

Note: This report is based upon Schedule C, FIRS and year-to-date FLAIR transactions as of 03/31/2020

Okaloosa CHD (643646) DE580 Analysis of Fund Equities Report for fiscal year 2019-2020 as of 03/31/2020 Actual Year-to-Date (through Mar)

OCA	OCA Title	Beginning Cash	Revenues YTD	Expenditures YTD	Certified Forward Expenditures YTD	Actual Cash YTD
State						
1E000	ON SITE SEWAGE DISPOSAL PERMIT FEES	158.40	11,147.20	11,097.20	0.00	208.40
10000	SANITATION CERTIFICATES (FOOD INSPECTION)	0.00	2,931.75	2,931.75	0.00	0.00
4B000	AIDS PATIENT CARE	0.00	75,000.00	58,423.10	0.00	16,576.90
4BAPS	AIDS PREVENTION & SURVEILLANCE - GENERAL REVENUE	0.00	15,690.00	9,829.91	0.00	5,860.09
7F000	CHD - TB COMMUNITY PROGRAM	2,443.58	44,523.00	31,143.53	2,443.52	13,379.53
9V000	STATE UNDERGROUND PETROLEUM RESPONSE ACT	0.00	2,790.00	3,108.21	0.00	(318.21)
ADA20	AIDS DRUG ASSISTANCE PROGRAM ADMIN HQ	0.00	24,858.00	24,858.00	0.00	0.00
ADA21	AIDS DRUG ASSISTANCE PROGRAM ADMIN HQ	0.00	0.00	0.00	0.00	0.00
B9000	SEPTIC TANK RESEARCH SURCHARGE	30.00	1,750.00	1,740.00	0.00	40.00
BPC17	WIC BREASTFEEDING PEER COUNSELING PROG	(1,370.92)	1,370.92	0.00	0.00	0.00
BPC18	WIC BREASTFEEDING PEER COUNSELING PROG	0.00	16,140.16	15,924.90	1,151.12	(935.86)
BPC19	WIC BREASTFEEDING PEER COUNSELING PROG	0.00	66.23	66.23	0.00	0.00
BY000	SEPTIC TANK VARIANCE FEES 50%	(746.00)	4.00	0.00	0.00	(742.00)
CBM19	COASTAL BEACH WATER QUALITY MONITORING	(871.76)	2,450.79	2,029.27	386.77	(837.01)
CBM20	COASTAL BEACH WATER QUALITY MONITORING	0.00	802.18	916.34	0.00	(114.16)
CIP18	COMPREHENSIVE COMMUNITY CARDIO - PHBG	0.00	8,750.00	8,750.00	0.00	0.00
CIP19	COMPREHENSIVE COMMUNITY CARDIO - PHBG	0.00	18,857.21	18,857.21	0.00	0.00
DNSPJ	DENTAL SPECIAL INITIATIVE PROJECTS	0.00	4,482.00	2,977.00	0.00	1,505.00
EHHBM	HEALTHY BEACHES MONITORING	0.00	10,791.00	6,832.63	0.00	3,958.37
ENVFE	CHD STATEWIDE ENVIRONMENTAL FEES	13,168.63	185,594.04	230,645.46	13,168.63	(45,051.42)
FMP20	FAMILY PLANNING TITLE X - GRANT	0.00	170,839.54	179,630.54	0.00	(8,791.00)
FMPGR	FAMILY PLANNING GENERAL REVENUE	0.00	41,004.00	30,751.53	0.00	10,252.47
HUFW9	HURRICANE CRISIS COAG FOOD AND WATER	0.00	1,501.13	1,501.13	0.00	0.00
IMM18	IMMUNIZATION ACTION PLAN	(205.11)	0.00	0.00	0.00	(205.11)
IMM20	IMMUNIZATION ACTION PLAN	0.00	33,758.40	33,758.40	0.00	0.00
K3000	PUBLIC SWIMMING POOL PERMIT FEES-10% HQ TRANSFER	7,550.00	1,405.00	8,955.00	0.00	0.00

I ocal Total	969 275 40	2 E06 DE0 20	3,702,365.30	153,698.22	E00 074 00
HURRICANE IRMA EXECUTIVE ORDER 17-235	17.00	0.00	0.00	0.00	17.00
			•		5,000.00
	•		-• -		•
	•		•		
	• •			• -	- · -
_	·				(524.75)
			•		(12,159.33)
					116,045.72
A 400 DDECODIDION DONO SERVICE A CRESHENT			4 000 000 04		
State Total	22,525.85	3,092,393.51	3,031,952.76	61,579.21	21,387.39
WIC PROGRAM ADMINISTRATION	0.00	334,496.55	371,322.03	0.00	(36,825.48)
WIC PROGRAM ADMINISTRATION	(32,850.64)	257,935.69	225,085.05	0.00	0.00
MOBILE HOME & RV PARK FEES	0.00	1,309.10	1,309.10	0.00	0.00
TOBACCO STATE AND COMMUNITY INTERVENTIONS	0.00	113,016.00	96,154.77	0.00	16,861.23
TOBACCO STATE AND COMMUNITY INTERVENTIONS	5,496.25	0.00	175.12	5,349.98	(28.85)
ONSITE SEWAGE TRAINING CENTER	5.00	770.00	765.00	0.00	10.00
SCHOOL HEALTH SERVICES - GENERAL REVENUE	9,123.60	132,930.00	120,167.95	6,585.71	15,299.94
PUBLIC HLTH RESEARCH - IRB PROGRAM	2,094.00	0.00	0.00	0.00	2,094.00
TANNING FACILITIES	0.00	301.00	301.00	0.00	0.00
BASE REGIONAL PREPAREDNESS CAPABILITY	0.00	41,174.88	48,816.15	0.00	(7,641.27)
BASE PUB HLTH SURVEILLANCE & EPI INVESTIGATION	(1,869.30)	4,168.13	221.34	2,077.49	0.00
	0.00		30,733.22	0.00	
		· ·	•		0.00
		•			(1,691.94)
			-	-	39,098.66
			•		8,716.42
			•		(6,992.26)
					0.00 0.00
					0.00
	BASE REGIONAL PREPAREDNESS CAPABILITY TANNING FACILITIES PUBLIC HLTH RESEARCH - IRB PROGRAM SCHOOL HEALTH SERVICES - GENERAL REVENUE ONSITE SEWAGE TRAINING CENTER TOBACCO STATE AND COMMUNITY INTERVENTIONS TOBACCO STATE AND COMMUNITY INTERVENTIONS MOBILE HOME & RV PARK FEES WIC PROGRAM ADMINISTRATION WIC PROGRAM ADMINISTRATION State Total 340B PRESCRIPTION DRUG SERVICE AGREEMENT CHD CLINIC FEES CORONAVIRUS CHD LOCAL ENVIRONMENTAL FEES HEALTHY START DATA MANAGEMENT VITAL STATISTICS CERTIFIED RECORDS CHD LOCAL REVENUE & EXPENDITURES RYAN WHITE TITLE III - DIRECT TO CHD RYAN WHITE TITLE III - DIRECT TO CHD CHD SALE OF SERVICES IN OR OUTSIDE OF STATE GOVT TRUST FOR AMERICAS HEALTH AGREEEMENT	MCH SPECIAL PRJCT UNPLANNED PREGNANCY 0.00 MCH SPECIAL PRJCT UNPLANNED PREGNANCY 0.00 MCH BLOCK GRANT FLORIDAS HEALTHY BABIES 0.00 CHD GENERAL REVENUE NON-CATEGORICAL 28,243,18 PRIMARY CARE PROGRAM 0.00 BASE COMMUNITY PREPAREDNESS CAPABILITY 0.00 BASE COMMUNITY PREPAREDNESS CAPABILITY (7,873,06) BASE EMERGENCY OPERATIONS COORDINATON (ESF8) 0.00 BASE PUB HLTH SURVEILLANCE & EPI INVESTIGATION (1,869,30) BASE REGIONAL PREPAREDNESS CAPABILITY 0.00 TANNING FACILITIES 0.00 PUBLIC HLTH RESEARCH - IRB PROGRAM 2,094.00 SCHOOL HEALTH SERVICES - GENERAL REVENUE 9,123.60 ONSITE SEWAGE TRAINING CENTER 5.00 TOBACCO STATE AND COMMUNITY INTERVENTIONS 5.496.25 TOBACCO STATE AND COMMUNITY INTERVENTIONS 0.00 MOBILE HOME & RV PARK FEES 0.00 WIC PROGRAM ADMINISTRATION (32,850.64) WIC PROGRAM ADMINISTRATION 0.00 CHD CLINIC FEES 455,111.39 CORONAVIRUS 0.00 CHD LOCAL ENVIRONMENTAL FEES 455,111.39	MCH SPECIAL PRJCT UNPLANNED PREGNANCY 0.00 16,782.00 MCH SPECIAL PRJCT UNPLANNED PREGNANCY 0.00 40,187.00 MCH BLOCK GRANT FLORIDAS HEALTHY BABIES 0.00 1,320.00 CHD GENERAL REVENUE NON-CATEGORICAL 28,243.18 1,147,829.00 PRIMARY CARE PROGRAM 0.00 183,801.00 BASE COMMUNITY PREPAREDNESS CAPABILITY 0.00 69,483.43 BASE COMMUNITY PREPAREDNESS CAPABILITY 0.00 69,483.43 BASE EMERGENCY OPERATIONS COORDINATON (ESF8) 0.00 28,434.17 BASE PUB HLTH SURVEILLANCE & EPI INVESTIGATION (1,869.30) 4,168.13 BASE REGIONAL PREPAREDNESS CAPABILITY 0.00 41,174.88 TANNING FACILITIES 0.00 301.00 PUBLIC HLTH RESEARCH - IRB PROGRAM 2,094.00 0.00 SCHOOL HEALTH SERVICES - GENERAL REVENUE 9,123.60 132,930.00 ONSITE SEWAGE TRAINING CENTER 5.00 770.00 TOBACCO STATE AND COMMUNITY INTERVENTIONS 5,496.25 0.00 TOBACCO STATE AND COMMUNITY INTERVENTIONS 0.00 13,09.10 WIC PROGRAM ADMINISTRATION (32,850.64) 257,935.	MCH SPECIAL PRJCT UNPLANNED PREGNANCY 0.00 16,782.00 16,782.00 MCH SPECIAL PRJCT UNPLANNED PREGNANCY 0.00 40,187.00 40,187.00 MCH BLOCK GRANT FLORIDAS HEALTHY BABIES 0.00 1,320.00 1,322.26 CHD GENERAL REVENUE NON-CATEGORICAL 28,243.18,1147,829.00 1,139,112.58 PRIMARY CARE PROGRAM 0.00 69,483.43 71,175.37 BASE COMMUNITY PREPAREDNESS CAPABILITY 0.00 69,483.43 71,175.37 BASE COMMUNITY PREPAREDNESS CAPABILITY 0.00 69,483.43 71,175.37 BASE EMERGENCY OPERATIONS COORDINATON (ESF8) 0.00 28,434.17 30,733.22 BASE REGIONAL PREPAREDNESS CAPABILITY 0.00 41,168.13 221.34 BASE REGIONAL PREPAREDNESS CAPABILITY 0.00 41,174.88 48,816.15 TANNING FACILITIES 0.00 301.00 301.30 BASE REGIONAL PREPAREDNESS CAPABILITY 0.00 41,174.88 48,816.15 TANNING FACILITIES 0.00 301.00 301.00 BASE REGIONAL PREPAREDNESS CAPABILITY 0.00 40,177.00 0.00 <t< td=""><td>MCH SPECIAL PRICT UNPLANNED PREGNANCY 0.00 16,782.00 16,782.00 0.00 MCH SPECIAL PRICT UNPLANNED PREGNANCY 0.00 40,187.00 40,187.00 0.00 MCH BLOCK GRANT FLORIDAS HEALTHY BABIES 0.00 1,320.00 1,312.58 0.00 CHD GENERAL REVENUE NON-CATEGORICAL 28,243.18 1,147,829.00 1,139,112.58 28,243.18 PRIMARY CARE PROGRAM 0.00 183,801.00 144,702.34 0.00 BASE COMMUNITY PREPAREDNESS CAPABILITY 0.00 69,483.43 71,175.37 0.00 BASE EMERGENCY OPERATIONS COORDINATON (ESF8) 0.00 28,434.17 30,733.22 0.00 BASE PUB HLTH SURVEILLANCE & EPI INVESTIGATION (1,889.30) 4,188.13 221.34 2,077.49 BASE REGIONAL PREPAREDNESS CAPABILITY 0.00 301.00 301.00 0.00 TANNING FACILITIES 0.00 301.00 301.00 0.00 PUBLIC HLTH RESEARCH - IRB PROGRAM 2,094.00 0.00 0.00 0.00 0.00 SCHOOL HEALTH SERVICES - GENERAL REVENUE 9,123.60 132,930.00 120,167.95 6,58</td></t<>	MCH SPECIAL PRICT UNPLANNED PREGNANCY 0.00 16,782.00 16,782.00 0.00 MCH SPECIAL PRICT UNPLANNED PREGNANCY 0.00 40,187.00 40,187.00 0.00 MCH BLOCK GRANT FLORIDAS HEALTHY BABIES 0.00 1,320.00 1,312.58 0.00 CHD GENERAL REVENUE NON-CATEGORICAL 28,243.18 1,147,829.00 1,139,112.58 28,243.18 PRIMARY CARE PROGRAM 0.00 183,801.00 144,702.34 0.00 BASE COMMUNITY PREPAREDNESS CAPABILITY 0.00 69,483.43 71,175.37 0.00 BASE EMERGENCY OPERATIONS COORDINATON (ESF8) 0.00 28,434.17 30,733.22 0.00 BASE PUB HLTH SURVEILLANCE & EPI INVESTIGATION (1,889.30) 4,188.13 221.34 2,077.49 BASE REGIONAL PREPAREDNESS CAPABILITY 0.00 301.00 301.00 0.00 TANNING FACILITIES 0.00 301.00 301.00 0.00 PUBLIC HLTH RESEARCH - IRB PROGRAM 2,094.00 0.00 0.00 0.00 0.00 SCHOOL HEALTH SERVICES - GENERAL REVENUE 9,123.60 132,930.00 120,167.95 6,58

Grand Total

890,901.25 6,679,352.89 6,734,318.06

215,277.43 620,658.65

page: 3 of 3

Wagner, Susan

From: Chapman, Karen A

Sent: Thursday, March 5, 2020 11:11 AM

To: Wagner, Susan; Gresham, Kristy L; Colwell, Amanda R; Wadsworth, Lynn; Dall, Trisha;

Beedie, Katherine A

Cc: Ziegler, Carolyn H; Scott, Katie E

Subject: Delegation of Authority

I am delegating authority to Carrie Ziegler beginning now and until I rescind for the normal day to day operations of the CHD effective immediately and until I rescind in order to focus my activities on my role as the incident manager for our COVID-19 response in Okaloosa County. I will continue to work with each of you as relates to COVID-19 activities. Thanks.

Karen A. Chapman, MD, MPH

Director

Florida Department of Health in Okaloosa County

Medical Director

Florida Department of Health Statewide Family Planning Program

Email address: Karen.Chapman@flhealth.gov

www.HealthyOkaloosa.com

221 Hospital Drive, NE Fort Walton Beach, FL 32548

office (850) 833-9245 **fax** (850) 833-9252

Mission: To protect, promote & improve the health of all people in Florida through integrated state, county & community efforts.

LIKE US on Facebook FLDepartment of Health FOLLOW US on Twitter @FLHealthEmerald

DOH Online Newsroom http://newsroom.doh.state.fl.us

Please note: FL has a very broad public records law. Most written communication to or from state officials regarding state business are public records available to the public and the media upon request. Your email communication may therefore be subject to public disclosure.

CONTRACT#: C97-0025-HD FLORIDA DEPARTMENT OF HEALTH OPERATION OF THE HEALTH DEPARTMENT EXPIRES: 09/30/2020



Ron DeSantis Governor

Scott A. Rivkees, MD State Surgeon General

Vision: To be the Healthiest State in the Nation

February 24, 2020

The Honorable Graham Fountain Okaloosa Board of County Commissioners 302 N Wilson Street, Suite 203 Crestview, FL 32536

RE: FY 2019-20 Contract between the Okaloosa Board of County Commissioners and the Department of Health for operation of the Okaloosa County Health Department

Dear Chairman Fountain:

The above-referenced Core Contract and Section 154.02, Florida Statutes, require that the Department of Health submit quarterly reports to the County with the following information.

As specified in Section 4., Paragraph d., enclosed are updated Attachment II Part II and Part III Revenue and Expenditure Attachments. These attachments reflect any revenue or expenditure adjustments since the previous quarter.

As specified in Section 6., Paragraphs o.i and ii, also enclosed are the DE385L1 Contract Management Variance Report and the DE580L1 Analysis of Fund Equities Report. A written explanation is provided for any service level expenditure variance that deviates more than 25 percent from the planned service expenditure amount and exceeds three percent of the total planned expenditures for the corresponding level of service at the end of the contract year.

If you have any questions, please feel free to contact Susan Wagner at (850)344-0515.

Sincerely,

Karen A. Chapman, MD, MPH

Director

Okaloosa County Health Department

Enclosures

Cc: Demonica Connell, Office of Budget and Revenue Management



XX11168. VOLUMENTO 1010 1011 101 production of the contract of the contraction of th ST4 ... (CED#41 والأقتران والمنافرة 1. GENERAL REVENUE · STATE 015040 AIDS PATIENT CARE 100,000 0 100,000 a 100,000 0 015040 AIDS PREVENTION & SURVEILLANCE · GENERAL REVENUE 20,920 ٨ 20,920 20.920 CHD - TB COMMUNITY PROGRAM 59,363 a 59,363 n 59.363 DENTAL SPECIAL INITIATIVE PROJECTS 5,977 0 5,977 0 5,977 015040 015040 HEALTHY BEACHES MONITORING 14.388 0 14,388 n 14,388 015040 FAMILY PLANNING GENERAL REVENUE 54,671 0 54,671 a 54,671 015040 PRIMARY CARE PROGRAM 245,068 0 245,068 0 245,068 015040 SCHOOL HEALTH SERVICES · GENERAL REVENUE 177,240 o 177,240 n 177,240 015050 CHD GENERAL REVENUE NON-CATEGORICAL 1,512,178 0 1,512,178 1,512,178 0 GENERAL REVENUE TOTAL 2,189,805 0 2,189,805 0 2,189,805 2. NON GENERAL REVENUE - STATE 015010 TOBACCO STATE AND COMMUNITY INTERVENTIONS 150,688 150,688 0 150,688 0 NON GENERAL REVENUE TOTAL 150,688 150,688 Û 150,688 3. FEDERAL FUNDS · STATE 007000 WIC BREASTFEEDING PEER COUNSELING PROG 68,553 0 68,553 Ω 68,553 007000 COASTAL BEACH WATER QUALITY MONITORING 8,860 0 8,860 8.860 n 007000 COMPREHENSIVE COMMUNITY CARDIO - PHBG 35.000 0 35,000 0 35,000 FAMILY PLANNING TITLE X - GRANT 175.881 175.881 0 175,881 0 007000 007000 HURRICANE CRISIS COAG FOOD AND WATER 1.501 O 1.501 0 1,501 007000 IMMUNIZATION ACTION PLAN 0 43,423 43,423 43,423 0 007000 MCH SPECIAL PRICT UNPLANNED PREGNANCY 56 969 O 56.969 0 56,969 MCH BLOCK GRANT FLORIDA'S HEALTHY BABIES 16.342 0 16.342 007000 16.342 0 BASE COMMUNITY PREPAREDNESS CAPABILITY 123.835 0 123.835 007000 123,835 n 007000 BASE EMERGENCY OPERATIONS COORDINATON (ESF8) 47 989 47,989 47.989 n Ð 007000 BASE REGIONAL PREPAREDNESS CAPABILITY Ð 65,164 65.164 65.164 n 007000 WIC PROGRAM ADMINISTRATION 896.437 O 896.437 0 896,437 018006 AIDS DRUG ASSISTANCE PROGRAM ADMIN HQ 31.074 n 31.074 31.074 n FEDERAL FUNDS TOTAL 1,571,028 1,571,028 0 1,571,028 Ð 4. FEES ASSESSED BY STATE OR FEDERAL RULES - STATE 001020 CHD STATEWIDE ENVIRONMENTAL FEES 124,861 0 124,861 0 124.861 001092 CHD STATEWIDE ENVIRONMENTAL FEES 160,277 O 160,277 n 160.277 001206 ON SITE SEWAGE DISPOSAL PERMIT FEES 13,619 0 13,619 n 13.619 001206 SANITATION CERTIFICATES (FOOD INSPECTION) 3.094 0 3,094 0 3.094 001206 SEPTIC TANK RESEARCH SURCHARGE 2,008 0 2,008 o 2,008 001206 SEPTIC TANK VARIANCE FEES 50% 0 250 0 250 250 PUBLIC SWIMMING POOL PERMIT FEES-10% HQ TRANSFER 8.928 0 8.928 8,928 0 DRINKING WATER PROGRAM OPERATIONS 001206 63 O 63 0 63 TANNING FACILITIES 301 001206 301 0 301 0 ONSITE SEWAGE TRAINING CENTER 1.154 0 1,154 0 1,154 001206 MOBILE HOME & RV PARK FEES 1,335 0 1,335 O 1,335

315,890

0

315,890

FEES ASSESSED BY STATE OR FEDERAL RULES TOTAL

315.890

0

AND DESCRIPTION OF THE PARTY OF

YO MICHIE MORE PARES OF THE SERVICE STATES OF THE SERVICE STATES AND A SERVICE STATES.

etja 2008. Januar ogar skum stimjenimenskipinimenski kilkustim regulad.

	(\$\$855).	kari (1985) karingan Langgan karingan		કે પ્રાપ્ત કરી છે. કે પ્રાપ્ત કે ફેરિયા કરો	
WHEEL ST.	mpolipione		gajadanni.		
					5. OTHER CASH CONTRIBUTIONS - STATE:
0	0	0	0	0	o. Other orbit contributions sinte-
47,834	0	47,834	0	47,834	090001 DRAW DOWN FROM PUBLIC HEALTH UNIT
47,834	0	47,834	0	47,834	OTHER CASH CONTRIBUTION TOTAL
					6. MEDICAID - STATE/COUNTY:
193,781	0	193,781	193,781	0	001067 CHD CLINIC FEES
1,115,216	0	1,115,216	1,115,216	0	001148 CHD CLINIC FEES
1,308,997	0	1,308,997	1,308,997	0	MEDICAID TOTAL
					7. ALLOCABLE REVENUE - STATE:
2,164	0	2,164	0	2,164	018000 CHD CLINIC FEES
2,164	0	2,164	0	2,164	ALLOCABLE REVENUE TOTAL
					8. OTHER STATE CONTRIBUTIONS NOT IN CHD TRUST FUND - STATE
672,751	672,751	0	0	0	ADAP
32,892	32,892	0	0	0	PHARMACY DRUG PROGRAM
3,385,550	3,385,550	0	0	0	WIC PROGRAM
19,182	19,182	0	0	0	BUREAU OF PUBLIC HEALTH LABORATORIES
706,724	706,724	0	0	0	IMMUNIZATIONS
4,817,099	4,817,099	0	0	0	OTHER STATE CONTRIBUTIONS TOTAL
					9. DIRECT LOCAL CONTRIBUTIONS · BCC/TAX DISTRICT
601,661	0	601, 661	601,661	0	008005 CHD LOCAL REVENUE & EXPENDITURES
601,661	0	601,661	601,661	0	DIRECT COUNTY CONTRIBUTIONS TOTAL
					10. FEES AUTHORIZED BY COUNTY ORDINANCE OR RESOLUTION \cdot COU
1,413,804	0	1,413,804	1,413,804	0	001073 340B PRESCRIPTION DRUG SERVICE AGREEMENT
50,730	0	50,730	50,780	0	001073 CHD CLINIC FEES
54,132	0	54,132	54,132	0	001077 CHD CLINIC FEES
243,826	0	243,826	243,826	0	001094 CHD LOCAL ENVIRONMENTAL FEES
279,123	0	279,123	279,123	0	001110 VITAL STATISTICS CERTIFIED RECORDS
2,041,615	0	2,041,615	2,041,615	0	FEES AUTHORIZED BY COUNTY TOTAL
					11. OTHER CASH AND LOCAL CONTRIBUTIONS · COUNTY
648,133	0	648,133	648, 133	0	001029 340B PRESCRIPTION DRUG SERVICE AGREEMENT
67,600	0	67,600	67,600	0	001029 CHD CLINIC FEES
1,624	0	1,624	1,624	0	001090 CHD CLINIC FEES
2,000	0	2,000	2,000	0	005000 CHD LOCAL REVENUE & EXPENDITURES
255,959	0	255,959	255,959	0	007010 RYAN WHITE TITLE III - DIRECT TO CHD
76,898	0	76,898	76,898	0	007010 RYAN WHITE TITLE III · DIRECT TO CHD
2,500	0	2,500	2,500	0	010300 STATE UNDERGROUND PETROLEUM RESPONSE ACT
3,786	0	3,786	3,786	0	011001 HEALTHY START DATA MANAGEMENT
180,713	0	180,713	180,713	0	090002 DRAW DOWN FROM PUBLIC HEALTH UNIT
	0	1,239,213	1,239,213		

Afrity. Contractory. White

(อ)(พระพรรม) พระพุธประวัติยังมีเกิดสุดมารัสมัติ รู้ของสารัสมัติรูสมัติรูสมัติ

ઉપન હેરા, ઉભાવત ઉપન કે ઉભાવ સામાના માના કરાવા છે.

Sound of State of the South State of the Sta

	n Landin	(33) (45)	150 170 (11)		
	1. 1. 1. 1. 1. 1. 1. 1. 1. 1. 1. 1. 1. 1		Asimpadun Fili Guldun Fili	ું (ઇ) કું(૧૯ ડેઇફ્લુઇ સીંકાઉલ્લેક	4,111
12. ALLOCABLE REVENUE · COUNTY					
018000 CHD CLINIC FEES	Q	2,164	2,164	0	2,164
COUNTY ALLOCABLE REVENUE TOTAL	0	2,164	2,164	0	2,164
13. BUILDINGS - COUNTY					
ANNUAL RENTAL EQUIVALENT VALUE	0	0	0	440,412	440,412
JANITORIAL	0	0	0	76,000	76,000
UTILITIES	0	0	0	0	0
BUILDING MAINTENANCE	0	0	0	0	0
GROUNDS MAINTENANCE	0	0	0	0	0
INSURANCE	0	0	0	0	0
OTHER (Specify)	0	0	0	0	0
OTHER (Specify)	0	0	0	0	0
BUILDINGS TOTAL	0	0	0	516,412	516,412
14. OTHER COUNTY CONTRIBUTIONS NOT IN CHD	TRUST FUND · COUNTY				
EQUIPMENT / VEHICLE PURCHASES	0	0	0	0	0
VEHICLE INSURANCE	0	0	0	0	0
VEHICLE MAINTENANCE	. 0	0	0	0	0
OTHER COUNTY CONTRIBUTION (SPECIFY	0	0	0	0	0
OTHER COUNTY CONTRIBUTION (SPECIFY	Y) 0	0	0	0	0
OTHER COUNTY CONTRIBUTIONS TOTAL	0	0	0	0	0

4,277,409

5,193,650

9,471,059

GRAND TOTAL CHD PROGRAM

5,333,511

14,804,570

entrantistica (no establica de la companio del companio de la companio de la companio del companio de la companio del la companio de la compa

ા ત્યારા જેવાના કાર્યા કર્યા છે. આ તાલુક માના વર પ્રાથમિક કર્યા કર્યા છે. માના કાર્યા કર્યા કર્યા કર્યા છે. સ્ માના કર્યા કર્યા કર્યા કર્યા કર્યા છે. આ માના કરવા માના કરવા માના કરવા માના કર્યા કર્યા કર્યા કર્યા કર્યા કર્ય

Tanka kata di Kari malikan

	rang. Faso)				uut Maani ethib	idad Gagaraja		115 K *	ين وينولوناني	(t) mil
A. COMMUNICABLE DISEASE CONTROL:										
IMMUNIZATION (101)	8.87	4,150	5,523	58,153	67,828	67,828	58,154	109,787	142,176	251,963
SEXUALLY TRANS. DIS. (102)	5.46	1,615	2,448	145,427	169,623	169,623	145,426	92,161	537,938	630,099
HIV/AIDS PREVENTION (03A1)	1.62	0	1,814	29,714	34,658	34,658	29,714	128,744	0	128,744
HIV/AIDS SURVEILLANCE (03A2)	0.00	0	0	0	0	0	0	0	0	0
HIV/AIDS PATIENT CARE (03A3)	13.74	388	1,403	519,107	605,474	605,474	519,107	182,036	2,067,126	2,249,162
ADAP (03A4)	0.67	108	467	10,719	12,503	12,503	10,719	46,444	0	46,444
TUBERCULOSIS (104)	0.95	22	130	29,554	20,974	20,974	17,665	89,057	0	89,057
COMM. DIS. SURV. (106)	5.92	0	2,351	100,867	117,649	117,649	100,867	147,579	289,453	437,032
HEPATITIS (109)	0.01	0	0	118	138	138	117	511	0	511
PREPAREDNESS AND RESPONSE (116)	4.73	0	99	119,579	139,468	139,468	119,573	518,082	0	518,082
REFUGEE HEALTH (118)	0.00	0	0	0	0	0	0	0	0	0
VITAL RECORDS (180)	1.69	9,886	21,399	24,988	29,145	29,145	24,988	0	108,266	108,266
COMMUNICABLE DISEASE SUBTOTAL	38.66	15,669	35,634	1,038,220	1,197,460	1,197,460	1,026,220	1,314,401	3,144,959	4,459,360
B. PRIMARY CARE:										
CHRONIC DISEASE PREVENTION PRO (210)	1.15	955	159	20,157	23,511	23,511	20,158	87,387	0	87,337
WIC (21W1)	17.91	7,593	49,669	230,948	326,028	326,028	290,948	1,173,952	0	1,178,952
TOBACCO USE INTERVENTION (212)	2.75	0	606	45,714	53,320	53,320	45,715	198,069	0	198,069
WIC BREASTFEEDING PEER COUNSELING (21W2)	1.71	0	1,883	21,191	24,716	24,716	21,191	91,814	0	91,814
FAMILY PLANNING (223)	11.22	3,460	6,899	215,876	206,802	206,802	175,877	363,010	422,847	805,357
IMPROVED PREGNANCY OUTCOME (225)	0.00	0	0	0	0	0	0	0	0	0
HEALTHY START PRENATAL (227)	0.11	1,713	6,190	1,452	1,694	1,694	1,458	0	6,293	6,293
COMPREHENSIVE CHILD HEALTH (229)	0.00	0	0	0	o	0	0	0	0	0
HEALTHY START CHILD (231)	0.00	0	0	0	0	0	0	0	0	0
SCHOOL HEALTH (234)	3.32	0	277,071	55,173	64,953	64,353	55,174	239,053	0	239,053
COMPREHENSIVE ADULT HEALTH (237)	0.14	69	84	1,916	2,235	2,235	1,916	0	8,302	8,302
COMMUNITY HEALTH DEVELOPMENT (238)	4.71	0	821	96,511	112,568	112,568	96,512	258,605	159,554	418,159
DENTAL HEALTH (240)	12.90	4,166	7,880	255,100	297,543	297,543	255,101	129,399	975,888	1,105,287
PRIMARY CARE SUBTOTAL	55.92	17,956	351,262	944,038	1,112,770	1,112,770	964,045	2,561,239	1,572,884	4,188,623
C. ENVIRONMENTAL HEALTH:										
Water and Onsite Sewage Programs										
COSTAL BEACH MONITORING (347)	0.18	228	245	7,550	8,806	8,806	7,549	32.711	0	82,711
LIMITED USE PUBLIC WATER SYSTEMS (867)	0.23	12	47	4.147	4,886	4,836	4,147	1,515	16,451	17,966
PUBLIC WATER SYSTEM (358)	0.00	0	0	0	0	0	0	0	0	0
PRIVATE WATER SYSTEM (359)	0.08	0	34	1,529	1,783	1,783	1,528	0	6,623	6,623
Onsite sewage treatment & disposal (361)	4.52	933	1,840	78,292	91,318	91,318	78,291	158,882	180,337	339,219
Group Total	5.01	1,173	2,166	91,518	106,743	106,743	91,515	193,108	203,411	396,519
Pacility Programs										
TATTOO FACILITY SERVICES (344)	0.00	0	0	0	0	0	0	0	0	0
FOOD HYGIENE (348)	1.58	198	757	26,946	31,429	31,429	26,947	54,131	62,620	116,751

the constitute and experimental theory of the second and the constitution of the second secon										
			. Jestinies C	asay kolojund						
						allesse effe				
					14.63		(30%)			-814.461 °
	3(6)(4)	ននិរៈសំប្តូ	Marine .		· C. S. M. Ginti	acabaths.		्टें हैं संदुष्	Keep de la	
BODY PIERCING FACILITIES SERVICES (349)	0.00	0	0	0	0	Đ	0	0	0	0
GROUP CARE FACILITY (351)	0.45	57	119	8,139	9,493	9,493	8,139	O	35,264	35,264
MIGRANT LABOR CAMP (852)	0.02	2	4	445	518	518	445	0	1,926	1,926
HOUSING & PUB. BLDG. (353)	0.00	0	0	0	0	0	0	0	0	0
MOBILE HOME AND PARK (354)	0.98	112	373	16,200	18,895	18,895	16,201	59,851	10,340	70,191
POOLS/BATHING PLACES (360)	1.51	436	1,757	25,986	30,309	30,309	25,987	46,396	66,195	112,591
BIOMEDICAL WASTE SERVICES (864)	0.00	0	0	0	0	0	0	o	0	0
TANNING FACILITY SERVICES (369)	0.15	26	165	2,488	2,903	2,908	2,488	2,734	8,048	10,782
Group Total	4.69	831	3,175	80,204	93,547	93,547	80,207	163,112	184,393	347,505
Groundwater Contamination										
STORAGE TANK COMPLIANCE SERVICES (365)	0.00	0	0	0	0	0	0	0	0	0
SUPER ACT SERVICES (356)	0.11	0	15	2,204	2,570	2,570	2,204	0	9,548	9,548
Group Total	0.11	0	15	2,204	2,570	2,570	2,204	O	9,548	9,548
Community Hygiene										
COMMUNITY ENVIR. HEALTH (345)	0.00	0	o	0	0	0	0	0	0	0
INJURY PREVENTION (346)	0.00	0	0	0	7,354	7,354	12,610	0	27,318	27,818
LEAD MONITORING SERVICES (950)	0.00	0	0	0	0	0	0	0	0	0
PUBLIC SEWAGE (362)	0.01	0	0	230	268	268	231	0	997	997
SOLID WASTE DISPOSAL SERVICE (368)	0.00	0	0	0	0	0	0	0	0	€
SANITARY NUISANCE (366)	0.47	844	405	16,856	6,162	6,162	4,856	0	34,036	34,036
RABIES SURVEILLANCE (366)	0.16	8	47	10,832	1,970	1,970	1,832	0	16,604	16,604
ARBORVIRUS SURVEIL. (867)	0.00	0	0	0	0	0	0	0	0	0
RODENT/ARTHROPOD CONTROL (368)	0.00	0	0	0	0	O	0	0	0	0
WATER POLLUTION (370)	0.00	0	0	0	0	0	0	0	0	0

0.00

0.00

0.00

0.64

10.45

0.00

0.00

0.00

0.00

105.03

Ð

0

0

352

2,356

0

0

0

0

35,981

0

0

0

452

0

0

0

392,704

5,808

0

0

0

27,918

201,844

2,966

7,098

449

10,513

2,194,615

0

0

15,754

218,614

3,459

8,278

524

12,261

2,541,105

0

0

0

15,754

218,614

3,459

8,278

524

12,261

2,541,105

0

0

0

19,529

193,455

2,966

7,098

450

10,514

2,194,284

0

0

0

0

356,220

12,850

30,752

1,947

45,549

4,277,409

0

0

0

0

0

0

5,193,650

78,955

476,307

Q

0

0

78,955

832,527

12,850

30,752

1,947

45,549

9,471,059

INDOOR AIR (871)

Group Total

RADIOLOGICAL HEALTH (372)

ENVIRONMENTAL HEALTH SUBTOTAL

NON-OPERATIONAL COSTS SUBTOTAL

ENVIRONMENTAL HEALTH SURCHARGE (399)

D. NON-OPERATIONAL COSTS: NON-OPERATIONAL COSTS (599)

TOXIC SUBSTANCES (378)

MEDICAID BUYBACK (611)

TOTAL CONTRACT

		1 4 1 2 1 2 3 3 3 3 3 3 3 3 3 3 3 3 3 3 3 3 3 3								ariani Salas Olemba Jahan		
	I									il		14
Communicable Disease Section	Section											
Os: immunization	3.72	3.67	3.88	706	1,038	-13.06	2,579	1,381	86.78	\$53,744.36	\$58,153.00	2,5
CZ: Sexually Trans. Dis.	797	*	.15.38	332	24	05.61	9,	Z19	68.46	\$134,337.91	\$145,427.00	.7.63
O3:AIDS	13,11	16.03	.18.22	110	124	87.15	1,516	921	8.8	\$507,287.90	\$559,540.00	7.7
O4: Tuberculosis	1.15	0.5	21.05	46	•••	979	æ	#	60.00	534,126.65	529,554.00	15.47
Décomm. Dis. Surv.	8.56	5.92	4,58	0	•		ê	3	20.63	17.910,742	\$100,867.00	3.52
09: Nepatith	0.04	5.0	900	: \$	•	1	я	0		\$130.86	5118.00	<u>5</u>
16: Preparedness and Response	3.91	4.73	47.34	0	0		\$91	ĸ	266.67	\$117,394.71	\$119,573,00	3
18:Refugee Health	8,0	9.0		0	0		0	0		\$0.00	88.00	:
80: Vital Records	3 .	\$.	.5.92	1,809	2,347	-22.91	4,573	5,350	-14.52	\$22,784.01	\$24,988.00	28.82
Communicable		1	¥.	•	**	90	9	8	\$	15 CO 1986	Storeme	3
Primary Care Section												
10;Chronic Disease Prevention Pro	1,18	1.15	2.61	330	23	38.22	8	Q	25.73 57.73	\$21,152,07	\$20,157.00	Ž.
12: Tobacco Use	2.40	ξ.	-42.73	6	٥		50	2 5	53:15	\$39,727.6\$	545,714.00	-13.10
Intervention Z1:w/C	17.42	19.62	-11,21	2,030	1,898	48.43	בת,וו	12,888	\$9. *	\$239, 477, 92	\$252,139.00	-5.02
23Family Planning	12.39	11.22	10.43	632	865	3.82	3,509	1,725	108.67	5216,061.02	\$215,676.00	0.0 8
25-Improved Pregnancy Outcome	98	9.6		 O	۰		a	0	٠	89.98	8	
27:Healthy Start Prenatal	60.00	0,11	-18.18	368	82	14.07	4,995	1,548	222.78	\$1,254.87	\$1,422.00	-13.58
29: Comprehensive Ch&d Health	8	0.00		٥	o		0	0		80.08	S S	
31:Healthy Start Child	0.0	00.0		151	0		3,282	0		\$393.39	80.08	
34:School Health	2.98	क्ष.	-10.24	ó	0		999'18	69.268	17.89	K 445.73	555,173.00	ģ
37:Comprehensive	0.0	0.14	-35.71	**	¢	56.52	3.	**	157.14	\$1,915.65	\$1,916.00	40.02
36:Consecutity Nealth	4.15	4.	-11.89		٥		192	502	\$	587,644.73	596,511.00	4.17
ACCDENTAL HEALTH	12.62	12.90	-2.17	1,076	1,042	Ę	8,935	1,970	353.55	\$265,115.69	\$255,100.00	3.93
Hanay Care Todas	4	ă	7	\$	3	ă	đ.	23467	386	\$837,658.73	\$944,031.00	-0.66
Environmental Health Section	Section									·.		

1:Water is Onsile Seviage	5, 15	8	2.78	£	. 282	3.50	563	35	3.97	\$107,102.72	591,518.00	17.03
2:Facility Programs		4.53	. 	123	â	55.48	*	ž	-31,34	\$76,912.97	\$80,204.80	£.10
3:Groundwater Contamination Program	9.02	0.05 0.11	-54.55	9			0	•	100.00	\$133.03	:	-93.96
4: Community Hygiene	5	3	167.19	•	. 28	-73.26	25	113	22.12	524,388.93	27,918.00	-12.54
ntcommental Health tests organization	7 (C)	9 8	2.0						9 B		Southern Marcon	2 9



Okaloosa DE580 Analysis of Fund Equities Report

Note: This report is based upon Schedule C, FIRS and year-to-date FLAIR transactions as of 12/31/2019

Okaloosa CHD (643646) DE580 Analysis of Fund Equities Report for fiscal year 2019-2020 as of 12/31/2019 Actual Year-to-Date (through Dec)

	Linear Lane to marca fare	g,			Certified	
OCA	OCA Title	Beginning Cash	Revenues YTD	Expenditures YTD		Actual Cash YTD
State						
1E000	ON SITE SEWAGE DISPOSAL PERMIT FEES	158.40	7,037.20			27.60
10000	SANITATION CERTIFICATES (FOOD INSPECTION)	0.00	2,898.50	•		20.00
4B000	AIDS PATIENT CARE	0.00	50,000.00		0.00	9,945.23
4BAPS	AIDS PREVENTION & SURVEILLANCE - GENERAL REVENUE	0.00	10,460.00			3,877.28
7F000	CHD - TB COMMUNITY PROGRAM	2,443.58	29,682.00		2,443.52	1,260.65
9V000	STATE UNDERGROUND PETROLEUM RESPONSE ACT	0.00	2,790.00			1,864.37
ADA20	AIDS DRUG ASSISTANCE PROGRAM ADMIN HQ	0.00	19,750.97	23,089.44		(3,338.47)
ADA21	AIDS DRUG ASSISTANCE PROGRAM ADMIN HQ	0.00	0.00			0.00
B9000	SEPTIC TANK RESEARCH SURCHARGE	30.00	1,220.00	1,245.00	0.00	5.00
BPC17	WIC BREASTFEEDING PEER COUNSELING PROG	(1,370.92)	1,370.92	0.00	0.00	0.00
BPC18	WIC BREASTFEEDING PEER COUNSELING PROG	0.00	9,657.64	9,137.64	1,151.12	(631.12)
BPC19	WIC BREASTFEEDING PEER COUNSELING PROG	0.00	44.63		0.00	25.75
BY000	SEPTIC TANK VARIANCE FEES 50%	(746.00)	0.00			(746.00)
CBM19	COASTAL BEACH WATER QUALITY MONITORING	(871.76)	2,450.79			(837.01)
CBM20	COASTAL BEACH WATER QUALITY MONITORING	0.00	0.00			(7.50)
CIP18	COMPREHENSIVE COMMUNITY CARDIO - PHBG	0.00	8,750.00			0.00
CIP19	COMPREHENSIVE COMMUNITY CARDIO - PHBG	0.00	0.00	5,496.48	0.00	(5,496.48)
DNSPJ	DENTAL SPECIAL INITIATIVE PROJECTS	0.00	2,988.00	1,297.00	0.00	1,691.00
EHHBM	HEALTHY BEACHES MONITORING	0.00	7,194.00	6,429.05	0.00	764.95
ENVFE	CHD STATEWIDE ENVIRONMENTAL FEES	13,168.63	137,149.29	136,312.02		837.27
FMP20	FAMILY PLANNING TITLE X - GRANT	0.00	100,789.24	132,396.26	0.00	•
FMPGR	FAMILY PLANNING GENERAL REVENUE	0.00	27,336.00	20,134.26	0.00	7,201.74
HUFW9	HURRICANE CRISIS COAG FOOD AND WATER	0.00	1,501.13	1,501.13	0.00	0.00
IMM18	IMMUNIZATION ACTION PLAN	(205.11)	0.00	0.00	0.00	(205.11)
IMM20	IMMUNIZATION ACTION PLAN	0.00	14,138.44	18,700.22	0.00	(4,561.78)
K3000	PUBLIC SWIMMING POOL PERMIT FEES-10% HQ TRANSFER	7,550.00	1,405.00	8,955.00	0.00	0.00

page: 1 of 3

M5000	DRINKING WATER PROGRAM OPERATIONS	0.00	150.50	150.50	0.00	0.00
MC238	MCH SPECIAL PRJCT UNPLANNED PREGNANCY	0.00	16,782.00	16,782.00	0.00	0.00
MC239	MCH SPECIAL PRJCT UNPLANNED PREGNANCY	0.00	14,453.48	14,453.48	0.00	0.00
NCGRV	CHD GENERAL REVENUE NON-CATEGORICAL	28,243.18	756,088.00	751,786.06	28,243.18	4,301.94
PCG00	PRIMARY CARE PROGRAM	0.00	122,534.00	113,752.33	0.00	8,781.67
PHCP0	BASE COMMUNITY PREPAREDNESS CAPABILITY	0.00	51,920.64	54,766.74	0.00	(2,846.10)
PHCP9	BASE COMMUNITY PREPAREDNESS CAPABILITY	(7,873.06)	10,649.01	603.14	2,172.81	0.00
PHEI0	BASE EMERGENCY OPERATIONS COORDINATON (ESF8)	0.00	21,072.43	21,754.23	0.00	(681.80)
PHEI9	BASE PUB HLTH SURVEILLANCE & EPI INVESTIGATION	(1,869.30)	4,168.13	221.34	2,077.49	0.00
PHRP0	BASE REGIONAL PREPAREDNESS CAPABILITY	0.00	20,386.29	20,802.60	0.00	(416.31)
R9000	TANNING FACILITIES	0.00	286.00	286.00	0.00	0.00
RSIRB	PUBLIC HLTH RESEARCH - IRB PROGRAM	2,094.00	0.00	0.00	0.00	2,094.00
SCHGR	SCHOOL HEALTH SERVICES - GENERAL REVENUE	9,123.60	88,620.00	68,763.99	6,585.71	22,393.90
SEWTN	ONSITE SEWAGE TRAINING CENTER	5.00	395.00	400.00	0.00	0.00
TCI19	TOBACCO STATE AND COMMUNITY INTERVENTIONS	5,395.61	0.00	146.27	5,349.98	(100.64)
TCI20	TOBACCO STATE AND COMMUNITY INTERVENTIONS	0.00	75,344.00	59,720.68	0.00	15,623.32
UQ000	MOBILE HOME & RV PARK FEES	0.00	1,291.60	1,291.60	0.00	0.00
WIC19	WIC PROGRAM ADMINISTRATION	(32,850.64)	257,935.69	225,085.05	0.00	0.00
WIC20	WIC PROGRAM ADMINISTRATION	0.00	128,462.15	160,592.74	0.00	(32,130.59)
	State Total	22,425.21	2,009,152.67	1,972,888.93	61,579.21	(2,890.26)
Local						n and Authorities An
340BP	340B PRESCRIPTION DRUG SERVICE AGREEMENT	0.00	984,368.66	818,289.00	0.00	166,079.66
CLFEE	CHD CLINIC FEES	455,212.03	759,933.66	714,117.10	83,166.46	417,862.13
ENVLF	CHD LOCAL ENVIRONMENTAL FEES	342,493.63	110,654.00	76,558.67	4,785.70	371,803.26
HSCNT	CHD HEALTHY START COALITION CONTRACT	0.00	0.00	112.45	0.00	(112.45)
HSDMT	HEALTHY START DATA MANAGEMENT	0.00	863.85	1,354.62	0.00	(490.77)
JV000	VITAL STATISTICS CERTIFIED RECORDS	145,017.67	132,305.50	182,342.98	44,664.40	50,315.79
LOGOV	CHD LOCAL REVENUE & EXPENDITURES	(31,458.70)	251,172.96	302,359.02	18,679.71	(101,324.47)
RWT20	RYAN WHITE TITLE III - DIRECT TO CHD	(47,805.59)	184,946.39	159,846.62		(25,107.77)
RWT21	RYAN WHITE TITLE III - DIRECT TO CHD	0.00	0.00	0.00	0.00	0.00
SALGS	CHD SALE OF SERVICES IN OR OUTSIDE OF STATE GOVT	0.00	0.00	(140.00)	0.00	
TFAH9	TRUST FOR AMERICAS HEALTH AGREEEMENT	5,000.00	0.00	0.00	0.00	
TSDRN	TROPICAL STORM DORIAN	0.00	0.00	198.00	0.00	(198.00)
TSIRM	HURRICANE IRMA EXECUTIVE ORDER 17-235	17.00	0.00	0.00	0.00	17.00
	Local Total	969 A76 NA	2,424,245.02	2,255,038.46	153,698,22	883,984.38

Grand Total

890,901.25 4,433,397.69 4,227,927.39 215,277.43 881,094.12

CONTRACT, LEASE, AGREEMENT CONTROL FORM

Date:

11/7/18

Contract/Lease Control #: C97-0025-HD

Procurement#:

<u>N/A</u>

Contract/Lease Type:

CONTRACT

Award To/Lessee:

FLORIDA DEPARTMENT OF HEALTH

Owner/Lessor:

OKALOOSA COUNTY

Effective Date:

10/01/2018

Expiration Date:

09/30/19

Description of

Contract/Lease:

OPERATION OF THE HEALTH DEPARTMENT

Department:

HD

Department Monitor:

K. CHAPMAN

Monitor's Telephone #:

850-833-9240

Monitor's FAX # or E-mail: KCHAPMAN@MYOKALOOSA.COM

Closed:

Cc:

Finance Department Contracts & Grants Office

PROCUREMENT/CONTRACT/LEASE INTERNAL COORDINATION SHEET

Procurement/Contract/Lease Number: C97-0075-HD Tracking Number: 3551-19							
Procurement/Contractor/Lessee Name: State of Pluvida Grant Funded: YES_NOV							
Purpose: CMN aut							
Date/Term: 9-30-20							
Amount: 601,661.00 2. GREATER THAN \$50,000							
Department:3\$50,000 OR LESS							
Dept. Monitor Name: Halstad							
Purchasing Review							
Procurement or Contract/Lease requirements are met:							
Purchasing Director or designee Jeff Hyde, DeRita Mason, Jesica Darr							
2CFR Compliance Review (if required)							
Approved as written: Mo fedual fulls Grant Name:							
Grants Coordinator Danielle Garcia							
Risk Management Review							
Approved as written: See enail attach of 3/9							
Risk Manager or designee							
County Attorney Review							
Approved as written: 80 enail attachd Date: 9-6-15							
County Attorney Gregory T. Stewart, Lynn Hoshihara, Kerry Parsons or Designee							
Following Okaloosa County approval:							
Clerk Finance Document has been received:							
Finance Manager or designee Date:							

DeRita Mason

From: Parsons, Kerry < KParsons@ngn-tally.com>

Sent: Thursday, September 5, 2019 4:48 PM

To: DeRita Mason

Cc: Karen Donaldson; Lynn Hoshihara

Subject: RE: State of Florida/Health Department Contract

This is approved for legal purposes.

Kerry A. Parsons, Esq.

Nabors Giblin & Nickerson

1500 Mahan Dr. Ste. 200 Tallahassee, FL 32308 T. (850) 224-4070 Kparsons@ngn-tally.com

repart tany.com

The information contained in this e-mail message is intended for the personal and confidential use of the recipient(s) named above. This message and its attachments may be an attorney-client communication and, as such, is privileged and confidential. If the reader of this message is not the intended recipient or an agent responsible for delivering it to the intended recipient, you are hereby notified that you have received this document in error and that any review, dissemination, distribution, or copying of this message is strictly prohibited. If you have received this communication in error, please notify us immediately by telephone or e-mail and delete the original message. Thank you!

From: DeRita Mason <dmason@myokaloosa.com>

Sent: Friday, August 30, 2019 5:11 PM

To: Parsons, Kerry <KParsons@ngn-tally.com>; Lynn Hoshihara <lhoshihara@myokaloosa.com>

Cc: Karen Donaldson kdonaldson@myokaloosa.com Subject: State of Florida/Health Department Contract

Please review and approve.

Thank you,

DeRita



DeRita Mason Contracts and Lease Coordinator Okaloosa County Purchasing Department 5479A Old Bethel Road Crestview, Florida 32536 (850) 689-5960 dmason@myokaloosa.com

DeRita Mason

From:

Karen Donaldson

Sent:

Saturday, August 31, 2019 3:38 PM

To:

DeRita Mason

Subject:

RE: State of Florida/Health Department Contract

DeRita

This is approved by risk management; there is no insurance component in this contract.

Thank you

Karen Donaldson

Karen Donaldson
Public Records and Contracts Specialist
Okaloosa County Risk Management
5479-B Old Bethel Rd.
Crestview, Fl. 32536
850.683.6207
KDonaldson@myokaloosa.com



Please note: Due to Florida's very broad public records laws, most written communications to or from county employees regarding county business are public records, available to the public and media upon request. Therefore, this written e-mail communication, including your e-mail address, may be subject to public disclosure.

From: DeRita Mason <dmason@myokaloosa.com>

Sent: Friday, August 30, 2019 4:11 PM

To: 'Parsons, Kerry' < KParsons@ngn-tally.com>; Lynn Hoshihara < lhoshihara@myokaloosa.com>

Cc: Karen Donaldson kdonaldson@myokaloosa.com Subject: State of Florida/Health Department Contract

Please review and approve.

Thank you,

DeRita

CONTRACT BETWEEN OKALOOSA COUNTY BOARD OF COUNTY COMMISSIONERS AND

STATE OF FLORIDA DEPARTMENT OF HEALTH FOR OPERATION OF THE OKALOOSA COUNTY HEALTH DEPARTMENT CONTRACT YEAR 2019-2020

This contract is made and entered into between the State of Florida, Department of Health ("State") and the Okaloosa County Board of County Commissioners ("County"), through their undersigned authorities, effective October 1, 2019.

RECITALS

- A. Pursuant to Chapter 154, Florida Statutes, the intent of the legislature is to "promote, protect, maintain, and improve the health and safety of all citizens and visitors of this state through a system of coordinated county health department services."
- B. County Health Departments were created throughout Florida to satisfy this legislative intent through "promotion of the public's health, the control and eradication of preventable diseases, and the provision of primary health care for special populations."
- C. Okaloosa County Health Department ("CHD") is one of the created County Health Departments.
- D. It is necessary for the parties hereto to enter into this contract in order to ensure coordination between the State and the County in the operation of the CHD.

NOW THEREFORE, in consideration of the mutual promises set forth herein, the sufficiency of which are hereby acknowledged, the parties hereto agree as follows:

- 1. <u>RECITALS</u>. The parties mutually agree that the foregoing recitals are true and correct and incorporated herein by reference.
- 2. <u>TERM</u>. The parties mutually agree that this contract shall be effective from October 1, 2019, through September 30, 2020, or until a written contract replacing this contract is entered into between the parties, whichever is later, unless this contract is otherwise terminated pursuant to the termination provisions set forth in paragraph 8. below.
- 3. <u>SERVICES MAINTAINED BY THE CHD</u>. The parties mutually agree that the CHD shall provide those services as set forth on Part III of Attachment II hereof, in order to maintain the following three levels of service pursuant to section 154.01(2), Florida Statutes, as defined below:
- a. "Environmental health services" are those services which are organized and operated to protect the health of the general public by monitoring and regulating activities in the environment which may contribute to the occurrence or transmission of disease.

Environmental health services shall be supported by available federal, state and local funds and shall include those services mandated on a state or federal level. Examples of environmental health services include, but are not limited to, food hygiene, safe drinking water supply, sewage and solid waste disposal, swimming pools, group care facilities, migrant labor camps, toxic material control, radiological health, and occupational health.

- b. "Communicable disease control services" are those services which protect the health of the general public through the detection, control, and eradication of diseases which are transmitted primarily by human beings. Communicable disease services shall be supported by available federal, state, and local funds and shall include those services mandated on a state or federal level. Such services include, but are not limited to, epidemiology, sexually transmissible disease detection and control, HIV/AIDS, immunization, tuberculosis control and maintenance of vital statistics.
- c. "Primary care services" are acute care and preventive services that are made available to well and sick persons who are unable to obtain such services due to lack of income or other barriers beyond their control. These services are provided to benefit individuals, improve the collective health of the public, and prevent and control the spread of disease. Primary health care services are provided at home, in group settings, or in clinics. These services shall be supported by available federal, state, and local funds and shall include services mandated on a state or federal level. Examples of primary health care services include, but are not limited to: first contact acute care services; chronic disease detection and treatment; maternal and child health services; family planning; nutrition; school health; supplemental food assistance for women, infants, and children; home health; and dental services.
- 4. <u>FUNDING</u>. The parties further agree that funding for the CHD will be handled as follows:
- a. The funding to be provided by the parties and any other sources is set forth in Part II of Attachment II hereof. This funding will be used as shown in Part I of Attachment II.
 - i. The State's appropriated responsibility (direct contribution excluding any state fees, Medicaid contributions or any other funds not listed on the Schedule C) as provided in Attachment II, Part II is an amount not to exceed \$ 3,750,361 (State General Revenue, State Funds, Other State Funds and Federal Funds listed on the Schedule C). The State's obligation to pay under this contract is contingent upon an annual appropriation by the Legislature.
 - ii. The County's appropriated responsibility (direct contribution excluding any fees, other cash or local contributions) as provided in Attachment II, Part II is an amount not to exceed \$601,661 (amount listed under the "Board of County Commissioners Annual Appropriations section of the revenue attachment).
- b. Overall expenditures will not exceed available funding or budget authority, whichever is less, (either current year or from surplus trust funds) in any service category. Unless requested otherwise, any surplus at the end of the term of this contract in the County Health

Department Trust Fund that is attributed to the CHD shall be carried forward to the next contract period.

- c. Either party may establish service fees as allowed by law to fund activities of the CHD. Where applicable, such fees shall be automatically adjusted to at least the Medicaid fee schedule.
- d. Either party may increase or decrease funding of this contract during the term hereof by notifying the other party in writing of the amount and purpose for the change in funding. If the State initiates the increase/decrease, the CHD will revise the Attachment II and send a copy of the revised pages to the County and the Department of Health, Office of Budget and Revenue Management. If the County initiates the increase/decrease, the County shall notify the CHD. The CHD will then revise the Attachment II and send a copy of the revised pages to the Department of Health, Office of Budget and Revenue Management.
 - e. The name and address of the official payee to whom payments shall be made is:

County Health Department Trust Fund Okaloosa County 221 Hospital Dr. NE Fort Walton Beach, FL 32548

- 5. <u>CHD DIRECTOR/ADMINISTRATOR</u>. Both parties agree the director/administrator of the CHD shall be a State employee or under contract with the State and will be under the day-to-day direction of the Deputy Secretary for County Health Systems. The director/administrator shall be selected by the State with the concurrence of the County. The director/administrator of the CHD shall ensure that non-categorical sources of funding are used to fulfill public health priorities in the community and the Long Range Program Plan.
- 6. <u>ADMINISTRATIVE POLICIES AND PROCEDURES</u>. The parties hereto agree that the following standards should apply in the operation of the CHD:
- a. The CHD and its personnel shall follow all State policies and procedures, except to the extent permitted for the use of County purchasing procedures as set forth in subparagraph b., below. All CHD employees shall be State or State-contract personnel subject to State personnel rules and procedures. Employees will report time in the Health Management System compatible format by program component as specified by the State.
- b. The CHD shall comply with all applicable provisions of federal and state laws and regulations relating to its operation with the exception that the use of County purchasing procedures shall be allowed when it will result in a better price or service and no statewide Department of Health purchasing contract has been implemented for those goods or services. In such cases, the CHD director/administrator must sign a justification therefore, and all County purchasing procedures must be followed in their entirety, and such compliance shall be documented. Such justification and compliance documentation shall be maintained by the CHD in accordance with the terms of this contract. State procedures must be followed for all leases on facilities not enumerated in Attachment IV.

- c. The CHD shall maintain books, records and documents in accordance with the Generally Accepted Accounting Principles (GAAP), as promulgated by the Governmental Accounting Standards Board (GASB), and the requirements of federal or state law. These records shall be maintained as required by the Department of Health Policies and Procedures for Records Management and shall be open for inspection at any time by the parties and the public, except for those records that are not otherwise subject to disclosure as provided by law which are subject to the confidentiality provisions of paragraphs 6.i. and 6.k., below. Books, records and documents must be adequate to allow the CHD to comply with the following reporting requirements:
 - i. The revenue and expenditure requirements in the Florida Accounting Information Resource (FLAIR) System;
 - ii. The client registration and services reporting requirements of the minimum data set as specified in the most current version of the Client Information System/Health Management Component Pamphlet;
 - iii. Financial procedures specified in the Department of Health's Accounting Procedures Manuals, Accounting memoranda, and Comptroller's memoranda;
 - iv. The CHD is responsible for assuring that all contracts with service providers include provisions that all subcontracted services be reported to the CHD in a manner consistent with the client registration and service reporting requirements of the minimum data set as specified in the Client Information System/Health Management Component Pamphlet.
- d. All funds for the CHD shall be deposited in the County Health Department Trust Fund maintained by the state treasurer. These funds shall be accounted for separately from funds deposited for other CHDs and shall be used only for public health purposes in Okaloosa County.
- e. That any surplus/deficit funds, including fees or accrued interest, remaining in the County Health Department Trust Fund account at the end of the contract year shall be credited/debited to the State or County, as appropriate, based on the funds contributed by each and the expenditures incurred by each. Expenditures will be charged to the program accounts by State and County based on the ratio of planned expenditures in this contract and funding from all sources is credited to the program accounts by State and County. The equity share of any surplus/deficit funds accruing to the State and County is determined each month and at contract year-end. Surplus funds may be applied toward the funding requirements of each participating governmental entity in the following year. However, in each such case, all surplus funds, including fees and accrued interest, shall remain in the trust fund until accounted for in a manner which clearly illustrates the amount which has been credited to each participating governmental entity. The planned use of surplus funds shall be reflected in Attachment II, Part I of this contract, with special capital projects explained in Attachment V.

- f. There shall be no transfer of funds between the three levels of services without a contract amendment unless the CHD director/administrator determines that an emergency exists wherein a time delay would endanger the public's health and the Deputy Secretary for County Health Systems has approved the transfer. The Deputy Secretary for County Health Systems shall forward written evidence of this approval to the CHD within 30 days after an emergency transfer.
- g. The CHD may execute subcontracts for services necessary to enable the CHD to carry out the programs specified in this contract. Any such subcontract shall include all aforementioned audit and record keeping requirements.
- h. At the request of either party, an audit may be conducted by an independent CPA on the financial records of the CHD and the results made available to the parties within 180 days after the close of the CHD fiscal year. This audit will follow requirements contained in OMB Circular A-133 and may be in conjunction with audits performed by County government. If audit exceptions are found, then the director/administrator of the CHD will prepare a corrective action plan and a copy of that plan and monthly status reports will be furnished to the contract managers for the parties.
- i. The CHD shall not use or disclose any information concerning a recipient of services except as allowed by federal or state law or policy.
- j. The CHD shall retain all client records, financial records, supporting documents, statistical records, and any other documents (including electronic storage media) pertinent to this contract for a period of five (5) years after termination of this contract. If an audit has been initiated and audit findings have not been resolved at the end of five (5) years, the records shall be retained until resolution of the audit findings.
- k. The CHD shall maintain confidentiality of all data, files, and records that are confidential under the law or are otherwise exempted from disclosure as a public record under Florida law. The CHD shall implement procedures to ensure the protection and confidentiality of all such records and shall comply with sections 384.29, 381.004, 392.65 and 456.057, Florida Statutes, and all other state and federal laws regarding confidentiality. All confidentiality procedures implemented by the CHD shall be consistent with the Department of Health Information Security Policies, Protocols, and Procedures. The CHD shall further adhere to any amendments to the State's security requirements and shall comply with any applicable professional standards of practice with respect to client confidentiality.
- I. The CHD shall abide by all State policies and procedures, which by this reference are incorporated herein as standards to be followed by the CHD, except as otherwise permitted for some purchases using County procedures pursuant to paragraph 6.b.
- m. The CHD shall establish a system through which applicants for services and current clients may present grievances over denial, modification or termination of services. The CHD will advise applicants of the right to appeal a denial or exclusion from services, of failure to

take account of a client's choice of service, and of his/her right to a fair hearing to the final governing authority of the agency. Specific references to existing laws, rules or program manuals are included in Attachment I of this contract.

- n. The CHD shall comply with the provisions contained in the Civil Rights Certificate, hereby incorporated into this contract as Attachment III.
- o. The CHD shall submit quarterly reports to the County that shall include at least the following:
 - The DE385L1 Contract Management Variance Report and the DE580L1 Analysis of Fund Equities Report;
 - ii. A written explanation to the County of service variances reflected in the year end DE385L1 report if the variance exceeds or falls below 25 percent of the planned expenditure amount for the contract year. However, if the amount of the service specific variance between actual and planned expenditures does not exceed three percent of the total planned expenditures for the level of service in which the type of service is included, a variance explanation is not required. A copy of the written explanation shall be sent to the Department of Health, Office of Budget and Revenue Management.
- p. The dates for the submission of quarterly reports to the County shall be as follows unless the generation and distribution of reports is delayed due to circumstances beyond the CHD's control:
 - i. March 1, 2020 for the report period October 1, 2019 through December 31, 2019;
 - ii. June 1, 2020 for the report period October 1, 2019 through March 31, 2020;
 - iii. September 1, 2020 for the report period October 1, 2019 through June 30, 2020; and
 - iv. December 1, 2020 for the report period October 1, 2019 through September 30, 2020.

7. <u>FACILITIES AND EQUIPMENT</u>. The parties mutually agree that:

- a. CHD facilities shall be provided as specified in Attachment IV to this contract and the County shall own the facilities used by the CHD unless otherwise provided in Attachment IV.
- b. The County shall ensure adequate fire and casualty insurance coverage for County-owned CHD offices and buildings and for all furnishings and equipment in CHD offices through either a self-insurance program or insurance purchased by the County.

c. All vehicles will be transferred to the ownership of the County and registered as County vehicles. The County shall ensure insurance coverage for these vehicles is available through either a self-insurance program or insurance purchased by the County. All vehicles will be used solely for CHD operations. Vehicles purchased through the County Health Department Trust Fund shall be sold at fair market value when they are no longer needed by the CHD and the proceeds returned to the County Health Department Trust Fund.

8. TERMINATION.

- a. <u>Termination at Will</u>. This contract may be terminated by either party without cause upon no less than one-hundred eighty (180) calendar days notice in writing to the other party unless a lesser time is mutually agreed upon in writing by both parties. Said notice shall be delivered by certified mail, return receipt requested, or in person to the other party's contract manager with proof of delivery.
- b. <u>Termination Because of Lack of Funds</u>. In the event funds to finance this contract become unavailable, either party may terminate this contract upon no less than twenty-four (24) hours notice. Said notice shall be delivered by certified mail, return receipt requested, or in person to the other party's contract manager with proof of delivery.
- c. <u>Termination for Breach</u>. This contract may be terminated by one party, upon no less than thirty (30) days notice, because of the other party's failure to perform an obligation hereunder. Said notice shall be delivered by certified mail, return receipt requested, or in person to the other party's contract manager with proof of delivery. Waiver of breach of any provisions of this contract shall not be deemed to be a waiver of any other breach and shall not be construed to be a modification of the terms of this contract.

9. MISCELLANEOUS. The parties further agree:

- a. <u>Availability of Funds</u>. If this contract, any renewal hereof, or any term, performance or payment hereunder, extends beyond the fiscal year beginning July 1, 2020, it is agreed that the performance and payment under this contract are contingent upon an annual appropriation by the Legislature, in accordance with section 287.0582, Florida Statutes.
- b. <u>Contract Managers</u>. The name and address of the contract managers for the parties under this contract are as follows:

For the State:	For the County:
Laura Green	Gary Stanford
Name	Name
Business Manager	Finance Director
Title	Title
221 Hospital Dr. NE	101 E James Lee Blvd
Fort Walton Beach, FL 32548	Crestview, FL 32536
Address	Address

850) 344-0518	
Telephone	

BOARD OF COUNTY COMMISSIONERS

(850) 689-5639 Telephone

STATE OF FLORIDA

If different contract managers are designated after execution of this contract, the name, address and telephone number of the new representative shall be furnished in writing to the other parties and attached to originals of this contract.

The captions and headings contained in this contract are for the convenience of the parties only and do not in any way modify, amplify, or give additional notice of the provisions hereof.

In WITNESS THEREOF, the parties hereto have caused this eight page contract, with its attachments as referenced, including Attachment I (two pages), Attachment II (six pages), Attachment III (one page), Attachment IV (one page), and Attachment V (one page), to be executed by their undersigned officials as duly authorized effective the 1st day of October. 2019.

FOR OKALO	DOSA_COUNTY		DEPART	MENT OF	HEALTH	
SIGNED BY	: Sheet 11. W	La, re	SIGNED	ву:	3	<u></u>
NAME:	Charles K. Windes,	Jr.	NAME: S	Scott A. Ri	vkees, MD	
TITLE:	Chairman 💰	Commercial	TITLE: §	State Şurge	eon General	
DATE:	SEP 1 7 2019	SEAL	DATE:	विवा)O	
		10 3 1 CO 8 10 10 10 10 10 10 10 10 10 10 10 10 10			1	
ATTESTED				_		
SIGNED BY	: Day J. Sty.		SIGNED	BY: Can	D.Ou	- M
	Gary Stanford	CONTROL OF THE PARTY OF THE PAR			Chapman,	1
TITLE:	Finance Director		! 'TITLE: _	CHD Dire	ector	<u> </u>
DATE:	SEP 1 7 2019		DATE:	9/2	3/101	

OKALOOSA COUNTY HEALTH DEPARTMENT

PROGRAM SPECIFIC REPORTING REQUIREMENTS AND PROGRAMS REQUIRING COMPLIANCE WITH THE PROVISIONS OF SPECIFIC MANUALS

Some health services must comply with specific program and reporting requirements in addition to the Personal Health Coding Pamphlet (DHP 50-20), Environmental Health Coding Pamphlet (DHP 50-21) and FLAIR requirements because of federal or state law, regulation or rule. If a county health department is funded to provide one of these services, it must comply with the special reporting requirements for that service. The services and the reporting requirements are listed below:

	<u>Service</u>	Requirement
1.	Sexually Transmitted Disease Program	Requirements as specified in F.A.C. 64D-3, F.S. 381 and F.S. 384.
2.	Dental Health	Periodic financial and programmatic reports as specified by the program office.
3.	Special Supplemental Nutrition Program for Women, Infants and Children (including the WIC Breastfeeding Peer Counseling Program)	Service documentation and monthly financial reports as specified in DHM 150-24* and all federal, state and county requirements detailed in program manuals and published procedures.
4.	Healthy Start/ Improved Pregnancy Outcome	Requirements as specified in the 2007 Healthy Start Standards and Guidelines and as specified by the Healthy Start Coalitions in contract with each county health department.
5.	Family Planning	Requirements as specified in Public Law 91-572, 42 U.S.C. 300, et seq., 42 CFR part 59, subpart A, 45 CFR parts 74 & 92, 2 CFR 215 (OMB Circular A-110) OMB Circular A-102, F.S. 381.0051, F.A.C. 64F-7, F.A.C. 64F-16, and F.A.C. 64F-19. Requirements and Guidance as specified in the Program Requirements for Title X Funded Family Planning Projects (Title X Requirements)(2014) and the Providing Quality Family Planning Services (QFP): Recommendations of CDC and the U.S. Office of Population Affairs published on the Office of Population Affairs website. Programmatic annual reports as specified by the program office as specified in the annual programmatic Scope of Work for Family Planning and Maternal Child Health Services, including the Family Planning Annual Report (FPAR), and other minimum guidelines as specified by the Policy Web Technical Assistance Guidelines.
6.	Immunization	Periodic reports as specified by the department pertaining to immunization levels in kindergarten and/or seventh grade pursuant to instructions contained in the Immunization Guidelines-Florida Schools, Childcare Facilities and Family Daycare Homes (DH Form 150-615) and Rule 64D-3.046, F.A.C. In addition, periodic reports as specified by the department pertaining to the surveillance/investigation of reportable vaccine-preventable diseases, adverse events, vaccine accountability, and assessment of immunization

		levels as documented in Florida SHOTS and supported by CHD Guidebook policies and technical assistance guidance.
7.	Environmental Health	Requirements as specified in Environmental Health Programs Manual 150-4* and DHP 50-21*
8.	HIV/AIDS Program	Requirements as specified in F.S. 384.25 and F.A.C. 64D-3.030 and 64D-3.031. Case reporting should be on Adult HIV/AIDS Confidential Case Report CDC Form DH2139 and Pediatric HIV/AIDS Confidential Case Report CDC Form DH2140.
		Requirements as specified in F.A.C. 64D-2 and 64D-3, F.S. 381 and F.S. 384. Socio-demographic and risk data on persons tested for HIV in CHD clinics should be reported on Lab Request DH Form 1628 in accordance with the Forms Instruction Guide. Requirements for the HIV/AIDS Patient Care programs are found in the Patient Care Contract Administrative Guidelines.
9.	School Health Services	Requirements as specified in the Florida School Health Administrative Guidelines (May 2012). Requirements as specified in F.S. 381.0056, F.S. 381.0057, F.S. 402.3026 and F.A.C. 64F-6.
10.	Tuberculosis	Tuberculosis Program Requirements as specified in F.A.C. 64D-3 and F.S. 392.
11.	General Communicable Disease Control	Carry out surveillance for reportable communicable and other acute diseases, detect outbreaks, respond to individual cases of reportable diseases, investigate outbreaks, and carry out communication and quality assurance functions, as specified in F.A.C. 64D-3, F.S. 381, F.S. 384 and the CHD Epidemiology Guide to Surveillance and Investigations.
12.	Refugee Health Program	Programmatic and financial requirements as specified by the program office.

^{*}or the subsequent replacement if adopted during the contract period.

OKALOOSA COUNTY HEALTH DEPARTMENT

PART I. PLANNED USE OF COUNTY HEALTH DEPARTMENT TRUST FUND BALANCES

		Estimated State Share of CHD Trust Fund Balance	Estimated County Share of CHD Trust Fund Balance	Total	
1.	CHD Trust Fund Ending Balance 09/30/19	2242	5	868476	890901
2.	Drawdown for Contract Year October 1, 2019 to September 30, 2020	-2242	5	-55865	-78290
3.	Special Capital Project use for Contract Year October 1, 2019 to September 30, 2020		0	0	0
4.	Balance Reserved for Contingency Fund October 1, 2019 to September 30, 2020		0	812611	812611

Special Capital Projects are new construction or renovation projects and new furniture or equipment associated with these projects, and mobile health vans.

OKALOOSA COUNTY HEALTH DEPARTMENT

Part II, Sources of Contributions to County Health Department October 1, 2019 to September 20, 2020

		State CHD Trust Fund (cash)	County CHD Trust Fund	Total CHD Trust Fund (cash)	Other Contribution	Total
1. GENERAL REV	ENUE - STATE					
015040 AIDS PA	ATIENT CARE	100,000	0	100,000	0	100,000
015040 AIDS PR	REVENTION & SURVEILLANCE - GENERAL REVENUE	20,920	0	20,920	0	20,920
015040 CHD · T	B COMMUNITY PROGRAM	59,363	0	59,363	0	59,363
015040 DENTAL	L SPECIAL INITIATIVE PROJECTS	5, 9 77	0	5,977	0	5,977
015040 HEALTH	HY BEACHES MONITORING	14,219	0	14,219	0	14,219
015040 FAMILY	PLANNING GENERAL REVENUE	54,671	0	54,671	0	54,671
015040 PRIMAR	RY CARE PROGRAM	245,068	0	245,068	0	245,068
015040 SCHOOL	L HEALTH SERVICES · GENERAL REVENUE	177,240	0	177,240	0	177,240
015050 CHD GE	ENERAL REVENUE NON-CATEGORICAL	1,499,358	0	1,499,358	0	1,499,358
GENERAL REVE	NUE TOTAL	2,176,816	0	2,176,816	0	2,17 6 ,816
2. NON GENERAL	l revenue - state					
015010 TOBACC	CO STATE AND COMMUNITY INTERVENTIONS	150,688	C	150,688	0	150,688
NON GENERAL E	REVENUE TOTAL	150,688	C	150,688	0	150,688
3. FEDERAL FUN	NDS - STATE					
007000 WIC BR	EASTFEEDING PEER COUNSELING PROG	68,553	C	68,553	0	68,553
007000 COASTA	AL BEACH WATER QUALITY MONITORING	7,440	C	7,440	0	7,440
007000 COMPR	REHENSIVE COMMUNITY CARDIO - PHBG	35,000	0	35,000	0	35,000
007000 FAMILY	Y PLANNING TITLE X · GRANT	175,881	C	175,881	0	175,881
007000 HURRIC	CANE CRISIS COAG FOOD AND WATER	1,501	•	1,501	0	1,501
007000 IMMUN	NIZATION ACTION PLAN	43,423	(43,423	0	43,423
007000 MCH SE	PECIAL PRICT UNPLANNED PREGNANCY	56,969	0	56,969	0	56,969
007000 BASE C	COMMUNITY PREPAREDNESS CAPABILITY	92,435	(92,435	0	92,435
007000 BASE E	EMERGENCY OPERATIONS COORDINATON (ESF8)	47,989	(47,989	0	47,989
007000 BASE R	REGIONAL PREPAREDNESS CAPABILITY	65,164	(65,164	0	65,164
007000 WIC PR	ROGRAM ADMINISTRATION	883,417	(883,417	0	883,417
018005 AIDS D	RUG ASSISTANCE PROGRAM ADMIN HQ	31,074	(31,074	0	31,074
FEDERAL FUND	OS TOTAL	1,508,846	(1,508,846	0	1,508,846
4. FEES ASSESS	ED BY STATE OR FEDERAL RULES - STATE					20.4.001
001020 CHD ST	TATEWIDE ENVIRONMENTAL FEES	124,861	(124,861	0	124,861
001092 CHD ST	TATEWIDE ENVIRONMENTAL FEES	154,395		154,395	0	154,395
	'E SEWAGE DISPOSAL PERMIT FEES	12,989		12,989	_	12,989
001206 SANITA	ATION CERTIFICATES (FOOD INSPECTION)	3,094		3,094		3,094
	C TANK RESEARCH SURCHARGE	1,700		1,700	_	1,700 250
	C TANK VARIANCE FEES 50%	250) 250	_	
	C SWIMMING POOL PERMIT FEES: 10% HQ TRANSFER	8,928		9 8,928	_	8,928 63
	ING WATER PROGRAM OPERATIONS	63) 63	_	301
	ING FACILITIES	301		301		1,225
	E SEWAGE TRAINING CENTER	1,225		0 1,225		1,335
	LE HOME & RV PARK FEES D BY STATE OR FEDERAL RULES TOTAL	1,335 309,141		0 1,335 0 309,141	_	309,141

OKALOOSA COUNTY HEALTH DEPARTMENT

Part II, Sources of Contributions to County Health Department October 1, 2019 to September 30, 2020

	State CHD Trust Fund (cash)	County CHD Trust Fund	Total CHD Trust Fund (cash)	Other Contribution	Total
5. OTHER CASH CONTRIBUTIONS - STATE:					
	0	0	0	0	0
090001 DRAW DOWN FROM PUBLIC HEALTH UNIT	22,425	0	22,425	0	22,425
OTHER CASH CONTRIBUTION TOTAL	22,425	0	22,425	0	22,425
6. MEDICAID - STATE/COUNTY:					
001057 CHD CLINIC FEES	0	193,073	193,073	0	193,073
001148 CHD CLINIC FEES	0	1,151,616	1,151,616	0	1,151,616
MEDICAID TOTAL	0	1,344,689	1,344,689	0	1,344,689
7. ALLOCABLE REVENUE - STATE:					
018000 CHD CLINIC FEES	2,164	0	2,164	0	2,164
ALLOCABLE REVENUE TOTAL	2,164	0	2,164	0	2,164
8. OTHER STATE CONTRIBUTIONS NOT IN CHD TRUST FUND - STATE					
ADAP	0	0	0	672,751	672, 7 51
PHARMACY DRUG PROGRAM	0	0	0	32,892	32,892
WIC PROGRAM	0	0	0	3,385,550	3,385,550
BUREAU OF PUBLIC HEALTH LABORATORIES	0	0	0	19,182	19,182
IMMUNIZATIONS	0	0	0	706,724	706,724
OTHER STATE CONTRIBUTIONS TOTAL	0	0	0	4,817,0 99	4,817,099
9. DIRECT LOCAL CONTRIBUTIONS · BCC/TAX DISTRICT					
008005 CHD LOCAL REVENUE & EXPENDITURES	0	601,661		0	601,661
DIRECT COUNTY CONTRIBUTIONS TOTAL	0	601,661	601,661	0	601,661
10. FEES AUTHORIZED BY COUNTY ORDINANCE OR RESOLUTION · COUNTY	1 T Y				
001073 340B PRESCRIPTION DRUG SERVICE AGREEMENT	0	1,131,000	1,131,000	0	1,131,000
001073 CHD CLINIC FEES	0	48,685	48,685	0	48,685
001077 CHD CLINIC FEES	0	52,852	52,852	0	52,852
001094 CHD LOCAL ENVIRONMENTAL FEES	0			0	238,909
001110 VITAL STATISTICS CERTIFIED RECORDS	0	279,123		0	279,123
FEES AUTHORIZED BY COUNTY TOTAL	0	1,750,569	1,750,569	0	1,750,5 6 9
11. OTHER CASH AND LOCAL CONTRIBUTIONS - COUNTY					
001029 340B PRESCRIPTION DRUG SERVICE AGREEMENT	C	399,312	399,312	0	399,312
001029 CHD CLINIC FEES	C	67,225	67,225	0	67,225
001090 CHD CLINIC FEES	C	1,324	1,324	0	1,324
005000 CHD LOCAL REVENUE & EXPENDITURES	C	2,000	2,000	0	2,000
007010 RYAN WHITE TITLE III - DIRECT TO CHD	C	229,269	229,269		229,269
007010 RYAN WHITE TITLE III - DIRECT TO CHD	C	·		_	76,898
010300 STATE UNDERGROUND PETROLEUM RESPONSE ACT	(_	2,500
011001 HEALTHY START DATA MANAGEMENT	(_	3,786
090002 DRAW DOWN FROM PUBLIC HEALTH UNIT	(_	55,865 eee 170
OTHER CASH AND LOCAL CONTRIBUTIONS TOTAL	(838,179	838,179	0	838,179

OKALOOSA COUNTY HEALTH DEPARTMENT

Part II, Sources of Contributions to County Health Department October 1, 2019 to September 30, 2020

	State CHD Trust Fund (cash)	County CHD Trust Fund	Total CHD Trust Fund (cash)	Other Contribution	Total
018000 CHD CLINIC FEES	0	2,164	2,164	0	2,164
COUNTY ALLOCABLE REVENUE TOTAL	0	2,164	2,164	0	2,164
13. BUILDINGS · COUNTY			•		
ANNUAL RENTAL EQUIVALENT VALUE	0	0	0	440,412	440,412
JANITORIAL	0	0	0	76,000	76,000
UTILITIES	0	0	0	0	0
BUILDING MAINTENANCE	0	0	0	0	0
GROUNDS MAINTENANCE	0	0	0	0	0
INSURANCE	0	0	0	0	0
OTHER (Specify)	0	0	0	0	0
OTHER (Specify)	0	0	0	0	0
BUILDINGS TOTAL	0	0	0	516,412	516,412
14. OTHER COUNTY CONTRIBUTIONS NOT IN CHD TRUST FUND - COUNTY	t.				
EQUIPMENT / VEHICLE PURCHASES	0	0	0	0	0
VEHICLE INSURANCE	0	0	0	0	0
VEHICLE MAINTENANCE	0	0	0	0	0
OTHER COUNTY CONTRIBUTION (SPECIFY)	0	0	0	0	0
OTHER COUNTY CONTRIBUTION (SPECIFY)	0	0	0	0	0
OTHER COUNTY CONTRIBUTIONS TOTAL	0	0	0	0	0
GRAND TOTAL CHD PROGRAM	4,170,080	4,537,262	8,707,342	5,333,511	14,040,853

OKALOOSA COUNTY HEALTH DEPARTMENT

Part III, Planned Staffing. Clients, Services and Expenditures By Program Service Area Within Each Level of Service October 1, 2019 to September 30, 2020

Quarterly Expenditure Plan

	FTE	Clients S	ervices/	let		2cd	41			Grand
	(0.00)	Unite	Vieite		(Whole dolla	ers emiy)		State	County	Total
A. COMMUNICABLE DISEASE CONTROL:										
DMMUNIZATION (101)	3.90	4,182	5,565	57,913	67,549	67,549	57,913	124,246	126,678	250,924
SEXUALLY TRANS. DIS. (102)	5.16	1,527	2,313	122,269	142,612	142,612	122,268	110,277	419,484	529,761
HIV/AIDS PREVENTION (03A1)	1.16	0	1,299	22,510	26,25 5	26,255	22,510	97,630	0	97,530
HIV/AIDS SURVEILLANCE (03A2)	0.00	0	0	0	0	0	0	0	0	0
HIV/AIDS PATIENT CARE (03A3)	12.60	355	1,287	421,036	491,087	491,087	421,035	182,035	1,642,210	1,824,245
ADAP (03A4)	0.67	108	467	10,678	12,454	12,454	10,678	46,264	0	46,264
TUBERCULOSIS (104)	0.96	22	132	20,613	24,043	24,043	20,613	89,312	0	8 9 ,312
COMM. DIS. SURV. (106)	5.94	0	2,359	98,901	115,356	115,356	98,902	156,822	271,693	428,515
HEPATITIS (109)	0.00	0	0	0	0	0	0	0	0	0
PREPAREDNESS AND RESPONSE (116)	4.74	0	99	91,688	106,943	106,943	91,688	397,262	0	397,262
REFUGEE HEALTH (118)	0.00	0	0	0	0	0	0	0	0	0
VITAL RECORDS (180)	1.69	9,386	21,399	24,371	28,426	28,426	24,371	0	105,594	105,594
COMMUNICABLE DISEASE SUBTOTAL	36.82	15,580	34,920	869,979	1,014,725	1,014,725	869,978	1,203,748	2,565,659	3,769,407
B. PRIMARY CARE:										
CHRONIC DISEASE PREVENTION PRO (210)	1.16	964	160	19,830	23,129	23,129	19,829	85,917	0	85,917
WIC (21W1)	18.04	7,648	50,030	262,785	306,507	306,507	262,784	1,138,583	0	1,138,583
TOBACCO USE INTERVENTION (212)	2.76	0	608	46,369	54,084	54,084	46,368	200,905	0	200,905
WIC BREASTFEEDING PEER COUNSELING (21W2)	1.72	0	1,894	20,703	24,148	24,148	20,703	89,702	0	89,702
FAMILY PLANNING (223)	11.27	3,475	6,930	185,178	215,988	215,988	185,177	381,571	420,760	802,331
IMPROVED PREGNANCY OUTCOME (225)	0.00	0	0	0	0	0	0	o	0	0
HEALTHY START PRENATAL (227)	0.11	1,713	6,190	1,420	1,656	1,656	1,420	o	6,152	6,152
COMPREHENSIVE CHILD HEALTH (229)	0.00	0	0	0	0	0	0	0	0	0
HEALTHY START CHILD (231)	0.00	0	0	0	0	0	0	О	0	0
SCHOOL HEALTH (234)	3.33	0	277,905	56,746	66,187	66,187	56,747	245,867	0	245,867
COMPREHENSIVE ADULT HEALTH (237)	0.14	69	84	1,908	2,226	2,226	1,908	79	8,189	8,268
COMMUNITY HEALTH DEVELOPMENT (238)	4.72	0	823	95,687	111,607	111,607	95,687	255,034	15 9 ,554	414,588
DENTAL HEALTH (240)	12.93	4,176	7,899	257,286	300,092	300,092	257,286	199,354	915,402	1,114,756
PRIMARY CARE SUBTOTAL	56.18	18,045	352,523	947,912	1,105,624	1,105,624	947,909	2,597,012	1,510,057	4,107,069
C. ENVIRONMENTAL HEALTH:										
Water and Onsite Sewage Programs										
COSTAL BEACH MONITORING (347)	0.18	228	245	3,981	4,643	4,643	3,982	17,249	0	17,249
LIMITED USE PUBLIC WATER SYSTEMS (357)	0.23	12	47	4,125	4,811	4,811	4,126	1,515	16,358	17,873
PUBLIC WATER SYSTEM (358)	0.00	0	0	0	0	0	0	0	0	0
PRIVATE WATER SYSTEM (359)	0.08	. 0	34	1,521	1,773	1,773	1,521	0	6,588	6,588
ONSITE SEWAGE TREATMENT & DISPOSAL (361)	4.53	936	1,845	77,858	90,812	90,812	77,857	157,410	179,929	337,339
Group Total	5.02	1,176	2,171	87,485	102,039	102,039	87,486	176,174	202,875	379,049
Facility Programs										_
TATTOO FACILITY SERVICES (344)	0.00	0	0	0	0	0	0	0	0	0
FOOD HYGIENE (348)	1.58	198	757	26,795	31,253	31,253	26,795	63,854	52,242	116,096

OKALOOSA COUNTY HEALTH DEPARTMENT

Part III, Planned Stuffing. Clients, Services and Expenditures By Program Service Area Within Each Level of Service October 1, 2019 to September 30, 2020

Quarterly Expenditure Plan Sec 쇒 Grand Cliente Services 1et County Total State Vieite 0 0 0 0 BODY PIERCING FACILITIES SERVICES (349) ٥ 0 0 0 0 0.00 34,479 34,479 7,958 9,282 9,282 7,957 0 GROUP CARE FACILITY (351) 0.45 57 119 1,916 1,916 442 0 MIGRANT LABOR CAMP (352) 0.02 2 442 516 516 ۵ 0 0 0 α HOUSING & PUB. BLDG. (353) 0.00 n O 0 69.783 16,105 34,442 35.341 16,106 18,786 18,786 373 MOBILE HOME AND PARK (354) 112 0.98 46 136 65 826 111,962 1,757 25,841 30,140 30,140 25.841 POOLS/BATHING PLACES (360) 1.51 436 0 0 BIOMEDICAL WASTE SERVICES (364) 0.000 0 0 0 0 2,475 2,734 7,990 10.724 2,887 2,887 2.475 TANNING FACILITY SERVICES (369) 26 165 0.15 344.960 197,794 92,864 92,864 79,615 147.166 4 69 831 3,175 79,617 Group Total Groundwater Contamination 0 0 0 0 n n 0 STORAGE TANK COMPLIANCE SERVICES (355) 0.00 O 0 9.498 2,557 2,192 0 9.498 2,192 2,557 SUPER ACT SERVICES (356) 0.11 0 15 9,498 0 9.498 15 2,192 2,557 2,557 2.192 Group Total 0.11 0 Community Hygiene o 0 0 0 a 0 ٥ COMMUNITY ENVIR. HEALTH (345) 0.00 o 0 0 0 0 INJURY PREVENTION (346) 0.00 0 0 0 0 0 0 0 ۵ 0 0 LEAD MONITORING SERVICES (350) 0.00 0 0 0 n 0 229 0 994 994 229 268 268 PUBLIC SEWAGE (362) 0.01 0 n 0 n 0 0 0 0 0 0 SOLID WASTE DISPOSAL SERVICE (363) 0.00 0 33,845 33,845 405 7,811 9,111 9.111 7.812 a SANITARY NUISANCE (365) 0.47 344 ٥ 16,540 16,540 4.453 4.453 3,817 RABIES SURVEILLANCE (366) 0.16 8 47 3,817 0 0 0 ٥ 0 0 n 0 ARBORVIRUS SURVEIL. (367) 0.00 0 0 0 0 0 ถ 0.00 0 0 RODENT/ARTHROPOD CONTROL (368) 0 0 0 0 O 0 0 Ð 0 WATER POLLUTION (370) 0.00 0 0 Ω 0 0 0 n 0 INDOOR AIR (371) 0.00 n 0 0 n 0 0 O 0 0 RADIOLOGICAL HEALTH (372) 0.00 0 0 0 n 0 0 0 O 0 TOXIC SUBSTANCES (373) 0.00 0 51,379 51,379 13,832 13,832 11,858 11.857 Group Total 0.64 352 452 323.340 461.546 784,886 211,292 211,292 181,151 5,813 181,151 2.359 ENVIRONMENTAL HEALTH SUBTOTAL 10.46 D. NON-OPERATIONAL COSTS: 2,966 12.850 0 12.850 3,459 3,459 2.966 n NON-OPERATIONAL COSTS (599) 0.00 0 29,885 29.885 0 6,897 0 8,045 8,045 6.898 ENVIRONMENTAL HEALTH SURCHARGE (399) 0.00 0 874 3,245 0 3,245 874 749 MEDICAID BUYBACK (611) 0.00 0 0 45,980 45 980 Û 12,378 12,378 10,612 0 10,612 NON-OPERATIONAL COSTS SUBTOTAL 0.00 O 4,537,262 8,707,342 2,009,650 4,170,080 2.344.019 2,009,654 2.344,019 103.46 35.984 393,256 TOTAL CONTRACT

OKALOOSA COUNTY HEALTH DEPARTMENT

CIVIL RIGHTS CERTIFICATE

The applicant provides this assurance in consideration of and for the purpose of obtaining federal grants, loans, contracts (except contracts of insurance or guaranty), property, discounts, or other federal financial assistance to programs or activities receiving or benefiting from federal financial assistance. The provider agrees to complete the Civil Rights Compliance Questionnaire, DH Forms 946 A and B (or the subsequent replacement if adopted during the contract period), if so requested by the department.

The applicant assures that it will comply with:

- Title VI of the Civil Rights Act of 1964, as amended, 42 U.S.C., 2000 Et seq., which prohibits discrimination on the basis of race, color or national origin in programs and activities receiving or benefiting from federal financial assistance.
- Section 504 of the Rehabilitation Act of 1973, as amended, 29 U.S.C. 794, which prohibits discrimination
 on the basis of handicap in programs and activities receiving or benefiting from federal financial
 assistance.
- Title IX of the Education Amendments of 1972, as amended, 20 U.S.C. 1681 et seq., which prohibits
 discrimination on the basis of sex in education programs and activities receiving or benefiting from
 federal financial assistance.
- 4. The Age Discrimination Act of 1975, as amended, 42 U.S.C. 6101 et seq., which prohibits discrimination on the basis of age in programs or activities receiving or benefiting from federal financial assistance.
- The Omnibus Budget Reconciliation Act of 1981, P.L. 97-35, which prohibits discrimination on the basis
 of sex and religion in programs and activities receiving or benefiting from federal financial assistance.
- 6. All regulations, guidelines and standards lawfully adopted under the above statutes. The applicant agrees that compliance with this assurance constitutes a condition of continued receipt of or benefit from federal financial assistance, and that it is binding upon the applicant, its successors, transferees, and assignees for the period during which such assistance is provided. The applicant further assures that all contracts, subcontractors, subgrantees or others with whom it arranges to provide services or benefits to participants or employees in connection with any of its programs and activities are not discriminating against those participants or employees in violation of the above statutes, regulations, guidelines, and standards. In the event of failure to comply, the applicant understands that the grantor may, at its discretion, seek a court order requiring compliance with the terms of this assurance or seek other appropriate judicial or administrative relief, to include assistance being terminated and further assistance being denied.

Attachment IV

Fiscal Year - 2019 - 2020

Okaloosa County Health Department

Facilities Utilized by the County Health Department

Complete Location	Facility Description	Lease/	Type of	Complete	SQ	Employee
(Street Address, City, Zip)	And Offical Building	Agreement	Agreement	Legal Name	Feet	Count
	Name (if applicable)	Number	(Private Lease thru	of Owner		(FTE/OPS/
	(Admin, Clinic, Envn Hith,		State or County, other -			Contract)
	etc.)		please define)			
221 Hospital Drive Northeast	Med Svcs, Env Hith, Epi, CHI,					
Fort Waiton Beach, Florida 32548	PHP, WIC 525A	N/A	County In-kind	Okaloosa County	34599	
215 Hospital Drive Northeast Fort Walton Beach, Florida 32548		N/A	County In-kind	Okałoosa County	3132	0
810 East James Lee Bivd Crestview, Fiorida 32539	Med Svcs, Dental, Env Hith, WIC 013A	N/A	County in-kind	Okaloosa County	10052	22
		· · · · · · · · · · · · · · · · · · ·				
						
					·	
						
		·				
	[1			
	<u></u>					
				-		
	<u> </u>					
<u> </u>						
				····		
		<u> </u>				
	1				ł	

Facility - a fixed site managed by DOH/CHD personnel for the purpose of providing or supporting public health services. Includes county-owned, state-owned, and leased facilities. Includes DOH/CHD warehouse and administrative sites. Includes facilities managed by DOH/CHD that may be shared with other organizations. Does not include schools, jails or other facilities where DOH/CHD staff are out-posted or sites where services are provided on an episodic basis.

OKALOOSA COUNTY HEALTH DEPARTMENT SPECIAL PROJECTS SAVINGS PLAN

CASH RESERVED OR ANTICIPATED TO BE RESERVED FOR PROJECTS

CONTRACT YEAR	STATE		COUNT	<u>(</u>		TOTAL
2018-2019*	\$	0	s	150000	\$	150000
2019-2020**	\$	0	\$	0	\$	0
2020-2021***	\$	0	\$	0	s	0
2021-2022***	\$	0	\$	0	\$	0
PROJECT TOTAL	\$	0	\$	150000	\$	150000
	SPECIAL PROJECT	S CONSTRI	UCTION/RENOVATION PI	.AN		
PROJECT NUMBER:	61946100	<u> </u>				
PROJECT NAME:	FDOH-Okaloosa Fort	Waiton Bea	ach Renovations	<u> </u>		
LOCATION/ADDRESS:	FDOH-Okaloosa, 121	l Hospital Dr	NE, Fort Walton Beach, F	L 32 <u>54</u> 8		
PROJECT TYPE:	NEW BUILDING	_	ROOFING	_		
	RENOVATION	_	X PLANNING STUDY	_		
	NEW ADDITION	_	OTHER			
SQUARE FOOTAGE:		11700				
PROJECT SUMMARY:	Describe scope of work in real Tower Bathrooms - Replace needed in 6 stacked bathroom 1st Floor Tile Re-grout - Dee	stall dividers as in the thre	s/doors, plumbing fixtures, e-story portion of the build	ing.		updates as

START DATE (Initial expenditure of funds)	October 2019	
COMPLETION DATE:	June 2020	
DESIGN FEES:	\$	
CONSTRUCTION COSTS:	\$	150000
FURNITURE/EQUIPMENT:	\$	
TOTAL PROJECT COST:	s	150000
COST PER SQ FOOT:	\$	13

Special Capital Projects are new construction or renovation projects and new furniture or equipment associated with these projects and mobile health vans.

^{*} Cash balance as of 9/30/19

^{**} Cash to be transferred to FCO account.

^{***} Cash anticipated for future contract years.

Mission:

To protect, promote & improve the health of all people in Florida through integrated state, county & community efforts.



CONTRACT: C97-0025-HD DEPARTMENT OF HEALTH OPERATION OF COUNTY HEALTH DEPARTMENT EXPIRES: 09/30/2019

Scott A. Rivkees, MD State Surgeon General

Vision: To be the Healthiest State in the Nation

August 27, 2019

The Honorable Kelly Windes Okaloosa Board of County Commissioners 302 N Wilson Street, Suite 203 Crestview, FL 32536

RE: FY 2018-19 Contract between the Okaloosa Board of County Commissioners and the Department of Health for operation of the Okaloosa County Health Department

Dear Chairman Windes:

The above-referenced Core Contract and Section 154.02, Florida Statutes, require that the Department of Health submit quarterly reports to the County with the following information.

As specified in Section 4., Paragraph d., enclosed are updated Attachment II Part II and Part III Revenue and Expenditure Attachments. These attachments reflect any revenue or expenditure adjustments since the previous quarter.

As specified in Section 6., Paragraphs o.i and ii, also enclosed are the DE385L1 Contract Management Variance Report and the DE580L1 Analysis of Fund Equities Report. A written explanation is provided for any service level expenditure variance that deviates more than 25 percent from the planned service expenditure amount and exceeds three percent of the total planned expenditures for the corresponding level of service at the end of the contract year.

If you have any questions, please feel free to contact Susan Wagner at (850)344-0515.

Sincerely,

Karen A. Chapman, MD, MPH

Director

Okaloosa County Health Department

Enclosures

Cc: Demonica Connell, Office of Budget and Revenue Management

ATTAGEMENT T

OKALONEA EQUISOT HEALTH DEPARTMENT

*PAN II. Bourd of Coldination of Colonial Department.

The Colonial Indiana State Colonial Department.

			County	name end red dep	(加度)的第三人称单数 (加美)的第三人称 (A) (2) (3) (4) (4)	等限等的数。 分型等数据 分析等数据
18.07		Park to the	OH		Oter	
1. GENE	RAL REVENUE · STATE	WANN.	Extraction Fra	YCAGO)	Contribution	/719th1
	AIDS PATIENT CARE	100.000	0	100.000	0	
015040		20,920		100.000	0	100,000
015040		60,607	0	20,920	0	20.920
015040	•	5,977	0	60,607	0	60,607
015040		78,781	0	5,977 78.781	0	5,977
015040		245,068	0	245,068	0	78,781
015040	SCHOOL HEALTH SERVICES - GENERAL REVENUE	177,240	0	177,240	0	245,068
015050	CHD GENERAL REVENUE NON-CATEGORICAL	1, 199,358	0	1.499,358	0	177,240 1,499,358
	AL REVENUE TOTAL	2,187,951	0	2,187,951	0	2,187,951
2. NON (GENERAL REVENUE · STATE					
	STATE UNDERGROUND PETROLEUM RESPONSE ACT	5,394	0	5,394	0	7 20 1
	MIGRANT LABOR HOUSING INSPECTION H-2A PROGRAM	0	0	0,004	0	5,394
	TOBACCO STATE AND COMMUNITY INTERVENTIONS	150.688	0	150.688	0	150,688
	NERAL REVENUE TOTAL	156,082	0	156,082	0	156,082
		100,00	"	150,00	V	100,002
3. FEDE	RAL FUNDS · STATE					
007000	WIC BREASTFEEDING PEER COUNSELING PROG	19.018	0	19,018	0	19.018
	COASTAL BEACH WATER QUALITY MONITORING	11,445	0	11,445	0	11.445
007000	COMPREHENSIVE COMMUNITY CARDIO - PHBG	35,000	0	35,000	0	35.000
007000	CMS-MCH PURCHASED CLIENT SERVICES	16.342	0	16,342	0	16.342
007000	FAMILY PLANNING TITLE X · GRANT	144.225	0	144,225	0	144,225
007000	HURRICANE CRISIS COAG FOOD AND WATER	536	0	536	0	536
007000	IMMUNIZATION ACTION PLAN	43,423	0	43.423	0	43,423
007000	MCH SPECIAL PRICT UNPLANNED PREGNANCY	48,440	0	48,440	0	48,440
007000	BASE COMMUNITY PREPAREDNESS CAPABILITY	145,298	Ü	145,298	0	145,298
007000	BASE PUB HLTH SURVEILLANCE & EPI INVESTIGATION	48,440	0	48,440	· O	48,440
907000	WIC PROGRAM ADMINISTRATION	850,294	0	850,294	0	850,294
015075	INSPECTIONS OF SUMMER FEEDING PROGRAM - DOE	1:485	0	1.485	0	1,485
018005	AIDS DRUG ASSISTANCE PROGRAM ADMIN HQ	21,568	0	21,568	0	21,568
FEDERA	AL FUNDS TOTAL	1.385.514	θ	1.385,514	0	1,385,514
4. FEES	ASSESSED BY STATE OR FEDERAL RULES · STATE					
001020	CHD STATEWIDE ENVIRONMENTAL FEES	125,818	0	125.818	o	125,818
001092	CHD STATEWIDE ENVIRONMENTAL FEES	157,765	0	157,765	0	157,765
001206	ON SITE SEWAGE DISPOSAL PERMIT FEES	13,565	0	13,565	O	13.565
001206	SANITATION CERTIFICATES (FOOD INSPECTION)	3,296	0	3,296	O	3,296
001206	SEPTIC TANK RESEARCH SURCHARGE	1,470	θ	1,470	0	1.470
001206	SEPTIC TANK VARIANCE FEES 50%	250	0	250	0	250
001206	PUBLIC SWIMMING POOL PERMIT FEES: 10% HQ TRANSFER	8.925	0	8.925	0	8,925
001206	DRINKING WATER PROGRAM OPERATIONS	108	0	108	0	108
001206	TANNING FACILITIES	327	0	327	0	327
001206	ONSITE SEWAGE TRAINING CENTER	1.350	0	1.350	0.	. 1.350
001206	MOBILE HOME & RV PARK FEES	1,365	0	1,365	0	1,365

FEES ASSESSED BY STATE OR FEDERAL RULES TOTAL	314.239	0	314,239	0	314,239
5. OTHER CASH CONTRIBUTIONS · STATE:					
	0	0	0	0	0
090001 DRAW DOWN FROM PUBLIC HEALTH UNIT	64.347	0	64.347	0	64,347
OTHER CASH CONTRIBUTION TOTAL	64.347	0	64.347	0	64,347
6. MEDICAID - STATE/COUNTY:					
001057 CHD CLINIC FEES	0	217,769	217,769	0	217,769
001148 CHD CLINIC FEES	0	964.274	964,274	0	964,274
MEDICAID TOTAL	0	1,182,043	1,182,043	0	1,182,043
7. ALLOCABLE REVENUE - STATE:					
018000 CHD CLINIC FEES	1,450	0	1,450	0	1,450
031005 COASTAL BEACH QUALITY MONITORING	1,311	0	1,311	0	1,311
031005 COUNTY HEALTH SYSTEMS HOLDBACK	59,791	0	59,791	0	59,791
031005 TRUST FOR AMERICA'S HEALTH AGREEEMENT	2,500	0	2,500	0	2,500
ALLOCABLE REVENUE TOTAL	65,052	0	65,052	0	65,052
8. OTHER STATE CONTRIBUTIONS NOT IN CHD TRUST FUND - STATE					
ADAP	0	0	0	647,224	647,224
PHARMACY DRUG PROGRAM	Û	0	0	51,263	51,263
WIC PROGRAM	0	0	0	3.491,592	3,491,592
BUREAU OF PUBLIC HEALTH LABORATORIES	0	0	0	23.684	23,684
IMMUNIZATIONS	0	0	0	568,321	568,321
OTHER STATE CONTRIBUTIONS TOTAL	0	0	0	4.782,084	4,782,084
9. DIRECT LOCAL CONTRIBUTIONS - BCC/TAX DISTRICT					
008005 CHD LOCAL REVENUE & EXPENDITURES	0	651,799	651,799	0	651,799
DIRECT COUNTY CONTRIBUTIONS TOTAL	0	651,799	651,799	0	651.7 99
10. FEES AUTHORIZED BY COUNTY ORDINANCE OR RESOLUTION · COUNTY					
001073 CHD CLINIC FEES	0	1.104,814	1,104,814	0	1,104,814
001077 CHD CLINIC FEES	o	63,366	63,366	0	63,366
001094 CHD LOCAL ENVIRONMENTAL FEES	0	225,452	225.452	0	225,452 276,348
001110 VITAL STATISTICS CERTIFIED RECORDS	0	276,348	276,348 1,669,980	0	1,669,980
FEES AUTHORIZED BY COUNTY TOTAL	· ·	1,669,980	(,005,560	γ,	1,005,500
11. OTHER CASH AND LOCAL CONTRIBUTIONS - COUNTY					
001029 CHD CLINIC FEES	0	368,345	368,345	0	368,345
001090 CHD CLINIC FEES	0	1,452	1,452	0	1,452
005000 CHD LOCAL REVENUE & EXPENDITURES	0	4,500	4,500	0	4,500 e m 100
007010 RYAN WHITE TITLE III - DIRECT TO CHD	0	249,400	249,400	0	249, 400 75, 496
007010 RYAN WHITE TITLE III - DIRECT TO CHD	0	75,496 2,143	75,496 2,143	0	2,143
011001 HEALTHY START DATA MANAGEMENT	0	438,953	438,953	0	438,953
090002 DRAW DOWN FROM PUBLIC HEALTH UNIT	()	400,000	STATE OF THE PARTY	.,	*************

OKALOGGA COUNTY, HEAUTH DEPARTMENT Part III Rowege of Contiberens to County Health Department Oktober 1, 2018 to perfequence, 30, 2018

	Sease Offic		reial CHD		
		GHD 1 Yest Pund	Casta)	Other Contribution	Total
OTHER CASH AND LOCAL CONTRIBUTIONS TOTAL	0	262,383	262,383	0	262,383
12. ALLOCABLE REVENUE - COUNTY					
018000 CHD CLINIC FEES	0	1.450	1.450	0	1,450
081005 COASTAL BEACH QUALITY MONITORING	0	1.311	1,311	0	1,311
031005 COUNTY HEALTH SYSTEMS HOLDBACK	O	59.791	59,791	0	59,791
031005 TRUST FOR AMERICA'S HEALTH AGREEEMENT	0	2,500	2,500	0	2,500
COUNTY ALLOCABLE REVENUE TOTAL	0	65.052	65.052	0	65,052
13. BUILDINGS - COUNTY					
ANNUAL RENTAL EQUIVALENT VALUE	0	0	0	140,412	$440,41\dot{2}$
JANITORIAL	0	0	0	76,000	76,000
UTILITIES	0	0	0	0	θ
BUILDING MAINTENANCE	o	0	0	Ü	0
GROUNDS MAINTENANCE	O	0	0	0	0
INSURANCE	ø	O	0	o	0
OTHER (Specify)	O	0	()	0	0
OTHER (Specify)	0	0	0	0	0
BUILDINGS TOTAL	Ð	0	. 0	516.412	516, 412
14. OTHER COUNTY CONTRIBUTIONS NOT IN CHD TRUST FUND - COUNTY					
EQUIPMENT / VEHICLE PURCHASES	Ð	0	0	0	0
VEHICLE INSURANCE	o	0	0	0	0
VEHICLE MAINTENANCE	0	0	n	0	0
OTHER COUNTY CONTRIBUTION (SPECIFY)	0	0	()	0	0
OTHER COUNTY CONTRIBUTION (SPECIFY)	0	o	0	0	0
OTHER COUNTY CONTRIBUTIONS TOTAL	0	Ü	0	1)	0
GRAND TOTAL CHD PROGRAM	4,173,185	3.831,257	8,004,442	5.298,496	13,302,938

					V. 44.74. (1)	Gilleria de la comoción de la comoci		Planta		
A. COMMUNICABLE DISEASE CONTROL:										
IMMUNIZATION (101)	3.66	1,091	5,110	55,402	64,620	55,402	64,619	173,297	66,746	240,043
SEXUALLY TRANS. DIS. (102)	5.29	1.555	2,134	110,854	129,298	110,854	129,297	122,534	357.769	480,303
HIV/AIDS PREVENTION (03A1)	1.59	0	1,727	18,723	21,839	18,723	21,839	81.124	Ð	81,124
HIV/AIDS SURVEILLANCE (03A2)	0.00	ij.	0	9	0	0	0	0	n	0
HIV/AIDS PATIENT CARE (08A3)	12.50	263	1.205	379,786	142.974	379,786	442,974	237,155	1.408,365	1.645.520
ADAP (03A4)	0.61	89	549	7,970	9.297	7,970	9,297	34,534	0	34,534
TUBERCULOSIS (104)	1.01	41	160	21,215	24,744	21.215	24,744	91,918	Ð	91,918
COMM. DIS. SURV. (106)	5.96	0	2.852	88,451	103,167	88,451	103,168	131,256	251.981	383,237
HEPATITIS (109)	0.03	70	96	479	559	479	559	2,076	ð	2.076
PREPAREDNESS AND RESPONSE (116)	5.72	0	188	112,806	131.574	112,806	131,573	128.968	59,791	488,759
REFUGEE HEALTH (118)	0.00	0	0	0	0	0	0	Ð	0	0
VITAL RECORDS (180)	1.78	8.733	19,370	24.780	28,902	24,780	28,902	0	107,364	197,364
COMMUNICABLE DISEASE SUBTOTAL	38.15	14,842	33,391	829,466	956,974	820,466	956,972	1,302,862	2.252,016	3,554.878
B. PRIMARY CARE:										
CHRONIC DISEASE PREVENTION PRO (210)	1.12	1,837	158	18,155	21.176	18,155	21,176	78,662	0	78,662
WIC (21W1)	18.12	.8,169	53,284	252,242	294.210	252.242	291.211	1,092,905	0	1,092,905
TOBACCO USE INTERVENTION (212)	2.77	0	357	45,364	52,911	15,364	52,910	196,549	0	196,549
WIC BREASTFEEDING PEER COUNSELING (21W2)	1.09	0	3,188	1,826	5,628	4,826	5,628	20,908	o	20,908
FAMILY PLANNING (223)	11.60	3,130	6,644	178.333	208,004	178,333	208.003	377,380	395,293	772,673
IMPROVED PREGNANCY OUTCOME (225)	0.00	0	θ	0	0	0	0	0	0	θ
HEALTHY START PRENATAL (227)	0.07	7.252	33,306	752	877	752	876	1,114	2,143	3,257
COMPREHENSIVE CHILD HEALTH (229)	0.00	0	O	0	θ	0	θ	0	0	0
HEALTHY START CHILD (231)	0.00	0	ø	Ų	ü	0	Ú.	θ	0	Ú
SCHOOL HEALTH (234)	3.35	0	235.019	54,561	63,639	34,361	63,638	236,399	0	236,399
COMPREHENSIVE ADULT HEALTH (237)	0.22	213	271	3.346	3.903	3.346	3.904	5,810	8.689	14,499
COMMUNITY HEALTH DEVELOPMENT (238)	4.34	0	951	88,234	102,915	88,234	102.915	252. 66 0	129,638	382,298
DENTAL HEALTH (240)	13.57	4.103	7.875	205,357	239,524	205,357	239,523	139,594	750,167	889,761
PRIMARY CARE SUBTOTAL	56.25	24,704	341,053	851,170	992,787	851,170	992,784	2.401,981	1.285,930	3,687,911
C. ENVIRONMENTAL HEALTH:										
Water and Onsite Sewage Programs										
COSTAL BEACH MONITORING (347)	0.22	289	302	3.980	4.642	3,980	1.643	15,934	1,311	17,245
LIMITED USE PUBLIC WATER SYSTEMS (957)	0.16	12	42	2,692	3,139	2,692	3,139	7,846	3,816	11,662
PUBLIC WATER SYSTEM (358)	0.00	0	0	0	0	0	t)	0	0	0
PRIVATE WATER SYSTEM (359)	0.09	0	36	1.205	1,405	1.205	1,404	0	5,219	5,219
ONSITE SEWAGE TREATMENT & DISPOSAL (361)	4.72	1,148	2,174	73,481	85.706	73,481	85,706	226,376	91,998	318,374
Group Total	5.19	1,449	2.554	81,358	94,892	81,358	94,892	250,156	102.344	352,500
Facility Programs										
TATTOO FACILITY SERVICES (344)	0.00	Ð	0	0	0	0	ij	0	0	0
POOD HYCHENE (940)	0	051	eno	00.101	50.110	502 122 1	00.519	00.001	17 07 1	110 0 10

1,73

FOOD HYGIENE (348)

65,374 17,974 113,348

26,161 30,513 26,161 30,513

BODY PIERCING FACILITIES SERVICES (349)	0.00	0	0	Ð	ø	0	θ	0	θ	0
GROUP CARE FACILITY (351)	0.37	95	198	5.849	6.822	5,849	6.822	0	25,342	25,342
MIGRANT LABOR CAMP (352)	0.00	0	0	0	0	D	0	0	9	o
HOUSING & PUB. BLDG. (353)	0.00	0	0	0	0	0	0	0	0	ø
MOBILE HOME AND PARK (354)	0.70	117	419	10,468	12.209	10,468	12.209	45,184	170	45.354
POOLS/BATHING PLACES (360)	1.63	395	1,670	24,441	28,508	24,441	28,509	45.700	60,199	105,899
BIOMEDICAL WASTE SERVICES (364)	0.00	0	0	0	0	0	0	0	0	0
TANNING FACILITY SERVICES (369)	0.17	27	102	2.546	2,970	2.546	2.970	2,968	8,964	11.032
Group Total	4.60	885	3.204	69,465	81,022	69,465	81,023	159,226	141,749	300,975
Groundwater Contamination										
STORAGE TANK COMPLIANCE SERVICES (355)	0.00	0	θ	0	0	0	0	0	0	0
SUPER ACT SERVICES (956)	0.06	2	9	1,908	2,225	1.908	2.224	8,265	0	8,265
Group Total	0.06	2	9	1,908	2,225	1,908	2,224	8,265	0	8,263
Community Hygiene										
COMMUNITY ENVIR. HEALTH (345)	0.00	0	θ	0	ij	0	0	0	0	0
INJURY PREVENTION (346)	0.00	0	0	0	0	0	0	0	0	0
LEAD MONITORING SERVICES (350)	0.00	0	9	0	0	Ð	0	0	0	o
PUBLIC SEWAGE (362)	0.00	0	ø	θ	0	Ð	0	0	0	0
SOLID WASTE DISPOSAL SERVICE (363)	0.00	0	0	0	0	Û	Ü	0	0	0
SANITARY NUISANCE (365)	0.55	318	371	8.385	9,780	8.385	9,779	ú	36,329	36,329
RABIES SURVEILLANCE (366)	0.10	48	36	2,975	3,470	2,975	3,469	θ	12.889	12,889
ARBORVIRUS SURVEIL. (367)	0.00	0	Ð	0	0	0	0	ø	0	0
RODENT/ARTHROPOD CONTROL (368)	0.00	0	Θ	0	0	Û	O	0	0	0
WATER POLLUTION (370)	0.00	0	0	0	0	0	0	υ	0	0
INDOOR AIR (371)	0.00	ø	0	0	0	υ	0	0	Ü	0
RADIOLOGICAL HEALTH (972)	0.00	θ	()	0	ð	0	0	0	0	0
TOXIC SUBSTANCES (373)	0.00	0	0	0	Ü	0	0	0	υ	0
Group Total	0.65	366	107	11.360	13,250	11,360	13,248	13	49.218	49,218
ENVIRONMENTAL HEALTH SUBTOTAL	10,50	2,702	6,174	164.091	191,389	164,091	191,387	417,647	293,311	710,958
D. NON-OPERATIONAL COSTS:										
NON-OPERATIONAL COSTS (599)	0.00	0	0	3,831	4,469	3,831	4,469	16,600	ō	16,600
ENVIRONMENTAL HEALTH SURCHARGE (399)	0.00	0	0	7,075	8,253	7.075	8,253	30,656	0	30,656
MEDICAID BUYBACK (611)	00.0	O	0	791	926	794	925	3,439	9	3,439
NON-OPERATIONAL COSTS SUBTOTAL	0.00	0	Ð	11.709	13.648	11,700	13,647	59,695	υ	50,695
TOTAL CONTRACT	104.90	42.248	380.618	1,847,427	2,154,798	1.847,427	2,154,790	4,173,185	3,831,257	8,004,442

		3 (19) 3 (19) 3 (19)			Par.Pa	for:Period 10/01/2018 to 06/30/2019	for Period 10/01/2018 to 06/30/2019					
2 (43) 12 2	Reported	1	·]ŧ			1			S/gam.		Plane	States Specifica
Communicable Disease Section	e Section	¥										
Of: Immunization	3.67	3.66	0.27	2,072	3,068	-32.47	3,130	3,833	-18.33	5137,808.83	\$175,424.00	21.54
02:Sexually Trans. Dis.	\$13	\$.29	3.02	1,047	1,166	-10.23	4,729	1,601	8.03	5367,369.43	\$351,006.00	8.
O3:AIDS	12.46	57.71	-15.24	153	ĭ	-42.05	2,174	2,611	-16.73	\$1,288,928.79	\$1,287,068.00	41.0
04: Tubercutosis	16.0	1,01	96.4-	*	ĸ	57.72	113	178	-5.83	\$64,816.22	\$67,174.00	-3.51
66: Comm. Dis. Surv.	7.55	5.96	26.68	0	. •		2,249	2,139	5.14	\$275,817.86	\$280,069.00	4.52
09:Hepatitis	0.0	0.03	-66.67	\$3	æ	0.95	69	u	4.17	5286.58	\$1,517.00	-81,11
16:Preparedness and Response	7,61	5.72	3.04	0	0		r.	141	48.94	\$432,313.95	\$357,186.00	21.03
18; Refugee Health	9.0	9.0		0	Ď		0	•		\$0.00	80.05	
80:Vital Records	98:	1.78	-5.62	6,524	6,550	60.0	14,915	14,528	2.67	\$74,712.62	\$78,462.00	₹.
Communicable Disease Totals	8	ş	3	2	2	* \	•	Š		52,60,054.28	00.384,784,02	
Primary Care Section												
10:Chronk Disease Prevention Pro	1,40	1.12	25.00	360	1,378	-71.69	124	119	3,	\$61,871.03	\$57,486.00	7.63
12: Fabacco Use Intervention	2.66	2.77	-3.97	o	•		524	. 568	95,70	\$147,030.65	\$143,639.00	3.36
21;WC	18.67	12.63	-7.84	1,973	4,127	-51.48	34,153	42,354	49.36	\$769,855.28	5813,974.00	-5.42
23:Family Planning	11.62	39.31	0.17	1,346	2,348	-0.32	5,471	4,983	67.6	\$622,947,14	\$564,670,90	10.32
25:improved Pregnancy Outcome	0.00	0.00		6	6		•	٥		\$0.00	80.00	
27:Healthy Start Presatal	0,16	0.02	42.86	1,239	5,439	.77.72	4,712	24,980	41,14	\$4,086.75	\$2,341.00	73.64
29:Comprehensive Child Health	800	9.00		9	٥		0	0		80.00	20.00	
31:Healthy Start Child	10.01	00'0		381	٥		2,054	0		\$260.24	\$0.00	
34:School Health	3,29	3.35	2	0	•		274,460	176,264	55,71	\$168,859.94	5172,761.00	-2.26
37:Comprehensive Adult Hesith	0.24	0.22	9.09	\$	99	18.95	%	203	69.75	\$11,414.96	\$10,595.00	7.74
38:Community Health Development	36.	Ž	2 0	*	. •		255	713	77.17	\$283,692.68	2279,343.00	¥.
O: Dental Health	10.66	13.57	‡ #	2,519	3,077	18 14	8,354	5,90%	.9.28	\$713,378.06	\$650,238.00	9.71
	· · · · · · · · · · · · · · · · · · ·	Conflict visite		Will Clieben Colors	4.000 Co. C.					The second secon		

1:Water & Onsite Sewage	49.4	\$1.9	4.82	763	1,087	-29.79	1,542	1,916	19.50	5250,987.52	5257,608.00	2.57
2:Facility Programs	3.6	4.60	13.61	407	3	.33.68	1,911	2,403	-20.47	\$224,337.53	\$219,952.00	. 86.
3:Groundwater Contamination Program	0.11	870	83.33	9	7	-100.00	ž:	*	12.22	57,448.85	56,041.00	23.30
	1.75 0.65 16	0.65	169.23	285	522	3.83	384	302	59.21	\$70,606.12	\$35,970,00	÷



Okaloosa DE580 Analysis of Fund Equities Report Note: This report is based upon Schedule C, FIRS and year-to-date FLAIR transactions as of 06/30/2019

Okaloosa CHD (643646) DE580 Analysis of Fund Equities Report for fiscal year 2018-2019 as of 06/30/2019 Actual Year-to-Date (through Jun)

OCA	OCA Title	Beginning Cash	Revenues E YTD	Expenditures YTD	Certified Forward Expenditures	Actual Cash
Š					Ę	<u>.</u>
State	ON SITE SEMACE DISPOSAL BERMIT FEES	289 20	13.144.80	13.275.60	00.00	158.40
10000	SANITATION CERTIFICATES (FOOD INSPECTION)	00'0	3,302,75	3,302.75	0.00	0.00
38000	INSPECTIONS OF SHAMER FEEDING PROGRAM - DOF	0.00	1,485.00	1,485.00	0.00	0.00
4B000	AIDS PATIENT CARE	00.0	100,000.00	100,000.00	0.00	0.00
4BAPS	AIDS PREVENTION & SURVEILLANCE - GENERAL REVENUE	769.20	20,920.00	20,920.00	769.20	00.00
7F000	CHD - TB COMMUNITY PROGRAM	0.00	00.607.00	58,163.42	00.00	2,443.58
000/6	STATE UNDERGROUND PETROLEUM RESPONSE ACT	0.00	5,394.00	5,394.00	0.00	0.00
ADA19	AIDS DRUG ASSISTANCE PROGRAM ADMIN HQ	(4,409.00)	25,110.02	20,701.02	0.00	0.00
B9000	SEPTIC TANK RESEARCH SURCHARGE	25.00	1,735.00	1,730.00	0.00	30.00
BPC17	WIC BREASTFEEDING PEER COUNSELING PROG	(695.30)	17,220.71	16,878,11	1,018.22	(1,370.92)
BY000	SEPTIC TANK VARIANCE FEES 50%	(750.00)	4.00	0.00	0.00	(746.00)
CBM18	COASTAL BEACH WATER QUALITY MONITORING	(1,892.70)	3,486.66	1,214.72	379.24	00:00
CBM19	COASTAL BEACH WATER QUALITY MONITORING	0.00	6,364.88	7,236.64	0.00	(871.76)
CIP17	COMPREHENSIVE COMMUNITY CARDIO - PHBG	(7,583.82)	16,333.82	8,750.00	0.00	0.00
CIP18	COMPREHENSIVE COMMUNITY CARDIO - PHBG	0.00	26,250.00	26,250.00	0.00	0.00
DE017	CMS-MCH PURCHASED CLIENT SERVICES	(1,756.99)	6,756.99	0.00	5,000.00	00:00
DE018	CMS-MCH PURCHASED CLIENT SERVICES	0.00	16,342.00	16,342.00	00'0	0.00
DNSPJ	DENTAL SPECIAL INITIATIVE PROJECTS	0.00	5,977.00	5,977.00	0.00	00.00
ENVFE	CHD STATEWIDE ENVIRONMENTAL FEES	4,251.79	277,445.85	264,277.22	4,251.79	13,168.63
FMP18	FAMILY PLANNING TITLE X - GRANT	(31,434.81)	52,049.06	20,614.25	00.00	0.00
FMP19	FAMILY PLANNING TITLE X - GRANT	0.00	117,296.00	117,296.00	0.00	0.00
FMP20	FAMILY PLANNING TITLE X - GRANT	0.00	0.00	0.00	00.00	0.00
FMPGR	FAMILY PLANNING GENERAL REVENUE	0.00	78,781.00	78,781.00	0.00	0.00
HUFW9	HURRICANE CRISIS COAG FOOD AND WATER	0.00	535.87	535.87	0.00	00.00
IMM18	IMMUNIZATION ACTION PLAN	(205.11)	0.00	0.00	0.00	(205.11)
IMM19	IMMUNIZATION ACTION PLAN	00.00	43,423.00	43,423.00	0.00	0.00

0.00 7,550.00		0.00 0.00		3,647.46 0.00	0.00 (7,873.06)	2,037.80 0.00	0.00 (1,869.30)	0.00 00.00	0.00 0.00	0.00 2,094.00	7,603.07 9,123.60	0.00 5.00	3,699.06 0.00	0.00 5,395,61	00.0 00.0	33,132.32 0.00	0.00 (32,850.64)	109,837.00 22,425.21		0.00 0.00	0.00 0.00	72,431.57 455,212.03	18,112,21 342,493.63	0.00 0.00	22,484.59 145,017.67	16,847.01 (31,458.70)	00.0	11,435.97 0.00	0.00 (47,805.59)	0.000 5,000.00	0.00 17.00	141,311.35 868,476.04
2,887.50	4,760.24	43,672.00	245,068.00	4.69	143,856.73	400.98	41,501.15	0.00	327.00	444.00	168,116.40	1,225.00	252.19	145,292.39	1,365.10	238,698.67	570,859.98	3,918,288.72		2,621.00	122,581.00	2,562,303.84	170,238.90	2,143.20	205,579.53	586,943.30	260.82	249,399.96	47,805.59	00.0	0.00	3,949,877.14
8,800.00	4,760.24	43,6/2.00	245,068.00	7,893.18	135,983.67	1,240.12	39,631.85	(150.34)	327.00	2,538.00	177,240.00	1,210.00	0.00	150,688.00	1,365.10	305,495.54	538,009.34	,068,989.39		2,621.00	122,581.00	,736,538.85	221,474.75	2,143.20	273,780.48	655,761.43	260.82	267,070.69	0.00	5,000.00	0.00	672,432.31 4,287,232.22
1,637.50	00.00	0.00	40,230.04	(4,241.03)	0.00	1,198.66	0.00	150.34	0.00	0.00	7,603.07	20.00	3,951.25	00:00	00.0	(33,664.55)	0.00	(18,438.46) 4,068,989.39		00.0	0.00	353,408.59 2,736,538.85	309,369.99	0.00	99,301.31	(83,429.82)	0.00	(6,234.76)	0.00	00.0	17.00	672,432.31
PUBLIC SWIMMING POOL PERMIT FEES-10% HQ TRANSFER DRINKING WATER PROGRAM OPERATIONS	MCH SPECIAL PRJCT UNPLANNED PREGNANCY	MCH SPECIAL PRJCT UNPLANNED PREGNANCY	CHD GENERAL REVENUE NON-CATEGORICAL PRIMARY CARE PROGRAM	BASE COMMUNITY PREPAREDNESS CAPABILITY	BASE COMMUNITY PREPAREDNESS CAPABILITY	BASE PUB HLTH SURVEILLANCE & EPI INVESTIGATION	BASE PUB HLTH SURVEILLANCE & EPI INVESTIGATION	BASE VOLUNTEER MANAGEMENT	TANNING FACILITIES	PUBLIC HLTH RESEARCH - IRB PROGRAM	SCHOOL HEALTH SERVICES - GENERAL REVENUE	ONSITE SEWAGE TRAINING CENTER	TOBACCO STATE AND COMMUNITY INTERVENTIONS	TOBACCO STATE AND COMMUNITY INTERVENTIONS	MOBILE HOME & RV PARK FEES	WIC PROGRAM ADMINISTRATION	WIC PROGRAM ADMINISTRATION	State Total		COASTAL BEACH QUALITY MONITORING	_	CHD CLINIC FEES	CHD LOCAL ENVIRONMENTAL FEES	HEALTHY START DATA MANAGEMENT	VITAL STATISTICS CERTIFIED RECORDS	CHD LOCAL REVENUE & EXPENDITURES	MIGRANT LABOR HOUSING INSPECTION H-2A PROGRAM	RYAN WHITE TITLE III - DIRECT TO CHD	RYAN WHITE TITLE III - DIRECT TO CHD	TRUST FOR AMERICAS HEALTH AGREEEMENT	HURRICANE IRMA EXECUTIVE ORDER 17-235	Local Total
K3000	MC237	MC238	NCGRV PCGRV	PHCP8	PHCP9	PHE18	PHE19	PHVM7	R9000	RSIRB	SCHGR	SEWTN	TCI18	TCI19	00000	WIC18	WIC19		Local	CBWQM	CHSHB	CLFEE	ENVLF	HSDMT	3000	LOGOV	MI H2A	RWT19	RWT20	TFAH9	TSIRM	

Grand Total

251,148.35 890,901.25

Mission:

To protect, promote & Improve the health of all people in Florida through integrated state, county & community efforts.



Vision: To be the Healthlest State in

CONTRACT#: C97-0025-HD
DEPARTMENT OF HEALTH
OPERATION OF COUNTY HEALTH
DEPARTMENT
EXPIRES: 09/30/2019

February 26, 2019

The Honorable Kelly Windes
Okaloosa Board of County Commissioners
302 N Wilson Street, Suite 203
Crestview, FL 32536

RE: FY 2018-19 Contract between the Okaloosa Board of County Commissioners and the Department of Health for operation of the Okaloosa County Health Department

Dear Chairman Windes:

The above-referenced Core Contract and Section 154.02, Florida Statutes, require that the Department of Health submit quarterly reports to the County with the following information.

As specified in Section 4., Paragraph d., enclosed are updated Attachment II Part II and Part III Revenue and Expenditure Attachments. These attachments reflect any revenue or expenditure adjustments since the previous quarter.

As specified in Section 6., Paragraphs o.i and ii, also enclosed are the DE385L1 Contract Management Variance Report and the DE580L1 Analysis of Fund Equities Report. A written explanation is provided for any service level expenditure variance that deviates more than 25 percent from the planned service expenditure amount and exceeds three percent of the total planned expenditures for the corresponding level of service at the end of the contract year.

If you have any questions, please feel free to contact Susan Wagner at (850)344-0515.

Sincerely,

Karen A. Chapman, MD, MRH

Director

Okaloosa County Health Department

Enclosures

Cc: Demonica Connell, Office of Budget and Revenue Management

OKALOOSA COUNTY HEALTH DEPARTMENT

Part II, Sources of Contributions to County Health Department October 1, 2018 to September 30, 2019

	Trust Fund		otal CHD wet Fund (cash)	Other Contribution	Total
1. GENERAL REVENUE · STATE					
015040 AIDS PATIENT CARE	100,000	0	100,000	0	100,000
015040 AIDS PREVENTION & SURVEILLANCE - GENERAL REVENUE	20,920	0 .	20,920	0	20,920
015040 CHD · TB COMMUNITY PROGRAM	60,607	0	60,607	0	60,607
015040 DENTAL SPECIAL INITIATIVE PROJECTS	5,977	0	5,977	0	5,977
015040 FAMILY PLANNING GENERAL REVENUE	78,781	0	78,781	0	78,781
015040 PRIMARY CARE PROGRAM	245,068	O	245,068	0	245,068
015040 SCHOOL HEALTH SERVICES GENERAL REVENUE	177,240	0	177,240	0	177,240
015050 CHD GENERAL REVENUE NON-CATEGORICAL	1,482,999	0	1,482,999	0.	1,482,999
GENERAL REVENUE TOTAL	2,171,592	0	2,171,592	0	2,171,592
2. NON GENERAL REVENUE · STATE					
015010 STATE UNDERGROUND PETROLEUM RESPONSE ACT	1,500	0	1,500	0	1,500
015010 TOBACCO STATE AND COMMUNITY INTERVENTIONS	150,688	0	150,688	0	150,688
NON GENERAL REVENUE TOTAL	152,188	Ö	152,188	0	162,188
3. FEDERAL FUNDS · STATE					
007000 WIC BREASTFEEDING PEER COUNSELING PROG	48,571	0	48,571	0	48,571
007000 COASTAL BEACH WATER QUALITY MONITORING	11,445	O	11,445	Ō	11,445
007000 COMPREHENSIVE COMMUNITY CARDIO · PHBG	35,000	0	35,000	0	86,000
007000 CMS-MCH PURCHASED CLIENT SERVICES	16,342	0	16,342	0	16,342
007000 FAMILY PLANNING TITLE X GRANT	140,475	0	140,475	0	140,475
007000 EMERGENCY RESPONSE: PH CRISIS RESPONSE	887	Ó	887	0	887
007000 IMMUNIZATION ACTION PLAN	43,423	0	43,423	0	43,423
007000 MCH SPECIAL PRICT UNPLANNED PREGNANCY	48,440	0	48,440	0	48,440
007000 BASE COMMUNITY PREPAREDNESS CAPABILITY	148,775	0	148,775	0	148,775
007000 BASE PUB HLTH SURVEILLANCE & EPI INVESTIGATION	48,440	0	48,440	o	48 _i 440
007000 WIC PROGRAM ADMINISTRATION	856,450	0	856,450	0	856,450
015075 INSPECTIONS OF SUMMER FEEDING PROGRAM DOE	998	0	998	0	998
018005 AIDS DRUG ASSISTANCE PROGRAM ADMIN HQ	21,568	0	21,568	0	21,568
FEDERAL FUNDS TOTAL	1,420,814	0	1,420,814	0	1,420,814
4. FEES ASSESSED BY STATE OR FEDERAL RULES - STATE					
001020 CHD STATEWIDE ENVIRONMENTAL FEES	125,307	0	125,307	0	125,307
001092 CHD STATEWIDE ENVIRONMENTAL FEES	140,490	0	140,490	0	140,490
001206 ON SITE SEWAGE DISPOSAL PERMIT FEES	12,125	0	12,125	0	12,125
001206 SANITATION CERTIFICATES (FOOD INSPECTION)	3,287	0	3,287	0	3,287
001206 SEPTIC TANK RESEARCH SURCHARGE	1,300	0	1,300	0	1,300
001206 SEPTIC TANK VARIANCE FEES 50%	260	.0	250	0	250
001206 PUBLIC SWIMMING POOL PERMIT FEES:10% HQ TRANSFER	8,925	Ó	8,925	0	8,925
001206 DRINKING WATER PROGRAM OPERATIONS	99	0	99	0	99
001206 TANNING FACILITIES	327	0	327	0	327
001206 ONSITE SEWAGE TRAINING CENTER	1,050	0	1,050	0.	1,050
001206 MOBILE HOME & RV PARK FEES	1,401	Ó	1,401	0	1,401
FEES ASSESSED BY STATE OR FEDERAL RULES TOTAL	294,561	. 0	294,561	,0	294,561
				Altachment II F	Part II - Page 1 of 3

OKALOOSA COUNTY HEALTH DEPARTMENT

Part II. Sources of Contributions to County Health Department October 1, 2018 to September 30, 2019

Tru	te OHD et Rund	CHD T	otal CHD	Other	mes)
	cash) 1	rust Fund	(cash) C	ontribution	Total
5. OTHER CASH CONTRIBUTIONS - STATE:					
	0.	0	0	0	0
090001 DRAW DOWN FROM PUBLIC HEALTH UNIT	64,347	0	64,347	0	64,347
OTHER CASH CONTRIBUTION TOTAL	64,347	O	64,347	0	64,847
6. MEDICAID - STATE/COUNTY:					
001057 CHD CLINIC FEES	0	194,524	194,524	0	194,524
001147 CHD CLINIC FEES	0	1,233	1,233	0	1,233
001148 CHD CLINIC FEES	. 0	884,673	884,673	0	884,673
MEDICAID TOTAL	0	1,080,430	1,080,430	0	1,080,430
7. ALLOCABLE REVENUE - STATE:					
018000 CHD CLINIC FEES	1,450	0	1,450	0	1,450
031005 COASTAL BEACH QUALITY MONITORING	1,311	0	1,311	0	1,311
031005 COUNTY HEALTH SYSTEMS HOLDBACK	61,291	0	61,291	0	61,291
ALLOCABLE REVENUE TOTAL	64,052	0	64,052	0	64,052
8. OTHER STATE CONTRIBUTIONS NOT IN CHU TRUST FUND - STATE					
ADAP	0	0	.0	647,224	647,224
PHARMACY DRUG PROGRAM	0	0	10	51,263	51,263
WIC PROGRAM	0	0	0	3,491,592	3,491,592
BUREAU OF PUBLIC HEALTH LABORATORIES	0	0	0	23,684	23,684
IMMUNIZATIONS	0	.0	0	568,321	568,321
OTHER STATE CONTRIBUTIONS TOTAL	O'	0	0	4,782,084	4,782,084
9. DIRECT LOCAL CONTRIBUTIONS - BCC/TAX DISTRICT					
008005 CHD LOCAL REVENUE & EXPENDITURES	0	601,661	601,661	. 0	601,661
DIRECT COUNTY CONTRIBUTIONS TOTAL	0	601,661	601,661	0	601,661
10, FEES AUTHORIZED BY COUNTY ORDINANCE OR RESOLUTION · COUNTY					
001073 CHD CLINIC FEES	0	1,087,560	1,087,560	Ó	1,087,560
001077 CHD CLINIC FEES	0	56,708	56,708	0	56,708
001094 CHD LOCAL ENVIRONMENTAL FEES	0	214,120	214,120	0	214,120
001110 VITAL STATISTICS CERTIFIED RECORDS	0	257,201	257,201	0	257,201
FEES AUTHORIZED BY COUNTY TOTAL	0	1,615,589	1,615,589	0,	1,615,589
11. OTHER CASH AND LOCAL CONTRIBUTIONS - COUNTY					
001029 CHD CLINIC FEES	0	315,746	315,746	0	315,746
001090 CHD CLINIC FEES	0	1,308	1,308	0	1,308
005000 CHD LOCAL REVENUE & EXPENDITURES	0	4,500	4,500	0	4,500
007010 RYAN WHITE TITLE III · DIRECT TO CHD	0	249,400	249,400	0	249,400
007010 RYAN WHITE TITLE III - DIRECT TO CHD	0	78,037	78,037	0	78,037
011001 HEALTHY START DATA MANAGEMENT	0	1,904	1,904	0	1,904
090002 DRAW DOWN FROM PUBLIC HEALTH UNIT	. 0	108,451	108,451	0	108,451
OTHER CASH AND LOCAL CONTRIBUTIONS TOTAL	0	542,444	542,444	0	542,444

OKALOOSA COUNTY HEALTH DEPARTMENT

Part III, Sources of Contributions to County Health Department October 1, 2018 to September 80, 2019

Transfer of the second	ate CHD ust Fund (cash)	County OHD Trust Fund	Total CHD Trust Rund (cash)	Other Contribution	Total
	Maem	TT MONT NUME	Cuoni		· Hereit in and makes a color common s
12. ALLOCABLE REVENUE · COUNTY					
018000 CHD CLINIC FEES	Ó.	1,450	1,450	0	1,450
031005 COASTAL BEACH QUALITY MONITORING	0	1,311	1,311	. 0	1,311
031005 COUNTY HEALTH SYSTEMS HOLDBACK	0	61,291	61,291	0	61,291
COUNTY ALLOCABLE REVENUE TOTAL	0	64,052	64,052	0	64,052
13. BUILDINGS - COUNTY					
ANNUAL RENTAL EQUIVALENT VALUE	0	0	0	440,412	440,412
JANITORIAL	0	0	0	76,000	76,000
UTILITIES	Ö	ø	0	0	0
BUILDING MAINTENANCE	0	0	.0	0	0
GROUNDS MAINTENANCE	0	0	0:	0	0
INSURANCE	0	0	.0	0	0
OTHER (Specify)	0	0	0	0	0
OTHER (Specify)	0	0	0	O	. 0
BUILDINGS TOTAL	0	0	0	516,412	516,412
14. OTHER COUNTY CONTRIBUTIONS NOT IN CHD TRUST FUND · COUNTY					
EQUIPMENT / VEHICLE PURCHASES	Ö	0	0	·0	0
VEHICLE INSURANCE	Ö	0	0	0	0
VEHICLE MAINTENANCE	0	0	Ó	0	0
OTHER COUNTY CONTRIBUTION (SPECIFY)	0	o	0	9	0
OTHER COUNTY CONTRIBUTION (SPECIFY)	0	0	Ó	0	0
OTHER COUNTY CONTRIBUTIONS TOTAL	0	0	0	0	0
GRAND TOTAL CHD PROGRAM	4,167,554	3,904,176	8,071,730	5,298,496	13,370,226

OKALOOSA COUNTY HEALTH DEPARTMENT

Part III, Planned Staffing, Clients, Services and Expenditures By Program Service Area Within Each Level of Service October 1, 2018 to September 30, 2019

				Quar	terly Expen	liture Plan				
		Clients Sei Unite		let (2nd Whole dollar	8rd e only)	4th	State	County	Grand Total
A. COMMUNICABLE DISEASE CONTROL:								14 SESSE 20 SESSES	122-120-141-141-141-141-141-141-141-141-141-14	
IMMUNIZATION (101)	3,68	4,113	5,138	40,889	68,946	59,111	87,167	197,844	58,269	256,118
SEXUALLY TRANS, DIS. (102)	4.90	1,440	1,977	94,039	109,685	94,039	109,686	115,856	291,593	407,449
HIVAIDS PREVENTION (09A1)	1,01	0	1,097	14,737	17,189	14,737	17,189	63,852	0	63,852
HIVAIDS SURVEILLANCE (03A2)	0.00	0	0	0	0	Ó	Ö	0	Ŏ	0
HIV/AIDS PATIENT CARE (08A3)	11,38	239	1,097	821,618	465,110	401,618	465,110	136,754	1,616,702	1,653,450
ADAP (08A4)	0.62	91	558	8,244	9,615	8,244	9,615	35,718	0	35,718
ruberculosis (104)	1,03	42	163	21,670	25,276	21,670	25,276	93,892	0	93,89
COMM, DIS. SURV. (106)	5.97	0	2,856	57,848	103,876	89,059	135,088	117,221	268,660	385,87
HEPATITIS (109)	0.03	70	96	496	578	495	578	0	2,146	2,14
PREPAREDNESS AND RESPONSE (116)	4.59	0	151	194,949	102,410	79,949	77,411	393,428	61,291	454,71
REFUGEE HEALTH (118)	0.00	0	0	0	0	0	0	0	0	
VITAL RECORDS (180)	1.78	8,733	19,370	25,185	29,376	25,185	29,376	0	109,122	109,12
COMMUNICABLE DISEASE SUBTOTAL	84.99	14,728	32,503	779,674	932,061	794,107	956,496	1,154,565	2,307,773	3,462,33
B. PRIMARY CARE:										
CHRONIC DISEASE PREVENTION PRO (210)	1.12	1,837	158	18,305	21,351	18,305	21,352	79,313	0	79,31
WIC (21W1)	18.17	8,191	69,431	203,802	316,028	263,802	816,028	1,099,660	0	1,099,66
POBACCO USE INTERVENTION (212)	2.77	0	357	45,733	53,343	45,733	53,343	198,152	0	198,1
VIC BREASTFEEDING PEER COUNSELING (21W2)	1.72	O Ć	5,031	15,804	18,434	15,804	18 436	68,477	0	68,4
FAMILY PLANNING (223)	11.50	3,103	6,687	182,804	212,635	182,304	212,635	369,757	420,121	789,8
IMPROVED PREGNANCY OUTCOME (226)	0.00	·0	Ó	o	0	.0	0.	0.	0	
HEALTHY START PRENATAL (227)	0.06	6,216	28,548	592	691	692	692	0	2,567	2,5
COMPREHENSIVE CHILD HEALTH (229)	0.00	0	0	Ö	0	0	Ø	0	0	
HEALTHY START CHILD (231)	0.00	0	0	0	0	0	0	0	0	
SCHOOL HEALTH (234)	3.36	0	235,721	55,010	64,162	55,010	64,162	238,844	0	238.3
COMPREHENSIVE ADULT HEALTH (237)	0,22	213	271	3,441	4,014	3,441	4,014	0	14,910	14,9
COMMUNITY HEALTH DEVELOPMENT (238)	4.68	0	1,025	66,291	118,980	91,291	118,980	254,065	141,477	395,5
DENTAL HEALTH (240)	13.79	4,170	8,003.	175,083	247,535	211,750	297,534	216,695	715,207	931,9
PRIMARY CARE SUBTOTAL	57.39	23,730	339,132	766,365	1,057,173	888,032	1,107,175	2,524,463	1,294,282	3,818,7
C. ENVIRONMENTAL HEALTH:										
Water and Oneite Sewage Programs										
COSTAL BEACH MONITORING (347)	0,22	289	302	4,131	4,819	4,131	4,819	16,589	1,31,1	17,9
LIMITED USE PUBLIC WATER SYSTEMS (357)	0.16	12	42	2,804	3,270	2,804	3,270	9,753	2,395	12,
PUBLIC WATER SYSTEM (358)	0.00	Ó	0	0	0	0	0	0	0	
PRIVATE WATER SYSTEM (359)	0.09	0	36	1,260	1,470	1,260	1,470	0	5,460	5,
ONSITE SEWAGE TREATMENT & DISPOSAL (361)	4.73	1,150	2,179	66,764	89,536	76,764	99,536	176,107	156,493	332,
Group Total	5.20	1,451	2,559	74,959	99,095	84,959	109,095	202,449	165,659	368,
Facility Programs										
TATTOO FACILITY SERVICES (344)	0.00	0	0	0	0	0	0	0	Ò	
FOOD HYGIENE (348)	1,74	252	825	27,258	31,794	27,258	31,794	104,682	13,422	118,

OKALOOSA COUNTY HEALTH DEPARTMENT.

Part III, Planned Staffing, Clients, Services and Expenditures By Program Service Area Within Each Level of Service October 1, 2018 to September 30, 2019

				Quar	terly Expend	liture Plan				
		Cilente Ser		let (-2nd Whole dollar	3rd	4th	State	County	Grand Total
	(0.00)	Units !	Visite					SECTION STATE OF THE PARTY OF T		\$206.00051.000000.00000
BODY PIERCING FACILITIES SERVICES (349)	0,00	0	0	O	Q.	0	0	0	0	0
GROUP CARE FACILITY (851)	0.38	98	199	6,113	7,130	6,113	7,129	0	26,485	26,485
MIGRANT LABOR CAMP (352)	0.00	0	0	0	0	0	0	0	0	0
HOUSING & PUB. BLDG. (353)	0.00	0	10	0	Ö	.0	0	0	0	0
MOBILE HOME AND PARK (954)	0.70	117	419	10,953	12,775	10,953	12,774	47,455	0	47,455
POOLS/BATHING PLACES (360)	1.63	395	1,670	25,572	29,826	25,572	29,826	47,880	62,916	110,796
BIOMEDICAL WASTE SERVICES (364)	0,00	0	Ð	0	0	0	0	0	0	0
TANNING FACILITY SERVICES (369)	0.17	27	102	2,661	3,104	2,661	3,103	5,929	5,600	11,529
Group Total	4.62	889	3,215	72,557	84,629	72,557	84,626	205,946	108,423	314,369
Groundwater Contamination										
STORAGE TANK COMPLIANCE SERVICES (955)	0,00	.0	0	0	0	0	0	0	0	0
SUPER ACT SERVICES (956)	0.06	2	9	1,053	1,228	1,053	1,228	4,562	0	4,562
Group Total	0.06	2	9	1,053	1,228	1,053	1,228	4,562	0	4,562
Community Hygiene										
COMMUNITY ENVIR. HEALTH (345)	0,00	0	0	0	0	0	0	Ô	0	0
INJURY PREVENTION (346)	0.00	0	0	0	0	0	0	0	. 0	0
LEAD MONITORING SERVICES (850)	0.00	0	0	0	0	0	0	O	Ò	0
PUBLIC SEWAGE (862)	0.00	0.	0	0	0	0	0	0	0	0
SOLID WASTE DISPOSAL SERVICE (363)	0.00	Ó	0	0	0	0	0	0	0	0
SANITARY NUISANCE (365)	0.56	324	378	8,767	10,226	8,767	10,227	17,312	20,675	37,987
RABIES SURVEILLANCE (866)	0.10	48	36	- 8,112	2,630	1,112	1,631	6,121	7,364	13,485
ARBORVIRUS SURVEIL. (367)	0,00	Ó	.00	0	0	0	0	. 0	0	0
RODENT/ARTHROPOD CONTROL (368)	0.00	0	0	0	Ó	0	0.	0	0	0
WATER POLLUTION (370)	0.00	0	0.	0	0	0	0	0	0	0
INDOOR AIR (371)	0.00	0	0	0	0	0	0	0	0	0
RADIOLOGICAL HEALTH (372)	0.00	0	0	0	0	0	0	0	0	0
TOXIC SUBSTANCES (373)	0.00	0	0	0	0	0	0	0	0	0
Group Total	0.66	372	414	16,879	12,856	9,879	11,858	28,433	28,039	51,472
ENVIRONMENTAL HEALTH SUBTOTAL	10,54	2,714	6,197	165,448	197,808	168,448	206,807	436,390	302,121	788,511
D. NON-OPERATIONAL COSTS:										
NON-OPERATIONAL COSTS (599)	0.00	0	0	8,831	4,468	3,831	4,469	16,599	0	16,599
ENVIRONMENTAL HEALTH SURCHARGE (889)	0.00	0	0	6,639	7,748	6,639	7,743	28,764	0	28,764
MEDICAID BUYBACK (611)	0.00	0	0	1,563	1,823	1,563	1,824	6,773	0	6,773
NON-OPERATIONAL COSTS SUBTOTAL	0.00	0	0	12,033	14,034	12,033	14,036	52,136	0	52,136
TOTAL CONTRACT	102.92	41,172	377,832	1,723,520	2,201,076	1,862,620	2,284,514	4,167,554	3,904,176	8,071,730

Okaloosa Contract Management Variance Report for Period 10/01/2018 to 12/31/2018

Program	Reported FIEs	Planned	Variance FIE	Reported Clients/Units	Planned Clients/Units	K Variance Clients/Units	Reported Visits/Services	Planned Visics/Services	% Variance Visits/Services	Reported Expenditures	Planned Expenditures	* Variance Expenditures
Communicable Diseas	n Coetlen		FIE									
المراز الشي واستسلس وميان المواصلات	3.67	.3.68	-0.27	840	1.028	-18.31	****	219-1211-1-1-1-1-1-1-1-1-1-1-1-1-1-1-1-1	-10.78	\$38,612.42	\$40,889,00	-5.57
01:Immunization 02:Sexually Trans. Dis.	4.82	.3.66 4,90	-1.63	380	360	5.56	1,146 -579	1,285 494	17.15	597,783.51	\$94,039.00	3.98
O3:AIDS	11.33	13.01	-12.91		B3	-22.42	674	688	-2.03	\$350,814.23	\$344,599.00	1.80
04:Tuberculosis	0.84	1.03	-18.45	6 .	11	-42.86	35 ·	41	-11.66	\$18,979,98	\$21,670,00	-12.41
06:Comm. Dis. Surv.	6.86	5.97	14,91		0		346	714	-51,54	569,363.07	557,848.00	19.91
09:Hepatitis	0.00	0.03	-100.00	24	18	37.14	28	24	16.67	\$10.02	\$495.00	-97.98
16:Preparedness and		0.03	-,00,00			******	rance of the				3433.00	
Response	7.61	4.59	65.80	0	Û		39	-38	3.31	\$154,785.85	\$194,949.00	-20.60
18:Refugee Health	0.00	0.00		. 0	۵					\$0.00	\$0.00	
80:Vital Records	1.68	1.78	-5.62	1,970	2,183	-9.77	4,911	4,843	1,41	\$22,861,94	\$25,185,00	-9.22
ommunicable	an a said						Martin Propinsi					
sease Totals	36.81	34.99	5.20	3,284	3,682	-10.81	7,759	8,126	-4.51	5753,211.03	\$779,674,00	-33
rimary Care Section												
10:Chronic Disease Prevention Pro	1.40	1.12	25.00	.94	459	-79.53	25	40	-36,71	\$17,618.02	\$18,305.00	-3.75
12:Tobacco Use	2,58	2.77	-6.86	0	0		174	89	94,96	\$41,499,84	\$45,733.00	-9,26
21:WIC	18,53	19.89	-6,84	819	2,048	-60:00	10,703	14,616	-26.77	\$215,794.02	\$219,606.00	-1_74
23:Family Planning	10.91	11,50	-5.13	766	776	-1.26	1,688	1,647	2.50	\$185,919.07	\$182,304.00	1,98
25:Improved Pregnancy Outcome	0.00	0.00		Q	0	and the second of the second of the second of	0	C		\$0.00	\$0.00	
.27:Healthy Start Prenatal	0.07	0.06	16.67	442	1,554	-71.56	1,405	7,137	-80.31	\$1,010.69	\$592.00	70.72
29:Comprehensive Thild Health	0,00	0.00		Ó	0		0	0		50.00	\$0.00	
31:Healthy Start Child	0.01	0.00		154	0	And the section of th	682	a		\$248,00	\$0,00	
34:School Health	3.24	3.36	-3.57	C	0		72,485	58,930	23,00	\$47,364,77	\$55,010.00	-13,90
37:Comprehensive	90.0	0.22	-59-09	12	53	-66_20	20	68	-70.48	52,737.24	\$3,441.00	-20,45
38:Community Health evelopment	3,93	4.68	-16,03	ø	0		147.	256	-42:63	\$70,079.56	\$66,291,00	5.72
40:Dental Health	9.22	13.79	-33.14	1,078	1,043	3.41	1,705	2,501	-14.78	\$176,850.02	\$175,083.00	1,01
rimary Care Totals	49.98	57.39	-12.91	3,371	5,933	43:18	89,034	84,783	5.01	\$759,121.21	\$766,365.00	-0.95

1:Water & Doske	4.69	5.20		235	3	-35.22	395	640	-38.26	575,987.23	\$74,959.00	1.37
2:Facility Programs	5.34	4.62	15.58	318	777	43.08	LEY	26	-40.65	\$68,328.03	307.555,272	5.33
3: Groundwater Contamination Program	0.08	90.0	33.33	 o	, , ***	-100.00	•		300.00	52,224.97	\$1,053.00	172.25
4;Community-Hygrene	1.69	0.66	156.06	58	8	-4.30	161	፯	55.56	520,714.01	20°6/8/915	rr z
Environmental Health	11.80	3	#38	đ	6	R.S.	ğ	8	7	\$167.266.24 \$167.266.24	S165,48.00	5
								かんとうない はない はっていない これのない	· · · · · · · · · · · · · · · · · · ·		STORY OF STREET	

· ·



Okaloosa DE580 Analysis of Fund Equities Report Note: This report is based upon Schedule C, FIRS

and year-to-date FLAIR transactions as of 12/31/2018

Okaloosa CHD (643646) DE580 Analysis of Fund Equities Report for fiscal year 2018-2019 as of 12/31/2018 Actual Year-to-Date (through Dec)

OCA	OCA Title	Beginning Cash	Revenues YTD	Expenditures YTD	Certified Forward Expenditures YTD	Actual Cash YTD
State						
1E000	ON SITE SEWAGE DISPOSAL PERMIT FEES	289.20	5,957.60	6,184.00	0.00	62.80
10000	SANITATION CERTIFICATES (FOOD INSPECTION)	0.00	3,250.25	3,250.25	0.00	0.00
3S000	INSPECTIONS OF SUMMER FEEDING PROGRAM - DOE	0.00	1,485.00	167.52	0.00	1,317.48
4B000	AIDS PATIENT CARE	0.00	75,000.00	45,986.44	0.00	29,013.56
4BAPS	AIDS PREVENTION & SURVEILLANCE - GENERAL REVENUE	769.20	15,690.00	12,962.46	769.20	2,727.54
7F000	CHD - TB COMMUNITY PROGRAM	0.00	45,456.00	19,107.08	0.00	26,348.92
9V000	STATE UNDERGROUND PETROLEUM RESPONSE ACT	0.00	217.00	685.83	0.00	(468,83)
ADA19	AIDS DRUG ASSISTANCE PROGRAM ADMIN HQ	(4,409.00)	9,256.28	15,088.79	0.00	(10,241.51)
B9000	SEPTIC TANK RESEARCH SURCHARGE	25.00	885.00	910.00	0.00	0.00
BPC17	WIC BREASTFEEDING PEER COUNSELING PROG	(695.30)	6,011.46	4,357.49	1,018.22	(59.55)
BPC18	WIC BREASTFEEDING PEER COUNSELING PROG	0.00	0.00	17.66	0.00	(17.66)
BY000	SEPTIC TANK VARIANCE FEES 50%	(750.00)	0.00	0.00	0.00	(750.00)
CBM18	COASTAL BEACH WATER QUALITY MONITORING	(1,892.70)	3,486.66	1,214.72	379.24	0.00
CBM19	COASTAL BEACH WATER QUALITY MONITORING	0.00	3,532.84	3,936.59	0.00	(403.75)
CIP17	COMPREHENSIVE COMMUNITY CARDIO - PHBG	(7,583.82)	16,333,82	8,750.00	0.00	0.00
CIP18	COMPREHENSIVE COMMUNITY CARDIO - PHBG	0.00	1,798.85	7,180.81	0.00	(5,381.96)
DE017	CMS-MCH PURCHASED CLIENT SERVICES	(1,756.99)	6,756.99	0.00	5,000.00	0.00
DE018	CMS-MCH PURCHASED CLIENT SERVICES	0.00	2,249.55	3,633.67	0.00	(1,384.12)
DNSPJ	DENTAL SPECIAL INITIATIVE PROJECTS	0.00	4,482.00	592.00	0.00	3,890.00
ENVFE	CHD STATEWIDE ENVIRONMENTAL FEES	4,251.79	124,171.05	155,783.94	4,251.79	(31,612.89)
FMP18	FAMILY PLANNING TITLE X - GRANT	(31,434.81)	52,049.06	20,614.25	0.00	000
FMP19	FAMILY PLANNING TITLE X - GRANT	0.00	38,522.63	67,037,50	0.00	(28,514.87)
FMPGR	FAMILY PLANNING GENERAL REVENUE	0.00	59,085.00	8,444.27	0.00	50,640.73
IMM18	IMMUNIZATION ACTION PLAN	(205.11)	0.00	0.00	0.00	(205.11)
IMM19	IMMUNIZATION ACTION PLAN	0.00	25,634.15	32,062.35	0.00	(6,428.20)
K3000	PUBLIC SWIMMING POOL PERMIT FEES-10% HQ TRANSFER	1,637.50	1,250.00	2,887.50	0.00	0.00

M5000	DRINKING WATER PROGRAM OPERATIONS	0.00	72.00	72.00	0.00	0.00
MC237	MCH SPECIAL PRICT UNPLANNED PREGNANCY	0.00	4,760.24	4,760.24	0.00	0.00
MC238	MCH SPECIAL PRICT UNPLANNED PREGNANCY	0.00	40,223.72	44,511.53	0.00	(4,287.81)
NCGRV	CHD GENERAL REVENUE NON-CATEGORICAL	48,298.84	1,112,250.00	655,967.65	48,298.84	456,282.35
PCG00	PRIMARY CARE PROGRAM	0.00	183,798.00	89,727.98	0.00	94,070.02
PHCP8	BASE COMMUNITY PREPAREDNESS CAPABILITY	(4,241.03)	7,893.18	4.69	3,647.46	0.00
PHCP9	BASE COMMUNITY PREPAREDNESS CAPABILITY	0.00	38,474.40	41,462.28	0.00	(2,987.88)
PHEI8	BASE PUB HLTH SURVEILLANCE & EPI INVESTIGATION	1,198.66	1,240.12	400.98	2,037.80	0.00
PHEI9	BASE PUB HLTH SURVEILLANCE & EPI INVESTIGATION	0.00	13,372.76	16,476.69	0.00	(3,103.93)
PHVM7	BASE VOLUNTEER MANAGEMENT	150.34	(150.34)	0.00	00,00	0.00
R9000	TANNING FACILITIES	0.00	312.00	312.00	0.00	0.00
SCHGR	SCHOOL HEALTH SERVICES - GENERAL REVENUE	7,603.07	132,930.00	80,777.77	7,603.07	52,152,23
SEWTN	ONSITE SEWAGE TRAINING CENTER	20.00	410.00	420.00	0.00	10.00
TCI18	TOBACCO STATE AND COMMUNITY INTERVENTIONS	3,951.25	0.00	252.19	3,699.06	0.00
TCI19	TOBACCO STATE AND COMMUNITY INTERVENTIONS	0.00	113,016.00	60,809.80	0.00	52,206.20
UQ000	MOBILE HOME & RV PARK FEES	0.00	1,337.60	1,337.60	0.00	0.00
WIC18	WIC PROGRAM ADMINISTRATION	(33,664.55)	305,501.88	238,705.01	33,132.32	0.00
WIC19	WIC PROGRAM ADMINISTRATION	0.00	131,513.91	160,728.12	0.00	(29,214.21)
	mr 2 - 40.4.1	(40 400 40)	2 E00 E46 66	4 047 EQ4 CE	100 937 00	643 650 55
	State Total	(18,438.46)	2,589,516.66	1,817,581.65	109,837.00	643,659.55
Local		•				
Local CBWQM	State Total COASTAL BEACH QUALITY MONITORING	0.00	2,621.00	0.00	0.00	2,621.00
		0.00	2,621.00 0.00	0.00 17,582.00	0.00 0.00	2,621.00 (17,582.00)
CBWQM	COASTAL BEACH QUALITY MONITORING	0.00 0.00 353,408.59	2,621.00 0.00 1,206,225.98	0.00 17,582.00 994,124.27	0.00 0.00 72,431.57	2,621.00 (17,582.00) 493,078.73
CBWQM CHSHB	COASTAL BEACH QUALITY MONITORING COUNTY HEALTH SYSTEMS HOLDBACK CHD CLINIC FEES CHD LOCAL ENVIRONMENTAL FEES	0.00 0.00 353,408.59 309,369.99	2,621.00 0.00 1,206,225.98 92,909.75	0.00 17,582.00 994,124.27 69,830.13	0.00 0.00 72,431.57 18,112.21	2,621.00 (17,582.00) 493,078.73 314,337.40
CBWQM CHSHB CLFEE	COASTAL BEACH QUALITY MONITORING COUNTY HEALTH SYSTEMS HOLDBACK CHD CLINIC FEES CHD LOCAL ENVIRONMENTAL FEES HEALTHY START DATA MANAGEMENT	0.00 0.00 353,408.59 309,369.99 0.00	2,621.00 0.00 1,206,225.98 92,909.75 830.10	0.00 17,582.00 994,124.27 69,830.13 907.53	0.00 0.00 72,431.57 18,112.21 0.00	2,621.00 (17,582.00) 493,078.73 314,337.40 (77.43)
CBWQM CHSHB CLFEE ENVLF	COASTAL BEACH QUALITY MONITORING COUNTY HEALTH SYSTEMS HOLDBACK CHD CLINIC FEES CHD LOCAL ENVIRONMENTAL FEES	0.00 0.00 353,408.59 309,369.99 0.00 99,301.31	2,621.00 0.00 1,206,225.98 92,909.75 830.10 137,359.50	0.00 17,582.00 994,124.27 69,830.13 907.53 81,621.94	0.00 0.00 72,431.57 18,112.21 0.00 22,484.59	2,621.00 (17,582.00) 493,078.73 314,337.40 (77.43) 132,554.28
CBWQM CHSHB CLFEE ENVLF HSDMT	COASTAL BEACH QUALITY MONITORING COUNTY HEALTH SYSTEMS HOLDBACK CHD CLINIC FEES CHD LOCAL ENVIRONMENTAL FEES HEALTHY START DATA MANAGEMENT VITAL STATISTICS CERTIFIED RECORDS CHD LOCAL REVENUE & EXPENDITURES	0.00 0.00 353,408.59 309,369.99 0.00 99,301.31 (83,429.82)	2,621.00 0.00 1,206,225.98 92,909.75 830.10 137,359.50 354,092.05	0.00 17,582.00 994,124.27 69,830.13 907.53 81,621.94 248,482.82	0.00 0.00 72,431.57 18,112.21 0.00 22,484.59 16,847.01	2,621.00 (17,582.00) 493,078.73 314,337.40 (77.43) 132,554.28 5,332.40
CBWQM CHSHB CLFEE ENVLF HSDMT JV000	COASTAL BEACH QUALITY MONITORING COUNTY HEALTH SYSTEMS HOLDBACK CHD CLINIC FEES CHD LOCAL ENVIRONMENTAL FEES HEALTHY START DATA MANAGEMENT VITAL STATISTICS CERTIFIED RECORDS CHD LOCAL REVENUE & EXPENDITURES RYAN WHITE TITLE III - DIRECT TO CHD	0.00 0.00 353,408.59 309,369.99 0.00 99,301.31 (83,429.82) (6,234.76)	2,621.00 0.00 1,206,225.98 92,909.75 830.10 137,359.50 354,092.05 125,865.45	0.00 17,582.00 994,124.27 69,830.13 907.53 81,621.94 248,482.82 164,674.31	0.00 0.00 72,431.57 18,112.21 0.00 22,484.59 16,847.01 11,435.97	2,621.00 (17,582.00) 493,078.73 314,337.40 (77.43) 132,554.28 5,332.40 (56,479.59)
CBWQM CHSHB CLFEE ENVLF HSDMT JV000 LOGOV	COASTAL BEACH QUALITY MONITORING COUNTY HEALTH SYSTEMS HOLDBACK CHD CLINIC FEES CHD LOCAL ENVIRONMENTAL FEES HEALTHY START DATA MANAGEMENT VITAL STATISTICS CERTIFIED RECORDS CHD LOCAL REVENUE & EXPENDITURES RYAN WHITE TITLE III - DIRECT TO CHD	0.00 0.00 353,408.59 309,369.99 0.00 99,301.31 (83,429.82) (6,234.76) 0.00	2,621.00 0.00 1,206,225.98 92,909.75 830.10 137,359.50 354,092.05 125,865.45 0.00	0.00 17,582.00 994,124.27 69,830.13 907.53 81,621.94 248,482.82 164,674.31 0.00	0.00 0.00 72,431.57 18,112.21 0.00 22,484.59 16,847.01 11,435.97 0.00	2,621.00 (17,582.00) 493,078.73 314,337.40 (77.43) 132,554.28 5,332.40 (56,479.59) 0.00
CBWQM CHSHB CLFEE ENVLF HSDMT JV000 LOGOV RWT19	COASTAL BEACH QUALITY MONITORING COUNTY HEALTH SYSTEMS HOLDBACK CHD CLINIC FEES CHD LOCAL ENVIRONMENTAL FEES HEALTHY START DATA MANAGEMENT VITAL STATISTICS CERTIFIED RECORDS CHD LOCAL REVENUE & EXPENDITURES RYAN WHITE TITLE III - DIRECT TO CHD RYAN WHITE TITLE III - DIRECT TO CHD CHD SALE OF SERVICES IN OR OUTSIDE OF STATE GOVT	0.00 0.00 353,408.59 309,369.99 0.00 99,301.31 (83,429.82) (6,234.76) 0.00	2,621.00 0.00 1,206,225.98 92,909.75 830.10 137,359.50 354,092.05 125,865.45 0.00 0.00	0.00 17,582.00 994,124.27 69,830.13 907.53 81,621.94 248,482.82 164,674.31 0.00 (168.00)	0.00 0.00 72,431.57 18,112.21 0.00 22,484.59 16,847.01 11,435.97 0.00 0.00	2,621.00 (17,582.00) 493,078.73 314,337.40 (77.43) 132,554.28 5,332.40 (56,479.59) 0.00 168.00
CBWQM CHSHB CLFEE ENVLF HSDMT JV000 LOGOV RWT19 RWT20	COASTAL BEACH QUALITY MONITORING COUNTY HEALTH SYSTEMS HOLDBACK CHD CLINIC FEES CHD LOCAL ENVIRONMENTAL FEES HEALTHY START DATA MANAGEMENT VITAL STATISTICS CERTIFIED RECORDS CHD LOCAL REVENUE & EXPENDITURES RYAN WHITE TITLE III - DIRECT TO CHD RYAN WHITE TITLE III - DIRECT TO CHD CHD SALE OF SERVICES IN OR OUTSIDE OF STATE GOVT HURRICANE FLORENCE NORTH CAROLINA RESPONSE	0.00 0.00 353,408.59 309,369.99 0.00 99,301.31 (83,429.82) (6,234.76) 0.00 0.00	2,621.00 0.00 1,206,225.98 92,909.75 830.10 137,359.50 354,092.05 125,865.45 0.00 0.00	0.00 17,582.00 994,124.27 69,830.13 907.53 81,621.94 248,482.82 164,674.31 0.00 (168.00) 5,300.80	0.00 0.00 72,431.57 18,112.21 0.00 22,484.59 16,847.01 11,435.97 0.00 0.00	2,621.00 (17,582.00) 493,078.73 314,337.40 (77.43) 132,554.28 5,332.40 (56,479.59) 0.00 168.00 (5,300.80)
CBWQM CHSHB CLFEE ENVLF HSDMT JV000 LOGOV RWT19 RWT20 SALGS	COASTAL BEACH QUALITY MONITORING COUNTY HEALTH SYSTEMS HOLDBACK CHD CLINIC FEES CHD LOCAL ENVIRONMENTAL FEES HEALTHY START DATA MANAGEMENT VITAL STATISTICS CERTIFIED RECORDS CHD LOCAL REVENUE & EXPENDITURES RYAN WHITE TITLE III - DIRECT TO CHD RYAN WHITE TITLE III - DIRECT TO CHD CHD SALE OF SERVICES IN OR OUTSIDE OF STATE GOVT HURRICANE FLORENCE NORTH CAROLINA RESPONSE HURRICANE IRMA EXECUTIVE ORDER 17-235	0.00 0.00 353,408.59 309,369.99 0.00 99,301.31 (83,429.82) (6,234.76) 0.00 0.00 0.00	2,621.00 0.00 1,206,225.98 92,909.75 830.10 137,359.50 354,092.05 125,865.45 0.00 0.00 0.00	0.00 17,582.00 994,124.27 69,830.13 907.53 81,621.94 248,482.82 164,674.31 0.00 (168.00) 5,300.80 0.00	0.00 0.00 72,431.57 18,112.21 0.00 22,484.59 16,847.01 11,435.97 0.00 0.00 0.00	2,621.00 (17,582.00) 493,078.73 314,337.40 (77.43) 132,554.28 5,332.40 (56,479.59) 0.00 168.00 (5,300.80) 17.00
CBWQM CHSHB CLFEE ENVLF HSDMT JV000 LOGOV RWT19 RWT20 SALGS TSFLR	COASTAL BEACH QUALITY MONITORING COUNTY HEALTH SYSTEMS HOLDBACK CHD CLINIC FEES CHD LOCAL ENVIRONMENTAL FEES HEALTHY START DATA MANAGEMENT VITAL STATISTICS CERTIFIED RECORDS CHD LOCAL REVENUE & EXPENDITURES RYAN WHITE TITLE III - DIRECT TO CHD RYAN WHITE TITLE III - DIRECT TO CHD CHD SALE OF SERVICES IN OR OUTSIDE OF STATE GOVT HURRICANE FLORENCE NORTH CAROLINA RESPONSE	0.00 0.00 353,408.59 309,369.99 0.00 99,301.31 (83,429.82) (6,234.76) 0.00 0.00	2,621.00 0.00 1,206,225.98 92,909.75 830.10 137,359.50 354,092.05 125,865.45 0.00 0.00	0.00 17,582.00 994,124.27 69,830.13 907.53 81,621.94 248,482.82 164,674.31 0.00 (168.00) 5,300.80	0.00 0.00 72,431.57 18,112.21 0.00 22,484.59 16,847.01 11,435.97 0.00 0.00	2,621.00 (17,582.00) 493,078.73 314,337.40 (77.43) 132,554.28 5,332.40 (56,479.59) 0.00 168.00 (5,300.80)
CBWQM CHSHB CLFEE ENVLF HSDMT JV000 LOGOV RWT19 RWT20 SALGS TSFLR TSIRM	COASTAL BEACH QUALITY MONITORING COUNTY HEALTH SYSTEMS HOLDBACK CHD CLINIC FEES CHD LOCAL ENVIRONMENTAL FEES HEALTHY START DATA MANAGEMENT VITAL STATISTICS CERTIFIED RECORDS CHD LOCAL REVENUE & EXPENDITURES RYAN WHITE TITLE III - DIRECT TO CHD RYAN WHITE TITLE III - DIRECT TO CHD CHD SALE OF SERVICES IN OR OUTSIDE OF STATE GOVT HURRICANE FLORENCE NORTH CAROLINA RESPONSE HURRICANE IRMA EXECUTIVE ORDER 17-235	0.00 0.00 353,408.59 309,369.99 0.00 99,301.31 (83,429.82) (6,234.76) 0.00 0.00 17.00 0.00	2,621.00 0.00 1,206,225.98 92,909.75 830.10 137,359.50 354,092.05 125,865.45 0.00 0.00 0.00	0.00 17,582.00 994,124.27 69,830.13 907.53 81,621.94 248,482.82 164,674.31 0.00 (168.00) 5,300.80 0.00	0.00 0.00 72,431.57 18,112.21 0.00 22,484.59 16,847.01 11,435.97 0.00 0.00 0.00	2,621.00 (17,582.00) 493,078.73 314,337.40 (77.43) 132,554.28 5,332.40 (56,479.59) 0.00 168.00 (5,300.80) 17.00

PROCUREMENT/CONTRACT/LEASE INTERNAL COORDINATION SHEET

INTERNAL COOL	RDINATION SHEET (97-0025-H	b
Procurement/Contract/Lease Number:	Tracking Number: 3114-18	1
Procurement/Contractor/Lessee Name: 400	OH Grant Funded: YES_NO_X	
Purpose: CMMACK		
Date/Term; 9-30-19	1. GREATER THAN \$100,000	
Amount:	2. GREATER THAN \$50,000	
Department: RCC	3. 🔲 \$50,000 OR LESS	
Dept. Monitor Name: Horstad		
Purchasi Parangan	ng Review	
Procurement or Contract/Lease requirements a	re met: 0-10-18	
Purchasing Manager or designee Jeff Hyde	Date: <u>9-10-18</u> e, DeRita Mason	
2CFR Compliance	e Review (If required)	
Approved as written: No feel		
And the state of t	Date:	
Grants Coordinator Daniella	e Garcia	
Risk Manage	ement Review	
Approved as written:	Date: 9-13-18	
Kustalking Risk Manager or designee C Laura Porter o	99,9;	
County Alto	orney Review . 1 A	
Approved as written:	Date: Parsons or Designee	
The second secon	Date: 9-11-18	
County Attorney Gregory T. Ste	wart, Lynn Hoshihara, Kerry Parsons or Designee	
	a County approval: Finance	
Document has been received:		
	Date:	

DeRita Mason

From: Parsons, Kerry < KParsons@ngn-tally.com>

Sent: Tuesday, September 11, 2018 9:34 AM

To: DeRita Mason
Cc: Lynn Hoshihara

Subject: RE: FL Dept. of Health Contract Review

The annual Health Department contract is approved for legal purposes.

From: DeRita Mason [mailto:dmason@myokaloosa.com]

Sent: Monday, September 10, 2018 10:05 AM

To: Parsons, Kerry **Cc:** Lynn Hoshihara

Subject: FL Dept. of Health Contract Review

Please review and approve the attached.

Thank you,

DeRita



DeRita Mason
Contracts and Lease Coordinator
Okaloosa County Purchasing Department
5479A Old Bethel Road
Crestview, Florida 32536
(850) 689-5960
dmason@myokaloosa.com

CONTRACT # C97-0025-HD
DEPARTMENT OF HEALTH
OPERATION OF COUNTY HEALTH DEPARTMENT
EXPIRES: 09/30/19

CONTRACT BETWEEN OKALOOSA COUNTY BOARD OF COUNTY COMMISSIONERS AND

STATE OF FLORIDA DEPARTMENT OF HEALTH FOR OPERATION OF THE OKALOOSA COUNTY HEALTH DEPARTMENT CONTRACT YEAR 2018-2019

This contract is made and entered into between the State of Florida, Department of Health ("State") and the Okaloosa County Board of County Commissioners ("County"), through their undersigned authorities, effective October 1, 2018.

RECITALS

- A. Pursuant to Chapter 154, Florida Statutes, the intent of the legislature is to "promote, protect, maintain, and improve the health and safety of all citizens and visitors of this state through a system of coordinated county health department services."
- B. County Health Departments were created throughout Florida to satisfy this legislative intent through "promotion of the public's health, the control and eradication of preventable diseases, and the provision of primary health care for special populations."
- C. Okaloosa County Health Department ("CHD") is one of the created County Health Departments.
- D. It is necessary for the parties hereto to enter into this contract in order to ensure coordination between the State and the County in the operation of the CHD.

NOW THEREFORE, in consideration of the mutual promises set forth herein, the sufficiency of which are hereby acknowledged, the parties hereto agree as follows:

- 1. <u>RECITALS</u>. The parties mutually agree that the foregoing recitals are true and correct and incorporated herein by reference.
- 2. <u>TERM</u>. The parties mutually agree that this contract shall be effective from October 1, 2018, through September 30, 2019, or until a written contract replacing this contract is entered into between the parties, whichever is later, unless this contract is otherwise terminated pursuant to the termination provisions set forth in paragraph 8. below.
- 3. <u>SERVICES MAINTAINED BY THE CHD</u>. The parties mutually agree that the CHD shall provide those services as set forth on Part III of Attachment II hereof, in order to maintain the following three levels of service pursuant to section 154.01(2), Florida Statutes, as defined below:
- a. "Environmental health services" are those services which are organized and operated to protect the health of the general public by monitoring and regulating activities in the environment which may contribute to the occurrence or transmission of disease.

Environmental health services shall be supported by available federal, state and local funds and shall include those services mandated on a state or federal level. Examples of environmental health services include, but are not limited to, food hygiene, safe drinking water supply, sewage and solid waste disposal, swimming pools, group care facilities, migrant labor camps, toxic material control, radiological health, and occupational health.

- b. "Communicable disease control services" are those services which protect the health of the general public through the detection, control, and eradication of diseases which are transmitted primarily by human beings. Communicable disease services shall be supported by available federal, state, and local funds and shall include those services mandated on a state or federal level. Such services include, but are not limited to, epidemiology, sexually transmissible disease detection and control, HIV/AIDS, immunization, tuberculosis control and maintenance of vital statistics.
- c. "Primary care services" are acute care and preventive services that are made available to well and sick persons who are unable to obtain such services due to lack of income or other barriers beyond their control. These services are provided to benefit individuals, improve the collective health of the public, and prevent and control the spread of disease. Primary health care services are provided at home, in group settings, or in clinics. These services shall be supported by available federal, state, and local funds and shall include services mandated on a state or federal level. Examples of primary health care services include, but are not limited to: first contact acute care services; chronic disease detection and treatment; maternal and child health services; family planning; nutrition; school health; supplemental food assistance for women, infants, and children; home health; and dental services.
- 4. <u>FUNDING</u>. The parties further agree that funding for the CHD will be handled as follows:
- a. The funding to be provided by the parties and any other sources is set forth in Part II of Attachment II hereof. This funding will be used as shown in Part I of Attachment II.
 - i. The State's appropriated responsibility (direct contribution excluding any state fees, Medicaid contributions or any other funds not listed on the Schedule C) as provided in Attachment II, Part II is an amount not to exceed \$ 3,680,169 (State General Revenue, State Funds, Other State Funds and Federal Funds listed on the Schedule C). The State's obligation to pay under this contract is contingent upon an annual appropriation by the Legislature.
 - ii. The County's appropriated responsibility (direct contribution excluding any fees, other cash or local contributions) as provided in Attachment II, Part II is an amount not to exceed \$601,661 (amount listed under the "Board of County Commissioners Annual Appropriations section of the revenue attachment).
- b. Overall expenditures will not exceed available funding or budget authority, whichever is less, (either current year or from surplus trust funds) in any service category. Unless requested otherwise, any surplus at the end of the term of this contract in the County Health

Department Trust Fund that is attributed to the CHD shall be carried forward to the next contract period.

- c. Either party may establish service fees as allowed by law to fund activities of the CHD. Where applicable, such fees shall be automatically adjusted to at least the Medicaid fee schedule.
- d. Either party may increase or decrease funding of this contract during the term hereof by notifying the other party in writing of the amount and purpose for the change in funding. If the State initiates the increase/decrease, the CHD will revise the Attachment II and send a copy of the revised pages to the County and the Department of Health, Office of Budget and Revenue Management. If the County initiates the increase/decrease, the County shall notify the CHD. The CHD will then revise the Attachment II and send a copy of the revised pages to the Department of Health, Office of Budget and Revenue Management.
 - e. The name and address of the official payee to whom payments shall be made is:

County Health Department Trust Fund Okaloosa County 221 Hospital Dr. NE Fort Walton Beach, FL 32548

- 5. <u>CHD DIRECTOR/ADMINISTRATOR</u>. Both parties agree the director/administrator of the CHD shall be a State employee or under contract with the State and will be under the day-to-day direction of the Deputy Secretary for County Health Systems. The director/administrator shall be selected by the State with the concurrence of the County. The director/administrator of the CHD shall ensure that non-categorical sources of funding are used to fulfill public health priorities in the community and the Long Range Program Plan.
- 6. <u>ADMINISTRATIVE POLICIES AND PROCEDURES</u>. The parties hereto agree that the following standards should apply in the operation of the CHD:
- a. The CHD and its personnel shall follow all State policies and procedures, except to the extent permitted for the use of County purchasing procedures as set forth in subparagraph b., below. All CHD employees shall be State or State-contract personnel subject to State personnel rules and procedures. Employees will report time in the Health Management System compatible format by program component as specified by the State.
- b. The CHD shall comply with all applicable provisions of federal and state laws and regulations relating to its operation with the exception that the use of County purchasing procedures shall be allowed when it will result in a better price or service and no statewide Department of Health purchasing contract has been implemented for those goods or services. In such cases, the CHD director/administrator must sign a justification therefore, and all County purchasing procedures must be followed in their entirety, and such compliance shall be documented. Such justification and compliance documentation shall be maintained by the CHD in accordance with the terms of this contract. State procedures must be followed for all leases on facilities not enumerated in Attachment IV.

- c. The CHD shall maintain books, records and documents in accordance with the Generally Accepted Accounting Principles (GAAP), as promulgated by the Governmental Accounting Standards Board (GASB), and the requirements of federal or state law. These records shall be maintained as required by the Department of Health Policies and Procedures for Records Management and shall be open for inspection at any time by the parties and the public, except for those records that are not otherwise subject to disclosure as provided by law which are subject to the confidentiality provisions of paragraphs 6.i. and 6.k., below. Books, records and documents must be adequate to allow the CHD to comply with the following reporting requirements:
 - The revenue and expenditure requirements in the Florida Accounting Information Resource (FLAIR) System;
 - ii. The client registration and services reporting requirements of the minimum data set as specified in the most current version of the Client Information System/Health Management Component Pamphlet;
 - iii. Financial procedures specified in the Department of Health's Accounting Procedures Manuals, Accounting memoranda, and Comptroller's memoranda;
 - iv. The CHD is responsible for assuring that all contracts with service providers include provisions that all subcontracted services be reported to the CHD in a manner consistent with the client registration and service reporting requirements of the minimum data set as specified in the Client Information System/Health Management Component Pamphlet.
- d. All funds for the CHD shall be deposited in the County Health Department Trust Fund maintained by the state treasurer. These funds shall be accounted for separately from funds deposited for other CHDs and shall be used only for public health purposes in Okaloosa County.
- e. That any surplus/deficit funds, including fees or accrued interest, remaining in the County Health Department Trust Fund account at the end of the contract year shall be credited/debited to the State or County, as appropriate, based on the funds contributed by each and the expenditures incurred by each. Expenditures will be charged to the program accounts by State and County based on the ratio of planned expenditures in this contract and funding from all sources is credited to the program accounts by State and County. The equity share of any surplus/deficit funds accruing to the State and County is determined each month and at contract year-end. Surplus funds may be applied toward the funding requirements of each participating governmental entity in the following year. However, in each such case, all surplus funds, including fees and accrued interest, shall remain in the trust fund until accounted for in a manner which clearly illustrates the amount which has been credited to each participating governmental entity. The planned use of surplus funds shall be reflected in Attachment II, Part I of this contract, with special capital projects explained in Attachment V.

- f. There shall be no transfer of funds between the three levels of services without a contract amendment unless the CHD director/administrator determines that an emergency exists wherein a time delay would endanger the public's health and the Deputy Secretary for County Health Systems has approved the transfer. The Deputy Secretary for County Health Systems shall forward written evidence of this approval to the CHD within 30 days after an emergency transfer.
- g. The CHD may execute subcontracts for services necessary to enable the CHD to carry out the programs specified in this contract. Any such subcontract shall include all aforementioned audit and record keeping requirements.
- h. At the request of either party, an audit may be conducted by an independent CPA on the financial records of the CHD and the results made available to the parties within 180 days after the close of the CHD fiscal year. This audit will follow requirements contained in OMB Circular A-133 and may be in conjunction with audits performed by County government. If audit exceptions are found, then the director/administrator of the CHD will prepare a corrective action plan and a copy of that plan and monthly status reports will be furnished to the contract managers for the parties.
- i. The CHD shall not use or disclose any information concerning a recipient of services except as allowed by federal or state law or policy.
- j. The CHD shall retain all client records, financial records, supporting documents, statistical records, and any other documents (including electronic storage media) pertinent to this contract for a period of five (5) years after termination of this contract. If an audit has been initiated and audit findings have not been resolved at the end of five (5) years, the records shall be retained until resolution of the audit findings.
- k. The CHD shall maintain confidentiality of all data, files, and records that are confidential under the law or are otherwise exempted from disclosure as a public record under Florida law. The CHD shall implement procedures to ensure the protection and confidentiality of all such records and shall comply with sections 384.29, 381.004, 392.65 and 456.057, Florida Statutes, and all other state and federal laws regarding confidentiality. All confidentiality procedures implemented by the CHD shall be consistent with the Department of Health Information Security Policies, Protocols, and Procedures. The CHD shall further adhere to any amendments to the State's security requirements and shall comply with any applicable professional standards of practice with respect to client confidentiality.
- I. The CHD shall abide by all State policies and procedures, which by this reference are incorporated herein as standards to be followed by the CHD, except as otherwise permitted for some purchases using County procedures pursuant to paragraph 6.b.
- m. The CHD shall establish a system through which applicants for services and current clients may present grievances over denial, modification or termination of services. The CHD will advise applicants of the right to appeal a denial or exclusion from services, of failure to

take account of a client's choice of service, and of his/her right to a fair hearing to the final governing authority of the agency. Specific references to existing laws, rules or program manuals are included in Attachment I of this contract.

- n. The CHD shall comply with the provisions contained in the Civil Rights Certificate, hereby incorporated into this contract as Attachment III.
- o. The CHD shall submit quarterly reports to the County that shall include at least the following:
 - The DE385L1 Contract Management Variance Report and the DE580L1 Analysis of Fund Equities Report;
 - ii. A written explanation to the County of service variances reflected in the year end DE385L1 report if the variance exceeds or falls below 25 percent of the planned expenditure amount for the contract year. However, if the amount of the service specific variance between actual and planned expenditures does not exceed three percent of the total planned expenditures for the level of service in which the type of service is included, a variance explanation is not required. A copy of the written explanation shall be sent to the Department of Health, Office of Budget and Revenue Management.
- p. The dates for the submission of quarterly reports to the County shall be as follows unless the generation and distribution of reports is delayed due to circumstances beyond the CHD's control:
 - i. March 1, 2019 for the report period October 1, 2018 through December 31, 2018;
 - ii. June 1, 2019 for the report period October 1, 2018 through March 31, 2019;
 - iii. September 1, 2019 for the report period October 1, 2018 through June 30, 2019; and
 - iv. December 1, 2019 for the report period October 1, 2018 through September 30, 2019.

7. FACILITIES AND EQUIPMENT. The parties mutually agree that:

- a. CHD facilities shall be provided as specified in Attachment IV to this contract and the County shall own the facilities used by the CHD unless otherwise provided in Attachment IV.
- b. The County shall ensure adequate fire and casualty insurance coverage for County-owned CHD offices and buildings and for all furnishings and equipment in CHD offices through either a self-insurance program or insurance purchased by the County.

c. All vehicles will be transferred to the ownership of the County and registered as County vehicles. The County shall ensure insurance coverage for these vehicles is available through either a self-insurance program or insurance purchased by the County. All vehicles will be used solely for CHD operations. Vehicles purchased through the County Health Department Trust Fund shall be sold at fair market value when they are no longer needed by the CHD and the proceeds returned to the County Health Department Trust Fund.

8. TERMINATION.

- a. <u>Termination at Will</u>. This contract may be terminated by either party without cause upon no less than one-hundred eighty (180) calendar days notice in writing to the other party unless a lesser time is mutually agreed upon in writing by both parties. Said notice shall be delivered by certified mail, return receipt requested, or in person to the other party's contract manager with proof of delivery.
- b. <u>Termination Because of Lack of Funds</u>. In the event funds to finance this contract become unavailable, either party may terminate this contract upon no less than twenty-four (24) hours notice. Said notice shall be delivered by certified mail, return receipt requested, or in person to the other party's contract manager with proof of delivery.
- c. <u>Termination for Breach</u>. This contract may be terminated by one party, upon no less than thirty (30) days notice, because of the other party's failure to perform an obligation hereunder. Said notice shall be delivered by certified mail, return receipt requested, or in person to the other party's contract manager with proof of delivery. Waiver of breach of any provisions of this contract shall not be deemed to be a waiver of any other breach and shall not be construed to be a modification of the terms of this contract.

9. MISCELLANEOUS. The parties further agree:

- a. <u>Availability of Funds</u>. If this contract, any renewal hereof, or any term, performance or payment hereunder, extends beyond the fiscal year beginning July 1, 2019, it is agreed that the performance and payment under this contract are contingent upon an annual appropriation by the Legislature, in accordance with section 287.0582, Florida Statutes.
- b. <u>Contract Managers</u>. The name and address of the contract managers for the parties under this contract are as follows:

For the State:	For the County:
Laura Green	Gary Stanford
Name	Name
Business Manager	Finance Director
Title	Title
221 Hospital Dr. NE	101 E James Lee Blvd
Fort Walton Beach, FL 32548	Crestview, FL 32536
Address	Address

850) 344-0518	
Telephone	

(850) 689-5639 Telephone

If different contract managers are designated after execution of this contract, the name, address and telephone number of the new representative shall be furnished in writing to the other parties and attached to originals of this contract.

c. <u>Captions</u>. The captions and headings contained in this contract are for the convenience of the parties only and do not in any way modify, amplify, or give additional notice of the provisions hereof.

In WITNESS THEREOF, the parties hereto have caused this eight page contract, with its attachments as referenced, including Attachment I (two pages), Attachment II (six pages), Attachment III (one page), Attachment IV (one page), and Attachment V (one page), to be executed by their undersigned officials as duly authorized effective the 1st day of October, 2018.

BOARD OF COUNTY COMMISSIONERS FOR OKALOOSA COUNTY	STATE OF FLORIDA DEPARTMENT OF HEALTH
All the same of th	
SIGNED BY:	SIGNED BY:
NAME: Graham Fountain	NAME: Celeste Philip, MD, MPH
TITLE: Chairman	TITLE: Surgeon General and Secretary
DATE: 4/R/18	DATE: 16/25/13
ATTESTED TO:	
SIGNED BY: Say J. Stage	SIGNED BY: Could Could
NAME: لر, D. Peacock II	NAME: <u>Karen A. Chapman, MD, MPH</u>
TITLE: Clerk of Circuit Court	TITLE: CHD Director
DATE: 9//8//9	DATE: 917/18

OKALOOSA COUNTY HEALTH DEPARTMENT

PROGRAM SPECIFIC REPORTING REQUIREMENTS AND PROGRAMS REQUIRING COMPLIANCE WITH THE PROVISIONS OF SPECIFIC MANUALS

Some health services must comply with specific program and reporting requirements in addition to the Personal Health Coding Pamphlet (DHP 50-20), Environmental Health Coding Pamphlet (DHP 50-21) and FLAIR requirements because of federal or state law, regulation or rule. If a county health department is funded to provide one of these services, it must comply with the special reporting requirements for that service. The services and the reporting requirements are listed below:

	<u>Service</u>	Requirement			
1.	Sexually Transmitted Disease Program	Requirements as specified in F.A.C. 64D-3, F.S. 381 and F.S. 384.			
2.	Dental Health	Periodic financial and programmatic reports as specified by the program office.			
3,	Special Supplemental Nutrition Program for Women, Infants and Children (including the WIC Breastfeeding Peer Counseling Program)	Service documentation and monthly financial reports as specified in DHM 150-24* and all federal, state and county requirements detailed in program manuals and published procedures.			
4.	Healthy Start/ Improved Pregnancy Outcome	Requirements as specified in the 2007 Healthy Start Standards and Guidelines and as specified by the Healthy Start Coalitions in contract with each county health department.			
5.	Family Planning	Requirements as specified in Public Law 91-572, 42 U.S.C. 300, et seq., 42 CFR part 59, subpart A, 45 CFR parts 74 & 92, 2 CFR 215 (OMB Circular A-110) OMB Circular A-102, F.S. 381.0051, F.A.C. 64F-7, F.A.C. 64F-16, and F.A.C. 64F-19. Requirements and Guidance as specified in the Program Requirements for Title X Funded Family Planning Projects (Title X Requirements)(2014) and the Providing Quality Family Planning Services (QFP): Recommendations of CDC and the U.S. Office of Population Affairs published on the Office of Population Affairs website. Programmatic annual reports as specified by the program office as specified in the annual programmatic Scope of Work for Family Planning and Maternal Child Health Services, including the Family Planning Annual Report (FPAR), and other minimum guidelines as specified by the Policy Web Technical Assistance Guidelines.			
6.	Immunization	Periodic reports as specified by the department pertaining to immunization levels in kindergarten and/or seventh grade pursuant to instructions contained in the immunization Guidelines-Florida Schools, Childcare Facilities and Family Daycare Homes (DH Form 150-615) and Rule 64D-3.046, F.A.C. In addition, periodic reports as specified by the department pertaining to the surveillance/investigation of reportable vaccine-preventable diseases, adverse events, vaccine accountability, and assessment of immunization			

levels as documented in Florida SHOTS and supported by CHD Guidebook policies and technical assistance guidance. 7 **Environmental Health** Requirements as specified in Environmental Health Programs Manual 150-4* and DHP 50-21* 8. HIV/AIDS Program Requirements as specified in F.S. 384.25 and F.A.C. 64D-3.030 and 64D-3.031. Case reporting should be on Adult HIV/AIDS Confidential Case Report CDC Form DH2139 and Pediatric HIV/AIDS Confidential Case Report CDC Form DH2140. Requirements as specified in F.A.C. 64D-2 and 64D-3, F.S. 381 and F.S. 384. Socio-demographic and risk data on persons tested for HIV in CHD clinics should be reported on Lab Request DH Form 1628 in accordance with the Forms Instruction Guide. Requirements for the HIV/AIDS Patient Care programs are found in the Patient Care Contract Administrative Guidelines. Requirements as specified in the Florida School Health 9. School Health Services Administrative Guidelines (May 2012). Requirements as specified in F.S. 381,0056, F.S. 381,0057, F.S. 402,3026 and F.A.C. 64F-6. 10. Tuberculosis Tuberculosis Program Requirements as specified in F.A.C. 64D-3 and F.S. 392. General Communicable Disease Carry out surveillance for reportable communicable and other acute 11. diseases, detect outbreaks, respond to individual cases of Control reportable diseases, investigate outbreaks, and carry out communication and quality assurance functions, as specified in F.A.C. 64D-3, F.S. 381, F.S. 384 and the CHD Epidemiology Guide to Surveillance and Investigations. Programmatic and financial requirements as specified by the 12. Refugee Health Program program office.

*or the subsequent replacement if adopted during the contract period.

OKALOOSA COUNTY HEALTH DEPARTMENT

PART I. PLANNED USE OF COUNTY HEALTH DEPARTMENT TRUST FUND BALANCES

		Estimated State Share of CHD Trust Fund Balance	Estimated County Share of CHD Trust Fund Balance	Total	
1.	CHD Trust Fund Ending Balance 09/30/18				
			0 _	653994	653994
2.	Drawdown for Contract Year	•			
	October 1, 2018 to September 30, 2019			100000	40000
2	Special Conital Project use for Contract Veer		0	-102939	-102939
3.	Special Capital Project use for Contract Year October 1, 2018 to September 30, 2019				
	Collober 1, 2010 to deptember 00, 2019		0	0	0
4.	Balance Reserved for Contingency Fund				
	October 1, 2018 to September 30, 2019				
			0	551055	551055

Special Capital Projects are new construction or renovation projects and new furniture or equipment associated with these projects, and mobile health vans.

ATTACHMENITALE

PA ITI Spurces of contributions to Courte (February Department): every second of the Courte (February Department): every second of the Courte (February Department): every second of the Courte (February Department) and the Courte (Feb

Side (CHD) = College of the House of State (HD) = Side (CHD) = Side (HD) = Sid

LOREMAL REVENUE : STATE		(Capi) Tru	epikumit y	(dasis) C	dutribution	Total
105000 AIDS PREVENTION S SURVEILLANCE GENERAL REVENUE 20,020 0 20,020 0 20,020 0 10500 0 1050 0	1. GENERAL REVENUE · STATE					
105-09 ORD TE COMMINITY PERGRAM	015040 AIDS PATIENT CARE	100,000	0	100,000	0	100,000
15090 DENTAL PSECIAL INITIATIVE PROJECTS	015040 AIDS PREVENTION & SURVEILLANCE - GENERAL REVENUE	20,920	0	20,920	0	20,920
18-01 PAMMITY PLANNING GENERAL REVENUE	015040 CHD - TB COMMUNITY PROGRAM	60,607	0	60,607	0	60,607
15040 PHIMARY CARE PROGRAM 245,068 245,068 0 147,068 0 177,240 0	015040 DENTAL SPECIAL INITIATIVE PROJECTS	5,977	0	5,977	0	5,977
0.15040 SCHOOL HEALTH SERVICES GENERAL REVENUE 177,240 0 177,240 0 177,240 0 177,240 0 177,240 0 177,240 0 177,240 0 177,240 0 177,240 0 177,240 0 0 1,482,999 0 1,500 0 0 1,500 0 0 1,500 0 0 0,500	015040 FAMILY PLANNING GENERAL REVENUE	78,781	0	78,781	0	78,781
1.482,999 0	015040 PRIMARY CARE PROGRAM	245,068	0	245,068	0	245,068
2,171,692	015040 SCHOOL HEALTH SERVICES - GENERAL REVENUE	177,240	0	177,240	0	177,240
2. NON GENERAL REVENUE - STATE 015010 STATE UNDERGROUND PETROLEUM RESPONSE ACT 1,600 0 1,600 0 1,600 15010 TOPACCO STATE AND COMMUNITY INTERVENTIONS 150,688 0 156,688 0 156,688 NON GENERAL REVENUE TOTAL 182,188 0 152,188 0 152,188 0 152,188 8. FEDERAL FUNDS - STATE 07000 WIG BREASTFEEDING PEER COUNSELING PROG 48,871 0 48,871 0 48,871 07000 COASTAL BEACH WATER QUALITY MONITORING 11,660 0 11,660 0 11,660 07000 COASTAL BEACH WATER QUALITY MONITORING 11,660 0 10,660 0 16,842 07000 COASTAL BEACH WATER QUALITY MONITORING 11,660 0 10,650 0 35,000 07000 COMS-MCH FURCHASED CLIENT SERVICES 16,342 0 16,442 0 16,842 07000 FAMILY PLANNING TITLE X - GRANT 164,667 0 104,657 0 104,657 07000 IMMUNIKATION ACTION PLAN 43,423 0 43,423 0 43,423 07000 MG IN SPECIAL FIGT UNPLANNED PREGNANCY 48,440 0 48,440 0 48,440 0 48,440 07000 BASE COMMUNITY PREPAREDNESS CAPABILITY 93,834 0 93,534 0 93,534 07000 MG PERGRAM ADMINISTRATION 07000 BASE FURB HITH SURVELLANCE & EPI INVESTIGATION 48,039 0 48,099 0 45,089 07000 WIG PROGRAM ADMINISTRATION 086,933 0 888,933 0 888,933 0 888,933 0 888,933 0 988 PEDERAL FUNDS TOTAL 1,355,887 0 1,358,887 0 1,358,887 4. FEBS ASSESSED BY STATE OR FEDERAL RULES - STATE 001020 CHD STATEWIDE ENVIRONMENTAL PEES 104,660 0 140,460 0 140,460 001020 CHD STATEWIDE ENVIRONMENTAL PEES 194,680 0 125,049 0 125,049 001020 SANITATION CERTIFICATES (FOOD INSPECTION) 3,076 0 3,076 001020 SEPTIC TANK RESEARCH SURCHARGE 19,200 0 250 001020 SEPTIC TANK VARIANCE FEES 10% HQ TRANSFER 5,925 0 5,925 0 6,925 001020 THINING WATER PROGRAM OFERATIONS 9 9 0 99 001020 THINING SCILLIES - STATE 001020 CHD STATEWIDE ENVIRONMENTAL PEES 104,660 0 1,060 001020 CHD STATEWIDE ENVIRONMENTAL PEES 104,660 0 1,060 001020 SEPTIC TANK VARIANCE FEES 10% HQ TRANSFER 5,925 0 5,925 0 6,925 001020 THINING SCILLIES SERVICES 19,900 0 19,900 001020 THINING FACILITIES 3 389 0 389 0 380 001020 CHD STATEWIDE ENVIRONMENTAL PEES 104,660 0 1,060 001020 MODILE HOME & RV PARK FEES 10% 10,660 0 1,060 001020 MODILE HOME & RV PARK FEES 10% 10,660 0 1,060	015050 CHD GENERAL REVENUE NON-CATEGORICAL	1,482,999	0	1,482,999	0	1,482,999
15010 STATE UNDERGROUND PETROLEUM RESPONSE ACT	GENERAL REVENUE TOTAL	2,171,592	0	2,171,592		2,171,592
15010 TOBACCO STATE AND COMMUNITY INTERVENTIONS 150,688 0 150,688 0 150,688 NON GENERAL REVENUE TOTAL 152,188 0 152,188 0 152,188 S. PEDERAL FUNDS - STATE	2. NON GENERAL REVENUE - STATE					
NON GENERAL REVENUE TOTAL 182,188 0 162,188 0 182,188	015010 STATE UNDERGROUND PETROLEUM RESPONSE ACT	1,500	0	1,500	0	1,500
8. FEDERAL FUNDS - STATE 007000 VIG BREASTFEEDING PEER COUNSELING PROG	015010 TOBACCO STATE AND COMMUNITY INTERVENTIONS	150,688	0	160,688	0	150,688
007000 WIC BREASTFEEDING PEER COUNSELING PROG 48,671 0 48,671 0 48,671 007000 COASTAL BEACH WATER QUALITY MONITORING 11,060 0 11,060 0 11,060 007000 COMPREHENSIVE COMMUNITY CARDIO PHBG 35,000 0 35,000 0 35,000 007000 CMS-MCH PURCHASED CLIENT SERVICES 16,342 0 16,342 0 16,342 007000 FAMILY PLANNING TITLE X · GRANT 164,567 0 164,557 0 164,557 007000 IMMUNIZATION ACTION PLAN 43,423 0 43,423 0 43,423 007000 MCH SPECIAL PEJCT UNPLANNED PREGNANCY 48,440 0 48,440 0 48,440 007000 BASE COMMUNITY PREPAREDNESS CAPABILITY 36,534 0 95,534 0 93,584 007000 BASE PUB HILTH SURVEILLANCE & EPI INVESTIGATION 48,039 0 46,039 0 48,089 007000 WIC PROGRAM ADMINISTRATION 85,933 0 85,933 0 85,933	NON GENERAL REVENUE TOTAL	152,188	0	152,188	0	152,188
007000 WIC BREASTFEEDING PEER COUNSELING PROG 48,671 0 48,671 0 48,671 007000 COASTAL BEACH WATER QUALITY MONITORING 11,060 0 11,060 0 11,060 007000 COMPREHENSIVE COMMUNITY CARDIO PHBG 35,000 0 35,000 0 35,000 007000 CMS-MCH PURCHASED CLIENT SERVICES 16,342 0 16,342 0 16,342 007000 FAMILY PLANNING TITLE X · GRANT 164,567 0 164,557 0 164,557 007000 IMMUNIZATION ACTION PLAN 43,423 0 43,423 0 43,423 007000 MCH SPECIAL PEJCT UNPLANNED PREGNANCY 48,440 0 48,440 0 48,440 007000 BASE COMMUNITY PREPAREDNESS CAPABILITY 36,534 0 95,534 0 93,584 007000 BASE PUB HILTH SURVEILLANCE & EPI INVESTIGATION 48,039 0 46,039 0 48,089 007000 WIC PROGRAM ADMINISTRATION 85,933 0 85,933 0 85,933	s. Federal funds - State					
007000 COASTAL BEACH WATER QUALITY MONITORING 11,050 0 11,050 0 11,050 007000 COMPREHENSIVE COMMUNITY CARDIO · PHBG 35,000 0 35,000 0 35,000 0 35,000 0 35,000 0 35,000 0 35,000 0 35,000 0 35,000 0 35,000 0 35,000 0 35,000 0 35,000 0 35,000 0 16,342 0 16,342 0 16,342 0 16,342 0 16,557 0 156,567 0 165,567 0 165,567 0 165,567 0 165,567 0 165,657 0 165,657 0 165,657 0 165,657 0 165,657 0 165,657 0 165,657 0 165,657 0 165,657 0 165,657 0 165,657 0 165,657 0 165,657 0 165,657 0 165,657 0 165,657 0		48,571	0	48,571	0	48,571
007000 COMPREHENSIVE COMMUNITY CARDIO - PHBG 35,000 0 35,000 0 35,000 007000 CMS-MCH PURCHASED CLIENT SERVICES 16,342 0 16,342 0 16,342 0 16,342 0 16,342 0 16,342 0 16,342 0 16,342 0 16,342 0 16,342 0 16,342 0 16,4657 0 164,657 0 164,657 0 164,657 0 164,657 0 164,657 0 164,657 0 164,657 0 164,657 0 164,657 0 164,657 0 164,657 0 164,657 0 164,657 0 164,657 0 164,657 0 164,657 0 164,657 0 164,657 0 164,657 0 148,423 0 48,423 0 48,423 0 93,584 0 93,584 0 98,584 0 96,584 0 96,584 0 16,489 0 <td< td=""><td></td><td>11,050</td><td>0</td><td>11,050</td><td>0</td><td>11,050</td></td<>		11,050	0	11,050	0	11,050
007000 CMS-MCH PURCHASED CLIENT SERVICES 16,342 0 16,342 0 16,342 007000 FAMILY PLANNING TITLE X · GRANT 164,657 0 164,557 0 164,557 007000 IMMUNIZATION ACTION PLAN 43,423 0 43,423 0 43,423 007000 MCH SPECIAL PRICT UNPLANNED PREGNANCY 48,440 0 43,440 0 48,440 007000 BASE COMMUNITY PREPAREDNESS CAPABILITY 93,534 0 93,534 0 93,534 007000 BASE PUB HITH SURVEILLANCE & EPI INVESTIGATION 48,039 0 48,039 0 48,039 007000 WIC PROGRAM ADMINISTRATION 858,933 0 858,933 0 868,983 016075 INSPECTIONS OF SUMMER FEEDING PROGRAM · DOE 998 0 998 0 998 FEDERAL FUNDS TOTAL 1,358,887 0 1,368,887 0 1,368,887 4. FEES ASSESSED BY STATE OR FEDERAL RULES · STATE 0 125,049 0 125,049 0 125,049 0 125,049 0 125,049 0 125,049 0	•	35,000	0	35,000	0	35,000
007000 FAMILY PLANNING TITLE X · GRANT 164,667 0 164,557 0 154,587 007000 IMMUNIZATION ACTION PLAN 43,423 0 43,423 0 43,423 0 007000 MCH SPECIAL PRJCT UNPLANNED PREGNANCY 48,440 0 48,440 0 48,440 0 007000 BASE COMMUNITY PREPAREDNESS CAPABILITY 93,534 0 93,534 0 93,584 0 007000 BASE PUB HILT SURVEILLANCE & EPI INVESTIGATION 48,039 0 48,039 0 48,039 0 48,089 007000 WIC PROGRAM ADMINISTRATION 858,933 0 858,933 0 858,983 0 98 015075 INSPECTIONS OF SUMMER FEEDING PROGRAM · DOE 998 0 998 0 998 0 998 FEDERAL FUNDS TOTAL 1,358,887 0 1,358,837 0 1,368,887 4. FEES ASSESSED BY STATE OR FEDERAL RULES · STATE 0 1,368,887 001020 CHD STATEWIDE ENVIRONMENTAL FEES 125,049 0 125,049 0 125,049 001020 CHD STATEWIDE ENVIRONMENTAL FEES 140,460 0 140,460 0 140,460 001206 ON SITE SEWAGE DISPOSAL PERMIT FEES 12,126 0 12,125 0 12,126 001206 SAPITATION CERTIFICATES (FOOD INSPECTION) 3,076 <td></td> <td></td> <td>0</td> <td>16,342</td> <td>0</td> <td>16,342</td>			0	16,342	0	16,342
007000 IMMUNIZATION ACTION PLAN 43,423 0 43,423 0 43,423 007000 MCH SPECIAL PRICT UNPLANNED PREGNANCY 48,440 0 48,440 0 48,440 0 48,440 0 48,440 0 48,440 0 48,440 0 48,440 0 48,440 0 48,440 0 48,440 0 48,440 0 48,440 0 98,534 0 98,534 0 98,534 0 98,534 0 98,534 0 98,639 0 48,089 0 48,089 0 48,089 0 858,933 0 858,933 0 858,938 0 998 0 998 0 998 0 998 0 998 0 998 0 998 0 998 0 998 0 998 0 998 0 998 0 998 0 998 0 998 0 998 0 998 0		154,557	0	154,557	0	154,557
007000 MCH SPECIAL PRJCT UNPLANNED PREGNANCY 48,440 0 48,440 0 48,440 007000 BASE COMMUNITY PREPAREDNESS CAPABILITY 93,534 0 93,534 0 93,534 007000 BASE PUB HITH SURVEILLANCE & EPI INVESTIGATION 48,039 0 48,039 0 48,039 007000 WIC PROGRAM ADMINISTRATION 858,933 0 858,933 0 858,983 015075 INSPECTIONS OF SUMMER FEEDING PROGRAM · DOE 998 0 998 0 998 FEDERAL FUNDS TOTAL 1,358,887 0 1,358,887 0 1,358,887 0 1,358,887 4. FEES ASSESSED BY STATE OR FEDERAL RULES · STATE 3 0 1,250,499 0 125,049 0 125,049 0 125,049 0 125,049 0 125,049 0 125,049 0 125,049 0 125,049 0 125,049 0 125,049 0 125,049 0 125,049 0 125,049 0 125,049 0		43,423	0	43,423	0	48,423
007000 BASE COMMUNITY PREPAREDNESS CAPABILITY 93,534 0 93,594 0 93,584 007000 BASE PUB HITH SURVEILLANCE & EPI INVESTIGATION 48,039 0 48,039 0 48,039 007000 WIC PROGRAM ADMINISTRATION 858,933 0 858,933 0 858,983 015075 INSPECTIONS OF SUMMER FEEDING PROGRAM · DOE 998 0 998 0 998 FEDERAL FUNDS TOTAL 1,358,887 0 1,358,887 0 1,358,887 0 1,358,887 0 1,358,887 0 1,358,887 0 1,358,887 0 1,358,887 0 1,358,887 0 1,358,887 0 1,358,887 0 1,358,887 0 1,358,887 0 1,358,887 0 1,358,887 0 1,358,887 0 1,358,887 0 1,356,887 0 1,356,887 0 1,256,489 0 1,25,049 0 1,25,049 0 125,049 0 125,049 0 125,049 0 125,049		48,440	0	48,440	0	48,440
007000 BASE PUB HITH SURVEILLANCE & EPI INVESTIGATION 48,039 0 48,039 0 48,039 0 48,039 0 48,039 0 858,933 0 858,933 0 858,983 0 998 0 998 0 998 0 998 0 998 0 998 0 998 0 998 0 998 0 998 0 998 0 998 0 998 0 998 0 998 0 998 0 998 0 998 0 998 0 1988 0 998 0 1988 0 998 0 1988 0 998 0 1988 0 998 0 1988 0 1988 0 1988 0 1988 0 1368 0 1368,887 0 1,356,887 0 1,356,887 0 125,049 0 125,049 0 125,049 0 125,049 0 <td></td> <td>93,534</td> <td>0</td> <td>93,534</td> <td>0</td> <td>93,534</td>		93,534	0	93,534	0	93,534
007000 WIC PROGRAM ADMINISTRATION 858,933 0 858,933 0 998 015075 INSPECTIONS OF SUMMER FEEDING PROGRAM · DOE 998 0 998 0 998 FEDERAL FUNDS TOTAL 1,358,887 0 1,358,887 0 1,358,887 0 1,358,887 4. FEES ASSESSED BY STATE OR FEDERAL RULES · STATE UNDESTATEWIDE ENVIRONMENTAL FEES 126,049 0 125,049 0 125,049 0 126,049 0 125,049 0 125,049 0 126,049 0 126,049 0 126,049 0 125,049 0 126,049 0 126,049 0 126,049 0 126,049 0 126,049 0 126,049 0 126,049 0 126,049 0 126,049 0 126,049 0 126,049 0 126,049 0 126,049 0 126,049 0 126,049 0 126,049 0 126,049 0 126,049 0 126,049 0		48,039	0	48,039	0	48,039
15075 INSPECTIONS OF SUMMER FEEDING PROGRAM · DOE 998 0 998 0 998		858,933	0	858,933	. 0	858,988
4. FEES ASSESSED BY STATE OR FEDERAL RULES · STATE 01020 CHD STATEWIDE ENVIRONMENTAL FEES 125,049 0 125,049 0 125,049 001092 CHD STATEWIDE ENVIRONMENTAL FEES 140,460 0 140,460 0 140,460 001206 ON SITE SEWAGE DISPOSAL PERMIT FEES 12,125 0 12,125 0 12,125 001206 SANITATION CERTIFICATES (FOOD INSPECTION) 3,075 0 3,076 001206 SEPTIC TANK RESEARCH SURCHARGE 1,300 0 1,300 0 1,300 001206 SEPTIC TANK VARIANCE FEES 50% 250 0 250 0 250 001206 PUBLIC SWIMMING POOL PERMIT FEES-10% HQ TRANSFER 8,925 0 8,925 0 8,925 001206 DRINKING WATER PROGRAM OPERATIONS 99 0 99 0 99 001206 TANNING FACILITIES 389 0 389 0 389 001206 ONSITE SEWAGE TRAINING CENTER 1,050 0 1,050 0 1,050 001206 MOBILE HOME & RV PARK FEES 10.4101 0 1,401 0 1,401		998	0	998	0	998
001020 CHD STATEWIDE ENVIRONMENTAL FEES 125,049 0 125,049 0 125,049 001092 CHD STATEWIDE ENVIRONMENTAL FEES 140,460 0 12,525 0 12,626 0 3,076 0 3,076 0 1,300 0 1,300 0 1,300 0 1,300 0 1,300 0 1,300 0 1,926 0 8,925		1,358,887	0	1,358,887	0	1,358,887
001020 CHD STATEWIDE ENVIRONMENTAL FEES 125,049 0 125,049 0 125,049 001092 CHD STATEWIDE ENVIRONMENTAL FEES 140,460 0 12,525 0 12,626 0 3,076 0 3,076 0 1,300 0 1,300 0 1,300 0 1,300 0 1,300 0 1,300 0 1,926 0 8,925	A ERES ASSESSED BY STATE OR FEDERAL BILLES - STATE					
001092 CHD STATEWIDE ENVIRONMENTAL FEES 140,460 0 140,460 0 140,460 0 140,460 0 140,460 0 140,460 0 140,460 0 140,460 0 140,460 0 140,460 0 140,460 0 140,460 0 140,460 0 140,460 0 140,460 0 140,460 0 12,125 0 12,125 0 12,125 0 12,125 0 12,125 0 12,125 0 12,125 0 12,125 0 12,125 0 12,125 0 12,125 0 12,125 0 12,125 0 12,125 0 12,125 0 12,125 0 12,125 0 12,125 0 12,026 0 12,026 0 1,300 0 1,300 0 1,300 0 1,300 0 1,300 0 250 0 250 0 250 0 2,926 0 8,925		125.049	0	125,049	0	125,049
001206 ON SITE SEWAGE DISPOSAL PERMIT FEES 12,125 0 12,125 0 12,125 0 12,125 0 12,125 0 12,125 0 12,125 0 12,125 0 12,125 0 12,125 0 3,076 0 3,076 0 3,076 0 3,076 0 3,076 0 1,300 0 1,300 0 1,300 0 1,300 0 1,300 0 1,300 0 250 0 250 0 250 0 250 0 250 0 250 0 250 0 250 0 250 0 250 0 250 0 250 0 250 0 250 0 250 0 250 0 250 0 250 0 8,925 0 0 8,925 0 0 8,925 0 0 99 0 99 0 99 0 99 0 389 0 389 0 389 0 389 0 389 0 0			0	140,460	0	140,460
001206 SANITATION CERTIFICATES (FOOD INSPECTION) 3,075 0 3,075 0 3,076 001206 SEPTIC TANK RESEARCH SURCHARGE 1,300 0 1,800 0 1,300 001206 SEPTIC TANK VARIANCE FEES 50% 250 0 250 0 250 001206 PUBLIC SWIMMING POOL PERMIT FEES 10% HQ TRANSFER 8,926 0 8,925 0 8,925 001206 DRINKING WATER PROGRAM OPERATIONS 99 0 99 0 99 001206 TANNING FACILITIES 389 0 389 0 389 001206 ONSITE SEWAGE TRAINING CENTER 1,050 0 1,050 0 1,050 001206 MOBILE HOME & RV PARK FEES 1,401 0 1,401 0 1,401		•	0	12,125	0	12,125
001206 SEPTIC TANK RESEARCH SURCHARGE 1,300 0 1,800 0 1,300 001206 SEPTIC TANK VARIANCE FEES 50% 250 0 250 0 250 001206 PUBLIC SWIMMING POOL PERMIT FEES-10% HQ TRANSFER 8,925 0 8,925 0 8,925 0 8,925 001206 DRINKING WATER PROGRAM OPERATIONS 99 0 99 0 99 001206 TANNING FACILITIES 389 0 389 0 389 001206 ONSITE SEWAGE TRAINING CENTER 1,050 0 1,050 0 1,050 001206 MOBILE HOME & RV PARK FEES 1,401 0 1,401 0 1,401					0	3,076
001206 SEPTIC TANK VARIANCE FEES 50% 250 0 250 0 250 001206 PUBLIC SWIMMING POOL PERMIT FEES-10% HQ TRANSFER 8,925 0 8,925 0 8,925 0 8,925 0 99 0 99 0 99 0 99 0 99 0 99 0 99 0 389 0 389 0 389 0 389 0 389 0 389 0 1,050 0 1,050 0 1,050 0 1,050 0 1,401			0	1,800	0	1,300
001206 PUBLIC SWIMMING POOL PERMIT FEES-10% HQ TRANSFER 8,925 0 8,925 0 8,925 001206 DRINKING WATER PROGRAM OPERATIONS 99 0 99 0 99 001206 TANNING FACILITIES 389 0 389 0 389 001206 ONSITE SEWAGE TRAINING CENTER 1,050 0 1,050 0 1,050 001206 MOBILE HOME & RV PARK FEES 1,401 0 1,401 0 1,401		·	0	,	0	250
001206 DRINKING WATER PROGRAM OPERATIONS 99 0 99 0 99 001206 TANNING FACILITIES 389 0 389 0 389 001206 ONSITE SEWAGE TRAINING CENTER 1,050 0 1,050 0 1,050 001206 MOBILE HOME & RV PARK FEES 1,401 0 1,401 0 1,401			0	8,925	0	8,925
001206 TANNING FACILITIES 389 0 389 0 389 001206 ONSITE SEWAGE TRAINING CENTER 1,050 0 1,050 0 1,050 001206 MOBILE HOME & RV PARK FEES 1,401 0 1,401 0 1,401			0	99	0	99
001206 ONSITE SEWAGE TRAINING CENTER 1,050 0 1,050 0 1,050 0 1,050 0 1,050 0 1,050 0 1,050 0 1,050 0 1,401				389	0	389
001206 MOBILE HOME & RV PARK FEES 1,401 0 1,401 0 1,401	•				0	1,050
0 004 100			0	1,401	0	1,401
		•	0	294,123	0	294,123

OKALOGSA COUNTY, HEALTH DEPARTMENT TO SEE THE SECOND OF TH

UGDORNI 2018 (USB)		on of the control of	oiloud	oli en la companya de la companya d Companya de la companya de la compa	
	(cash)	Yust Fund	(dash)		Total
	0	0	0	0	0
090001 DRAW DOWN FROM PUBLIC HEALTH UNIT	0	0	0	0	0
OTHER CASH CONTRIBUTION TOTAL	0	0	0	0	0
6. MEDICAID - STATE/COUNTY:					
001057 CHD CLINIC FEES	0	194,624	194,524	0	194,524
001147 CHD CLINIC FEES	0	1,233	1,233	0	1,233
001148 CHD CLINIC FEES	0	985,218	985,218	0	985,218
MEDICAID TOTAL	0	1,180,975	1, 180,975	0	1,180,975
7. ALLOCABLE REVENUE · STATE:					
018000 CHD CLINIC FEES	1,450	0	1,450	0	1,450
081005 COUNTY HEALTH SYSTEMS HOLDBACK	61,291	0	61,291	0	61,291
ALLOCABLE REVENUE TOTAL	62,741	0	62,741	0	62,741
8, OTHER STATE CONTRIBUTIONS NOT IN CHD TRUST FUND · STATE					
ADAP	O	0	0	647,224	647,224
PHARMACY DRUG PROGRAM	0	0	0	51,263	51,263
WIC PROGRAM	0	0	0	3,491,592	3,491,592
BUREAU OF PUBLIC HEALTH LABORATORIES	0	0	'o	23,684	23,684
IMMUNIZATIONS	0	0	0	568,321	568,321
OTHER STATE CONTRIBUTIONS TOTAL	0	0	0	4,782,084	4,782,084
9. DIRECT LOCAL CONTRIBUTIONS · BCC/TAX DISTRICT					
008005 CHD LOCAL REVENUE & EXPENDITURES	0	601,661	601,661	0	601,661
DIRECT COUNTY CONTRIBUTIONS TOTAL	0	601,661	601,661	0	601,661
10. FEES AUTHORIZED BY COUNTY ORDINANCE OR RESOLUTION - COUNTY					
001078 CHD CLINIC FEES	0	769,156	769,156	0	769,156
001077 CHD CLINIC FEES	0	56,708	56,708	0	56,708
001094 CHD LOCAL ENVIRONMENTAL FEES	0	214,782	214,782	0	214,782
001110 VITAL STATISTICS CERTIFIED RECORDS	0	257,201	257,201	0	257,201
FEES AUTHORIZED BY COUNTY TOTAL	0	1,297,847	1,297,847	0	1,297,847
11. OTHER CASH AND LOCAL CONTRIBUTIONS - COUNTY				•	
001029 CHD CLINIC FEES	0	117,782	117,732	0	117,732
001090 CHD CLINIC FEES	0	1,308	1,308	0	1,808
005000 CHD LOCAL REVENUE & EXPENDITURES	0	4,500	4,500	0	4,500
007010 RYAN WHITE TITLE III · DIRECT TO CHD	0	234,110	234,110	0	234,110
007010 RYAN WHITE TITLE III · DIRECT TO CHD	0	78,037	78,037	0	78,037
011001 HEALTHY START DATA MANAGEMENT	0	1,904	1,904	0	1,904
090002 DRAW DOWN FROM PUBLIC HEALTH UNIT	0	102,939	102,939	0	102,939
OTHER CASH AND LOCAL CONTRIBUTIONS TOTAL	0	540,530	540,530	0	540,530
12. ALLOCABLE REVENUE · COUNTY					
018000 CHD CLINIC FEES	0	1,450	1,450	0	1,460
031005 COUNTY HEALTH SYSTEMS HOLDBACK	0	61,291	61,291	0	61,291
				Attachment_II_Par	1_II - Page 5 of 11

APPACHO APP	ALUH DEPAR FORTUNE B PRINCES SOLE SE FOR FOR SOLE SE FOR FOR FOR SOLE SE FOR FOR FOR SOLE SE FOR	MENTER STORY	ko (j. j.) Karonia		Total
COUNTY ALLOCABLE REVENUE TOTAL	0	62,741	62,741	0	62,741
13. BUILDINGS · COUNTY					
ANNUAL RENTAL EQUIVALENT VALUE	0	0	0	440,412	440,412
JANITORIAL	0	0	0	76,000	76,000
UTILITIES	0	0	0	0	0
BUILDING MAINTENANCE	0	0	0	. 0	0
GROUNDS MAINTENANCE	0	0	o	0	0
INSURANCE	0	0	0	0	0
OTHER (Specify)	0	0	0	0	0
OTHER (Specify)	0	0	0	0	0
BUILDINGS TOTAL	0	0	0	516,412	516,412
14. OTHER COUNTY CONTRIBUTIONS NOT IN CHD TRUST FUND · COUNTY					
EQUIPMENT / VEHICLE PURCHASES	0	0	. 0	0	0
VEHICLE INSURANCE	0	0	0	0	0
VEHICLE MAINTENANCE VEHICLE MAINTENANCE	0	0	0	0	. 0
OTHER COUNTY CONTRIBUTION (SPECIFY)	0	0	0	0	0
OTHER COUNTY CONTRIBUTION (SPECIFY)	0	0	0	0	0
OTHER COUNTY CONTRIBUTIONS TOTAL	0	0	0	0	0
CALIDA GOGALA GOALAMO ALGAM	,	•	-		
GRAND TOTAL CHD PROGRAM	4,039,531	3,683,754	7,723,285	5,298,496	13,021,781

Ogyanii 2018 () Septemberdo

5,19

0.00

1.75

Group Total

Facility Programs

TATTOO FACILITY SERVICES (344)

FOOD HYGIENE (948)

1,422

0

254

2.528

0

830

84.241

26.990

0

COMMUNICABLE DISEASE CONTROL: IMMUNIZATION (101) 3.73 4,169 5,208 56,197 65,547 56.197 66,548 124,311 119,178 243,489 SEXUALLY TRANS, DIS. (102) 4.95 1,455 1,997 171,870 199.882 171,370 199,882 250,033 492,471 742,504 HIV/AIDS PREVENTION (03A1) 1.097 17,179 17,179 63,816 0 14,729 14.729 Ð 1.01 63,816 HIV/AIDS SURVEILLANCE (03A2) 0.00 0 0 0 0 0 0 HIV/AIDS PATIENT CARE (03A3) 10.41 219 1,003 231,793 270.358 281,793 270,357 86.016 919,285 1,004,301 ADAP (03A4) 9.739 8.850 9.739 36,178 0.6291 558 8,350 0 36,178 TUBERCULOSIS (104) 1.08 42 163 21,848 25,484 21.848 25,484 94,664 94,664 COMM. DIS, SURV. (106) 4.88 0 2,335 81.017 94,496 81.017 94,496 115.046 235,980 351,026 HEPATITIS (109) 47 64 290 338 290 337 0 1.255 1.255 0.02PREPAREDNESS AND RESPONSE (116) 3.48 0 115 90,800 105,907 90,800 105,907 332,123 61,291 393,414 0 REFUGEE HEALTH (118) 0.00 0 Û O Ò Λ O Ω Δ VITAL RECORDS (180) 0 1.79 8,782 19 478 25,306 29,516 25,306 29,515 109,643 109,643 COMMUNICABLE DISEASE SUBTOTAL 31.92 14,805 32,018 701,700 818,446 701,700 818,444 1,101,187 1,939,103 3,040,290 PRIMARY CARE: 21,367 18,320 21,367 79,374 79,374 CHRONIC DISEASE PREVENTION PRO (210) 1.17 1.919 165 18.320 WIC (21W1) 18.32 8,259 58,872 253,416 295,578 258,416 295,578 1,097,988 0 1,097,988 196,761 TOBACCO USE INTERVENTION (212) 2,98 0 384 45,412 52.968 45,412 52,969 0 196,761 67,933 WIC BREASTFEEDING PEER COUNSELING (21W2) 5,060 18,288 15,679 18,287 67,933 15.679 1.73 0 183,520 214,054 183,520 214,059 377,575 417,572 795,147 FAMILY PLANNING (223) 11.60 3,130 6,644 0 0 0 IMPROVED PREGNANCY OUTCOME (226) 0.00 Ð 0 Đ 0 0 0 0 2,549 6,216 28,548 588 686 588 687 2.649 HEALTHY START PRENATAL (227) 0.06 0 0 0 Û 0 ۵ n COMPREHENSIVE CHILD HEALTH (229) 0.00 Ó 0 HEALTHY START CHILD (281) 0.00 0 0 0 O ٥ 0 Ð 0 236,571 63,686 64,601 63,684 236,571 SCHOOL HEALTH (234) 236,422 54.601 3.37 O COMPREHENSIVE ADULT HEALTH (237) 3,664 4,157 3,564 4,156 0 15,441 15,441 0.22 213 271 107.045 254.065 143 575 397,640 107.045 91,775 COMMUNITY HEALTH DEVELOPMENT (288) 4.72 0 1,034 91.775 162,861 231,678 270,224 231,678 270,223 841,452 1,003,803 DENTAL HEALTH (240) 11.03 3.335 6.401 1,048,049 2.472.618 1,420,589 3.893.207 1.048.052 898,653 PRIMARY CARE SUBTOTAL 55.20 23,072 338,801 898,553 C. ENVIRONMENTAL HEALTH: Water and Onsite Sawage Programs 17,618 4.743 17.618 0 4.743 4.066 COSTAL BEACH MONITORING (347) 0.19 260 261 4.066 9,753 2,293 12,046 LIMITED USE PUBLIC WATER SYSTEMS (357) 12 42 2,780 3,243 2,780 3,243 0.16 0 PUBLIC WATER SYSTEM (358) 0.00 0 0 θ 0 0 0 O ٥ 1,171 1,366 1,365 0 5,073 5,073 1.171 28 PRIVATE WATER SYSTEM (369) 0.07 O 88,906 76,224 88,906 174,122 166,138 380,260 ONSITE SEWAGE TREATMENT & DISPOSAL (361) 1,160 2,197 76,224 4.77

98.26B

31,480

a

84.241

26,990

0

98,257

31,479

0

201,493

0

80,959

0

35,980

364,997

116,939

0

163,504

ATTACHMENT.II'

CICALCOSA COUNTY HEALTHIDEPARTMENT

Part III', Planned Staffing Olienes, Services and Expenditures By Program Service Area: Within Eachtlevel of Service

Costoney 1,72018 to September 50 2018

			rvicea Visita	let	12gd (Whole doll	297 0 1	41h	State	County	Grand Total
BODY PIERCING FACILITIES SERVICES (349)	0.00	0	0	0	0	0	0	0	0	0
GROUP CARE FACILITY (351)	0,38	98	199	6,057	7,065	6,057	7,064	0	26,248	26,243
MIGRANT LABOR CAMP (852)	0.00	0	0	0	0	0	0	0	0	0
HOUSING & PUB. BLDG. (353)	0.00	0	0	0	0	0	0	0	0	Ò
MOBILE HOME AND PARK (354)	0.70	117	419	10,850	12,655	10,850	12,655	47,010	0	47,010
POOLS/BATHING PLACES (960)	1.72	417	1,762	26,632	31,063	26,632	31,062	49,865	65,524	115,389
BIOMEDICAL WASTE SERVICES (864)	0.00	0	0	. 0	0	0	0	0	0	0
TANNING FACILITY SERVICES (369)	0.17	27	102	2,714	3,166	2,714	3,167	6,458	5,303	11,761
Group Total	4.72	913	3,312	73,243	85,429	73,243	85,427	184,292	133,050	317,342
Groundwater Contamination										
STORAGE TANK COMPLIANCE SERVICES (955)	0.00	0	0	0	0	0	0	0	0	0
SUPER ACT SERVICES (866)	0.06	2	9	1,043	1,217	1,043	1,218	4,521	0	4,521
Group Total	0.06	2	9	1,043	1,217	1,043	1,218	4,621	0	4,521
Community Hygiene										
COMMUNITY ENVIR. HEALTH (845)	0.00	0	0	0	0	0	0	0	0	0
INJURY PREVENTION (346)	0.00	0	0	0	0	0	0	0	0	0
LEAD MONITORING SERVICES (350)	0.00	0	0	0	0	0	0	0	0	0
PUBLIC SEWAGE (362)	0.00	0	0	0	0	Ð	0	0	0	0
SOLID WASTE DISPOSAL SERVICE (969)	0.00	0	0	0	0	0	0	0	0	0
SANITARY NUISANCE (365)	0.56	324	378	8,686	10,131	8,686	10,132	17,312	20,323	37,635
RABIES SURVEILLANCE (366)	0.10	48	36	8,071	3,582	3,071	3,582	6,121	7,185	13,306
ARBORVIRUS SURVEIL. (967)	0.00	0	0	0	0	0	0	0	0	0
RODENT/ARTHROPOD CONTROL (368)	0.00	0	0	0	0	0	0	0	0	0
WATER POLLUTION (870)	0.00	0	0	0	0	0	0	0	0	0
INDOOR AIR (371)	0,00	0	0	0	0	0	o ·	0	0	0
RADIOLOGICAL HEALTH (372)	0.00	0	0	0	0	. 0	0	0	0	0
TOXIC SUBSTANCES (373)	0.00	0	0	0	0	0	0	0	0	0
Group Total	0.66	872	414	11,757	13,713	11,757	13,714	28,433	27,508	50,941
ENVIRONMENTAL HEALTH SUBTOTAL	10,68	2,709	6,268	170,284	198,617	170,284	198,616	419,789	324,062	737,801
D. NON-OPERATIONAL COSTS:										
NON-OPERATIONAL COSTS (599)	0,00	0	0	3,831	4,469	8,831	4,469	16,600	0	16,600
ENVIRONMENTAL HEALTH SURCHARGE (899)	0.00	0	0	6,604	7,703	6,604	7,703	28,614	0	28,614
MEDICAID BUYBACK (611)	0.00	0	0	1,568	1,823	1,563	1,824	6,773	0	6,773
NON-OPERATIONAL COSTS SUBTOTAL	0.00	0	0	11,998	18,995	11,998	18,996	51,987	0	51,987
TOTAL CONTRACT	97.75	40,586	377,082	1,782,595	2,079,110	1,782,535	2,079,105	4,039,531	3,683,754	7,723,285

OKALOOSA COUNTY HEALTH DEPARTMENT CIVIL RIGHTS CERTIFICATE

The applicant provides this assurance in consideration of and for the purpose of obtaining federal grants, loans, contracts (except contracts of insurance or guaranty), property, discounts, or other federal financial assistance to programs or activities receiving or benefiting from federal financial assistance. The provider agrees to complete the Civil Rights Compliance Questionnaire, DH Forms 946 A and B (or the subsequent replacement if adopted during the contract period), if so requested by the department.

The applicant assures that it will comply with:

- Title VI of the Civil Rights Act of 1964, as amended, 42 U.S.C., 2000 Et seq., which prohibits
 discrimination on the basis of race, color or national origin in programs and activities receiving or
 benefiting from federal financial assistance.
- Section 504 of the Rehabilitation Act of 1973, as amended, 29 U.S.C. 794, which prohibits discrimination
 on the basis of handicap in programs and activities receiving or benefiting from federal financial
 assistance.
- Title IX of the Education Amendments of 1972, as amended, 20 U.S.C. 1681 et seq., which prohibits
 discrimination on the basis of sex in education programs and activities receiving or benefiting from
 federal financial assistance.
- 4. The Age Discrimination Act of 1975, as amended, 42 U.S.C. 6101 et seq., which prohibits discrimination on the basis of age in programs or activities receiving or benefiting from federal financial assistance.
- 5. The Omnibus Budget Reconciliation Act of 1981, P.L. 97-35, which prohibits discrimination on the basis of sex and religion in programs and activities receiving or benefiting from federal financial assistance.
- 6. All regulations, guidelines and standards lawfully adopted under the above statutes. The applicant agrees that compliance with this assurance constitutes a condition of continued receipt of or benefit from federal financial assistance, and that it is binding upon the applicant, its successors, transferees, and assignees for the period during which such assistance is provided. The applicant further assures that all contracts, subcontractors, subgrantees or others with whom it arranges to provide services or benefits to participants or employees in connection with any of its programs and activities are not discriminating against those participants or employees in violation of the above statutes, regulations, guidelines, and standards. In the event of failure to comply, the applicant understands that the grantor may, at its discretion, seek a court order requiring compliance with the terms of this assurance or seek other appropriate judicial or administrative relief, to include assistance being terminated and further assistance being denied.

Attachment IV

Fiscal Year - 2018 - 2019

Okaloosa County Health Department

Facilities Utilized by the County Health Department

Complete Location	Facility Description	Lease/	Type of	Complete	SQ	Employee
(Street Address, City, Zip)	And Offical Building	Agreement	Agreement	Legal Name	Feet	Count
1	Name (if applicable)	Number	(Private Lease thru	of Owner		(FTE/OPS/
	(Admin, Clinic, Envn Hlth,		State or County, other-	,		Contract)
	etc.)		please define)			
221 Hospital Drive Northeast	Med Svcs, Env Hith, Epi, CHI,					
Fort Walton Beach, Florida 32548	PHP, WIC 525A	N/A	County In-kind	Okaloosa County	34599	83
215 Hospital Drive Northeast Fort Walton Beach, Florida 32548	Med Svcs, Tob Prev, School Hith 525C	N/A	County In-kind	Okaloosa County	3132	o
810 East James Lee Boulevard	Med Svcs, Dental, Env Hith,			-		
Crestview, Florida 32539	WIC 013A	N/A	County In-kind	Okaloosa County	10052	25
				Aretherical		
				- Annual Control of the Control of t		

				<u> </u>		
						T-44
						·_ ·-

Facility - a fixed site managed by DOH/CHD personnel for the purpose of providing or supporting public health services. Includes county-owned, state-owned, and leased facilities. Includes DOH/CHD warehouse and administrative sites. Includes facilities managed by DOH/CHD that may be shared with other organizations.

Does not include schools, jails or other facilities where DOH/CHD staff are out-posted or sites where services are provided on an episodic basis.

Attachment_IV - Page 10 of 11

ATTACHMENT V . OKALOOSA COUNTY HEALTH DEPARTMENT SPECIAL PROJECTS SAVINGS PLAN

CASH RESERVED OR ANTICIPATED TO BE RESERVED FOR PROJECTS

CONTRACT YEAR	STATE		COUNT	Y		TOTAL	
2017-2018*	\$	0	\$	0	\$	···········	0
2018-2019**	\$	0	\$	0	\$		0
2019-2020***	\$	0	\$	0	\$	·····	0
2020-2021***	\$	0	\$	<u> </u>	\$		0
PROJECT TOTAL	\$	0	\$	0	\$		0
	SPECIAL PROJECTS	S CONSTRU	OCTION/RENOVATION P	LAN			
PROJECT NUMBER:	***		- Add Lately and The Control of the				
PROJECT NAME:							
LOCATION/ADDRESS:							
PROJECT TYPE:	NEW BUILDING		ROOFING				
	RENOVATION		PLANNING STUDY	<u></u>			
	NEW ADDITION		OTHER				
SQUARE FOOTAGE:		0					
PROJECT SUMMARY: Desc	ribe scope of work in reas	onable deta	li.				
START DATE (Initial expenditure of funds)	•						
COMPLETION DATE:							
DESIGN FEES:	\$	0					
CONSTRUCTION COSTS:	\$	0					
FURNITURE/EQUIPMENT:	\$	0					
TOTAL PROJECT COST:	\$	0					
COST PER SQ FOOT:	S	O					

Special Capital Projects are new construction or renovation projects and new furniture or equipment associated with these projects and mobile health vans.

^{*} Cash balance as of 9/30/18

^{**} Cash to be transferred to FCO account.

^{***} Cash anticipated for future contract years.

EXHIBIT B

CONTRACT, LEASE, AGREEMENT CONTROL FORM

Date:

11/5/15

Š.

CONFRACTOR 97 8025-200 FLOEPT, OF HEALTH DEPT. OKACOOSA CO. HEALTH DEPT.

4 1821

Contract/Lease Control #: C97-0025-HD

Bid #: N/A

Contract/Lease Type: CONTRACT

Award To/Lessee: FL DEPT OF HEALTH/OKALOOSA COUNTY HEALTH DEPT

Lessor:

Effective Date: 10/1/2004

Term: EXPIRES, 9/30/2016

Description of Contract/Lease: HEALTH DEPT FUNDING

Department Manager: HEALTH DEPARTMENT

Department Monitor: K. CHAPMAN

Monitor's Telephone #: 833-9240

Monitor's FAX #: 833-9252

Date Closed:

CONTRACT BETWEEN OKALOOSA COUNTY BOARD OF COUNTY COMMISSIONERS AND

STATE OF FLORIDA DEPARTMENT OF HEALTH FOR OPERATION OF THE OKALOOSA COUNTY HEALTH DEPARTMENT CONTRACT YEAR 2016-2017

This contract is made and entered into between the State of Florida, Department of Health ("State") and the Okaloosa County Board of County Commissioners ("County"), through their undersigned authorities, effective October 1, 2016.

RECITALS

- A. Pursuant to Chapter 154, Florida Statutes, the intent of the legislature is to "promote, protect, maintain, and improve the health and safety of all citizens and visitors of this state through a system of coordinated county health department services."
- B. County Health Departments were created throughout Florida to satisfy this legislative intent through "promotion of the public's health, the control and eradication of preventable diseases, and the provision of primary health care for special populations."
- C. Okaloosa County Health Department ("CHD") is one of the created County Health Departments.
- D. It is necessary for the parties hereto to enter into this contract in order to ensure coordination between the State and the County in the operation of the CHD.

NOW THEREFORE, in consideration of the mutual promises set forth herein, the sufficiency of which are hereby acknowledged, the parties hereto agree as follows:

- 1. <u>RECITALS</u>. The parties mutually agree that the forgoing recitals are true and correct and incorporated herein by reference.
- 2. <u>TERM</u>. The parties mutually agree that this contract shall be effective from October 1, 2016, through September 30, 2017, or until a written contract replacing this contract is entered into between the parties, whichever is later, unless this contract is otherwise terminated pursuant to the termination provisions set forth in paragraph 8. below.
- 3. <u>SERVICES MAINTAINED BY THE CHD</u>. The parties mutually agree that the CHD shall provide those services as set forth on Part III of Attachment II hereof, in order to maintain the following three levels of service pursuant to section 154.01(2), Florida Statutes, as defined below:
- a. "Environmental health services" are those services which are organized and operated to protect the health of the general public by monitoring and regulating activities in the environment which may contribute to the occurrence or transmission of disease.

Environmental health services shall be supported by available federal, state and local funds and shall include those services mandated on a state or federal level. Examples of environmental health services include, but are not limited to, food hygiene, safe drinking water supply, sewage and solid waste disposal, swimming pools, group care facilities, migrant labor camps, toxic material control, radiological health, and occupational health.

- b. "Communicable disease control services" are those services which protect the health of the general public through the detection, control, and eradication of diseases which are transmitted primarily by human beings. Communicable disease services shall be supported by available federal, state, and local funds and shall include those services mandated on a state or federal level. Such services include, but are not limited to, epidemiology, sexually transmissible disease detection and control, HIV/AIDS, immunization, tuberculosis control and maintenance of vital statistics.
- c. "Primary care services" are acute care and preventive services that are made available to well and sick persons who are unable to obtain such services due to lack of income or other barriers beyond their control. These services are provided to benefit individuals, improve the collective health of the public, and prevent and control the spread of disease. Primary health care services are provided at home, in group settings, or in clinics. These services shall be supported by available federal, state, and local funds and shall include services mandated on a state or federal level. Examples of primary health care services include, but are not limited to: first contact acute care services; chronic disease detection and treatment; maternal and child health services; family planning; nutrition; school health; supplemental food assistance for women, infants, and children; home health; and dental services.
- 4. <u>FUNDING</u>. The parties further agree that funding for the CHD will be handled as follows:
- a. The funding to be provided by the parties and any other sources is set forth in Part II of Attachment II hereof. This funding will be used as shown in Part I of Attachment II.
 - i. The State's appropriated responsibility (direct contribution excluding any state fees, Medicaid contributions or any other funds not listed on the Schedule C) as provided in Attachment II, Part II is an amount not to exceed \$3,503,320 (State General Revenue, State Funds, Other State Funds and Federal Funds listed on the Schedule C). The State's obligation to pay under this contract is contingent upon an annual appropriation by the Legislature.
 - ii. The County's appropriated responsibility (direct contribution excluding any fees, other cash or local contributions) as provided in Attachment II, Part II is an amount not to exceed \$701,661 (amount listed under the "Board of County Commissioners Annual Appropriations section of the revenue attachment).
- b. Overall expenditures will not exceed available funding or budget authority, whichever is less, (either current year or from surplus trust funds) in any service category. Unless requested otherwise, any surplus at the end of the term of this contract in the County Health

Department Trust Fund that is attributed to the CHD shall be carried forward to the next contract period.

- c. Either party may establish service fees as allowed by law to fund activities of the CHD. Where applicable, such fees shall be automatically adjusted to at least the Medicaid fee schedule.
- d. Either party may increase or decrease funding of this contract during the term hereof by notifying the other party in writing of the amount and purpose for the change in funding. If the State initiates the increase/decrease, the CHD will revise the Attachment II and send a copy of the revised pages to the County and the Department of Health, Office of Budget and Revenue Management. If the County initiates the increase/decrease, the County shall notify the CHD. The CHD will then revise the Attachment II and send a copy of the revised pages to the Department of Health, Office of Budget and Revenue Management.
 - e. The name and address of the official payee to whom payments shall be made is:

County Health Department Trust Fund Okaloosa County 221 Hospital Dr. NE Fort Walton Beach, FL 32548

- 5. <u>CHD DIRECTOR/ADMINISTRATOR</u>. Both parties agree the director/administrator of the CHD shall be a State employee or under contract with the State and will be under the day-to-day direction of the Deputy Secretary for County Health Systems. The director/administrator shall be selected by the State with the concurrence of the County. The director/administrator of the CHD shall ensure that non-categorical sources of funding are used to fulfill public health priorities in the community and the Long Range Program Plan. A report detailing the status of public health as measured by outcome measures and similar indicators will be sent by the CHD director/administrator to the parties no later than October 1 of each year (*This is the standard quality assurance "County Health Profile" report located on the Division of Public Health Statistics and Performance Management Intranet site*).
- 6. <u>ADMINISTRATIVE POLICIES AND PROCEDURES</u>. The parties hereto agree that the following standards should apply in the operation of the CHD:
- a. The CHD and its personnel shall follow all State policies and procedures, except to the extent permitted for the use of County purchasing procedures as set forth in subparagraph b., below. All CHD employees shall be State or State-contract personnel subject to State personnel rules and procedures. Employees will report time in the Health Management System compatible format by program component as specified by the State.
- b. The CHD shall comply with all applicable provisions of federal and state laws and regulations relating to its operation with the exception that the use of County purchasing procedures shall be allowed when it will result in a better price or service and no statewide Department of Health purchasing contract has been implemented for those goods or services. In such cases, the CHD director/administrator must sign a justification therefore, and all County purchasing procedures must be followed in their entirety, and such

compliance shall be documented. Such justification and compliance documentation shall be maintained by the CHD in accordance with the terms of this contract. State procedures must be followed for all leases on facilities not enumerated in Attachment IV.

- c. The CHD shall maintain books, records and documents in accordance with the Generally Accepted Accounting Principles (GAAP), as promulgated by the Governmental Accounting Standards Board (GASB), and the requirements of federal or state law. These records shall be maintained as required by the Department of Health Policies and Procedures for Records Management and shall be open for inspection at any time by the parties and the public, except for those records that are not otherwise subject to disclosure as provided by law which are subject to the confidentiality provisions of paragraph 6.i., below. Books, records and documents must be adequate to allow the CHD to comply with the following reporting requirements:
 - i. The revenue and expenditure requirements in the Florida Accounting Information Resource (FLAIR) System;
 - ii. The client registration and services reporting requirements of the minimum data set as specified in the most current version of the Client Information System/Health Management Component Pamphlet;
 - iii. Financial procedures specified in the Department of Health's Accounting Procedures Manuals, Accounting memoranda, and Comptroller's memoranda:
 - iv. The CHD is responsible for assuring that all contracts with service providers include provisions that all subcontracted services be reported to the CHD in a manner consistent with the client registration and service reporting requirements of the minimum data set as specified in the Client Information System/Health Management Component Pamphlet.
- d. All funds for the CHD shall be deposited in the County Health Department Trust Fund maintained by the state treasurer. These funds shall be accounted for separately from funds deposited for other CHDs and shall be used only for public health purposes in Okaloosa County.
- e. That any surplus/deficit funds, including fees or accrued interest, remaining in the County Health Department Trust Fund account at the end of the contract year shall be credited/debited to the State or County, as appropriate, based on the funds contributed by each and the expenditures incurred by each. Expenditures will be charged to the program accounts by State and County based on the ratio of planned expenditures in this contract and funding from all sources is credited to the program accounts by State and County. The equity share of any surplus/deficit funds accruing to the State and County is determined each month and at contract year-end. Surplus funds may be applied toward the funding requirements of each participating governmental entity in the following year. However, in each such case, all surplus funds, including fees and accrued interest, shall remain in the trust fund until accounted for in a manner which clearly illustrates the amount which has been

credited to each participating governmental entity. The planned use of surplus funds shall be reflected in Attachment II, Part I of this contract, with special capital projects explained in Attachment V.

- f. There shall be no transfer of funds between the three levels of services without a contract amendment unless the CHD director/administrator determines that an emergency exists wherein a time delay would endanger the public's health and the Deputy Secretary for County Health Systems has approved the transfer. The Deputy Secretary for County Health Systems shall forward written evidence of this approval to the CHD within 30 days after an emergency transfer.
- g. The CHD may execute subcontracts for services necessary to enable the CHD to carry out the programs specified in this contract. Any such subcontract shall include all aforementioned audit and record keeping requirements.
- h. At the request of either party, an audit may be conducted by an independent CPA on the financial records of the CHD and the results made available to the parties within 180 days after the close of the CHD fiscal year. This audit will follow requirements contained in OMB Circular A-133 and may be in conjunction with audits performed by County government. If audit exceptions are found, then the director/administrator of the CHD will prepare a corrective action plan and a copy of that plan and monthly status reports will be furnished to the contract managers for the parties.
- i. The CHD shall not use or disclose any information concerning a recipient of services except as allowed by federal or state law or policy.
- j. The CHD shall retain all client records, financial records, supporting documents, statistical records, and any other documents (including electronic storage media) pertinent to this contract for a period of five (5) years after termination of this contract. If an audit has been initiated and audit findings have not been resolved at the end of five (5) years, the records shall be retained until resolution of the audit findings.
- k. The CHD shall maintain confidentiality of all data, files, and records that are confidential under the law or are otherwise exempted from disclosure as a public record under Florida law. The CHD shall implement procedures to ensure the protection and confidentiality of all such records and shall comply with sections 384.29, 381.004, 392.65 and 456.057, Florida Statutes, and all other state and federal laws regarding confidentiality. All confidentiality procedures implemented by the CHD shall be consistent with the Department of Health Information Security Policies, Protocols, and Procedures. The CHD shall further adhere to any amendments to the State's security requirements and shall comply with any applicable professional standards of practice with respect to client confidentiality.
- I. The CHD shall abide by all State policies and procedures, which by this reference are incorporated herein as standards to be followed by the CHD, except as otherwise permitted for some purchases using County procedures pursuant to paragraph 6.b.

- m. The CHD shall establish a system through which applicants for services and current clients may present grievances over denial, modification or termination of services. The CHD will advise applicants of the right to appeal a denial or exclusion from services, of failure to take account of a client's choice of service, and of his/her right to a fair hearing to the final governing authority of the agency. Specific references to existing laws, rules or program manuals are included in Attachment I of this contract.
- n. The CHD shall comply with the provisions contained in the Civil Rights Certificate, hereby incorporated into this contract as Attachment III.
- o. The CHD shall submit quarterly reports to the County that shall include at least the following:
 - *i.* The DE385L1 Contract Management Variance Report and the DE580L1 Analysis of Fund Equities Report;
 - ii. A written explanation to the County of service variances reflected in the year end DE385L1 report if the variance exceeds or falls below 25 percent of the planned expenditure amount for the contract year. However, if the amount of the service specific variance between actual and planned expenditures does not exceed three percent of the total planned expenditures for the level of service in which the type of service is included, a variance explanation is not required. A copy of the written explanation shall be sent to the Department of Health, Office of Budget and Revenue Management.
- p. The dates for the submission of quarterly reports to the County shall be as follows unless the generation and distribution of reports is delayed due to circumstances beyond the CHD's control:
 - i. March 1, 2017 for the report period October 1, 2016 through December 31, 2016;
 - ii. June 1, 2017 for the report period October 1, 2016 through March 31, 2017;
 - iii. September 1, 2017 for the report period October 1, 2016 through June 30, 2017; and
 - iv. December 1, 2017 for the report period October 1, 2016 through September 30, 2017.

7. <u>FACILITIES AND EQUIPMENT</u>. The parties mutually agree that:

a. CHD facilities shall be provided as specified in Attachment IV to this contract and the County shall own the facilities used by the CHD unless otherwise provided in Attachment IV.

- b. The County shall ensure adequate fire and casualty insurance coverage for County-owned CHD offices and buildings and for all furnishings and equipment in CHD offices through either a self-insurance program or insurance purchased by the County.
- c. All vehicles will be transferred to the ownership of the County and registered as County vehicles. The County shall ensure insurance coverage for these vehicles is available through either a self-insurance program or insurance purchased by the County. All vehicles will be used solely for CHD operations. Vehicles purchased through the County Health Department Trust Fund shall be sold at fair market value when they are no longer needed by the CHD and the proceeds returned to the County Health Department Trust Fund.

8. <u>TERMINATION</u>.

- a. <u>Termination at Will</u>. This contract may be terminated by either party without cause upon no less than one-hundred eighty (180) calendar days notice in writing to the other party unless a lesser time is mutually agreed upon in writing by both parties. Said notice shall be delivered by certified mail, return receipt requested, or in person to the other party's contract manager with proof of delivery.
- b. <u>Termination Because of Lack of Funds</u>. In the event funds to finance this contract become unavailable, either party may terminate this contract upon no less than twenty-four (24) hours notice. Said notice shall be delivered by certified mail, return receipt requested, or in person to the other party's contract manager with proof of delivery.
- c. <u>Termination for Breach</u>. This contract may be terminated by one party, upon no less than thirty (30) days notice, because of the other party's failure to perform an obligation hereunder. Said notice shall be delivered by certified mail, return receipt requested, or in person to the other party's contract manager with proof of delivery. Waiver of breach of any provisions of this contract shall not be deemed to be a waiver of any other breach and shall not be construed to be a modification of the terms of this contract.

9. MISCELLANEOUS. The parties further agree:

- a. <u>Availability of Funds</u>. If this contract, any renewal hereof, or any term, performance or payment hereunder, extends beyond the fiscal year beginning July 1, 2017, it is agreed that the performance and payment under this contract are contingent upon an annual appropriation by the Legislature, in accordance with section 287.0582, Florida Statutes.
- b. <u>Contract Managers</u>. The name and address of the contract managers for the parties under this contract are as follows:

For the State:	For the County:
Laura T. Green	Gary Stanford
Name	Name
Business Manager	Finance Director
Title	Title

221 Hospital Dr. NE	101 E James Lee Blvd
Fort Walton Beach, FL 32548 Address (850) 833-9233 Telephone	Crestview, FL 32536 Address (850) 689-5639 Telephone
	d after execution of this contract, the name, presentative shall be furnished in writing to the ontract.
	ngs contained in this contract are for the in any way modify, amplify, or give additional
attachments as referenced, including Attachment III (one pages), Attachment IV (on	have caused this eight page contract, with its nent I (two pages), Attachment II (six pages), e pages), and Attachment V (one pages), to be ly authorized effective the 1 st day of October,
BOARD OF COUNTY COMMISSIONERS FOR OKALOOSA COUNTY	STATE OF FLORIDA DEPARTMENT OF HEALTH
SIGNED BY: Shart K. Wood, 70	SIGNED BY:
NAME: Charles K. Windes, Jr.	NAME: Celeste Philip, MD, MPH
TITLE: Chairman	TITLE: Surgeon General and Secretary
DATE: 9/22/16 SENTITUM SOCIETY OF ALCOSA COUNTY	DATE: 10/3/16
SIGNED BY: Say of Staford	SIGNED BY: Laure
NAME: Gary Stanford	NAME: <u>Karen A. Chapman, MD, MPH</u>
TITI F: Finance Director	TITLE: CHD Director

DATE: _

9122/16

DATE:_

OKALOOSA COUNTY HEALTH DEPARTMENT

PROGRAM SPECIFIC REPORTING REQUIREMENTS AND PROGRAMS REQUIRING COMPLIANCE WITH THE PROVISIONS OF SPECIFIC MANUALS

Some health services must comply with specific program and reporting requirements in addition to the Personal Health Coding Pamphlet (DHP 50-20), Environmental Health Coding Pamphlet (DHP 50-21) and FLAIR requirements because of federal or state law, regulation or rule. If a county health department is funded to provide one of these services, it must comply with the special reporting requirements for that service. The services and the reporting requirements are listed below:

	Service	Requirement
1.	Sexually Transmitted Disease Program	Requirements as specified in F.A.C. 64D-3, F.S. 381 and F.S. 384.
2.	Dental Health	Periodic financial and programmatic reports as specified by the program office.
3.	Special Supplemental Nutrition Program for Women, Infants and Children (including the WIC Breastfeeding Peer Counseling Program)	Service documentation and monthly financial reports as specified in DHM 150-24* and all federal, state and county requirements detailed in program manuals and published procedures.
4.	Healthy Start/ Improved Pregnancy Outcome	Requirements as specified in the 2007 Healthy Start Standards and Guidelines and as specified by the Healthy Start Coalitions in contract with each county health department.
5.	Family Planning	Requirements as specified in Public Law 91-572, 42 U.S.C. 300, et seq., 42 CFR part 59, subpart A, 45 CFR parts 74 & 92, 2 CFR 215 (OMB Circular A-110) OMB Circular A-102, F.S. 381.0051, F.A.C. 64F-7, F.A.C. 64F-16, and F.A.C. 64F-19. Requirements and Guidance as specified in the Program Requirements for Title X Funded Family Planning Projects (Title X Requirements)(2014) and the Providing Quality Family Planning Services (QFP): Recommendations of CDC and the U.S. Office of Population Affairs published on the Office of Population Affairs website. Programmatic annual reports as specified by the program office as specified in the annual programmatic Scope of Work for Family Planning and Maternal Child Health Services, including the Family Planning Annual Report (FPAR), and other minimum guidelines as specified by the Policy Web Technical Assistance Guidelines.
6.	Immunization	Periodic reports as specified by the department pertaining to immunization levels in kindergarten and/or seventh grade pursuant to instructions contained in the Immunization Guidelines-Florida Schools, Childcare Facilities and Family Daycare Homes (DH Form 150-615) and Rule 64D-3.046, F.A.C. In addition, periodic reports as specified by the department pertaining to the surveillance/investigation of reportable vaccine-preventable diseases, adverse events, vaccine accountability, and assessment of immunization

Guidebook policies and technical assistance guidance. 7. Requirements as specified in Environmental Health Programs **Environmental Health** Manual 150-4* and DHP 50-21* 8. HIV/AIDS Program Requirements as specified in F.S. 384.25 and F.A.C. 64D-3.030 and 64D-3.031. Case reporting should be on Adult HIV/AIDS Confidential Case Report CDC Form DH2139 and Pediatric HIV/AIDS Confidential Case Report CDC Form DH2140. Requirements as specified in F.A.C. 64D-2 and 64D-3, F.S. 381 and F.S. 384. Socio-demographic and risk data on persons tested for HIV in CHD clinics should be reported on Lab Request DH Form 1628 in accordance with the Forms Instruction Guide. Requirements for the HIV/AIDS Patient Care programs are found in the Patient Care Contract Administrative Guidelines. 9. School Health Services Requirements as specified in the Florida School Health Administrative Guidelines (May 2012). Requirements as specified in F.S. 381.0056, F.S. 381.0057, F.S. 402.3026 and F.A.C. 64F-6. 10. Tuberculosis Tuberculosis Program Requirements as specified in F.A.C. 64D-3 and F.S. 392. 11. General Communicable Disease Carry out surveillance for reportable communicable and other acute Control diseases, detect outbreaks, respond to individual cases of reportable diseases, investigate outbreaks, and carry out communication and quality assurance functions, as specified in F.A.C. 64D-3, F.S. 381, F.S. 384 and the CHD Epidemiology Guide to Surveillance and Investigations. 12. Refugee Health Program Programmatic and financial requirements as specified by the

program office.

levels as documented in Florida SHOTS and supported by CHD

^{*}or the subsequent replacement if adopted during the contract period.

OKALOOSA COUNTY HEALTH DEPARTMENT

PART I. PLANNED USE OF COUNTY HEALTH DEPARTMENT TRUST FUND BALANCES

	·	Estimated State Share of CHD Trust Fund Balance	Estimated County Share of CHD Trust Fund Balance	Total	
1.	CHD Trust Fund Ending Balance 09/30/16				
		(46,447	7) ·	1,014,804	968,357
2.	Drawdown for Contract Year				
	October 1, 2016 to September 30, 2017				
_		-		(350,686)	(350,686)
3.	Special Capital Project use for Contract Year				
	October 1, 2016 to September 30, 2017	_		_	_
4.	Balance Reserved for Contingency Fund				
	October 1, 2016 to September 30, 2017				
		(46,447	7)	664,118	617,671
Spe	ecial Capital Projects are new construction or renova	ation projects and new furniture or equipmen	t associated with these pro	piects, and mobile health van	s.

ATTENDED TO THE TENT TO THE TE

OKALOOSA COUNTY HEATTEH DEPARTMENT

Part II, Sources of Contributions to County Health Department October 1, 2016 to September 30, 2017

		State CHD	County	Total CHD		
		Trust Fund	CHID Trust Fund	Trust Fund (cash)	Other Contribution	Total'
1. GENERAL REVENUE	·STATE	(cash)	Trust Pand	(Casi)	Contribution	Total *
015040 AIDS PATIENT		100,000	0	100,000	0	100,000
	FION & SURVEILLANCE - GENERAL REVENUE	20,920	0	20,920	0	20,920
	MUNITY PROGRAM	52,469	0	52,469	0	52,469
	IAL INITIATIVE PROJECTS	5,806	0	5,806	0	5,806
	NING GENERAL REVENUE	59,053	0	59,053	0	59,053
015040 PRIMARY CAR		245,068	0	245,068	0	245,068
	TH SERVICES · GENERAL REVENUE	177,240	0	177,240	0	177,240
	REVENUE NON-CATEGORICAL	1,385,852	0	1,385,852	0	1,385,852
GENERAL REVENUE TO		2,046,408	0	2,046,408	0	2,046,408
2. NON GENERAL REVI						
	GROUND PETROLEUM RESPONSE ACT	3,000	0	3,000	0	3,000
	TE AND COMMUNITY INTERVENTIONS	150,688	0	150,688	0	150,688
NON GENERAL REVEN	UE TOTAL	153,688	0	153,688	0	153,688
3. FEDERAL FUNDS - S	PATE					
007000 AIDS DRUG AS	SISTANCE PROGRAM ADMIN HQ	16,477	0	16,477	0	16,477
007000 WIC BREASTF	EEDING PEER COUNSELING PROG	44,692	0	44,692	0	44,692
007000 COASTAL BEA	CH WATER QUALITY MONITORING	10,201	0	10,201	0	10,201
007000 COMPREHENS	SIVE COMMUNITY CARDIO - PHBG	33,119	0	33,119	0	33,119
007000 CMS-MCH PUF	CHASED CLIENT SERVICES 2014-2015	14,376	0	14,376	0	14,376
007000 FAMILY PLAN	NING TITLE X - GRANT	118,954	0	118,954	0	118,954
007000 HPP VOLUNTE	EER MANAGEMENT	24,863	. 0	24,863	0	24,863
007000 IMMUNIZATIO	N ACTION PLAN	27,900	0	27,900	0	27,900
007000 MCH SPECIAL	PRJCT UNPLANNED PREGNANCY	42,891	0	42,891	0	42,891
007000 BASE COMMU	NITY PREPAREDNESS CAPABILITY	54,023	0	54,023	0	54,023
007000 BASE PUB HL	TH SURVEILLANCE & EPI INVESTIGATION	119,115	0	119,115	0	119,115
007000 PHP PUBLIC H	EALTH PREPAREDNESS BASE ALLOC	9,360	0	9,360	0	9,360
007000 WIC PROGRAM	1 ADMINISTRATION	802,002	0	802,002	0	802,002
015075 INSPECTIONS	OF SUMMER FEEDING PROGRAM - DOE	926	0	926	0	926
FEDERAL FUNDS TOTA	AL .	1,318,899	0	1,318,899	0	1,318,899
4. FEES ASSESSED BY	STATE OR FEDERAL RULES - STATE					
001020 CHD STATEWI	DE ENVIRONMENTAL FEES	123,752	0	123,752	0	123,752
001092 CHD STATEWI	DE ENVIRONMENTAL FEES	142,119	0	142,119	0	142,119
001206 ON SITE SEWA	GE DISPOSAL PERMIT FEES	9,300	0	9,300	0	9,300
001206 SANITATION	ERTIFICATES (FOOD INSPECTION)	2,404	0	2,404	0	2,404
001206 SEPTIC TANK	RESEARCH SURCHARGE	1,425	0	1,425	0	1,425
001206 SEPTIC TANK	VARIANCE FEES 50%	150	0	150	0	150
001206 PUBLIC SWIM	MING POOL PERMIT FEES-10% HQ TRANSFER	6,782	0	6,782	0	.6,782
001206 DRINKING WA	TER PROGRAM OPERATIONS	72	0	72	0	72
001206 TANNING FAC	ELLITIES	389	0	389	0	389
001206 ONSITE SEWA	GE TRAINING CENTER	1,200	0	1,200	0	1,200
001206 MOBILE HOM	E & RV PARK FEES	1,141	0	1,141	0	1,141
					Attachment II F	Part II-Page 1 of 3

OKALOOSA COUNTY HEALTH DEPARTMENT

Part II, Sources of Contributions to County Health Department October 1, 2016 to September 30, 2017

	State CHD Trust Fund (cash)		Total CHD Trust Fund (cash)	Other Contribution	Total
FEES ASSESSED BY STATE OR FEDERAL RULES TOTAL	288,734	0	288,734	0	288,734
5. OTHER CASH CONTRIBUTIONS - STATE:					
	0	0	0	0	0
090001 DRAW DOWN FROM PUBLIC HEALTH UNIT OTHER CASH CONTRIBUTION TOTAL	. 0	0	0	0	0
OTHER CASH CONTRIBUTION TOTAL	. 0	U	U	U	U
6. MEDICAID - STATE/COUNTY:					
001057 CHD CLINIC FEES	0	255,432	255,432	0	255,432
001148 CHD CLINIC FEES	0	854,165	854,165	0	854,165
MEDICAID TOTAL	0	1,109,597	1,109,597	0	1,109,597
7. ALLOCABLE REVENUE - STATE:					
001009 CHD CLINIC FEES	400	0	400	0	400
018000 CHD CLINIC FEES	1,635	0	1,635	. 0	1,635
ALLOCABLE REVENUE TOTAL	2,035	0	2,035	0	2,035
8. OTHER STATE CONTRIBUTIONS NOT IN CHD TRUST FUND \cdot STAT	E				
ADAP	0	0	0	384,238	384,238
PHARMACY DRUG PROGRAM	0	0	0	54,310	54,310
WIC PROGRAM	0	0	0	3,625,153	3,625,153
BUREAU OF PUBLIC HEALTH LABORATORIES	0	0	0	27,862	27,862
IMMUNIZATIONS	0	0	0	516,463	516,463
OTHER STATE CONTRIBUTIONS TOTAL	0	0	0	4,608,026	4,608,026
9. DIRECT LOCAL CONTRIBUTIONS - BCC/TAX DISTRICT					
008005 CHD LOCAL REVENUE & EXPENDITURES	0	701,661	701,661	0	701,661
DIRECT COUNTY CONTRIBUTIONS TOTAL	0	701,661	701,661	0	701,661
10. FEES AUTHORIZED BY COUNTY ORDINANCE OR RESOLUTION - 0	COUNTY				
001073 CHD CLINIC FEES	0	189,322	189,322	0	189,322
001077 CHD CLINIC FEES	. 0	55,697	55,697	0	55,697
001094 CHD LOCAL ENVIRONMENTAL FEES	0	185,144	185,144	0	185,144
001110 VITAL STATISTICS CERTIFIED RECORDS	0	257,681	257,681	0	257,681
FEES AUTHORIZED BY COUNTY TOTAL	0	687,844	687,844	0	687,844
11. OTHER CASH AND LOCAL CONTRIBUTIONS \cdot COUNTY					
001029 CHD CLINIC FEES	0	46,152	46,152	0	46,152
005000 CHD LOCAL REVENUE & EXPENDITURES	0	23,805	23,805	0	23,805
007010 RYAN WHITE TITLE III - DIRECT TO CHD	0	281,978	281,978	0	281,978
007010 RYAN WHITE TITLE III - DIRECT TO CHD	0	35,791	35,791	0	35,791
011001 HEALTHY START DATA MANAGEMENT	0	1,881	1,881	0	1,881
090002 DRAW DOWN FROM PUBLIC HEALTH UNIT	0	350,686	350,686	0	350,686
OTHER CASH AND LOCAL CONTRIBUTIONS TOTAL	. 0	740,293	740,293	0	740,293
12. ALLOCABLE REVENUE - COUNTY					
001009 CHD CLINIC FEES	0	400	400	0 Attachment II Be	400
				Attachment_II_Pa	ırt_li - Page 2 of 3

OKALOOSA COUNTY HEALTH DEPARTMENT

Part II, Sources of Contributions to County Health Department October 1, 2016 to September 30, 2017

	State CHD Trust Fund	County CHD	Total CHD Trust Fund	Other	
	(cash)	Trust Fund	(cash)	Contribution	Total
018000 CHD CLINIC FEES	0	1,635	1,635	0	1,635
COUNTY ALLOCABLE REVENUE TOTAL	0	2,035	2,035	0	2,035
13. BUILDINGS - COUNTY					
ANNUAL RENTAL EQUIVALENT VALUE	0	0	0	440,412	440,412
JANITORIAL SERVICES	0	0	0	76,000	76,000
UTILITIES	. 0	0	0	0	0
BUILDING MAINTENANCE	0	0	0	Ö	0
GROUNDS MAINTENANCE	0	0	0	0	0
INSURANCE	0	0	0	0	0
OTHER (Specify)	0	0	0	0	0
OTHER (Specify)	0	0	0	0	0
BUILDINGS TOTAL	0	0	0	516,412	516,412
14. OTHER COUNTY CONTRIBUTIONS NOT IN CHD TRUST FUND - COU	UNTY				
EQUIPMENT / VEHICLE PURCHASES	0	0	0	0	0
VEHICLE INSURANCE	0	0	0	0	0
VEHICLE MAINTENANCE	. 0	0	0	0	0
OTHER COUNTY CONTRIBUTION (SPECIFY)	0	0	0	0	0
OTHER COUNTY CONTRIBUTION (SPECIFY)	0	0	0	0	0
OTHER COUNTY CONTRIBUTIONS TOTAL	. 0	0	0	0	0
GRAND TOTAL CHD PROGRAM	3,809,764	3,241,430	7,051,194	5,124,438	12,175,632

OKALOOSA COUNTRY HIDALHEIDDEPARTEMENT

Part III, Planned Staffing, Offents, Sarvices and Expenditures By Program Service Area Within Each Level of Service
October 1, 2016 to September 80, 2017

A. COMMUNICABLE DISEASE CONTROL: IMMINIZATION (101) 1.72 1.770 2.124 31.421 36.649 31.421 36.650 971.79 38.962 SEXUALLY TRANS. DIS. (102) 9.34 2.105 3.315 133.278 155.452 133.278 155.451 331.475 245.884 HIVAIDS PREVENTION (30AD) 0.70 0.38 2251 0.107 11.788 0.1010 11.788 40,642 3.148 HIVAIDS SURVELLANCE (60A2) 0.00 0.0 0.0 0.0 0.0 0.0 0.0 0.0 0.0 0
A. COMMUNICASLE DISSASE CONTROL: IMMUNIZATION (101) 1.72 1.770 2.124 31.421 36.649 31.421 36.650 97.179 38.967 185.011 31.001 1
SEXIALLY TRANS. DIS. (102)
HIVAIDS PREVENTION (63A1)
HIVAIDS SURVEILLANCE (03A2) 0.00 0 0 0 0 0 0 0 0 0 0 0 0 0 0 0 0 0
HIVAIDS PATIENT CARE (03A3) 9.74 295 6,364 173,732 204,638 173,732 204,638 116,332 686,408 ADAF (03A4) 0.76 92 938 10,313 12,029 10,313 12,029 11,316 3,378 TUBERCULOSIS (104) 1.76 127 1,008 27,748 32,365 27,748 32,365 111,371 8,855 COMM. DIS. SURV. (106) 4.34 0 1,962 86,460 79,874 68,480 79,874 147,397 149,311 HEPATITIS (109) 0.00 0 0 0 0 0 0 0 0 0 0 0 0 0 0 0 0 0
ADAP (08A4) 0.76 92 938 10.313 12.029 10.313 12.029 41.306 3.378 TUBERCULOSIS (104) 1.76 127 1.008 27.748 32.365 27.748 32.365 111.371 8.855 COMM. DIS. SURV. (106) 4.34 0 1.962 88.480 79.874 68.480 79.874 147.397 149.311 HEPATITIS (109) 0.00 0 0 0 0 0 0 0 0 0 0 0 0 0 0 0 0 0
TUBERCULOSIS (104)
COMM. DIS. SURV. (106)
HEPATITIS (109) O.00 O O O O O O O O O O O O O O O O O O
PREPAREDNESS AND RESPONSE (116) 4.89 0 129 75,870 88,493 75,870 88,493 88,246 240,480 REFUGEE HEALTH (118) 0.00 0 0 0 0 0 0 0 0 0 0 0 0 0 0 0 0 0
REFUGEE HEALTH (118) 0.00 0 0 0 0 0 0 0 0 0 0 0 0 0 0 0 0 0
VITAL RECORDS (180) 1.63 7,139 16,784 21,765 25,386 21,765 25,386 0 94,802 COMMUNICABLE DISEASE SUBTOTAL 34.88 11,664 32,865 552,714 644,674 552,714 644,674 973,948 1,420,828 2 B. PRIMARY CARE: CHRONIC DISEASE PREVENTION PRO (210) 1.33 3,096 1.56 21,819 25,449 21,819 25,448 94,535 0 WIC (21W1) 17.12 7,869 52,464 233,320 272,139 233,320 272,138 1,010,917 0 1 FOBACCO USE INTERVENTION (212) 3.17 0 97 43,882 51,182 43,882 51,182 190,128 0 WIC BREASTFEEDING PEER COUNSELING (21W2) 1.52 0 1,634 12,220 14,253 12,220 14,252 52,945 0 WIC BREASTFEEDING PEER COUNSELING (21W2) 1.59 0 0 0 0 0 0 0 0 0 0 0 FAMILLY PLANNING (223) 15.94 4,153 9,316 239,538 279,391 239,538 279,391 478,148 559,710 1 MIPROVED PREGNANCY OUTCOME (225) 0.00 0 0 0 0 0 0 0 0 0 0 0 0 HEALTHY START PRENATAL (227) 0.11 6 13 1,433 1,671 1,433 1,671 0 6,208 COMPREHENSIVE CHILD HEALTH (229) 0.00 0 0 0 0 0 0 0 0 0 0 0 0 HEALTHY START CHILD (231) 0.00 0 0 0 5 5 5 5 5 5 0 20 SCHOOL HEALTH (234) 3.64 0 186,882 55,854 65,147 55,854 65,147 242,002 0 COMPREHENSIVE ADULT HEALTH (237) 0.94 121 2.67 14,683 17,009 14,683 17,009 0 63,184 COMMUNITY HEALTH DEVELOPMENT (238) 2.32 0 905 52,015 60,669 52,015 60,668 129,367 96,000 DENTAL HEALTH (240) 11.45 2.999 6,575 213,373 248,874 213,373 248,873 143,021 781,472
COMMUNICABLE DISEASE SUBTOTAL 34.88 11,664 32,865 552,714 644,674 552,714 644,674 973,948 1,420,828 2 3. PRIMARY CARE: CHRONIC DISEASE PREVENTION PRO (210) 1.33 3,096 156 21,819 25,449 21,819 25,448 94,535 0 WIC (21W1) 17.12 7,869 52,464 233,320 272,139 233,320 272,138 1,010,917 0 1 FOBACCO USE INTERVENTION (212) 3.17 0 97 43,882 51,182 43,882 51,182 190,128 0 WIC BREASTFEEDING PEER COUNSELING (21W2) 1.52 0 1,634 12,220 14,253 12,220 14,252 52,945 0 FAMILY PLANNING (223) 15,94 4,153 9,316 239,538 279,391 239,538 279,391 478,148 559,710 1 IMPROVED PREGNANCY OUTCOME (225) 0.00 0 0 0 0 0 0 0 0 0 0 HEALTHY START PRENATAL (227) 0.11 6 13 1,433 1,671 1,433 1,671 0 6,208 COMPREHENSIVE CHILD HEALTH (229) 0.00 0 0 0 0 0 0 0 0 0 0 0 HEALTHY START CHILD (231) 0.00 0 0 5 5 5 5 5 0 20 SCHOOL HEALTH (234) 3.64 0 186,882 55,854 65,147 55,854 65,147 242,002 0 COMPREHENSIVE ADULT HEALTH (237) 0.94 121 257 14,583 17,009 14,583 17,009 0 63,184 COMMUNITY HEALTH DEVELOPMENT (238) 2.32 0 905 52,015 60,669 52,015 60,668 129,367 96,000 DENTAL HEALTH (240) 11.45 2,999 6,575 213,373 248,874 213,373 248,873 143,021 781,472
3. PRIMARY CARE: CHRONIC DISEASE PREVENTION PRO (210) 1.33 3.096 1.56 21,819 25,449 21,819 25,448 94,535 0 WIC (21W1) 17.12 7,869 52,464 233,320 272,139 233,320 272,138 1,010,917 0 1 POBACCO USE INTERVENTION (212) 3.17 0 97 43,882 51,182 43,882 51,182 190,128 0 WIC BREASTFEEDING PEER COUNSELING (21W2) 1.52 0 1,634 12,220 14,253 12,220 14,252 52,945 0 PAMILY PLANNING (223) 16,94 4,153 9,316 239,538 279,391 239,538 279,391 478,148 559,710 1 IMPROVED PREGNANCY OUTCOME (225) 0,000 0 0 0 0 0 0 0 0 0 0 0 0 0 0 0 0
CHRONIC DISEASE PREVENTION PRO (210) 1.33 3,096 156 21,819 25,449 21,819 25,448 94,535 0 VIC (21W1) 17.12 7,869 52,464 233,320 272,139 233,320 272,138 1,010,917 0 1 COBACCO USE INTERVENTION (212) 3.17 0 97 43,882 51,182 43,882 51,182 190,128 0 VIC BREASTFEEDING PEER COUNSELING (21W2) 1.52 0 1,634 12,220 14,253 12,220 14,252 52,945 0 CAMILY PLANNING (223) 15,94 4,153 9,316 239,538 279,391 239,538 279,391 239,538 279,391 478,148 559,710 1 MPROVED PREGNANCY OUTCOME (225) 0.00 0 0 0 0 0 0 0 0 0 0 0
VIC (21W1) 17.12 7,869 52,464 233,320 272,139 233,320 272,138 1,010,917 0 1 1 COBACCO USE INTERVENTION (212) 3.17 0 97 43,882 51,182 43,882 51,182 190,128 0 VIC BREASTFEEDING PEER COUNSELING (21W2) 1.52 0 1,634 12,220 14,253 12,220 14,252 52,945 0 FAMILY PLANNING (223) 15.94 4,153 9,316 239,538 279,391 239,538 279,391 478,148 559,710 1 MPROVED PREGNANCY OUTCOME (225) 0.00 0 0 0 0 0 0 0 0 0 0 0 0 0 0 0 0 0
COBACCO USE INTERVENTION (212) 3.17 0 97 43,882 51,182 43,882 51,182 190,128 0 VIC BREASTFEEDING PEER COUNSELING (21W2) 1.52 0 1,634 12,220 14,253 12,220 14,252 52,945 0 VIC BREASTFEEDING PEER COUNSELING (21W2) 1.52 0 1,634 12,220 14,253 12,220 14,252 52,945 0 VIC BREASTFEEDING PEER COUNSELING (21W2) 1.52 0 1,634 12,220 14,253 12,220 14,252 52,945 0 VIC BREASTFEEDING PEER COUNSELING (21W2) 1.52 0 1,634 12,220 14,253 12,220 14,252 52,945 0 VIC BREASTFEEDING PEER COUNSELING (21W2) 1.52 0 1,634 12,220 14,253 12,220 14,253 12,220 14,252 52,945 0 0 0 0 0 0 0 0 0 0 0 0 0 0 0 0 0 0 0
VIC BREASTFEEDING PEER COUNSELING (21W2) 1.52 0 1,634 12,220 14,253 12,220 14,252 52,945 0 PAMILY PLANNING (223) 15.94 4,153 9,316 239,538 279,391 239,538 279,391 478,148 559,710 1 MPROVED PREGNANCY OUTCOME (225) 0.00 0 0 0 0 0 0 0 0 0 0 0 IEALTHY START PRENATAL (227) 0.11 6 13 1,433 1,671 1,433 1,671 0 6,208 COMPREHENSIVE CHILD HEALTH (229) 0.00 0 0 0 0 0 0 0 0 0 0 0 IEALTHY START CHILD (231) 0.00 0 0 5 5 5 5 5 0 20 ICHOOL HEALTH (234) 3.64 0 186,882 55,854 65,147 55,854 65,147 242,002 0 COMPREHENSIVE ADULT HEALTH (237) 0.94 121 257 14,583 17,009 14,583 17,009 0 63,184 COMMUNITY HEALTH DEVELOPMENT (238) 2.32 0 905 52,015 60,669 52,015 60,668 129,367 96,000 DENTAL HEALTH (240) 11.45 2,999 6,575 213,373 248,874 213,373 248,873 143,021 781,472
AMILY PLANNING (223) 15.94 4,153 9,316 239,538 279,391 239,538 279,391 478,148 559,710 1 MPROVED PREGNANCY OUTCOME (225) 0.00 0 0 0 0 0 0 0 0 0 0 0
MPROVED PREGNANCY OUTCOME (225) 0.00 0 0 0 0 0 0 0 0 0 0 0 0 0 0 0 0 0
EALTHY START PRENATAL (227) 0.11 6 13 1,433 1,671 1,433 1,671 0 6,208 COMPREHENSIVE CHILD HEALTH (229) 0.00 0 0 0 0 0 0 0 0 0 0 EALTHY START CHILD (231) 0.00 0 0 5 5 5 5 5 0 20 CHOOL HEALTH (234) 3.64 0 186,882 55,854 65,147 55,854 65,147 242,002 0 COMPREHENSIVE ADULT HEALTH (237) 0.94 121 257 14,583 17,009 14,583 17,009 0 63,184 COMMUNITY HEALTH DEVELOPMENT (238) 2.32 0 905 52,015 60,669 52,015 60,668 129,367 96,000 DENTAL HEALTH (240) 11.45 2,999 6,575 213,373 248,874 213,373 248,873 143,021 781,472
COMPREHENSIVE CHILD HEALTH (229) 0.00 0 0 0 0 0 0 0 0 0 0 0 0 0 0 0 0 0
EALTHY START CHILD (231) 0.00 0 0 5 5 5 5 0 20 CHOOL HEALTH (234) 3.64 0 186,882 55,854 65,147 55,854 65,147 242,002 0 CHOOL HEALTH (237) 0.94 121 257 14,583 17,009 14,583 17,009 0 63,184 COMMUNITY HEALTH DEVELOPMENT (238) 2.32 0 905 52,015 60,669 52,015 60,668 129,367 96,000 CENTAL HEALTH (240) 11.45 2,999 6,575 213,373 248,874 213,373 248,873 143,021 781,472
CHOOL HEALTH (234) 3.64 0 186,882 55,854 65,147 55,854 66,147 242,002 0 COMPREHENSIVE ADULT HEALTH (237) 0.94 121 257 14,583 17,009 14,583 17,009 0 63,184 COMMUNITY HEALTH DEVELOPMENT (238) 2.32 0 905 52,015 60,669 52,015 60,668 129,367 96,000 DENTAL HEALTH (240) 11.45 2.999 6,575 213,373 248,874 213,373 248,873 143,021 781,472
COMPREHENSIVE ADULT HEALTH (237) 0.94 121 257 14,583 17,009 14,583 17,009 0 63,184 COMMUNITY HEALTH DEVELOPMENT (238) 2.32 0 905 52,015 60,669 52,015 60,668 129,367 96,000 DENTAL HEALTH (240) 11.45 2,999 6,575 213,373 248,874 213,373 248,873 143,021 781,472
COMMUNITY HEALTH DEVELOPMENT (238) 2.32 0 905 52,015 60,669 52,015 60,668 129,367 96,000 (2014) (2014) (240) 11.45 2,999 6,575 213,373 248,874 213,373 248,873 143,021 781,472
DENTAL HEALTH (240) 11.45 2,999 6,575 213,373 248,874 213,373 248,873 143,021 781,472
DDIMADY (ADD STIDMONAT 50.00 0
PRIMARY CARE SUBTOTAL 57.54 18,244 258,299 888,042 1,035,789 888,042 1,035,784 2,341,063 1,506,594 3
2. ENVIRONMENTAL HEALTH:
Vater and Onsite Sewage Programs
OSTAL BEACH MONITORING (347) 0.23 502 504 4,613 5,380 4,613 5,379 19,985 0
IMITED USE PUBLIC WATER SYSTEMS (357) 0.06 8 34 953 1,112 953 1,113 3,779 352
UBLIC WATER SYSTEM (358) 0.00 0 0 0 0 0 0 0
RIVATE WATER SYSTEM (359) 0.00 0 0 0 0 0 0 0
ONSITE SEWAGE TREATMENT & DISPOSAL (361) 3.92 789 1,947 62,002 72,318 62,002 72,318 200,005 68,635
Froup Total 4.21 1,299 2,485 67,568 78,810 67,568 78,810 223,769 68,987
Facility Programs
PATTOO FACILITY SERVICES (344) 0.00 0 0 0 0 0 0 0 0
FOOD HYGIENE (348) 1.58 152 541 24,743 28,860 24,743 28,861 96,184 11,023

OKALOOSA COUNTY HEALTH DEPARTMENT

Part III, Planned Staffing, Clients, Services and Expenditures By Program Service Area Within Each Level of Service October 1, 2016 to September 30, 2017

Quarterly Expenditure Plan 1st 2nd 3rd Clients Services/ 4th Units Visits (Whole dollars only) (0.00) State County BODY PIERCING FACILITIES SERVICES (349) 0 0 0 0 0.00 0 0 0 0 O GROUP CARE FACILITY (351) 162 2.650 3.091 3.092 11,483 11,483 80 2 650 n 0.18 MIGRANT LABOR CAMP (352) 0 0.00 n 20 20 76 18 18 Λ 76 HOUSING & PUB. BLDG. (353) 0 0 0 0 0 0 0.00 ۵ O n MOBILE HOME AND PARK (354) 0.74 181 534 10.810 12 609 10.810 12.610 34 920 11,919 46 839 POOLS/BATHING PLACES (360) 2.32 549 2.313 40.333 79,328 34,580 40,333 34.580 70,498 149.826 BIOMEDICAL WASTE SERVICES (364) 0.00 0 0 0 0 0 0 0 0 0 TANNING FACILITY SERVICES (369) 0.25 33 152 3,324 3,877 3,324 3,876 11,997 2,404 14,401 Group Total 5.07 995 3,702 76,125 88,790 76,125 88,792 213,675 329,832 116.157 **Groundwater Contamination** STORAGE TANK COMPLIANCE SERVICES (355) 0.00 0 0 0 0 0 0 0 0 0 SUPER ACT SERVICES (356) 0.03 12 17 453 529 453 529 1.964 0 1.964 Group Total 0.03 12 17 453 529 453 529 1,964 0 1,964 Community Hygiene COMMUNITY ENVIR. HEALTH (345) 0.05 0 0 796 929 796 929 0 3,450 3,450 INJURY PREVENTION (346) 0 0.00 0 0 0 0 0 0 0 n LEAD MONITORING SERVICES (350) 0.00 n 0 O n ٥ 0 0 n PUBLIC SEWAGE (362) 0.00 0 0 0 0 0 0 0 0 SOLID WASTE DISPOSAL SERVICE (363) 0.00 0 0 0 0 0 0 0 0 SANITARY NUISANCE (365) 0.36 287 310 5,269 6,146 5,269 6,145 0 22,829 22,829 RABIES SURVEILLANCE (366) 1.81 94 1,454 23,677 27,616 23,677 27,615 0 102,585 102,585 ARBORVIRUS SURVEIL. (367) 0.00 0 0 0 0 0 0 0 0 0 RODENT/ARTHROPOD CONTROL (368) 0.00 0 0 0 0 0 0 0 0 0 WATER POLLUTION (370) 0.00 0 0 0 0 0 0 0 0 0 INDOOR AIR (371) 0.00 0 0 0 0 0 0 0 0 0 RADIOLOGICAL HEALTH (372) 0.00 0 0 0 0 0 0 0 0 0 TOXIC SUBSTANCES (373) 0.00 0 0 0 O 0 0 0 0 Group Total 2.22 381 1,764 29,742 34,691 29,742 34,689 0 128,864 128,864 ENVIRONMENTAL HEALTH SUBTOTAL 11.53 2.687 7,968 173,888 202,820 173,888 202.820 439,408 314,008 753,416 NON-OPERATIONAL COSTS: NON-OPERATIONAL COSTS (599) 3,462 0.00 0 0 3,462 4,038 4,038 15,000 0 15,000 ENVIRONMENTAL HEALTH SURCHARGE (399) 0.00 0 5.680 6,625 5,680 6.624 0 24,609 0 24,609 MEDICAID BUYBACK (611) 0.00 3.632 3,632 4 236 15,736 Λ n 4.236 15,736 0 NON-OPERATIONAL COSTS SUBTOTAL 0.00 ٥ n 12.774 14 899 12,774 14.898 55 345 O 55.345 TOTAL CONTRACT 103.95 32,595 299,132 1,627,418 1,627,418 1,898,176 1,898,182 3.809.764 3.241.430 7.051.194

OKALOOSA COUNTY HEALTH DEPARTMENT

CIVIL RIGHTS CERTIFICATE

The applicant provides this assurance in consideration of and for the purpose of obtaining federal grants, loans, contracts (except contracts of insurance or guaranty), property, discounts, or other federal financial assistance to programs or activities receiving or benefiting from federal financial assistance. The provider agrees to complete the Civil Rights Compliance Questionnaire, DH Forms 946 A and B (or the subsequent replacement if adopted during the contract period), if so requested by the department.

The applicant assures that it will comply with:

- 1. Title VI of the Civil Rights Act of 1964, as amended, 42 U.S.C., 2000 Et seq., which prohibits discrimination on the basis of race, color or national origin in programs and activities receiving or benefiting from federal financial assistance.
- 2. Section 504 of the Rehabilitation Act of 1973, as amended, 29 U.S.C. 794, which prohibits discrimination on the basis of handicap in programs and activities receiving or benefiting from federal financial assistance.
- 3. Title IX of the Education Amendments of 1972, as amended, 20 U.S.C. 1681 et seq., which prohibits discrimination on the basis of sex in education programs and activities receiving or benefiting from federal financial assistance.
- 4. The Age Discrimination Act of 1975, as amended, 42 U.S.C. 6101 et seq., which prohibits discrimination on the basis of age in programs or activities receiving or benefiting from federal financial assistance.
- 5. The Omnibus Budget Reconciliation Act of 1981, P.L. 97-35, which prohibits discrimination on the basis of sex and religion in programs and activities receiving or benefiting from federal financial assistance.
- 6. All regulations, guidelines and standards lawfully adopted under the above statutes. The applicant agrees that compliance with this assurance constitutes a condition of continued receipt of or benefit from federal financial assistance, and that it is binding upon the applicant, its successors, transferees, and assignees for the period during which such assistance is provided. The applicant further assures that all contracts, subcontractors, subgrantees or others with whom it arranges to provide services or benefits to participants or employees in connection with any of its programs and activities are not discriminating against those participants or employees in violation of the above statutes, regulations, guidelines, and standards. In the event of failure to comply, the applicant understands that the grantor may, at its discretion, seek a court order requiring compliance with the terms of this assurance or seek other appropriate judicial or administrative relief, to include assistance being terminated and further assistance being denied.

Attachment IV

Fiscal Year - 2016 - 2017

Okaloosa County Health Department

Facilities Utilized by the County Health Department

Complete Location	Facility Description	Lease/	Type of	Complete	SQ	Employee
(Street Address, City, Zip)	And Offical Building	Agreement	Agreement	Legal Name	Feet	Count
	Name (if applicable)	Number	(Private Lease thru	of Owner		(FTE/OPS/
	(Admin, Clinic, Envn Hlth,		State or County, other -			Contract)
	etc.)		please define)	_		
221 Hospital Drive Northeast	Med Svcs, Env Hith, Epi, CHI, PHP, WIC					
Fort Walton Beach, Florida 32548	525A	N/A	County In-kind	Okaloosa County	34599	72
215 Hospital Drive Northeast Fort Walton Beach, Florida 32548	Med Svcs, Tob Prev, School Hith	N/A	County In-kind	Okaloosa County	3132	0
810 East James Lee Boulevard	Med Svcs, Dental, Env Hith, WIC					
Crestview, Florida 32539	013A	N/A	County In-kind	Okaloosa County	10052	20
			· ·			
						
				_		
		 -		_		
	1					
				· · · — · · · · ·		
			· · · · · · · · · · · · · · · · · · ·			
				-		

Facility - a fixed site managed by DOH/CHD personnel for the purpose of providing or supporting public health services. Includes county-owned, state-owned, and leased facilities. Includes DOH/CHD warehouse and administrative sites. Includes facilities managed by DOH/CHD that may be shared with other organizations. Does not include schools, jails or other facilities where DOH/CHD staff are out-posted or sites where services are provided on an episodic basis.

ATTACHMENT V OKALOOSA COUNTY HEALTH DEPARTMENT SPECIAL PROJECTS SAVINGS PLAN

CASH RESERVED OR ANTICIPATED TO BE RESERVED FOR PROJECTS

CONTRACT YEAR	<u>STATE</u>		COUNTY			<u>TOTAL</u>	
2015-2016*	\$	0	\$	0	\$		0
2016-2017**	\$	0	\$	0	\$		0
2017-2018***	\$	0	\$	0	\$		0
2018-2019***	\$. 0	\$	0	\$	<u>. '</u> .	0
PROJECT TOTAL	\$	0	\$	0	\$	<u> </u>	0
	SPECIAL PROJECTS	CONSTRU	CTION/RENOVATION PLAN				
PROJECT NUMBER:		•					
PROJECT NAME:				_			
LOCATION/ADDRESS:							
PROJECT TYPE:	NEW BUILDING		ROOFING	_	<u></u>		
	RENOVATION		PLANNING STUDY				
	NEW ADDITION		OTHER				
SQUARE FOOTAGE:		· <u>0</u>					
PROJECT SUMMARY: Desc	ribe scope of work in reaso	nable detai	i.				
				,			
•							
					,		
START DATE (Initial expenditure of funds)	:,						
COMPLETION DATE:							
DESIGN FEES:	\$	0					
CONSTRUCTION COSTS:	\$	0		*			
FURNITURE/EQUIPMENT:	\$	0					
TOTAL PROJECT COST:	\$	0			1		
COST PER SQ FOOT:	\$	0					

Special Capital Projects are new construction or renovation projects and new furniture or equipment associated with these projects and mobile health vans.

^{*} Cash balance as of 9/30/16

^{**} Cash to be transferred to FCO account.

^{***} Cash anticipated for future contract years.

Mission:

To protect, promote & improve the health of all people in Florida through integrated state, county & community efforts.



Rick Scott Governor

Celeste Phillip, MD, MPH Interim State Surgeon General

Vision: To be the Healthiest State in the Nation

April 14, 2016

The Honorable Charles K. Windes, Jr., Chairman Okaloosa Board of County Commissioners 302 N Wilson Street, Suite 203 Crestview, FL 32536

RE: FY 2015-16 Contract between the Okaloosa Board of County Commissioners and the Department of Health for operation of the Okaloosa County Health Department

Dear Chairman Windes:

The above-referenced Core Contract and Section 154.02, Florida Statutes, require that the Department of Health submit quarterly reports to the County with the following information.

As specified in Section 4., Paragraph d., enclosed are updated Attachment II Part II and Part III Revenue and Expenditure Attachments. These attachments reflect any revenue or expenditure adjustments since the previous quarter.

As specified in Section 6., Paragraphs o.i and ii, also enclosed are the DE385L1 Contract Management Variance Report and the DE580L1 Analysis of Fund Equities Report. A written explanation is provided for any service level expenditure variance that deviates more than 25 percent from the planned service expenditure amount and exceeds three percent of the total planned expenditures for the corresponding level of service.

If you have any questions, please feel free to contact Susan Wagner at 833-9233 extension 2137.

CONTRACT # C97-0025-HD FLORIDA DEPARTMENT OF HEALTH OKALOOSA CO. HEALTH OPERATION FUNDING EXPIRES: 09/30/2016 Sincerely,

Karen A. Chapman, M.D., M.P.H.

Director

Okaloosa County Health Department

Enclosures

Cc: Beth Benton, Office of Budget and Revenue Management

OKALOOSA COUNTY HEALTH DEPARTMENT

Part II, Sources of Contributions to County Health Department October 1, 2015 to September 30, 2016

· .		State CHD	County	Total CHD		
		Trust Fund (cash)	CHD Trust Fund	Trust Fund (cash)	Other Contribution	Total
i, GENI	GRAL REVENUE - STATE	(oudu)	"# 1 400 k" 4200	/oinomy	, wastern, down	The state of the s
	AIDS PATIENT CARE	100,000	0	100,000	0	100,000
015040	AIDS PREVENTION & SURVEILLANCE · GENERAL REVENUE	20,920	0	20,920	0	20,920
015040		47,853	0	47,353	0	47,353
015040		6,597	0	6,597	0	6,597
015040		50,790	0	50,790	0	50,790
015040	PRIMARY CARE PROGRAM	245,068	0	245,068	0	245,068
015040	SCHOOL HEALTH SERVICES - GENERAL REVENUE	186,559	0	186,559	0	186,559
015050	CHD GENERAL REVENUE NON-CATEGORICAL	1,385,852	0	1,385,852	0	1,385,852
GENER	AL REVENUE TOTAL	2,043,139	0	2,043,139	0	2,043,139
2, NON	GENERAL REVENUE - STATE					
015010	STATE UNDERGROUND PETROLEUM RESPONSE ACT	4,921	0	4,921	0	4,921
015010	TOBACCO STATE AND COMMUNITY INTERVENTIONS	149,058	0	149,058	0	149,058
NON GE	RNERAL REVENUE TOTAL	153,979	0	153,979	0	153,979
s, fede	RAL FUNDS - STATE					
007000	AIDS DRUG ASSISTANCE PROGRAM ADMIN	16,230	0	15,230	0	15,230
007000	AIDS DRUG ASSISTANCE PROGRAM ADMIN HQ	5,077	0	5,077	0	5,077
007000	BIOTERRORISM HOSPITAL PREPAREDNESS	26,221	0	25,221	0	25,221
007000	WIC BREASTFEEDING PEER COUNSELING PROG	49,048	0	49,048	0	49,048
007000	COASTAL BEACH WATER QUALITY MONITORING	10,445	0	10,445	0	10,445
007000	COMPREHENSIVE COMMUNITY CARDIO · PHBG	26,250	0	26,260	0	26,250
007000	CMS·MCH PURCHASED CLIENT SERVICES 2014·2015	20,000	0	20,000	0	20,000
007000	FAMILY PLANNING TITLE X - GRANT	104,408	0	104,408	0	104,408
007000	IMMUNIZATION ACTION PLAN	46,240	0	46,240	0	46,240
007000	INJURY SURVEILLANCE & PREVENTION GRANT	5,000	0	5,000	0	5,000
007000	MCH SPECIAL PRICT UNPLANNED PREGNANCY	38,350	0	38,360	0	38,350
007000	MCH BLOCK GRANT SPECIAL PROJECTS	12,699	0	12,699	0	12,699
007000	HPP AND PHEP COOP AGRMT PHEP EBOLA SUPPLEMENT #2	17,861	0	17,861	0	17,861
007000	PHP PUBLIC HEALTH PREPAREDNESS BASE ALLOC	126,320	0	126,320	0	126,320
007000	TEENAGE PREGNANCY PREVENTION REPLICATION	0	0	0	0	0
007000	WIC PROGRAM ADMINISTRATION	830,793	0	830,793	0	830,793
015075	INSPECTIONS OF SUMMER FEEDING PROGRAM - DOE	926	0	926	0	926
FEDERA	L FUNDS TOTAL	1,333,868	0	1,333,868	0	1,333,868
4. FEES	ASSESSED BY STATE OR FEDERAL RULES · STATE					
001020	CHD STATEWIDE ENVIRONMENTAL FEES	125,568	0	125,568	0	125,568
001092	CHD STATEWIDE ENVIRONMENTAL FERS	123,401	0	123,401	0	123,401
001206	ON SITE SEWAGE DISPOSAL PERMIT FEES	8,107	0	8,107	0	8,107
001206	SANITATION CERTIFICATES (FOOD INSPECTION)	2,436	0	2,436	0	2,436
001206	SEPTIC TANK RESEARCH SURCHARGE	1,376	0	1,375	0	1,375
001206	PUBLIC SWIMMING POOL PERMIT FEES: 10% HQ TRANSFER	6,842	0	6,842	0	6,842
001206	DRINKING WATER PROGRAM OPERATIONS	72	0	72	0	72
001206	TANNING FACILITIES	481	0	481	0	481

Attachment_II_Part_II - Page 1 of 3

OKALOOSA COUNTY HEALTH DEPARTMENT

Part II, Sources of Contributions to County Health Department October 1, 2015 to September 30, 2016

	State CHD Trust Fund	СНД 1	rotal CHD rust Fund	Other	
	(cash)	Trust Fund		Contribution	Total
001206 ONSITE SEWAGE TRAINING CENTER	1,135	0	1,135	0	1,135
001206 MOBILE HOME & RV PARK FEES	1,165	0	1,165	0	1,166
FEES ASSESSED BY STATE OR FEDERAL RULES TOTAL	270,582	0	270,582	0	270,582
5. OTHER CASH CONTRIBUTIONS · STATE:					
	0	0	0	0	0
090001 DRAW DOWN FROM PUBLIC HEALTH UNIT	242,235	0	242,235	0	242,235
OTHER CASH CONTRIBUTION TOTAL	242,235	0	242,235	0	242,235
6. MEDICAID · STATE/COUNTY:					
001057 CHD CLINIC FEES	0	286,129	286,129	0	286,129
001148 CHD CLINIC FEES	0	894,768	894,768	0	894,768
MEDICAID TOTAL	0	1,180,897	1,180,897	0	1,180,897
7. ALLOCABLE REVENUE - STATE:					
018000 CHD CLINIC FEES	1,250	0	1,250	0	1,250
038000 CHD CLINIC FEES	58	0	58	0	58
ALLOCABLE REVENUE TOTAL	1,308	0	1,308	0	1,308
8. OTHER STATE CONTRIBUTIONS NOT IN CHD TRUST FUND - STATE					
ADAP	0	0	0	450,833	450,833
PHARMACY DRUG PROGRAM	. 0	0	0	94,343	94,343
WIC PROGRAM	0	0	0	3,627,149	3,627,149
BUREAU OF PUBLIC HEALTH LABORATORIES	0	0	0	28,878	28,878
IMMUNIZATIONS	. 0	0	0	569,097	569,097
OTHER STATE CONTRIBUTIONS TOTAL	0	0	0	4,770,300	4,770,800
9. DIRECT LOCAL CONTRIBUTIONS - BCC/TAX DISTRICT					
008005 CHD LOCAL REVENUE & EXPENDITURES	0	601,661	601,661	0	601,661
DIRECT COUNTY CONTRIBUTIONS TOTAL	0	601,661	601,661	0	601,661
10. FEES AUTHORIZED BY COUNTY ORDINANCE OR RESOLUTION · COUNT	Y				
001078 CHD CLINIC FEES	0	168,086	168,086	0	168,086
001077 CHD CLINIC FRES	0	60,508	60,508	0	60,508
001094 CHD LOCAL ENVIRONMENTAL FEES	0	168,175	168,175	0	168,175
001110 VITAL STATISTICS CERTIFIED RECORDS	0	268,555	268,555	0	268,555
FEES AUTHORIZED BY COUNTY TOTAL	0	665,324	665,324	0	665,324
11. OTHER CASH AND LOCAL CONTRIBUTIONS - COUNTY					
001009 CHD CLINIC FEES	0	1,200	1,200	0	1,200
001029 CHD CLINIC FEES	0	57,364	57,364	0	57,364
001090 CHD CLINIC FEES	0	3,478	3,478	0	3,478
005000 CHD LOCAL REVENUE & EXPENDITURES	0	7,000	7,000	0	7,000
007010 RYAN WHITE TITLE III · DIRECT TO CHD	0	265,012	265,012	0	265,012
007010 RYAN WHITE TIPLE IXI · DIRECT TO CHD	0	80,572	80,572	0	80,572
011001 HEALTHY START DATA MANAGEMENT	0	2,205	2,205	0	2,205

Attachment_II_Part_II - Page 2 of 3

OKALOOSA COUNTY HEALTH DEPARTMENT

Part II, Sources of Contributions to County Health Department October 1, 2015 to September 30, 2016

	State CHD Trust Fund (cash)	County CHD Trust Fund	Total CHD Trust Fund (cash)	Other Contribution	Total
090002 DRAW DOWN FROM PUBLIC HEALTH UNIT	0	4,552	4,552	0	4,552
OTHER CASH AND LOCAL CONTRIBUTIONS TOTAL	0	421,383	421,383	0	421,383
12. ALLOCABLE REVENUE - COUNTY					
018000 CHD CLINIC FEES	0	1,250	1,250	0	1,250
038000 CHD CLINIC FEES	0	58	58	0	58
COUNTY ALLOCABLE REVENUE TOTAL	0	1,308	1,308	0	1,308
13. BUILDINGS · COUNTY					
annual rental equivalent value	0	0	0	440,412	440,412
OTHER (Specify)	0	0	0	74,000	74,000
UTILITIES	0	0	0	0	0
BUILDING MAINTENANCE	0	0	0	0	0
GROUNDS MAINTENANCE	0	0	0	0	0
INSURANCE	0	0	0	0	0
OTHER (Specify)	0	0	0	0	0
OTHER (Specify)	0	0	o	0	0
BUILDINGS TOTAL	0	0	0	514,412	514,412
14. OTHER COUNTY CONTRIBUTIONS NOT IN CHD TRUST FUND - COUNTY					
EQUIPMENT/VEHICLE PURCHASES	0	0	0	0	0
VEHICLE INSURANCE	0	0	0	0	0
VEHICLE MAINTENANCE	0	0	0	0	0
OTHER COUNTY CONTRIBUTION (SPECIFY)	0	0	0	0	0
OTHER COUNTY CONTRIBUTION (SPECIFY)	0	0	0	0	0
OTHER COUNTY CONTRIBUTIONS TOTAL	O	0 ·	0	0	0
GRAND TOTAL CHD PROGRAM	4,045,111	2,870,573	6,915,684	6,284,712	12,200,396

Page			:	ATTACHM	ENT II							
Part		OK.	LOOSA C	OUNTY HE	alth dep	ARTMENT					sa M	
Page												
Page			October 1	, 2015 to Se	ptember 30	, 2016						
Communication Communicatio					Qu	artorly Expe	4 1 C 4	ı				
Communication not					lst			4th		a de la composição de l		
Properties Pro		(0,00)	Units	Visits .		(Al pore gorns	ira oniy)		State 4	County	Total	
Sectional Lyteraun	A. COMMUNICABLE DISEASE CONTROL:											
HIVAIDS PIRSVENTION (01A) 1.65 1.65 1.62	IMMUNIZATION (101)	2.90	3,452	4,193	67,473	57,899	53,019	43,445	73,756	148,080	221,836	
HIVAIDS SURVEILLANCE (00A2)	SEXUALLY TRANS. DIS. (102)	6.53	1,474	2,409	111,490	113,466	103,902	105,879	327,198	107,539	434,737	
Properties of the parties of the p	HIVAIDS PREVENTION (63AI)	0.59	145	152	5,330	9,206	8,430	12,306	35,272	0	35,272	
MARIF COMAD Company	HIVAIDS SURVEILLANCE (03A2)	0.00	0	0	0	0	0	0	0	0	0	
Properties (104)	HIVAIDS PATIENT CARE (03A3)	8.67	295	4,034	143,090	181,804	174,720	231,434	206,392	524,656	731,048	
COMMINIS SURV. (100)	ADAP (03A4)	0.66	111	931	7,657	10,138	9,283	11,764	38,842	0	38,842	
PREMEMBERS AND RISSPONSE (110)	TUBERCULOSIS (104)	0.77	40	530	29,429	15,750	14,729	20,550	75,341	5,117	80,458	
PREPARE PRESENTES AND RESPONSE (11d) 0.00 0.0 0.0 0.0 0.0 0.0 0.0 0.0 0.0 0	COMM. DIS. SURV. (106)	1.91	0	839	31,313	38,199	34,979	41,864	10,356	135,999	146,355	
REPUBLE HEALTH (118)	HEPATITIS (109)	0.00	0	0	0	0	0	0	0	0	0	
VITAL RECORDS (189)	PREPAREDNESS AND RESPONSE (116)	6.04	0	20	77,375	107,819	98,731	129,174	195,137	217,962	413,099	
COMMUNICABLE DISPASE SUBTOTAL 29.58 1,800 20.176 49.308 59.505 52.764 624.201 502.205 1,234.20 1,201.205	REFUGEE HEALTH (118)	0.00	0	0	0	0	0	0	0	0	0	
Chronic Disease Prevention Pro (210) 1.21 4.888 199 14.804 21.74 19.90 27.13 83.347 0 83.347 Wic (21W) 17.30 14.808 190 14.808 18.409 281.439 257.16 207.70 107.839 0 107.839 107.839 TOBACCO USE INTERVENTION (212) 2.90 0 176 48.886 51.47 47.18 48.70 197.221 0 197.221 Wic Beastreeding Gerer Counseling (31W2) 1.16 0 2.318 12.80 16.00 14.609 14.609 17.80 14.609 17.80 107.839 FAMILY PLANNING (223) 1.17 3.838 7.898 205.45 225.393 208.39 208.39 208.39 244.693 14.808 808.74 IMPROVED PREGNANGY OUTCOME (225) 0.00 0 0 0 0 0 0 0 0	VITAL RECORDS (180)	1.51	6,283	13,067	20,151	25.076	22,961	27,885	0	96,072	96,072	
CHRONIC DISEASE PREVENTION PRO (210) 1.13 4.688 1.99 14.642 21.754 10.90 27.715 307.74 1.078,309 30.00 1.078,309 30.00 1.078,309 30.00	COMMUNICABLE DISEASE SUBTOTAL	29.58	10,800	26,175	493,308	559,356	520,754	624,301	962,294	1,235,425	2,197,719	
Maria	B. PRIMARY CARE:											
TORACCO USE INTERVENTION (212) 2.90 0 176 48.86 1.476 47.186 49.724 197.221 0 197.221 WICE BREASTFEEDING PEER COUNSELING (21)W21 1.15 0 2.318 12.840 16.008 14.659 17.827 61.334 0 61.334 65.334 14.639 17.835 17.835 12.840 12.835 12.835 12.835 12.835 17.83	CHRONIC DISEASE PREVENTION PRO (210)	1.21	4,588	199	14,542	21,754	19,920	27,131	88,347	0	83,347	
MIC BERASTEEDING FEER COUNSELING (21W2) 1.15 0 2.318 12,840 16,008 14,659 17,827 61,394 0 61,394 FAMILY PIANNING (22S) 12.17 3.383 7.968 205,465 225,963 203,94 296,332 444,693 415,891 863,674 1466 145,891 1	WIC (21W1)	17.39	14,868	65,162	231,430	281,439	257,716	307,724	1,078,309	0	1,078,309	
PAMILY PLANNING (229) 12.17 3,389 7,298 206,465 225,393 200,394 226,392 444,693 418,891 863,674 118 118 119	TOBACCO USE INTERVENTION (212)	2.90	Q	176	48,886	51,475	47,136	49,724	197,221	0	197,221	
PRINT PRIN	WIC BREASTFEEDING PEER COUNSELING (21W2)	1,15	0	2,318	12,840	16,008	14,659	17,827	61,334	0	61,334	
HEALTHY START PRENATAL (227) 0.11 1 1 1, 1852 1,675 1,533 1,586 0 0 6,416 6,416 COMPREHENSIVE CHILD HEALTH (229) 0.00 0 0 0 0 0 0 0 0 0 0 0 0 0 0 0 0 0	FAMILY PLANNING (228)	12.17	3,383	7,268	205,455	225,393	206,394	226,332	444,693	418,881	863,574	
COMPREHENSIVE CHILD HEALTH (229) 0.00 0.0	IMPROVED PREGNANCY OUTCOME (225)	0.00	O	0	0	0	0	0	0	0	0	
HEALTHY START CHILD (231)	HEALTHY START PRENATAL (227)	0.11	1	1	1,852	1,675	1,533	1,856	0	6,416	6,416	
SCHOOL HEALTH (234) 4.50 0 209,316 60,888 79,513 72,811 101,436 298,630 6,018 304,648 COMPREHENSIVE ADULT HEALTH (237) 2.04 298 1,082 34,921 43,110 38,477 47,666 98,398 66,776 166,174 COMMUNITY HEALTH DEVELOPMENT (238) 2.74 0 966 64,686 67,414 61,732 74,459 134,634 123,657 258,291 DENTAL HEALTH (240) 11,48 2,913 8,630 210,389 249,180 228,177 266,668 157,904 796,810 954,714 PRIMARY CARE SUBTOTAL 55,59 26,051 293,318 865,389 1,036,961 949,555 1,121,23 2,554,470 1,418,558 3,973,028 C. ENVIRONMENTAL HEALTH: Water and Oasite Sewage Programs COSTAL BEACH MONITORING (347) 0.11 242 250 6,279 3,891 3,563 1,176 14,509 0 14,909 LIMITED USE PUBLIC WATER SYSTEMS (357) 0.01	COMPREHENSIVE CHILD HEALTH (229)	0.00	0	0	0	0	0	0	0	0	0	
COMPREHENSIVE ADULT HEALTH (237) 2.04 298 1,082 34,921 43,110 39,477 47,666 98,398 66,776 166,174 COMMUNITY HEALTH DEVELOPMENT (238) 2.74 0 966 54,888 67,414 61,732 74,459 134,634 123,657 258,291 DENTAL HEALTH (240) 11.48 2.913 6,830 210,389 249,180 228,177 266,968 157,904 796,810 954,714 PRIMARY CARE SUBTOTAL 65.69 26,061 293,318 865,389 1,036,961 949,555 1,121,123 2,554,470 1,418,558 3,979,028 C. ENVIRONMENTAL HEALTH: Water and Oesite Sewage Programs COSTAL BEACH MONITORING (347) 0.11 242 260 6,279 3,891 3,563 1,176 14,909 0 14,909 10 10 10 10 10 10 10 10 10 10 10 10 10	HEALTHY START CHILD (231)	0.00	0	0	0	0	0	0	0	0	0	
COMMUNITY HEALTH DEVELOPMENT (238) 2.74 0 966 54.688 67.414 61.732 74.459 134.834 123.657 258.291 DENTAL HEALTH (240) 11.48 2.913 6.830 210.389 249.180 228.177 260.968 157.904 796.810 954.714 PRIMARY CARE SUBTOTAL 55.09 26.061 293.318 366.389 1.036.961 949.555 1.121.123 2.554.470 1.418.558 3.979.028 C. ENVIRONMENTAL HEALTH: Water and Oosite Sewage Programs COSTAL BEACH MONITORING (347) 0.11 242 250 6.279 3.891 3.663 1.176 14.509 0 14.909 LIMITED USE PUBLIC WATER SYSTEMS (357) 0.00 1 4 788 231 200 0 888 332 1.220 PUBLIC WATER SYSTEM (356) 0.00 0 0 0 0 0 0 0 0 0 0 0 0 0 0 0 0 0	SCHOOL HEALTH (234)	4.50	0	209,316	60,888	79,513	72,811	101,436	298,630	6,018	304,648	
DENTAL HEALTH (240) 11.48 2.913 6.830 210,389 249,180 228,177 260,668 157,904 796,810 954,714 PRIMARY CARE SUBTOTAL 65.69 26,061 293,318 866,389 1,036,961 949,555 1,121,123 2.554,470 1,418,568 3,973,028 C. ENYIRONMENTAL HEALTH: Water and Onsite Sewage Programs COSTAL BEACH MONITORING (347) 0.11 242 250 6.279 3,891 3,563 1,176 14,909 0 14,909 LIMITED USE PUBLIC WATER SYSTEMS (357) 0.01 1 4 783 231 206 0 888 332 1,220 PUBLIC WATER SYSTEM (368) 0.00 0 0 0 0 0 0 0 0 0 0 0 0 0 0 0 0 0	COMPREHENSIVE ADULT HEALTH (237)	2.04	298	1,082	34,921	43,110	39,477	47,666	98,398	66,776	166,174	
PRIMARY CARE SUBTOTAL 65.69 26,051 293,318 866,389 1,036,961 949,555 1,121,123 2,554,470 1,418,558 3,973,028 C. ENVIRONMENTAL HEALTH: Water and Oesite Sewage Programs COSTAL BEACH MONITORING (347) 0.11 242 250 6,279 3,891 3,663 1,176 14,909 0 14,909 LIMITED USE PUBLIC WATER SYSTEMS (357) 0.01 1 4 783 231 206 0 888 332 1,220 PUBLIC WATER SYSTEM (368) 0.00 0 0 0 0 0 0 0 0 0 0 0 0 0 0 0 0 0	COMMUNITY HEALTH DEVELOPMENT (238)	2.74	0	966	54,686	67,414	61,732	74,459	134,634	123,657	258,291	
C. ENVIRONMENTAL HEALTH: Water and Onsite Sewage Programs COSTAL BEACH MONITORING (347) 0.11 242 250 6,279 3,891 3,663 1,176 14,909 0 14,909 LIMITED USE PUBLIC WATER SYSTEMS (357) 0.01 1 4 783 231 206 0 888 332 1,220 PUBLIC WATER SYSTEM (358) 0.00 0 0 0 0 0 0 0 0 0 0 0 0 0 0 0 0 0	DENTAL HEALTH (240)	11.48	2,913	6,830	210,389	249,180	228,177	266,968	157,904	796,810	954,714	
Water and Onsite Sewage Programs COSTAL BEACH MONITORING (347) 0.11 242 250 6,279 3,891 3,663 1,176 14,909 0 14,909 LIMITED USE PUBLIC WATER SYSTEMS (357) 0,01 1 4 783 231 206 0 888 332 1,220 PUBLIC WATER SYSTEM (356) 0,00 0	PRIMARY CARE SUBTOTAL	65.69	26,051	293,318	865,389	1,036,961	949,555	1,121,123	2,554,470	1,418,558	3,973,028	
COSTAL BEACH MONITORING (347) 0.11 242 250 6,279 3,891 3,563 1,176 14,909 0 14,909 LIMITED USE PUBLIC WATER SYSTEMS (357) 0.01 1 4 783 231 206 0 888 332 1,220 PUBLIC WATER SYSTEM (358) 0.00 0 0 0 0 0 0 0 0 0 0 0 0 0 0 0 0 0	C. Environmental health:											
LIMITED USE PUBLIC WATER SYSTEMS (357) 0,01 1 4 783 231 206 0 888 332 1,220 PUBLIC WATER SYSTEM (356) 0,00 0 0 0 0 0 0 0 0 0 0 0 0 0 0 0 0	Water and Oneite Sewage Programs											
PUBLIC WATER SYSTEM (358) 0.00 0	COSTAL BEACH MONITORING (347)	0.11	242	250	6,279	3,891	3,563	1,176	14,909	0	14,909	
PRIVATE WATER SYSTEM (369) 0.00 0 0 0 0 0 0 0 0 0 0 0 0 0 0 0 0 0	LIMITED USE PUBLIC WATER SYSTEMS (357)	0,01	1	4	783	231	206	0	888	332	1,220	
ONSITE SEWAGE TREATMENT & DISPOSAL (361) 3.33 684 1,748 44,980 50,705 57,058 69,258 160,882 61,119 222,001 Group Total 3.45 927 1,997 52,042 54,827 60,827 70,434 176,679 61,451 238,130 Facility Programs	PUBLIC WATER SYSTEM (358)	0.00	0	0	0	a	0	0	0	0	0	
Group Total 3.45 927 1,997 52,042 54,827 60,827 70,434 176,679 61,451 238,130 Facility Programs	PRIVATE WATER SYSTEM (359)	0.00	0	0	0	0	0	0	D	0	0	
Facility Programs	ONSITE SEWAGE TREATMENT & DISPOSAL (361)	3.33	684	1,743	44,980	50,705	57,058	69,258	160,882	61,119	222,001	
	Group Total	3.45	927	1,997	52,042	54,827	60,827	70,434	176,679	61,451	238,130	
	-											
	, -	0,00	0	0	0	0	0	0	0	0	. 0	
FOOD HYGIENE (348) 2.27 187 879 21,436 35,630 40,206 58,400 142,920 12,752 155,672	FOOD HYGIENE (348)	2.27		879	21,436	35,630	40,206	58,400	142,920	12,762	155,672	

ATTACHMENT II OKALOOSA COUNTY HEALTH DEPARTMENT

Part III, Planned Staffing. Clients, Services and Expenditures By Program Service Area Within Each Level of Service October 1, 2015 to September 30, 2016

Quarterly Expenditure Plan County FTE's Clients Services/ 1st 2nd Srd 4th Grand (0.00) Unite Visite (Whole dollars only) State Total BODY PIERCING FACILITIES SERVICES (349) 0.00 0 0 0 ٥ 0 0 0 0 0 GROUP CARE FACILITY (351) 0.17 79 133 3,375 3,011 2,757 2,392 0 11,535 11,535 MIGRANT LABOR CAMP (352) 0.00 0 0 0 0 0 0 0 0 0 HOUSING & PUB. BLDG. (353) Ó 0 0 0 0 0 0.00 O 0 0 MOBILE HOME AND PARK (354) 0.67 234 611 5,936 11,639 10,658 16,361 16,641 27,953 44,594 POOLS/BATHING PLACES (360) 418 1,442 27,382 27,335 25,031 24,985 52,742 51,991 104.733 1.54 BIOMEDICAL WASTE SERVICES (364) 0.00 0 0 0 0 0 0 0 0 0 TANNING FACILITY SERVICES (369) 176 2,872 5,529 9,525 2,493 12,018 0.19 81 480 3,137 107,667 106.724 Group Total 999 3.241 68,609 80.752 81.524 221.828 328,652 4.84 Groundwater Contamination STORAGE TANK COMPLIANCE SERVICES (355) 0.00 0 . 0 Û 0 0 û Ó 0 SUPER ACT SERVICES (366) 3 203 336 851 0.01 5 90 222 0 851 Group Total 0.01 3 90 222 203 336 851 0 851 Community Hygiene COMMUNITY ENVIR. HEALTH (345) 0.00 O Û û 0 Ω 0 ñ Ô Û 5,000 INJURY PREVENTION (346) 0.00 0 0 0 0 0 5,000 5,000 0 LEAD MONITORING SERVICES (350) 0 0 0 0 0 0 0.00 0 0 0 PUBLIC SEWAGE (362) 0.00 0 0 Ò 0 0 ø ٥ n 0 SOLID WASTE DISPOSAL SERVICE (363) 0.00 0 0 U 0 0 0 0 0 0 SANITARY NUISANCE (365) 0.2877 196 2,217 4,729 4,330 6,84218,118 0 18,118 RABIES SURVEILLANCE (366) 29.124 93.880 66,075 48.416 1.80 495 1,244 25,052 25,934 113,490 ARBORVIRUS SURVEIL. (367) 0.00 0 0 0 0 0 0 0 0 0 RODENT/ARTHROPOD CONTROL (368) 0 0 ¢ 0 0 0 0 0.00 0 0 WATER POLLUTION (970) 0.00 0 a Û a 0 n ٥ Û 0 INDOOR AIR (371) 0 0 0 0 0 0.00 0 0 0 0 RADIOLOGICAL HEALTH (372) Û 0 Ð 0 0 0.00 0 0 TOXIC SUBSTANCES (373) 0.00 0 0 0 0 0 0 0 n D 88,193 Group Total 2.08 572 1,440 27,269 30,663 33,454 45,222 48,416 136,608 ENVIRONMENTAL HEALTH SUBTOTAL 2.501 176,008 223,659 487.881 216.590 704,141 10.38 6.683 138,010 166.464 NON-OPERATIONAL COSTS: NON-OPERATIONAL COSTS (599) 0 0 0 0 0 0.00 0 0 0 0 ENVIRONMENTAL HEALTH SURCHARGE (399) 0.00 Ò 0 3,815 5,641 5,166 6,991 21,613 0 21,613 MEDICAID BUYBACK (6:1) 19,183 19,183 0.00 0 0 4,346 5,007 4,585 5,245NON-OPERATIONAL COSTS SUBTOTAL O 40.798 0.00 0 9.751 12.236 40.796 O 8.161 10 648 TOTAL CONTRACT 95.65 39,352 326,176 1,504,868 1,773,429 1,656,068 1,981,319 4,045,111 2,870,573 6,915,684

							sa t Variance F 5 to 03/31,					
Program	Reported FTEs	Planned FTEs	% Variance FTE	Reported Clients/Units	Planned Clients/Units	% Variance Clients/Units	Reported Visits/Services	Planned Visits/Services	% Variance Visits/Services	Reported Expenditures	Planned Expenditures	% Variance Expenditures
Communicable Disea	ise Sec											- spanianures
01:Immunization	4.39	2.90	51.38	1,481	1,726	-14.19	1,890	2,097	-9.85	\$121,720.98	\$125,372.00	-2
02:Sexually Trans. Dis.	7.13	6.53	9.19	701	737	-4.88	1,151	1,205	-4.44	\$217,537.67	\$224,956.00	-3.
03-AIDS	8,49	9.92	-14.42	122	276	-55.72	3,083	2,559	20.50	\$365,276,58	\$357,225.00	2
04:Tuberculosis	1.25	0.77	63,64	13	20	-35,00	193	265	-27,17	\$39,179,45	\$45,179.00	-13.
06:Comm. Dis. Surv.	2.98	1.91	56.02	0	0		558	420	33.02	\$74,027.07	\$89,512.00	6.
09:Hepatitis	0.00	0.00		13	0		23	0		\$17.97	\$0.00	
16:Preparedness and Response	5.52	6.04	-8.61	0	0		74	10	640.00	\$187,586,28	\$185,194,00	1.
18;Refugee Health	0.00	0.00		0	0		0	0.		\$0,00	\$0.00	
80:Vital Records	2.53	1,51	67,55	3,884	2,642	47.04	9.287	6,534	42.14	\$44,245.92	\$45,226.00	-2
Communicable Disease Totals	32,30	29.58	9,20	6,214	5,400	15.07	16,259	13,088	24.23	\$1,049,591,92	\$1,052,664,00	-0.
Primary Care Section					- W	WAY OF T	2 581		THE PARTY OF	5.95	14 9 7 6	7 (5 (5)
10:Chronic Disease Prevention Pro	1.23	1.21	1,65	1,382	2.294	-39,76	81	100	-18.59	\$39.561.14	\$36,296,00	9.
12:Tobacco Use Intervention	3.43	2.90	18.28	0	0	THE STATE OF	49	MAN 9 1 88	-44.32	\$98,295,88	\$100,361,00	-2.
21:WIC	19.85	18.54	7.07	0	7.434	-100,00	24,677	33,740	-25.86	\$529,968.32	3541,717.00	-2
23:Family Planning	13,11	12.17	7.72	1,345	1,692	-20,48	3,496	3,634	+3,60	\$425,155,50	\$430,848.00	-1.
25:Improved Pregnancy Outcome	0.00	0.00		0	0		0	ō		\$0.00	\$0.00	535
27:Healthy Start Prenatal	0.11	0.11	0,00	1		100.00	2	1	300.00	\$2,934.48	\$3,027.00	-3
29:Comprehensive Child Health	0.09	0,00		0	0		0	0		(\$161,55)	\$0.00	
31 Healthy Start Child	0,01	0.00		3	0			0		\$270,27	\$0,00	
34:School Health	4.37	4.50	-2.89	0	0		142,023	104,658	35.70	\$143,861.86	\$130,401.00	10.
37:Comprehensive Adult Health	4.50	2.04	135.29	82	149	-44.97	242	541	-55.27	\$63,454,10	\$78,031,00	-18.
38:Community Health Development	2.34	2.74	-14,60	0	0		539	483	11.59	\$119,857,54	\$122,100.00	-1.
40:Dental Health	11.18	11,48	-2.61	1,502	1,457	3.12	3,198	3,415	-6.35	\$467,420.80	\$459,569.00	1.
Primary Care Totals	60.52	55,69	8.67	4,315	13,026	-66,87	174,313	146,659	18,86	\$1,890,618,33	\$1,902,350,00	-0.
Environmental Health	Section	n							117 1111	-	DUTTE OF	100
1:Water & Onsite Sewage	3.97	3,45	15,07	511	454	10.25	1,029	999	3.05	\$112,265.41	\$106,869.00	5.
2:Facility Programs	5.36	4.84	10.74	278	500	-44.34	999	1,621	+38.35	\$150,634.67	\$139.361.00	8.
3:Groundwater Contamination rogram	0.04	0.01	300,00	3	2	100,00	3	3	20.00	\$134.86	\$312.00	-56,
4:Community Hygiene	1,93	2.08	-7.21	493	286	72,38	730	720	1,39	\$56,286.56	\$57,932.00	-2.8
Environmental Health Totals	11.30	10,38	8,86	1,285	1 251	2,76	2,761	3,342	-17.37	\$319,321,50	\$304 474,00	4.
HD Totals	104.12	95.65	8.86	11.814	19,676	-39.96	193.333	163.088	18.55	\$3,259,531,75	00 884 925 52	0.0



Okaloosa DE580 Analysis of Fund Equities Report
Note: This report is based upon Schedule C, FIRS
and year-to-date FLAIR transactions as of 03/31/2016

Okaloosa CHD (643646) DE580 Analysis of Fund Equities Report for fiscal year 2015-2016 as of 03/31/2016 Actual Year-to-Date (through Mar)

OCA	OCA Title	Beginning Cash	Revenues YTD	Expenditures YTD	Certified Forward Expenditures YTD	Actual Cash YTD
State	•					
1E000	ON SITE SEWAGE DISPOSAL PERMIT FEES	229.20	6,906.40	•	0.00	43,50
10000	SANITATION CERTIFICATES (FOOD INSPECTION)	7.60	2,444.60		0.00	0.00
3\$000	INSPECTIONS OF SUMMER FEEDING PROGRAM - DOE	0,00	926.00		0.00	0.00
4B000	AIDS PATIENT CARE	3,088.64	75,000.00			1,729.84
4BAPS	AIDS PREVENTION & SURVEILLANCE - GENERAL REVENUE	0.00	15,690.00			200,47
7F000	CHD - TB COMMUNITY PROGRAM	0.00	35,614.00	•	0.00	8,442.77
9V000	STATE UNDERGROUND PETROLEUM RESPONSE ACT	0.00	4,123.00			3,275.48
ADA17	AIDS DRUG ASSISTANCE PROGRAM ADMIN HQ	0.00	0.00		0.00	00,0
ADAP6	AIDS DRUG ASSISTANCE PROGRAM ADMIN	(2,269.52)	17,499.52	•	0.00	0.00
B9000	SEPTIC TANK RESEARCH SURCHARGE	50.00		•	0.00	5.00
BHP15	BIOTERRORISM HOSPITAL PREPAREDNESS	0.00	855.18			0,00
BHP16	BIOTERRORISM HOSPITAL PREPAREDNESS	0.00	20,560.56		0.00	(921.03)
BPC14	WIC BREASTFEEDING PEER COUNSELING PROG	(2,007.39)		•	1,901.70	(1,929,77)
BPC15	WIC BREASTFEEDING PEER COUNSELING PROG	0.00		•		(1,748.33)
BY000	SEPTIC TANK VARIANCE FEES 50%	0.00				0.00
CBM15	COASTAL BEACH WATER QUALITY MONITORING	(937.74)	•	•		0.00
CBM16	COASTAL BEACH WATER QUALITY MONITORING	0.00	-,	•		0.00
CIP14	COMPREHENSIVE COMMUNITY CARDIO - PHBG	(39.71)			0.00	0.00
CIP15	COMPREHENSIVE COMMUNITY CARDIO - PHBG	0.00	21,570.56	23,757.28	0.00	(2,186.72)
DE015	CMS-MCH PURCHASED CLIENT SERVICES 2014-2015	0.00	0.00	1,103.92	0.00	(1,103,92)
DNSPJ	DENTAL SPECIAL INITIATIVE PROJECTS	0.00	4,947.00	4,180.00	0.00	767.00
ENVFE	CHD STATEWIDE ENVIRONMENTAL FEES	209,155.70	175,563.61	275,650.87	891,04	108,277.40
FMP15	FAMILY PLANNING TITLE X - GRANT	(769.75)	769.75	0.00	0.00	0.00
FMP16	FAMILY PLANNING TITLE X - GRANT	0.00	98,197.21	98,342.17	0.00	(144,96)
FMPGR	FAMILY PLANNING GENERAL REVENUE	0.00	38,094.00	27,651.43	0.00	10,442.57
IMM15	IMMUNIZATION ACTION PLAN	0.00	32,290.00	32,290.00	0.00	0.00

IMM16	IMMUNIZATION ACTION PLAN	0.00	6,969.86	8,712.31	0.00	(1,742.45)
IPG15	INJURY SURVEILLANCE & PREVENTION GRANT	(0.07)	0.07	0.00	0.00	0.00
IPG16	INJURY SURVEILLANCE & PREVENTION GRANT	0.00	5,000.00	5,000.00	0.00	0.00
K3000	PUBLIC SWIMMING POOL PERMIT FEES-10% HQ TRANSFER	1,730.00	930.00	2,680.00	0.00	0.00
M5000	DRINKING WATER PROGRAM OPERATIONS	0.00	72.00	72.00	0,00	0.00
MC234	MCH SPECIAL PRJCT UNPLANNED PREGNANCY	(457.76)	457.76	0.00	0.00	0.00
MC235	MCH SPECIAL PRJCT UNPLANNED PREGNANCY	0.00	38,350.00	38,350.00	0.00	0.00
MCHS4	MCH BLOCK GRANT SPECIAL PROJECTS	(5,341.94)	18,040.64	12,698.70	0.00	0.00
MIEHR	MEDICAID INCENTIVE FOR ELECTRONIC HLTH RECORD	0.20	0.00	0.20	0.00	0.00
NCGRV	CHD GENERAL REVENUE NON-CATEGORICAL	28,634.71	1,039,389.00	1,042,954,89	28,634,71	(3,565.89)
PCG00	PRIMARY CARE PROGRAM	0.00	183,801.00	184,551.04	0.00	(750.04)
PHE16	HPP AND PHEP COOP AGRMT PHEP EBOLA SUPPLEMENT #2	0.00	0.00	2,273.05	0.00	(2,273.05)
PHPB5	PHP PUBLIC HEALTH PREPAREDNESS BASE ALLOC	(8,032.18)	11,454.40	11.50	3,410.72	0.00
PHPB6	PHP PUBLIC HEALTH PREPAREDNESS BASE ALLOC	0.00	78,806.13	82,929.47	0.00	(4,123.34)
R9000	TANNING FACILITIES	0.00	412.87	412.87	0.00	0.00
SCHGR	SCHOOL HEALTH SERVICES - GENERAL REVENUE	6,821.68	137,590.00	134,501.87	6,147.46	3,762.35
SEWTN	ONSITE SEWAGE TRAINING CENTER	25.00	935.00	960.00	0.00	0.00
TCI15	TOBACCO STATE AND COMMUNITY INTERVENTIONS	2,977.00	0.00	0.00	2,977.00	0.00
TCI16	TOBACCO STATE AND COMMUNITY INTERVENTIONS	1,629.92	112,784.00	108,329.22	0.00	6,084.70
TPR15	TEENAGE PREGNANCY PREVENTION REPLICATION	(2,565.40)	21,039,44	16,946.22	1,527.82	0.00
UQ000	MOBILE HOME & RV PARK FEES	0,00	1,164.72	1,164.72	0.00	0.00
WIC15	WIC PROGRAM ADMINISTRATION	(39,258.96)	294,728.79	231,167.43	24,302.40	0,00
WIC16	WIC PROGRAM ADMINISTRATION	0,00	356,578.49	387,495.27	0.00	(30,916,78)
	State Total	192,669.23	2,901,014.10	2,928,321.88	73,736.67	91,624.78
Local						
CLFEE	CHD CLINIC FEES	1,062,208.40	1,099,575.57	1,332,851.83	111,050.93	717,881.21
ENVLF	CHD LOCAL ENVIRONMENTAL FEES	0.00	97,569.10	6,550.91	0.00	91,018.19
HSDMT	HEALTHY START DATA MANAGEMENT	0.00	1,563.00	1,646.57	0.00	(83.57)
JV000	VITAL STATISTICS CERTIFIED RECORDS	41,034.59	193,259.50	114,063.04	2,870.68	117,360.37
LIPH5	LOW INCOME POOL ALLOCATION MNGD BY DOH	30,235.77	0.00	0.00	30,235.77	0.00
LIPP5	LOW INCOME POOL AHCA PRIMARY CARE	24.00	0.00	0.00	24.00	0.00
LOGOV	CHD LOCAL REVENUE & EXPENDITURES	(19,247.12)	458,591.67	385,814.02	30,891.29	22,639.24
NACMR	NACCHO - MEDICAL RESERVE CORPS	3,557.03	0.00	508.05	0.00	3,048.98
RWT16	RYAN WHITE TITLE III - DIRECT TO CHD	(18,070.69)	219,936.17	234,800.56	5,998.97	(38,934.05)
RWT17	RYAN WHITE TITLE III - DIRECT TO CHD	0.00	0.00	0.00	0.00	0.00
SALGS	CHD SALE OF SERVICES IN OR OUTSIDE OF STATE GOVT	0.00	25,50	(255.46)	0.00	280.96

Local Total

1,099,741.98 2,070,520.51 2,075,979.52

1,292,411.21 4,971,534.61 5,004,301.40

181,071.64 913,211.33 254,808.31 1,004,836.11

Grand Total

4/7/2016-FIRS Cash Balance by OCA Report

page: 3 of 3

To protect, promote & improve the health of all people in Florida through integrated state, county & community efforts.



Rick Scott

John H. Armstrong, MD, FACS State Surgeon General & Secretary

Vision: To be the Healthiest State in the Nation

February 22, 2016

The Honorable Charles K. Windes, Jr., Chairman Okaloosa Board of County Commissioners 302 N Wilson Street, Suite 203 Crestview, FL 32536

CONTRACT # C97-0025-HD FLORIDA DEPARTMENT OF HEALTH OKALOOSA CO. HEALTH OPERATION FUNDING EXPIRES: 09/30/2016

Dear Chairman Windes:

Enclosed is the report of activities and expenditures of the Okaloosa County Health Department for the period October 1, 2015 through December 31, 2015. Chapter 154, F.S., and the contract between the Department of Health and Okaloosa County require this report be submitted on a quarterly basis.

The reports are comprised of the following sub-reports produced by the Department's Contract Management System.

- 1. DE 385 "Contract Management Variance Report" which compares the planned services, clients/units, FTEs, and expenditures with actual figures.
- 2. DE 580 "Analysis of Fund Equities" shows total CHD year-to-date revenues, expenditures, beginning cash balance, and year-to-date equity. In accordance with Chapter 154, this report also splits cash balances/equity into state and county components.

If you have any questions, please feel free to contact Susan Wagner at 833-9233 extension 2137.

Sincerely,

Karen A. Chapman, M.D., M.P.H.

Director

Okaloosa County Health Department

Enclosure(s)

Cc: Beth Benton, Office of Budget and Revenue Management

							sa t Variance R 5 to 12/31/					
Program	Reported	Pienned F7Es	4 Variance	Reported Circuta/Units	Planned Clients/Units	% Variance Clients/Units	Reported Visits/Services	Plannen Visits/Services	Si Variance Visits/Services	Reported Exponditures	Planned Expositioners	% Variance
Communicable Disea	se Sec	tion								Lipeanine	Equation	Expenditures
01:Immunization	4.39	3.28	33.84	891	976	-8.71	1,066	1,186	-10.08	\$64 492 32	\$67,473.00	4.6
02:Sexually Trans. Dis.	7.13	8.34	-14.51	375	471	-20,34	574	769	-25.38	\$101,829.28	\$111,490.00	-8.6
03:AIDS	8.13	8.66	-6.12	51	119	-57.05	1,556	1,141	36.37	\$160,167,76	\$156,077.00	2.6
04:Tuberculosis	1.26	0.94	34.04	10	12	-16.67	81	162	-49.92	\$24,332.37	\$29,429.00	-17.3
06:Comm. Dis. Surv.	2.98	3.00	-0.67	0	0		411	330	24,73	\$32,325.12	\$31,313.00	3.2
09:Hepatitis	0.00	0.00		4	0		10	0		\$17.79	\$0.00	3.2.
16:Preparedness and Response	5.25	4.80	9.38	0	0		13	4	225.00	\$88,030.03	\$77,375.00	13.7
18:Refugee Health	0.00	0.00		0	0		0	0		\$0.00	\$0.00	13.7
80:Vital Records	2.53	1.62	56.17	1,695	1,417	19.62	4,401	3,505	25.57	\$20,688.12	\$20,151.00	2.6
Communicable Disease Totals	31.67	30.64	3.36	3,026	2,995	1.05	8,112	7,096	14.32	\$491,882.78	\$493,308.00	-0.25
Primary Care Section								77 179	101.75	S/1999	and the second	7 9 5
10:Chronic Disease Prevention Pro	1.16	0.70	65.71	832	664	25,40	25	29	-13.04	\$15,988,92	\$14,542.00	9.95
12:Tobacco Use Intervention	3.43	4,11	-16,55	0	0		10	62	-83,94	\$48.017.15	\$48,886.00	-1.70
21:WIC	19.85	19.77	0.40	0	3,982	-100.00	12,511	18,027	-30.60	\$248.683.94	\$244,270.00	1.81
23:Family Planning	13.11	14.45	-9.27	725	1,004	-27.79	1,665	2,158	-22.83	\$211,551.16	\$205,455.00	2.9
25:Improved Pregnancy Outcome	0.00	0.00		0	0		0	0		\$0.00	\$0.00	2.5
27:Healthy Start Prenatal	0.11	0.11	0.00	1	0	300.00	1	0	300.00	\$1,313.25	\$1,352.00	-2.87
29:Comprehensive Child Health	0.09	0.00		0	0		0	0		(\$189.88)	\$0.00	-2.0
31:Healthy Start Child	0.01	0.00		2	0		3	0		\$262.38	\$0.00	
34:School Health	4.37	3.74	16.84	0	0		48,339	43,491	11,15	\$56,633.25	\$50,888.00	11.2
37:Comprehensive Adult Health	4.80	2.09	129.67	48	77	-37.25	141	277	-49,14	\$19,977,54	\$34,921.00	-42.79
38:Community Health Development	2.29	3.14	-27.07	0	0		302	277	9.03	\$56,891,70	\$54,686.00	4.03
40:Dental Health	11.08	11.82	-6.26	746	750	-0.50	1,453	1,758	-17.36	\$207,640.59	\$210,389.00	-1.31

DE385 Selected Dates Version

Page 2	2
--------	---

Primary Care Totals	60.30	59.93	0.62	2,354	6,475	-63.65	64,450	56,079	-2.46	\$866,770.00	\$565,389.00	0.16
Environmental Health	Section	n.						THE RESERVE		THE RESERVE	15 1 2 1 1 2 3	
1:Water & Onsite Sewage	3.92	3.74	4.81	216	341	-36.56	429	619	-30.69	\$56,267.23	\$52,042.00	8,12
2:Facility Programs	4.88	4,56	7.02	209	242	-13.73	493	806	-38.80	\$61,190.85	\$58,609.00	4.41
3:Groundwater Contamination Program	0.04	0.07	-42.56	0	6	-100.00	0	10	-100.00	(\$23.88)	\$90.00	-126.54
4:Community Hygiene	1.90	2.23	-14.80	232	154	51.14	346	386	-10.36	\$25,587.42	\$27,269.00	-6.17
Environmental Health Totals	10,74	10.60	1.32	657	742	-11.43	1,268	1,820	-30.33	\$143,021.62	\$138,010.00	3.63
CHD Totals	102.71	101.17	1.52	6,037	10,212	-40.88	73,830	74,995	-1.55 \$	1,501,674.39 \$	1,496,707.00	0.33



Okaloosa DE580 Analysis of Fund Equities Report Note: This report is based upon Schedule C, FIRS

and year-to-date FLAIR transactions as of 12/31/2015

Okaloosa CHD (643646) DE580 Analysis of Fund Equities Report for fiscal year 2015-2016 as of 12/31/2015 Actual Year-to-Date (through Dec)

OCA	OCA Title	Beginning Cash	Revenues YTD	Expenditures YTD	Certified Forward Expenditures YTD	Actual Cash YTD
State						
1E000	ON SITE SEWAGE DISPOSAL PERMIT FEES	229.20	4,214.50	4,352.20	0.00	91.50
10000	SANITATION CERTIFICATES (FOOD INSPECTION)	7.60	2,399.00	2,406.60	0.00	0.00
3S000	INSPECTIONS OF SUMMER FEEDING PROGRAM - DOE	0.00	926.00	926.00	0.00	0.00
4B000	AIDS PATIENT CARE	3,088.64	50,000.00	42,186.10	3,088.64	7,813.90
4BAPS	AIDS PREVENTION & SURVEILLANCE - GENERAL REVENUE	0.00	10,460.00	8,772.19	0.00	1,687,81
7F000	CHD - TB COMMUNITY PROGRAM	0.00	23,676.00	18,354.94	0.00	5,321.06
9V000	STATE UNDERGROUND PETROLEUM RESPONSE ACT	0.00	2,852.00	438.76	0.00	2,413.24
ADA17	AIDS DRUG ASSISTANCE PROGRAM ADMIN HQ	0.00	0.00	0.00	0.00	0.00
ADAP6	AIDS DRUG ASSISTANCE PROGRAM ADMIN	(2,269.52)	11,864.38	10,631.62	0.00	(1,036.76)
B9000	SEPTIC TANK RESEARCH SURCHARGE	50.00	780.00	825.00	0.00	5.00
BHP15	BIOTERRORISM HOSPITAL PREPAREDNESS	0.00	855.18	0.00	855.18	0.00
BHP16	BIOTERRORISM HOSPITAL PREPAREDNESS	0.00	12,995.47	13,953.46	0.00	(957.99)
BPC14	WIC BREASTFEEDING PEER COUNSELING PROG	(2,007.39)	22,342.65	16,957.00	1,901.70	1,476.56
BPC15	WIC BREASTFEEDING PEER COUNSELING PROG	0.00	1,303.87	4,215.22	0.00	(2,911.35)
BY000	SEPTIC TANK VARIANCE FEES 50%	0.00	32.70	32.70	0.00	0.00
CBM15	COASTAL BEACH WATER QUALITY MONITORING	(937.74)	2,832.74	1,895.00	0.00	0.00
CBM16	COASTAL BEACH WATER QUALITY MONITORING	0.00	5,781.14	5,781.14	0.00	0.00
CIP14	COMPREHENSIVE COMMUNITY CARDIO - PHBG	(39.71)	39.71	0.00	0.00	0.00
CIP15	COMPREHENSIVE COMMUNITY CARDIO - PHBG	0.00	6,263.54	8,450.26	0.00	(2,186.72)
DNSPJ	DENTAL SPECIAL INITIATIVE PROJECTS	0.00	3,298.00	532.00	0.00	2,766.00
ENVFE	CHD STATEWIDE ENVIRONMENTAL FEES	209,155.70	131,846.73	166,717.23	891.04	173,394.16
FMP15	FAMILY PLANNING TITLE X - GRANT	(769.75)	769.75	0.00	0.00	0.00
FMP16	FAMILY PLANNING TITLE X - GRANT	0.00	92,643.44	92,797.42	0.00	(153.98)
FMPGR	FAMILY PLANNING GENERAL REVENUE	0.00	25,396.00	27,651.43	0.00	(2,255.43)
IMM15	IMMUNIZATION ACTION PLAN	0.00	16,387.93	24,233.99	0.00	(7,846.06)
IMM16	IMMUNIZATION ACTION PLAN	0.00	0.00	0.00	0.00	0.00

IPG15	INJURY SURVEILLANCE & PREVENTION GRANT	(0.07)	0.07	0.00	0.00	0.00
IPG16	INJURY SURVEILLANCE & PREVENTION GRANT	0.00	5,000.00	5,000.00	0.00	0.00
K3000	PUBLIC SWIMMING POOL PERMIT FEES-10% HQ TRANSFER	1,730.00	910.00	2,640.00	0.00	0.00
M5000	DRINKING WATER PROGRAM OPERATIONS	0.00	63.00	63.00	0.00	0.00
MC234	MCH SPECIAL PRJCT UNPLANNED PREGNANCY	(457.76)	457.76	0.00	0.00	0.00
MC255	MCH SPECIAL PROJECT PRAMS	0.00	38,350.00	38,350.00	0.00	0.00
MCHS4	MCH BLOCK GRANT SPECIAL PROJECTS	(5,341.94)	18,040.64	12,698.70	0.00	0.00
MIEHR	MEDICAID INCENTIVE FOR ELECTRONIC HLTH RECORD	0.20	0.00	0.20	0.00	0.00
NCGRV	CHD GENERAL REVENUE NON-CATEGORICAL	28,634.71	692,926.00	606,765.07	28,634.71	86,160,93
PCG00	PRIMARY CARE PROGRAM	0.00	122,534.00	77,802,16	0.00	44,731.84
PHE16	HPP AND PHEP COOP AGRMT PHEP EBOLA SUPPLEMENT #2	0.00	0.00	0.00	0.00	0.00
PHPB5	PHP PUBLIC HEALTH PREPAREDNESS BASE ALLOC	(8,032.18)	11,454.40	11.50	3.410.72	0.00
PHPB6	PHP PUBLIC HEALTH PREPAREDNESS BASE ALLOC	0.00	49,628.91	54,253.09	0.00	(4,624.18)
R9000	TANNING FACILITIES	0.00	397.50	397.50	0.00	0.00
SCHGR	SCHOOL HEALTH SERVICES - GENERAL REVENUE	6,821.68	88,620.00	81,599.85	6,147.46	7,694.37
SEWTN	ONSITE SEWAGE TRAINING CENTER	25.00	485.00	485.00	0.00	25.00
TCI15	TOBACCO STATE AND COMMUNITY INTERVENTIONS	2,977.00	0.00	0.00	2.977.00	0.00
TCI16	TOBACCO STATE AND COMMUNITY INTERVENTIONS	1,629.92	76,509.00	63,959.31	0.00	14,179,61
TPR15	TEENAGE PREGNANCY PREVENTION REPLICATION	(2,565.40)	21,039.44	16,946.22	1,527.82	0.00
UQ000	MOBILE HOME & RV PARK FEES	0.00	1,164.72	1,164.72	0.00	0.00
WIC15	WIC PROGRAM ADMINISTRATION	(39,258.96)	294,728.79	231,167.43	24,302.40	0.00
WIC16	WIC PROGRAM ADMINISTRATION	0.00	137,922.43	173,228.48	0.00	(35,306.05)
	State Total	192,669.23	1,990,192.39	1,818,642.49	73,736,67	290,482.46
Local				242.524.23		230,402.40
CLFEE	CHD CLINIC FEES	1,062,208.40	751.411.20	945,934.55	111,050.93	756,634,12
ENVLF	CHD LOCAL ENVIRONMENTAL FEES	0.00	72,920.85	6,550.91	0.00	66,369.94
HSDMT	HEALTHY START DATA MANAGEMENT	0.00	1,139.25	1,611,85	0.00	(472.60)
JV000	VITAL STATISTICS CERTIFIED RECORDS	41,034.59	127,090.00	77,810.66	2,870.68	87.443.25
LIPH5	LOW INCOME POOL ALLOCATION MNGD BY DOH	30,235,77	0.00	0.00	30,235.77	0.00
LIPP5	LOW INCOME POOL AHCA PRIMARY CARE	24.00	0.00	0.00	24.00	0.00
LOGOV	CHD LOCAL REVENUE & EXPENDITURES	(19,247.12)	305,946.09	241,496,17	30,891.29	14,311.51
NACMR	NACCHO - MEDICAL RESERVE CORPS	3,557.03	0.00	225.80	0.00	3,331.23
RWT16	RYAN WHITE TITLE III - DIRECT TO CHD	(18,070.69)	132,705.85	138,227,24	5,998.97	(29,591.05)
RWT17	RYAN WHITE TITLE III - DIRECT TO CHD	0.00	0.00	0.00	0.00	0.00
SALGS	CHD SALE OF SERVICES IN OR OUTSIDE OF STATE GOVT	0.00	25.50	(338.70)	0.00	364.20
	Local Total	1,099,741.98	1,391,238.74	1,411,518.48	181,071.64	898,390.60

Grand Total

1,292,411.21 3,381,431.13 3,230,160.97

254,808.31 1,188,873.06

2/11/2016-FIRS Cash Balance by OCA Report

page: 3 of 3

To protect, promote & improve the health of all people in Florida through integrated state, county & community efforts.



Rick Scott Governor

John H. Armstrong, MD, FACS State Surgeon General & Secretary

MEMORANDUM

Date:

February 9, 2016

To:

County Health Department Directors/Administrators
County Health Department Business Managers

From:

Phil Street

Division of Public Health Statistics and Performance Management

Subject:

New DE580 Analysis of Fund Equities Report

The Florida Department of Health has developed a new DE580 Analysis of Fund Equities Report. This report meets the requirements of Chapter 154.02(5) to provide county health department revenue and cash balances year-to-date and identify the portions of the cash balance credited to the state and county. This report will become effective with the October through December 2015 reporting period.

The format of the revised DE580 Analysis of Funds Equities Report differs from the previous version. This new format is due in part to changes in state and Department of Health accounting systems that made possible a more detailed and more auditable method of tracking and reporting state and county revenues, expenditures, and cash. These changes include a statewide initiative to reduce the number of revenue object codes used by state agencies and a Department of Health initiative to use the Other Cost Accumulator (OCA) code as the primary variable to calculate state and county cash balances.

Initial feedback regarding the new DE580 Analysis of Fund Equities Report has been positive. Most cited is the additional clarity provided in presenting the specific components of the state and county cash balances. The previous methodology included system-driven allocations, some based on planned data, which generated data but did not provide the detail necessary to validate the results. This report provides this detail.

This memorandum may be included in your quarterly submission of the DE385 Variance Report and DE580 Analysis of Fund Equities Report to your Board of County Commissioners.

Contact Phil Street at 850-245-4036 if you have questions regarding the new DE580.

PINTEREST: HealthyFla

To protect, promote & improve the health of all people in Florida through integrated state, county & community efforts.



Rick Scott Governor

John H. Armstrong, MD, FACS State Surgeon General & Secretary

Vision: To be the Healthiest State in the Nation

CONTRACT # C97-0025-HD FLORIDA DEPARTMENT OF HEALTH OKALOOSA CO. HEALTH OPERATION FUNDING EXPIRES: 09/30/2016

February 24, 2016

To Whom It May Concern:

This letter is to notify you of price changes effective March 1, 2016. Any vaccinations done on March 1, 2016 or after will be at the below prices.

Revised prices as of March 1, 2016

- Hepatitis B & Hepatitis A Combination \$59.22 (each injection)
- Hepatitis A \$30.91 (each injection)
- Hepatitis B \$35.91 (each injection)
- TD \$28.05
- TDAP \$32.42

Please note that there will be a charge of \$20.23 for the administration of the immunizations. This fee is only charged once per visit. If you receive 2 or more immunizations on the same day you will only be charged \$20.23 once plus the cost of the vaccine.

If you need further clarification please do not hesitate to give me a call at (850) 833-9240, ext 2151.

Sincerely

Lin Schwader

AR Branch Director

Lin.schwader@flhealth.gov

To protect, promote & improve the health of all people in Florida through integrated state, county & community efforts.



Vision: To be the Healthiest State in the Nation

Rick Scott Governor

John H. Armstrong, MD, FACS State Surgeon General & Secretary

November 23, 2015

The Honorable Nathan Boyles, Chairman Okaloosa Board of County Commissioners 302 N Wilson Street, Suite 203 Crestview, FL 32536

Dear Chairman Boyles:

Enclosed is the report of activities and expenditures of the Florida Department of Health in Okaloosa County for the periods October 1, 2014 through September 30, 2015. Chapter 154, F.S., and the contract between the Department of Health and Okaloosa County require these reports be submitted on a quarterly basis.

These reports are made up of the following sub-reports produced by the Department's Contract Management System.

- 1. DE 385 "Contract Management Variance Report" which compares the planned services, clients/units, FTEs and expenditures with actual figures.
- DE 580 "Analysis of Fund Equities" shows total CHD year-to-date revenues, expenditures, beginning cash balance and year-to-date equity. In accordance with Chapter 154, this report also splits cash balances/equity into state and county components.

If you have any questions, please feel free to contact Susan Wagner at 833-9233 extension 2137.

Sincerely,

Karen A. Chapman, M.D., M.P.H.

Director

Enclosure(s)

Cc: Beth Benton, Bureau of Budget Management

CONTRACT # C97-0025-HD FLORIDA DEPARTMENT OF HEALTH OKALOOSA CO. HEALTH OPERATION FUNDING EXPIRES: 09/30/2016 DE385 Selected Dates Version Page 1

							/ariance Rep to 09/30/2015					
Program	Reported FTEs	Planned FTEs	% Variance FTE	Reported Clienta Violes	Planned Clients Alerts	U. Variance Charmstines	Reported Visits/Services	Planned Visits/Services	Y. Vaciance Visits Services	Reported Expenditions	Planned Expenditures	% Variance Expenditures
Communicable Disease Sect	ion											77-00-1
01:Immunization	4.17	3.22	29.50	3.809	4,200	-9.31	4.659	5,034	-7.45	\$232,532.35	\$204,741.00	13.5
02:Sexually Trans. Dis.	7.46	8.50	-12.24	1,607	1,854	-13.32	2.649	3,011	-12.02	\$434,954.80	\$406,828.00	6.9
03:AIDS	B.11	7.36	10.19	467	462	1.08	4.571	3,923	16.52	\$616,660.22	\$619,136.00	-0.4
04:Tuberculosis	1,28	0.55	132.73	92	18	411.11	965	140	589.29	\$122,432,77	\$120,721.00	1.4
06.Comm. Dis. Surv.	5.01	3.26	53.68	0	0		2,127	798	166.54	\$206,037.08	\$219,609.00	-6.1
09.Hepatitis	0.02	0.00		72	0		143	0		\$525.88	\$982.00	-46.4
16.Preparedness and Response	5.24	4.79	9.39	0	0		13	101	-87.13	\$371,413.80	\$381,280.00	-2.5
18:Refugee Health	0.00	0.00		0	0		0	0		\$0.00	\$0.00	
80:Vital Records	2.73	2.64	3.41	8,275	8,483	-2.45	20.556	18,334	12.12	\$143,719.41	\$133,428.00	7.7
Communicable Disease Totals	34.02	35.32	12.20	9,322	507	460	2,03	31,341	13.65	2/22/63	\$2,000 725.00	19
Primary Care Section												
10:Chronic Disease Prevention Pro	1.16	0.49	136.73	4,490	195	2,202.56	176	34	417.65	\$72,366.70	\$67,778.00	6.7
12:Tobacco Use Intervention	3.30	2.49	32 53	0	0		127	366	-65 30	\$207,766.07	\$203,110.00	2.2
21:WC	20.96	21.55	-2.74	11,733	6,571	78.56	65.336	56,172	16.31	\$1,156,971.68	\$1,101,983.00	4.9
23 Family Planning	13.24	13.09	1.15	3,179	3,794	-16.21	7,281	7,478	-2.63	\$839,029.54	\$766,216,00	9.5
25:Improved Prognancy Outcome	0.00	0.00		0	o		0	0		\$0.00	50.00	
27 Healthy Start Prenatal	0.25	0.30	-16.67	3	40	-92 50	3	108	-97 22	\$6,393,19	\$6,583.00	-2.8
29:Comprehensive Child Health	0.74	0.41	80.49	171	352	-51.42	248	438 -	43 38	\$28,352.56	\$38,568,00	-26.4
31 Healthy Start Child	0.01	0.00		2	0		3	0		(\$199.55)	50.00	//2007
34:School Heath	5.36	5.04	6.35	0	0		213.960	216.941	-1.37	\$349,453.91	\$322.937.00	8.2
37: Comprehensive Adult Heath	13.46	17.04	-21.01	1,434	1,970	-27.21	5.840	5,884	-0.75	\$957.891.53	\$1,168,954.00	-18.0
38:Community Health Development	2.15	3.15	-31.75	0	0		683	1,147	-40.45	\$242.527.88	\$226,163.00	72
40:Dental Health	11.06	9.37	18.04	2,650	2,400	10.42	6.081	5.704	6.61	\$917.601.66	5949.622.00	-3.3
Primary Care Totals	71.69	2.0	-1,75	262	532	54.43	26.73	294,272	136	\$4,778,155,16	\$4551,91410	515
Environmental Health Section												
1:Water & Onsite Sewage	4.24	3.98	553	1213	1,205	0.55	2.369	2.267	450	\$256,152,58	\$258.582.00	29
2:Facility Programs	5.76	4 69	22.81	1,387	753	84 20	3.215	2.344	37 16	5302,712.89	\$278.768.00	8.5
3. Groungwaler Contamination Program	0.08	0.13	-38.46	27	29	-6.90	43	39	10.26	\$5,941.10	\$5,547,00	7.1
4:Community Hygiene	2.35	2.30	2.17	815	589	38.37	1.557	1,484	4.92	\$147,560.93	\$142,159.00	3.6
Environmental Health	24	1110	11.5	3,40	2,576	362	7,154	6734	1712	\$722.90.50	SORTORNA	
CHD Totals	118.14	114.35	3.31	41.426	32,915	25.85	342 605	331,747	3.27	\$7,628,798,99	\$7,623,895,60	0.0

	Okaleosa	A MARIE TO A STATE OF THE STATE	
Contract I	Management Analysis of Fund Equition		
	riod July 2015 to September 2015		
Object Codes	State Year to Date	CHD Year to Date	Total Year to Date
Fund Balance Section			
Fund Balance 07/2015	\$0.14	(\$1,292,411.14)	(\$1,292,410.9
Revenue Section			
Communicable Disease Section			
001029 PRIVATE INSURANCE	\$0.00	(\$2,413.19)	(\$2,413.1
001057 MEDICAID DIRECT BILLING	(\$6,900.73)	\$0.00	(\$6,900.7
001073 CO-PAY FOR THE AIDS CARE PROGRAM	\$0.00	(\$39,457.69)	(\$39,457.6
001077 CLINIC FEE	\$0.00	(\$8,039.11)	(\$8,039.1
001110 VITAL STATISTICS FEES	\$0.00	(\$63,887.50)	(\$63,887.5
001148 MEDICAID HMO NON-CAPITATION	\$0.00	(\$11,498.98)	(\$11,498.9
004010 CASH OVERAGE SHORTAGE	\$0.00	\$1.55	\$1.
005000 INTEREST	\$0.00	(\$734.54)	(\$734.5
007000 FEDERAL GRANTS	(\$55,161.81)	\$0.00	(\$55,161.6
007010 U.S. GRANTS - DIRECT TO CHD	\$0.00	(\$53,423.69)	(\$53,423.6
008005 DIRECT LOCAL CONTRIBUTION	\$0.00	(\$45,148,44)	(\$45,148.4
015040 CATEGORICAL GENERAL REVENUE	(\$42,068.00)	50.00	(\$42,068.0
015050 NON CATEGORICAL GENERAL REVENUE	(\$136,767.14)	\$0.00	(\$136,767.1
018000 REFUNDS	(\$724.54)	(\$789.36)	(\$1,513.9
Communicable Disease Totals	(\$241,622.22)	(\$225,390.94)	(\$467,013.16
Primary Care Section			
001029 PRIVATE INSURANCE	\$0.00	(\$11,218,43)	(\$11.218.4
001057 MEDICAID DIRECT BILLING	(\$66.911.38)	\$0.00	(\$66,911.3
001077 CLINIC FEE	\$0.00	(\$12,507.64)	(\$12,507.6
001090 MEDICARE - PART B	\$0.00	(\$987.15)	(\$987.1
001148 MEDICAID HMO NON-CAPITATION	\$0,00	(\$213,135.22)	(\$213,135.2

	Okaloosa nagement Analysis of Fund Equition of July 2015 to September 2015	es United	
Object Costes	State Year to Date	CHD Year to Date	Total Year to Date
004010 CASH OVERAGE SHORTAGE	\$0.00	\$3.11	\$3.1
005000 INTEREST	\$0.00	(\$1,470.41)	(\$1,470.41
007000 FEDERAL GRANTS	(\$344,054.30)	\$0.00	(\$344,054.30
008005 DIRECT LOCAL CONTRIBUTION	\$0.00	(\$90,379.37)	(\$90,379.37
011001 HEALTHY START COALITION	\$0.00	(\$708.75)	(\$708.7
015010 TRANSFERS WITHIN AGENCY	(\$38,837.00)	\$0.00	(\$38,837.00
015040 CATEGORICAL GENERAL REVENUE	(\$119,924.00)	\$0.00	(\$119,924.00
015050 NON CATEGORICAL GENERAL REVENUE	(\$184,359.53)	\$0.00	(\$184,359.5)
018000 REFUNDS	(\$729.19)	(\$1,331.06)	(\$2,060.25
038000 TWELVE MTH WARRANT CANCELLATION	(\$50.00)	\$0.00	(\$50.0
Primary Care Totals	(\$754,865.40)	(\$331,734.93)	(\$1,086,600.33
Environmental Health Section			
001004 TRANSACTION FEE	\$0.00	(\$102.75)	(\$102.75
001020 PERMIT	(\$45,539.08)	\$0.00	(\$45,539.08
001092 ENVIRONMENTAL HEALTH FEE - STATE	(\$38,059.10)	\$0.00	(\$38,059.10
001094 ENVIRONMENTAL HEALTH FEE - COUNTY	\$0.00	(\$50,697.25)	(\$50,697.2
004010 CASH OVERAGE SHORTAGE	\$0.00	\$0.51	\$0.5
005000 INTEREST	\$0.00	(\$242.21)	(\$242.2
007000 FEDERAL GRANTS	(\$8.890.27)	\$0,00	(\$8.890.2
008005 DIRECT LOCAL CONTRIBUTION	\$0.00	(\$14,887.42)	(\$14,887.4)
015010 TRANSFERS WITHIN AGENCY	(\$2,852.00)	\$0.00	(\$2,852.00
015050 NON CATEGORICAL GENERAL REVENUE	(\$25,588.32)	\$0.00	(\$25,588.3
018000 REFUNDS	(\$90.23)	(\$149.27)	(\$239.50
Environmental Health Totals	(\$121,019.00)	(\$66.078.39)	(\$187,097.39
Unallocated Section			
008005 DIRECT LOCAL CONTRIBUTION	\$0.00	\$0.00	\$0.0
015050 NON CATEGORICAL GENERAL REVENUE	\$0.00	\$0.00	\$0.0
Unallocated Totals	\$0.00	\$0.00	\$0.0
Non-Operating Section			
001206 CENTRAL OFFICE SURCHARGE	(\$6.923.82)	\$0.00	(\$6,923.8)
Non-Operating Total	(\$6,923.82)	\$0.00	(\$6,923.82
Total Revenue	(\$1.124,430.44)	(\$623,204,26)	(\$1,747,634.70

	Okaloosa magement Analysis of Fund Equition and July 2015 to September 2015	es	
Dbject Codes	State Year to Date	CHD Year to Date	Total Year to Date
Expenditures - YTD Section			
01 Communicable Disease	\$248,998.01	\$320,030.61	\$569,028.61
02 Primary Care	\$618,153.71	\$572,223.15	\$1,190,376,85
03 Environmental Health	\$113,437.90	\$93,915.96	\$207,353.86
04 Non-Operating	\$8,546.56	\$0.00	\$8,546,56
Total Expenditures	\$989,136.17	\$986,169.71	\$1,975,305.88
Change in Fund Balance	(\$135,294,27)	\$362,965,45	\$227,671,18
Ending Equity Balance	(\$135,294.13)	(\$929,445.68)	(\$1,064,739.81

CONTRACT BETWEEN OKALOOSA COUNTY BOARD OF COUNTY COMMISSIONERS AND

STATE OF FLORIDA DEPARTMENT OF HEALTH FOR OPERATION OF THE OKALOOSA COUNTY HEALTH DEPARTMENT CONTRACT YEAR 2015-2016

This contract is made and entered into between the State of Florida, Department of Health ("State") and the Okaloosa County Board of County Commissioners ("County"), through their undersigned authorities, effective October 1, 2015.

RECITALS

- A. Pursuant to Chapter 154, Florida Statutes, the intent of the legislature is to "promote, protect, maintain, and improve the health and safety of all citizens and visitors of this state through a system of coordinated county health department services."
- B. County Health Departments were created throughout Florida to satisfy this legislative intent through "promotion of the public's health, the control and eradication of preventable diseases, and the provision of primary health care for special populations."
- C. Okaloosa County Health Department ("CHD") is one of the created County Health Departments.
- D. It is necessary for the parties hereto to enter into this contract in order to ensure coordination between the State and the County in the operation of the CHD.

NOW THEREFORE, in consideration of the mutual promises set forth herein, the sufficiency of which are hereby acknowledged, the parties hereto agree as follows:

- 1. <u>RECITALS</u>. The parties mutually agree that the forgoing recitals are true and correct and incorporated herein by reference.
- 2. <u>TERM</u>. The parties mutually agree that this contract shall be effective from October 1, 2015, through September 30, 2016, or until a written contract replacing this contract is entered into between the parties, whichever is later, unless this contract is otherwise terminated pursuant to the termination provisions set forth in paragraph 8, below.
- 3. <u>SERVICES MAINTAINED BY THE CHD</u>. The parties mutually agree that the CHD shall provide those services as set forth on Part III of Attachment II hereof, in order to maintain the following three levels of service pursuant to section 154.01(2), Florida Statutes, as defined below:
- a. "Environmental health services" are those services which are organized and operated to protect the health of the general public by monitoring and regulating activities in the environment which may contribute to the occurrence or transmission of disease.

CONTRACT #C97-0025-HD FLORIDA DEPT OF HEALTH OPERATING AGREEMENT (FUNDING) EXPIRES: 09/30/2016 Environmental health services shall be supported by available federal, state and local funds and shall include those services mandated on a state or federal level. Examples of environmental health services include, but are not limited to, food hygiene, safe drinking water supply, sewage and solid waste disposal, swimming pools, group care facilities, migrant labor camps, toxic material control, radiological health, and occupational health.

- b. "Communicable disease control services" are those services which protect the health of the general public through the detection, control, and eradication of diseases which are transmitted primarily by human beings. Communicable disease services shall be supported by available federal, state, and local funds and shall include those services mandated on a state or federal level. Such services include, but are not limited to, epidemiology, sexually transmissible disease detection and control, HIV/AIDS, immunization, tuberculosis control and maintenance of vital statistics.
- c. "Primary care services" are acute care and preventive services that are made available to well and sick persons who are unable to obtain such services due to lack of income or other barriers beyond their control. These services are provided to benefit individuals, improve the collective health of the public, and prevent and control the spread of disease. Primary health care services are provided at home, in group settings, or in clinics. These services shall be supported by available federal, state, and local funds and shall include services mandated on a state or federal level. Examples of primary health care services include, but are not limited to: first contact acute care services; chronic disease detection and treatment; maternal and child health services; family planning; nutrition; school health; supplemental food assistance for women, infants, and children; home health; and dental services.
- 4. <u>FUNDING</u>. The parties further agree that funding for the CHD will be handled as follows:
- a. The funding to be provided by the parties and any other sources is set forth in Part II of Attachment II hereof. This funding will be used as shown in Part I of Attachment II.
 - i. The State's appropriated responsibility (direct contribution excluding any state fees, Medicaid contributions or any other funds not listed on the Schedule C) as provided in Attachment II, Part II is an amount not to exceed \$3,416,598 (State General Revenue, State Funds, Other State Funds and Federal Funds listed on the Schedule C). The State's obligation to pay under this contract is contingent upon an annual appropriation by the Legislature.
 - ii. The County's appropriated responsibility (direct contribution excluding any fees, other cash or local contributions) as provided in Attachment II, Part II is an amount not to exceed \$601,661 (amount listed under the "Board of County Commissioners Annual Appropriations section of the revenue attachment).
- b. Overall expenditures will not exceed available funding or budget authority, whichever is less, (either current year or from surplus trust funds) in any service category. Unless requested otherwise, any surplus at the end of the term of this contract in the County Health

Department Trust Fund that is attributed to the CHD shall be carried forward to the next contract period.

- c. Either party may establish service fees as allowed by law to fund activities of the CHD. Where applicable, such fees shall be automatically adjusted to at least the Medicaid fee schedule.
- d. Either party may increase or decrease funding of this contract during the term hereof by notifying the other party in writing of the amount and purpose for the change in funding. If the State initiates the increase/decrease, the CHD will revise the Attachment II and send a copy of the revised pages to the County and the Department of Health, Office of Budget and Revenue Management. If the County initiates the increase/decrease, the County shall notify the CHD. The CHD will then revise the Attachment II and send a copy of the revised pages to the Department of Health, Office of Budget and Revenue Management.
 - e. The name and address of the official payee to whom payments shall be made is:

County Health Department Trust Fund Okaloosa County 221 Hospital Dr. NE Fort Walton Beach, FL 32548

- 5. <u>CHD DIRECTOR/ADMINISTRATOR</u>. Both parties agree the director/administrator of the CHD shall be a State employee or under contract with the State and will be under the day-to-day direction of the Deputy Secretary for County Health Systems. The director/administrator shall be selected by the State with the concurrence of the County. The director/administrator of the CHD shall ensure that non-categorical sources of funding are used to fulfill public health priorities in the community and the Long Range Program Plan. A report detailing the status of public health as measured by outcome measures and similar indicators will be sent by the CHD director/administrator to the parties no later than October 1 of each year (*This is the standard quality assurance "County Health Profile" report located on the Division of Public Health Statistics and Performance Management Intranet site*).
- 6. <u>ADMINISTRATIVE POLICIES AND PROCEDURES</u>. The parties hereto agree that the following standards should apply in the operation of the CHD:
- a. The CHD and its personnel shall follow all State policies and procedures, except to the extent permitted for the use of County purchasing procedures as set forth in subparagraph b., below. All CHD employees shall be State or State-contract personnel subject to State personnel rules and procedures. Employees will report time in the Health Management System compatible format by program component as specified by the State.
- b. The CHD shall comply with all applicable provisions of federal and state laws and regulations relating to its operation with the exception that the use of County purchasing procedures shall be allowed when it will result in a better price or service and no statewide Department of Health purchasing contract has been implemented for those goods or services. In such cases, the CHD director/administrator must sign a justification therefore, and all County purchasing procedures must be followed in their entirety, and such

compliance shall be documented. Such justification and compliance documentation shall be maintained by the CHD in accordance with the terms of this contract. State procedures must be followed for all leases on facilities not enumerated in Attachment IV.

- c. The CHD shall maintain books, records and documents in accordance with the Generally Accepted Accounting Principles (GAAP), as promulgated by the Governmental Accounting Standards Board (GASB), and the requirements of federal or state law. These records shall be maintained as required by the Department of Health Policies and Procedures for Records Management and shall be open for inspection at any time by the parties and the public, except for those records that are not otherwise subject to disclosure as provided by law which are subject to the confidentiality provisions of paragraph 6.i., below. Books, records and documents must be adequate to allow the CHD to comply with the following reporting requirements:
 - The revenue and expenditure requirements in the Florida Accounting Information Resource (FLAIR) System;
 - ii. The client registration and services reporting requirements of the minimum data set as specified in the most current version of the Client Information System/Health Management Component Pamphlet;
 - iii. Financial procedures specified in the Department of Health's Accounting Procedures Manuals, Accounting memoranda, and Comptroller's memoranda:
 - iv. The CHD is responsible for assuring that all contracts with service providers include provisions that all subcontracted services be reported to the CHD in a manner consistent with the client registration and service reporting requirements of the minimum data set as specified in the Client Information System/Health Management Component Pamphlet.
- d. All funds for the CHD shall be deposited in the County Health Department Trust Fund maintained by the state treasurer. These funds shall be accounted for separately from funds deposited for other CHDs and shall be used only for public health purposes in Okaloosa County.
- e. That any surplus/deficit funds, including fees or accrued interest, remaining in the County Health Department Trust Fund account at the end of the contract year shall be credited/debited to the State or County, as appropriate, based on the funds contributed by each and the expenditures incurred by each. Expenditures will be charged to the program accounts by State and County based on the ratio of planned expenditures in this contract and funding from all sources is credited to the program accounts by State and County. The equity share of any surplus/deficit funds accruing to the State and County is determined each month and at contract year-end. Surplus funds may be applied toward the funding requirements of each participating governmental entity in the following year. However, in each such case, all surplus funds, including fees and accrued interest, shall remain in the trust fund until accounted for in a manner which clearly illustrates the amount which has been

credited to each participating governmental entity. The planned use of surplus funds shall be reflected in Attachment II, Part I of this contract, with special capital projects explained in Attachment V.

- f. There shall be no transfer of funds between the three levels of services without a contract amendment unless the CHD director/administrator determines that an emergency exists wherein a time delay would endanger the public's health and the Deputy Secretary for County Health Systems has approved the transfer. The Deputy Secretary for County Health Systems shall forward written evidence of this approval to the CHD within 30 days after an emergency transfer.
- g. The CHD may execute subcontracts for services necessary to enable the CHD to carry out the programs specified in this contract. Any such subcontract shall include all aforementioned audit and record keeping requirements.
- h. At the request of either party, an audit may be conducted by an independent CPA on the financial records of the CHD and the results made available to the parties within 180 days after the close of the CHD fiscal year. This audit will follow requirements contained in OMB Circular A-133 and may be in conjunction with audits performed by County government. If audit exceptions are found, then the director/administrator of the CHD will prepare a corrective action plan and a copy of that plan and monthly status reports will be furnished to the contract managers for the parties.
- i. The CHD shall not use or disclose any information concerning a recipient of services except as allowed by federal or state law or policy.
- j. The CHD shall retain all client records, financial records, supporting documents, statistical records, and any other documents (including electronic storage media) pertinent to this contract for a period of five (5) years after termination of this contract. If an audit has been initiated and audit findings have not been resolved at the end of five (5) years, the records shall be retained until resolution of the audit findings.
- k. The CHD shall maintain confidentiality of all data, files, and records that are confidential under the law or are otherwise exempted from disclosure as a public record under Florida law. The CHD shall implement procedures to ensure the protection and confidentiality of all such records and shall comply with sections 384.29, 381.004, 392.65 and 456.057, Florida Statutes, and all other state and federal laws regarding confidentiality. All confidentiality procedures implemented by the CHD shall be consistent with the Department of Health Information Security Policies, Protocols, and Procedures. The CHD shall further adhere to any amendments to the State's security requirements and shall comply with any applicable professional standards of practice with respect to client confidentiality.
- I. The CHD shall abide by all State policies and procedures, which by this reference are incorporated herein as standards to be followed by the CHD, except as otherwise permitted for some purchases using County procedures pursuant to paragraph 6.b.

- m. The CHD shall establish a system through which applicants for services and current clients may present grievances over denial, modification or termination of services. The CHD will advise applicants of the right to appeal a denial or exclusion from services, of failure to take account of a client's choice of service, and of his/her right to a fair hearing to the final governing authority of the agency. Specific references to existing laws, rules or program manuals are included in Attachment I of this contract.
- n. The CHD shall comply with the provisions contained in the Civil Rights Certificate, hereby incorporated into this contract as Attachment III.
- o. The CHD shall submit quarterly reports to the County that shall include at least the following:
 - The DE385L1 Contract Management Variance Report and the DE580L1 Analysis of Fund Equities Report;
 - ii. A written explanation to the County of service variances reflected in the DE385L1 report if the variance exceeds or falls below 25 percent of the planned expenditure amount. However, if the amount of the service specific variance between actual and planned expenditures does not exceed three percent of the total planned expenditures for the level of service in which the type of service is included, a variance explanation is not required. A copy of the written explanation shall be sent to the Department of Health, Office of Budget and Revenue Management.
- p. The dates for the submission of quarterly reports to the County shall be as follows unless the generation and distribution of reports is delayed due to circumstances beyond the CHD's control:
 - i. March 1, 2016 for the report period October 1, 2015 through December 31, 2015;
 - ii. June 1, 2016 for the report period October 1, 2015 through March 31, 2016;
 - *iii.* September 1, 2016 for the report period October 1, 2015 through June 30, 2016; and
 - iv. December 1, 2016 for the report period October 1, 2015 through September 30, 2016.

7. <u>FACILITIES AND EQUIPMENT</u>. The parties mutually agree that:

a. CHD facilities shall be provided as specified in Attachment IV to this contract and the County shall own the facilities used by the CHD unless otherwise provided in Attachment IV.

- b. The County shall ensure adequate fire and casualty insurance coverage for County-owned CHD offices and buildings and for all furnishings and equipment in CHD offices through either a self-insurance program or insurance purchased by the County.
- c. All vehicles will be transferred to the ownership of the County and registered as County vehicles. The County shall ensure insurance coverage for these vehicles is available through either a self-insurance program or insurance purchased by the County. All vehicles will be used solely for CHD operations. Vehicles purchased through the County Health Department Trust Fund shall be sold at fair market value when they are no longer needed by the CHD and the proceeds returned to the County Health Department Trust Fund.

8. TERMINATION.

- a. <u>Termination at Will</u>. This contract may be terminated by either party without cause upon no less than one-hundred eighty (180) calendar days notice in writing to the other party unless a lesser time is mutually agreed upon in writing by both parties. Said notice shall be delivered by certified mail, return receipt requested, or in person to the other party's contract manager with proof of delivery.
- b. <u>Termination Because of Lack of Funds</u>. In the event funds to finance this contract become unavailable, either party may terminate this contract upon no less than twenty-four (24) hours notice. Said notice shall be delivered by certified mail, return receipt requested, or in person to the other party's contract manager with proof of delivery.
- c. <u>Termination for Breach</u>. This contract may be terminated by one party, upon no less than thirty (30) days notice, because of the other party's failure to perform an obligation hereunder. Said notice shall be delivered by certified mail, return receipt requested, or in person to the other party's contract manager with proof of delivery. Waiver of breach of any provisions of this contract shall not be deemed to be a waiver of any other breach and shall not be construed to be a modification of the terms of this contract.

9. <u>MISCELLANEOUS</u>. The parties further agree:

- a. <u>Availability of Funds</u>. If this Agreement, any renewal hereof, or any term, performance or payment hereunder, extends beyond the fiscal year beginning July 1, 2015, it is agreed that the performance and payment under this Agreement are contingent upon an annual appropriation by the Legislature, in accordance with section 287.0582, Florida Statutes.
- b. <u>Contract Managers</u>. The name and address of the contract managers for the parties under this contract are as follows:

For the State:	For the County:
Laura T. Green	Gary Stanford
Name	Name
Business Manager	Finance Director
Title	Title

Fort Walton Beach, FL 32548 Address (850) 833-9233 Telephone	Crestview, FL 32536 Address (850) 689-5639 Telephone
and the state of t	ed after execution of this contract, the name, epresentative shall be furnished in writing to the contract.
	ings contained in this contract are for the in any way modify, amplify, or give additional
attachments as referenced, including Attachment III (one pages), Attachment IV (o	have caused this eight page contract, with its ment I (two pages), Attachment II (six pages), one pages), and Attachment V (zero pages), to duly authorized effective the 1st day of October,
BOARD OF COUNTY COMMISSIONERS FOR OKALOOSA COUNTY SIGNED BY:	STATE OF FLORIDA DEPARTMENT OF HEALTH SIGNED BY:
NAME: Nathan D. Boyles	NAME: John H. Armstrong, MD
TITLE: Chairman	TITLE: Surgeon General/Secretary of Health
DATE: 9-18-15	DATE: 10 16 15
ATTESTED TO:	
SIGNED BY: Say & Stages	SIGNED BY: Konera Clopus
NAME: Gary Stanford	NAME: Karen A. Chapman, MD, MPH
TITLE: Finance Director	TITLE: CHD Director
DATE: 9-21-15	DATE: 9/3/15

101 E James Lee Blvd

221 Hospital Dr NE

OKALOOSA COUNTY HEALTH DEPARTMENT

PROGRAM SPECIFIC REPORTING REQUIREMENTS AND PROGRAMS REQUIRING COMPLIANCE WITH THE PROVISIONS OF SPECIFIC MANUALS

Some health services must comply with specific program and reporting requirements in addition to the Personal Health Coding Pamphlet (DHP 50-21) and FLAIR requirements because of federal or state law, regulation or rule. If a county health department is funded to provide one of these services, it must comply with the special reporting requirements for that service. The services and the reporting requirements are listed below:

	Service	Requirement
1,	Sexually Transmitted Disease Program	Requirements as specified in F.A.C. 64D-3, F.S. 381 and F.S. 384.
2.	Dental Health	Periodic financial and programmatic reports as specified by the program office.
3.	Special Supplemental Nutrition Program for Women, Infants and Children (including the WIC Breastfeeding Peer Counseling Program)	Service documentation and monthly financial reports as specified in DHM 150-24* and all federal, state and county requirements detailed in program manuals and published procedures.
4.	Healthy Start/ Improved Pregnancy Outcome	Requirements as specified in the 2007 Healthy Start Standards and Guidelines and as specified by the Healthy Start Coalitions in contract with each county health department.
5,	Family Planning	Requirements as specified in Public Law 91-572, 42 U.S.C. 300, et seq., 42 CFR part 59, subpart A, 45 CFR parts 74 & 92, 2 CFR 215 (OMB Circular A-110) OMB Circular A-102, F.S. 381.0051, F.A.C. 64F-7, F.A.C. 64F-16, and F.A.C. 64F-19. Requirements and Guidance as specified in the Program Requirements for Title X Funded Family Planning Projects (Title X Requirements)(2014) and the Providing Quality Family Planning Services (QFP): Recommendations of CDC and the U.S. Office of Population Affairs published on the Office of Population Affairs website. Programmatic annual reports as specified by the program office as specified in the annual programmatic Scope of Work for Family Planning and Maternal Child Health Services, including the Family Planning Annual Report (FPAR), and other minimum guidelines as specified by the Policy Web Technical Assistance Guidelines.
6.	Immunization	Periodic reports as specified by the department pertaining to immunization levels in kindergarten and/or seventh grade pursuant to instructions contained in the Immunization Guidelines-Florida Schools, Childcare Facilities and Family Daycare Homes (DH Form 150-615) and Rule 64D-3.046, F.A.C. In addition, periodic reports as specified by the department pertaining to the surveillance/investigation of reportable vaccine-preventable diseases, adverse events, vaccine accountability, and assessment of immunization

levels as documented in Florida SHOTS and supported by CHD Guidebook policies and technical assistance guidance. 7. **Environmental Health** Requirements as specified in Environmental Health Programs Manual 150-4* and DHP 50-21* 8. HIV/AIDS Program Requirements as specified in F.S. 384.25 and F.A.C. 64D-3.030 and 64D-3.031. Case reporting should be on Adult HIV/AIDS Confidential Case Report CDC Form DH2139 and Pediatric HIV/AIDS Confidential Case Report CDC Form DH2140. Requirements as specified in F.A.C. 64D-2 and 64D-3, F.S. 381 and F.S. 384. Socio-demographic and risk data on persons tested for HIV in CHD clinics should be reported on Lab Request DH Form 1628 in accordance with the Forms Instruction Guide. Requirements for the HIV/AIDS Patient Care programs are found in the Patient Care Contract Administrative Guidelines. 9. School Health Services Requirements as specified in the Florida School Health Administrative Guidelines (May 2012). Requirements as specified in F.S. 381.0056, F.S. 381.0057, F.S. 402.3026 and F.A.C. 64F-6. 10. Tuberculosis Tuberculosis Program Requirements as specified in F.A.C. 64D-3 and F.S. 392. Carry out surveillance for reportable communicable and other acute 11. General Communicable Disease diseases, detect outbreaks, respond to individual cases of Control reportable diseases, investigate outbreaks, and carry out communication and quality assurance functions, as specified in F.A.C. 64D-3, F.S. 381, F.S. 384 and the CHD Epidemiology Guide to Surveillance and Investigations. Programmatic and financial requirements as specified by the 12. Refugee Health Program program office.

*or the subsequent replacement if adopted during the contract period.

OKALOOSA COUNTY HEALTH DEPARTMENT

PART I. PLANNED USE OF COUNTY HEALTH DEPARTMENT TRUST FUND BALANCES

		Estimated State Share of CHD Trust Fund Balance	Estimated County Share of CHD Trust Fund Balance	Total	
1.	CHD Trust Fund Ending Balance 09/30/15	- 100	<u> </u>		
			87,514	676,150	763,664
2.	Drawdown for Contract Year				
	October 1, 2015 to September 30, 2016			100 110	
2	Special Capital Project use for Contract Veer		-	466,413	466,413
3.	Special Capital Project use for Contract Year October 1, 2015 to September 30, 2016				
	October 1, 2010 to September 30, 2010		-	-	-
4.	Balance Reserved for Contingency Fund				
	October 1, 2015 to September 30, 2016		87,514	209,737	297,251

Special Capital Projects are new construction or renovation projects and new furniture or equipment associated with these projects, and mobile health vans.

OKALOOSA COUNTY HEALTH DEPARTMENT

Part II, Sources of Contributions to County Health Department October 1, 2015 to September 30, 2016

	State CHD Trust Fund (cash)	County CHD Trust Fund	Total CHD Trust Fund (cash)	Other Contribution	Total
1. GENERAL REVENUE · STATE				- 10 C C C C C C C C C C C C C C C C C C	***************************************
015040 AIDS PATIENT CARE	100,000	0	100,000	0	100,000
015040 AIDS PREVENTION & SURVEILLANCE - GENERAL REVENUE	20,920	0	20,920	0	20,920
015040 CHD · TB COMMUNITY PROGRAM	47,353	0	47,353	0	47,353
015040 DENTAL SPECIAL INITIATIVE PROJECTS	6,597	0	6,597	0	6,597
015040 FAMILY PLANNING GENERAL REVENUE	50,790	0	50,790	0	50,790
015040 PRIMARY CARE PROGRAM	245,068	0	245,068	0	245,068
015040 SCHOOL HEALTH SERVICES · GENERAL REVENUE	177,240	0	177,240	0	177,240
015050 CHD GENERAL REVENUE NON-CATEGORICAL	1,386,859	0	1,386,859	0	1,386,859
GENERAL REVENUE TOTAL	2,034,827	0	2,034,827	0	2,034,827
2. NON GENERAL REVENUE · STATE					
015010 STATE UNDERGROUND PETROLEUM RESPONSE ACT	3,050	0	3,050	0	3,050
015010 TOBACCO STATE AND COMMUNITY INTERVENTIONS	150,688	0	150,688	0	150,688
NON GENERAL REVENUE TOTAL	153,738	0	153,738	0	153,738
3. FEDERAL FUNDS - STATE					
007000 AIDS DRUG ASSISTANCE PROGRAM ADMIN	15,230	0	15,230	0	15,230
007000 AIDS DRUG ASSISTANCE PROGRAM ADMIN HQ	5,077	0	5,077	0	5,077
007000 BIOTERRORISM HOSPITAL PREPAREDNESS	25,221	0	25,221	0	25,221
007000 WIC BREASTFEEDING PEER COUNSELING PROG	49,048	0	49,048	0	49,048
007000 COASTAL BEACH WATER QUALITY MONITORING	11,149	0	11,149	0	11,149
007000 COMPREHENSIVE COMMUNITY CARDIO · PHBG	15,000	0	15,000	0	15,000
007000 FAMILY PLANNING TITLE X - GRANT	104,408	0	104,408	0	104,408
007000 IMMUNIZATION ACTION PLAN	27,900	0	27,900	0	27,900
007000 INJURY SURVEILLANCE & PREVENTION GRANT	5,000	0	5,000	0	5,000
007000 MCH SPECIAL PROJECT PRAMS	38,350	0	38,350	0	38,350
007000 MCH BLOCK GRANT SPECIAL PROJECTS	12,699	0	12,699	0 .	12,699
007000 PHP PUBLIC HEALTH PREPAREDNESS BASE ALLOC	126,308	0	126,308	0	126,308
007000 TEENAGE PREGNANCY PREVENTION REPLICATION	16,501	0	16,501	0	16,501
007000 WIC PROGRAM ADMINISTRATION	830,793	0	830,793	0	830,793
015075 INSPECTIONS OF SUMMER FEEDING PROGRAM - DOE	1,102	0	1,102	0	1,102
FEDERAL FUNDS TOTAL	1,283,786	0	1,283,786	0	1,283,786
4. FEES ASSESSED BY STATE OR FEDERAL RULES - STATE					
001020 CHD STATEWIDE ENVIRONMENTAL FEES	124,808	0	124,808	0	124,808
001092 CHD STATEWIDE ENVIRONMENTAL FEES	123,401	0	123,401	0	123,401
001206 ON SITE SEWAGE DISPOSAL PERMIT FEES	8,107	0	8,107	0	8,107
001206 SANITATION CERTIFICATES (FOOD INSPECTION)	2,436	0	2,436	0	2,436
001206 SEPTIC TANK RESEARCH SURCHARGE	1,375	0	1,375	0	1,375
001206 PUBLIC SWIMMING POOL PERMIT FEES-10% HQ TRANSFER	6,842	0	6,842	0	6,842
001206 DRINKING WATER PROGRAM OPERATIONS	72	0	72	0	72
001206 TANNING FACILITIES	481	0	481	0	481
001206 ONSITE SEWAGE TRAINING CENTER	1,185	0	1,135	0	1,135
001206 MOBILE HOME & RV PARK FEES	1,150	0	1,150	0 Attachment II R	1,150

OKALOOSA COUNTY HEALTH DEPARTMENT

Part II, Sources of Contributions to County Health Department October 1, 2015 to September 30, 2016

	State CHD Trust Fund	County CHD	Total CHD Trust Fund	Other	
		Trust Fund		Contribution	Total
FEES ASSESSED BY STATE OR FEDERAL RULES TOTAL	269,807	0	269,807	0	269,807
5. OTHER CASH CONTRIBUTIONS - STATE:					
	. 0	0	0	0	0
090001 DRAW DOWN FROM PUBLIC HEALTH UNIT	0	0	0	0	0
OTHER CASH CONTRIBUTION TOTAL	0	0	0	0	0
6. MEDICAID · STATE/COUNTY:					
001067 CHD CLINIC FEES	0	245,109	245,109	0	245,109
001148 CHD CLINIC FEES	0	583,378	583,378	0	583,378
MEDICAID TOTAL	0	828,487	828,487	0	828,487
7. ALLOCABLE REVENUE - STATE:				·	
018000 CHDTF UNRESTRICTED CASH RESERVE	1,250	0	1,250	0	1,250
038000 CHDTF UNRESTRICTED CASH RESERVE	57 -	0	. 67	0	57
ALLOCABLE REVENUE TOTAL	1,307	0	1,307	0	1,307
8. OTHER STATE CONTRIBUTIONS NOT IN CHD TRUST FUND - STATE					
ADAP	0	0	0	450,833	450,833
PHARMACY DRUG PROGRAM	0	0	0	94,343	94,343
WIC PROGRAM	0	0	0	3,627,149	3,627,149
BUREAU OF PUBLIC HEALTH LABORATORIES	0	0	0	28,878	28,878
IMMUNIZATIONS	0	0	0	569,097	569,097
OTHER STATE CONTRIBUTIONS TOTAL	0	0	0	4,770,300	4,770,300
9. DIRECT LOCAL CONTRIBUTIONS · BCC/TAX DISTRICT					
008005 CHD LOCAL REVENUE & EXPENDITURES	0	601,661	601,661	0	601,661
DIRECT COUNTY CONTRIBUTIONS TOTAL	0	601,661	601,661	0	601,661
10. FEES AUTHORIZED BY COUNTY ORDINANCE OR RESOLUTION · COUNTY	NTY				
001073 CHD CLINIC FEES	0	132,901	132,901	. 0	132,901
001077 CHD CLINIC FEES	0	81,043	81,043	0	81,043
001094 CHD LOCAL ENVIRONMENTAL FEES	0	168,950	168,950	0	168,950
001110 VITAL STATISTICS CERTIFIED RECORDS	0	268,555	268,555	0	268,555
FEES AUTHORIZED BY COUNTY TOTAL	0	651,449	651,449	0	651,449
11, OTHER CASH AND LOCAL CONTRIBUTIONS - COUNTY					
001009 CHD CLINIC FEES	0	1,200	1,200	. 0	1,200
001029 CHD CLINIC FEES	0	75,566	75,566	0	75,566
001090 CHD CLINIC FEES	0	4,391	4,391	0	4,391
005000 CHD LOCAL REVENUE & EXPENDITURES	0	7,000	7,000	0	7,000
007010 RYAN WHITE TITLE III · DIRECT TO CHD	0	216,091	216,091	0	216,091
007010 RYAN WHITE TITLE III · DIRECT TO CHD	0	70,687	70,687	0	70,687
011001 HEALTHY START DATA MANAGEMENT	0	2,205	2,205	0	2,205
090002 DRAW DOWN FROM PUBLIC HEALTH UNIT	0	466,413	466,413	0	466,413
OTHER CASH AND LOCAL CONTRIBUTIONS TOTAL	0	843,553	843,553	0	843,553

OKALOOSA COUNTY HEALTH DEPARTMENT

Part II, Sources of Contributions to County Health Department October 1, 2015 to September 30, 2016

	State CHD Trust Fund	County CHD	Total CHD Trust Fund	Other	With a well-year common of the
	(cash)	Trust Fund	(cash)	Contribution	Total
12. ALLOCABLE REVENUE - COUNTY					
018000 CHDTF UNRESTRICTED CASH RESERVE	0	1,250	1,250	0	1,250
038000 CHDTF UNRESTRICTED CASH RESERVE	0	58	58	0	58
COUNTY ALLOCABLE REVENUE TOTAL	0	1,308	1,808	0	1,308
13. BUILDINGS · COUNTY			•		
ANNUAL RENTAL EQUIVALENT VALUE	0	0	0	440,412	440,412
JANITORIAL SERVICES	0	0	0	74,000	74,000
UTILITIES	0	0	0	0	0
BUILDING MAINTENANCE	0	0	0	0	0
GROUNDS MAINTENANCE	0	0	0	0	0
INSURANCE	0	0	0	0	0
OTHER (Specify)	0	0	0	0	0
OTHER (Specify)	0	0	0	0	0
BUILDINGS TOTAL	0	0	0	514,412	514,412
14. OTHER COUNTY CONTRIBUTIONS NOT IN CHO TRUST FUND - COUNTY					
EQUIPMENT / VEHICLE PURCHASES	. 0	0	0	0	. 0
VEHICLE INSURANCE	0	0	0	0	0
VEHICLE MAINTENANCE	0	0	0	0	0
OTHER COUNTY CONTRIBUTION (SPECIFY)	0	0	0	0	0
OTHER COUNTY CONTRIBUTION (SPECIFY)	0	0	0	0	0
OTHER COUNTY CONTRIBUTIONS TOTAL	0	0	0	0	0
GRAND TOTAL CHD PROGRAM	8,743,465	2,926,458	6,669,923	5,284,712	11,954,635

OKALOOSA COUNTY HEALTH DEPARTMENT

Part III, Planned Staffing, Clients, Services and Expenditures By Program Service Area Within Each Level of Service October 1, 2015 to September 30, 2016

Quarterly Expenditure Plan									The second secon	
	FTE's	Clients S		1st	2nd	3rd	4th			Grand
· · · · · · · · · · · · · · · · · · ·	(0.00)	Units	Visita		(Whole dolla	irs only		State	County	Total
A. COMMUNICABLE DISEASE CONTROL: IMMUNIZATION (101)	0.50	0.070	0.414	41 545	10.450	41 545	40.480	48.000	40, 000	100.011
	2,50	2,976	3,614	41,547	48,459	41,547	48,458	45,003	135,008	180,011
SEXUALLY TRANS. DIS. (102)	6,91	1,560	2,549	104,516	121,905	104,516	121,905	170,292	282,550	452,842
HIV/AIDS PREVENTION (03A1)	0.42	103	108	5,617	6,552	5,617	6,553	24,339	0	24,339
HIV/AIDS SURVEILLANCE (03A2)	0.00	0	0	0	0	0	0	0	0	0
HIV/AIDS PATIENT CARE (03A3)	6.47	220	3,010	134,181	156,506	134,181	156,506	126,362	455,012	581,874
ADAP (08A4)	0.53	89	747	6,476	7,553	6,476	7,553	28,058	0	28,058
TUBERCULOSIS (104)	0.83	43	571	18,596	21,690	18,596	21,689	78,546	2,025	80,571
COMM. DIS. SURV. (106)	3,03	0	1,331	49,152	57,330	49,152	57,330	28,283	184,681	212,964
HEPATITIS (109)	0,00	0	0	0	0	0	0	0	0	0
PREPAREDNESS AND RESPONSE (116)	4.84	0	16	81,049	94,534	81,049	94,533	197,294	153,871	351,165
REFUGEE HEALTH (118)	00,0	0	0	0	0	0	0	0	0	0
VITAL RECORDS (180)	2.74	9,587	23,711	34,834	40,629	34,834	40,629	0	150,926	150,926
COMMUNICABLE DISEASE SUBTOTAL	28.27	14,578	35,657	475,968	555,158	475,968	555,156	698,177	1,864,073	2,062,250
B. PRIMARY CARE:										
CHRONIC DISEASE PREVENTION PRO (210)	0.30	1,138	49	4,140	4,829	4,140	4,828	17,987	0	17,937
WIC (21W1)	18.79	16,065	70,408	255,066	297,503	255,066	297,502	1,105,137	0	1,105,137
TOBACCO USE INTERVENTION (212)	2.66	0	155	44,419	51,809	44,419	61,809	192,456	0	192,456
WIC BREASTFEEDING PRER COUNSELING (21W2)	1,79	0	3,487	15,736	18,354	15,736	18,355	68,181	0	68,181
FAMILY PLANNING (223)	13,01	3,616	7,770	205,281	239,435	205,281	239,436	438,220	451,218	889,433
IMPROVED PREGNANCY OUTCOME (225)	0.00	0	0	0	0	0	0	0	0	0
HEALTHY START PRENATAL (227)	0.11	1	1	1,452	1,694	1,452	1,694	0	6,292	6,292
COMPREHENSIVE CHILD HEALTH (229)	0,00	0	0	0	0	0	0	0	0	0
HEALTHY START CHILD (231)	0.00	0	0	0	0	0	0	0	0	0
SCHOOL HEALTH (234)	4.00	0	186,058	61,305	71,505	61,305	71,504	234,889	30,730	265,619
COMPREHENSIVE ADULT HEALTH (287)	3.71	548	1,968	61,902	72,202	61,902	72,202	189,904	78,304	268,208
COMMUNITY HEALTH DEVELOPMENT (238)	3.69	0	1,301	77,160	89,997	77,160	89,997	298,884	35,430	334,314
DENTAL HEALTH (240)	7.66	1,943	4,558	155,045	180,840	155,045	180,840	77,488	594,282	.671,770
PRIMARY CARE SUBTOTAL	55,55	23,306	275,755	881,506	1,028,168	881,506	1,028,167	2,623,096	1,196,251	3,819,347
C. ENVIRONMENTAL HEALTH:										
Water and Onsite Sewage Programs										
COSTAL BEACH MONITORING (347)	0.30	661	681	6,683	7,795	6,683	7,794	28,955	0	28,955
LIMITED USE PUBLIC WATER SYSTEMS (357)	0.06	7	26	865	1,009	865	1,008	1,394	2,353	3,747
PUBLIC WATER SYSTEM (358)	0,00	0	0	0	. 0	0	0	0	0	0
PRIVATE WATER SYSTEM (359)	0.00	0	0	0	0	0	0	0	0	0
ONSITE SEWAGE TREATMENT & DISPOSAL (361)	3.32	682	1,738	51,600	60,186	51,600	60,186	158,322	65,250	228,572
Group Total	3.68	1,350	2,445	59,148	68,990	59,148	68,988	188,671	67,603	256,274
Facility Programs	5.00	2,000	₩) £10	50,140	50,000	JUJ# 10	50,000	*001011	0,,000	200,211
TATTOO FACILITY SERVICES (344)	0.00	0	0	0	0	0	0	0	0	0
FOOD HYGIENE (348)	1,84	151	713	28,190	32,880	28,190	32,879	71,045	51,094	122,139

ATTACHMENT II OKALOOSA COUNTY HEALTH DEPARTMENT

Part III, Planned Staffing: Clients, Services and Expenditures By Program Service Area Within Each Level of Service October 1, 2015 to September 30, 2016

PTE'S Clients Services 1st 2nd 3rd 4th State County Total
BODY PIERCING FACILITIES SERVICES (349) 0.00 15,664 16,667 16,672 1,67 0
GROUP CARE FACILITY (361) 0.22 102 172 3.616 4.217 3.616 4.217 0 15.664 15.664 MIGRANT LABOR CAMP (362) 0.01 0 0 188 219 188 219 188 219 814 0 814 60 814 6005 MIGRANT LABOR CAMP (352) 0.00 0.00 0 0 0 0 0 0 0 0 0 0 0 0 0 0
MIGRANT LABOR CAMP (352) 0.01 0 0 188 219 188 219 814 0 814 HOUSING & PUB. BLDG. (358) 0.00 0 0 0 0 0 0 0 0 0 0 0 0 0 0 0 0 0
HOUSING & PUB. BLDG. (358) 0.00 0 0 0 0 0 0 0 0 0 0 0 0 0 0 0 0 0
MOBILE FOME AND PARK (354) 0.41 143 374 6,377 7,437 6,377 7,437 17,962 9,676 27,628 POOLS/BATHING PLACES (360) 2,09 567 1,967 32,923 38,401 32,923 38,400 71,834 70,813 142,647 BIOMEDICAL WASTE SERVICES (364) 0,00 0
POOLS/BATHING PLACES (360) 2,09 567 1,957 32,923 38,401 32,923 38,400 71,834 70,813 142,847 BIOMEDICAL WASTE SERVICES (364) 0,00 0 0 0 0 0 0 0 0 0 0 0 0 0 0 0 0 TANNING FACILITY SERVICES (369) 0,08 13 28 513 598 513 598 1,412 810 2,222 Group Total 4.60 976 3,244 71,808 83,752 71,806 83,750 163,057 148,057 311,114 Groundwater Contamination STORAGE TANK COMPLIANCE SERVICES (355) 0,00 0 0 0 0 0 0 0 0 0 0 0 0 0 0 0 0 SUPER ACT SERVICES (3569) 0,07 22 38 1,038 1,210 1,038 1,210 3,345 1,151 4,496 Group Total 0,07 22 38 1,038 1,210 1,038 1,210 3,345 1,151 4,496 Community Hygiene
BIOMEDICAL WASTE SERVICES (364) 0.00 0 0 0 0 0 0 0 0 0 0 0 0 0 0 0 0 0
TANNING FACILITY SERVICES (369) 0.08 13 28 513 598 513 598 1,412 810 2,222 Group Total 4.60 976 3,244 71,806 83,752 71,806 83,750 163,057 148,057 311,114 Groundwater Contamination 870 FAGE TANK COMPLIANCE SERVICES (366) 0.00 0
Group Total 4.60 976 3,244 71,806 88,752 71,806 83,750 163,057 148,057 811,114 Groundwater Contamination STORAGE TANK COMPLIANCE SERVICES (356) 0.00 0
Groundwater Contamination STORAGE TANK COMPLIANCE SERVICES (366) 0.00 0
STORAGE TANK COMPLIANCE SERVICES (356) 0.00 0 0 0 0 0 0 0 0 0 0 0 0 0 0 0 0 0
SUPER ACT SERVICES (356) 0.07 22 38 1,038 1,210 1,038 1,210 3,845 1,151 4,496 Group Total 0.07 22 38 1,088 1,210 1,038 1,210 3,345 1,151 4,496 Community Hygiene
Group Total 0.07 22 38 1,038 1,210 1,038 1,210 8,345 1,151 4,496 Community Hygiene
Community Hygiene
COMMINITY RNDD HEALTH (948) 0.00 0.00 0.00 0.00 0.00 0.00 0.00 0.
CONTROLLED THE
1NJURY PREVENTION (346) 0.00 0 0 1,154 1,346 1,154 1,346 5,000 0 5,000
LEAD MONITORING SERVICES (350) 0.00 0 0 0 0 0 0 0 0
PUBLIC SEWAGE (362) 0.00 0 0 0 0 0 0 0 0
SOLID WASTE DISPOSAL SERVICE (368) 0.00 0 0 0 0 0 0 0 0
SANITARY NUISANCE (365) 0.81 86 217 4,577 5,339 4,577 5,340 0 19,833 19,833
RABIES SURVEILLANCE (366) 2.02 556 1,396 29,886 34,859 29,886 34,859 0 129,490 129,490
ARBORVIRUS SURVEIL. (367) 0.00 0 0 0 0 0 0 0 0 0
RODENTYARTHROPOD CONTROL (368) 0.00 0 0 0 0 0 0 0 0 0
WATER POLLUTION (870) 0.00 0 0 0 0 0 0 0 0
INDOOR AIR (371) 0.00 0 0 0 0 0 0 0 0 0
RADIOLOGICAL HEALTH (372) 0.00 0 0 0 0 0 0 0 0 0
TOXIC SUBSTANCES (378) 0.00 0 0 0 0 0 0 0 0 0
Group Total 2.33 642 1,613 35,617 41,544 35,617 41,545 5,000 149,323 154,323
ENVIRONMENTAL HEALTH SUBTOTAL 10.68 2,990 7,340 167,609 195,496 167,609 195,493 360,073 366,134 726,207
D. NON-OPERATIONAL COSTS:
NON-OPERATIONAL COSTS (599) 0.00 0 0 0 0 0 0 0 0 0
ENVIRONMENTAL HEALTH SURCHARGE (399) 0.00 0 0 4,985 5,814 4,985 5,814 21,598 0 21,598
MEDICAID BUYBACK (611) · 0.00 0 0 9,352 10,908 9,352 10,909 40,521 0 40,521
NON-OPERATIONAL COSTS SUBTOTAL 0.00 0 0 14,337 16,722 14,337 16,723 62,119 0 62,119
TOTAL CONTRACT 94.50 40,874 318,752 1,589,420 1,795,544 1,589,420 1,795,539 3,743,465 2,926,458 6,669,923

OKALOOSA COUNTY HEALTH DEPARTMENT

CIVIL RIGHTS CERTIFICATE

The applicant provides this assurance in consideration of and for the purpose of obtaining federal grants, loans, contracts (except contracts of insurance or guaranty), property, discounts, or other federal financial assistance to programs or activities receiving or benefiting from federal financial assistance. The provider agrees to complete the Civil Rights Compliance Questionnaire, DH Forms 946 A and B (or the subsequent replacement if adopted during the contract period), if so requested by the department.

The applicant assures that it will comply with:

- 1. Title VI of the Civil Rights Act of 1964, as amended, 42 U.S.C., 2000 Et seq., which prohibits discrimination on the basis of race, color or national origin in programs and activities receiving or benefiting from federal financial assistance.
- Section 504 of the Rehabilitation Act of 1973, as amended, 29 U.S.C. 794, which prohibits discrimination on the basis of handicap in programs and activities receiving or benefiting from federal financial assistance.
- Title IX of the Education Amendments of 1972, as amended, 20 U.S.C. 1681 et seq., which prohibits
 discrimination on the basis of sex in education programs and activities receiving or benefiting from
 federal financial assistance.
- 4. The Age Discrimination Act of 1975, as amended, 42 U.S.C. 6101 et seq., which prohibits discrimination on the basis of age in programs or activities receiving or benefiting from federal financial assistance.
- 5. The Omnibus Budget Reconciliation Act of 1981, P.L. 97-35, which prohibits discrimination on the basis of sex and religion in programs and activities receiving or benefiting from federal financial assistance.
- 6. All regulations, guidelines and standards lawfully adopted under the above statutes. The applicant agrees that compliance with this assurance constitutes a condition of continued receipt of or benefit from federal financial assistance, and that it is binding upon the applicant, its successors, transferees, and assignees for the period during which such assistance is provided. The applicant further assures that all contracts, subcontractors, subgrantees or others with whom it arranges to provide services or benefits to participants or employees in connection with any of its programs and activities are not discriminating against those participants or employees in violation of the above statutes, regulations, guidelines, and standards. In the event of fallure to comply, the applicant understands that the grantor may, at its discretion, seek a court order requiring compliance with the terms of this assurance or seek other appropriate judicial or administrative relief, to include assistance being terminated and further assistance being denied.

OKALOOSA COUNTY HEALTH DEPARTMENT

FACILITIES UTILIZED BY THE COUNTY HEALTH DEPARTMENT

Facility

Description

Okaloosa County Health Department

Location

Owned By

221 Hospital Drive Northeast Fort Walton Beach, Florida 32548

Okaloosa County

810 East James Lee Boulevard Crestview, Florida 32539

Okaloosa County

EXHIBIT B

CONTRACT, LEASE, AGREEMENT CONTROL FORM

Date:

9/25/14

Contract/Lease Control #: C97-0025-HD

Bid #: N/A

Contract/Lease Type: CONTRACT

CONTRACTOR OF BUZZERS

UNDER CO. HEALTH DEFT.

FLOEPT OF HEAL, IT

Award To/Lessee: FL DEPT OF HEALTH/OKALOOSA COUNTY HEALTH DEPT

Lessor:

Effective Date: 10/1/2004

Term: EXPIRES, 9/30/2015

Description of Contract/Lease: HEALTH DEPT FUNDING

Department Manager:

HEALTH DEPARTMENT

Department Monitor: K. CHAPMAN

Monitor's Telephone #: 833-9240

Monitor's FAX #: 833-9252

Date Closed:

To protect, promote & improve the health of all people in Florida through integrated state, county & community efforts.



Rick Scott Governor

John H. Armstrong, MD, FACS State Surgeon General & Secretary

Vision: To be the Healthiest State in the Nation

August 10, 2015

The Honorable Nathan Boyles, Chairman Okaloosa Board of County Commissioners 302 N Wilson Street, Suite 203 Crestview, FL 32536

Dear Chairman Boyles:

Enclosed is the report of activities and expenditures of the Florida Department of Health in Okaloosa County for the periods October 1, 2014 through June 30, 2015. Chapter 154, F.S., and the contract between the Department of Health and Okaloosa County require these reports be submitted on a quarterly basis.

These reports are made up of the following sub-reports produced by the Department's Contract Management System.

- 1. DE 385 "Contract Management Variance Report" which compares the planned services, clients/units, FTEs and expenditures with actual figures.
- 2. DE 580 "Analysis of Fund Equities" shows total CHD year-to-date revenues, expenditures, beginning cash balance and year-to-date equity. In accordance with Chapter 154, this report also splits cash balances/equity into state and county components.

If you have any questions, please feel free to contact Susan Wagner at 833-9233 extension 2137.

Sincerely,

Karen A. Chapman, M.D., M.P.H.

Director

Enclosure(s)

Cc: Beth Benton, Bureau of Budget Management

CONTRACT # C97-0025-HD FLORIDA DEPARTMENT OF HEALTH OKALOOSA CO. HEALTH OPERATION FUNDING EXPIRES: 09/30/2015

Program	Reported FTEN	Planned FTEs	% Variance FTE	Reported Clients/Almos	Planned Chents Units	% Variance Clients/Unds	Reported Visits/Services	Planned Visits/Servaces	% Variance Visits/Services	Reported Expenditures	Planned Expenditures	S. Variance Expenditures
Communicable Disease Ser	ation											
Q1 Immungation	3.52	1.12	9.02	2240	± 150	-27.30	2977	4500	*a 30	\$167 276 12	\$152,660 no	267
92 Severally Trans. Dis.	7.46	8.50	-12.24	1.052	1,361	-22.12	7,725	2256	+14.7C	\$209,330,72	\$311,007.00	.0.79
BA ARTS	9.07	7.35	9.46	NE	347	42.57	7 023	2.942	434	544,357,31	\$471,201,00	414
94 Tesensulasis	1.39	0.56	12275	45	14	233.53	766	105	61344	1/(3.591.37	\$84,665,00	10.54
85 comm de serv	5,21	3.26	53.98	80	0		1.566	524	161.65	\$102.300 A	\$157,209.00	3,30
99 Hepaths	504	0.00		47	25		703	0		\$525 ac	\$802,00	-3462
ts Preparedness and Response	174	4.79	3.57	0	. 5		10	75	-69.60	\$287,479.20	\$295,358.00	375
18 Refugee House	0.042	0.00		0	(0)		٥	5		20 (80	\$0.00	
80 Vital Respects	240	264	-616	7 18 X	6.352	4.27	15,035	13.751	6.34	\$100,511,05	\$100,560,00	-0.05
Communicable Disease Totals	19.	4,7.4		125	.112	- 4.04	JH LO	$\equiv i^{+}/(n_{\phi})$	3.5°	41-41-6-04	(******* \$40 UT)	fishe
Primary Care Section												
10 Chronic Davisse Provention Pro	1.12	D 49	128.57	2.991	146	1 945 13	138	32	44114	\$51.442.16	551,149,00	C57
12 Ticoados Use Intervencion	3,13	2.49	25.77	4	4		154	271	-58.47	\$194,750,64	\$152,471.00	1.5
21 WC	19.45	71.55	4.74	15.353	4.925	211.57	55,775	90,129	32.24	58 20 353, 13	3620.757.00	(197)
23 Family Phonesy	11.90	13.09	-8.61	1.669	0.466	-04.32	5,250	5.609	-46*	\$5%,645.44	\$510,314.00	25
25 Improved Programmy Dutcome	5.00	0.00		o o	3		٥	0		\$0.00	\$0.00	
27 Heating Start Premater	305	0.30	2617	¥3	30	-26 61	8	5.1	-68.77	\$4,544.00	\$5 025.00	495
25 Comprehensive Civili Heatz	0.74	0.41	40.49	171	794	-15,29	248	126	.745	\$24,362.62	929,610,00	-10.87
31 Hearty Statt Chirt	851	0.00		(4)	0.0		9	0		(\$19655)	\$0.00	
34 School Heath	4 572	5.04	473	0	6		213,623	*42,706	31.42	\$257,605.71	\$209.500.00	7.56)
a7 Comprehensive Adult creats	13.40	*7 04	21.01	5.170	2.671	-25,41	5,413	4,653	32.66	\$500 656.00	\$871.962.00	467
38 Community Health Development	2.15	3.15	51.75	0	0		484	960	43.74	5172.027.38	\$166,517.00	212
40 Demail Health	12:36	9.37	10,57	1 71E	1.6(4)	4.67	4,455	A 275	4 14	5063,576,54	\$770,504.60	672
Primary Care Totals	86, 35	9866	1967	0.004116	5 A/LL	22 (8)	76 -	08115	437	A 101 TA	61,21 **	
Environmental Health Section	200											
1 Water & Occupy Sequence	3.87	3.95	276	160	104	2.63	1.794	1,700	2.75	3107,77632	\$101,969.00	306
2 Facety Propriets	5.18	160	10.44	50	365	0.3	1 1455.	1 (58	11.77	\$200 80 0 96	\$210,507.00	331
a Croundwater Contamination Program	204	9.15	36.46	22	22	1.14	25	5	23 06	\$4,603.72	\$3,162.00	2469
4 Convinciny Hygiene	22.35	3,37	52.17	472	A12	五世	1 145	1/013/	6.47	5109 496 12	\$195,975.00	249
Environmental Health Totals	19 47	6	194	3.00 E	-	576	526	*00	de	3	55-12-1-10-14	185

Object Codes	State Year to Date	CHD Year to Date	Total Year to Date	
Fund Balance Section				
Fund Balance 07/2014	\$50.986,81	(\$1,099,646.52)	(\$1,048,659,71)	
Revenue Section				
Communicable Disease Section				
Specification Constitution in the Auditoria Auditoria		2000 20		
001009 Debt Memo - Bad Checks	\$0.00	\$291.51	\$291.51	
001010 Recovery of Baid Checks	\$0.00	(\$736.69)	(\$736.69)	
001029 3rd Party Reimbursements	\$0.00	(\$54,275,71)	(\$54,275.71)	
001073 Co-Pay for the AIDS Care Program	\$0.00	(595,916.68)	(595,916.68)	
001076 MEDICAID TB	\$0.00	(5810.00)	(\$810.00)	
001077 Clinic Fee - County	\$0.00	(\$24,038.43)	(\$24,038.43)	
001078 MEDICAID ADMINISTRATION OF VACCINE	\$0.00	(56,979.02)	(\$6,979.02)	
001087 MEDICAID STD	\$0.00	(\$26,185.32)	(\$26,185.32)	
001089 MEDICAID AIDS	\$0.00	\$0.00	\$0.00	
001114 Vital Statistics - Birth Certificate	\$0.00	(\$46,260.00)	(\$46,260.00)	
001115 Vital Statistics - Death Certificate	\$0.00	(\$135,200.00)	(\$135,200.00)	
901117 Vital Statistics - Administrative Fee	\$0.00	(\$3,855.00)	(\$3,855.00)	
004010 Cash Overage Shortage	\$0.00	(\$5.81)	(\$5.51)	
005041 Interest Earned - State Investment Account	\$0.00	(\$4,501.70)	(\$4,501.70)	
007000 Federal Grants	(\$206,187.90)	\$0.00	(\$206,187.90)	
007010 U.S. Grants - Direct to CHD	\$0.00	(\$296,470,50)	(\$296,470.50)	
008034 BCC Contribution from General Fund	\$0.00	(\$294,255.62)	(\$294,255.62)	
011000 Grants and Donations	\$0.00	(\$3,500.00)	(\$3,500.00)	
012021 Service Charge on Returned Check	SO.0G	(\$80.94)	(\$80.94)	
015010 Transfers Within Agency	(\$252.00)	\$0.00	(\$252.00)	
015040 CATEGORICAL GENERAL REVENUE	(\$160,963.00)	\$6.00	(\$160,953.00)	
015050 NON CATEGORICAL GENERAL REVENUE	(\$565,299.10)	\$6.00	(\$565,299.10)	
015075 Transfer of Federal Grant from Another Agency	(\$1,372.88)	\$0.00	(\$1.372.88)	
			950 000000	

Object Codes	State Year to Date	CHD Year to Date	Total Year to Date	
018000 Refunds	(\$697.90)	(\$966.87)	(\$1,664.76)	
038000 Tweive Mth Warrant Cancellation	(526.20)	(\$38.49)	(\$64.69)	
Communicable Disease Totals	(\$934,788.98)	(\$993.785.26)	(\$1,928,574,25)	
Primary Care Section				
601009 Debt Memo - Bad Checks	\$0.00	\$205.36	\$205.36	
001010 Recovery of Bad Checks	\$0.00	(\$518.97)	(\$518.97)	
001029 3rd Party Reimbursements	\$0.00	(\$876,722.15)	(\$876,722.15)	
001059 Medicaid Law Income Pool	\$0.00	(\$1,761,415.00)	(\$1.751,415.00)	
001077 Clinic Fee - County	\$0.00	(\$61,247.59)	(\$61,247.59)	
001082 MEDICAID DENTAL	\$0.00	(\$56,325.22)	(\$56.325.22)	
001083 Medicaid-Family Planning	\$0.00	(\$233,514.16)	(\$233,514.16)	
001090 Medicare - Part B	\$0.00	(\$3,782.56)	(\$3,782.56)	
001192 MEDICAID COMPREHENSIVE CHILD	\$0.00	(\$5.152.11)	(\$5,152,11)	
001193 MEDICAID COMPREHENSIVE ADULT	\$0.00	(\$32,603.85)	(532,603.85)	
004010 Cash Overage Shortage	\$0.00	(\$4.09)	(\$4.09)	
005041 Interest Eamed - State Investment Account	\$0.00	(\$3,171.27)	(\$3,171.27)	
007000 Federal Grants	(\$1,116,834,58)	\$0.00	(\$1,116,834.58)	
008034 BCC Contribution from General Fund	\$0.00	(\$207,291.81)	(\$207,291.81)	
011001 Healthy Start Coalition	\$0.00	(\$2,264.85)	(\$2,264.85)	
012021 Service Charge on Returned Check	so.00	(\$57.02)	(\$57.02)	
015010 Transfers Within Agency	(\$154,172.00)	\$0.00	(\$154,172.00)	
015040 CATEGORICAL GENERAL REVENUE	(\$232,195.00)	\$0.00	(\$232,195.00)	
015050 NON CATEGORICAL GENERAL REVENUE	(\$\$81,091.21)	\$0.00	(\$581,091,21)	
018000 Refunds	(\$557.97)	(\$893.31)	(\$1,451.28)	
038000 Twelve Mth Warrant Cancellation	(\$5.93)	(\$55.07)	(\$61.00)	
Primary Care Totals	(\$2.084.856.69)	(\$3.234,813.68)	(\$5,319,670.37)	
Environmental Health Section				
001009 Debt Memo - Bad Checks	50.00	\$59.18	\$99.18	
00 1010 Recovery of Bad Checks	\$0.00	(\$250.64)	(\$250 64)	
001020 Environmental Health Permits	(\$128,877.03)	\$0.00	(5128.877.03)	
001092 Environmental Health Fee - State	(\$141,029.60)	\$0.00	(\$141.029.60)	
001094 Environmental Health Fee - County	\$0.00	(\$151,954.20)	(\$151,954.20)	
001170 Chemical Analysis Lab Fee	(\$228.00)	\$0.00	(\$228 00)	
004010 Cash Ovorage Shortage	\$0.00	(\$1.98)	(81.98)	
005041 Interest Earneid - State Investment Account	\$0.00	(\$1,531.60)	(\$1,531,60)	

Object Codes	State Year to Date	CHD Year to Date	Total Year to Date
008034 BCC Contribution from General Fund	\$0.00	(\$100,113.48)	(\$100,113.48)
012020 Fines and Forfeitures	so.00	(\$500.00)	(\$500.00)
012021 Service Charge on Returned Chack	so.00	(\$27.54)	(\$27.54)
015010 Transfers Within Agency	(\$2,507.00)	\$0.00	(\$2,507.00)
015050 NON CATEGORICAL GENERAL REVENUE	(\$90,210.15)	S0 00	(\$90,210.15)
015075 Transfer of Federal Grant from Another Agency	(\$1,089.00)	\$0.00	(\$1,C89.00)
018000 Refunds	(\$79.63)	(\$229 57)	(\$309.20)
Environmental Health Totals	(\$382,050 80)	(\$254,509,82)	(\$636,560,63)
Non-Operating Section			
	(S10.970.91)	(\$6,443.22)	(\$17,414,13)
001206 Central Office Surcharge	(S22,708 67)	\$0.00	(\$22,708.67)
Non-Operating Total	(\$33,679.58)	(\$6,443.22)	(\$40,122.80)
Total Revenue	(\$3,435,376,05)	(\$4,489,551.99)	(57,924,928 04)
			9
Expenditures - YTD Section			
01 Communicable Disease	\$947,316.73	\$1,154,236.90	\$2,101,553.64
02 Primary Care	\$2,105.368.64	\$2,732,676.04	\$4,838,044.68
03 Environmental Health	\$361,055.89	\$319,381.81	\$680,437.70
04 Non-Operating	\$61,166,37	\$0.00	\$61,166,37
Total Expenditures	\$3,474,907 63	\$4,206.294.76	\$7,681,202,39
Change in Fund Balance	\$39,531 58	(\$283,257.23)	(\$243,725.65)
Ending Equity Balance	\$90,518.39	(\$1,382,903.75)	(\$1,292,385,36)

Mission:

To protect, promote & improve the health of all people in Florida through integrated state, county & community efforts.



Vision: To be the Healthiest State in the Nation

Rick Scott Governor

John H. Armstrong, MD, FACS State Surgeon General & Secretary

May 21, 2015

The Honorable Nathan Boyles, Chairman Okaloosa Board of County Commissioners 302 N Wilson Street, Suite 203 Crestview, FL 32536 CONTRACT #C97-0025-HD FLORIDA DEPT OF HEALTH OPERATING AGREEMENT (FUNDING) EXPIRES: 09/30/2015

Dear Chairman Boyles:

Enclosed is the report of activities and expenditures of the Florida Department of Health in Okaloosa County for the periods October 1, 2014 through March 31, 2015. Chapter 154, F.S., and the contract between the Department of Health and Okaloosa County require these reports be submitted on a quarterly basis.

These reports are made up of the following sub-reports produced by the Department's Contract Management System.

- 1. DE 385 "Contract Management Variance Report" which compares the planned services, clients/units, FTEs and expenditures with actual figures.
- 2. DE 580 "Analysis of Fund Equities" shows total CHD year-to-date revenues, expenditures, beginning cash balance and year-to-date equity. In accordance with Chapter 154, this report also splits cash balances/equity into state and county components.

If you have any questions, please feel free to contact Susan Wagner at 833-9233 extension 2137.

Sincerely,

Karen A. Chapman, M.D., M.P.H.

Director

Enclosure(s)

Cc: Beth Benton, Bureau of Budget Management

Pringram	Reported FTEs	Planned FTEs	5-Variance FTE	Reported Chants/Units	Planned Clanda/Units	'S Variouse Chents/Units	Reported Visits/Services	Planned Visits/Services	*L Variance Visits/Services	Reported Expensitures	Planned Expenditures	5 Variance Exponetiment
Communicable Disease S	ection											
b l'Immonzation	3.52	3.22	9.00	1,780	2,100	1415.24	2.365	2,517	# 36	\$67,379.56	\$95,311.00	2.17
02:Seemaly Trace Dec	7.46	6.50	-12.24	711	907	-23 30	1,204	1,596	-19 7d	5197,573.77	\$265,153.00	-3470
03/AIDS	3.75	1.35	9.76	129	251	4646	1547	1,962	d /2	\$390,685 46	\$309,417.00	25
(M. Tuberraubsis	1 1c	0.55	110.91	25	9	177.75	5529	70	654 25	254,296.96	\$44,165.01	25/94
De Comm Die Surv	4 %	3.26	82.15	0	9		1 132	309	153 71	\$102,303.49	\$87,309.00	17.18
99 Heputtis	9.02	0.76		00	3		60	0		\$616.52	\$509.00	-1344
16 Propurections and Respector	5 24	479	9.39	0	Þ		10	51	8020	\$189,264.23	5207,250.00	H FH
18 Refugee Health	9.00	0.00		.0	5		D	D		\$0.00	50.00	
60 Vital Records	2.48	264	47.042	6.110	4,242	3.49	10.945	9,167	19-40	562 076 27	363,967.00	256
Communicable Disease Totals	22 10	10:10	7.9	州は記	#3%	11.52	14.7%	(*4)21=	(((79)	\$1,454,705 (d)	SOUTH DESIGNATION OF THE PERSON OF THE PERSO	±81
Primary Care Section												
19 Channe Discusse Provention Pro	1.12	0.43	128 57	2.454	545	241690	34	17	452 94	\$12,696.40	\$32,445.00	0.77
12. Tubulon Lise intervensors	3.07	2.49	73.79	16	9		84	183	54 10	\$100.109.75	\$96,470.00	3.77
21-WIC	19 25	21:55	10 %	15,356	3.295	357.36	47 272	28,088	5051	5507,526 10	\$509,559.00	0.40
23 Family Planning	11.750	369	-0.80	1,393	1,697	20.54	3.519	3,739	586	\$371.906.79	\$378,569.00	-176
25 improved Pregnancy Outcome	0.00	0.00		Q	3		2	9		\$0.00	\$0.00	
27 Healthy Start Prenatal	0.25	0.30	16.67	3	20	95.00	9	54	98.15	\$3 176 53	\$3,275.00	447
20 Comprehensive Child Health	9.74	041	80.49	145	175	17.61	207	79	548	\$20,229.43	\$19,568.00	333
31 Healthy Start Child	001	12.00		¢.	20		.0	9		(\$195.99)	90,00	
at School Hendr	4.392	5.04	-13.69	9	5		738,174	108,471	27.38	\$146626.61	\$147,391.00	084
37 Comprehensive Adult Health	13.40	1764	21.01	773	thef-	21 52	4.730	2,942	20 76	\$538,606.18	\$546,600.00	اشا
36.Community Houth Development	2 15	3.15	-51.75	0	0		337	574	41.24	\$106,711,52	\$101,766.00	4.85
40 Crestal Heath	10.32	937	10.25	1,276	120	0.50	7 964	2852	46)	5427,27751	\$434,219.00	275
Primary Care Totals	196,500	Test	371	32.1%	030	2.5	5.49	557 18	2018	With the Co	5 75 90 5	(724)
Environmental Health Sect	non											
1:Water & Orrote Sewage	3.87	7.62	.276	497	1900	-17.51	1.063	1,154	+0.22	\$119,254.75	\$118.133.00	Ces
2 Facility Programs	5.17	4.60	10.23	2:6	377	21.65	1,026	1 172	-12.71	\$131,408.0%	\$135,247.00	-234
3 Groundwater Contaminision Program	0.07	0.13	20 15	16	15	31 23	75	26	-769	\$2,750.42	52,177.00	2E.34
4 Community Hypothe	2.33	230	1.30	301	255	221	756	742	1.09	\$65,923.09	\$65,776.00	0.22
Environmental Health Totals	5 t A=	(+)()	196	11119	2-2	4.8	41294	300	579	23 (379.8)	45115311.3	141

Okaloosa Contract Management Analysis of Fund Equities for Period July 2014 to March 2015

	for Period July 2014 to March 2015				
Object Codes	State Year to Date	CHD Year to Date	Total Year to Date		
Fund Balance Section					
Fund Belance 07/2014	(\$25,227.19)	(\$1.022.432.52)	(\$1,048,669,71)		
Revenue Section					
Communicable Disease Section					
001009 Debt Memo - Bad Checks	50.00	\$286.13	\$286.13		
001010 Recovery of Bad Checks	S0.00	(\$723.10)	(\$723.10)		
001029 3rd Party Reimbursements	50.00	(\$40,075,48)	(\$40,076,48)		
001073 Co-Pay for the AIDS Care Program	\$0.00	(\$50,111,04)	(\$50.111.04)		
001076 MEDICAID TB	\$0.00	(\$540,00)	(\$540,00)		
001077 Clinic Fee - County	SO 00	(\$18,827 13)	(318.827.13)		
001079 MEDICAID ADMINISTRATION OF VACCINE	\$0.00	(35 135 00)	(\$5.135,00)		
001087 MEDICAID STD	\$3.00	(\$20,573.91)	(\$20,573.91)		
001114 Vital Statistics - Birth Certificate	\$0.00	(\$35,172.00)	(\$35,172,00)		
001115 Vtal Statistics - Death Centricate	\$0.00	(\$104,250.00)	(\$104,250.00)		
001117 Vital Statistics - Administrative Fee	\$0.00	(52 931.00)	(\$2.931,00)		
004010 Cash Overage Shortage	\$0.00	(34.53)	(\$4.53)		
005041 Interest Earned - State Investment Account	\$0.00	(\$3.246.35)	(\$3,246.35)		
007000 Federal Grants	(3140,234,69)	\$0.00	(\$140,234.89)		
007010 U.S. Grants - Direct to CHD	\$0.00	(\$210,273.09)	(\$210,273,09)		
008034 BCC Contribution from General Fund	\$0.00	(\$216.620.27)	(\$216,620.27)		
011000 Grants and Donations	\$0.00	(S3 500 G0)	(\$3,500.00)		
012021 Service Charge on Returned Check	\$0.00	(579.45)	(\$79.45)		
015010 Transfers Within Agency	(\$252.00)	50.00	(\$252.00)		
015040 CATEGORICAL GENERAL REVENUE	(\$120,717.00)	30.00	(\$120,717.00)		
015050 NON CATEGORICAL GENERAL REVENUE	(\$398,722,65)	30.00	(\$398,722.65)		
018000 Retunas	(\$644.61)	(\$997.54)	(\$1,642,35)		
038000 Twelve Mish Warrant Cancellation	(\$5.17)	(\$9.15)	(\$14.32)		

DE580

Page 1

Okaloosa Contract Management Analysis of Fund Equities for Period July 2014 to March 2015

Object Codes		State Year to Date	CHD Year to Date	Total Year to Date
Communicable Disease Totals		(\$660,576,52)	(5712 783.91)	(\$1,373,350,43
Primary Care Section				
001009 Debt Memo - Bad Checks		30.00	\$208.75	\$208.75
001010 Recovery of Bad Checks		sono	(\$527,55)	(\$527.55
001029 3rd Party Reimbursements		30.00	(\$600,713,14)	(\$600,713,14
001059 Medicaid Low Income Pool		\$0.00	(\$875,708.00)	\$875,708.00
001077 Clinic Fire - County		50.00	1\$49,602.101	(\$49,502.10
001082 MEDICAID DENTAL		90.00	(\$47,280,22)	(\$47,280,22
001083 Medicaid-Family Planning		sago	(\$179,792,32)	\$179,792,32
001090 Medicare - Part B		80.00	(\$3.293.62)	(\$3.293.62
001192 MEDICAID COMPREHENSIVE CHILD		50.00	(\$3,802.11)	(\$3,802.11
001193 MEDICAID COMPREHENSIVE ADULT		50.00	(\$23.848.82)	(\$23,849,82)
004010 Cash Overage Shortage		50.00	(\$3,31)	(\$2.36-6.82)
005041 Interest Earned - State Investment Account		\$0.00	(32.368.41)	
007000 Federal Grants		(\$802.469.17)	\$0.00	(32,368.41)
009034 BCC Contribution from General Fund		\$0.00	(\$158.038.03)	(\$802.466.17)
011001 Healthy Start Coalition		\$0.00	(\$1,916,10)	(\$158 038.03)
012021 Service Charge on Returned Check		50.00	(\$57.96)	(\$1,916,10)
015010 Transfers Within Agency		(\$115.629.00)	\$0.00	(\$57.95)
015D40 CATEGORICAL GENERAL REVENUE		(\$174,147,00)	\$0.00	(\$115/529.00)
015050 NON CATEGORICAL GENERAL REVENUE		(3392 A06.59)	\$0.00	(\$174,147,00)
018000 Retunds		(\$494.43)	(\$897.00)	(\$382,806,59)
036000 Twelve Mth Warrant Cancellation		(\$1.16)	(\$11.46)	(\$1.381.43)
Primary Care Totals		(\$1,475,537,34)	(\$1 947 651 39)	(\$3,423,186,74)
Environmental Health Section				
001009 Debt Memo - Bad Checks		30.00	\$101.16	29950
001019 Recovery of Bad Checks		30.00	(\$255.66)	\$101.16
001020 Environmental Health Permits		(\$59,345,38)	and the second	(\$255.56)
001092 Environmental Health Fee - State		(\$102,779,10)	\$0.00	(\$59.345,32)
001094 Environmental Health Fee - County		\$0.00	50.00	(\$102,779,10)
001170 Chemical Analysis Lab Fee			(\$75,869.20)	(\$75,869.20)
004010 Cash Overage Shortage		(\$174.00)	\$0.00	(\$174,00)
005041 Interest Famed - State Investment Acres int		\$0.00 \$0.00	(S1,60)	(S1:S0)
DE580	Page 2	\$7.181	(31 147 77)	\$1 147 77
012020 Fines and Forfetures		\$0.00	(\$500,00)	(\$500.00)

Okaloosa Contract Management Analysis of Fund Equities for Period July 2014 to March 2015

ioi reliou saly	2014 (O Mai Cil 2013		
Object Codes	State Year to Date	CHD Year to Date	Total Year to Date
010021 Service Charge on Returned Check	\$0.00	(\$29.09)	(\$28.09)
015010 Transfers Within Agency	(\$1.453.00)	\$0,00	(\$1.453.00)
015050 NON CATEGORICAL GENERAL REVENUE	(\$92.737.48)	\$0.00	(592,737,48)
015075 Transfer of Federal Grant from Another Agency	[\$1 DBG.00]	30.00	(\$1.089.00)
018000 Retunds	(\$107.40)	(\$238 09)	(\$345.49)
Environmental Health Totals	(\$271.243.19)	(5154 526 63)	(\$425 769 32)
Unallocated Section			
015050 NON CATEGORICAL GENERAL REVENUE	(\$48,332.28)	50.00	(\$48.332.28)
018000 Retunds	\$55.97	\$0.00	(\$55.97)
Unallocated Totals	(\$48.388.25)	\$0.00	(\$48.388,25)
Non-Operating Section			
	(\$10,970,91)	(\$6,443.22)	(\$17.414.13)
001206 Central Office Surcharge	(\$13,590.82)	\$0.00	(\$13 550 82)
Non-Operating Total	(\$24.561.73)	36 443 221	(\$31 004,951
Total Revenue	(\$2,480,307,04)	(\$2.321.405,15)	(\$5,301,712,19)
Expenditures - YTD Section 01 Communicable Disease	Name and American	100024-20040	100000000000000000000000000000000000000
01 Communicate Unease 02 Princery Care	\$660 576 51 \$1 475 537 35	\$885,732,72 \$2,006,536,54	\$1.546.309.22
03 Environmental Health	\$1.475.037.30 \$265.774.88	\$2,0,6,5,6,04	\$3 502 073 39 \$484 500 41
34 Non-Operating	\$27,431,24	\$2.00	\$27.431.24
Total Expenditures	52 429 3 19 98	\$3 131 294 79	\$5 560.614.27
Total Experientures	Q2.19.20.0 0.100	30, 3 434,23	35 360.514 2
Change in Fund Balance	(\$50,987.06)	\$309 389 14	\$258,902,09
Ending Equity Balance	(\$77.214.25)	(\$712.543.37)	(\$789 757 63)

DE580 Page 3

CONTRACT & LEASE INTERNAL COORDINATION SHEET

Contract/Lease Number: C97-0025-HD	Tracking Number: 1301-15
	Grant Funded: YES NO
Contractor/Lessee Name: Florida Dept of dea	ltk.
Purpose Amendment to Contract	(#1)
Date/Term: 9/30/15	1. GREATER THAN \$50,000
Amount:	2. GREATER THAN \$25,000
Department: HD	3. \$25,000 OR LESS
Dept. Monitor Name: <u>Chapman</u>	
Document has been reviewed and includes any attachments or exhibits.	
Purchasing Review	
Procurement requirements are met: Purchasing Director or Designee Joanne Kublik	Date: 2-25-15
Risk Management Revie	w
Approved as written:	
Kustal Kin	Date: 0-25-15
Risk Manager or designee Kay Godwin or Krystal Ki	ng
County Attorney Review	see attache
Approved as written:	The annexe
	Date:
County Attorney Gregory T. Stewart or Lynn H	oshihara
Following Okaloosa County a	pproval:
Contracts & Grants	
Document has been received:	
Contracts & Grants Manager	Date:

CONTRACT & LEASE INTERNAL COORDINATION SHEET

Contract/Lease Number: C97-0025-HD	Tracking Number: 1301-15
	Grant Funded: YESNO
Contractor/Lessee Name: Florida Dept of dea	ltk.
Purpose Amendment to Contract	(#1)
Date/Term: 9/30/15	1. GREATER THAN \$50,000
Amount:	2. GREATER THAN \$25,000
Department: HD	3. 🗌 \$25,000 OR LESS
Dept. Monitor Name: Chapman	
Document has been reviewed and includes any attachments or exhibits.	
Purchasing Review	
Procurement requirements are met: Purchasing Director or Designee Joanne Kublik	Date: 2-25-15
Risk Management Revie	W ele allache
Approved as written:	the country
	Deter
Risk Manager or designee Kay Godwin or Krystal Ki	Date:
County Attorney Review	v
Approved as written:	
County Attorney Gregory T. Stewart or Lynn H	Date: Z / Z5 / IS
Following Okaloosa County a	pproval:
Contracts & Grants	
Document has been received:	
Contracts & Grants Manager	Date:

Mission:

To protect, promote & improve the health of all people in Florida through integrated state, county & community efforts.



John H. Armstrong, MD, FACS State Surgeon General & Secretary

Rick Scott

Governor

Vision: To be the Healthlest State in the Nation

February 18, 2015

The Honorable Nathan Boyles, Chairman Okaloosa Board of County Commissioners 302 N Wilson Street, Suite 203 Crestview, FL 32536

RE: FY 2014-15 Contract between the Okaloosa Board of County Commissioners and the Florida Department of Health for operation of the Okaloosa County Health Department

Dear Chairman Boyles:

As specified in paragraph 4, section d., of the above referenced contract, either party may increase or decrease funds to the contract upon written notification to the other party. Please find enclosed the following:

- Page 2 of the contract reflecting updated funding adjustments
- An updated summary of funding revisions
- A revised Attachment II, Part I
- Revised Attachment II, Parts II and III, incorporating the changes indicated in the summary and covering the period subsequent to the contract amendment.

If you have any questions, please feel free to contact Susan Wagner at 833-9233 extension 2137.

Sincerely,

Karen A. Chapman, M.D., M.P.H.

Director

Okaloosa County Health Department

Enclosures

cc: Beth Benton, Office of Budget and Revenue Management

CONTRACT # C97-0025-HD FLORIDA DEPARTMENT OF HEALTH OKALOOSA CO. HEALTH OPERATION FUNDING EXPIRES: 09/30/2015

Environmental health services shall be supported by available federal, state and local funds and shall include those services mandated on a state or federal level. Examples of environmental health services include, but are not limited to, food hygiene, safe drinking water supply, sewage and solid waste disposal, swimming pools, group care facilities, migrant labor camps, toxic material control, radiological health, and occupational health.

- b. "Communicable disease control services" are those services which protect the health of the general public through the detection, control, and eradication of diseases which are transmitted primarily by human beings. Communicable disease services shall be supported by available federal, state, and local funds and shall include those services mandated on a state or federal level. Such services include, but are not limited to, epidemiology, sexually transmissible disease detection and control, HIV/AIDS, immunization, tuberculosis control and maintenance of vital statistics.
- c. "Primary care services" are acute care and preventive services that are made available to well and sick persons who are unable to obtain such services due to lack of income or other barriers beyond their control. These services are provided to benefit individuals, improve the collective health of the public, and prevent and control the spread of disease. Primary health care services are provided at home, in group settings, or in clinics. These services shall be supported by available federal, state, and local funds and shall include services mandated on a state or federal level. Examples of primary health care services include, but are not limited to: first contact acute care services; chronic disease detection and treatment; maternal and child health services; family planning; nutrition; school health; supplemental food assistance for women, infants, and children; home health; and dental services.
- 4. <u>FUNDING</u>. The parties further agree that funding for the CHD will be handled as follows:
- a. The funding to be provided by the parties and any other sources are set forth in Part II of Attachment II hereof. This funding will be used as shown in Part I of Attachment II.
 - i. The State's appropriated responsibility (direct contribution excluding any state fees, Medicaid contributions or any other funds not listed on the Schedule C) as provided in Attachment II, Part II is an amount not to exceed \$ 3,584,049 (State General Revenue, State Funds, Other State Funds and Federal Funds listed on the Schedule C). The State's obligation to pay under this contract is contingent upon an annual appropriation by the Legislature.
 - ii. The County's appropriated responsibility (direct contribution excluding any fees, other cash or local contributions) as provided in Attachment II, Part II is an amount not to exceed \$601,661 (amount listed under the "Board of County Commissioners Annual Appropriations section of the revenue attachment).
- b. Overall expenditures will not exceed available funding or budget authority, whichever is less, (either current year or from surplus trust funds) in any service category. Unless requested otherwise, any surplus at the end of the term of this Agreement in the

Summary of Funding Revisions
Okaloosa County Health Department
Funding Revisions for Contract Year 2014-15

As of 2/12/15

	Previous	Updated	Increase/
Program	As of 10/1/14	As of 2/12/15	Decrease
015050 - Non-Categorical General Revenue	1,228,822	1,230,408	1,586
015010 - SuperAct	4,500	3,050	(1,450)
015010'- Tropical Storm Isaac 2012	•	252	252
007000 - Bioterrorism Hospital Preparedness	26,899	25,271	(1,628)
007000 - PH Preparedness Base	132,443	115,920	(16,523)
007000 - PH - Preparedness Carry Forward		14,000	14,000
007000 - Unintended/Unwanted Preg-Teen Pregnancy Prev	22,556	32,126	9,570
007000 - WIC Breastfeeding Peer Counseling	9,117	40,392	31,275
007000 - Chronic Disease Prevention & Health Promotion	20,724	43,056	22,332
007000 - Teenage Pregnancy Prevention Replication	67,517	57,931	(9,586)
007000 - WIC Administration	841,548	821,816	(19,732)
007000 - Population Based Birth Defects Surv Program	4	1,373	1,373
007000 - Dental Special Projects MCHBG	*	21,850	21,850
015075 - Inspections of Summer Feeding Program - DOE	1,103	1,089	(14)
001020 - CHD Statewide Environmental Fees	124,331	125,138	807
001078 - Medicaid Administration of Vaccine	*	5,550	5,550
001082 - Medicaid Dental	5,784	47,760	41,976
001083 - Medicaid Family Planning	112,134	240,248	128,114
001087 - Medicald STD	-	14,951	14,951
001089 - Medicaid AIDS	3,810		(3,810)
001192 - Medicaid Comprehensive Child	44	1,906	1,906
001193 - Medicaid Comprehensive Adult	~	11,514	11,514
001077 - Personal Health Fees	111,446	97,518	(13,928)
001094 - Local Ordinance Fees	150,538	149,782	(756)
001073 - AIDS Patient Care Program Income	-	56,529	56,529
001009 - Returned Check Item	65	2,675	2,610
001029 - Third Party Reimbursement	758,776	765,271	6,495
001090 - Medicare Part B	15,216	5,644	(9,572)
007010 - US Grants Direct - Ryan White Part C	276,150	353,618	77,468
012020 - Fines & Forfeitures		500	500
090002 - Draw Down From Public Health Unit	172,471	160,886	(11,585)
011000 - Grant - RW Pt C Client Payments	5,726	**	(5,726)
Total		ä	356,348

ATTACHMENT II

OKALOOSA COUNTY HEALTH DEPARTMENT

PART I. PLANNED USE OF COUNTY HEALTH DEPARTMENT TRUST FUND BALANCES

	Estimated State Share of CHD Trust Fund Balance	Estimated County Share of CHD Trust Fund Balance	Total		
1. CHD Trust Fund Ending Balance 09/30/14	204,512	373,194	577,706		
Drawdown for Contract Year October 1, 2014 to September 30, 2015	35,824	160,886	196,710		
 Special Capital Project use for Contract Year October 1, 2014 to September 30, 2014 	-	-	-		
Balance Reserved for Contingency Fund October 1, 2014 to September 30, 2015	168,688	212,308	380,996		

Special Capital Projects are new construction or renovation projects and new furniture or equipment associated with these projects, and mobile health vans.

ATTACHMENT II. OKALOOSA COUNTY HEALTH DEPARTMENT

Part III. Planned Staffing, Clients, Services, And Expenditures By Program Service Area Within Each Level Of Service
October 1, 2014 to September 30, 2015

				0	garterly Expe	iditure Plan				
	FTE's	Clients	Services/	lst '	2nd	3rd	4th			Grand
	(0,00)	Units	Visits		(Whole dolla	irs only)		State	County	Total
A. COMMUNICABLE DISEASE CONTR	OL:									
IMMUNIZATION (101)	3.22	4,200	5,034	49,085	46,226	56,646	51,216	54,397	148,776	203,173
STD (102)	8.50	1,854	3,011	110,518	94,635	116,452	104,365	243,547	182,423	425,970
HIV/AIDS PREVENTION (03A1)	0.55	123	136	7,384	6,236	7,692	6,859	28,171	0	28,171
HIV/AIDS SURVEILLANCE (03A2)	0.00	0	0	0	0	0	0	0	0	0
HIV/AIDS PATIENT CARE (03A3)	6.38	242	3,240	134,176	164,256	198,443	184,823	235,559	446,139	681,698
ADAP (03A4)	0.43	97	547	5,434	6,931	8,548	7,622	28,535	0	28,535
TB CONTROL SERVICES (104)	0.55	18	140	20,552	17,613	21,707	19,392	40,033	39,231	79,264
COMM. DISEASE SURV. (106)	3.26	0	798	43,546	43,762	53,814	48,297	94,792	94,627	189,419
HEPATITIS PREVENTION (109)	0.00	0	0	0	349	431	384	0	1,164	1,164
PUBLIC HEALTH PREP AND RESP (116)	4.79	0	101	113,396	93,884	114,983	104,079	195,060	231,282	426,342
REFUGEE HEALTH (118)	0,00	0	0	0	0	0	0	0	0	0
VITAL STATISTICS (180)	2.64	8,483	18,334	33,080	30,887	37,863	34,206	0	136,036	136,036
COMMUNICABLE DISEASE SUBTOTAL	30.32	15,017	31,341	517,171	504,779	616,579	561,243	920,094	1,279,678	2,199,772
B. PRIMARY CARE;										
CHRONIC DISEASE SERVICES (210)	0,49	195	34	16,594	15,851	19,551	17,434	69,430	0	69,430
TOBACCO PREVENTION (212)	2.49	0	366	49,245	47,225	57,767	52,423	206,660	0	206,660
WIC (21W1)	18.74	6,571	51,456	269,987	235,648	288,830	261,004	1,055,469	0	1,055,469
WIC BREASTFEEDING PEER COUNSELING (21	W2) 2.81	0	4,716	10,768	11,156	13,692	12,341	47,957	0	47,957
FAMILY PLANNING (223)	13.09	3,794	7,478	203,336	175,230	215,250	193,620	186,142	601,294	787,436
IMPROVED PREGNANCY OUTCOME (225)	0.00	0	0	0	0	0	0	0	0	0
HEALTHY START PRENATAL (227)	0.30	40	108	1,749	1,526	1,884	1,680	0	6,839	6,839
COMPREHENSIVE CHILD HEALTH (229)	0.41	352	438	9,905	9,663	11,887	10,660	0	42,115	42,115
HEALTHY START INFANT (231)	0.00	0	0	0	0	0	0	0	0	0
SCHOOL HEALTH (234)	5.04	0	216,941	68,251	79,140	96,841	87,822	332,054	0	332,054
COMPREHENSIVE ADULT HEALTH (237)	17.04	1,970	5,884	307,073	289,727	351,780	324,253	0	1,272,833	1,272,833
COMMUNITY HEALTH DEVELOPMENT (238)	3.15	0	1,147	51,936	49,830	60,604	55,669	68,797	149,242	218,039
DENTAL HEALTH (240)	9.37	2,400	5,704	217,006	217,213	265,568	241,263	157,034	784,016	941,050
PRIMARY CARE SUBTOTAL	72.93	15,322	294,272	1,205,850	1,132,209	1,383,654	1,258,169	2,123,543	2,856,339	4,979,882
C. ENVIRONMENTAL HEALTH:										
Water and Onsite Sewage Programs										
COASTAL BEACH MONITORING (347)	0.28	531	565	4,273	4,334	5,198	4,915	18,720	0	18,720
LIMITED USE PUBLIC WATER SYSTEMS (357)	0,11	2	18	1,762	1,462	1,803	1,608	567	6,068	6,635
PUBLIC WATER SYSTEM (358)	0.00	0	0	0	0	0	0	0	0	0
PRIVATE WATER SYSTEM (359)	0.00	0	0	0	0	0	0	Q	0	0
INDIVIDUAL SEWAGE DISP. (361)	3.59	672	1,684	55,616	50,686	62,169	56,099		40,192	224,570
Group Total	3.98	1,205	2,267	61,651	56,482	69,170	62,622	203,665	46,260	249,925
Facility Programs					•	·	•	•	•	
FOOD HYGIENE (348)	1.45	122	526	24,153	27,838	34,175	30,782	73,847	43,101	116,948
BODY PIERCING FACILITIES SERVICES (349)	0.00	0	0	0	0	0	0	0	0	0
GROUP CARE FACILITY (351)	0.29	105	171	4,600	3,164	3,903	3,480	0	15,147	15,147
MIGRANT LABOR CAMP (352)	0.00	0	0	0	0	0	0		0	0

Version: 2 Page 1 of 2

ATTACHMENT II. OKALOOSA COUNTY HEALTH DEPARTMENT

Part III. Planned Staffing, Clients, Services, And Expenditures By Program Service Area Within Each Level Of Service
October 1, 2014 to September 30, 2015

	FTE's (0.00)	Cilents Units	Scrylees/ Visits	Qu 1st	arterly Expen 2nd (Whole dolla	3rd	4th	State	County	Grand Total
C. ENVIRONMENTAL HEALTH:										
Facility Programs										
HOUSING, PUBLIC BLDG SAFETY, SANITATION ((353)0.00	0	0	0	0	0	0	0	0	0
MOBILE HOME AND PARKS SERVICES (354)	0.39	108	298	6,347	4,581	5,651	5,039	12,543	9,075	21,618
SWIMMING POOLS/BATHING (360)	2.50	404	1,316	28,191	34,589	42,465	38,243	76,068	67,420	143,488
BIOMEDICAL WASTE SERVICES (364)	0.00	0	0	0	0	0	0	0	0	0
TANNING FACILITY SERVICES (369)	0.06	14	33	1,049	735	906	808	2,609	889	3,498
Group Total Groundwater Contamination	4.69	753	2,344	64,340	70,907	87,100	78,352	165,067	135,632	300,699
STORAGE TANK COMPLIANCE (355)	0.00	0	0	0	0	0	0	0	0	0
SUPER ACT SERVICE (356)	0.13	29	39	677	800	982	883	3,050	292	3,342
Group Total Community Hygiene	0.13	29	39	677	800	982	883	3,050	292	3,342
TATTOO FACILITIES SERVICES	0.00	0	0	0	0	0	0	0	0	0
COMMUNITY ENVIR. HEALTH (345)	0.00	0	0	162	83	103	92	0	440	440
INJURY PREVENTION (346)	0.00	. 0	0	1,297	1,285	1,516	1,485	5,000	583	5,583
LEAD MONITORING SERVICES (350)	0.00	0	0	0	0	0	0	0	0	0
PUBLIC SEWAGE (362)	0.00	0	0	0	0	0	0	0	0	0
SOLID WASTE DISPOSAL (363)	0.00	0	0	0	0	0	0	0	0	0
SANITARY NUISANCE (365)	0.33	69	178	5,531	2,381	2,937	2,619	0	13,468	13,468
RABIES SURVEILLANCE/CONTROL SERVICES (366)1.97	520	1,306	26,227	28,812	35,326	31,903	0	122,268	122,268
ARBOVIRUS SURVEILLANCE (367)	0.00	0	0	0	0	0	0	0	0	0
RODENT/ARTHROPOD CONTROL (368)	0.00	0	0	0	0	0	0	0	0	0
WATER POLLUTION (370)	0.00	0	0	0	0	Û	0	0	0	0
INDOOR AIR (371)	0.00	0	0	0	0	0	0	0	0	0
RADIOLOGICAL HEALTH (372)	0.00	0	0	0	0	0	0	0	0	0
TOXIC SUBSTANCES (373)	0.00	0	0	0	0	0	0	0	0	0
Group Total	2.30	589	1,484	33,217	32,561	39,882	36,099	5,000	136,759	141,759
ENVIRONMENTAL HEALTH SUBTOTAL	11.10	2,576	6,134	159,885	160,750	197,134	177,956	376,782	318,943	695,725
D. NON-OPERATIONAL COSTS:										
NON-OPERATIONAL COSTS (599)	0.00	0	0	0	0	0	0	0	0	0
ENVIRONMENTAL HEALTH SURCHARGE (399)	0.00	0	0	4,274	5,399	6,298	6,298	22,269	0	22,269
MEDICAID BUYBACK (611)	0.00	0	0	0	5,412	6,314	6,314	18,040	0	18,040
NON-OPERATIONAL COSTS SUBTOTAL	0.00	0	0	4,274	10,811	12,612	12,612	40,309	0	40,309
TOTAL CONTRACT	114.35	32,915	331,747	1,887,180	1,808,549	2,209,979	2,009,980	3,460,728	4,454,960	7,915,688

Version: 2 Page 2 of 2

ATTACHMENT II.

OKALOOSA COUNTY HEALTH DEPARTMENT Part II. Sources of Contributions to County Health Department

October 1, 2014 to September 30, 2015

	성하지 않아 있는 사람들이 가득한 이 글래 함께 하게 함께 함께 함께 생각하는 사람들이 가는 사람들은 사람들이 함께	State CHD Trust Fund	County CHD	Total CHD Trust Fund	Other	
I. GENI	PROPERTY OF THE PROPERTY OF TH	(cash)	Trust Fund	(cash)	Contribution	Total
015040	AIDS PATIENT CARE	100,000	0	100,000	0	100,000
015040	AIDS PREVENTION & SURVEILLANCE - GENERAL REVENUE	20,920	0	20,920	0	20,920
015040	CHD - TB COMMUNITY PROGRAM	40,033	0	40,033	0	40,033
015040	DENTAL SPECIAL INITIATIVE PROJECTS	7,075	0	7,075	0	7,075
015040	FAMILY PLANNING GENERAL REVENUE	47,880	0	47,880	0	47,880
015040	SCHOOL HEALTH SERVICES - GENERAL REVENUE	177,240	0	177,240	0	177,240
015050	CHD GENERAL REVENUE NON-CATEGORICAL	1,230,408	0	1,230,408	0	1,230,408
GENERA	L REVENUE TOTAL	1,623,556	0	1,623,556	0	1,623,556
2. NON C	GENERAL REVENUE - STATE					
015010	STATE UNDERGROUND PETROLEUM RESPONSE ACT	3,050	0	3,050	0	3,050
015010	TOBACCO STATE AND COMMUNITY INTERVENTIONS	154,172	0	154,172	0	154,172
015010	TROPICAL STORM ISAAC 2012	252	0	252	0	252
NON GEN	NERAL REVENUE TOTAL	157,474	0	157,474	0	157,474
3. FEDE	RAL FUNDS - State					
007000	AIDS DRUG ASSISTANCE PROGRAM ADMIN	16,477	0	16,477	0	16,477
007000	BIOTERRORISM HOSPITAL PREPAREDNESS	25,271	0	25,271	0	25,271
007000	COASTAL BEACH WATER QUALITY MONITORING	13,267	0	13,267	0	13,267
007000	COMPREHENSIVE COMMUNITY CARDIO - PHBG	43,056	0	43,056	0	43,036
007000	POPULATION BASED BIRTH DEFECTS SURV PROGRAM	1,373	0	1,373	0	1,373
007000	FAMILY PLANNING TITLE X - GRANT	84,286	0	84,286	0	84,286
007000	DENTAL SPECIAL PROJECTS MCHBG	21,850	0	21,850	0	21,850
007000	IMMUNIZATION ACTION PLAN	27,900	0	27,900	0	27,900
007000	INJURY SURVEILLANCE & PREVENTION GRANT	5,000	0	5,000	0	5,000
007000	MCH SPECIAL PRICT UNPLANNED PREGNANCY	32,126	0	32,126	0	32,126
007000	MCH SPECIAL PROJECTS DENTAL	38,200	0	38,200	0	38,200
007000	PHP PUBLIC HEALTH PREPAREDNESS BASE ALLOC	115,920	0	115,920	0	115,920
007000	PHP-PREPAREDNESS CARRY FORWARD	14,000	0	14,000	0	14,000
007000	TEENAGE PREGNANCY PREVENTION REPLICATION	57,931	0	57,931	0	57,931
007000	WIC BREASTFEEDING PEER COUNSELING PROG	40,392	0	40,392	0	40,392
007000	WIC PROGRAM ADMINISTRATION	821,816	0	821,816	0	821,816
015075	INSPECTIONS OF SUMMER FEEDING PROGRAM - DOE	1,089	0	1,089	0	1,089
	L FUNDS TOTAL	1,359,954	0	1,359,954	0	1,359,954
4. FEES	ASSESSED BY STATE OR FEDERAL RULES - STATE					
001020	CHD STATEWIDE ENVIRONMENTAL FEES	125,138	0	125,138	0	125,138
001092	CHD STATEWIDE ENVIRONMENTAL FEES	134,688	0	134,688	0	134,688
001206	DRINKING WATER PROGRAM OPERATIONS	63	0	63	0	63
001206	MOBILE HOME & RV PARK FEES	1,141	0	1,141	0	1,141
001206	ON SITE SEWAGE DISPOSAL PERMIT FEES	8,820	0	8,820	0	8,820
001206	ONSITE SEWAGE TRAINING CENTER	1,420	0	1,420	0	1,420
001206	PUBLIC SWIMMING POOL PERMIT FEES-10% HQ TRANSFER	6,752	0	6,752	0	6,752
001206	SANITATION CERTIFICATES (FOOD INSPECTION)	2,443	0	2,443	0	2,443
001206	SEPTIC TANK RESEARCH SURCHARGE	1,155	0	1,155	0	1,155
001206	TANNING FACILITIES	475	0	475	0	475

2

ATTACHMENT II.

OKALOOSA COUNTY HEALTH DEPARTMENT Part II. Sources of Contributions to County Health Department

October 1, 2014 to September 30, 2015
State CHD County Total CHD

		State CHD Trust Fund (cash)	County C11D Trust Fund	Total CHD Trust Fund (cash)	Other Contribution	Total
FEES ASSI	ESSED BY STATE OR FEDERAL RULES TOTAL	282,095	0	282,095	0	282,095
5. OTHER	CASH CONTRIBUTIONS - STATE					
090001	DRAW DOWN FROM PUBLIC HEALTH UNIT	35,824	0	35,824	0	35,824
OTHER CA	ASH CONTRIBUTIONS TOTAL	35,824	0	35,824	0	35,824
6. MEDIC	AID - STATE/COUNTY					
001059	LOW INCOME POOL AHCA PRIMARY CARE	0	1,051,415	1,051,415	0	1,051,415
001059	LOW INCOME POOL ALLOCATION MNGD BY DOH	0	700,000	700,000	0	700,000
001078	CHD CLINIC FEES	0	5,550	5,550	0	5,550
001087	CHD CLINIC FEES	0	14,951	14,951	0	14,951
001082	CHD CLINIC FEES	0	47,760	47,760	0	47,760
001083	CHD CLINIC FEES	0	240,248	240,248	0	240,248
001193	CHD CLINIC FEES	0	11,514	11,514	0	11,514
001192	CHD CLINIC FEES	0	1,906	1,906	0	1,906
MEDICAIE	TOTAL	0	2,073,344	2,073,344	0	2,073,344
7. ALLOCA	ABLE REVENUE - STATE					
018000	CHDTF UNRESTRICTED CASH RESERVE	1,800	0	1,800	0	1,800
038000	CHDTF UNRESTRICTED CASH RESERVE	25	0	25	0	25
ALLOCAB	LE REVENUE TOTAL	1,825	0	1,825	0	1,825
8. OTHER	STATE CONTRIBUTIONS NOT IN CHD TRUST FUNI	O - STATE				
	ADAP	0	0	0	542,207	542,207
	PHARMACY DRUG PROGRAM	0	0	0	81,814	81,814
	WIC PROGRAM	0	0	0	3,349,198	3,349,198
	BUREAU OF PUBLIC HEALTH LABORATORIES	0	0	0	48,887	48,887
	IMMUNIZATIONS	0	0	Ö	616,542	616,542
OTHER ST	ATE CONTRIBUTIONS TOTAL	0	0	0	4,638,648	4,638,648
9. DIRECT	LOCAL CONTRIBUTIONS - BCC/TAX DISTRICT					
008034	CHD LOCAL REVENUE & EXPENDITURES	0	601,661	601,661	0	601,661
DIRECT C	OUNTY CONTRIBUTION TOTAL	0	601,661	601,661	0	601,661
10. FEES A	AUTHORIZED BY COUNTY ORDINANCE OR RESOLA	UTION - COUNTY	7			
001077	CHD CLINIC FEES	0	97,518	97,518	0	97,518
001114	VITAL STATISTICS CERTIFIED RECORDS	0	46,656	46,656	0	46,656
001094	CHD STATEWIDE ENVIRONMENTAL FEES	0	149,782	149,782	0	149,782
001117	VITAL STATISTICS CERTIFIED RECORDS	0	3,888	3,888	0	3,888
001115	VITAL STATISTICS CERTIFIED RECORDS	0	126,288	126,288	0	126,288
001073	CO-PAY FOR THE AIDS CARE PROGRAM	0	56,529	56,529	0	56,529
FEES AUTI	HORIZED BY COUNTY TOTAL	0	480,661	480,661	0	480,661
11. OTHER	R CASH AND LOCAL CONTRIBUTIONS - COUNTY					
001009	CHD CLINIC FEES	0	2,675	2,675	0	2,675
001029	CHD CLINIC FEES	0	765,271	765,271	0	765,271
001090	CHD CLINIC FEES	0	5,644	5,644	0	5,644
Version:	2					Page 2 of 3

ATTACHMENT II;

OKALOOSA COUNTY HEALTH DEPARTMENT Part II. Sources of Contributions to County Health Department

October 1, 2014 to September 30, 2015

			State CHD Trust Fund (cash)	County CHD Trust Fund	Total CHD Trust Fund (cash)	Other Contribution	Total	
И, ОТ	HER CASH ANI	LOCAL CONTRIBUTIONS - COUNT	Y					
004010	CHD CLINIC	FEES	0	35	35	0	35	
005041	CHD LOCAL	REVENUE & EXPENDITURES	0	4,900	4,900	0	4,900	
007010	RYAN WHIT	E PART C - DIRECT TO CHD	0	353,618	353,618	0	353,618	
011001	HEALTHY S	TART DATA MANAGEMENT	0	3,940	3,940	0	3,940	
012020	CHD STATE	WIDE ENVIRONMENTAL FEES	0	500	500	0	500	
090002	DRAW DOW	N FROM PUBLIC HEALTH UNIT	0	160,886	160,886	0	160,886	
отнея	R CASH AND LO	CAL CONTRIBUTIONS TOTAL	0	1,297,469	1,297,469	0	1,297,469	
12. AL	LOCABLE REV	ENUE - COUNTY						
018000	COUNTY FO	R REFUNDS	0	1,825	1,825	0	1,825	
COUNT	TY ALLOCABLE	REVENUE TOTAL	0	1,825	1,825	0	1,825	
13. BU	ILDINGS - COU	NTY						
	ANNUAL RE	NTAL EQUIVALENT VALUE	0	0	0	440,412	440,412	
	JANITORIAL	SERVICES	0	0	0	74,000	74,000	
BUILD	INGS TOTAL		0	0	0	514,412	514,412	
14. OT	HER COUNTY	CONTRIBUTIONS NOT IN CHD TRUS	T FUND - COUNTY					
OTHER	R COUNTY CON	TRIBUTIONS TOTAL	0	0	Q .	0	0	
GRAND	TOTAL CHD PE	ROGRAM	3,460,728	4,454,960	7,915,688	5,153,060	13,068,748	

Version: 2 Page 3 of 3

Mission:

To protect, promote & improve the health of all people in Florida through integrated state, county & community efforts.



Vision: To be the Healthiest State in the Nation

Rick Scott Governor

John H. Armstrong, MD, FACS State Surgeon General & Secretary

February 16, 2015

The Honorable Nathan Boyles, Chairman Okaloosa Board of County Commissioners 302 N Wilson Street, Suite 203 Crestview, FL 32536 CONTRACT #C97-0025-HD FLORIDA DEPT OF HEALTH OPERATING AGREEMENT (FUNDING) EXPIRES: 09/30/2015

Dear Chairman Boyles:

Enclosed is the report of activities and expenditures of the Florida Department of Health in Okaloosa County for the periods October 1, 2014 through December 31, 2014. Chapter 154, F.S., and the contract between the Department of Health and Okaloosa County require these reports be submitted on a quarterly basis.

These reports are made up of the following sub-reports produced by the Department's Contract Management System.

- 1. DE 385 "Contract Management Variance Report" which compares the planned services, clients/units, FTEs and expenditures with actual figures.
- 2. DE 580 "Analysis of Fund Equities" shows total CHD year-to-date revenues, expenditures, beginning cash balance and year-to-date equity. In accordance with Chapter 154, this report also splits cash balances/equity into state and county components.

If you have any questions, please feel free to contact Susan Wagner at 833-9233 extension 2137.

Sincerely,

Karen A. Chapman, M.D., M.P.H.

Director

Enclosure(s)

Cc: Beth Benton, Bureau of Budget Management

Florida Department of Health County Health Department Contract Management System

Variance Report Okaloosa CHD for Report Period 10/2014 to 12/2014

Run date: 01/16/2015

	F	TES		Cile	nts or Units		Visits o	rServic) S	Ехро	nditures	
Program Component / Title	Reported	Planned	Percent Variance	Reported	Planned	Percent Variance	Reported	Planned	Percent Variance	Reported	Planned	Percent Variance
1 Immunization	3.52	3.22	9.32	1,115	1,050	6.19	1,345	1,258	6.92	\$51,313	\$49,085	4.54
2 Sexually Trans. Dis.	7.46	8,50	-12.24	362	464	-21.98	591	753	-21,51	\$106,959	\$110,518	-3.22
3 AIDS	7.99	7.36	8.56	68	115	-40.87	919	981	-6,32	\$159,843	\$146,994	8.74
4 Tuberculosis	0.83	0.55	50.91	11	4	175.00	253	35	622.86	\$21,563	\$20,552	4.92
6 Comm, Dis. Surv.	4,55	3.26	39.57	0	0		609	200	204.50	\$43,609	\$43,546	0.14
9 Hepatitis	0.02	0.00		11	0		22	0		\$271	\$0	
16 Preparedness and Response	5.24	4.79	9.39	D	0		0	25	-100.00	\$113,830	\$113,396	0.38
18 Refugee Health	0.00	0,00		0	0		a	0		\$0	so	
80 Vital Records	2.48	2.64	-6.06	1,898	2,121	-10.51	5,036	4,584	9.86	\$32,242	\$33,080	-2.53
Communicable Disease Total	32.09	30.32	5.84	3,465	3,754	-7.70	8,775	7,836	11.98	\$529,631	\$517,171	2.41
10 Chronic Disease Prevention Pro	1.12	0.49	128.57	2,151	49	4289.80	48	8	500.00	\$17,398	\$16,594	4,84
12 Tobacco Use Intervention	2.99	2.49	20.08	0	0		35	92	-61.96	\$50,617	\$49,245	2.79
21 WIC	18.85	21.55	-12.53	5,158	1,643	213.82	18,344	14,043	30.63	\$254,938	\$280,755	-9.20
23 Family Planning	11,74	13.09	-10,31	742	948	-21.73	1,687	1,870	-9.79	\$188,929	\$203,336	-7.09
25 Improved Pregnancy Outcome	0.00	0.00		0	0		0	0		\$0	\$0	
27 Healthy Start Prenatal	0.25	0.30	-16.67	1	10	-90.00	1	27	-96,30	\$1,759	\$1,749	0.56
29 Comprehensive Child Health	0.74	0.41	80.49	86	88	-2,27	120	110	9,09	\$10,120	\$9,905	2.17
31 Healthy Start Child	0.01	0.00		0	0		0	0		(\$30)	\$0	
34 School Health	4.36	5.04	-13.49	0	0		44,025	54,235	-18.83	\$65,395	\$68,251	-4.19
37 Comprehensive Adult Health	13,46	17.04	-21.01	414	492	-15.85	1,785	1,471	21.35	\$285,692	\$307,073	-6.96
38 Community Health Development	2.05	3.15	-34.92	0	Ò		173	287	-39.72	\$48,392	\$51,936	-6.82
40 Dental Health	10.27	9.37	9,81	632	600	5.33	1,405	1,426	-1,47	\$224,199	\$217,006	3,31
Primary Care Total	65.84	72.93	-9.72	9,182	3,830	139.74	67,623	73,569	-8.08	\$1,147,408	\$1,205,850	-4.85
Water & Onsite Sewage	3,67	3.98	-7.79	220	301	-26.91	466	566	-17.67	\$50,906	\$61,651	-1.21
Facility Programs	4.67	4.69	-0.43	162	188	-13.83	577	586	-1,54	\$59,711	\$64,340	-7.19
Groundwater Contamination Program	0.04	0.13	-69.23	9	7	28.57	11	10	10.00	\$794	\$677	17.27
Community Hygiene	2.33	2.30	1.30	157	147	6.80	392	370	5.95	\$32,056	\$33,217	-3.49
Environmental Health Total	10.71	11.10	-3.51	548	643	-14,77	1,446	1,532	-5.61	\$153,468	\$159,885	-4.01
Grand Total	108.64	114.35	-4.99	13,195	8,227	60.39	77,844	82,937	-6.14	\$1,830,506	\$1,882,906	-2.78

Contract Management System Analysis of Fund Equities

Okaloosa County for Report Period 7/2014 to 12/2014

Run date: 01/05/2015

		140		
		State	County	Total
Fund Balance 07	/14	\$62,851.81	(\$1,111,511.52)	(\$1,048,659.71)
Revenue Contrac	et - YTD			
Communicable	Disease			
001009	Debit Memo - Bad Checks	\$0.00	\$269.01	\$269.01
001010	Recovery of Bad Checks	\$0.00	(\$679.82)	(\$679.82)
001029	3rd Party Reimbursements	\$0.00	(\$26,073.37)	(\$26,073.37)
001073	Co-Pay for the AIDS Care Program	\$0.00	(\$34,921.73)	(\$34,921.73)
001077	Clinic Fee - County	\$0.00	(\$13,562.31)	(\$13,562.31)
001078	MEDICAID ADMINISTRATION OF VACCINE	\$0.00	(\$4,050.00)	(\$4,050.00)
001087	MEDICAID STD	\$0.00	(\$15,378.58)	(\$15,378.58)
001089	MEDICAID AIDS	\$0.00	\$0.00	\$0.00
001114	Vital Statistics - Birth Certificate	\$0.00	(\$23,724.00)	(\$23,724.00)
001115	Vital Statistics - Death Certificate	\$0.00	(\$63,350.00)	(\$63,360.00)
001117	Vital Statistics - Administrative Fee	\$0.00	(\$1,977.00)	(\$1,977.00)
004010	Cash Overage Shortage	\$0.00	(\$4.49)	(\$4.49)
005041	Interest Earned - State Investment Account	\$0.00	(\$1,653.43)	(\$1,653.43)
007000	Federal Grants	(\$93,229.87)	\$0.00	(\$93,229.87)
007010	U.S. Grants - Direct to CHD	\$0.00	(\$147,187.30)	(\$147,187.30)
008034	BCC Contribution from General Fund	\$0.00	(\$135,770.80)	(\$135,770.80)
011000	Grants and Donations	\$0.00	\$0.00	\$0.00
012021	Service Charge on Returned Check	\$0.00	(\$74.69)	(\$74.69)
015010	Transfers Within Agency	(\$252.00)	\$0.00	(\$252.00)
015040	CATEGORICAL GENERAL REVENUE	(\$80,478.00)	\$0.00	(\$80,478.00)
015050	NON CATEGORICAL GENERAL REVENUE	(\$311,802.88)	\$0.00	(\$311,802.88)
018000	Refunds	(\$738.57)	(\$914.67)	(\$1,653.24)
Communicable	Disease Subtotal	(\$486,501.32)	(\$469,053.18)	(\$955,554.51)
Primary Care				
001009	Debit Memo - Bad Checks	\$0.00	\$227.29	\$227.29
001010	Recovery of Bad Checks	\$0.00	(\$574.40)	(\$574.40)
001029	3rd Party Reimbursements	\$0.00	(\$397,257.59)	(\$397,257.59)
001059	Medicald Low Income Pool	\$0.00	(\$736,855.00)	(\$736,855.00)
001077	Clinic Fee - County	\$0.00	(\$34,755.75)	(\$34,755.75)
001082	MEDICAID DENTAL	\$0.00	(\$41,219.22)	(\$41,219.22)
001083	Medicaid-Family Planning	\$0.00	(\$124,827.92)	(\$124,827.92)
001090	Medicare - Part B	\$0.00	(\$2,511.25)	(\$2,511.25)
001192	MEDICAID COMPREHENSIVE CHILD	\$0.00	(\$2,712.06)	(\$2,712.06)
001193	MEDICAID COMPREHENSIVE ADULT	\$0.00	(\$14,230.33)	(\$14,230.33)
004010	Cash Overage Shortage	\$0.00	(\$3.79)	(\$3.79)
005041	Interest Earned - State Investment Account	\$0.00	(\$1,397.02)	(\$1,397.02)
007000	Federal Grants	(\$526,201.86)	\$0.00	(\$526,201.86)
008034	BCC Contribution from General Fund	\$0.00	(\$114,715.47)	(\$114,715.47)
011001	Healthy Start Coalition	\$0.00	(\$1,436.10)	(\$1,436.10)
012021	Service Charge on Returned Check	\$0.00	(\$63.11)	(\$63.11)
015010	Transfors Within Agency	(\$77,086.00)	\$0.00	(\$77,086.00)
015040	CATEGORICAL GENERAL REVENUE	(\$116,098.00)	\$0.00	(\$116,098.00)
015050	NON CATEGORICAL GENERAL REVENUE	(\$250,890.91)	\$0.00	(\$250,890.91)
018000	Refunds	(\$499.42)	(\$947.26)	(\$1,446.67)
Primary Care S	ubtotal	(\$970,776.18)	(\$1,473,278.97)	(\$2,444,055.16)

Contract Management System Analysis of Fund Equities

Okaloosa County for Report Period 7/2014 to 12/2014

Run date: 01/05/2015

		State	County	Total
Environmental F	-fealth		* • *	•
001009	Debit Memo - Bad Checks	\$0.00	\$99.75	\$99.75
001010	Recovery of Bad Checks	\$0.00	(\$252.08)	(\$252.08)
001020	Environmental Health Permits	(\$58,375.38)	\$0.00	(\$58,375.38)
001092	Environmental Health Fee - State	(\$56,559.80)	\$0.00	(\$56,559.80)
001094	Environmental Health Fee - County	\$0.00	(\$58,297.75)	(\$56,297.75)
001170	Chemical Analysis Lab Fee	(\$102.00)	\$0.00	(\$102.00)
004010	Cash Overage Shortage	\$0.00	(\$1.67)	(\$1.67)
005041	Interest Earned - State Investment Account	\$0.00	(\$613.10)	(\$613.10)
007000	Federal Grants	(\$13,353.37)	\$0.00	(\$13,353.37)
008034	BCC Contribution from General Fund	\$0.00	(\$50,344.19)	(\$50,344.19)
012020	Fines and Forfeitures	\$0.00	(\$500.00)	(\$500.00)
012021	Service Charge on Returned Check	\$0.00	(\$27.70)	(\$27.70)
015010	Transfers Within Agency	(\$1,019.00)	\$0.00	(\$1,019.00)
015050	NON CATEGORICAL GENERAL REVENUE	(\$53,683.21)	\$0.00	(\$53,683.21)
015075	Transfer of Federal Grant from Another Agency	(\$1,089.00)	\$0.00	(\$1,089.00)
018000	Refunds	(\$95.76)	(\$229.57)	(\$325.33)
Environmental F	lealth Subtotal	(\$184,277.52)	(\$108,166.30)	(\$292,443.82)
Unallocated Rev	venue			
008034	BCC Contribution from General Fund	\$0.00	\$0.00	\$0.00
Unallocated Rev	⁄enue Subtotal	\$0.00	\$0.00	\$0.00
Non-Operating				
		(\$10,970.91)	(\$6,443.22)	(\$17,414.13)
001206	Central Office Surcharge	(\$9,743.82)	\$0.00	(\$9,743.82)
Non-Operating S	Subtotal	(\$20,714.73)	(\$6,443.22)	(\$27,157.95)
Total Revenue		(\$1,662,269.75)	(\$2,056,941.68)	(\$3,719,211.43)
Expenditures Cont	tract - YTD			
Communicable l	Discase	\$511,426.86	\$560,509.78	\$1,071,936.63
Primary Care		\$990,832.42	\$1,406,841.99	\$2,397,674.41
Environmental I	-lealth	\$176,042.04	\$142,849,56	\$318,891.61
Non-Operating		\$10,196.02	\$0.00	\$10,196.02
Total Expenditure	98	\$1,688,497.34	\$2,110,201.33	\$3,798,698.67
Change in Fund	Balance	\$26,228	\$53,260	\$79,487
Ending Equity Bal	lance	\$89,079	(\$1,058,252)	(\$969,172)

Mission:

To protect, promote & Improve the health of all people in Florida through integrated state, county & community efforts.



Vision: To be the Healthlest State in the Nation

1

Rick Scott Governor

John H. Armstrong, MD, FACS State Surgeon General & Secretary

November 12, 2014

The Honorable Charles K. Windes Jr., Chairman Okaloosa Board of County Commissioners 302 N Wilson Street, Suite 203 Crestview, Ft. 32536

Dear Chairman Windes:

Enclosed is the report of activities and expenditures of the Florida Department of Health in Okaloosa County for the periods October 1, 2013 through September 30, 2014. Chapter 154, F.S., and the contract between the Department of Health and Okaloosa County require these reports be submitted on a quarterly basis.

These reports are made up of the following sub-reports produced by the Department's Contract Management System.

- 1. DE 385 "Contract Management Variance Report" which compares the planned services, clients/units, FTEs and expenditures with actual figures.
- 2. DE 580 "Analysis of Fund Equities" shows total CHD year-to-date revenues, expenditures, beginning cash balance and year-to-date equity. In accordance with Chapter 154, this report also splits cash balances/equity into state and county components.

If you have any questions, please feel free to contact Susan Wagner at 833-9233 extension 2137.

Sincerely.

Karen A. Chapman, M.D., M.P.H.

lame Zugles for KAC

Director

Enclosure(s)

CONTRACT # C97-0025-HD FLORIDA DEPARTMENT OF HEALTH OKALOOSA CO. HEALTH OPERATION FUNDING EXPIRES: 09/30/2015

Harty, Donna L

From:

Chapman, Karen A

Sent:

Wednesday, November 05, 2014 11:45 AM

To:

DL CHD46 Steering Committee; Harty, Donna L; John Hofstad; DVillani; Tracey Vause;

Mitch Mongell (Mitch.Mongell@hcahealthcare.com); M. D. Tama Van Decar

(Tama.VanDecar@hcahealthcare.com); 'Holly,McGucken@hcahealthcare.com'; 'Fuller,

David'; Lida Deonarine; Perez, Nina; David.Whalen@HCAHealthcare.com;

'Wendy.Borcyk@hcahealthcare.com'; Shaun.Lampron@HCAHealthcare.com; Al

McDonough (amcdonough@sheriff-okaloosa.org); Myers, Paul D; Jackson, Mary Beth

Cc:

Lanza, John J; Holt, Holly

Subject:

Okaloosa Delegation of Authority

Attachments:

Carrie Ziegler2.vcf; D O Sally Cooper.vcf

Dear Colleagues and Staff,

am on annual leave Nov 6-17. I will return to the office on Nov 18. In my absence, Carrie Ziegler, Assistant Director, is the delegated authority including signatory. Carrie's contact information is attached:



Carrie Ziegler

DOH

Assistant County Health Departm...
OKALOOSA COUNTY HEALTH DE...

(850) 833-9240 x 2104 Work

(850) 833-9233 x 2104 Work

(850) 461-1108 Mobile

(850) 729-7024 Home

(850) 362-9815 Other

Carolyn.Ziegler@flhealth.gov

Dr. Sally Cooper is the delegated medical authority during my absence. Dr. Cooper's contact information is attached:

D. O. Sally Cooper

CHD

Medical Director

OKALOOSA COUNTY HEALTH DEPARTME...

(850) 833-9240 x 2388 Work

(850) 833-9240 x 2256 Work

(850) 499-2621 Mobile

(850) 729-3253 Home

Sally.Cooper@flhealth.gov

mscooper@cox.net

Heave you in highly competent and good hands!

Karen A. Chapman, MD, MPH

Director

Florida Department of Health

Okaloosa County

New email address: Karen Chapman@fihealth.gov

www.HealthyOkaloosa.com

Contract Management System

Variance Report Okaloosa CHD for Report Period 10/2013 to 9/2014

Run date: 10/16/2014

	F	TES		Clie	nts or Units		Visits o	rService	es:	Ехр	enditures		
Program Component / Title	Reported	Planned	Percent Variance	Reported	Planned	Percent Variance	Reported	Planned	Percent Variance	Reported	Planned	Percent Variance	
1 Immunization	3.92	3.90	0.51	4,226	3,891	8.61	5,091	4,566	11.50	\$203,696	\$204,797	-0.54	
2 Sexually Trans. Dis.	9.05	8.69	4.14	1,796	1,802	-0.33	2,940	2,924	0.55	\$536,896	\$541,864	-0.92	
3 AIDS	8.43	7.91	6.57	454	375	21.07	3,654	2,939	24.33	\$603,324	\$584,490	3.22	
4 Tuberculosis	2.58	2.23	15.70	61	111	-45.05	562	225	149.78	\$82,220	\$101,494	-18.99	
6 Comm. Dis. Surv.	6.07	6.43	~5.60	0	0		1,394	1,557	-10.47	\$226,355	\$220,899	2.47	
9 Hepatitis	0.05	0.04	25.00	15	40	-62,50	16	9	77.78	\$723	\$1,202	-39.83	
16 Preparedness and Response	4.48	3.89	15.17	0	0		100	154	-35.06	\$332,297	\$308,356	7.76	
18 Refugee Health	0.00	0.00		0	0		0	0		\$132	\$181	-27.11	
80 Vital Records	3.44	2.60	32.31	8,349	8,474	-1.48	18,539	20,799	-10,87	\$113,095	\$117,330	-3.61	
Communicable Disease Total	38.02	35.69	6.53	14,901	14,693	1.42	32,296	33,173	-2.64	\$2,098,737	\$2,080,613	0.87	\cdot
10 Chronic Disease Prevention Pro	1.13	0.45	151.11	1,447	0	** **	69	59	16.95	\$46,179	\$33,087	39.57	
12 Tobacco Use Intervention	2.77	2.13	30.05	0	0		394	410	-3.90	\$184,948	\$171,744	7.69	
21 WIC	25.53	25.08	1.79	6,072	7,896	-23.10	58,235	62,832	-7.32	\$1,128,865	\$1,144,603	-1.37	
23 Family Planning	12.85	13.85	-7.22	3,570	3,641	-1.95	7,067	7,169	-1.42	\$810,596	\$780,155	3.90	
25 Improved Pregnancy Outcome	0.00	0.00		0	Đ		0	0		80	\$0		
27 Healthy Start Prenatel	6.15	4,80	28.13	136	175	-22.29	390	699	-44.21	\$103,237	\$112,695	-8.39	
29 Comprehensive Child Health	0.78	0.40	95.00	319	444	-28.15	394	541	-27.17	\$29,453	\$19,287	52.71	
31 Healthy Start Child	1.82	1.25	45.60	41	132	-68.94	186	478	-61.09	\$19,116	\$22,454	-14.86	
34 School Health	4.72	4.55	3.74	0	٥		154,609	210,584	-26,58	\$299,939	\$325,528	-7.86	
37 Comprehensive Adult Health	17.60	17.49	0.63	1,958	1,905	2.78	6,156	5,996	2.67	\$1,573,039	\$1,604,781	-1.98	
38 Community Health Development	3.08	1.80	71.11	0	0		896	344	160.47	\$263,588	\$231,744	13.74	
40 Dental Health	10.19	7.99	27.53	2,056	1,941	5.92	5,121	5,055	1.31	\$740,072	\$675,979	9.48	
Primary Care Total	86.62	79.79	8.56	15,599	16,134	-3.32	233,517	294,167	-20.62	\$5,199,033	\$5,122,057	1.50	ere er
Weter & Onsite Sewage	4.26	4.72	-9.75	1,209	1,306	-7.43	2,272	2,318	-1.98	\$267,490	\$274,945	-2.71	
Facility Programs	5.83	5.70	2.28	831	833	-0.24	2,620	2,596	0.92	\$297,577	\$317,142	-6.17	
Groundwater Contamination Progra	m 0.20	0.20	0.00	26	27	-3.70	35	31	12.90	\$8,587	\$11,836	-27.45	
Community Hygiene	2.72	2.05	32.68	623	611	1.96	1,573	1,549	1.55	\$146,908	\$147,675	-0.52	
Environmental Health Total	13.01	12.67	2.68	2,689	2,777	-3.17	6,500	6,494	0.09	\$720,561	\$751,598	4.13	
Grand Total	137.65	128.15	7.41	33,189	33,604	-1.23	272,313	333,834	-18.43	\$8,018,331	\$7,954,268	0.81	Ų.

Page 1 of 1

Contract Management System

Analysis of Fund Equities

Okaloosa County for Report Period 7/2014 to 9/2014

Run date: 10/05/2014

and Balance 07.	/14	(\$141,660.19)	(\$906,999.52)	(\$1,048,659,71)
evenue Contrac	- YTD			
Communicable	Disease			
001009	Debit Memo - Bad Checks	\$0.00	(\$189.43)	(\$189.43)
001029	3rd Party Reimbursements	\$0.00	(\$10,632.91)	(\$10,632.91)
001073	Co-Pay for the AIDS Care Program	\$0.00	(\$13,802.61)	(\$13,802.61)
001077	Clinic Fee - County	\$0.00	(\$7,480.24)	(\$7,480.24)
001078	MEDICAID ADMINISTRATION OF VACCINE	\$0.00	(\$2,775.00)	(\$2,775.00)
001087	MEDICAID STD	\$0.00	(\$7,476.03)	(\$7,476.03)
001089	MEDICAID AIDS	\$0.00	\$0.00	\$0.00
001114	Vital Statistics - Birth Certificate	\$0.00	(\$13,638.00)	(\$13,638.00)
001115	Vital Statistics - Death Certificate	\$0.00	(\$32,160.00)	(\$32,160.00)
001117	Vital Statistics - Administrative Fee	\$0.00	(\$1,136.50)	(\$1,136.50)
004010	Cash Overage Shortage	\$0.00	(\$2.63)	(\$2.63)
005041	Interest Earned - State Investment Account	\$0.00	(\$507.44)	(\$507.44)
007000	Federal Grants	(\$46,433.18)	\$0,00	(\$46,433.18)
007010	U.S. Grants - Direct to CHD	\$0.00	(\$70,903.18)	(\$70,903.18)
008034	BCC Contribution from General Fund	\$0.00	(\$39,573.05)	(\$39,573.05)
011000	Grants and Donations	\$0.00	\$0.00	\$0.00
012021	Service Charge on Returned Check	\$0.00	(\$11.97)	(\$11.97)
015010	Transfers Within Agency	(\$252.00)	\$0.00	(\$252.00)
015040	CATEGORICAL GENERAL REVENUE	(\$40,239.00)	\$0.00	(\$40,239.00)
015050	NON CATEGORICAL GENERAL REVENUE	(\$124,804.82)	\$0.00	(\$124,804.82)
018000	Refunds	(\$404.72)	(\$385,55)	(\$790.27)
ommunicable	Disease Subtotal	(\$212,133.72)	(\$200,674.54)	(\$412,808.26)
rimary Care				
001009	Debit Memo - Bad Checks	\$0.00	(\$479.89)	(\$479.89)
001029	3rd Party Reimbursements	\$0.00	(\$179,657.08)	(\$179,657.08)
001077	Clinic Fee - County	\$0.00	(\$19,642.50)	(\$19,642.50)
001082	MEDICAID DENTAL	\$0.00	(\$23,669.22)	(\$23,669.22)
001083	Medicaid-Family Planning	\$0.00	(\$60,062.30)	(\$60,062.30)
001090	Medicare - Part B	\$0.00	(\$1,411.05)	(\$1,411.05)
001192	MEDICAID COMPREHENSIVE CHILD	\$0.00	(\$953.04)	(\$953.04)
001193	MEDICAID COMPREHENSIVE ADULT	\$0.00	(\$5,756.67)	(\$5,756.67)
004010	Cash Overage Shortage	\$0.00	(\$6.67)	(\$6.67)
005041	Interest Earned - State Investment Account	\$0.00	(\$1,285.55)	(\$1,285.55)
007000	Federal Grants	(\$260,440.49)	\$0.00	(\$260,440.49)
008034	BCC Contribution from General Fund	\$0.00	(\$100,253.98)	(\$100,253.98)
011001	Healthy Start Coalition	\$0.00	(\$859.05)	(\$859.05)
012021	Service Charge on Returned Check	\$0.00	(\$30.33)	(\$30.33)
015010	Transfers Within Agency	(\$38,543.00)	\$0.00	(\$38,543.00)
015040	CATEGORICAL GENERAL REVENUE	(\$58,049.00)	\$0.00 \$0.00	(\$58,049.00) (\$58,049.00)
015050	NON CATEGORICAL GENERAL REVENUE	(\$141,113.22)	\$0.00	(\$141,113.22)
018000	Refunds	(\$457.61)	(\$976.75)	(\$1,434.36)
rimary Care S	ubtotal	(\$498,603.32)	(\$395,044.08)	(\$893,647.40)
invironmental	Health		•	•• •• •• ••
		\$0.00	(ATA CA)	(\$50.68)
001009	Debit Memo - Bad Checks	MILLE	(\$50.68)	

Contract Management System Analysis of Fund Equities

Okaloosa County for Report Period 7/2014 to 9/2014

Run date: 10/05/2014

t ville til som en er Hallest skrivet de er er	ing ngung di nggalang gan langgalan na kanang di nagalan na kanang di nagalan na kanang di nagalan na kanang d Nagan menggalan kanang di nagan	State	County	Total
Environmental	Health			
001092	Environmental Health Fee - State	(\$29,412.20)	\$0.00	(\$29,412.20)
001094	Environmental Health Fee - County	\$0.00	(\$36,755.25)	(\$36,755.25)
004010	Cash Overage Shortage	\$0.00	(\$0.70)	(\$0.70)
005041	Interest Earned - State Investment Account	\$0.00	(\$135.77)	(\$135.77)
007000	Federal Grants	(\$2,578.20)	\$0.00	(\$2,578.20)
008034	BCC Contribution from General Fund	\$0.00	(\$10,588.20)	(\$10,588.20)
012020	Fines and Forfeitures	\$0.00	(\$500.00)	(\$500.00)
012021	Service Charge on Returned Check	\$0.00	(\$3.20)	(\$3.20)
015010	Transfers Within Agency	(\$1,019.00)	\$0.00	(\$1,019.00)
015050	NON CATEGORICAL GENERAL REVENUE	(\$30,599.57)	\$0.00	(\$30,599.57)
018000	Refunds	(\$99.23)	(\$103.16)	(\$202.39)
Environmental	Health Subtotal	(\$101,650.16)	(\$48,136.97)	(\$149,787.13)
Unallocated Re	evenue			
008034	BCC Contribution from General Fund	\$0.00	\$0.00	\$0.00
015050	NON CATEGORICAL GENERAL REVENUE	(\$13,637.39)	\$0.00	(\$13,637.39)
018000	Refunds	(\$44.22)	\$0.00	(\$44.22)
Unallocated Re	evenue Subtotal	(\$13,681.61)	\$0.00	(\$13,681.61)
Non-Operating				
		(\$10,970.91)	(\$6,443.22)	(\$17,414.13)
001206	Central Office Surcharge	(\$5,776.34)	\$0.00	(\$5,776.34)
Non-Operating	Subtotal	(\$16,747.25)	(\$6,443.22)	(\$23,190.47)
Total Revenue		(\$842,816.07)	(\$650,298.80)	(\$1,493,114.87)
Expenditures Cor	ntract - YTD			
Communicable	Disease	\$212,133.73	\$330,172.22	\$542,305.94
Primary Care		\$474,655.19	\$775,611.16	\$1,250,266.36
Environmental	Health	\$87,102.66	\$78,321.40	\$165,424.05
Non-Operating		\$6,072.76	\$0.00	\$6,072.76
rotal Exponditu	768	\$779,964.34	\$1,184,104.77	\$1,964,069.11
Change in Fund	J Flatonna	(\$62,862)	\$533,806	\$470,954
				
Ending Equity Ba	alance	(\$204,512)	(\$373,194)	(\$577,705)

CONTRACT #C97-0025-HD FLORIDA DEPT OF HEALTH OPERATING AGREEMENT (FUNDING) EXPIRES: 09/30/2015

CONTRACT BETWEEN OKALOOSA COUNTY BOARD OF COUNTY COMMISSIONERS AND

STATE OF FLORIDA DEPARTMENT OF HEALTH FOR OPERATION OF THE OKALOOSA COUNTY HEALTH DEPARTMENT CONTRACT YEAR 2014-2015

This agreement ("Agreement") is made and entered into between the State of Florida, Department of Health ("State") and the Okaloosa County Board of County Commissioners ("County"), through their undersigned authorities, effective October 1, 2014.

RECITALS

- A. Pursuant to Chapter 154, Florida Statutes, the intent of the legislature is to "promote, protect, maintain, and improve the health and safety of all citizens and visitors of this state through a system of coordinated county health department services."
- B. County Health Departments were created throughout Florida to satisfy this legislative intent through "promotion of the public's health, the control and eradication of preventable diseases, and the provision of primary health care for special populations."
- C. Okaloosa County Health Department ("CHD") is one of the County Health Departments created throughout Florida.
- D. It is necessary for the parties hereto to enter into this Agreement in order to ensure coordination between the State and the County in the operation of the CHD.

NOW THEREFORE, in consideration of the mutual promises set forth herein, the sufficiency of which are hereby acknowledged, the parties hereto agree as follows:

- 1. <u>RECITALS</u>. The parties mutually agree that the forgoing recitals are true and correct and incorporated herein by reference.
- 2. <u>TERM</u>. The parties mutually agree that this Agreement shall be effective from October 1, 2014, through September 30, 2015, or until a written agreement replacing this Agreement is entered into between the parties, whichever is later, unless this Agreement is otherwise terminated pursuant to the termination provisions set forth in paragraph 8, below.
- 3. <u>SERVICES MAINTAINED BY THE CHD</u>. The parties mutually agree that the CHD shall provide those services as set forth on Part III of Attachment II hereof, in order to maintain the following three levels of service pursuant to Section 154.01(2), Florida Statutes, as defined below:
- a. "Environmental health services" are those services which are organized and operated to protect the health of the general public by monitoring and regulating activities in the environment which may contribute to the occurrence or transmission of disease.

Environmental health services shall be supported by available federal, state and local funds and shall include those services mandated on a state or federal level. Examples of environmental health services include, but are not limited to, food hygiene, safe drinking water supply, sewage and solid waste disposal, swimming pools, group care facilities, migrant labor camps, toxic material control, radiological health, and occupational health.

- b. "Communicable disease control services" are those services which protect the health of the general public through the detection, control, and eradication of diseases which are transmitted primarily by human beings. Communicable disease services shall be supported by available federal, state, and local funds and shall include those services mandated on a state or federal level. Such services include, but are not limited to, epidemiology, sexually transmissible disease detection and control, HIV/AIDS, immunization, tuberculosis control and maintenance of vital statistics.
- c. "Primary care services" are acute care and preventive services that are made available to well and sick persons who are unable to obtain such services due to lack of income or other barriers beyond their control. These services are provided to benefit individuals, improve the collective health of the public, and prevent and control the spread of disease. Primary health care services are provided at home, in group settings, or in clinics. These services shall be supported by available federal, state, and local funds and shall include services mandated on a state or federal level. Examples of primary health care services include, but are not limited to: first contact acute care services; chronic disease detection and treatment; maternal and child health services; family planning; nutrition; school health; supplemental food assistance for women, infants, and children; home health; and dental services.
- 4. <u>FUNDING</u>. The parties further agree that funding for the CHD will be handled as follows:
- a. The funding to be provided by the parties and any other sources are set forth in Part II of Attachment II hereof. This funding will be used as shown in Part I of Attachment II.
 - i. The State's appropriated responsibility (direct contribution excluding any state fees, Medicaid contributions or any other funds not listed on the Schedule C) as provided in Attachment II, Part II is an amount not to exceed \$ 3,485,328 (State General Revenue, State Funds, Other State Funds and Federal Funds listed on the Schedule C). The State's obligation to pay under this contract is contingent upon an annual appropriation by the Legislature.
 - ii. The County's appropriated responsibility (direct contribution excluding any fees, other cash or local contributions) as provided in Attachment II, Part II is an amount not to exceed \$601,661 (amount listed under the "Board of County Commissioners Annual Appropriations section of the revenue attachment).
- b. Overall expenditures will not exceed available funding or budget authority, whichever is less, (either current year or from surplus trust funds) in any service category. Unless requested otherwise, any surplus at the end of the term of this Agreement in the

County Health Department Trust Fund that is attributed to the CHD shall be carried forward to the next contract period.

- c. Either party may establish service fees as allowed by law to fund activities of the CHD. Where applicable, such fees shall be automatically adjusted to at least the Medicaid fee schedule.
- d. Either party may increase or decrease funding of this Agreement during the term hereof by notifying the other party in writing of the amount and purpose for the change in funding. If the State initiates the increase/decrease, the CHD will revise the Attachment II and send a copy of the revised pages to the County and the Department of Health, Office of Budget and Revenue Management. If the County initiates the increase/decrease, the County shall notify the CHD. The CHD will then revise the Attachment II and send a copy of the revised pages to the Department of Health, Office of Budget and Revenue Management.
 - e. The name and address of the official payee to who payments shall be made is:

County Health Department Trust Fund Okaloosa County 221 Hospital Dr NE Fort Walton Beach, FL 32548

- 5. <u>CHD DIRECTOR/ADMINISTRATOR</u>. Both parties agree the director/administrator of the CHD shall be a State employee or under contract with the State and will be under the day-to-day direction of the Deputy Secretary for Statewide Services. The director/administrator shall be selected by the State with the concurrence of the County. The director/administrator of the CHD shall ensure that non-categorical sources of funding are used to fulfill public health priorities in the community and the Long Range Program Plan. A report detailing the status of public health as measured by outcome measures and similar indicators will be sent by the CHD director/administrator to the parties no later than October 1 of each year (This is the standard quality assurance "County Health Profile" report located on the Division of Public Health Statistics and Performance Management Intranet site).
- 6. <u>ADMINISTRATIVE POLICIES AND PROCEDURES</u>. The parties hereto agree that the following standards should apply in the operation of the CHD:
- a. The CHD and its personnel shall follow all State policies and procedures, except to the extent permitted for the use of county purchasing procedures as set forth in subparagraph b., below. All CHD employees shall be State or State-contract personnel subject to State personnel rules and procedures. Employees will report time in the Health Management System compatible format by program component as specified by the State.
- b. The CHD shall comply with all applicable provisions of federal and state laws and regulations relating to its operation with the exception that the use of county purchasing procedures shall be allowed when it will result in a better price or service and no statewide Department of Health purchasing contract has been implemented for those goods or services. In such cases, the CHD director/administrator must sign a justification therefore,

and all county-purchasing procedures must be followed in their entirety, and such compliance shall be documented. Such justification and compliance documentation shall be maintained by the CHD in accordance with the terms of this Agreement. State procedures must be followed for all leases on facilities not enumerated in Attachment IV.

- c. The CHD shall maintain books, records and documents in accordance with those promulgated by the Generally Accepted Accounting Principles (GAAP) and Governmental Accounting Standards Board (GASB), and the requirements of federal or state law. These records shall be maintained as required by the Department of Health Policies and Procedures for Records Management and shall be open for inspection at any time by the parties and the public, except for those records that are not otherwise subject to disclosure as provided by law which are subject to the confidentiality provisions of paragraph 6.i., below. Books, records and documents must be adequate to allow the CHD to comply with the following reporting requirements:
 - i. The revenue and expenditure requirements in the Florida Accounting System Information Resource (FLAIR).
 - ii. The client registration and services reporting requirements of the minimum data set as specified in the most current version of the Client Information System/Health Management Component Pamphlet;
 - iii. Financial procedures specified in the Department of Health's Accounting Procedures Manuals, Accounting memoranda, and Comptroller's memoranda;
 - iv. The CHD is responsible for assuring that all contracts with service providers include provisions that all subcontracted services be reported to the CHD in a manner consistent with the client registration and service reporting requirements of the minimum data set as specified in the Client Information System/Health Management Component Pamphlet.
- d. All funds for the CHD shall be deposited in the County Health Department Trust Fund maintained by the state treasurer. These funds shall be accounted for separately from funds deposited for other CHDs and shall be used only for public health purposes in Okaloosa County.
- e. That any surplus/deficit funds, including fees or accrued interest, remaining in the County Health Department Trust Fund account at the end of the contract year shall be credited/debited to the state or county, as appropriate, based on the funds contributed by each and the expenditures incurred by each. Expenditures will be charged to the program accounts by state and county based on the ratio of planned expenditures in the core contract and funding from all sources is credited to the program accounts by state and county. The equity share of any surplus/deficit funds accruing to the state and county is determined each month and at contract year-end. Surplus funds may be applied toward the funding requirements of each participating governmental entity in the following year. However, in each such case, all surplus funds, including fees and accrued interest, shall

remain in the trust fund until accounted for in a manner which clearly illustrates the amount which has been credited to each participating governmental entity. The planned use of surplus funds shall be reflected in Attachment II, Part I of this contract, with special capital projects explained in Attachment V.

- f. There shall be no transfer of funds between the three levels of services without a contract amendment unless the CHD director/administrator determines that an emergency exists wherein a time delay would endanger the public's health and the Deputy Secretary for Statewide Services has approved the transfer. The Deputy Secretary for Statewide Services shall forward written evidence of this approval to the CHD within 30 days after an emergency transfer.
- g. The CHD may execute subcontracts for services necessary to enable the CHD to carry out the programs specified in this Agreement. Any such subcontract shall include all aforementioned audit and record keeping requirements.
- h. At the request of either party, an audit may be conducted by an independent CPA on the financial records of the CHD and the results made available to the parties within 180 days after the close of the CHD fiscal year. This audit will follow requirements contained in OMB Circular A-133 and may be in conjunction with audits performed by county government. If audit exceptions are found, then the director/administrator of the CHD will prepare a corrective action plan and a copy of that plan and monthly status reports will be furnished to the contract managers for the parties.
- i. The CHD shall not use or disclose any information concerning a recipient of services except as allowed by federal or state law or policy.
- j. The CHD shall retain all client records, financial records, supporting documents, statistical records, and any other documents (including electronic storage media) pertinent to this Agreement for a period of five (5) years after termination of this Agreement. If an audit has been initiated and audit findings have not been resolved at the end of five (5) years, the records shall be retained until resolution of the audit findings.
- k. The CHD shall maintain confidentiality of all data, files, and records that are confidential under the law or are otherwise exempted from disclosure as a public record under Florida law. The CHD shall implement procedures to ensure the protection and confidentiality of all such records and shall comply with sections 384.29, 381.004, 392.65 and 456.057, Florida Statutes, and all other state and federal laws regarding confidentiality. All confidentiality procedures implemented by the CHD shall be consistent with the Department of Health Information Security Policies, Protocols, and Procedures. The CHD shall further adhere to any amendments to the State's security requirements and shall comply with any applicable professional standards of practice with respect to client confidentiality.
- I. The CHD shall abide by all State policies and procedures, which by this reference are incorporated herein as standards to be followed by the CHD, except as otherwise permitted for some purchases using county procedures pursuant to paragraph 6.b. hereof.

- m. The CHD shall establish a system through which applicants for services and current clients may present grievances over denial, modification or termination of services. The CHD will advise applicants of the right to appeal a denial or exclusion from services, of failure to take account of a client's choice of service, and of his/her right to a fair hearing to the final governing authority of the agency. Specific references to existing laws, rules or program manuals are included in Attachment I of this Agreement.
- n. The CHD shall comply with the provisions contained in the Civil Rights Certificate, hereby incorporated into this contract as Attachment III.
- o. The CHD shall submit quarterly reports to the county that shall include at least the following:
 - *i.* The DE385L1 Contract Management Variance Report and the DE580L1 Analysis of Fund Equities Report;
 - *ii.* A written explanation to the county of service variances reflected in the DE385L1 report if the variance exceeds or falls below 25 percent of the planned expenditure amount. However, if the amount of the service specific variance between actual and planned expenditures does not exceed three percent of the total planned expenditures for the level of service in which the type of service is included, a variance explanation is not required. A copy of the written explanation shall be sent to the Department of Health, Office of Budget and Revenue Management.

- p. The dates for the submission of quarterly reports to the county shall be as follows unless the generation and distribution of reports is delayed due to circumstances beyond the CHD's control:
 - i. March 1, 2015 for the report period October 1, 2014 through December 31, 2014;
 - *ii.* June 1, 2015 for the report period October 1, 2014 through March 31, 2015;
 - iii. September 1, 2015 for the report period October 1, 2014 through June 30, 2015; and
 - iv. December 1, 2015 for the report period October 1, 2014 through September 30, 2015.

7. <u>FACILITIES AND EQUIPMENT</u>. The parties mutually agree that:

- a. CHD facilities shall be provided as specified in Attachment IV to this contract and the county shall own the facilities used by the CHD unless otherwise provided in Attachment IV.
- b. The county shall ensure adequate fire and casualty insurance coverage for County-owned CHD offices and buildings and for all furnishings and equipment in CHD offices through either a self-insurance program or insurance purchased by the County.
- c. All vehicles will be transferred to the ownership of the County and registered as county vehicles. The county shall ensure insurance coverage for these vehicles is available through either a self-insurance program or insurance purchased by the County. All vehicles will be used solely for CHD operations. Vehicles purchased through the County Health Department Trust Fund shall be sold at fair market value when they are no longer needed by the CHD and the proceeds returned to the County Health Department Trust Fund.

8. TERMINATION.

- a. <u>Termination at Will</u>. This Agreement may be terminated by either party without cause upon no less than one-hundred eighty (180) calendar days notice in writing to the other party unless a lesser time is mutually agreed upon in writing by both parties. Said notice shall be delivered by certified mail, return receipt requested, or in person to the other party's contract manager with proof of delivery.
- b. <u>Termination Because of Lack of Funds</u>. In the event funds to finance this Agreement become unavailable, either party may terminate this Agreement upon no less than twenty-four (24) hours notice. Said notice shall be delivered by certified mail, return receipt requested, or in person to the other party's contract manager with proof of delivery.
- c. <u>Termination for Breach</u>. This Agreement may be terminated by one party, upon no less than thirty (30) days notice, because of the other party's failure to perform an

obligation hereunder. Said notice shall be delivered by certified mail, return receipt requested, or in person to the other party's contract manager with proof of delivery. Waiver of breach of any provisions of this Agreement shall not be deemed to be a waiver of any other breach and shall not be construed to be a modification of the terms of this Agreement.

9. <u>MISCELLANEOUS</u>. The parties further agree:

- a. <u>Availability of Funds</u>. If this Agreement, any renewal hereof, or any term, performance or payment hereunder, extends beyond the fiscal year beginning July 1, 2015, it is agreed that the performance and payment under this Agreement are contingent upon an annual appropriation by the Legislature, in accordance with section 287.0582, Florida Statutes.
- b. <u>Contract Managers</u>. The name and address of the contract managers for the parties under this Agreement are as follows:

For the State:	For the County:
<u>Laura T. Green</u> Name	Gary Stanford Name
Business Manager Title	Finance Director Title
221 Hospital Dr NE	101 E James Lee Blvd
<u>Fort Walton Beach, FL 32548</u> Address	Crestview, FL 32536 Address
(850) 833-9233 Telephone	(850) 689-5639 Telephone

If different contract managers are designated after execution of this Agreement, the name, address and telephone number of the new representative shall be furnished in writing to the other parties and attached to originals of this Agreement.

c. <u>Captions</u>. The captions and headings contained in this Agreement are for the convenience of the parties only and do not in any way modify, amplify, or give additional notice of the provisions hereof.

In WITNESS THEREOF, the parties hereto have caused this 19 page agreement to be executed by their undersigned officials as duly authorized effective the 1st day of October, 2014.

BOARD OF COUNTY COMMISSIONERS FOR OKALOOSA COUNTY

STATE OF FLORIDA DEPARTMENT OF HEALTH

SIGNED BY: Charle H, Williams	SIGNED BY:
NAME: Charles K. Windes, Jr.	NAME: John H. Armstrong, MD, FACS
TITLE: Chairman	TITLE: Surgeon General/Secretary of Health
DATE: 9/19/14	DATE:
ATTESTED TO:	
SIGNED BY: Lay J. Alaford	SIGNED BY: Vaiou O. age une
NAME: Gary Stanford	NAME: Karen A. Chapman, MD, MPH
TITLE: Finance Director	TITLE: CHD Director
DATE: 9/24/14	DATE: 9414

OKALOOSA COUNTY HEALTH DEPARTMENT

PROGRAM SPECIFIC REPORTING REQUIREMENTS AND PROGRAMS REQUIRING COMPLIANCE WITH THE PROVISIONS OF SPECIFIC MANUALS

Some health services must comply with specific program and reporting requirements in addition to the Personal Health Coding Pamphlet (DHP 50-20), Environmental Health Coding Pamphlet (DHP 50-21) and FLAIR requirements because of federal or state law, regulation or rule. If a county health department is funded to provide one of these services, it must comply with the special reporting requirements for that service. The services and the reporting requirements are listed below:

	t comply with the special reporting requirement d below:	ents for that service. The services and the reporting requirements are
	Service	Requirement
1.	Sexually Transmitted Disease Program	Requirements as specified in F.A.C. 64D-3, F.S. 381 and F.S. 384.
2.	Dental Health	Periodic financial and programmatic reports as specified by the program office.
3.	Special Supplemental Nutrition Program for Women, Infants and Children (including the WIC Breastfeeding Peer Counseling Program)	Service documentation and monthly financial reports as specified in DHM 150-24* and all federal, state and county requirements detailed in program manuals and published procedures.
4.	Healthy Start/ Improved Pregnancy Outcome	Requirements as specified in the 2007 Healthy Start Standards and Guidelines and as specified by the Healthy Start Coalitions in contract with each county health department.
5.	Family Planning	Requirements as specified in Public Law 91-572, 42 U.S.C. 300, et seq., 42 CFR part 59, subpart A, 45 CFR parts 74 & 92, 2 CFR 215 (OMB Circular A-110) OMB Circular A-102, F.S. 381.0051, F.A.C. 64F-7, F.A.C. 64F-16, and F.A.C. 64F 19. Requirements and Guidance as specified in the Program Requirements for Title X Funded Family Planning Projects (Title X Requirements)(2014) and the Providing Quality Family Planning Services (OFP): Recommendations of CDC

Immunization

6.

F.S. 381.0051, F.A.C. 64F-7, F.A.C. 64F-16, and F.A.C. 64F-19. Requirements and Guidance as specified in the Program Requirements for Title X Funded Family Planning Projects (Title X Requirements)(2014) and the Providing Quality Family Planning Services (QFP): Recommendations of CDC and the U.S. Office of Population Affairs published on the Office of Population Affairs website. Programmatic annual reports as specified by the program office as specified in the annual programmatic Scope of Work for Family Planning and Maternal Child Health Services, including the Family Planning Annual Report (FPAR), and other minimum guidelines as specified by the Policy Web Technical Assistance Guidelines.

Periodic reports as specified by the department pertaining to immunization levels in kindergarten and/or seventh grade pursuant to instructions contained in the Immunization Guidelines-Florida Schools, Childcare Facilities and Family Daycare Homes (DH Form 150-615) and Rule 64D-3.046, F.A.C. In addition, periodic reports as specified by the department pertaining to the surveillance/investigation of reportable vaccine-preventable diseases, adverse events, vaccine accountability, and assessment of immunization

ATTACHMENT I (Continued)

levels as documented in Florida. SHOTS and supported by CHD Guidebook policies and technical assistance guidance.

7. Environmental Health

Requirements as specified in Environmental Health Programs Manual 150-4* and DHP 50-21*

8. HIV/AIDS Program

Requirements as specified in F.S. 384.25 and F.A.C. 64D-3.030 and 64D-3.031. Case reporting should be on Adult HIV/AIDS Confidential Case Report CDC Form DH2139 and Pediatric HIV/AIDS Confidential Case Report CDC Form DH2140.

Requirements as specified in F.A.C. 64D-2 and 64D-3, F.S. 381 and F.S. 384. Socio-demographic and risk data on persons tested for HIV in CHD clinics should be reported on Lab Request DH Form 1628 in accordance with the Forms Instruction Guide. Requirements for the HIV/AIDS Patient Care programs are found in the Patient Care Contract Administrative Guidelines.

9. School Health Services

Requirements as specified in the Florida School Health Administrative Guidelines (May 2012). Requirements as specified in F.S. 381.0056, F.S. 381.0057, F.S. 402.3026 and F.A.C. 64F-6.

Tuberculosis

Tuberculosis Program Requirements as specified in F.A.C. 64D-3 and F.S. 392.

11. General Communicable Disease Control

Carry out surveillance for reportable communicable and other acute diseases, detect outbreaks, respond to individual cases of reportable diseases, investigate outbreaks, and carry out communication and quality assurance functions, as specified in F.A.C. 64D-3, F.S. 381, F.S. 384 and the CHD Epidemiology Guide to Surveillance and Investigations.

12. Refugee Health Program

Programmatic and financial requirements as specified by the program office.

^{*}or the subsequent replacement if adopted during the contract period.

OKALOOSA COUNTY HEALTH DEPARTMENT

PART I. PLANNED USE OF COUNTY HEALTH DEPARTMENT TRUST FUND BALANCES

	Estimated State Share of CHD Trust Fund Balance	Estimated County Share of CHD Trust Fund Balance	Total
CHD Trust Fund Ending Balance 09/30/14	133,654	855,641	989,295
 Drawdown for Contract Year October 1, 2014 to September 30, 2015 	35,824	172,471	208,295
 Special Capital Project use for Contract Year October 1, 2014 to September 30, 2014 	· <u>-</u>	-	-
Balance Reserved for Contingency Fund October 1, 2014 to September 30, 2015	97,830	683,170	781,000

Special Capital Projects are new construction or renovation projects and new furniture or equipment associated with these projects, and mobile health vans.

OKALOOSA COUNTY HEALTH DEPARTMENT

Part II, Sources of Contributions to County Health Department October 1, 2014 to September 30, 2015

		State CHD Trust Fund	County CHD	Total CHD Trust Fund	Other	
100,000 0 0 0 0 0 0 0 0			Trust Fund	(cash)	Contribution	Total
1015-00 AIDS PREVENTION & SURVEILLANCE - GRAFFAL REVENUE 20,820 0 20,920 0 20,920 0 20,920 0 20,920 0 105-020 0 0 0 0 0 0 0 0 0	1. GENERAL REVENUE · STATE					
0.10649 OHD-TB COMMUNITY FROGRAM 40,033 0 40,623 0 40,623 0 40,633 0 60,600 DENTAL STREAL INTITATIVE PRODRETS 7,076 0 7,075 0 7,076	015040 AIDS PATIENT CARE	100,000	0	100,000	0	100,000
0.10040 DENTAL SPECIAL INITIATIVE PROJECTS	015040 AIDS PREVENTION & SURVEILLANCE - GENERAL REVENUE	20,920	0	20,920	0	20,920
115640 FAMILY PLANNING GENERAL REVENUE	015040 CHD · TB COMMUNITY PROGRAM	40,033	0	40,033	0	40,033
17.240 0 177,240 0 177,240 0 177,240 0 177,240 0 177,240 1.228,822 0	015040 DENTAL SPECIAL INITIATIVE PROJECTS	7,075	0	7,075	0	7,075
015050 CHI GENERAL REVENUE NON-CATEGORICAL 1,228,522 0 1,225,522 0 1,225,822 0 1,225,822 0 1,225,822 0 1,225,822 0 1,221,970 0 1,621,970 0 1,621,970 0 1,621,970 0 1,621,970 0 1,621,970 0 1,621,970 0 1,621,970 0 1,621,970 0 1,621,970 0 1,621,970 0 0 0 0 0 0 0 0 0	015040 FAMILY PLANNING GENERAL REVENUE	47,880	0	47,880	0	47,880
2. NON GENIERAL REVENUE **STATE	015040 SCHOOL HEALTH SERVICES · GENERAL REVENUE	177,240	0	177,240	0	177,240
2. NON GENERAL REVENUE - STATE 105010 STATE UNDERGROUND PETROLSUM RESPONSE ACT	015050 CHD GENERAL REVENUE NON-CATEGORICAL	1,228,822	0	1,228,822	0	1,228,822
016010 STATE UNDERGROUND PETROLEUM RESPONSE ACT 4,500 0 4,500 0 4,500 0 154,172 0 154,172 0 154,172 0 154,172 0 154,172 0 154,172 0 154,172 0 154,172 0 154,172 0 154,172 0 154,172 0 154,172 0 154,172 0 154,172 0 154,172 0 154,172 0 154,172 0 154,172 0 154,172 0 156,672 0 156,672 0 156,672 0 156,672 0 156,672 0 156,672 0 156,672 0 156,672 0 0 0 0 0 0 0 0 0	GENERAL REVENUE TOTAL	1,621,970	0	1,621,970	0	1,621,970
154,172 0 154,172 0 154,172 0 154,172 0 154,172 0 154,172 0 154,172 0 154,172 0 154,172 0 154,172 0 154,672 0 158,672 0	2. NON GENERAL REVENUE · STATE					
NON GENERAL REVENUE TOTAL 168,672 0 186,672 0 166,672 3. FEDERAL FUNDS - STATE 07000 INDS DRUG ASSISTANCE PEOGRAM ADMIN 16,477 0 16,477 0 16,477 07000 INDS DRUG ASSISTANCE PEOGRAM ADMIN 18,477 0 16,477 0 16,477 07000 INDS DRUG ASSISTANCE PEOGRAM ADMIN 18,477 0 16,477 0 16,477 07000 INDS DRUG ASSISTANCE PEOGRAM ADMIN 18,477 0 16,477 0 16,477 07000 INDS DRUG ASSISTANCE PEOGRAM ADMIN 18,477 0 16,477 0 16,477 07000 INDS DRUG ASSISTANCE PEOGRAM ADMIN 18,477 0 11,477 0 11,477 0 11,477 0 11,477 07000 INDS DRUG ASSISTANCE PEOGRAM ADMIN 18,478 0 11,267 0 1	015010 STATE UNDERGROUND PETROLEUM RESPONSE ACT	4,500	0	4,500	0	4,500
8. FEDERAL FUNDS - STATE 007000 AIDS DRUG ASSISTANCE PROGRAM ADMIN 16,477 0 16,477 0 16,477 0 16,477 007000 BICDERRORISM HOSPITAL PREPAREDNESS 26,889 0 86.889 0 26,889 007000 WIC BREASTFEEDING PEER COUNSELING PROG 9,117 0 19,117 0 9,117 007000 COASTAL BRACH WATER QUALITY MONITORING 13,287 0 13,267 0 12,287 007000 COASTAL BRACH WATER QUALITY MONITORING 13,297 0 13,267 0 12,287 007000 DMPRHENSIVE COMMUNITY CARDIO - PHBG 20,724 0 20,724 0 20,724 0 20,724 007000 DMMULY PLANNING TILE X - GRANT 48,266 0 44,2266 0 44,2266 0 44,2266 007000 MMUNIZATION ACTION PLAN 27,900 0 27,900 0 27,900 007000 INJURY SURVEILLANCE & PREVENTION GRANT 5,000 0 5,000 0 6,000 007000 MCH SPECIAL PROCTUNPLANNED PREGNANCY 22,656 0 22,556 0 22,556 007000 MCH SPECIAL PROCTUNPLANNED PREGNANCY 22,656 0 22,556 0 22,556 007000 PHP PUBLIC HEALTH PREPAREDNESS BASE ALLOC 132,443 0 132,443 0 132,443 007000 TERRAGE PREGNANCY PREVENTION REPLICATION 67,517 0 67,517 0 67,517 007000 WIC PROGRAM ADMINISTRATION 1,103 0 1,103 FEDERAL FUNDS TOTAL 1,397,097 0 1,307,097 0 1,307,097 4. FEES ASSESSED BY STATE OR FEDERAL RULES - STATE 001000 CIDS STATE WIDE RAVIRONMENTAL FEES 124,331 0 124,331 001002 CID STATEWIDE RAVIRONMENTAL FEES 134,688 0 134,688 0 134,688 001260 CID STATEWIDE RAVIRONMENTAL FEES 18,820 0 8,820 0 8,820 001260 SANITATION CERTIFICATES (POOD INSPECTION) 2,443 0 14,433 0 2,443 001260 CID STATEWIDE RAVIRONMENTAL FEES 18,820 0 8,820 0 8,820 001260 SANITATION CERTIFICATES (POOD INSPECTION) 2,443 0 2,443 001260 CID STATEWIDE RAVIRONMENTAL FEES 18,820 0 8,820 0 8,820 001260 SANITATION CERTIFICATES (POOD INSPECTION) 2,443 0 2,443 001260 CID STATEWIDE RAVIRONMENTAL FEES 18,820 001260 DRINKING WATER PROGRAM OPERATIONS 6 3 0 63 0 63 0 63 0 63 0 63 0 63 0 63	015010 TOBACCO STATE AND COMMUNITY INTERVENTIONS	154,172	0	154,172	0	154,172
007000 AIDS DRIIG ASSISTANCE PROGRAM ADMIN 16,477 0 16,477 0 16,477 007000 BIOTERRORISM HOSPITAL PREPAREDNESS 26,889 0 26,899 0 26,899 007000 WIC BERASTFEEDING PERER COUNSELING PROG 9,117 0 9,117 0 9,117 007000 COASTAL BEACH WATER QUALITY MONITORING 13,267 0 13,267 0 13,267 0 13,267 0 20,724 0 20,724 0 20,724 0 20,724 0 20,724 0 20,724 0 20,724 0 20,724 0 20,724 0 22,7900 0 27,900 0 27,900 0 27,900 0 27,900 0 27,900 0 27,900 0 27,900 0 27,900 0 27,900 0 27,900 0 27,900 0 27,900 0 20,000 0 5,000 0 5,000 0 3,000 0 3,000 0	NON GENERAL REVENUE TOTAL	158,672	0	158,672	0	158,672
007000 BIOTERRORISM HOSPITAL PREPAREDNESS 26,889 0 26,899 0 26,899 007000 WIC BREASTFEEDING PEER COUNSELING PROG 9,117 0 9,117 0 9,117 007000 COASTAL BEACH WATER QUALITY MONITORING 13,267 0 13,267 0 13,267 007000 COMPREHENSIVE COMMUNITY CARDIO - PHBG 20,724 0 20,724 0 20,724 007000 PAMILY PLANNING TITLE X - GRANT 84,286 0 84,286 0 84,286 007000 IMMUNIZATION ACTION PLAN 27,900 0 27,900 0 27,900 007000 IMMUNIZATION ACTION PLAN 27,900 0 5,000 0 22,566 007000 IMMUNIZATION ACTION PLAN 27,900 0 22,566 0 22,566 007000 MCH SPECIAL PROJECTS DENTAL 36,200 38,200 0 38,200 007000 PHE PUBLIC HEALTH PREPAREDNESS BASE ALLOC 132,448 0 132,443 0 132,443 01000	3. FEDERAL FUNDS - STATE					
007000 WIC BREASTFEEDING PEER COUNSELING PROG 9,117 0 9,117 0 9,117 007000 COASTAL BEACH WATER QUALITY MONITORING 13,267 0 13,267 0 13,267 0 13,267 0 13,267 0 13,267 0 13,267 0 13,267 0 13,267 0 13,267 0 13,267 0 0 20,724 0 0 20,724 0 0 20,724 0 0 20,724 0 0 20,724 0 20,724 0 20,724 0 20,724 0 20,724 0 20,724 0 20,720 0 22,506 0 22,506 0 22,506 0 0 5,000 0 5,000 0 5,000 0 5,000 0 22,556 0 22,556 0 22,556 0 22,556 0 22,556 0 0 3,000 0 3,000 0 38,200 0 3,000	007000 AIDS DRUG ASSISTANCE PROGRAM ADMIN	16,477	0	16,477	0	16,477
007000 COASTAL BEACH WATER QUALITY MONITORING 13,867 0 13,267 0 13,267 007000 COMPREHENSIVE COMMUNITY CARDIO · PHBG 20,724 0 20,724 0 20,724 007000 FAMILY PLANNING TITLE X · GRANT 84,286 0 84,286 0 84,286 007000 IMMUNIZATION ACTION PLAN 27,900 0 27,900 0 5,000 0 5,000 007000 IMMUNIZATION ACTION PLAN 29,566 0 22,556 0 22,566 007000 MCH SPECIAL PRICT UNPLANNED PREGNANCY 22,566 0 22,566 0 22,566 007000 MCH SPECIAL PROJECTS DENTAL 38,200 0 38,200 0 38,200 007000 PHP PUBLIC HEALTH PREPAREDIDESS BASE ALLOC 132,448 0 132,443 0 132,443 007000 PUR PUBLIC HEALTH PREPAREDIDESS BASE ALLOC 132,448 0 841,548 0 841,548 015075 INSPECTIONS OF SUMMER FEEDING PROGRAM - DOE 1,103 0 1,103 <td>007000 BIOTERRORISM HOSPITAL PREPAREDNESS</td> <td>26,899</td> <td>0</td> <td>26,899</td> <td>0</td> <td>26,899</td>	007000 BIOTERRORISM HOSPITAL PREPAREDNESS	26,899	0	26,899	0	26,899
007000 COMPREHENSIVE COMMUNITY CARDIO · PHBG 20,724 0 20,724 0 20,724 007000 PAMILY PLANNING TITLE X · GRANT 84,286 0 84,286 0 84,286 0 84,286 007000 IMMUNIZATION ACTION PLAN 27,900 0 27,900 0 27,900 007000 INJURY SURVEILLANCE & PREVENTION GRANT 6,000 0 5,000 0 6,000 007000 MCH SPECIAL PROJECT SDENTAL 38,200 0 38,200 0 38,200 007000 MCH SPECIAL PROJECTS DENTAL 38,200 0 38,200 0 38,200 007000 MCH SPECIAL PROJECTS DENTAL 38,200 0 38,200 0 38,200 007000 PHP PUBLIC HEALTH PREPAREDNESS BASE ALLOC 132,448 0 182,443 0 182,443 007000 TEENAGE PREGNANCY PREVENTION REPLICATION 67,617 0 67,517 0 67,517 007000 TEENAGE PREGNANCY PREVENTION REPLICATION 1,103 1,103 1,103 <t< td=""><td>007000 WIC BREASTFEEDING PEER COUNSELING PROG</td><td>9,117</td><td>0</td><td>9,117</td><td>0</td><td>9,117</td></t<>	007000 WIC BREASTFEEDING PEER COUNSELING PROG	9,117	0	9,117	0	9,117
007000 PAMILY PLANNING TITLE X - GRANT 84,286 0 84,286 0 84,286 007000 IMMUNIZATION ACTION PLAN 27,900 0 27,900 0 27,900 007000 INJURY SURVEILLANCE & PREVENTION GRANT 5,000 0 5,000 0 5,000 007000 MCH SPECIAL PRJCT UNPLANNED PREGNANCY 22,556 0 22,556 0 22,556 007000 MCH SPECIAL PRJCT UNPLANNED PREGNANCY 22,556 0 38,200 0 38,200 0 38,200 0 38,200 0 38,200 0 38,200 0 38,200 0 38,200 0 38,200 0 38,200 0 38,200 0 38,200 0 38,200 0 67,517 0 67,517 0 67,517 0 67,517 0 67,517 0 67,517 0 841,548 0 841,548 0 841,548 0 1,103 0 1,103 0 1,103 0 1,103	007000 COASTAL BEACH WATER QUALITY MONITORING	13,267	0	13,267	0	13,267
007000 IMMUNIZATION ACTION PLAN 27,900 0 27,900 0 27,900 007000 IMJURY SURVEILLANCE & PREVENTION GRANT 5,000 0 5,000 0 6,000 007000 MCH SPECIAL PRICT UNPLANNED PREGNANCY 22,556 0 22,556 0 22,556 007000 MCH SPECIAL PROJECTS DENTAL 38,200 0 38,200 0 38,200 007000 PHP PUBLIC HEALTH PREPAREDNESS BASE ALLOC 132,443 0 132,443 0 132,443 0 132,443 007000 TEENAGE PREGNANCY PREVENTION REPLICATION 67,517 0 67,617 0 67,617 0 67,517 0 67,617 0 67,517 0 67,617 0 67,517 0 67,617 0 81,548 0 841,548 0 841,548 0 841,548 0 841,548 0 841,548 0 1,003 1,103 0 1,103 0 1,103 0 1,103 0 1,103 0	007000 COMPREHENSIVE COMMUNITY CARDIO · PHBG	20,724	0	20,724	0	20,724
007000 INJURY SURVEILLANCE & PREVENTION GRANT 5,000 0 5,000 0 5,000 007000 MCH SPECIAL PROJECTUNPLANNED PREGNANCY 22,556 0 22,556 0 22,556 0 22,556 0 22,556 0 22,556 0 22,556 0 22,556 0 22,556 0 22,556 0 22,556 0 22,556 0 22,556 0 22,556 0 22,556 0 38,200 0 38,200 0 38,200 0 38,200 0 38,200 0 38,200 0 38,200 0 38,200 0 38,200 0 38,200 0 38,200 0 38,200 0 67,517 0 67,517 0 67,517 0 67,517 0 67,517 0 67,517 0 67,517 0 67,517 0 67,517 0 67,517 0 67,517 0 67,517 0 67,517 0 67,517	007000 FAMILY PLANNING TITLE X · GRANT	84,286	0	84,286	0	84,286
007000 MCH SPECIAL PRICT UNPLANNED PREGNANCY 22,556 0 22,556 0 22,556 007000 MCH SPECIAL PROJECTS DENTAL 38,200 0 38,200 0 38,200 0 38,200 0 38,200 0 38,200 0 38,200 0 38,200 0 38,200 0 38,200 0 38,200 0 38,200 0 38,200 0 38,200 0 38,200 0 38,200 0 38,200 0 38,200 0 132,443 0 132,443 0 67,517 0 67,517 0 67,517 0 67,517 0 67,517 0 67,517 0 67,517 0 67,517 0 67,517 0 67,517 0 67,517 0 67,517 0 67,517 0 67,517 0 67,517 0 67,517 0 67,517 0 67,517 0 67,517 0 67,512 0 1,103 1	007000 IMMUNIZATION ACTION PLAN	27,900	0	27,900	0	27,900
007000 MCH SPECIAL PROJECTS DENTAL 38,200 0 38,200 0 38,200 007000 PHP PUBLIC HEALTH PREPAREDNESS BASE ALLOC 192,443 0 132,443 0 132,443 007000 TEENAGE PREGNANCY PREVENTION REPLICATION 67,517 0 1,103 0 1,103 0 1,103 0 1,103 0 1,103 0 <td>007000 INJURY SURVEILLANCE & PREVENTION GRANT</td> <td>5,000</td> <td>0</td> <td>5,000</td> <td>0</td> <td>5,000</td>	007000 INJURY SURVEILLANCE & PREVENTION GRANT	5,000	0	5,000	0	5,000
007000 PHP PUBLIC HEALTH PREPAREDNESS BASE ALLOC 192,448 0 132,443 0 132,443 007000 TEENAGE PREGNANCY PREVENTION REPLICATION 67,517 0 1,103 0 1,103 0 1,103 0 1,103 0 1,103 0 1,103 0 1,103 0 1,103 0 1,103 0 1,103 0 1,103 </td <td>007000 MCH SPECIAL PRJCT UNPLANNED PREGNANCY</td> <td>22,556</td> <td>0</td> <td>22,556</td> <td>0</td> <td>22,556</td>	007000 MCH SPECIAL PRJCT UNPLANNED PREGNANCY	22,556	0	22,556	0	22,556
607000 TEENAGE PREGNANCY PREVENTION REPLICATION 67,517 0 67,517 0 67,517 007000 WIC PROGRAM ADMINISTRATION 841,548 0 841,548 0 841,548 0 841,548 0 841,548 0 841,548 0 841,548 0 841,548 0 841,548 0 841,548 0 1,103 0 1,143 0 1,143 0 1,143 0 1,	007000 MCH SPECIAL PROJECTS DENTAL	38,200	0	38,200	0	38,200
007000 TEENAGE PREGNANCY PREVENTION REPLICATION 67,517 0 67,517 0 67,517 007000 WIC PROGRAM ADMINISTRATION 841,548 0 841,548 0 841,548 015075 INSPECTIONS OF SUMMER FEEDING PROGRAM · DOE 1,103 0 1,103 0 1,103 FEDERAL FUNDS TOTAL 1,307,037 0 1,307,037 0 1,307,037 4. FEES ASSESSED BY STATE OR FEDERAL RULES · STATE	007000 PHP PUBLIC HEALTH PREPAREDNESS BASE ALLOC	132,443	0	132,443	0	132,443
007000 WIC PROGRAM ADMINISTRATION 841,548 0 841,548 0 841,548 016075 INSPECTIONS OF SUMMER FEEDING PROGRAM - DOE 1,103 0 1,103 0 1,103 FEDERAL FUNDS TOTAL 1,307,037 0 1,24,331 0 1,24,331 0 124,331 0 1,24,331 0 1,24,331 0 1,34,688 0 1,34,688 0 1,34,688 0 1,34,688		67,517	0	67,517	0	67,517
016075 INSPECTIONS OF SUMMER FEEDING PROGRAM - DOE 1,103 0 1,103 0 1,103 FEDERAL FUNDS TOTAL 1,307,037 0 1,307,037 0 1,307,037 0 1,307,037 4. FEES ASSESSED BY STATE OR FEDERAL RULES - STATE COLOGO CHD STATEWIDE ENVIRONMENTAL FEES 124,331 0 124,331 0 124,331 0 124,331 0 134,688 0 134,688 0 134,688 0 134,688 0 134,688 0 134,688 0 134,688 0 134,688 0 134,688 0 134,688 0 134,688 0 8,820 0 8,820 0 8,820 0 8,820 0 8,820 0 8,820 0 8,820 0 8,820 0 1,155 0 1,155 0 1,155 0 1,155 0 1,155 0 1,155 0 1,155 0 1,155 0 1,155 0 6,752 0 6,752 0 </td <td>007000 WIC PROGRAM ADMINISTRATION</td> <td>841,548</td> <td>0</td> <td>841,548</td> <td>0</td> <td>841,548</td>	007000 WIC PROGRAM ADMINISTRATION	841,548	0	841,548	0	841,548
### PEDERAL FUNDS TOTAL 1,307,037 1,307,03			0	1,103	0	1,103
001020 CHD STATEWIDE ENVIRONMENTAL FEES 124,331 0 124,331 0 124,331 0 124,331 0 124,331 0 124,331 0 124,331 0 124,331 0 124,331 0 134,688 0 134,688 0 134,688 0 134,688 0 134,688 0 134,688 0 134,688 0 134,688 0 134,688 0 134,688 0 134,688 0 134,688 0 8,820 0 8,820 0 8,820 0 8,820 0 8,820 0 8,820 0 2,443 0 2,443 0 2,443 0 2,443 0 2,443 0 2,443 0 2,443 0 1,155 0 1,155 0 1,155 0 1,155 0 1,155 0 1,155 0 6,752 0 6,752 0 6,752 0 6,752 0 63 0 63 0 63 0 63 0 475 0 475 0 475	FEDERAL FUNDS TOTAL	1,307,037	0	1,307,037	0	1,307,037
001020 CHD STATEWIDE ENVIRONMENTAL FEES 124,331 0 124,331 0 124,331 0 124,331 0 124,331 0 124,331 0 124,331 0 124,331 0 124,331 0 134,688 0 134,688 0 134,688 0 134,688 0 134,688 0 134,688 0 134,688 0 134,688 0 134,688 0 134,688 0 134,688 0 134,688 0 8,820 0 8,820 0 8,820 0 8,820 0 8,820 0 8,820 0 2,443 0 2,443 0 2,443 0 2,443 0 2,443 0 2,443 0 2,443 0 1,155 0 1,155 0 1,155 0 1,155 0 1,155 0 1,155 0 6,752 0 6,752 0 6,752 0 6,752 0 63 0 63 0 63 0 63 0 475 0 475 0 475	4. FEES ASSESSED BY STATE OR FEDERAL RULES - STATE					
001092 CHD STATEWIDE ENVIRONMENTAL FEES 134,688 0 134,688 0 134,688 001206 ON SITE SEWAGE DISPOSAL PERMIT FEES 8,820 0 8,820 0 8,820 0 8,820 0 8,820 0 8,820 0 2,443 0 2,443 0 2,443 0 2,443 0 2,443 0 2,443 0 2,443 0 2,443 0 1,155 0 1,155 0 1,155 0 1,155 0 1,155 0 1,155 0 1,155 0 1,155 0 6,752 0 6,752 0 6,752 0 6,752 0 6,752 0 63 0 63 0 63 0 63 0 63 0 63 0 63 0 475 0 475 0 475 0 475 0 475 0 1,420 0 1,420 0 1,420 0 1,420 0 1,420 0 1,141 0 1,141 0 1,141 0		124.331	0	124.331	0	124.331
001206 ON SITE SEWAGE DISPOSAL PERMIT FEES 8,820 0 8,820 0 8,820 0 8,820 0 8,820 0 8,820 0 2,443 0 1,155 0 1,155 0 1,155 0 1,155 0 1,155 0 0 6,752 0 6,752 0 6,752 0 6,752 0 63 0 63 0 63 0 63 0 63 0 475 0 475 0 475 0 475 0 475 0 1,420 0 1,420 0 1,420 0 1,141 0 1,141 0 1,141				, i		
001206 SANITATION CERTIFICATES (FOOD INSPECTION) 2,443 0 2,443 0 2,443 001206 SEPTIC TANK RESEARCH SURCHARGE 1,155 0 1,155 0 1,155 001206 PUBLIC SWIMMING POOL PERMIT FEES:10% HQ TRANSFER 6,752 0 6,752 0 6,752 001206 DRINKING WATER PROGRAM OPERATIONS 63 0 63 0 63 001206 TANNING FACILITIES 475 0 475 0 475 001206 ONSITE SEWAGE TRAINING CENTER 1,420 0 1,420 0 1,420 001206 MOBILE HOME & RV PARK FEES 1,141 0 1,141 0 1,141				•		
001206 SEPTIC TANK RESEARCH SURCHARGE 1,155 0 1,155 0 1,155 001206 PUBLIC SWIMMING POOL PERMIT FEES·10% HQ TRANSFER 6,752 0 6,752 0 6,752 001206 DRINKING WATER PROGRAM OPERATIONS 68 0 63 0 63 001206 TANNING FACILITIES 475 0 475 0 475 001206 ONSITE SEWAGE TRAINING CENTER 1,420 0 1,420 0 1,420 001206 MOBILE HOME & RV PARK FEES 1,141 0 1,141 0 1,141						,
001206 PUBLIC SWIMMING POOL PERMIT FEES·10% HQ TRANSFER 6,752 0 6,752 0 6,752 001206 DRINKING WATER PROGRAM OPERATIONS 63 0 63 0 63 001206 TANNING FACILITIES 475 0 475 0 475 001206 ONSITE SEWAGE TRAINING CENTER 1,420 0 1,420 0 1,420 001206 MOBILE HOME & RV PARK FEES 1,141 0 1,141 0 1,141 0		·		·		•
001206 DRINKING WATER PROGRAM OPERATIONS 68 0 63 0 63 001206 TANNING FACILITIES 475 0 475 0 475 001206 ONSITE SEWAGE TRAINING CENTER 1,420 0 1,420 0 1,420 001206 MOBILE HOME & RV PARK FEES 1,141 0 1,141 0 1,141		•				
001206 TANNING FACILITIES 475 0 475 0 475 001206 ONSITE SEWAGE TRAINING CENTER 1,420 0				•		
001206 ONSITE SEWAGE TRAINING CENTER 1,420 0 1,420 0 1,420 0 1,420 0 1,420 0 1,420 0 1,420 0 1,420 0 1,420 0 1,420 0 1,420 0 1,420 0 1,420 0 1,420 0 1,141						
001206 MOBILE HOME & RV PARK FEES 1,141 0 1,141 0 1,141						
OUTDO MODELE MONEY OF THE PROPERTY OF THE PROP						
·				'		

OKALOOSA COUNTY HEALTH DEPARTMENT

Part II, Sources of Contributions to County Health Department October 1, 2014 to September 30, 2015

	State CHD Trust Fund	The body of the same of the sa	Total CHD Trust Fund	Other	
		Trust Fund		Contribution	Total
5. OTHER CASH CONTRIBUTIONS · STATE:					
	0	0	0	0	0
090001 DRAW DOWN FROM PUBLIC HEALTH UNIT	35,824	0	35,824	0	35,824
OTHER CASH CONTRIBUTION TOTAL.	0	0	0	0	0
6. MEDICAID - STATE/COUNTY:					
001059 LOW INCOME POOL AHCA PRIMARY CARE	0	496,003	496,003	0	496,003
001059 LOW INCOME POOL ALLOCATION MNGD BY DOH	0	700,000	700,000	0	700,000
001059 LOW INCOME POOL AHCA PRIMARY CARE	0	555,412	555,412	0	555,412
001082 CHD CLINIC FEES	0	5,784	5,784	0	5,784
001083 CHD CLINIC FEES	0	112,134	112,134	0	112,134
001089 CHD CLINIC FEES	0	3,810	3,810	0	3,810
MEDICAID TOTAL	0	1,873,143	1,873,143	0	1,873,143
7. ALLOCABLE REVENUE - STATE:					
018000 CHDTF UNRESTRICTED CASH RESERVE	1,800	0	1,800	0	1,800
038000 CHDTF UNRESTRICTED CASH RESERVE	25	0	25	0	25
ALLOCABLE REVENUE TOTAL	1,825	0	1,825	0	1,825
8. OTHER STATE CONTRIBUTIONS NOT IN CHD TRUST FUND - STATE					
ADAP	0	0	0	542,207	542,207
PHARMACY DRUG PROGRAM	0	0	0	81,814	81,814
STD	0	. 0	0	0	0
WIC PROGRAM	0	0	0	3,349,198	3,349,198
BUREAU OF PUBLIC HEALTH LABORATORIES	0	0	0	48,887	48,887
IMMUNIZATIONS	0	0	0	616,542	616,542
OTHER STATE CONTRIBUTIONS TOTAL	0	0	0	4,638,648	4,638,648
9. DIRECT LOCAL CONTRIBUTIONS · BCC/TAX DISTRICT					
008034 CHD LOCAL REVENUE & EXPENDITURES	0	601,661	601,661	0	601,661
DIRECT COUNTY CONTRIBUTIONS TOTAL	0	601,661	601,661	0	601,661
10, FEES AUTHORIZED BY COUNTY ORDINANCE OR RESOLUTION - CO					
001077 CHD CLINIC FEES	0	111,446	111,446	0	111,446
001094 CHD STATEWIDE ENVIRONMENTAL FEES	0	150,538	150,538	0	150,538
001114 VITAL STATISTICS CERTIFIED RECORDS	0	46,656	46,656	0	46,656
001115 VITAL STATISTICS CERTIFIED RECORDS	0	126,288	126,288	0	126,288
001117 VITAL STATISTICS CERTIFIED RECORDS	. 0	3,888	3,888	0	3,888
FEES AUTHORIZED BY COUNTY TOTAL	0	438,816	438,816	0	438,816
11, OTHER CASH AND LOCAL CONTRIBUTIONS · COUNTY					
001009 CHD CLINIC FEES	0	65	65	0	65
001029 CHD CLINIC FEES	0	758,776	758,776	0	758,776
001090 CHD CLINIC FEES	0	15,216	15,216	. 0	15,216
004010 CHD CLINIC FEES	0	35	35	0	35
005041 CHD LOCAL REVENUE & EXPENDITURES	0	4,900	4,900	0	4,900

OKALOOSA COUNTY HEALTH DEPARTMENT

Part II, Sources of Contributions to County Health Department October 1, 2014 to September 30, 2015

	State CHD Trust Fund	County CHD	Total CHD Trust Fund	Other	
		Trust Fund	(cash)		Total
007010 RYAN WHITE TITLE III - DIRECT TO CHD	0	206,534	206,534	0	206,534
007010 RYAN WHITE TITLE III · DIRECT TO CHD · 2005-2006	0	69,616	69,616	0	69,616
011000 CHD CLINIC FEES	0	5,726	5,726	0	5,726
011001 HEALTHY START DATA MANAGEMENT	0	3,940	3,940	0	3,940
090002 DRAW DOWN FROM PUBLIC HEALTH UNIT	0	172,471	172,471	0	172,471
OTHER CASH AND LOCAL CONTRIBUTIONS TOTAL	0	1,237,279	1,237,279	0	1,237,279
12. ALLOCABLE REVENUE · COUNTY					
018000 CHDTF UNRESTRICTED CASH RESERVE	0	1,800	1,800	0	1,800
038000 CHDTF UNRESTRICTED CASH RESERVE	0	25	25	0 .	25
COUNTY ALLOCABLE REVENUE TOTAL	0	1,825	1,825	0	1,825
13. BUILDINGS · COUNTY					
ANNUAL RENTAL EQUIVALENT VALUE	0	0	0	440,412	440,412
JANITORIAL SERVICES	0	0	0	74,000	74,000
UTILITIES	0	0	0	0	0
BUILDING MAINTENANCE	0	0	0	0	0
GROUNDS MAINTENANCE	0	0	0	0	0
INSURANCE	0	0	0	0	0
OTHER (Specify)	0	0	0	0	0
OTHER (Specify)	0	0	0	0	0
BUILDINGS TOTAL	0	0	0	514,412	514,412
14. OTHER COUNTY CONTRIBUTIONS NOT IN CHID TRUST FUND · COUNTY	(
EQUIPMENT / VEHICLE PURCHASES	0	0	0	0	0
VEHICLE INSURANCE	0	0	0	0	0
VEHICLE MAINTENANCE	0	0	0	0	0
OTHER COUNTY CONTRIBUTION (SPECIFY)	0	0	0	0	0
OTHER COUNTY CONTRIBUTION (SPECIFY)	0	. 0	0	0	0
OTHER COUNTY CONTRIBUTIONS TOTAL	0	0	0	0	0
GRAND TOTAL CHD PROGRAM	3,406,616	4,152,724	7,559,340	5,153,060	12,712,400

attachment ii

OKALOOSA COUNTY HEALTH DEPARTMENT

Part III, Planned Staffing, Clients, Services and Expenditures By Program Service Area Within Each Level of Service
Outober 1, 2014 to September 30, 2015

And the state of t				Qu	arterly Expe	nditure Plai		ing (Carly) Pagara	uwijiya Farisiya	
	FTE's	Clients S		lst	2nd	3rd	4th			Grand
	(0.00)	Units	Vieits		(Whole doll	ars only)	ias escenti	State	County	Total
A. COMMUNICABLE DISEASE CONTROL:										
IMMUNIZATION (101)	3.22	4,200	5,034	52,085	44,632	52,085	52,064	60,074	140,792	200,866
SEXUALLY TRANS. DIS. (102)	8.50	1,854	3,011	129,518	110,987	129,518	129,469	282,053	217,439	499,492
HIV/AIDS PREVENTION (03A1)	0.55	123	136	7,384	6,327	7,384	7,381	28,476	0	28,476
HIV/AIDS SURVEILLANCE (03A2)	0.00	0	0	0	0	0	0	0	0	0
HIV/AIDS PATIENT CARE (03A3)	6,38	242	3,240	134,176	114,979	134,176	134,124	199,776	317,679	517,455
ADAP (03A4)	0.43	97	547	5,434	4,657	5,434	5,433	20,958	0	20,958
TUBERCULOSIS (104)	0.55	18	140	13,552	11,613	13,552	13,545	40,033	12,229	52,262
COMM. DIS. SURV. (106)	3.26	0	798	43,546	37,315	43,546	43,528	93,419	74,516	167,935
HEPATITIS (109)	0.00	0	0	0	0	0	0	0	0	0
PREPAREDNESS AND RESPONSE (116)	4.79	0	101	86,896	74,034	86,896	86,362	199,211	183,977	333,188
REFUGEE HEALTH (118)	0.00	0	0	0	0	0	0	0	0	0
VITAL RECORDS (180)	2.64	8,483	18,384	83,080	28,847	33,080	33,066	0	127,573	127,573
COMMUNICABLE DISEASE SUBTOTAL	30.32	15,017	31,341	505,171	432,891	505,171	504,972	924,000	1,024,205	1,948,205
B. PRIMARY CARE:										
CHRONIC DISEASE PREVENTION PRO (210)	0.49	195	34	7,594	6,508	7,594	7,592	29,288	0	29,288
WIC (21W1)	18.74	6,571	Б1,456	269,987	231,358	269,987	269,883	1,041,215	0	1,041,215
TOBACCO USE INTERVENTION (212)	2.49	0	366	49,245	42,199	49,245	49,227	189,916	0	189,916
WIC BREASTFEEDING PEER COUNSELING (21W2)	2.81	0	4,716	10,768	9,228	10,768	10,765	41,529	0	41,529
FAMILY PLANNING (223)	13.09	3,794	7,478	203,336	174,243	203,336	203,258	154,722	629,451	784,173
IMPROVED PREGNANCY OUTCOME (225)	0.00	0	0	0	0	0	0	0	0	0
HEALTHY START PRENATAL (227)	0.30	40	108	1,749	1,499	1,749	1,747	0	6,744	6,744
COMPREHENSIVE CHILD HEALTH (229)	0.41	352	438	6,905	5,917	6,905	6,901	0	26,628	26,628
HEALTHY START CHILD (231)	0.00	0	0	0	0	0	0	0	0	0
SCHOOL HEALTH (234)	5.04	0	216,941	80,251	68,769	80,251	80,219	309,490	0	309,490
COMPREHENSIVE ADULT HEALTH (237)	17.04	1,970	5,884	340,073	291,416	340,073	339,942	0	1,311,504	1,311,504
COMMUNITY HEALTH DEVELOPMENT (238)	3.15	0	1,147	73,936	63,358	78,936	73,908	135,896	149,242	285,138
DENTAL HEALTH (240)	9.37	2,400	5,704	217,006	185,958	217,006	216,923	157,034	679,859	836,893
PRIMARY CARE SUBTOTAL	72.93	15,322	294,272	1,260,850	1,080,453	1,260,860	1,260,365	2,059,090	2,803,428	4,862,518
C. ENVIRONMENTAL HEALTH:		-	·				, . ,	,,	-,,	-,,
Water and Onsite Sewage Programs										
COSTAL BEACH MONITORING (347)	0.28	531	565	6,773	5,804	6,773	6,772	26,122	0	26,122
LIMITED USE PUBLIC WATER SYSTEMS (357)	0.11	2	18	1,762	1,510	1,762	1,762	567	6,229	6,796
PUBLIC WATER SYSTEM (358)	0.00	0	0	0	0	0	0	0	0	0
PRIVATE WATER SYSTEM (359)	0.00	0	. 0	0	0	0	0	0	0	0
ONSITE SEWAGE TREATMENT & DISPOSAL (361)	3.59	672	1,684	60,616	51,943	60,616	60,593	184,378	49,390	233,768
Group Total	3.98	1,205	2,267	69,151	59,257	69,151	69,127	211,067	55,619	266,686
Facility Programs	04.0	-1800	m)#V1	55,151	01/201	00,101	00,127	211,007	00,018	200,000
	0.00	n	٨	0	0	a.	•	^		
TATTOO FACILITY SERVICES (344)	0.00	0	0	0	0	0	0	0	0	0

ATTACHMENT II OBALOOSA COUNTY HEALTH DEPARTMENT

Part III, Planned Staffing. Clients, Services and Expenditures By Program Service Area Within Each Level of Service
October 1, 2014 to September 30, 2015

	liture Plan

	FTE's	Clients S	rvices/	Qua 1st	arterly Expe 2nd	nditure Plar 3rd	u 4th			Ğrand
	(0.00)	Unita	Visits		(Whole doll	edeal kedikibil		State	County	Total
FOOD HYGIENE (348)	1.45	122	526	24,153	20,697	24,153	24,143	73,054	20,092	93,146
BODY PIERCING FACILITIES SERVICES (849)	0.00	0	0	0	0	0	0	0	0	0
GROUP CARE FACILITY (861)	0,29	105	171	4,600	3,942	4,600	4,597	0	17,739	17,739
MIGRANT LABOR CAMP (352)	0.00	0	0	0	0	0	0	0	. 0	0
HOUSING & PUB, BLDG, (353)	0.00	0	0	0	0	0	0	0	0	0
MOBILE HOME AND PARK (354)	0.39	108	298	6,347	5,439	6,347	6,344	12,543	11,934	24,477
POOLS/BATHING PLACES (360)	2.50	404	1,316	38,191	32,727	38,191	38,177	76,068	71,218	147,286
BIOMEDICAL WASTE SERVICES (364)	0.00	0	0	0	0	0	0	0	0	0
TANNING FACILITY SERVICES (369)	0.06	14	39	1,049	899	1,049	1,049	2,609	1,437	4,046
Group Total	4.69	753	2,344	74,340	63,704	74,340	74,310	164,274	122,420	286,694
Groundwater Contamination										
STORAGE TANK COMPLIANCE SERVICES (355)	0.00	0	0	0	0	0	0	0	0	0
SUPER ACT SERVICES (356)	0.13	29	39	2,377	2,037	2,377	2,377	4,500	4,668	9,168
Group Total	0.18	29	39	2,377	2,037	2,377	2,377	4,500	4,668	9,168
Community Hygiene										-
COMMUNITY ENVIR, HEALTH (345)	0,00	0	0	162	139	162	163	0	626	626
INJURY PREVENTION (346)	0.00	0	0	1,297	1,111	1,297	1,295	5,000	0	5,000
LEAD MONITORING SERVICES (350)	0.00	0	0	0	0	0	0	0	0	0
PUBLIC SEWAGE (362)	0.00	0	0	0	0	0	0	0	0	0
SOLID WASTE DISPOSAL SERVICE (368)	0.00	0	0	0	0	0	0	0	0	0
SANITARY NUISANCE (365)	0.83	69	178	5,531	4,740	5,531	5,529	0	21,331	21,331
RABIES SURVEILLANCE (366)	1.97	520	1,306	31,227	26,759	31,227	31,214	0	120,427	120,427
ARBORVIRUS SURVEIL. (367)	0.00	0	0	0	0	0	0	0	0	0
RODENT/ARTHROPOD CONTROL (868)	0.00	0	0	0	0	0	0	0	0	0
WATER POLLUTION (970)	0.00	0	0	0	0	0	0	0	0	0
INDOOR AIR (371)	0.00	0	0	0	0	0	0	0	0	0
RADIOLOGICAL HEALTH (372)	0.00	0	0	0	0	0	0	0	0	0
TOXIC SUBSTANCES (373)	0.00	0	0	0	0	0	0	0	0	0
Group Total	2.30	589	1,484	38,217	32,749	38,217	38,201	5,000	142,384	147,384
ENVIRONMENTAL HEALTH SUBTOTAL	11.10	2,576	6,134	184,085	157,747	184,085	184,015	384,841	325,091	709,932
D. NON-OPERATIONAL COSTS:										
SPECIAL CONTRACTS (599)	0.00	0	0	0	0	0	0	0	0	0
ENVIRONMENTAL HEALTH SURCHARGE (899)	0.00	0	0	5,774	4,948	5,774	5,773	22,269	0	22,269
MEDICAID BUYBACK (611)	0.00	0	0	4,257	3,648	4,257	4,254	16,416	0	16,416
NON-OPERATIONAL COSTS SUBTOTAL	0.00	0	0	10,031	8,596	10,031	10,027	38,685	0	38,685
TOTAL CONTRACT	114,35	32,915	331,747	1,960,137	1,679,687	1,960,137	1,959,379	3,406,616	4,152,724	7,559,340

OKALOOSA COUNTY HEALTH DEPARTMENT

CIVIL RIGHTS CERTIFICATE

The applicant provides this assurance in consideration of and for the purpose of obtaining federal grants, loans, contracts (except contracts of insurance or guaranty), property, discounts, or other federal financial assistance to programs or activities receiving or benefiting from federal financial assistance. The provider agrees to complete the Civil Rights Compliance Questionnaire, DH Forms 946 A and B (or the subsequent replacement if adopted during the contract period), if so requested by the department.

The applicant assures that it will comply with:

- 1. Title VI of the Civil Rights Act of 1964, as amended, 42 U.S.C., 2000 Et seq., which prohibits discrimination on the basis of race, color or national origin in programs and activities receiving or benefiting from federal financial assistance.
- 2. Section 504 of the Rehabilitation Act of 1973, as amended, 29 U.S.C. 794, which prohibits discrimination on the basis of handicap in programs and activities receiving or benefiting from federal financial assistance.
- 3. Title IX of the Education Amendments of 1972, as amended, 20 U.S.C. 1681 et seq., which prohibits discrimination on the basis of sex in education programs and activities receiving or benefiting from federal financial assistance.
- 4. The Age Discrimination Act of 1975, as amended, 42 U.S.C. 6101 et seq., which prohibits discrimination on the basis of age in programs or activities receiving or benefiting from federal financial assistance.
- 5. The Omnibus Budget Reconciliation Act of 1981, P.L. 97-35, which prohibits discrimination on the basis of sex and religion in programs and activities receiving or benefiting from federal financial assistance.
- 6. All regulations, guidelines and standards lawfully adopted under the above statutes. The applicant agrees that compliance with this assurance constitutes a condition of continued receipt of or benefit from federal financial assistance, and that it is binding upon the applicant, its successors, transferees, and assignees for the period during which such assistance is provided. The applicant further assures that all contracts, subcontractors, subgrantees or others with whom it arranges to provide services or benefits to participants or employees in connection with any of its programs and activities are not discriminating against those participants or employees in violation of the above statutes, regulations, guidelines, and standards. In the event of failure to comply, the applicant understands that the grantor may, at its discretion, seek a court order requiring compliance with the terms of this assurance or seek other appropriate judicial or administrative relief, to include assistance being terminated and further assistance being denied.

OKALOOSA COUNTY HEALTH DEPARTMENT

FACILITIES UTILIZED BY THE COUNTY HEALTH DEPARTMENT

Facility Description	<u>Location</u>	Owned By
Okaloosa CHD	221 Hospital Dr NE Fort Walton Beach, FL 32548	Okaloosa County
	810 E. James Lee Blvd Crestview, FL 32536	Okaloosa County

CONTRACT & LEASE INTERNAL COORDINATION SHEET

Contract/Lease Number: <u>C97-0025-AD</u>	Tracking Number: 1103 - 14
Contractor/Lessee Name: FL Doit	Grant Funded: YES NO
Purpose Armual Contract	
Date/Term: 9/30/15	1. GREATER THAN \$50,000
Amount: \$\\\\ 661,661	2. GREATER THAN \$25,000
Department: HT	3. \$25,000 OR LESS
Dept. Monitor Name: Chapman	
Document has been reviewed and includes any attachments or exhibits.	
Purchasing Review	
Procurement requirements are met:	·
	Date: 9-8-14
Purchasing Director or Designee Joanne Kublik	Date: 9-8-7/
Fulchasing Director of Designee Southe Rubik	
Risk Management Regiev	N
Indemnification	2~
Approved as written: Indemnity Catho	- ?
1 1 1 1 1	Date: 4-8-14
Munto 1 ZK Cm	Date: C O I I
Risk Manager or designee	
Risk Manager or designee Kurstal Kins	Date: C O I
They have Airs	a.
Risk Manager or designee Kuystal King County Attorney Review	a.
They have Airs	a.
Approved as written:	9 10 111
Approved as written:	a.
Approved as written:	9 10 111
Approved as written:	Date: 1-10-14
Approved as written: County Attorney Review County Attorney Gregory T. Stewart	Date: 1-10-14
Approved as written: County Attorney Review Gregory T. Stewart Following Okaloosa County ap	Date: 1-10-14

CONTRACT #C97-0025-HD FLORIDA DEPT OF HEALTH OPERATING AGREEMENT (FUNDING) EXPIRES: 09/30/2015

CONTRACT BETWEEN OKALOOSA COUNTY BOARD OF COUNTY COMMISSIONERS AND

STATE OF FLORIDA DEPARTMENT OF HEALTH FOR OPERATION OF THE OKALOOSA COUNTY HEALTH DEPARTMENT CONTRACT YEAR 2014-2015

This agreement ("Agreement") is made and entered into between the State of Florida, Department of Health ("State") and the Okaloosa County Board of County Commissioners ("County"), through their undersigned authorities, effective October 1, 2014.

RECITALS

- A. Pursuant to Chapter 154, Florida Statutes, the intent of the legislature is to "promote, protect, maintain, and improve the health and safety of all citizens and visitors of this state through a system of coordinated county health department services."
- B. County Health Departments were created throughout Florida to satisfy this legislative intent through "promotion of the public's health, the control and eradication of preventable diseases, and the provision of primary health care for special populations."
- C. Okaloosa County Health Department ("CHD") is one of the County Health Departments created throughout Florida.
- D. It is necessary for the parties hereto to enter into this Agreement in order to ensure coordination between the State and the County in the operation of the CHD.

NOW THEREFORE, in consideration of the mutual promises set forth herein, the sufficiency of which are hereby acknowledged, the parties hereto agree as follows:

- 1. <u>RECITALS</u>. The parties mutually agree that the forgoing recitals are true and correct and incorporated herein by reference.
- 2. <u>TERM</u>. The parties mutually agree that this Agreement shall be effective from October 1, 2014, through September 30, 2015, or until a written agreement replacing this Agreement is entered into between the parties, whichever is later, unless this Agreement is otherwise terminated pursuant to the termination provisions set forth in paragraph 8, below.
- 3. <u>SERVICES MAINTAINED BY THE CHD</u>. The parties mutually agree that the CHD shall provide those services as set forth on Part III of Attachment II hereof, in order to maintain the following three levels of service pursuant to Section 154.01(2), Florida Statutes, as defined below:
- a. "Environmental health services" are those services which are organized and operated to protect the health of the general public by monitoring and regulating activities in the environment which may contribute to the occurrence or transmission of disease.

County Health Department Trust Fund that is attributed to the CHD shall be carried forward to the next contract period.

- c. Either party may establish service fees as allowed by law to fund activities of the CHD. Where applicable, such fees shall be automatically adjusted to at least the Medicaid fee schedule.
- d. Either party may increase or decrease funding of this Agreement during the term hereof by notifying the other party in writing of the amount and purpose for the change in funding. If the State initiates the increase/decrease, the CHD will revise the Attachment II and send a copy of the revised pages to the County and the Department of Health, Office of Budget and Revenue Management. If the County initiates the increase/decrease, the County shall notify the CHD. The CHD will then revise the Attachment II and send a copy of the revised pages to the Department of Health, Office of Budget and Revenue Management.
 - e. The name and address of the official payee to who payments shall be made is:

County Health Department Trust Fund Okaloosa County 221 Hospital Dr NE Fort Walton Beach, FL 32548

- 5. <u>CHD DIRECTOR/ADMINISTRATOR</u>. Both parties agree the director/administrator of the CHD shall be a State employee or under contract with the State and will be under the day-to-day direction of the Deputy Secretary for Statewide Services. The director/administrator shall be selected by the State with the concurrence of the County. The director/administrator of the CHD shall ensure that non-categorical sources of funding are used to fulfill public health priorities in the community and the Long Range Program Plan. A report detailing the status of public health as measured by outcome measures and similar indicators will be sent by the CHD director/administrator to the parties no later than October 1 of each year (This is the standard quality assurance "County Health Profile" report located on the Division of Public Health Statistics and Performance Management Intranet site).
- 6. <u>ADMINISTRATIVE POLICIES AND PROCEDURES</u>. The parties hereto agree that the following standards should apply in the operation of the CHD:
- a. The CHD and its personnel shall follow all State policies and procedures, except to the extent permitted for the use of county purchasing procedures as set forth in subparagraph b., below. All CHD employees shall be State or State-contract personnel subject to State personnel rules and procedures. Employees will report time in the Health Management System compatible format by program component as specified by the State.
- b. The CHD shall comply with all applicable provisions of federal and state laws and regulations relating to its operation with the exception that the use of county purchasing procedures shall be allowed when it will result in a better price or service and no statewide Department of Health purchasing contract has been implemented for those goods or services. In such cases, the CHD director/administrator must sign a justification therefore,

remain in the trust fund until accounted for in a manner which clearly illustrates the amount which has been credited to each participating governmental entity. The planned use of surplus funds shall be reflected in Attachment II, Part I of this contract, with special capital projects explained in Attachment V.

- f. There shall be no transfer of funds between the three levels of services without a contract amendment unless the CHD director/administrator determines that an emergency exists wherein a time delay would endanger the public's health and the Deputy Secretary for Statewide Services has approved the transfer. The Deputy Secretary for Statewide Services shall forward written evidence of this approval to the CHD within 30 days after an emergency transfer.
- g. The CHD may execute subcontracts for services necessary to enable the CHD to carry out the programs specified in this Agreement. Any such subcontract shall include all aforementioned audit and record keeping requirements.
- h. At the request of either party, an audit may be conducted by an independent CPA on the financial records of the CHD and the results made available to the parties within 180 days after the close of the CHD fiscal year. This audit will follow requirements contained in OMB Circular A-133 and may be in conjunction with audits performed by county government. If audit exceptions are found, then the director/administrator of the CHD will prepare a corrective action plan and a copy of that plan and monthly status reports will be furnished to the contract managers for the parties.
- i. The CHD shall not use or disclose any information concerning a recipient of services except as allowed by federal or state law or policy.
- j. The CHD shall retain all client records, financial records, supporting documents, statistical records, and any other documents (including electronic storage media) pertinent to this Agreement for a period of five (5) years after termination of this Agreement. If an audit has been initiated and audit findings have not been resolved at the end of five (5) years, the records shall be retained until resolution of the audit findings.
- k. The CHD shall maintain confidentiality of all data, files, and records that are confidential under the law or are otherwise exempted from disclosure as a public record under Florida law. The CHD shall implement procedures to ensure the protection and confidentiality of all such records and shall comply with sections 384.29, 381.004, 392.65 and 456.057, Florida Statutes, and all other state and federal laws regarding confidentiality. All confidentiality procedures implemented by the CHD shall be consistent with the Department of Health Information Security Policies, Protocols, and Procedures. The CHD shall further adhere to any amendments to the State's security requirements and shall comply with any applicable professional standards of practice with respect to client confidentiality.
- I. The CHD shall abide by all State policies and procedures, which by this reference are incorporated herein as standards to be followed by the CHD, except as otherwise permitted for some purchases using county procedures pursuant to paragraph 6.b. hereof.

- p. The dates for the submission of quarterly reports to the county shall be as follows unless the generation and distribution of reports is delayed due to circumstances beyond the CHD's control:
 - i. March 1, 2015 for the report period October 1, 2014 through December 31, 2014;
 - *ii.* June 1, 2015 for the report period October 1, 2014 through March 31, 2015;
 - iii. September 1, 2015 for the report period October 1, 2014 through June 30, 2015; and
 - iv. December 1, 2015 for the report period October 1, 2014 through September 30, 2015.

7. FACILITIES AND EQUIPMENT. The parties mutually agree that:

- a. CHD facilities shall be provided as specified in Attachment IV to this contract and the county shall own the facilities used by the CHD unless otherwise provided in Attachment IV.
- b. The county shall ensure adequate fire and casualty insurance coverage for County-owned CHD offices and buildings and for all furnishings and equipment in CHD offices through either a self-insurance program or insurance purchased by the County.
- c. All vehicles will be transferred to the ownership of the County and registered as county vehicles. The county shall ensure insurance coverage for these vehicles is available through either a self-insurance program or insurance purchased by the County. All vehicles will be used solely for CHD operations. Vehicles purchased through the County Health Department Trust Fund shall be sold at fair market value when they are no longer needed by the CHD and the proceeds returned to the County Health Department Trust Fund.

8. TERMINATION.

- a. <u>Termination at Will</u>. This Agreement may be terminated by either party without cause upon no less than one-hundred eighty (180) calendar days notice in writing to the other party unless a lesser time is mutually agreed upon in writing by both parties. Said notice shall be delivered by certified mail, return receipt requested, or in person to the other party's contract manager with proof of delivery.
- b. <u>Termination Because of Lack of Funds</u>. In the event funds to finance this Agreement become unavailable, either party may terminate this Agreement upon no less than twenty-four (24) hours notice. Said notice shall be delivered by certified mail, return receipt requested, or in person to the other party's contract manager with proof of delivery.
- c. <u>Termination for Breach</u>. This Agreement may be terminated by one party, upon no less than thirty (30) days notice, because of the other party's failure to perform an

STATE OF FLORIDA

BOARD OF COUNTY COMMISSIONERS

In WITNESS THEREOF, the parties hereto have caused this 19 page agreement to be executed by their undersigned officials as duly authorized effective the 1st day of October, 2014.

FOR OKALOOSA COUNTY	DEPARTMENT OF HEALTH				
SIGNED BY: Shark H. Wally	SIGNED BY:				
NAME: Charles K. Windes, Jr.	NAME: John H. Armstrong, MD, FACS				
TITLE: Chairman	TITLE: Surgeon General/Secretary of Health				
DATE: 9/19/14	DATE:				
ATTESTED TO:					
SIGNED BY: Say 1. Staffer	SIGNED BY: <u>Varano</u> . Que us				
NAME: Gary Stanford	NAME: Karen A. Chapman, MD, MPH				
TITLE: Finance Director	TITLE: CHD Director				
DATE: 9-24-14	DATE: OILY IL				

ATTACHMENT I (Continued)

levels as documented in Florida. SHOTS and supported by CHD Guidebook policies and technical assistance guidance.

7. Environmental Health

Requirements as specified in Environmental Health Programs Manual 150-4* and DHP 50-21*

8. HIV/AIDS Program

Requirements as specified in F.S. 384.25 and F.A.C. 64D-3.030 and 64D-3.031. Case reporting should be on Adult HIV/AIDS Confidential Case Report CDC Form DH2139 and Pediatric HIV/AIDS Confidential Case Report CDC Form DH2140.

Requirements as specified in F.A.C. 64D-2 and 64D-3, F.S. 381 and F.S. 384. Socio-demographic and risk data on persons tested for HIV in CHD clinics should be reported on Lab Request DH Form 1628 in accordance with the Forms Instruction Guide. Requirements for the HIV/AIDS Patient Care programs are found in the Patient Care Contract Administrative Guidelines.

9. School Health Services

Requirements as specified in the Florida School Health Administrative Guidelines (May 2012). Requirements as specified in F.S. 381.0056, F.S. 381.0057, F.S. 402.3026 and F.A.C. 64F-6.

Tuberculosis

Tuberculosis Program Requirements as specified in F.A.C. 64D-3 and F.S. 392.

11. General Communicable Disease Control

Carry out surveillance for reportable communicable and other acute diseases, detect outbreaks, respond to individual cases of reportable diseases, investigate outbreaks, and carry out communication and quality assurance functions, as specified in F.A.C. 64D-3, F.S. 381, F.S. 384 and the CHD Epidemiology Guide to Surveillance and Investigations.

12. Refugee Health Program

Programmatic and financial requirements as specified by the program office.

^{*}or the subsequent replacement if adopted during the contract period.

SEP/24/2014

Part II, Sources of Contributions to County Health Department.
October 1, 2014 to September 30, 2015

Section (Sec		State CHD	County	Total CHD	oreinen kara Politik	
		Trust Fund (cash)	CHD —— Trust Fund	Trust Fund (cash)	Other Contribution	Total
1. GENE	RAL REVENUE · STATE	9	in in the community of	CONTROL CONTROL CONTROL		en ate the blad
015040	AIDS PATIENT CARE	100,000	. 0	100,000	0	100,000
015040	AIDS PREVENTION & SURVEILLANCE - GENERAL REVENUE	20,920	0	20,920	0	20,920
015040	$\mathtt{CHD} \cdot \mathtt{TB}$ $\mathtt{COMMUNITY}$ $\mathtt{PROGRAM}$	40,033	0	40,033	0	40,033
015040	DENTAL SPECIAL INITIATIVE PROJECTS	7,075	0	7,075	0	7,075
015040	FAMILY PLANNING GENERAL REVENUE	47,880	0	47,880	0	47,880
015040	SCHOOL HEALTH SERVICES · GENERAL REVENUE	177,240	0	177,240	0	177,240
015050	CHD GENERAL REVENUE NON-CATEGORICAL	1,228,822	0	1,228,822	0	1,228,822
GENERA	AL REVENUE TOTAL	1,621,970	0	1,621,970	0	1,621,970
2. NON (JENERAL REVENUE · STATE					
015010	STATE UNDERGROUND PETROLEUM RESPONSE ACT	4,500	0	4,500	0	4,500
015010	TOBACCO STATE AND COMMUNITY INTERVENTIONS	154,172	0	154,172	0	154,172
NON GE	NERAL REVENUE TOTAL	168,672	0	158,672	0	158,672
3, FEDE	RAL FUNDS · STATE					
007000	AIDS DRUG ASSISTANCE PROGRAM ADMIN	16,477	0	16,477	0	16,477
007000	BIOTERRORISM HOSPITAL PREPAREDNESS	26,899	. 0	26,899	0	26,899
007000	WIC BREASTFEEDING PEER COUNSELING PROG	9,117	0	9,117	0	9,117
007000	COASTAL BEACH WATER QUALITY MONITORING	13,267	0	13,267	0	13,267
007000	COMPREHENSIVE COMMUNITY CARDIO - PHBG	20,724	0	20,724	0	20,724
007000	FAMILY PLANNING TITLE X · GRANT	84,286	0	84,286	0	84,286
007000	IMMUNIZATION ACTION PLAN	27,900	0	27,900	0	27,900
007000	INJURY SURVEILLANCE & PREVENTION GRANT	5,000	0	5,000	0	5,000
007000	MCH SPECIAL PRICT UNPLANNED PREGNANCY	22,556	0	22,556	0	22,556
007000	MCH SPECIAL PROJECTS DENTAL	38,200	0	38,200	0	38,200
007000	PHP PUBLIC HEALTH PREPAREDNESS BASE ALLOC	132,443	0	132,443	0	132,443
007000	TEENAGE PREGNANCY PREVENTION REPLICATION	67,517	0	67,517	0	67,517
007000	WIC PROGRAM ADMINISTRATION	841,548	0	841,548	o	841,548
015075	INSPECTIONS OF SUMMER FEEDING PROGRAM · DOE	1,103	0	1,103	0	1,103
FEDERA	I. FUNDS TOTAL	1,307,037	0	1,307,037	0	1,307,037
4. FEES	ASSESSED BY STATE OR FEDERAL RULES · STATE					
001020	CHD STATEWIDE ENVIRONMENTAL FEES	124,331	0	124,331	0	124,331
001092	CHD STATEWIDE ENVIRONMENTAL FEES	134,688	0	134,688	0	134,688
001206	ON SITE SEWAGE DISPOSAL PERMIT FEES	8,820	0	8,820	. 0	8,820
001206	SANITATION CERTIFICATES (FOOD INSPECTION)	2,443	0	2,443	0	2,443
001206	SEPTIC TANK RESEARCH SURCHARGE	1,155	0	1,155	0	1,155
001206	PUBLIC SWIMMING POOL PERMIT FEES:10% HQ TRANSFER	6,752	0	6,752	0	6,752
001206	DRINKING WATER PROGRAM OPERATIONS	. 63	0	63	0	63
001206	TANNING FACILITIES	475	0	475	0	475
001206	ONSITE SEWAGE TRAINING CENTER	1,420	0	1,420	0	1,420
001206	MOBILE HOME & RV PARK FEES	1,141	0	1,141	0	1,141
FEES AS	SESSED BY STATE OR FEDERAL RULES TOTAL	281,288	0	281,288	0	281,288

CERTIFIED TRUE AND CORRECT COPY

OKALOOSA COUNTY HEALTH DEPARTMENT

Part II; Sources of Contributions to County Health Department

October 1, 2014 to September 30, 2015

	State CHD Trust Fund (cash)	County CHD Trust Fund	-Total CHD Trust Fund (cash)	Other Contribution	Total
007010 RYAN WHITE TITLE III · DIRECT TO CHD	o casio	206,534	206,534	Ognerionou 0	206,534
007010 RYAN WHITE TITLE III - DIRECT TO CHD - 2006-2006	0	69,616	69,616	0	69,616
011000 CHD CLINIC FEES	0	5,726	5,726	0	5,726
011001 HEALTHY START DATA MANAGEMENT	0	3,940	3,940	0	3,940
090002 DRAW DOWN FROM PUBLIC HEALTH UNIT	0	172,471	172,471	0	172,471
OTHER CASH AND LOCAL CONTRIBUTIONS TOTAL	0	1,237,279	1,237,279	0	1,237,279
12. ALLOCABLE REVENUE - COUNTY					
018000 CHDTF UNRESTRICTED CASH RESERVE	0	1,800	1,800	0	1,800
038000 CHDTF UNRESTRICTED CASH RESERVE	0	25	25	0	25
COUNTY ALLOCABLE REVENUE TOTAL	0	1,825	1,825	0	1,825
13. BUILDINGS · COUNTY					
ANNUAL RENTAL EQUIVALENT VALUE	0	0	0	440,412	440,412
JANITORIAL SERVICES	0	0	0	74,000	74,000
UTILITIES	0	0	0	0	0
BUILDING MAINTENANCE	0	0	0	0	0
GROUNDS MAINTENANCE	0	0	0	0	0
INSURANCE	0	0	0	0	0
OTHER (Specify)	0	. 0	0	0	0
OTHER (Specify)	0	0	0	0	0
BUILDINGS TOTAL	0	0	0	514,412	514,412
14. OTHER COUNTY CONTRIBUTIONS NOT IN CHD TRUST FUND - COUNT	Y				
EQUIPMENT / VEHICLE PURCHASES	0	0	0	0	0
VEHICLE INSURANCE	0	0	0	0	0
VEHICLE MAINTENANCE	0	0	0	0	0
OTHER COUNTY CONTRIBUTION (SPECIFY)	0	0	0	0	0
OTHER COUNTY CONTRIBUTION (SPECIFY)	0	0	0	0	0
OTHER COUNTY CONTRIBUTIONS TOTAL	0	0	0	0	0
GRAND TOTAL CHD PROGRAM	3,406,616	4,152,724	7,559,340	5,153,060	12,712,400

CERTIFIED TRUE AND CORRECT COPY LINDEPARTMENT

Part III, Planned Staffing. Clients, Services and Expenditures By Program Service Area Within Each Level of Service October 1, 2014 to September 30, 2015

		45 Viscosia. Albania ira	ise al-Erick Partices F	Que	rterly Expe	nditure Plan				STEPPARENTAL PLANTAL COMPANY
	FTE'e	Clients Se	rvices/	1st	2nd	9rd	4th			Grand
	(0.00)	Units	Visits		(Whole doll	ars only)		State	County	- Total
FOOD HYGIENE (348)	1.45	122	526	24,153	20,697	24,153	24,143	78,054	20,092	93,146
BODY PIERCING FACILITIES SERVICES (849)	0.00	0	0	0	0	0	0	0	0	0
GROUP CARE FACILITY (351)	0.29	105	171	4,600	3,942	4,600	4,597	0	17,739	17,739
MIGRANT LABOR CAMP (352)	0.00	0	0	0	0	0	0	0	0	0
HOUSING & PUB, BLDG, (353)	0.00	0	0	0	0	0	0	0	0	0
MOBILE HOME AND PARK (354)	0.39	108	298	6,347	5,439	6,847	6,344	12,543	11,934	24,477
POOLS/BATHING PLACES (860)	2.50	404	1,316	38,191	32,727	38,191	38,177	76,068	71,218	147,286
BIOMEDICAL WASTE SERVICES (364)	0.00	0	0	0	0	0	0	0	0	0
TANNING FACILITY SERVICES (869)	0.06	14	33	1,049	899	1,049	1,049	2,609	1,437	4,046
Group Total	4.69	753	2,844	74,340	63,704	74,340	74,310	164,274	122,420	286,694
Groundwater Contamination										
STORAGE TANK COMPLIANCE SERVICES (355)	0.00	0	0	0	0	0	0	0	0	0
SUPER ACT SERVICES (356)	0.13	29	39	2,377	2,037	2,377	2,377	4,500	4,668	9,168
Group Total	0.13	29	39	2,377	2,037	2,377	2,377	4,500	4, 6 68	9,168
Community Hygiene										
COMMUNITY ENVIR. HEALTH (345)	0.00	0	0	162	139	162	163	0	626	626
INJURY PREVENTION (346)	0.00	0	0	1,297	1,111	1,297	1,295	5,000	0	5,000
LEAD MONITORING SERVICES (350)	0.00	0	0	0	- 0	0	0	0	0	0
PUBLIC SEWAGE (862)	0.00	0	0	0	0	0	0	0	0	0
SOLID WASTE DISPOSAL SERVICE (363)	0.00	0	0	0	0	0	0	0	0	0
SANITARY NUISANCE (365)	0.33	69	178	5,531	4,740	5,531	5,529	0	21,331	21,331
RABIES SURVEILLANCE (366)	1.97	520	1,806	31,227	26,759	31,227	31,214	0	120,427	120,427
ARBORVIRUS SURVEIL. (367)	0.00	0	0	0	0	0	0	0	0	. 0
RODENT/ARTHROPOD CONTROL (368)	0.00	0	0	0	0	0	0	0	0	0
WATER POLLUTION (870)	0.00	0	0	0	0	0	0	0	0	0
INDOOR AIR (371)	0.00	0	0	0	0	0	0	0	0	0
RADIOLOGICAL HEALTH (872)	00,0	0	0	0	0	0	0	0	0	0
TOXIC SUBSTANCES (373)	0.00	0	0	0	0	0	0	0	0	0
Group Total	2,80	589	1,484	38,217	32,749	38,217	38,201	5,000	142,384	147,384
ENVIRONMENTAL HEALTH SUBTOTAL	11.10	2,576	6,134	184,085	157,747	184,085	184,015	384,841	325,091	709,932
D. NON-OPERATIONAL COSTS:										
SPECIAL CONTRACTS (599)	0.00	0	0	0	0	0	0	0	0	0
ENVIRONMENTAL HEALTH SURCHARGE (399)	0.00	0	0	5,774	4,948	5,774	5,773	22,269	0	22,269
MEDICAID BUYBACK (611)	0.00	0	0	4,257	3,648	4,257	4,254	16,416	0	16,416
NON-OPERATIONAL COSTS SUBTOTAL	0.00	0	0	10,031	8,596	10,031	10,027	38,686	0	38,685
TOTAL CONTRACT	114,36	32,915	331,747	1,960,137	1,679,687	1,960,137	1,959,379	3,406,616	4,152,724	7,559,340

OKALOOSA COUNTY HEALTH DEPARTMENT

FACILITIES UTILIZED BY THE COUNTY HEALTH DEPARTMENT

Facility <u>Description</u>

Location

Owned By

Okaloosa CHD

221 Hospital Dr NE

Okaloosa County

Fort Walton Beach, FL 32548

810 E. James Lee Blvd Crestview, FL 32536 Okaloosa County

EXHIBIT B

CONTRACT, LEASE, AGREEMENT CONTROL FORM

10/16/2013

Contract/Lease Control #: C97-0025-HD

CONTRACT #C97-0025-HD FLORIDA DEPT OF HEALTH

OPERATING AGREEMENT (FUNDING)

EXPIRES: 09/30/2014

Bid #: N/A

Contract/Lease Type: CONTRACT

Award To/Lessee: FL DEPT OF HEALTH/OKALOOSA COUNTY HEALTH DEPT

Lessor:

Effective Date: 10/1/2004

Term: EXPIRES, 9/30/2014

Description of Contract/Lease: HEALTH DEPT FUNDING

Department Manager:

HEALTH DEPARTMENT

Department Monitor: K. CHAPMAN

Monitor's Telephone #: 833-9240

Monitor's FAX #: 833-9252

Date Closed:

Mission:

To protect, promote & improve the health of all people in Florida through integrated state, county & community efforts.



Vision: To be the Healthiest State in the Nation

Rick Scott

Governor

John H. Armstrong, MD, FACS State Surgeon General & Secretary

August 13, 2014

The Honorable Kelly Windes, Chairman Okaloosa Board of County Commissioners 302 N Wilson Street, Suite 203 Crestview, FL 32536

CONTRACT # C97-0025-HD FLORIDA DEPARTMENT OF HEALTH OKALOOSA CO. HEALTH OPERATION FUNDING EXPIRES: 09/30/2013

Dear Chairman Windes:

Enclosed is the report of activities and expenditures of the Florida Department of Health in Okaloosa County for the periods October 1, 2013 through June 30, 2014. Chapter 154, F.S., and the contract between the Department of Health and Okaloosa County require these reports be submitted on a quarterly basis.

These reports are made up of the following sub-reports produced by the Department's Contract Management System.

- DE 385 "Contract Management Variance Report" which compares the planned services. clients/units, FTEs and expenditures with actual figures.
- 2. DE 580 "Analysis of Fund Equities" shows total CHD year-to-date revenues, expenditures. beginning cash balance and year-to-date equity. In accordance with Chapter 154, this report also splits cash balances/equity into state and county components.

If you have any questions, please feel free to contact Susan Wagner at 833-9233 extension 2137.

Sincerely,

Karen A. Chapman, M.D., M.P.H.

Director

Enclosure(s)

Cc: Beth Benton, Bureau of Budget Management

YOUTUBE: fldoh

Contract Management System

Variance Report Okaloosa CHD for Report Period 10/2013 to 6/2014

Run date: 08/04/2014

	F	TES		Clier	nts or Units	S115 11 15	Visits or	Service	9 S	Expe	enditures	
Program Component I Title	Reported	Planned	Percent Variance	Reported	Planned	Percent Variance	Reported	Planned	Percent Variance	Reported	Planned	Percent Variance
1 Immunization	3.42	3.90	-12.31	2,505	2,918	-14.15	3,296	3,424	-3.74	\$142,737	\$154,012	-7.32
2 Sexually Trans. Dis.	8.69	8.69	0.00	1,318	1,352	-2.51	2,316	2,193	5.61	\$408,493	\$410,876	-0.58
3 AIDS	6.95	7.91	-12.14	187	282	-33.69	2,772	2,204	25.77	\$428,630	\$416,364	2.95
4 Tuberculosis	2.58	2.23	15.70	40	83	-51.81	427	169	152.66	\$64,369	\$75,514	-14.76
6 Comm. Dis. Surv.	6.07	6.43	-5.60	0	0		807	1,168	-30.91	\$166,263	\$168,438	-1.29
9 Hepatitis	0.05	0.04	25.00	15	30	-50.00	16	7	128.57	\$723	\$918	-21.22
16 Preparedness and Response	4.44	3.89	14.14	0	0		94	115	-18.26	\$258,200	\$240,481	7.37
18 Refugee Health	0.00	0.00		0	0		0	0		\$132	\$180	-26.70
80 Vital Records	3.44	2.60	32.31	5,578	6,356	-12.24	12,286	15,599	-21.24	\$86,883	\$88,564	-1.90
Communicable Disease Total	35.64	35.69	-0.14	9,643	11,021	-12.50	22,014	24,879	-11.52	\$1,556,431	\$1,555,347	0.07
10 Chronic Disease Prevention Pro	0.58	0.45	28.89	191	0		23	44	-47.73	\$29.860	\$32,772	-8.89
12 Tobacco Use Intervention	2.72	2.13	27.70	0	0		318	308	3.25	\$138,685	\$128,850	7.63
21 WIC	25.53	25.08	1.79	6,072	5,922	2.53	44,468	47,124	-5.64	\$864,181	\$871,944	-0.89
23 Family Planning	12.57	13.85	-9.24	2,123	2,731	-22.26	5.292	5,377	-1.58	\$606,354	\$591,489	2.51
25 Improved Pregnancy Outcome	0.00	0.00		0	0		0	0		\$0	\$0	
27 Healthy Start Prenatal	6.15	4.80	28.13	136	131	3.82	390	524	-25.57	\$96,779	\$110,326	-12.28
29 Comprehensive Child Health	0.42	0.40	5.00	170	333	-48.95	239	406	-41.13	\$16,768	\$14,631	14.61
31 Healthy Start Child	1.82	1.25	45.60	41	99	-58.59	186	358	-48.04	\$18,883	\$22,354	-15.53
34 School Health	4.72	4.55	3.74	0	0		154,465	157,938	-2.20	\$243,095	\$245,693	-1.06
37 Comprehensive Adult Health	17.60	17.49	0.63	1,191	1,429	-16.66	4.523	4.497	0.58	\$1,247,084	\$1,219,472	2.26
38 Community Health Development	2.26	1.80	25.56	0	0		664	258	157.36	\$201,069	\$171,673	17.12
40 Dental Health	7.70	7.99	-3.63	1,146	1,456	-21.29	3,418	3,791	-9.84	\$486,008	\$467,059	4.06
Primary Care Total	82.07	79.79	2.86	11,070	12,101	-8.52	213,986	220,625	-3.01	\$3,948,767	\$3,876,263	1.87
Water & Onsite Sewage	4.26	4.72	-9.75	858	980	-12.45	1,692	1,739	-2.70	\$207,948	\$206,606	0.65
Facility Programs	5.69	5.70	-0.18	528	624	-15.38	1,672	1,947	-14.12	\$230,625	\$238,006	-3.10
Groundwater Contamination Program	0.20	0.20	0.00	26	20	30.00	33	23	43.48	\$8,072	\$8,977	-10.09
Community Hygiene	2.48	2.05	20.98	459	458	0.22	1,159	1,162	-0.26	\$108,492	\$111,763	-2.93
Environmental Health Total	12.63	12.67	-0.32	1,871	2,082	-10.13	4,556	4,871	-6.47	\$555,137	\$565,352	-1.81
Grand Total	130.34	128.15	1.71	22,584	25,204	-10.40	240,556	250,375	-3.92	\$6,060,335	\$5,996,962	1.06

Contract Management System

Analysis of Fund Equities

Okaloosa County for Report Period 7/2013 to 6/2014

Run date: 07/05/2014

		State	County	Total
Fund Balance 07/	13	(\$79,793.10)	(\$415,867.85)	(\$495,660.95)
Revenue Contract	I - YTD			
Communicable	Disease			
001009	Debit Memo - Bad Checks	\$0.00	\$526.06	\$526.06
001010	Recovery of Bad Checks	\$0.00	(\$66.51)	(\$66.51)
001029	3rd Party Reimbursements	\$0.00	(\$67,565.02)	(\$67,565.02)
001073	Co-Pay for the AIDS Care Program	\$0.00	(\$549.31)	(\$549.31)
001077	Clinic Fee - County	\$0.00	(\$35,841.43)	(\$35,841.43)
001078	MEDICAID ADMINISTRATION OF VACCINE	\$0.00	(\$15,631.12)	(\$15,631.12)
001087	MEDICAID STD	\$0.00	(\$44,697.79)	(\$44,697.79)
001089	MEDICAID AIDS	\$0.00	(\$14,830.36)	(\$14,830.36)
001090	Medicare - Part B	\$0.00	(\$8,573.02)	(\$8,573.02)
001114	Vital Statistics - Birth Certificate	\$0.00	(\$46,908.00)	(\$46,908.00)
001115	Vital Statistics - Death Certificate	\$0.00	(\$124,530.00)	(\$124,530.00)
001117	Vital Statistics - Administrative Fee	\$0.00	(\$3,909.00)	(\$3,909.00)
004010	Cash Overage Shortage	\$0.00	(\$13.06)	(\$13.06)
005041	Interest Earned - State Investment Account	\$0.00	(\$2,575.23)	(\$2,575.23)
007000	Federal Grants	(\$234,114.26)	\$0.00	(\$234,114.26)
007010	U.S. Grants - Direct to CHD	\$0.00	(\$290,792.44)	(\$290,792.44)
008034	BCC Contribution from General Fund	\$0.00	(\$307,215.10)	(\$307,215.10)
011000	Grants and Donations	\$0.00	(\$8,649.46)	(\$8,649.46)
012021	Service Charge on Returned Check	\$0.00	(\$28.08)	(\$28.08)
015010	Transfers Within Agency	(\$27,935.40)	\$0.00	(\$27,935.40)
015040	CATEGORICAL GENERAL REVENUE	(\$159,483.00)	\$0.00	(\$159,483.00)
015050	NON CATEGORICAL GENERAL REVENUE	(\$397,754.18)	\$0.00	(\$397,754.18)
015060	Non-Categorical Tobacco Rebasing	(\$5,559.26)	\$0.00	(\$5,559.26)
018000	Refunds	(\$2,127.92)	(\$6,357.18)	(\$8,485.10)
038000	Twelve Mth Warrant Cancellation	(\$2.25)	(\$12.33)	(\$14.59)
Communicable	Disease Subtotal	(\$826,976.28)	(\$978,218.39)	(\$1,805,194.66)
	Disease Subtotal	(\$020,970.20)	(\$970,210.39)	(\$1,000,194.00)
Primary Care	2.141	00.00	0005.00	2005.00
001009	Debit Memo - Bad Checks	\$0.00	\$325.83	\$325.83
001010	Recovery of Bad Checks	\$0.00	(\$41.19)	(\$41.19)
001029	3rd Party Reimbursements	\$0.00	(\$636,686.56)	(\$636,686.56)
001059	Medicaid Low Income Pool	\$0.00	(\$2,225,416.00)	(\$2,225,416.00)
001077	Clinic Fee - County	\$0.00	(\$75,359.34)	(\$75,359.34)
001082	MEDICAID DENTAL	\$0.00	(\$21,214.31)	(\$21,214.31)
001083	Medicaid-Family Planning	\$0.00	(\$290,594.81)	(\$290,594.81)
001090	Medicare - Part B	\$0.00	(\$6,067.63)	(\$6,067.63)
001192	MEDICAID COMPREHENSIVE CHILD	\$0.00	(\$4,581.21)	(\$4,581.21)
001193	MEDICAID COMPREHENSIVE ADULT	\$0.00	(\$21,142.53)	(\$21,142.53)
004010	Cash Overage Shortage	\$0.00	(\$8.09)	(\$8.09)
005041	Interest Earned - State Investment Account	\$0.00	(\$1,595.06)	(\$1,595.06)
007000	Federal Grants	(\$1,165,502.60)	\$0.00	(\$1,165,502.60)
008034	BCC Contribution from General Fund	\$0.00	(\$190,284.56)	(\$190,284.56)
011000	Grants and Donations	\$0.00	(\$7,205.56)	(\$7,205.56)
011001	Healthy Start Coalition	\$0.00	(\$246,840.11)	(\$246,840.11)
012021	Service Charge on Returned Check	\$0.00	(\$17.39)	(\$17.39)
015010	Transfers Within Agency	(\$422,241.83)	\$0.00	(\$422,241.83)
015040	CATEGORICAL GENERAL REVENUE	(\$60,120.00)	\$0.00	(\$60,120.00)

Contract Management System

Analysis of Fund Equities

Okaloosa County for Report Period 7/2013 to 6/2014

Run date: 07/05/2014

		State	County	Total
Primary Care	ant and the surface and area of the the second second		Service of the servic	Market Advant
015050	NON CATEGORICAL GENERAL REVENUE	(\$464,281.90)	\$0.00	(\$464,281.90)
015060	Non-Categorical Tobacco Rebasing	(\$6,489.10)	\$0.00	(\$6,489.10)
018000	Refunds	(\$1,137.22)	(\$4,823.47)	(\$5,960.69)
038000	Twelve Mth Warrant Cancellation	(\$2.63)	(\$3.04)	(\$5.67)
Primary Care Su	ubtotal	(\$2,119,775.28)	(\$3,731,555.04)	(\$5,851,330.32)
Environmental l	Health			
001009	Debit Memo - Bad Checks	\$0.00	\$178.36	\$178.36
001010	Recovery of Bad Checks	\$0.00	(\$22.55)	(\$22.55)
001020	Environmental Health Permits	(\$129,406.01)	\$0.00	(\$129,406.01)
001092	Environmental Health Fee - State	(\$134,606.60)	\$0.00	(\$134,606.60)
001094	Environmental Health Fee - County	\$0.00	(\$149,091.52)	(\$149,091.52)
001170	Chemical Analysis Lab Fee	(\$140.00)	\$0.00	(\$140.00)
004010	Cash Overage Shortage	\$0.00	(\$4.43)	(\$4.43)
005041	Interest Earned - State Investment Account	\$0.00	(\$873.13)	(\$873.13)
007000	Federal Grants	(\$18,932.82)	\$0.00	(\$18,932.82)
008034	BCC Contribution from General Fund	\$0.00	(\$104,161.26)	(\$104,161.26)
012021	Service Charge on Returned Check	\$0.00		A THAIR OF THE PROPERTY OF THE STREET, THE
015010	Transfers Within Agency		(\$9.52) \$0.00	(\$9.52)
015050	NON CATEGORICAL GENERAL REVENUE	(\$12,308.29) (\$90,681.14)	\$0.00	(\$12,308.29) (\$90,681.14)
015060	Non-Categorical Tobacco Rebasing	(\$1,267.42)	20000.00000	
015075	Transfer of Federal Grant from Another Agency	And the second s	\$0.00 \$0.00	(\$1,267.42)
018000	Refunds	(\$1,103.00)	AND THE PROPERTY OF THE PROPER	(\$1,103.00)
038000	Twelve Mth Warrant Cancellation	(\$168.90)	(\$451.34)	(\$620.23)
Environmental H	the week took at 20 to 100°	(\$0.51)	(\$1.67)	(\$2.18)
	and the second of the second o	(\$388,614.69)	(\$254,437.05)	(\$643,051.74)
Unallocated Rev			(/ignaco-strack	
015010	Transfers Within Agency	(\$16,035.97)	\$0.00	(\$16,035.97)
015050	NON CATEGORICAL GENERAL REVENUE	(\$228,325.79)	\$0.00	(\$228,325.79)
015060	Non-Categorical Tobacco Rebasing	(\$3,191.22)	\$0.00	(\$3,191.22)
018000	Refunds	(\$320.52)	\$0.00	(\$320.52)
038000	Twelve Mth Warrant Cancellation	(\$1.29)	\$0.00	(\$1.29)
Unallocated Rev	venue Subtotal	(\$247,874.79)	\$0.00	(\$247,874.79)
Non-Operating				
		(\$5,201.60)	(\$5,608.06)	(\$10,809.66)
001206	Central Office Surcharge	(\$25,018.62)	\$0.00	(\$25,018.62)
Non-Operating S	Subtotal	(\$30,220.22)	(\$5,608.06)	(\$35,828.28)
Total Revenue		(\$3,613,461.26)	(\$4,969,818.53)	(\$8,583,279.79)
Expenditures Cont	ract - YTD		THE COLUMN TWO IS A STREET OF THE CO	Topo comunicación de la constantida de
Communicable I		\$826,976.27	\$1,258,041.97	\$2.095.010.24
Primary Care	-1041104			\$2,085,018.24
<u>.</u>	Lichte	\$2,074,630.16	\$3,058,587.25	\$5,133,217.41
Environmental F	1eaith	\$381,312.97	\$361,812.79	\$743,125.76
Non-Operating		\$68,810.02	\$0.00	\$68,810.02
Total Expenditure	S	\$3,351,729.41	\$4,678,442.01	\$8,030,171.42

Contract Management System Analysis of Fund Equities

Okaloosa County for Report Period 7/2013 to 6/2014

Run date: 07/05/2014

	State	County	Total
Change in Fund Balance	(\$261,732)	(\$291,377)	(\$553,108)
Ending Equity Balance	(\$341,525)	(\$707,244)	(\$1,048,769)

RECEIVED AUG 23 2013 CONTRACT & LEASE INTERNAL COORDINATION SHEET

Contract/Lease Number: 97-0025-HD	Tracking Number: 7/8-13			
Contractor/Lessee Name: Florida Department of Health	Grant Funded: YESNO			
Purpose: Operating Agreement (Funding)				
Date/Term: Sept. 30, 2014	GREATER THAN \$50,000			
Amount: \$601,661.00 (County's responsibility) 2.	GREATER THAN \$25,000			
Department: Ok.Co. Health Dept. 3.	\$25,000 OR LESS			
Dept. Monitor Name: K. Chapman Carrie Zieger				
Document has been reviewed and includes any attachments or	exhibits.			
Purchasing Review				
Procurement requirements are met:				
Q226/L	Date: 8/22/13			
Purchasing Director or designee				
Risk Management Review				
Approved as written:				
MALLand	Date: \$/23/17			
Risk Manager or designee	<i>,</i> ,			
County Attorney Review				
Approved as written:				
14,61	Date: 8/29/13			
County Attorney				
Following Okaloosa County approval:				
Contracts & Grants	,			
Document has been received:				
	Date:			
Contracts & Grants Manager				

Mission:

To protect, promote & improve the health of all people in Florida through integrated state, county & community efforts.



Rick Scott Governor

John H. Armstrong, MD, FACS

State Surgeon General & Secretary

Vision: To be the Healthiest State in the Nation

BOARD OF COUNTY COMMISSIONERS

AGENDA REQUEST

DATE:

August 21, 2013

TO:

Honorable Chairman and Members of the Board

FROM:

Karen A. Chapman, M.D., M.P.H.

Director, Okaloosa County Health Department

SUBJECT:

Approval of the Annual Contract between BCC and FDOH for the Operations

of the OCHD for Contract Year 2013-2014

DISTRICT:

All

REQUESTING DEPARTMENT: Health Department

STATEMENT OF ISSUE: Approval of Annual Contract between Okaloosa County Board of County Commissioners and the Florida Department of Health for the Operation of the Okaloosa County Health Department for Contract Year 2013-2014.

BACKGROUND: Annually, pursuant to Chapter 154, F.S., a contract is prepared to outline the services to be offered by the County Health Department along with funding for the operation.

RECOMMENDATIONS: Board approval and Chairman signs three sets of the contract for the operation of the Okaloosa County Health Department for contract year 2013-2014. The three signed sets should be returned to the Okaloosa County Health Department to the attention of Laura Green. Okaloosa County Health Department will obtain signatures from the State Surgeon General of the Florida Department of Health and return a signed original to the Board of County Commissioners.

ENCLOSURE: Contract for Fiscal Year 2013-2014

RECOMMENDED BY:

APPROVED BY:

Green, Laura T

From:

Chapman, Karen A

Sent:

Tuesday, July 02, 2013 2:31 PM

To:

Ziegler, Carolyn H; Green, Laura T

Cc:

Harty, Donna L

Subject:

Standing Delegation

The situation with my Dad is deteriorating and I think I better have a standing delegation since I don't know when I'll have to leave. So here it is:

Carrie Ziegler is the delegated authority including signatory in the event of my absence from work due to this family medical emergency. In the event Carrie is out of the office or off, Laura Green is the delegated authority including signatory.

I'll keep you posted.

Karen A. Chapman, MD, MPH

Director
Florida Department of Health
Okaloosa County
www.HealthyOkaloosa.com
221 Hospital Drive, NE Fort Walton Beach, FL 32548

office (850) 833-9245 **fax** (850) 833-9252

LIKE US on Facebook FLDepartment of Health

FOLLOW US on Twitter @HealthyFla

DOH Online Newsroom http://newsroom.doh.state.fl.us

Please note: FL has a very broad public records law. Most written communication to or from state officials regarding state business are public records available to the public and the media upon request. Your email communication may therefore be subject to public disclosure.

CONTRACT #C97-0025-HD FLORIDA DEPT OF HEALTH OPERATING AGREEMENT (FUNDING) EXPIRES: 09/30/2014

CONTRACT BETWEEN
OKALOOSA COUNTY BOARD OF COUNTY COMMISSIONERS
AND

STATE OF FLORIDA DEPARTMENT OF HEALTH FOR OPERATION OF THE OKALOOSA COUNTY HEALTH DEPARTMENT CONTRACT YEAR 2013-2014

This agreement ("Agreement") is made and entered into between the State of Florida, Department of Health ("State") and the Okaloosa County Board of County Commissioners ("County"), through their undersigned authorities, effective October 1, 2013.

RECITALS

- A. Pursuant to Chapter 154, Florida Statutes, the intent of the legislature is to "promote, protect, maintain, and improve the health and safety of all citizens and visitors of this state through a system of coordinated county health department services."
- B. County Health Departments were created throughout Florida to satisfy this legislative intent through "promotion of the public's health, the control and eradication of preventable diseases, and the provision of primary health care for special populations."
- C. Okaloosa County Health Department ("CHD") is one of the County Health Departments created throughout Florida.
- D. It is necessary for the parties hereto to enter into this Agreement in order to ensure coordination between the State and the County in the operation of the CHD.

NOW THEREFORE, in consideration of the mutual promises set forth herein, the sufficiency of which are hereby acknowledged, the parties hereto agree as follows:

- 1. <u>RECITALS</u>. The parties mutually agree that the forgoing recitals are true and correct and incorporated herein by reference.
- 2. <u>TERM</u>. The parties mutually agree that this Agreement shall be effective from October 1, 2013, through September 30, 2014, or until a written agreement replacing this Agreement is entered into between the parties, whichever is later, unless this Agreement is otherwise terminated pursuant to the termination provisions set forth in paragraph 8, below.
- 3. <u>SERVICES MAINTAINED BY THE CHD</u>. The parties mutually agree that the CHD shall provide those services as set forth on Part III of Attachment II hereof, in order to maintain the following three levels of service pursuant to Section 154.01(2), Florida Statutes, as defined below:
- a. "Environmental health services" are those services which are organized and operated to protect the health of the general public by monitoring and regulating activities in the environment which may contribute to the occurrence or transmission of disease.

Environmental health services shall be supported by available federal, state and local funds and shall include those services mandated on a state or federal level. Examples of environmental health services include, but are not limited to, food hygiene, safe drinking water supply, sewage and solid waste disposal, swimming pools, group care facilities, migrant labor camps, toxic material control, radiological health, and occupational health.

- b. "Communicable disease control services" are those services which protect the health of the general public through the detection, control, and eradication of diseases which are transmitted primarily by human beings. Communicable disease services shall be supported by available federal, state, and local funds and shall include those services mandated on a state or federal level. Such services include, but are not limited to, epidemiology, sexually transmissible disease detection and control, HIV/AIDS, immunization, tuberculosis control and maintenance of vital statistics.
- c. "Primary care services" are acute care and preventive services that are made available to well and sick persons who are unable to obtain such services due to lack of income or other barriers beyond their control. These services are provided to benefit individuals, improve the collective health of the public, and prevent and control the spread of disease. Primary health care services are provided at home, in group settings, or in clinics. These services shall be supported by available federal, state, and local funds and shall include services mandated on a state or federal level. Examples of primary health care services include, but are not limited to: first contact acute care services; chronic disease detection and treatment; maternal and child health services; family planning; nutrition; school health; supplemental food assistance for women, infants, and children; home health; and dental services.
- 4. <u>FUNDING</u>. The parties further agree that funding for the CHD will be handled as follows:
- a. The funding to be provided by the parties and any other sources are set forth in Part II of Attachment II hereof. This funding will be used as shown in Part I of Attachment II.
 - i. The State's appropriated responsibility (direct contribution excluding any state fees, Medicaid contributions or any other funds not listed on the Schedule C) as provided in Attachment II, Part II is an amount not to exceed \$ 3,446,428 (State General Revenue, State Funds, Other State Funds and Federal Funds listed on the Schedule C). The State's obligation to pay under this contract is contingent upon an annual appropriation by the Legislature.
 - ii. The County's appropriated responsibility (direct contribution excluding any fees, other cash or local contributions) as provided in Attachment II, Part II is an amount not to exceed \$601,661 (amount listed under the "Board of County Commissioners Annual Appropriations section of the revenue attachment).
- b. Overall expenditures will not exceed available funding or budget authority, whichever is less, (either current year or from surplus trust funds) in any service category. Unless requested otherwise, any surplus at the end of the term of this Agreement in the

County Health Department Trust Fund that is attributed to the CHD shall be carried forward to the next contract period.

- c. Either party may establish service fees as allowed by law to fund activities of the CHD. Where applicable, such fees shall be automatically adjusted to at least the Medicaid fee schedule.
- d. Either party may increase or decrease funding of this Agreement during the term hereof by notifying the other party in writing of the amount and purpose for the change in funding. If the State initiates the increase/decrease, the CHD will revise the Attachment II and send a copy of the revised pages to the County and the Department of Health, Bureau of Budget Management. If the County initiates the increase/decrease, the County shall notify the CHD. The CHD will then revise the Attachment II and send a copy of the revised pages to the Department of Health, Bureau of Budget Management.
 - e. The name and address of the official payee to who payments shall be made is:

County Health Department Trust Fund Okaloosa County 221 Hospital Dr NE Fort Walton Beach, FL 32548

- 5. <u>CHD DIRECTOR/ADMINISTRATOR</u>. Both parties agree the director/administrator of the CHD shall be a State employee or under contract with the State and will be under the day-to-day direction of the Deputy Secretary for Statewide Services. The director/administrator shall be selected by the State with the concurrence of the County. The director/administrator of the CHD shall ensure that non-categorical sources of funding are used to fulfill public health priorities in the community and the Long Range Program Plan. A report detailing the status of public health as measured by outcome measures and similar indicators will be sent by the CHD director/administrator to the parties no later than October 1 of each year (This is the standard quality assurance "County Health Profile" report located on the Office of Planning, Evaluation & Data Analysis Intranet site).
- 6. <u>ADMINISTRATIVE POLICIES AND PROCEDURES</u>. The parties hereto agree that the following standards should apply in the operation of the CHD:
- a. The CHD and its personnel shall follow all State policies and procedures, except to the extent permitted for the use of county purchasing procedures as set forth in subparagraph b., below. All CHD employees shall be State or State-contract personnel subject to State personnel rules and procedures. Employees will report time in the Health Management System compatible format by program component as specified by the State.
- b. The CHD shall comply with all applicable provisions of federal and state laws and regulations relating to its operation with the exception that the use of county purchasing procedures shall be allowed when it will result in a better price or service and no statewide Department of Health purchasing contract has been implemented for those goods or services. In such cases, the CHD director/administrator must sign a justification therefore, and all county-purchasing procedures must be followed in their entirety, and such

compliance shall be documented. Such justification and compliance documentation shall be maintained by the CHD in accordance with the terms of this Agreement. State procedures must be followed for all leases on facilities not enumerated in Attachment IV.

- c. The CHD shall maintain books, records and documents in accordance with those promulgated by the Generally Accepted Accounting Principles (GAAP) and Governmental Accounting Standards Board (GASB), and the requirements of federal or state law. These records shall be maintained as required by the Department of Health Policies and Procedures for Records Management and shall be open for inspection at any time by the parties and the public, except for those records that are not otherwise subject to disclosure as provided by law which are subject to the confidentiality provisions of paragraph 6.i., below. Books, records and documents must be adequate to allow the CHD to comply with the following reporting requirements:
 - *i.* The revenue and expenditure requirements in the Florida Accounting System Information Resource (FLAIR).
 - ii. The client registration and services reporting requirements of the minimum data set as specified in the most current version of the Client Information System/Health Management Component Pamphlet;
 - iii. Financial procedures specified in the Department of Health's Accounting Procedures Manuals, Accounting memoranda, and Comptroller's memoranda;
 - iv. The CHD is responsible for assuring that all contracts with service providers include provisions that all subcontracted services be reported to the CHD in a manner consistent with the client registration and service reporting requirements of the minimum data set as specified in the Client Information System/Health Management Component Pamphlet.
- d. All funds for the CHD shall be deposited in the County Health Department Trust Fund maintained by the state treasurer. These funds shall be accounted for separately from funds deposited for other CHDs and shall be used only for public health purposes in Okaloosa County.
- e. That any surplus/deficit funds, including fees or accrued interest, remaining in the County Health Department Trust Fund account at the end of the contract year shall be credited/debited to the state or county, as appropriate, based on the funds contributed by each and the expenditures incurred by each. Expenditures will be charged to the program accounts by state and county based on the ratio of planned expenditures in the core contract and funding from all sources is credited to the program accounts by state and county. The equity share of any surplus/deficit funds accruing to the state and county is determined each month and at contract year-end. Surplus funds may be applied toward the funding requirements of each participating governmental entity in the following year. However, in each such case, all surplus funds, including fees and accrued interest, shall remain in the trust fund until accounted for in a manner which clearly illustrates the amount

which has been credited to each participating governmental entity. The planned use of surplus funds shall be reflected in Attachment II, Part I of this contract, with special capital projects explained in Attachment V.

- f. There shall be no transfer of funds between the three levels of services without a contract amendment unless the CHD director/administrator determines that an emergency exists wherein a time delay would endanger the public's health and the Deputy Secretary for Statewide Services has approved the transfer. The Deputy Secretary for Statewide Services shall forward written evidence of this approval to the CHD within 30 days after an emergency transfer.
- g. The CHD may execute subcontracts for services necessary to enable the CHD to carry out the programs specified in this Agreement. Any such subcontract shall include all aforementioned audit and record keeping requirements.
- h. At the request of either party, an audit may be conducted by an independent CPA on the financial records of the CHD and the results made available to the parties within 180 days after the close of the CHD fiscal year. This audit will follow requirements contained in OMB Circular A-133 and may be in conjunction with audits performed by county government. If audit exceptions are found, then the director/administrator of the CHD will prepare a corrective action plan and a copy of that plan and monthly status reports will be furnished to the contract managers for the parties.
- i. The CHD shall not use or disclose any information concerning a recipient of services except as allowed by federal or state law or policy.
- j. The CHD shall retain all client records, financial records, supporting documents, statistical records, and any other documents (including electronic storage media) pertinent to this Agreement for a period of five (5) years after termination of this Agreement. If an audit has been initiated and audit findings have not been resolved at the end of five (5) years, the records shall be retained until resolution of the audit findings.
- k. The CHD shall maintain confidentiality of all data, files, and records that are confidential under the law or are otherwise exempted from disclosure as a public record under Florida law. The CHD shall implement procedures to ensure the protection and confidentiality of all such records and shall comply with sections 384.29, 381.004, 392.65 and 456.057, Florida Statutes, and all other state and federal laws regarding confidentiality. All confidentiality procedures implemented by the CHD shall be consistent with the Department of Health Information Security Policies, Protocols, and Procedures. The CHD shall further adhere to any amendments to the State's security requirements and shall comply with any applicable professional standards of practice with respect to client confidentiality.
- I. The CHD shall abide by all State policies and procedures, which by this reference are incorporated herein as standards to be followed by the CHD, except as otherwise permitted for some purchases using county procedures pursuant to paragraph 6.b. hereof.

- m. The CHD shall establish a system through which applicants for services and current clients may present grievances over denial, modification or termination of services. The CHD will advise applicants of the right to appeal a denial or exclusion from services, of failure to take account of a client's choice of service, and of his/her right to a fair hearing to the final governing authority of the agency. Specific references to existing laws, rules or program manuals are included in Attachment I of this Agreement.
- n. The CHD shall comply with the provisions contained in the Civil Rights Certificate, hereby incorporated into this contract as Attachment III.
- o. The CHD shall submit quarterly reports to the county that shall include at least the following:
 - *i.* The DE385L1 Contract Management Variance Report and the DE580L1 Analysis of Fund Equities Report;
 - ii. A written explanation to the county of service variances reflected in the DE385L1 report if the variance exceeds or falls below 25 percent of the planned expenditure amount. However, if the amount of the service specific variance between actual and planned expenditures does not exceed three percent of the total planned expenditures for the level of service in which the type of service is included, a variance explanation is not required. A copy of the written explanation shall be sent to the Department of Health, Bureau of Budget Management.

- p. The dates for the submission of quarterly reports to the county shall be as follows unless the generation and distribution of reports is delayed due to circumstances beyond the CHD's control:
 - i. March 1, 2014 for the report period October 1, 2013 through December 31, 2013;
 - ii. June 1, 2014 for the report period October 1, 2013 through March 31, 2014;
 - iii. September 1, 2014 for the report period October 1, 2013 through June 30, 2014; and
 - iv. December 1, 2014 for the report period October 1, 2013 through September 30, 2014.

7. FACILITIES AND EQUIPMENT. The parties mutually agree that:

- a. CHD facilities shall be provided as specified in Attachment IV to this contract and the county shall own the facilities used by the CHD unless otherwise provided in Attachment IV.
- b. The county shall ensure adequate fire and casualty insurance coverage for County-owned CHD offices and buildings and for all furnishings and equipment in CHD offices through either a self-insurance program or insurance purchased by the County.
- c. All vehicles will be transferred to the ownership of the County and registered as county vehicles. The county shall ensure insurance coverage for these vehicles is available through either a self-insurance program or insurance purchased by the County. All vehicles will be used solely for CHD operations. Vehicles purchased through the County Health Department Trust Fund shall be sold at fair market value when they are no longer needed by the CHD and the proceeds returned to the County Health Department Trust Fund.

8. TERMINATION.

- a. <u>Termination at Will</u>. This Agreement may be terminated by either party without cause upon no less than one-hundred eighty (180) calendar days notice in writing to the other party unless a lesser time is mutually agreed upon in writing by both parties. Said notice shall be delivered by certified mail, return receipt requested, or in person to the other party's contract manager with proof of delivery.
- b. <u>Termination Because of Lack of Funds</u>. In the event funds to finance this Agreement become unavailable, either party may terminate this Agreement upon no less than twenty-four (24) hours notice. Said notice shall be delivered by certified mail, return receipt requested, or in person to the other party's contract manager with proof of delivery.
- c. <u>Termination for Breach</u>. This Agreement may be terminated by one party, upon no less than thirty (30) days notice, because of the other party's failure to perform an

obligation hereunder. Said notice shall be delivered by certified mail, return receipt requested, or in person to the other party's contract manager with proof of delivery. Waiver of breach of any provisions of this Agreement shall not be deemed to be a waiver of any other breach and shall not be construed to be a modification of the terms of this Agreement.

9. <u>MISCELLANEOUS</u>. The parties further agree:

- a. <u>Availability of Funds</u>. If this Agreement, any renewal hereof, or any term, performance or payment hereunder, extends beyond the fiscal year beginning July 1, 2014, it is agreed that the performance and payment under this Agreement are contingent upon an annual appropriation by the Legislature, in accordance with section 287.0582, Florida Statutes.
- b. <u>Contract Managers</u>. The name and address of the contract managers for the parties under this Agreement are as follows:

For the State:	For the County:
Laura T. Green	Gary Stanford
Name	Name
Business Manager Title	Finance Director Title
221 Hospital Dr NE	101 E James Lee Blvd
Fort Walton Beach, FL 32548	Crestview, FL 32536
Address	Address
(850) 833-9233	(850) 689-5639
Telephone	Telephone

If different contract managers are designated after execution of this Agreement, the name, address and telephone number of the new representative shall be furnished in writing to the other parties and attached to originals of this Agreement.

c. <u>Captions</u>. The captions and headings contained in this Agreement are for the convenience of the parties only and do not in any way modify, amplify, or give additional notice of the provisions hereof.

In WITNESS THEREOF, the parties hereto have caused this 25 page agreement to be executed by their undersigned officials as duly authorized effective the 1st day of October, 2013.

-UNITY COM

BOARD OF COUNTY COMMISSIONERS FOR OKALOOSA COUNTY

STATE OF FLORIDA DEPARTMENT OF HEALTH

SIGNED BY:	SIGNED BY: Both for
NAME: Don Amunds	NAME: John H. Armstrong, MD, FACS
TITLE: Chairman	TITLE: Surgeon General/Secretary of Health
DATE: approval 9-17-13, signed	DATE: 10/4/13
ATTESTED TO:	1 11 111 111
SIGNED BY: Say & Supplement of the supplement of	SIGNED BY: Willen Jugar for Killen Markey
NAME: Gary Stanford	NAME: Karen Chapman, MD, MPH
TITLE: Finance Director	TITLE: CHD Director
DATE: 9-24-13	DATE: 8.20.13

OKALOOSA COUNTY HEALTH DEPARTMENT

PROGRAM SPECIFIC REPORTING REQUIREMENTS AND PROGRAMS REQUIRING COMPLIANCE WITH THE PROVISIONS OF SPECIFIC MANUALS

Some health services must comply with specific program and reporting requirements in addition to the Personal Health Coding Pamphlet (DHP 50-20), Environmental Health Coding Pamphlet (DHP 50-21) and FLAIR requirements because of federal or state law, regulation or rule. If a county health department is funded to provide one of these services, it must comply with the special reporting requirements for that service. The services and the reporting requirements are listed below:

	<u>Service</u>	Requirement
1.	Sexually Transmitted Disease Program	Requirements as specified in F.A.C. 64D-3, F.S. 381 and F.S. 384.
2.	Dental Health	Monthly reporting on DH Form 1008*. Additional reporting requirements, under development, will be required. The additional reporting requirements will be communicated upon finalization.
3.	Special Supplemental Nutrition Program for Women, Infants and Children (including the WIC Breastfeeding Peer Counseling Program)	Service documentation and monthly financial reports as specified in DHM 150-24* and all federal, state and county requirements detailed in program manuals and published procedures.
4.	Healthy Start/ Improved Pregnancy Outcome	Requirements as specified in the 2007 Healthy Start Standards and Guidelines and as specified by the Healthy Start Coalitions in contract with each county health department.
5.	Family Planning	Periodic financial and programmatic reports as specified by the program office.
6.	Immunization	Periodic reports as specified by the department pertaining to immunization levels in kindergarten and/or seventh grade pursuant to instructions contained in the Immunization Guidelines-Florida Schools, Childcare Facilities and Family Daycare Homes (DH Form 150-615) and Rule 64D-3.046, F.A.C. In addition, periodic reports as specified by the department pertaining to the surveillance/investigation of reportable vaccine-preventable diseases, adverse events, vaccine accountability, and assessment of immunization levels as documented in Florida. SHOTS and supported by CHD Guidebook policies and technical assistance guidance.
7.	Environmental Health	Requirements as specified in Environmental Health Programs Manual 150-4* and DHP 50-21*
8.	HIV/AIDS Program	Requirements as specified in F.S. 384.25 and F.A.C. 64D-3.030 and 64D-3.031. Case reporting should be on Adult HIV/AIDS Confidential Case Report CDC Form

DH2139 and Pediatric HIV/AIDS Confidential Case Report

CDC Form DH2140.

ATTACHMENT I (Continued)

Requirements as specified in F.A.C. 64D-2 and 64D-3, F.S. 381 and F.S. 384. Socio-demographic and risk data on persons tested for HIV in CHD clinics should be reported on Lab Request DH Form 1628 in accordance with the Forms Instruction Guide. Requirements for the HIV/AIDS Patient Care programs are found in the Patient Care Contract Administrative Guidelines.

9. School Health Services

Requirements as specified in the Florida School Health Administrative Guidelines (May 2012).

10. Tuberculosis

Tuberculosis Program Requirements as specified in F.A.C. 64D-3 and F.S. 392.

11. General Communicable Disease Control

Carry out surveillance for reportable communicable and other acute diseases, detect outbreaks, respond to individual cases of reportable diseases, investigate outbreaks, and carry out communication and quality assurance functions, as specified in F.A.C. 64D-3, F.S. 381, F.S. 384 and the CHD Epidemiology Guide to Surveillance and Investigations.

^{*}or the subsequent replacement if adopted during the contract period.

OKALOOSA COUNTY HEALTH DEPARTMENT

PART I. PLANNED USE OF COUNTY HEALTH DEPARTMENT TRUST FUND BALANCES

	Estimated State Share of CHD Trust Fund Balance	Estimated County Share of CHD Trust Fund Balance	Total
CHD Trust Fund Ending Balance 09/30/13	151,093	378,315	529,408
 Drawdown for Contract Year October 1, 2013 to September 30, 2014 	(19,569)	(99,994)	(119,563)
 Special Capital Project use for Contract Year October 1, 2013 to September 30, 2014 	-	-	0
Balance Reserved for Contingency Fund October 1, 2013 to September 30, 2014	170,662	478,309	648,971

Special Capital Projects are new construction or renovation projects and new furniture or equipment associated with these projects, and mobile health vans.

OKALOOSA COUNTY HEALTH DEPARTMENT Part II. Sources of Contributions to County Health Department

la de la companya de La companya de la co		State CHD Trust Fund (cash) Ti	County CHD rust Fund	Total CHD Trust Fund (cash)	Other Contribution	Total
1. GENE	RAL REVENUE - STATE	g opportugues and the second of the second	1 - 1 - 1 - 1 - 1 - 1 - 1 - 1 - 1 - 1 -	ale controller controller section and an artist of the controller section and artist	2000 - 1000 - 1000 - 1000 - 1000 - 1000 - 1000 - 1000 - 1000 - 1000 - 1000 - 1000 - 1000 - 1000 - 1000 - 1000 -	
015040	AIDS PREVENTION	20,920	0	20,920	0	20,920
015040	ALG/CESSPOOL IDENTIFICATION AND ELIMINATION	0	0	0	0	0
015040	ALG/CONTR TO CHDS-AIDS PATIENT CARE NETWORK	0	0	0	0	. 0
015040	ALG/IPO HEALTHY START/IPO	0	0	0	0	0
015040	COMMUNITY SMILES - MIAMI-DADE	0	0	0	0	0
015040	COUNTY SPECIFIC DENTAL PROJECTS - ESCAMBIA	0	0	0	0	0
015040	DUVAL TEEN PREGANCY PREVENTION - DUVAL	0	0	0	0	0
015040	FL CLPPP SCREENING & CASE MANAGEMENT	0	0	0	0	0
015040	HEALTHY START GENERAL REVENUE CHD	0	0	0	0	0
015040	HEALTHY START MED-WAIVER - CLIENT SERVICES	0	0	0	0	0
015040	LA LIGA-LEAGUE AGAINST CANCER - MIAMI-DADE	0	0	0	0	0
015040	METRO ORLANDO URBAN LEAGUE - ORANGE	0	0	0	0	0
015040	MINORITY OUTREACH-PENALVER CLINIC - MIAMI-DADE	0	0	0	. 0	0
015040	PREPAREDNESS GRANT MATCH	0	0	0	0	0
015040	SCHOOL HEALTH GENERAL REVENUE	0	0	0	0	0
015040	STATEWIDE DENTISTRY NETWORK - ESCAMBIA	0	0	0	0	0
015040	STD GENERAL REVENUE	0	0	0	0	0
015040	TREASURE COAST MIDWIFERY - MARTIN	0	0	0	0	0
015040	AIDS SURVEILLANCE	0	0	0	0	0
015040	ALG/CONTR TO CHDS-AIDS PATIENT CARE	100,000	0	100,000	0	100,000
015040	ALG/CONTR TO CHDS-SOVEREIGN IMMUNITY	0	0	0	0	0
015040	ALG/PRIMARY CARE	0	0	0	0	0
015040	COMMUNITY TB PROGRAM	38,563	0	38,563	0	38,563
015040	DENTAL SPECIAL INITIATIVES	6,541	0	6,541	0	6,541
015040	FAMILY PLANNING GENERAL REVENUE	53,579	0	53,579	. 0	53,579
015040	FL HEPATITIS & LIVER FAILURE PREVENTION/CONTROL	0	0	0	0	0
015040	HEALTHY START MED WAIVER - SOBRA	0	0	0	0	0
015040	JESSIE TRICE CANCER CTR/HEALTH CHOICE - MIAMI-DADE	0	0	0	0	0
015040	MANATEE COUNTY RURAL HEALTH SERVICES	0	0	0	0	0
015040	MIGRANT LABOR CAMP SANITATION	. 0	0	0	0	0
015050	NON-CATEGORICAL GENERAL REVENUE	1,075,171	0	1,075,171	0	1,075,171
GENERAL	REVENUE TOTAL	1,294,774	0	1,294,774	0	1,294,774
2. NON G	ENERAL REVENUE - STATE					
015010	SUPERACT	4,500	0	4,500	0	4,500
015010	INDIRECT COST REIMBURSEMENTS	82,948	0	82,948	0	82,948
015010	PREPAREDNESS GRANT MATCH	0	0	0	0	0
015010	SCHOOL HEALTH TOBACCO TF	177,240	0	177,240	0	177,240
015010	TOBACCO COMMUNITY INTERVENTION	146,830	0	146,830	0	146,830
015010	ALG/CONTR. TO CHDS-SAFE DRINKING WATER PRG	0	0	0	0	0
015010	MEDICAID INCENTIVE FOR ELECTRONIC HEALTH RECORDS	48,843	0	48,843	0	48,843
015010	PUBLIC SWIMMING POOL PROGRAM	0	0	0	0	0
015010	TOBACCO ADMINISTRATION & MANAGEMENT	0	0	0	0	0
015020	TRANSFER FROM ANOTHER STATE AGENCY	0	0	0	0	0
015020	TRANSFER FROM ANOTHER STATE AGENCY	0	0	0	0 .	0
015020	TRANSFER FROM ANOTHER STATE AGENCY	0	0	0	0	0
015060	NON-CATEGORICAL TOBACCO REBASING	16,507	0	16,507	0	16,507

OKALOOSA COUNTY HEALTH DEPARTMENT Part II. Sources of Contributions to County Health Department

NON GENERAL REVENUE TOTAL 476,868 0 476,868 0 476,868 0 476,868 3. FEDERAL TUNDS - SIAE			State CHD rust Fund (cash)		Cotal CHD rust Fund (cash)	Other Contribution	Total
ABSTINENCE EDUCATION GRANT PROGRAM	NON GENE	ERAL REVENUE TOTAL	476,868	0	476,868	0	476,868
	3. FEDER	AL FUNDS - State					
	007000	ABSTINENCE EDUCATION GRANT PROGRAM	0	0	0	0	0
007000 COASTAL BEACH MONITORING PROGRAM 13,233 0 13,233 0 13,233 0 100700 DENITAL SERVICES 0 0 0 0 0 0 0 0 0	007000	AIDS PREVENTION	0	0	0	0	0
DOTFOOD DENTAL SERVICES 0	007000	BIOTERRORISM HOSPITAL PREPAREDNESS	27,262	0	27,262	0	27,262
007000 EPIDEMIOLOGY & LABORATORY CAPACITY FOR INFECTIOUS 0 0 0 0 0 0 0 0 0	007000	COASTAL BEACH MONITORING PROGRAM	13,233	0	13,233	0	13,233
007000 EXPANDED TESTING INITIATIVE (ET) 0 0 0 0 0 0 0 0 0	007000	DENTAL SERVICES	0	0	0	0	0
007000 FOTF/BREAST & CERVICAL CANCER-ADMINICASE MAN 0 0 0 0 0 0 0 0 0	007000	EPIDEMIOLOGY & LABORATORY CAPACITY FOR INFECTIOUS	0	0	0	0	0
007000 HEPATITIS B VACCINATION PILOT PROJECT 0	007000	EXPANDED TESTING INITIATIVE (ETI)	0	0	0	0	0
007000	007000	FGTF/BREAST & CERVICAL CANCER-ADMIN/CASE MAN	0	0	0	0	0
007000 MMUNIZATION FIELD STAFF EXPENSE	007000	HEPATITIS B VACCINATION PILOT PROJECT	0	0	0	0	0
007000 MCH BGTF-HEALTHY START COALITIONS 0	007000	IMMUNIZATION AFIX	0	0	0	0	0
007000 MINORITY AIDS INITIATIVE 0 0 0 0 0 007000 MINORITY INVOLVEMENT IN HIVIAIDS PROGRAM 0 0 0 0 0 007000 PH HEALTH INFRASTRUCTURE COMP 7,695 0 7,695 0 7,695 007000 PUBLIC HEALTH PREPAREDNESS BASE 127,735 0 127,735 0 127,735 007000 RYAN WHITE-AIDS DRUG ASSIST PROG-ADMIN 16,477 0 16,477 0 16,477 007000 STATE OFFICE OF RURAL HEALTH 0 0 0 0 0 0 007000 STATE OFFICE OF RURAL HEALTH 0 </td <td>007000</td> <td>IMMUNIZATION FIELD STAFF EXPENSE</td> <td>0</td> <td>0</td> <td>0</td> <td>0</td> <td>0</td>	007000	IMMUNIZATION FIELD STAFF EXPENSE	0	0	0	0	0
007000 MINORITY INVOLVEMENT IN HIV/AIDS PROGRAM 0 </td <td>007000</td> <td>MCH BGTF-HEALTHY START COALITIONS</td> <td>0</td> <td>0</td> <td>0</td> <td>0</td> <td>0</td>	007000	MCH BGTF-HEALTHY START COALITIONS	0	0	0	0	0
007000 PH HEALTH INFRASTRUCTURE COMP 7,695 0 7,695 0 7,695 007000 PUBLIC HEALTH PREPAREDNESS BASE 127,735 0 127,735 0 127,735 0 127,735 0 127,735 0 127,735 0 127,735 0 127,735 0 127,735 0 127,735 0 127,735 0 127,735 0 16,477 0 <td>007000</td> <td>MINORITY AIDS INITIATIVE</td> <td>0</td> <td>0</td> <td>0</td> <td>. 0</td> <td>0</td>	007000	MINORITY AIDS INITIATIVE	0	0	0	. 0	0
007000 PUBLIC HEALTH PREPAREDNESS BASE 127,735 0 127,735 0 127,735 007000 RYAN WHITE 0 <td< td=""><td>007000</td><td>MINORITY INVOLVEMENT IN HIV/AIDS PROGRAM</td><td>0</td><td>0</td><td>0</td><td>0</td><td>0</td></td<>	007000	MINORITY INVOLVEMENT IN HIV/AIDS PROGRAM	0	0	0	0	0
007000 RYAN WHITE 0	007000	PH HEALTH INFRASTRUCTURE COMP	· ·	0	7,695	0	7,695
007000 RYAN WHITE-AIDS DRUG ASSIST PROG-ADMIN 16,477 0 16,477 0 16,477 007000 STATE OFFICE OF RURAL HEALTH 0 0 0 0 007000 STD FEDERAL GRANT - CSPS 0 0 0 0 007000 SYPHLIS ELIMINATION 0 0 0 0 007000 TOBACCO FAITH BASED PROJECT 0 0 0 0 007000 UNINITENDEDUNWANTED PREG-TEEN PREGNANCY PREV 30,987 0 30,987 0 007000 WIC BREASTFEEDING PEER COUNSELING 43,311 0 43,311 0 43,311 0 43,311 0 43,311 0 43,311 0 43,311 0 43,311 0 43,311 0 43,311 0 43,311 0 43,311 0 43,311 0 43,311 0 0 0 0 0 0 0 0 0 0 0 0 0 0 0 0 0 0 0	007000	PUBLIC HEALTH PREPAREDNESS BASE	127,735	0	127,735	0	127,735
007000 STATE OFFICE OF RURAL HEALTH 0 0 0 0 0 007000 STD FEDERAL GRANT - CSPS 0 0 0 0 0 007000 SYPHILIS ELIMINATION 0 0 0 0 0 007000 TOBACCO FAITH BASED PROJECT 0 0 0 0 0 007000 UNINTENDED/UNWANTED PREG-TEEN PREGNANCY PREV 30,987 0 30,987 0 30,987 007000 WIC BREASTFEEDING PEER COUNSELING 43,311 0 43,311 0 43,311 0 43,311 0 43,311 0 43,311 0	007000	RYAN WHITE	0	0	0	0	0
007000 STD FEDERAL GRANT - CSPS 0	007000	RYAN WHITE-AIDS DRUG ASSIST PROG-ADMIN	16,477	0	16,477	0	16,477
007000 SYPHILIS ELIMINATION 0 <td>007000</td> <td>STATE OFFICE OF RURAL HEALTH</td> <td>0</td> <td>0</td> <td>0</td> <td>0</td> <td>0</td>	007000	STATE OFFICE OF RURAL HEALTH	0	0	0	0	0
007000 TOBACCO FAITH BASED PROJECT 0 <	007000	STD FEDERAL GRANT - CSPS	0	0	0	0	0
007000 UNINTENDED/UNWANTED PREG-TEEN PREGNANCY PREV 30,987 0 30,987 0 30,987 007000 WIC BREASTFEEDING PEER COUNSELING 43,311 0 0 </td <td>007000</td> <td>SYPHILIS ELIMINATION</td> <td>0</td> <td>0</td> <td>0</td> <td>0</td> <td>0</td>	007000	SYPHILIS ELIMINATION	0	0	0	0	0
007000 WIC BREASTFEEDING PEER COUNSELING 43,311 0 43,311 0 43,311 007000 ADULT VIRAL HEPATITIS PREVENTION & SURVEILLANCE 0 0 0 0 0 007000 AIDS SURVEILLANCE 0 0 0 0 0 0 007000 CHRONIC DISEASE PREVENTION & HEALTH PROMOTION 8,000 0 8,000 0 8,000 007000 CHRONIC DISEASE PREVENTION & HEALTH PROMOTION 8,000 0 <td< td=""><td>007000</td><td>TOBACCO FAITH BASED PROJECT</td><td>U</td><td>0</td><td>0</td><td>0</td><td>0</td></td<>	007000	TOBACCO FAITH BASED PROJECT	U	0	0	0	0
007000 ADULT VIRAL HEPATITIS PREVENTION & SURVEILLANCE 0	007000	UNINTENDED/UNWANTED PREG-TEEN PREGNANCY PREV	30,987	0	30,987	0	30,987
007000 AIDS SURVEILLANCE 0	007000	WIC BREASTFEEDING PEER COUNSELING	43,311	0	43,311	0	43,311
007000 CHRONIC DISEASE PREVENTION & HEALTH PROMOTION 8,000 0 8,000 0 8,000 007000 COLORECTAL CANCER SCREENING 0 0 0 0 0 0 007000 ENHANCE COMPREHENSIVE PREVENTION PLANNING AND IMPL 0 0 0 0 0 0 007000 EPIDEMIOLOGY & LABORATORY CAPACITY HAI 0 28,675 0	007000	ADULT VIRAL HEPATITIS PREVENTION & SURVEILLANCE	0	0	0	0	0
007000 COLORECTAL CANCER SCREENING 0 <	007000		·	0	0	0	0
007000 ENHANCE COMPREHENSIVE PREVENTION PLANNING AND IMPL 0 0 0 0 0 007000 EPIDEMIOLOGY & LABORATORY CAPACITY HAI 0 0 0 0 0 007000 FGTF/AIDS MORBIDITY 0 0 0 0 0 007000 FGTF/FAMILY PLANNING-TITLE X 92,633 0 92,633 0 92,633 007000 HIV HOUSING FOR PEOPLE LIVING WITH AIDS 0 0 0 0 0 0 007000 HIV HOUSING FOR PEOPLE LIVING WITH AIDS 0 <td>007000</td> <td>CHRONIC DISEASE PREVENTION & HEALTH PROMOTION</td> <td>8,000</td> <td>0</td> <td>8,000</td> <td>0</td> <td>8,000</td>	007000	CHRONIC DISEASE PREVENTION & HEALTH PROMOTION	8,000	0	8,000	0	8,000
007000 EPIDEMIOLOGY & LABORATORY CAPACITY HAI 0 0 0 0 0 007000 FGTF/AIDS MORBIDITY 0 0 0 0 0 007000 FGTF/FAMILY PLANNING-TITLE X 92,633 0 92,633 0 92,633 007000 HIV HOUSING FOR PEOPLE LIVING WITH AIDS 0 0 0 0 0 007000 IMMUNIZATION FEDERAL GRANT ACTIVITY SUPPORT 28,675 0 28,675 0 28,675 0 28,675 0 28,675 0			0	0	0	0	0
007000 FGTF/AIDS MORBIDITY 0 0 0 0 0 007000 FGTF/FAMILY PLANNING-TITLE X 92,633 0 92,633 0 92,633 007000 HIV HOUSING FOR PEOPLE LIVING WITH AIDS 0 0 0 0 0 007000 IMMUNIZATION FEDERAL GRANT ACTIVITY SUPPORT 28,675 0 28,675 0 28,675 007000 MCH BGTF-GADSDEN SCHOOL CLINIC 0 0 0 0 0 0 007000 MEDICARE RURAL HOSPITAL FLEXIBILITY PROGRAM 0 0 0 0 0 0 007000 MINORITY AIDS INITIATIVE TCE COLLABORATIVE 0 0 0 0 0 0 007000 PHP - CITIES READINESS INITIATIVE 0 0 0 0 0 0 007000 PUBLIC HEALTH INFRASTRUCTURE 0 0 0 0 0 0 007000 RAPE PREVENTION & EDUCATION 0 0 0 0 0 0			-	0	0	0	0
007000 FGTF/FAMILY PLANNING-TITLE X 92,633 0 92,633 0 92,633 007000 HIV HOUSING FOR PEOPLE LIVING WITH AIDS 0 0 0 0 0 007000 IMMUNIZATION FEDERAL GRANT ACTIVITY SUPPORT 28,675 0 28,675 0 28,675 007000 MCH BGTF-GADSDEN SCHOOL CLINIC 0		EPIDEMIOLOGY & LABORATORY CAPACITY HAI		0	0	0	0
007000 HIV HOUSING FOR PEOPLE LIVING WITH AIDS 0 <td></td> <td></td> <td>_</td> <td></td> <td>0</td> <td>0</td> <td></td>			_		0	0	
007000 IMMUNIZATION FEDERAL GRANT ACTIVITY SUPPORT 28,675 0 28,675 0 28,675 007000 MCH BGTF-GADSDEN SCHOOL CLINIC 0 0 0 0 0 0 007000 MEDICARE RURAL HOSPITAL FLEXIBILITY PROGRAM 0 0 0 0 0 0 0 007000 MINORITY AIDS INITIATIVE TCE COLLABORATIVE 0			•		92,633	0	92,633
007000 MCH BGTF-GADSDEN SCHOOL CLINIC 0			-		. 0	0	=
007000 MEDICARE RURAL HOSPITAL FLEXIBILITY PROGRAM 0				_	28,675	0	
007000 MINORITY AIDS INITIATIVE TCE COLLABORATIVE 0 0 0 0 0 0 007000 PHP - CITIES READINESS INITIATIVE 0 0 0 0 0 0 0 007000 PUBLIC HEALTH INFRASTRUCTURE 0 0 0 0 0 0 0 0 007000 RAPE PREVENTION & EDUCATION 0		·			0	0	0
007000 PHP - CITIES READINESS INITIATIVE 0 0 0 0 0 007000 PUBLIC HEALTH INFRASTRUCTURE 0 0 0 0 0 0 007000 RAPE PREVENTION & EDUCATION 0 0 0 0 0 0 007000 RYAN WHITE - EMERGING COMMUNITIES 0 0 0 0 0 0 0 007000 RYAN WHITE-CONSORTIA 0			0		=		0
007000 PUBLIC HEALTH INFRASTRUCTURE 0			0	_	0	_	
007000 RAPE PREVENTION & EDUCATION 0 85,146			0	_	0	•	-
007000 RYAN WHITE - EMERGING COMMUNITIES 0 85,146 0 85,146 0 85,146 0 85,146 0 85,146 <td></td> <td></td> <td>0</td> <td></td> <td>-</td> <td>-</td> <td>·</td>			0		-	-	·
007000 RYAN WHITE-CONSORTIA 0 85,146 0 85,146 0 85,146 0 85,146 0 85,146 0 0 0 0 0 0 0 <t< td=""><td></td><td></td><td>0</td><td>_</td><td>-</td><td>_</td><td></td></t<>			0	_	-	_	
007000 STATEWIDE ASTHMA PROGRAM 0 85,146 0 85,146 0 85,146 0 85,146 0 0 0 0 0 <td< td=""><td></td><td>•</td><td>ŭ</td><td></td><td>•</td><td>_</td><td>ŭ</td></td<>		•	ŭ		•	_	ŭ
007000 STD PROGRAM INFERTILITY PREVENTION PROJECT (IPP) 0 0 0 0 0 0 007000 TEINER CHLOSIS CONTROLL FEDERAL CRANT 85,146 0 85,146 0 85,146			ŭ	-	•		-
007000 TEENAGE PREGNANCY PREVENTION REPLICATION 85,146 0 85,146 0 85,146			•		•	-	_
007000 TUDERGULOSIS CONTROL FEDERAL CRANT		• •	•		•	_	•
			•			_	

OKALOOSA COUNTY HEALTH DEPARTMENT Part II. Sources of Contributions to County Health Department

		State CHD Trust Fund (cash) T	County CHD rust Fund	Total CHD Trust Fund (cash)	Other Contribution	Total
3. FEDEI	RAL FUNDS - State					
007000	WIC ADMINISTRATION	871,597	0	871,597	0	871,597
015009	MEDIPASS WAIVER-HLTHY STRT CLIENT SERVICES	0	0	0	0	0
015009	MEDIPASS WAIVER-SOBRA	0	0	0	0	0
007055	ARRA FEDERAL GRANT - SCHEDULE C	0	0	0	0	0
015075	SUMMER FEEDING PROGRAM INSPECTIONS	1,000	0	1,000	0	1,000
015075	SCHOOL HEALTH	. 0	0	0	0	0
015075	SCHOOL HEALTH	0	0	0	0	0
015075	SCHOOL HEALTH	0	0	0	0	0
FEDERAL	FUNDS TOTAL	1,353,751	0	1,353,751	0	1,353,751
4. FEES A	ASSESSED BY STATE OR FEDERAL RULES - STATE					
001020	PUBLIC WATER ANNUAL OPER PERMIT	0	0	0	0	0
001020	NON-SDWA SYSTEM PERMIT	0	0	0	. 0	0
001020	SWIMMING POOLS	76,185	0	76,185	0	76,185
001020	BODY PIERCING	0	0	0	0	0
001020	MOBILE HOME AND PARKS	13,352	0	13,352	0	13,352
001020	BIOHAZARD WASTE PERMIT	0	0	0	0	0
001020	TANNING FACILITIES	4,892	0	4,892	0	4,892
001020	MIGRANT HOUSING PERMIT	0	0	0	0	0
001020	FOOD HYGIENE PERMIT	28,139	0	28,139	0	28,139
001020	PRIVATE WATER CONSTR PERMIT	0	0	0	0	0
001020	PUBLIC WATER CONSTR PERMIT	0	0	0	0	0
001020	SAFE DRINKING WATER	736	0	736	0	736
001092	OSDS PERMIT FEE	138,884	0	138,884	0	138,884
001092	AEROBIC OPERATING PERMIT	0	0	0	0	0
001092	NON SDWA LAB SAMPLE	0	0	0	0	0
001092	ENVIRONMENTAL HEALTH FEES	2,015	0	2,015	0	2,015
001092	I & M ZONED OPERATING PERMIT	0	0	0	0	0
001092	SEPTIC TANK SITE EVALUATION	0	0	0	0	0
001092	OSDS VARIANCE FEE	0	0	0	0	0
001092	OSDS REPAIR PERMIT	0	0	0	0	0
001170	LAB FEE CHEMICAL ANALYSIS	0	0	0	0	0
001170	NONPOTABLE WATER ANALYSIS	0	0	0	0	0
001170	WATER ANALYSIS-POTABLE	0	0	0	0	0
010304	MQA INSPECTION FEE	0	0	0	0	0
001206	CENTRAL OFFICE SURCHARGE	28,723	0	28,723	0	28,723
001093	CHD ON-LINE BILLING FEE	0	0	0	0	0
FEES ASS	SESSED BY STATE OR FEDERAL RULES TOTAL	292,926	0	292,926	0	292,926
5. OTHE	R CASH CONTRIBUTIONS - STATE					
010304	STATIONARY POLLUTANT STORAGE TANKS	0	0	0	0	0
090001	DRAW DOWN FROM PUBLIC HEALTH UNIT	-69,832	0	-69,832	0	-69,832
031005	CHDTF CASH TRANSFER	0	0	0	0	0
OTHER C	ASH CONTRIBUTIONS TOTAL	-69,832	0	-69,832	0	-69,832
6. MEDIO	CAID - STATE/COUNTY					
001056	MEDICAID PHARMACY	0	0 .	0	0	0
Version:	1					Page 3 of 7

OKALOOSA COUNTY HEALTH DEPARTMENT Part II. Sources of Contributions to County Health Department

		State CHD	County	Total CHD		
		Trust Fund	CHD	Trust Fund	Other	
C MEDDIC		(cash)	Trust Fund	(cash)	Contribution	Total
6. MEDIC	CAID - STATE/COUNTY					
001076	MEDICAID TB	0	0	0	0	0
001078	MEDICAID ADMINISTRATION OF VACCINE	0	21,473	21,473	0	21,473
001079	MEDICAID CASE MANAGEMENT	0	0	0	0	0
001081	MEDICAID CHILD HEALTH CHECK UP	0	0	0	0	0
001082	MEDICAID DENTAL	0	5,754	5,754	0	5,754
001083	MEDICAID FAMILY PLANNING	0	405,897	405,897	0	405,897
001087	MEDICAID STD	0	59,650	59,650	0	59,650
001089	MEDICAID AIDS	0	16,885	16,885	0	16,885
001147	MEDICAID HMO CAPITATION	0	0	0	0	0
001191	MEDICAID MATERNITY	0	0	0	0	0
001192	MEDICAID COMPREHENSIVE CHILD	0	20,298	20,298	0	20,298
001193	MEDICAID COMPREHENSIVE ADULT	0	42,469	42,469	0	42,469
001194	MEDICAID LABORATORY	0	0	0	0	0
001208	MEDIPASS \$3.00 ADM. FEE	0	0	0	0	0
001059	MEDICAID LOW INCOME POOL	0	2,050,416	2,050,416	0	2,050,416
001051	EMERGENCY MEDICAID	0	0	0	0	0
001058	MEDICAID - BEHAVIORAL HEALTH	0	0	0	0	0
001071	MEDICAID - ORTHOPEDIC	0	0	0	0	. 0
001072	MEDICAID - DERMATOLOGY	0	0	0	0	0
001075	MEDICAID - SCHOOL HEALTH CERTIFIED MATCH	0	0	0	0	0
001069	MEDICAID - REFUGEE HEALTH	0	0	0	0	0
001055	MEDICAID - HOSPITAL	0	0	0	0	0
001148	MEDICAID HMO NON-CAPITATION	0	0	0	0	0
001074	MEDICAID - NEWBORN SCREENING	0	0	0	0	0
001180	DENTAL MEDICAID HMO	0	0	0	0	0
MEDICAI	D TOTAL	0	2,622,842	2,622,842	0	2,622,842
7. ALLO	CABLE REVENUE - STATE					
018000	REFUNDS	0	0	0	0	0
037000	PRIOR YEAR WARRANT	0	. 0	-	•	0
038000	12 MONTH OLD WARRANT	0	0	0	0	0
		v	Ū	U	0	Ū
	BLE REVENUE TOTAL	0	0	. 0	0	0
8. OTHER	R STATE CONTRIBUTIONS NOT IN CHD TRUST FUND -	STATE				
	ADAP	0	0	0	562,121	562,121
	OTHER (SPECIFY)	0	0	0	0	0
	PHARMACY SERVICES	0	0	0	96,057	96,057
	TB SERVICES	0	0	0	0	0
	STD SERVICES	0	0	0	. 0	0
	WIC FOOD	0	0	0	3,570,779	3,570,779
	DENTAL SERVICES	0	. 0	0	0	0
	OTHER (SPECIFY)	0	0	0	0	0
	LABORATORY SERVICES	0	0	0	54,377	54,377
	IMMUNIZATION SERVICES	0	0	0	464,082	464,082
	CONSTRUCTION/RENOVATION	0	0	0	0	0
OTHER S	TATE CONTRIBUTIONS TOTAL	0	0	0	4,747,416	4,747,416

OKALOOSA COUNTY HEALTH DEPARTMENT Part II. Sources of Contributions to County Health Department

983.5		State CHD Trust Fund (cash)	County CHD Trust Fund	Total CHD Trust Fund (cash) C	Other Contribution	Total
9. DIREC	T LOCAL CONTRIBUTIONS - BCC/TAX DISTRICT					
008010	CONTRIBUTION FROM CITY GOVERNMENT	0	0	0	0	0
008020	CONTRIBUTION FROM HEALTH CARE TAX NOT THRU BCC	0	0	0	0	0
008040	BCC GRANT/CONTRACT	0	0	0	0	0
008030	CONTRIBUTION FROM HEALTH CARE TAX	0	0	0	0	0
008034	BCC CONTRIBUTION FROM GENERAL FUND	0	601,661	601,661	0	601,661
DIRECT (COUNTY CONTRIBUTION TOTAL	0	601,661	601,661	0	601,661
10. FEES	AUTHORIZED BY COUNTY ORDINANCE OR RESOLUTI	ION - COUNTY				
001060	CHD SUPPORT POSITION	0	0	0	0	0
001077	RABIES VACCINE	0	0	0	0	0
001077	PERSONAL HEALTH FEES	0	130,027	130,027	0	130,027
001077	CHILD CAR SEAT PROG	0	0	0	0	0
001077	AIDS CO-PAYS	0	0	0	0	0
001094	ADULT ENTER. PERMIT FEES	0	0	0	0	0
001094	LOCAL ORDINANCE FEES	0	146,122	146,122	0	146,122
001114	NEW BIRTH CERTIFICATES	0	46,630	46,630	0	46,630
001115	VITAL STATISTICS - DEATH CERTIFICATE	0	131,712	131,712	0	131,712
001117	VITAL STATS-ADM. FEE 50 CENTS	0	3,880	3,880	0	3,880
001073	CO-PAY FOR THE AIDS CARE PROGRAM	0	0	0	0	0
001025	CLIENT REVENUE FROM GRC	0	0	0	0	0
001040	CELL PHONE ADMINISTRATIVE FEE	0	0	0	0	0
FEES AUT	THORIZED BY COUNTY TOTAL	0	458,371	458,371	0	458,371
11. OTHE	R CASH AND LOCAL CONTRIBUTIONS - COUNTY					
001009	RETURNED CHECK ITEM	0	0	0	0	0
001029	THIRD PARTY REIMBURSEMENT	0	669,491	669,491	0	669,491
001029	HEALTH MAINTENANCE ORGAN. (HMO)	0	0	0	0	0
001054	MEDICARE PART D	0	0	0	0	0
001077	RYAN WHITE TITLE II	0	0	0	0	0
001090	MEDICARE PART B	0	5,000	5,000	0	5,000
001190	HEALTH MAINTENANCE ORGANIZATION	0	0	0	0	0
005040	INTEREST EARNED	0	0	0	0	0
005041	INTEREST EARNED-STATE INVESTMENT ACCOUNT	0	19,798	19,798	0	19,798
007010	U.S. GRANTS DIRECT	0	333,533	333,533	0	333,533
008050	SCHOOL BOARD CONTRIBUTION	0	0	0	0	0
008060	SPECIAL PROJECT CONTRIBUTION	0	0	0	0	0
010300	SALE OF GOODS AND SERVICES TO STATE AGENCIES	0	0	0	0	0
010301	EXP WITNESS FEE CONSULTNT CHARGES	0	0	0	0	0
010405	SALE OF PHARMACEUTICALS	0	0	0	0	0
010409	SALE OF GOODS OUTSIDE STATE GOVERNMENT	0	0	0	0	0
011001	HEALTHY START COALITION CONTRIBUTIONS	0	180,869	180,869	0	180,869
011007	CASH DONATIONS PRIVATE	0	0	0	0	0
012020	FINES AND FORFEITURES	0	0	0	0	0
012021	RETURN CHECK CHARGE	0	0	0	0	0
028020	INSURANCE RECOVERIES-OTHER	0	0	0	0	0
090002	DRAW DOWN FROM PUBLIC HEALTH UNIT	0	-99,994	-99,994	0	-99,994
011000	GRANT-RW PT C CLIENT PAYMENTS	0	3,900	3,900	0	3,900

ATTACHMENT IL

OKALOOSA COUNTY HEALTH DEPARTMENT Part II. Sources of Contributions to County Health Department

e de la companya de l		State CHD rust Fund (cash)	County CHD Trust Fund	Total CHD Trust Fund	Other Contribution	Total
11. OTHE	ER CASH AND LOCAL CONTRIBUTIONS - COUNTY	(0.0011)	trust cure	(eash)	Contribution	Total
011000	DIRECT-ARROW	0	0	0	0	0
011000	GRANT-DIRECT	0	0	0	0	0
011000	GRANT DIRECT-ARROW	0	0	0	0	0
011000	GRANT DIRECT-HEALTH CARE DISTRICT PAHOKEE	0	0	0	0	0
011000	GRANT-DIRECT	0	0	0	0	0
011000	GRANT-DIRECT	0	0	0	0	0
011000	GRANT DIRECT-NOVA UNIVERSITY CHD TRAINING	0	0	0	0	0
011000	GRANT DIRECT-COUNTY HEALTH DEPARTMENT DIRECT SERVIC	ES 0	0	0	0	0
011000	GRANT-DIRECT	0	0	0	0	0
011000	GRANT-DIRECT	0	0	0	0	0
011000	GRANT DIRECT-QUANTUM DENTAL	0	0	. 0	0	0
011000	GRANT-DIRECT	0	0	0	0	0
011000	GRANT-DIRECT	0	0	0	0	0
010402	RECYCLED MATERIAL SALES	0	0	0	0	0
010303	FDLE FINGERPRINTING	0	. 0	0	0	0
007050	ARRA FEDERAL GRANT	0	0	0	0	0
001010	RECOVERY OF BAD CHECKS	0	0	0	0	0
008065	FCO CONTRIBUTION	0	0	0	0	0
011006	RESTRICTED CASH DONATION	0	0	0	0	0
028000	INSURANCE RECOVERIES	0	0	0	0	0
001033	CMS MANAGEMENT FEE - PMPMPC	0	0	0	0	0
010400	SALE OF GOODS OUTSIDE STATE GOVERNMENT	0	0	0	0	0
010500	REFUGEE HEALTH	0	0	0	0	0
005045	INTEREST EARNED-THIRD PARTY PROVIDER	. 0	0	0	0	0
005043	INTEREST EARNED-CONTRACT/GRANT	, 0	0	0	0	0
010306	DOH/DOC INTERAGENCY AGREEMENT	0	0	0	0	0
001053	MEDICARE - PART A	0	0	0	0	0
011002	ARRA FEDERAL GRANT - SUB-RECIPIENT	0	0	0	0	0
011004	LOW INCOME POOL - SUBRECIPIENT	0	0	0	0	0
001003	WIRE TRANSFER FEE	0	0	0	0	0
	ASH AND LOCAL CONTRIBUTIONS TOTAL	0	1,112,597	1,112,597	0	1,112,597
12. ALLO	CABLE REVENUE - COUNTY					
018000	REFUNDS	0	0	0	0	0
037000	PRIOR YEAR WARRANT	0	0	0	0	0
038000	12 MONTH OLD WARRANT	0	0	0	0	0
001053	CLIENT REVENUE FROM NCO	0	0	0	0	0
COUNTY	ALLOCABLE REVENUE TOTAL	0	0	0	0	0
13. BUILI	DINGS - COUNTY					
	ANNUAL RENTAL EQUIVALENT VALUE	0	0	0	440,412	440,412
	OTHER - JANITORIAL SERVICES	0	0	0	36,774	36,774
	UTILITIES	0	0	0	0	0
	BUILDING MAINTENANCE	0	0	0	0	0
	GROUNDS MAINTENANCE	0	0	0	0	0
	INSURANCE	0	0	0	0	0
	OTHER - ESCAMBIA CTY UNITED WAY 211 SYSTEM	0	0	0	10,000	10,000

OKALOOSA COUNTY HEALTH DEPARTMENT Part II. Sources of Contributions to County Health Department

	State CHD Trust Fund (cash)	County CHD Trust Fund	Total CHD Trust Fund (cash)	Other Contribution	Total
BUILDINGS TOTAL	0	0	0	487,186	487,186
14. OTHER COUNTY CONTRIBUTIONS NOT IN CHD TRUST FUNI	O - COUNTY				
EQUIPMENT/VEHICLE PURCHASES	0	0	0	0	0
VEHICLE INSURANCE	0	0	0	0	0
VEHICLE MAINTENANCE	0	0	0	0	0
OTHER COUNTY CONTRIBUTION (SPECIFY)	0	0	0	0	0
OTHER COUNTY CONTRIBUTION (SPECIFY)	0	0	0	0	0
OTHER COUNTY CONTRIBUTIONS TOTAL	0	0	0	0	0
GRAND TOTAL CHD PROGRAM	3,348,487	4,795,471	8,143,958	5,234,602	13,378,560

Working Copying ATTACHMENT II. OKALOOSA COUNTY HEALTH DEPARTMENT

Part III. Planned Staffing, Clients, Services, And Expenditures By Program Service Area Within Each Level Of Service
October 1, 2013 to September 30, 2014

				Qu	arterly Expe	iditure Plan				
	FTE's		Services/	1st	2nd	3rd	4th			Grand
	(0,00)	Units	Visits		(Whole dolla	irs only)		State	County	Total
A COMMUNICADI E DICEACE CONTRO	т.									
A. COMMUNICABLE DISEASE CONTRO		2 001	1 566	62.016	64 224	66 007	70,813	87,222	168,838	256,060
IMMUNIZATION (101)	3.90	3,891	4,566	63,916	54,334	66,997	121,241	100,017	425,386	•
STD (102)	8.69	1,802	2,924	140,255	119,126	144,781	8,086	•	14,526	525,403
HIV/AIDS PREVENTION (03A1)	0.71	85	108	9,548	8,161	9,651	8,080	20,920	14,320	35,446
HIV/AIDS SURVEILLANCE (03A2)	0.00	0	0	0	0	0		0		0
HIV/AIDS PATIENT CARE (03A3)	6.76	192	2,245	180,996	148,362	209,043	174,511	257,409	455,503	712,912
ADAP (03A4)	0.44	96	586	5,940	5,076	6,002	5,031	22,049	0	22,049
TB CONTROL SERVICES (104)	2.23	111	225	32,100	27,129	33,686	28,194	100,572	20,537	121,109
COMM. DISEASE SURV. (106)	6.43	0	1,557	76,241	64,934	77,954	65,301	94,422	190,008	284,430
HEPATITIS PREVENTION (109)	0.18	9	9	1,738	1,486	1,757	1,472	6,453	0	6,453
PUBLIC HEALTH PREP AND RESP (116)	3.89	0	154	71,951	60,643	76,210	63,772	154,997	117,579	272,576
REFUGEE HEALTH (118)	0.00	0	0	0	0	0	0	0	0	0
VITAL STATISTICS (180)	2.60	8,474	20,799	33,203	27,860	35,689	29,854	0	126,606	126,606
COMMUNICABLE DISEASE SUBTOTAL	35.83	14,660	33,173	615,888	517,111	661,770	568,275	844,061	1,518,983	2,363,044
B. PRIMARY CARE:										
CHRONIC DISEASE SERVICES (210)	0.66	0	59	10,771	9,023	11,642	9,736	8,000	33,172	41,172
TOBACCO PREVENTION (212)	2.13	0	410	42,422	35,481	46,062	38,517	162,482	0	162,482
WIC (21W1)	22.76	7,896	58,851	305,188	258,338	318,630	266,738	1,148,894	0	1,148,894
WIC BREASTFEEDING PEER COUNSELING (21W	/2) 2.32	0	3,981	21,390	18,154	22,136	18,535	80,215	0	80,215
FAMILY PLANNING (223)	13.85	3,641	7,169	221,968	188,520	229,165	191,908	177,199	654,362	831,561
IMPROVED PREGNANCY OUTCOME (225)	0.00	0	0	0	0	0	. 0	0	0	0
HEALTHY START PRENATAL (227)	1.66	175	699	141,465	0	0	0	3,740	137,725	141,465
COMPREHENSIVE CHILD HEALTH (229)	0.63	444	541	12,256	10,424	12,600	10,552	0	45,832	45,832
HEALTHY START INFANT (231)	0.61	132	478	43,144	0	0	0	0	43,144	43,144
SCHOOL HEALTH (234)	4.55	0	210,584	84,844	70,979	92,059	76,984	324,866	.0	324,866
COMPREHENSIVE ADULT HEALTH (237)	17.49	1,905	5,996	355,688	296,686	389,572	325,684	0	1,367,630	1,367,630
COMMUNITY HEALTH DEVELOPMENT (238)	0.66	0	344	17,568	14,873	18,326	15,342	56,538	9,571	66,109
DENTAL HEALTH (240)	7.99	1,941	5,055	183,080	154,879	191,549	160,346	145,438	544,416	689,854
PRIMARY CARE SUBTOTAL	75.31	16,134	294,167	1,439,784	1,057,357	1,331,741	1,114,342	2,107,372	2,835,852	4,943,224
C. ENVIRONMENTAL HEALTH:										
Water and Onsite Sewage Programs										
COASTAL BEACH MONITORING (347)	0.26	506	539	4,627	3,908	8,887	8,411	25,833	0	25,833
LIMITED USE PUBLIC WATER SYSTEMS (357)	0.09	0	18	1,562	1,336	1,579	1,323		0	5,800
PUBLIC WATER SYSTEM (358)	0.00	0	0	0	0	0	0		0	0
PRIVATE WATER SYSTEM (359)	0.00	0	0	0	0	0	0		0	0
INDIVIDUAL SEWAGE DISP. (361)	4.37	800	1,761	74,756	63,045	79,029	66,135		141,548	282,965
	4.72	1,306	2,318	80,945	68,289	89,495	75,869	•	141,548	314,598
Group Total Facility Programs	1.72	.,	_,5.0	55,715	00,207	22,120	,	,	,	',+ > 0
FOOD HYGIENE (348)	1.78	154	677	33,117	27,958	34,886	29,197	29,954	95,204	125,158
BODY PIERCING FACILITIES SERVICES (349)	0.00	0	0	0	0	0	0		0	0
GROUP CARE FACILITY (351)	0.47	129	202	7,430	6,349	7,509	6,292		22,719	27,580
MIGRANT LABOR CAMP (352)	0.00	0	0	0	0,5 .5	0	0,2,2		0	0
MIGICALLI PUDOK CUMI (202)	0.00	•	J	J	J	J	v	J	J	v

Working Copying ATTACHMENT II. OKALOOSA COUNTY HEALTH DEPARTMENT

Part III. Planned Staffing, Clients, Services, And Expenditures By Program Service Area Within Each Level Of Service
October 1, 2013 to September 30, 2014

					arterly Expe		44 A			4.0
	FTE's (0.00)	Clients Units	Services/ Visits	1st	2nd (Whole dolls	3rd ars only)	4th	State	County	Grand Total
C. ENVIRONMENTAL HEALTH:		•								
Facility Programs										
HOUSING, PUBLIC BLDG SAFETY, SANITATION (353\0.00	0	0	0	0	0	0	0	0	0
MOBILE HOME AND PARKS SERVICES (354)	0.58	123	347	10,469	8,869	6,078	7.138	32,554	0	32,554
SWIMMING POOLS/BATHING (360)	2.80	407	1,323	33,079	26,585	38,890	72,291	99,218	71,627	170,845
BIOMEDICAL WASTE SERVICES (364)	0.00	0	0	0	0	0	0	0	0	0
TANNING FACILITY SERVICES (369)	0.07	20	47	941	804	951	797	906	2,587	3,493
Group Total	5.70	833	2,596	85,036	70,565	88,314	115,715	167,493	192,137	359,630
Groundwater Contamination			·	ŕ			,	•	•	,
STORAGE TANK COMPLIANCE (355)	0.00	0	0	0	0	0	0	0	0	0
SUPER ACT SERVICE (356)	0.16	27	31	2,998	2,531	3,162	2,646	11,337	0	11,337
Group Total	0.16	27	31	2,998	2,531	3,162	2,646	11,337	0	11,337
Community Hygiene										
TATTOO FACILITIES SERVICES	0.00	0	0	0	0	0	0	0	0	0
COMMUNITY ENVIR. HEALTH (345)	0.00	0	0	0	0	0	0	0	0	0
INJURY PREVENTION (346)	0.00	0	0	0	0	0	0	0	0	0
LEAD MONITORING SERVICES (350)	0.00	0	0	0	0	0	0	0	0	0
PUBLIC SEWAGE (362)	0.00	0	0	0	0	0	0	0	0	0
SOLID WASTE DISPOSAL (363)	0.00	0	0	0	0	0	0	0	0	0
SANITARY NUISANCE (365)	0.27	104	264	4,432	3,787	4,479	3,753	16,451	0	16,451
RABIES SURVEILLANCE/CONTROL SERVICES (366)1.78	507	1,285	28,212	23,767	29,929	25,043	0	106,951	106,951
ARBOVIRUS SURVEILLANCE (367)	0.00	0	0	0	0	0	0	0	0	0
RODENT/ARTHROPOD CONTROL (368)	0.00	0	0	0	0	0	0	0	0	0
WATER POLLUTION (370)	0.00	0	0	0	0	0	0	0	0	. 0
INDOOR AIR (371)	0.00	0	0	0	0	0	0	0	0	0
RADIOLOGICAL HEALTH (372)	0.00	0	0	0	0	0	0	0	0	0
TOXIC SUBSTANCES (373)	0.00	0	0	0	0	0	0	0	0	0
Group Total	2.05	611	1,549	32,644	27,554	34,408	28,796	16,451	106,951	123,402
ENVIRONMENTAL HEALTH SUBTOTAL	12.63	2,777	6,494	201,623	168,939	215,379	223,026	368,331	440,636	808,967
D. NON-OPERATIONAL COSTS:										
NON-OPERATIONAL COSTS (599)	0.00	0	0	0	0	0	0	0	0	0
ENVIRONMENTAL HEALTH SURCHARGE (399)	0.00	0	0	6,441	4,764	9,573	7,945	28,723	0	28,723
NON-OPERATIONAL COSTS SUBTOTAL	0.00	0	0	6,441	4,764	9,573	7,945	28,723	0	28,723
TOTAL CONTRACT	123.77	33,571	333,834	2,263,736	1,748,171	2.218.463	1,913,588	3.348.487	4,795,471	8,143,958

OKALOOSA COUNTY HEALTH DEPARTMENT

CIVIL RIGHTS CERTIFICATE

The applicant provides this assurance in consideration of and for the purpose of obtaining federal grants, loans, contracts (except contracts of insurance or guaranty), property, discounts, or other federal financial assistance to programs or activities receiving or benefiting from federal financial assistance. The provider agrees to complete the Civil Rights Compliance Questionnaire, DH Forms 946 A and B (or the subsequent replacement if adopted during the contract period), if so requested by the department.

The applicant assures that it will comply with:

- 1. Title VI of the Civil Rights Act of 1964, as amended, 42 U.S.C., 2000 Et seq., which prohibits discrimination on the basis of race, color or national origin in programs and activities receiving or benefiting from federal financial assistance.
- 2. Section 504 of the Rehabilitation Act of 1973, as amended, 29 U.S.C. 794, which prohibits discrimination on the basis of handicap in programs and activities receiving or benefiting from federal financial assistance.
- 3. Title IX of the Education Amendments of 1972, as amended, 20 U.S.C. 1681 et seq., which prohibits discrimination on the basis of sex in education programs and activities receiving or benefiting from federal financial assistance.
- 4. The Age Discrimination Act of 1975, as amended, 42 U.S.C. 6101 et seq., which prohibits discrimination on the basis of age in programs or activities receiving or benefiting from federal financial assistance.
- 5. The Omnibus Budget Reconciliation Act of 1981, P.L. 97-35, which prohibits discrimination on the basis of sex and religion in programs and activities receiving or benefiting from federal financial assistance.
- 6. All regulations, guidelines and standards lawfully adopted under the above statutes. The applicant agrees that compliance with this assurance constitutes a condition of continued receipt of or benefit from federal financial assistance, and that it is binding upon the applicant, its successors, transferees, and assignees for the period during which such assistance is provided. The applicant further assures that all contracts, subcontractors, subgrantees or others with whom it arranges to provide services or benefits to participants or employees in connection with any of its programs and activities are not discriminating against those participants or employees in violation of the above statutes, regulations, guidelines, and standards. In the event of failure to comply, the applicant understands that the grantor may, at its discretion, seek a court order requiring compliance with the terms of this assurance or seek other appropriate judicial or administrative relief, to include assistance being terminated and further assistance being denied.

ATTACHMENT IV

OKALOOSA COUNTY HEALTH DEPARTMENT

FACILITIES UTILIZED BY THE COUNTY HEALTH DEPARTMENT

Facility <u>Description</u>	<u>Location</u>	Owned By
Okaloosa CHD	221 Hospital Dr NE Fort Walton Beach, FL 32548	Okaloosa County
	810 E. James Lee Blvd Crestview, FL 32536	Okaloosa County

ATTACHMENT V

OKALOOSA COUNTY HEALTH DEPARTMENT

SPECIAL PROJECTS SAVINGS PLAN

IDENTIFY THE AMOUNT OF CASH THAT IS ANTICIPATED TO BE SET ASIDE ANNUALLY FOR THE PROJECT.

CONTRACT YEAR	5	STATE	2	COUNTY	<u>TOTAL</u>
2009-2010	\$	147,562	\$	86,515	\$ 234,077
2010-2011	\$				-
2011-2012	\$		\$		\$
2012-2013	\$		\$		\$
2013-2014	\$	-	\$	 	\$ -
PROJECT TOTAL	\$	147,562	\$	86,515	\$ 234,077

SPECIAL PROJECT CONSTRUCTION/RENOVATION PLAN

PROJECT NAME:	Okaloosa CHD Renovation of the Fort Walton Beach Facility
LOCATION/ ADDRESS:	221 Hospital Dr NE, Fort Walton Beach, FL 32548
PROJECT TYPE:	NEW BUILDING ROOFING RENOVATION X PLANNING STUDY NEW ADDITION OTHER
SQUARE FOOTAGE:	3500
PROJECT SUMMARY: Describe	e scope of work in reasonable detail.

Project ID 81146100

This is a renovation intended to repair and renovate the main lobby/entryway of the Fort Walton Beach facility and to refurbish 11 bathrooms. This project will be managed by the ODC. The main lobby/entryway has a lighting problem that cannot be fixed without taking down the ceiling. The project includes repairing damaged walls and replacing old flooring. The 11 bathrooms are in a serious state of disrepair since most are at least 30 years old. In addition, 3 of the women's bathrooms need to be redesigned to eliminate a safety risk when opening the entry door to the bathroom. Fixtures will be upgraded to energy-efficient/water saving devices that will ultimately save the CHD in utility costs. The OCHD is requesting \$320,000 of authority from GAFR 30 14XXXXX for design and construction costs.

ESTIMATED PROJECT INFORMATION: START DATE (initial expenditure of funds): COMPLETION DATE: DESIGN FEES: CONSTRUCTION COSTS: FURNITURE/EQUIPMENT TOTAL PROJECT COST: COST PER SQ FOOT: START DATE (initial expenditure of funds): October-11 January-14 Say,018 234,077 Superior of the project of the project of funds: COST PER SQ FOOT: START DATE (initial expenditure of funds): October-11 Say,018 COST PER SQ FOOT: START DATE (initial expenditure of funds): October-11 Say,018 Superior of funds): October-11 Say,018 Superior of funds): Superior of funds (initial expenditure of funds (initial expe

Special Capital Projects are new construction or renovation projects and new furniture or equipment associated with these projects and mobile health vans.

ATTACHMENT V

OKALOOSA COUNTY HEALTH DEPARTMENT

SPECIAL PROJECTS SAVINGS PLAN

IDENTIFY THE AMOUNT OF CASH THAT IS ANTICIPATED TO BE SET ASIDE ANNUALLY FOR THE PROJECT.

CONTRACT YEAR	STATE	COUNTY	<u>TOTAL</u>
2009-2010	\$ 30,199	\$ 17,706	\$ 47,905
2010-2011	\$ 	 	 -
2011-2012	\$ 68,702	\$ 49,873	\$ 118,575
2012-2013	\$ 47,477	\$ 58,523	\$ 106,000
2013-2014	\$	\$	\$
PROJECT TOTAL	\$ 146,378	\$ 126,102	\$ 272,480

SPECIAL PROJECT CONSTRUCTION/RENOVATION PLAN

PROJECT NAME:	Okaloosa CHD Renovation of the Crestview Facility	_
LOCATION/ ADDRESS:	810 E. James Lee Blvd, Crestview, FL 32536	
PROJECT TYPE:	NEW BUILDING ROOFING RENOVATION X PLANNING STUDY NEW ADDITION OTHER	
SQUARE FOOTAGE:	3700	
PROJECT SUMMARY: Describe	e scope of work in reasonable detail.	

Project ID 81146200

This is a renovation intended to improve the space utilization of an existing facility of the OCHD in order to accommodate the growing needs of Clinical Services, WIC and Environmental Health programs. This project will be managed by the ODC. The renovation will involve changes to existing walls and doors, renovation of aged bathrooms, flooring, etc. The OCHD is requesting \$250,000 of authority from GAFR 30 14XXXX for design and construction costs.

ESTIMATED PROJECT INFORMATION:

START DATE (initial expenditure of funds):		June-12
COMPLETION DATE:	_	October-13
DESIGN FEES:	\$	25,425
CONSTRUCTION COSTS:	\$	272,480
FURNITURE/EQUIPMENT	\$_	
TOTAL PROJECT COST:	\$_	297,905
COST PER SQ FOOT:	\$	80.51491351

Special Capital Projects are new construction or renovation projects and new furniture or equipment associated with these projects and mobile health vans.

EXHIBIT B

CONTRACT, LEASE, AGREEMENT CONTROL FORM

Date:

10/23/12

CONTRACT # C97-0025-HD

FLORIDA DEPARTMENT OF HEALTH

OKALOOSA CO. HEALTH OPERATION FUNDING

EXPIRES: 09/30/2013

Contract/Lease Control #: C97-0025-HD

Bid #: N/A

Contract/Lease Type: CONTRACT

Award To/Lessee: FL DEPT OF HEALTH/OKALOOSA COUNTY HEALTH DEPT

Lessor:

Effective Date: 10/1/2004

Term: EXPIRES, 9/30/20/3

Description of Contract/Lease: HEALTH DEPT FUNDING

Department Manager:

HEALTH DEPARTMENT

Department Monitor: K. CHAPMAN

Monitor's Telephone #: 833-9240

Monitor's FAX #: 833-9252

Date Closed:

Mission:

To protect, promote & improve the health of all people in Florida through integrated state, county & community efforts.



Rick Scott Governor

John H. Armstrong, MD, FACS State Surgeon General & Secretary

Vision: To be the Healthlest State in the Nation

August 22, 2013

The Honorable Don Amunds, Chairman Okaloosa Board of County Commissioners 302 N Wilson Street, Suite 203 Crestview, FL 32536

Dear Chairman Amunds:

Enclosed is the report of activities and expenditures of the Florida Department of Health in Okaloosa County for the periods October 1, 2012 through June 30, 2013. Chapter 154, F.S., and the contract between the Department of Health and Okaloosa County require these reports be submitted on a quarterly basis.

These reports are made up of the following sub-reports produced by the Department's Contract Management System.

- 1. DE 385 "Contract Management Variance Report" which compares the planned services, clients/units, FTEs and expenditures with actual figures.
- 2. DE 580 "Analysis of Fund Equities" shows total CHD year-to-date revenues, expenditures, beginning cash balance and year-to-date equity. In accordance with Chapter 154, this report also splits cash balances/equity into state and county components.

If you have any questions, please feel free to contact Susan Wagner at 833-9233 extension 2137.

Sincerely,

Karen A. Chapman, M.D., M.P.H.

Director

Enclosure(s)

YOUTUBE: fldoh

een, Laura T

From:

Chapman, Karen A

Sent:

Tuesday, July 02, 2013 2:31 PM

To:

Ziegler, Carolyn H; Green, Laura T

Cc:

Harty, Donna L

Subject:

Standing Delegation

The situation with my Dad is deteriorating and I think I better have a standing delegation since I don't know when I'll have to leave. So here it is:

Carrie Ziegler is the delegated authority including signatory in the event of my absence from work due to this family medical emergency. In the event Carrie is out of the office or off, Laura Green is the delegated authority including signatory.

I'll keep you posted.

Karen A. Chapman, MD, MPH

Director
Florida Department of Health
Okaloosa County
www.HealthyOkaloosa.com
221 Hospital Drive, NE Fort Walton Beach, FL 32548
office (850) 833-9245
fax (850) 833-9252

LIKE US on Facebook FLDepartment of Health FOLLOW US on Twitter @HealthyFla

DOH Online Newsroom http://newsroom.doh.state.fl.us

Please note: FL has a very broad public records law. Most written communication to or from state officials regarding state business are public records available to the public and the media upon request. Your email communication may therefore be subject to public disclosure.

Contract Management System

Variance Report Okaloosa CHD for Report Period 10/2012 to 6/2013

Run date: 07/22/2013

그 그래도 얼마를 하는데 됐다면요?		TES	#492 v. v. HU, KS, bor	Clie	nts or Units		Visits o	rServic	es	Expe	nditures	Marie Se	
Program Component / Title	Reported	Planned	Percent Variance	Reported	Planned	Percent Variance	Reported	Planned	Percent Variance	Reported	Planned	Percent Variance	
1 Immunization	3.82	4.18	-8.61	2,387	4,125	-42.13	3,020	5,250	-42.48	\$157,265	\$161,177	-2.43	
2 Sexually Trans. Dis.	8.55	7.42	15.23	1,226	1,425	-13.96	2,130	2,625	-18.86	\$351,383	\$349.889	0.43	
3 AIDS	7.35	6.39	15.02	151	249	-39.36	2,364	1.685	40.30	\$489,185	\$491,471	-0.47	
4 Tuberculosis	2.44	1.88	29.79	85	19	347.37	180	412	-56.31	\$102,383	\$104,849	-2.35	
6 Comm. Dis. Surv.	6.61	6.42	2.96	0	0		962	750	28.27	\$198,994	\$200,277	-0.64	
9 Hepatitis	0.21	0.10	110.00	8	19	-57.89	8	75	-89.33	\$4,565	\$5,577	-18.15	
16 Preparedness and Response	3.94	3.00	31.33	0	0		147	38	286.84	\$255,367	\$238,177	7.22	
80 Vital Records	2.61	2.60	0.38	5,828	6,112	-4.65	14,548	16,200	-10.20	\$91,889	\$236,177 \$91,776	0.12	
Communicable Disease Total	35.53	31.99	11.07	9,685	11,949	-18.95	23,359	27,035	-13,60	\$1,651,029	\$1,643,193	0.12	
10 Chronic Disease Prevention Pro	0.68	0.70	-2.86	0	0	What take	55			\$37,751	10.10		
12 Tobacco Use Intervention	2.33	2.58	-9.69	0	0		322	1,125	-71.38	\$110.516	\$29,662	27.27	
21 WIC	25.23	24.26	4.00	7,896	7,575	4.24	48.866	27.375	78.51	\$902,070	\$112,024	-1.35	
23 Family Planning	12.25	12.33	-0.65	2,182	2,850	-23.44	5.366	5,700	-5.86	\$502,070 \$561,294	\$922,731	-2.24	
25 Improved Pregnancy Outcome	0.00	0.00		0	0		0.500		-5.00		\$540,402	3.87	
27 Healthy Start Prenatal	6.62	6.65	-0.45	686	900	-23.78	3.099	0	-73.51	\$0	\$0		
29 Comprehensive Child Health	0.62	0.44	40.91	234	300	-22.00	325	11,700		\$274,045	\$275,396	-0.49	
31 Healthy Start Child	2.81	2.58	8.91	367	1,012	-63.74	1,735	450	-27.78	\$25,494	\$25,803	-1.20	
34 School Health	4.86	4.55	6.81	0	7.012	-03.14	177,224	7,275	-76.15	\$111,397	\$122,469	-9.04	
37 Comprehensive Adult Health	15.99	15.88	0.69	1,110	1,500	-26.00	4,285	182,250	-2.76	\$241,944	\$242,480	-0.22	
38 Community Health Development	0.68	0.54	25.93	1,110	0.500	-20.00		6,750	-36.52	\$820,472	\$825,794	-0.64	
40 Dental Health	8.08	8.10	-0.25	1,220	1,449	-15.80	303	0		\$46,697	\$47,300	-1.28	
Primary Care Total	80.15	78.61	-0.25 1.96	13,695	and the same same		3,856	3,570	8.01	\$542,444	\$526,302	3.07	
Water & Onsite Sewage		Same Same	document in the later, and the	eniem, Kimahaga T	15,586	-12.13	245,436	246,195	-0.31	\$3,674,123	\$3,670,363	0.10	
Facility Programs	4.91	4.78	2.72	963	920	4.67	1,719	1,991	-13.66	\$239,796	\$244,250	-1.82	
· ·	6.16	5.34	15.36	562	746	-24.66	1,708	2,388	-28.48	\$273,393	\$264,327	3.43	
Groundwater Contamination Program	0.17	0.16	6.25	26	20	30.00	29	38	-23.68	\$9,692	\$8,999	7.70	
Community Hygiene	2.11	1.81	16.57	492	682	-27.86	1,245	1,305	-4.60	\$91,394	\$94,848	-3.64	
Environmental Health Total	13.35	12.09	10.42	2,043	2,368	-13.72	4,701	5,722	-17.84	\$614,274	\$612,424	0.30	
Grand Total	129.03	122.69	5.17	25,423	29,903	-14.98	273,496	278,952	-1.96	\$5,939,427	\$5,925,980	0.23	

Contract Management System

Analysis of Fund Equities

Okaloosa County for Report Period 7/2012 to 6/2013

Run date: 08/14/2013

und Balance 07/		State (\$277.917.90)	County (\$013.264.41)	Tota
evenue Contrac		(\$377,817.80)	(\$913,264.41)	(\$1,291,082.21)
Communicable				
		** -*		***
001009	Debit Memo - Bad Checks	\$0.00	\$8.05	\$8.05
001029	3rd Party Reimbursements	\$0.00	(\$43,599.04)	(\$43,599.04)
001077	Clinic Fee - County	\$0.00	(\$35,623.79)	(\$35,623.79)
001078	MEDICAID ADMINISTRATION OF VACCINE	\$0.00	(\$20,639.00)	(\$20,639.00)
001087	MEDICAID STD	\$0.00	(\$48,108.27)	(\$48,108.27)
001089	MEDICAID AIDS	\$0.00	(\$18,722.37)	(\$18,722.37)
001090	Medicare - Part B	\$0.00	(\$2,744.93)	(\$2,744.93)
001114	Vital Statistics - Birth Certificate	\$0.00	(\$46,601.00)	(\$46,601.00)
001115	Vital Statistics - Death Certificate	\$0.00	(\$129,760.00)	(\$129,760.00
001117	Vital Statistics - Administrative Fee	\$0.00	(\$3,879.50)	(\$3,879.50)
004010	Cash Overage Shortage	\$0.00	\$14.35	\$14.35
005041	Interest Earned - State Investment Account	\$0.00	(\$9,015.86)	(\$9,015.86
007000	Federal Grants	(\$266,858.13)	\$0.00	(\$266,858.13
007010	U.S. Grants - Direct to CHD	\$0.00	(\$308,579.76)	(\$308,579.76
008034	BCC Contribution from General Fund	\$0.00	(\$334,539.22)	(\$334,539.22
011000	Grants and Donations	\$0.00	(\$8,121.42)	(\$8,121.42
012021	Service Charge on Returned Check	\$0.00	(\$75.09)	(\$75.09
015040	CATEGORICAL GENERAL REVENUE	(\$179,648.00)	\$0.00	(\$179,648.00
015050	NON CATEGORICAL GENERAL REVENUE	(\$425,649.65)	\$0.00	(\$425,649.65
015060	Non-Categorical Tobacco Rebasing	(\$6,428.52)	\$0.00	(\$6,428.52
018000	Refunds	(\$1,180.64)	(\$2,163.87)	(\$3,344.50
038000	Twelve Mth Warrant Cancellation	(\$18.85)	(\$47.92)	(\$66.77
Communicable	Disease Subtotal	(\$879,783.78)	(\$1,012,198.64)	(\$1,891,982.42
Primary Care				
001009	Debit Memo - Bad Checks	\$0.00	\$3.75	\$3.75
001029	3rd Party Reimbursements	\$0.00	(\$356,789.42)	(\$356,789.42
001059	Medicaid Low Income Pool	\$0.00	(\$897,002.00)	(\$897,002.00
001077	Clinic Fee - County	\$0.00	(\$68,372.69)	(\$68,372.69
001082	MEDICAID DENTAL	\$0.00	(\$344,787.89)	(\$344,787.89
001083	Medicaid-Family Planning	\$0.00	(\$335,787.28)	(\$335,787.28
001090	Medicare - Part B	\$0.00	(\$1,579.90)	(\$1,579.90
001192	MEDICAID COMPREHENSIVE CHILD	\$0.00	(\$16,188.00)	(\$16,188.00
001193	MEDICAID COMPREHENSIVE ADULT	\$0.00	(\$34,833.72)	(\$34,833.72
004010	Cash Overage Shortage	\$0.00	\$9.81	\$9.81
005041	Interest Earned - State Investment Account	\$0.00	(\$4,199.53)	(\$4,199.53
007000	Federal Grants	(\$1,064,937.83)	\$0.00	(\$1,064,937.83
008034	BCC Contribution from General Fund	\$0.00	(\$155,826.40)	(\$155,826.40
011001	Healthy Start Coalition	\$0.00	(\$416,907.12)	(\$416,907.12
012021	Service Charge on Returned Check	\$0.00	(\$34.98)	(\$34.98
015010	Transfers Within Agency	(\$346,856.41)	\$0.00	(\$346,856.41
	CATEGORICAL GENERAL REVENUE	(\$60,120.00)	\$0.00 \$0.00	(\$60,120.00
()] 511411	NON CATEGORICAL GENERAL REVENUE	(\$578,725.47)	\$0.00 \$0.00	(\$578,725.47
015040				
015050		· ·		
	Non-Categorical Tobacco Rebasing Refunds	(\$8,740.40) (\$1,307.13)	\$0.00 (\$813.24)	(\$8,740.40 (\$2,120.37

Contract Management System

Analysis of Fund Equities

Okaloosa County for Report Period 7/2012 to 6/2013

Run date: 08/14/2013

		State	County	Total
Primary Care S	ubtotal	(\$2,060,691.96)	(\$2,633,138.36)	(\$4,693,830.32)
Environmental	Health			
001009	Debit Memo - Bad Checks	\$0.00	\$3.21	\$3.21
001020	Environmental Health Permits	(\$121,802.45)	\$0.00	(\$121,802.45)
001092	Environmental Health Fee - State	(\$146,729.72)	\$0.00	(\$146,729.72)
001093	CHO On-line Billing Fee	\$94.00	\$0.00	\$94.00
001094	Environmental Health Fee - County	\$0.00	(\$148,521.75)	(\$148,521.75)
001170	Chemical Analysis Lab Fee	(\$160.00)	\$0.00	(\$160.00)
004010	Cash Overage Shortage	\$0.00	\$8.39	\$8.39
005041	Interest Earned - State Investment Account	\$0.00	(\$3,593.35)	(\$3,593.35)
007000	Federal Grants	(\$13,413.98)	\$0.00	(\$13,413.98)
008034	BCC Contribution from General Fund	\$0.00	(\$133,333.68)	(\$133,333.68)
012021	Service Charge on Returned Check	\$0.00	(\$29.93)	(\$29.93)
015010	Transfers Within Agency	(\$2,256.00)	\$0.00	(\$2,256.00)
015050	NON CATEGORICAL GENERAL REVENUE	(\$88,639.57)	\$0.00	(\$88,639.57)
015060	Non-Categorical Tobacco Rebasing	(\$1,338.71)	\$0.00	(\$1,338.71)
015075	Transfer of Federal Grant from Another Agency	(\$1,071.00)	\$0.00	(\$1,071.00)
018000	Refunds	(\$201.81)	(\$670.35)	(\$872.16)
Environmental	Health Subtotal	(\$375,519.25)	(\$286,137.46)	(\$661,656,71)
Unallocated Re	evenue			
001093	CHD On-line Billing Fee	\$0.00	\$0.00	\$0.00
008034	BCC Contribution from General Fund	\$0.00	\$0.01	\$0.01
015050	NON CATEGORICAL GENERAL REVENUE	\$41.69	\$0.00	\$41.69
015060	Non-Categorical Tobacco Rebasing	\$0.63	\$0.00	\$0.63
018000	Refunds	\$0.09	\$0.00	\$0.09
Unallocated Re	evenue Subtotal	\$42.41	\$0.01	\$42.42
Non-Operating				
001206	Central Office Surcharge	(\$31,786.33)	\$0.00	(\$31,786.33)
Non-Operating	Subtotal	(\$31,786.33)	\$0.00	(\$31,786.33)
Total Revenue		(\$3,347,738.91)	(\$3,931,474.45)	(\$7,279,213.36)
Expenditures Cor	ntract - YTD			
Communicable	Disease	\$927,422.95	\$1,229,320.58	\$2,156,743.54
Primary Care		\$2,118,934.42	\$2,745,712.58	\$4,864,647.00
Environmental	Health	\$384,024.98	\$396,409.85	\$780,434.82
Non-Operating		\$153,720.27	\$119,089.00	\$272,809.27
Total Expenditur	es	\$3,584,102.62	\$4,490,532.01	\$8,074,634.62
Change in Fund	d Balance	\$236,364	\$559,058	\$795,421
Ending Equity Ba	alance	(\$141,454)	(\$354,207)	(\$495,661)

Jack Allen

From:

Mary Carson

Sent:

Friday, August 23, 2013 10:10 AM

To:

Gary Stanford; Jack Allen; Dave Parisot; Kelly Windes; Nathan Boyles, Wayne Harris; Ernie

Padgett

Cc:

Don Amunds

Subject:

FW: Core Contract Quarterly Reports

Attachments:

OCHD-BCC.pdf

Follow Up Flag:

Follow up

Flag Status:

Flagged

Sir

The Okaloosa County Health Department quarterly core contract reports is attached.

Thank you,

Mary & Carson

MARY L. CARSON **Executive Assistant II Board of County Commissioners Office** 302 North Wilson Street, Suite 302 Crestview, FL 32536

Phone: 850.689.5030 Fax: 850.689.5025

mcarson@co.okaloosa.fl.us

Facebook & Twitter: http://www.co.okaloosa.fl.us/cc social media.html

YouTube: http://www.youtube.com/user/CountyOkaloosaTV

"Please note: Due to Florida's very broad public records laws, most written communications to or from County employees regarding County business are public records, available to the public and media upon request. Therefore, this written email communication, including your e-mail address, may be subject to public disclosure."

From: Darlene Pourcillie@doh.state.fl.us [mailto:Darlene Pourcillie@doh.state.fl.us]

Sent: Friday, August 23, 2013 10:06 AM

To: Don Amunds

Cc: Mary Carson; Susan Wagner@doh.state.fl.us Subject: RE: Core Contract Quarterly Reports

So sorry, forgot the attachment.

Thank you,

Darlene Pourcillie

Budget Specialist Florida Department of Health Okaloosa County www.HealthyOkaloosa.com

221 Hospital Drive NE, Ft Walton Bch, FL 32548 **office** 850/833-9240 x2237 **fax** 850/833-9252

LIKE US on Facebook FLDepartmentofHealth
FOLLOW US on Twitter @HealthyFla
DOH Online Newsroom http://newsroom.doh.state.fl.us/

Please Note: Florida has a very broad public records law. Most written communications to or from state officials regarding state business are public records available to the public and media upon request. Your email communication may be subject to public disclosure.

From: Pourcillie, Darlene M

Sent: Friday, August 23, 2013 9:43 AM

To: damunds@co.okaloosa.fl.us

Cc: 'Mary Carson' (mcarson@co.okaloosa.fl.us); Wagner, Susan

Subject: Core Contract Quarterly Reports

Chairman Amunds,

Please see the attached quarterly core contract reports for the Okaloosa County Health Department.

Thank you, Have a good day.

Darlene Pourcillie

Budget Specialist
Florida Department of Health
Okaloosa County
www.HealthyOkaloosa.com
221 Hospital Drive NE, Ft Walton Bch, FL 32548
office 850/833-9240 x2237
fax 850/833-9252

LIKE US on Facebook FLDepartmentofHealth
FOLLOW US on Twitter @HealthyFla
DOH Online Newsroom http://newsroom.doh.state.fl.us/

Please Note: Florida has a very broad public records law. Most written communications to or from state officials regarding state business are public records available to the public and media upon request. Your email communication may be subject to public disclosure.

John H. Armstrong, MD, FACS Surgeon General & Secretary

November 28, 2012

The Honorable Don Amunds, Chairman Okaloosa Board of County Commissioners 302 N Wilson Street, Suite 203 Crestview. FL 32536 CONTRACT # C97-0025-HD FLORIDA DEPARTMENT OF HEALTH OKALOOSA CO. HEALTH OPERATION FUNDING EXPIRES: 09/30/2013

Dear Chairman Amunds:

Enclosed is the report of activities and expenditures of the Okaloosa County Health Department for the periods October 1, 2011 through September 30, 2012. Chapter 154, F.S., and the contract between the Department of Health and Okaloosa County require these reports be submitted on a quarterly basis.

These reports are made up of the following sub-reports produced by the Department's Contract Management System.

- 1. DE 385 "Contract Management Variance Report" which compares the planned services, clients/units, FTEs and expenditures with actual figures.
- 2. DE 580 "Analysis of Fund Equities" shows total CHD year-to-date revenues, expenditures, beginning cash balance and year-to-date equity. In accordance with Chapter 154, this report also splits cash balances/equity into state and county components.

If you have any questions, please feel free to contact Susan Wagner at 833-9233 extension 2137.

Sincerely,

Karen A. Chapman, M.D., M.P.H.

Director

Okaloosa County Health Department

Enclosure(s)

Contract Management System

Variance Report Okaloosa CHD for Report Period 10/2011 to 9/2012

Run date: 10/16/2012

	F	TES		Clier	nts or Units		Visits o	rService	75	Ехре	enditures	
Program Component / Title	Reported	Planned	Percent Variance	Reported	Planned	Percent Variance	Reported	Planned	Percent Variance	Reported	Planned	Percent Variance
1 Immunization	5.29	4.27	23.89	3,482	5,874	-40.72	10,378	7,743	34.03	\$244,968	\$262,928	-6.83
2 Sexually Trans. Dis.	7.91	7.69	2.86	1,858	1,824	1.86	8,924	3,123	185.75	\$489,733	\$444,138	10.27
3 AIDS	6.50	6.44	0.93	403	222	81.53	4,314	1,431	201.47	\$603,024	\$561,192	7.45
4 Tuberculosis	2.96	1.92	54.17	97	24	304.17	406	540	-24.81	\$80,453	\$72,535	10.92
6 Comm. Dis. Surv.	7.06	6.42	9.97	0	0		1,631	618	163.92	\$283,137	\$253,175	11.83
9 Hepatitis	0.22	0.12	83,33	13	24	-45.83	8	96	-91.67	\$4,549	\$2,859	59.13
16 Preparedness and Response	4.78	4.69	1.92	0	0		7	48	-85.42	\$264,560	\$242,773	8.97
80 Vital Records	2.78	2.60	6.92	8,663	8,148	6.32	20,922	21,600	-3.14	\$111,838	\$112,013	-0.16
Communicable Disease Total	37.50	34.15	9.81	14,516	16,116	-9.93	46,590	35,199	32.36	\$2,082,264	\$1,951,613	6.69
10 Chronic Disease Prevention Pro	0.58	0.70	-17.14	0	0	Contract Contract Contract	4	36	-88.89	\$7,305	\$3,662	99.49
12 Tobacco Use Intervention	2.58	2.58	0.00	0	0		320	1,140	-71.93	\$197,884	\$188,226	5.13
21 WIC	27.10	27.36	-0.95	6,937	9,948	-30.27	62,868	35,070	79.26	\$1,170,272	\$1,111,159	5.32
23 Family Planning	12.46	12.43	0.24	3,699	3,945	-6.24	23,699	8,649	174.01	\$823,167	\$734,813	12.02
25 Improved Pregnancy Outcome	0.00	0.00		0	0		0	0		\$0	\$0	
27 Healthy Start Prenatal	6.99	7.80	-10.38	998	3,144	-68.26	13,627	9,300	46.53	\$409,175	\$377,265	8.46
29 Comprehensive Child Health	0.88	0.44	100.00	415	396	4.80	968	600	61.33	\$35,835	\$36,354	-1.43
31 Healthy Start Child	2.70	2.58	4.65	1,441	2,811	-48.74	10,655	5,799	83.74	\$135,065	\$125,765	7.39
34 School Health	4.80	4.55	5.49	0	0		295,595	243,000	21.64	\$293,065	\$288,634	1.54
37 Comprehensive Adult Health	15.88	15.88	0.00	1,926	1,767	9.00	13,126	8,244	59.22	\$1,451,377	\$1,498,256	-3.13
38 Community Health Development	0.76	0.54	40.74	0	0		231	0		\$73,781	\$87,791	-15.96
40 Dental Health	8.42	9.69	-13.11	1,867	2,013	-7.25	19,803	4,842	308.98	\$749,108	\$656,141	14.17
Primary Care Total	83.15	84.55	-1.66	17,283	24,024	-28.06	440,896	316,680	39.22	\$5,346,035	\$5,108,066	4.66
Water & Onsite Sewage	5.09	5.49	-7.29	1,516	1,527	-0.72	2,684	3,135	-14.39	\$325,328	\$359,792	- 9.58
Facility Programs	6.23	5.56	12.05	851	960	-11.35	2,696	3,384	-20.33	\$338,542	\$328,753	2.98
Groundwater Contamination Program	0.24	0.16	50.00	16	15	6.67	45	39	15.38	\$15,857	\$10,214	55.24
Community Hygiene	2.04	1.82	12.09	477	891	-46.46	1,254	1,479	-15.21	\$98,897	\$92,930	6.42
Environmental Health Total	13.60	.13.03	4.37	2,860	3,393	-15.71	6,679	8,037	-16.90	\$778,624	\$791,689	-1.65
Grand Total	134.25	131.73	1.91	34,659	43,533	-20.38	494,165	359,916	37.30	\$8,206,923	\$7,851,368	4.53

Contract Management System Analysis of Fund Equities

Okaloosa County for Report Period 7/2012 to 9/2012

Run date: 10/05/2012

		State	County	Total
Fund Balance 07	112	(\$377,817.80)	(\$913,264.41)	(\$1,291,082.21)
Revenue Contrac	xt - YTD			
Communicable	Disease		•	
001009	Debit Memo - Bad Checks	\$0.00	\$25.57	\$25.57
001029	3rd Party Reimbursements	\$0.00	(\$7,042.83)	(\$7,042.83)
001077	Clinic Fee - County	\$0.00	(\$10,195.81)	(\$10,195.81)
001078	MEDICAID ADMINISTRATION OF VACCINE	\$0.00	(\$6,050.00)	(\$6,050.00)
001087	MEDICAID STD	\$0.00	(\$13,365.76)	(\$13,365.76)
001089	MEDICAID AIDS	\$0.00	(\$3,967.32)	(\$3,967.32)
001090	Medicare - Part B	\$0.00	(\$2,024.66)	(\$2,024.66)
001114	Vital Statistics - Birth Certificate	\$0.00	(\$13,098.00)	(\$13,098.00)
001115	Vital Statistics - Death Certificate	\$0.00	(\$33,890.00)	(\$33,890.00)
001117	Vital Statistics - Administrative Fee	\$0.00	(\$1,091.50)	(\$1,091.50)
004010	Cash Overage Shortage	\$0.00	(\$1.52)	(\$1.52)
005041	Interest Earned - State Investment Account	\$0.00	(\$1,716.66)	(\$1,716.66)
007000	Federal Grants	(\$42,646.45)	\$0.00	(\$42,646.45)
007010	U.S. Grants - Direct to CHD	\$0.00	(\$69,334.68)	(\$69,334.68)
008034	BCC Contribution from General Fund	\$0.00	(\$59,904.29)	(\$59,904.29)
011000	Grants and Donations	\$0.00	(\$3,904.29)	(\$1,249.39)
012021	Service Charge on Returned Check	\$0.00	(\$6.73)	(\$6.73)
015040	CATEGORICAL GENERAL REVENUE	(\$41,307.00)	\$0.00	(\$41,307.00)
015050	NON CATEGORICAL GENERAL REVENUE	(\$136,695.96)	\$0.00	(\$136,695.96)
015060	Non-Categorical Tobacco Rebasing	(\$1,770.73)	\$0.00	(\$1,770.73)
018000	Refunds	(\$632.99)	(\$509.40)	(\$1,142.38)
Communicable	Disease Subtotal	(\$223,053.12)	(\$223,422.97)	(\$446,476.09)
Primary Care	of profesion of the effect of the entry of the	er i derskriver i de skriver skriver fan de skriver fan de skriver fan de skriver i de skriver i de skriver i	e ja e dije i sesposa sespe	
Primary Care 001009	Debit Memo - Bad Checks	\$0.00	\$60.79	\$60.79
Primary Care 001009 001029	Debit Memo - Bad Checks 3rd Party Reimbursements	\$0.00 \$0.00	\$60.79 (\$8,997.43)	\$60.79 (\$8,997.43)
Primary Care 001009 001029 001077	Debit Memo - Bad Checks 3rd Party Reimbursements Clinic Fee - County	\$0.00 \$0.00 \$0.00	\$60.79 (\$8,997.43) (\$21,339.38)	\$60.79 (\$8,997.43) (\$21,339.38)
O01009 001029 001077 001082	Debit Memo - Bad Checks 3rd Party Reimbursements Clinic Fee - County MEDICAID DENTAL	\$0.00 \$0.00 \$0.00 \$0.00	\$60.79 (\$8,997.43) (\$21,339.38) (\$151,372.00)	\$60.79 (\$8,997.43) (\$21,339.38) (\$151,372.00)
O01009 001029 001077 001082 001083	Debit Memo - Bad Checks 3rd Party Reimbursements Clinic Fee - County MEDICAID DENTAL Medicaid-Family Planning	\$0.00 \$0.00 \$0.00 \$0.00 \$0.00	\$60.79 (\$8,997.43) (\$21,339.38) (\$151,372.00) (\$93,462.90)	\$60.79 (\$8,997.43) (\$21,339.38) (\$151,372.00) (\$93,462.90)
O1009 001029 001077 001082 001083 001090	Debit Memo - Bad Checks 3rd Party Reimbursements Clinic Fee - County MEDICAID DENTAL Medicaid-Family Planning Medicare - Part B	\$0.00 \$0.00 \$0.00 \$0.00 \$0.00 \$0.00	\$60.79 (\$8,997.43) (\$21,339.38) (\$151,372.00) (\$93,462.90) (\$641.40)	\$60.79 (\$8,997.43) (\$21,339.38) (\$151,372.00) (\$93,462.90) (\$641.40)
On 1009 001029 001077 001082 001083 001090 001192	Debit Memo - Bad Checks 3rd Party Reimbursements Clinic Fee - County MEDICAID DENTAL Medicaid-Family Planning Medicare - Part B MEDICAID COMPREHENSIVE CHILD	\$0.00 \$0.00 \$0.00 \$0.00 \$0.00 \$0.00	\$60.79 (\$8,997.43) (\$21,339.38) (\$151,372.00) (\$93,462.90) (\$641.40) (\$3,408.00)	\$60.79 (\$8,997.43) (\$21,339.38) (\$151,372.00) (\$93,462.90) (\$641.40) (\$3,408.00)
On 1009 001029 001077 001082 001083 001090 001192 001193	Debit Memo - Bad Checks 3rd Party Reimbursements Clinic Fee - County MEDICAID DENTAL Medicaid-Family Planning Medicare - Part B MEDICAID COMPREHENSIVE CHILD MEDICAID COMPREHENSIVE ADULT	\$0.00 \$0.00 \$0.00 \$0.00 \$0.00 \$0.00 \$0.00	\$60.79 (\$8,997.43) (\$21,339.38) (\$151,372.00) (\$93,462.90) (\$641.40) (\$3,408.00) (\$9,560.61)	\$60.79 (\$8,997.43) (\$21,339.38) (\$151,372.00) (\$93,462.90) (\$641.40) (\$3,408.00) (\$9,560.61)
On 1009 001029 001077 001082 001083 001090 001192 001193 004010	Debit Memo - Bad Checks 3rd Party Reimbursements Clinic Fee - County MEDICAID DENTAL Medicaid-Family Planning Medicare - Part B MEDICAID COMPREHENSIVE CHILD MEDICAID COMPREHENSIVE ADULT Cash Overage Shortage	\$0.00 \$0.00 \$0.00 \$0.00 \$0.00 \$0.00 \$0.00 \$0.00	\$60.79 (\$8,997.43) (\$21,339.38) (\$151,372.00) (\$93,462.90) (\$641.40) (\$3,408.00) (\$9,560.61) (\$3.62)	\$60.79 (\$8,997.43) (\$21,339.38) (\$151,372.00) (\$93,462.90) (\$641.40) (\$3,408.00) (\$9,560.61) (\$3.62)
On 1009 On 1029 On 1029 On 1077 On 1082 On 1083 On 1090 On 1192 On 1193 On 1090 On 1193 On 1090 On	Debit Memo - Bad Checks 3rd Party Reimbursements Clinic Fee - County MEDICAID DENTAL Medicaid-Family Planning Medicare - Part B MEDICAID COMPREHENSIVE CHILD MEDICAID COMPREHENSIVE ADULT Cash Overage Shortage Interest Earned - State Investment Account	\$0.00 \$0.00 \$0.00 \$0.00 \$0.00 \$0.00 \$0.00 \$0.00	\$60.79 (\$8,997.43) (\$21,339.38) (\$151,372.00) (\$93,462.90) (\$641.40) (\$3,408.00) (\$9,560.61) (\$3.62) (\$4,082.00)	\$60.79 (\$8,997.43) (\$21,339.38) (\$151,372.00) (\$93,462.90) (\$641.40) (\$3,408.00) (\$9,560.61) (\$3.62)
Primary Care 001009 001029 001077 001082 001083 001090 001192 001193 004010 005041 007000	Debit Memo - Bad Checks 3rd Party Reimbursements Clinic Fee - County MEDICAID DENTAL Medicaid-Family Planning Medicare - Part B MEDICAID COMPREHENSIVE CHILD MEDICAID COMPREHENSIVE ADULT Cash Overage Shortage Interest Earned - State Investment Account Federal Grants	\$0.00 \$0.00 \$0.00 \$0.00 \$0.00 \$0.00 \$0.00 \$0.00 \$0.00 \$0.00 (\$277,751.58)	\$60.79 (\$8,997.43) (\$21,339.38) (\$151,372.00) (\$93,462.90) (\$641.40) (\$3,408.00) (\$9,560.61) (\$3.62) (\$4,082.00) \$0.00	\$60.79 (\$8,997.43) (\$21,339.38) (\$151,372.00) (\$93,462.90) (\$641.40) (\$3,408.00) (\$9,560.61) (\$3.62) (\$4,082.00) (\$277,751.58)
Primary Care 001009 001029 001077 001082 001083 001090 001192 001193 004010 005041 007000 008034	Debit Memo - Bad Checks 3rd Party Reimbursements Clinic Fee - County MEDICAID DENTAL Medicaid-Family Planning Medicare - Part B MEDICAID COMPREHENSIVE CHILD MEDICAID COMPREHENSIVE ADULT Cash Overage Shortage Interest Earned - State Investment Account Federal Grants BCC Contribution from General Fund	\$0.00 \$0.00 \$0.00 \$0.00 \$0.00 \$0.00 \$0.00 \$0.00 \$0.00 \$0.00 \$0.00 \$0.00	\$60.79 (\$8,997.43) (\$21,339.38) (\$151,372.00) (\$93,462.90) (\$641.40) (\$3,408.00) (\$9,560.61) (\$3.62) (\$4,082.00) \$0.00 (\$142,444.94)	\$60.79 (\$8,997.43) (\$21,339.38) (\$151,372.00) (\$93,462.90) (\$641.40) (\$3,408.00) (\$9,560.61) (\$3.62) (\$4,082.00) (\$277,751.58) (\$142,444.94)
Primary Care	Debit Memo - Bad Checks 3rd Party Reimbursements Clinic Fee - County MEDICAID DENTAL Medicaid-Family Planning Medicare - Part B MEDICAID COMPREHENSIVE CHILD MEDICAID COMPREHENSIVE ADULT Cash Overage Shortage Interest Earned - State Investment Account Federal Grants BCC Contribution from General Fund Healthy Start Coalition	\$0.00 \$0.00 \$0.00 \$0.00 \$0.00 \$0.00 \$0.00 \$0.00 \$0.00 \$0.00 \$0.00 \$0.00 \$0.00	\$60.79 (\$8,997.43) (\$21,339.38) (\$151,372.00) (\$93,462.90) (\$641.40) (\$3,408.00) (\$9,560.61) (\$3.62) (\$4,082.00) \$0.00 (\$142,444.94) (\$78,733.86)	\$60.79 (\$8,997.43) (\$21,339.38) (\$151,372.00) (\$93,462.90) (\$641.40) (\$3,408.00) (\$9,560.61) (\$3.62) (\$4,082.00) (\$277,751.58) (\$142,444.94) (\$78,733.86)
Primary Care 001009 001029 001077 001082 001083 001090 001192 001193 004010 005041 007000 008034 011001 012021	Debit Memo - Bad Checks 3rd Party Reimbursements Clinic Fee - County MEDICAID DENTAL Medicaid-Family Planning Medicare - Part B MEDICAID COMPREHENSIVE CHILD MEDICAID COMPREHENSIVE ADULT Cash Overage Shortage Interest Earned - State Investment Account Federal Grants BCC Contribution from General Fund Healthy Start Coalition Service Charge on Returned Check	\$0.00 \$0.00 \$0.00 \$0.00 \$0.00 \$0.00 \$0.00 \$0.00 \$0.00 \$0.00 \$0.00 \$0.00 \$0.00	\$60.79 (\$8,997.43) (\$21,339.38) (\$151,372.00) (\$93,462.90) (\$641.40) (\$3,408.00) (\$9,560.61) (\$3.62) (\$4,082.00) \$0.00 (\$142,444.94) (\$78,733.86) (\$16.00)	\$60.79 (\$8,997.43) (\$21,339.38) (\$151,372.00) (\$93,462.90) (\$641.40) (\$3,408.00) (\$9,560.61) (\$3.62) (\$4,082.00) (\$277,751.58) (\$142,444.94) (\$78,733.86) (\$16.00)
Primary Care 001009 001029 001077 001082 001083 001090 001192 001193 004010 005041 007000 008034 011001 012021 015010	Debit Memo - Bad Checks 3rd Party Reimbursements Clinic Fee - County MEDICAID DENTAL Medicaid-Family Planning Medicare - Part B MEDICAID COMPREHENSIVE CHILD MEDICAID COMPREHENSIVE ADULT Cash Overage Shortage Interest Earned - State Investment Account Federal Grants BCC Contribution from General Fund Healthy Start Coalition Service Charge on Returned Check Transfers Within Agency	\$0.00 \$0.00 \$0.00 \$0.00 \$0.00 \$0.00 \$0.00 \$0.00 \$0.00 \$0.00 \$0.00 (\$277,751.58) \$0.00 \$0.00 \$0.00	\$60.79 (\$8,997.43) (\$21,339.38) (\$151,372.00) (\$93,462.90) (\$641.40) (\$3,408.00) (\$9,560.61) (\$3.62) (\$4,082.00) \$0.00 (\$142,444.94) (\$78,733.86) (\$16.00) \$0.00	\$60.79 (\$8,997.43) (\$21,339.38) (\$151,372.00) (\$93,462.90) (\$641.40) (\$3,408.00) (\$9,560.61) (\$3.62) (\$4,082.00) (\$277.751.58) (\$142,444.94) (\$78,733.86) (\$16.00) (\$78,700.66)
Primary Care 001009 001029 001077 001082 001083 001090 001192 001193 004010 005041 007000 008034 011001 012021 015010 015040	Debit Memo - Bad Checks 3rd Party Reimbursements Clinic Fee - County MEDICAID DENTAL Medicaid-Family Planning Medicare - Part B MEDICAID COMPREHENSIVE CHILD MEDICAID COMPREHENSIVE ADULT Cash Overage Shortage Interest Earned - State Investment Account Federal Grants BCC Contribution from General Fund Healthy Start Coalition Service Charge on Returned Check Transfers Within Agency CATEGORICAL GENERAL REVENUE	\$0.00 \$0.00 \$0.00 \$0.00 \$0.00 \$0.00 \$0.00 \$0.00 \$0.00 \$0.00 (\$277,751.58) \$0.00 \$0.00 \$0.00 \$0.00 \$0.00	\$60.79 (\$8,997.43) (\$21,339.38) (\$151,372.00) (\$93,462.90) (\$641.40) (\$3,408.00) (\$9,560.61) (\$3.62) (\$4,082.00) \$0.00 (\$142,444.94) (\$78,733.86) (\$16.00) \$0.00	\$60.79 (\$8,997.43) (\$21,339.38) (\$151,372.00) (\$93,462.90) (\$641.40) (\$3,408.00) (\$9,560.61) (\$3.62) (\$4,082.00) (\$277,751.58) (\$142,444.94) (\$78,733.86) (\$16.00) (\$78,700.66) (\$76,296.00)
Primary Care 001009 001029 001077 001082 001083 001090 001192 001193 004010 005041 007000 008034 011001 012021 015010 015040 015050	Debit Memo - Bad Checks 3rd Party Reimbursements Clinic Fee - County MEDICAID DENTAL Medicaid-Family Planning Medicare - Part B MEDICAID COMPREHENSIVE CHILD MEDICAID COMPREHENSIVE ADULT Cash Overage Shortage Interest Earned - State Investment Account Federal Grants BCC Contribution from General Fund Healthy Start Coalition Service Charge on Returned Check Transfers Within Agency CATEGORICAL GENERAL REVENUE	\$0.00 \$0.00	\$60.79 (\$8,997.43) (\$21,339.38) (\$151,372.00) (\$93,462.90) (\$641.40) (\$3,408.00) (\$9,560.61) (\$3.62) (\$4,082.00) \$0.00 (\$142,444.94) (\$78,733.86) (\$16.00) \$0.00 \$0.00	\$60.79 (\$8,997.43) (\$21,339.38) (\$151,372.00) (\$93,462.90) (\$641.40) (\$3,408.00) (\$9,560.61) (\$3.62) (\$4,082.00) (\$277,751.58) (\$142,444.94) (\$78,733.86) (\$16.00) (\$78,700.66) (\$76,296.00) (\$143,758.31)
Primary Care 001009 001029 001077 001082 001083 001090 001192 001193 004010 005041 007000 008034 011001 012021 015010 015040 015050 015060	Debit Memo - Bad Checks 3rd Party Reimbursements Clinic Fee - County MEDICAID DENTAL Medicaid-Family Planning Medicare - Part B MEDICAID COMPREHENSIVE CHILD MEDICAID COMPREHENSIVE ADULT Cash Overage Shortage Interest Earned - State Investment Account Federal Grants BCC Contribution from General Fund Healthy Start Coalition Service Charge on Returned Check Transfers Within Agency CATEGORICAL GENERAL REVENUE NON CATEGORICAL GENERAL REVENUE	\$0.00 \$0.00	\$60.79 (\$8,997.43) (\$21,339.38) (\$151,372.00) (\$93,462.90) (\$641.40) (\$3,408.00) (\$9,560.61) (\$3.62) (\$4,082.00) \$0.00 (\$142,444.94) (\$78,733.86) (\$16.00) \$0.00 \$0.00 \$0.00 \$0.00 \$0.00	\$60.79 (\$8,997.43) (\$21,339.38) (\$151,372.00) (\$93,462.90) (\$641.40) (\$3,408.00) (\$9,560.61) (\$3.62) (\$4,082.00) (\$277,751.58) (\$142,444.94) (\$78,733.86) (\$16.00) (\$78,700.66) (\$76,296.00) (\$143,758.31) (\$1,862.21)
Primary Care	Debit Memo - Bad Checks 3rd Party Reimbursements Clinic Fee - County MEDICAID DENTAL Medicaid-Family Planning Medicare - Part B MEDICAID COMPREHENSIVE CHILD MEDICAID COMPREHENSIVE ADULT Cash Overage Shortage Interest Earned - State Investment Account Federal Grants BCC Contribution from General Fund Healthy Start Coalition Service Charge on Returned Check Transfers Within Agency CATEGORICAL GENERAL REVENUE NON CATEGORICAL GENERAL REVENUE Non-Categorical Tobacco Rebasing Refunds	\$0.00 \$0.00	\$60.79 (\$8,997.43) (\$21,339.38) (\$151,372.00) (\$93,462.90) (\$641.40) (\$3,408.00) (\$9,560.61) (\$3.62) (\$4,082.00) \$0.00 (\$142,444.94) (\$78,733.86) (\$16.00) \$0.00 \$0.00	\$60.79 (\$8,997.43) (\$21,339.38) (\$151,372.00) (\$93,462.90) (\$641.40) (\$3,408.00) (\$9,560.61) (\$3.62) (\$4,082.00) (\$277,751.58) (\$142,444.94) (\$78,733.86) (\$16.00) (\$78,700.66) (\$76,296.00) (\$143,758.31) (\$1,862.21)
Primary Care 001009 001029 001077 001082 001083 001090 001192 001193 004010 005041 007000 008034 011001 012021 015040 015050 015060	Debit Memo - Bad Checks 3rd Party Reimbursements Clinic Fee - County MEDICAID DENTAL Medicaid-Family Planning Medicare - Part B MEDICAID COMPREHENSIVE CHILD MEDICAID COMPREHENSIVE ADULT Cash Overage Shortage Interest Earned - State Investment Account Federal Grants BCC Contribution from General Fund Healthy Start Coalition Service Charge on Returned Check Transfers Within Agency CATEGORICAL GENERAL REVENUE NON CATEGORICAL GENERAL REVENUE Non-Categorical Tobacco Rebasing Refunds	\$0.00 \$0.00	\$60.79 (\$8,997.43) (\$21,339.38) (\$151,372.00) (\$93,462.90) (\$641.40) (\$3,408.00) (\$9,560.61) (\$3.62) (\$4,082.00) \$0.00 (\$142,444.94) (\$78,733.86) (\$16.00) \$0.00 \$0.00 \$0.00 \$0.00 \$0.00	\$60.79 (\$8,997.43) (\$21,339.38) (\$151,372.00) (\$93,462.90) (\$641.40) (\$3,408.00) (\$9,560.61) (\$3.62) (\$4,082.00) (\$277,751.58)
Primary Care	Debit Memo - Bad Checks 3rd Party Reimbursements Clinic Fee - County MEDICAID DENTAL Medicaid-Family Planning Medicare - Part B MEDICAID COMPREHENSIVE CHILD MEDICAID COMPREHENSIVE ADULT Cash Overage Shortage Interest Earned - State Investment Account Federal Grants BCC Contribution from General Fund Healthy Start Coalition Service Charge on Returned Check Transfers Within Agency CATEGORICAL GENERAL REVENUE NON CATEGORICAL GENERAL REVENUE Non-Categorical Tobacco Rebasing Refunds	\$0.00 \$0.00 \$0.00 \$0.00 \$0.00 \$0.00 \$0.00 \$0.00 \$0.00 \$0.00 \$0.00 \$0.00 \$0.00 \$0.00 \$1.00 \$0.00	\$60.79 (\$8,997.43) (\$21,339.38) (\$151,372.00) (\$93,462.90) (\$641.40) (\$3,408.00) (\$9,560.61) (\$3.62) (\$4,082.00) \$0.00 (\$142,444.94) (\$78,733.86) (\$16.00) \$0.00 \$0.00 \$0.00 \$0.00 \$0.00 \$1.211.28)	\$60.79 (\$8,997.43) (\$21,339.38) (\$151,372.00) (\$93,462.90) (\$641.40) (\$3,408.00) (\$9,560.61) (\$3.62) (\$4,082.00) (\$277,751.58) (\$142,444.94) (\$78,733.86) (\$16.00) (\$78,700.66) (\$76,296.00) (\$143,758.31) (\$1,862.21) (\$1,876.97)

Contract Management System

Analysis of Fund Equities

Okaloosa County for Report Period 7/2012 to 9/2012

Run date: 10/05/2012

		State	County	Total
Environmental He	alth			
001020	Environmental Health Permits	(\$41,776.10)	\$0.00	(\$41,776.10)
001092	Environmental Health Fee - State	(\$31,117.40)	\$0.00	(\$31,117.40)
001094	Environmental Health Fee - County	\$0.00	(\$41,101.50)	(\$41,101.50)
004010	Cash Overage Shortage	\$0.00	(\$0.51)	(\$0.51)
005041	Interest Earned - State Investment Account	\$0.00	(\$580.09)	(\$580.09)
007000	Federal Grants	(\$2,685.56)	\$0.00	(\$2,685.56)
008034	BCC Contribution from General Fund	\$0.00	(\$20,242.78)	(\$20,242.78)
010300	SALE OF GOODS AND SERVICES TO STATE AGENCIES	\$0.00	(\$360.00)	(\$360.00)
012021	Service Charge on Returned Check	\$0.00	(\$2.27)	(\$2.27)
015010	Transfers Within Agency	(\$694.00)	\$0.00	(\$694.00)
015050	NON CATEGORICAL GENERAL REVENUE	(\$28,448.56)	\$0.00	(\$28,448.56)
015060	Non-Categorical Tobacco Rebasing	(\$368.52)	\$0.00	(\$368.52)
018000	Refunds	(\$134.21)	(\$174.21)	(\$308.43)
Environmental He	alth Subtotal	(\$105,224.35)	(\$62,452,73)	(\$167,677.08)
Unallocated Reve	nue			
008034	BCC Contribution from General Fund	\$0.00	\$0.00	\$0.00
015050	NON CATEGORICAL GENERAL REVENUE	(\$9,769.17)	\$0.00	(\$9,769.17)
015060	Non-Categorical Tobacco Rebasing	(\$126.55)	\$0.00	(\$126.55)
018000	Refunds	(\$45.24)	\$0.00	(\$45.24)
Unallocated Rever	nue Subtotal	(\$9,940.96)	\$0.00	(\$9,940.96)
Projects				
Projects Subtotal		(\$7,840.50)	(\$40.00)	(\$7,880.50)
Total Revenue		(\$925,093.38)	(\$801,128.32)	(\$1,726,221.70)
Expenditures Contra	ct - YTD			
Communicable Disease		\$223,053.12	\$273,572.68	\$496,625.80
Primary Care		\$504,255.95	\$695,670.52	\$1,199,926.47
Environmental He	alth	\$87,965.11	\$77,880.98	\$165,846.09
Projects		\$51,769.39	\$60,566.00	\$112,335.39
otal Expenditures		\$867,043.57	\$1,107,690.18	\$1,974,733.75
Ohanas la Carri C		/\$EQ.050°	\$200 E00	\$040 F40
Change in Fund Balance		(\$58,050)	\$306,562	\$248,512
Ending Equity Balance		(\$435,868)	(\$606,703)	(\$1,042,570)

EXHIBIT D

CONTRACT & L INTERNAL COORDINA					
Contract/Lease Number: <u>C97-0025-HD</u>	Tracking Number: 472-12				
Contractor/Lessee Name: Florida Dept. of Hear	41				
Purpose: <u>Funding Contract / Health Dept. Operations</u> Date/Term: <u>Oct. 1, 2012 - Sept. 30, 2013</u> 1. [9 GREATER THAN \$50,000					
Date/Term: Oct. 1, 2012 - Sept. 30, 2013	1. [9 GREATER THAN \$50,000				
Amount: \$620,301.80	2. GREATER THAN \$25,001				
Department: OCPH	3. [] \$25,000 OR LESS				
Dept. Monitor Name: Dr. Chapmen					
Purchasing Rev	riew				
Procurement requirements are met: Contracts & Lease Coordinator	Date: 8/27/12				
Risk Management I	Review no provision in 1				
Approved as written: Risk Management Review no provision in the for liability need ral practical and provision in the formal provis					
Risk Management Director	Date: 8-29-12				
County Attorney Re	eview				
Approved as written County Attorney	Date: 9/5/12				
Following Okaloosa County	approval:				
Contract & Gran	nt T.				
Document has been received:					
	Date:				
Contracts & Grants Manager					

CONTRACT # C97-0025-HD FLORIDA DEPARTMENT OF HEALTH OKALOOSA CO. HEALTH OPERATION FUNDIN EXPIRES: 09/30/2013

CONTRACT BETWEEN OKALOOSA COUNTY BOARD OF COUNTY COMMISSIONERS AND STATE OF FLORIDA DEPARTMENT OF HEALTH FOR OPERATION OF THE OKALOOSA COUNTY HEALTH DEPARTMENT CONTRACT YEAR 2012-2013

This agreement ("Agreement") is made and entered into between the State of Florida, Department of Health ("State") and the Okaloosa County Board of County Commissioners ("County"), through their undersigned authorities, effective October 1, 2012.

RECITALS

- A. Pursuant to Chapter 154, F.S., the intent of the legislature is to "promote, protect, maintain, and improve the health and safety of all citizens and visitors of this state through a system of coordinated county health department services."
- B. County Health Departments were created throughout Florida to satisfy this legislative intent through "promotion of the public's health, the control and eradication of preventable diseases, and the provision of primary health care for special populations."
- C. Okaloosa County Health Department ("CHD") is one of the County Health Departments created throughout Florida. It is necessary for the parties hereto to enter into this Agreement in order to assure coordination between the State and the County in the operation of the CHD.

NOW THEREFORE, in consideration of the mutual promises set forth herein, the sufficiency of which are hereby acknowledged, the parties hereto agree as follows:

- 1. <u>RECITALS</u>. The parties mutually agree that the forgoing recitals are true and correct and incorporated herein by reference.
- 2. <u>TERM.</u> The parties mutually agree that this Agreement shall be effective from October 1, 2012, through September 30, 2013, or until a written agreement replacing this Agreement is entered into between the parties, whichever is later, unless this Agreement is otherwise terminated pursuant to the termination provisions set forth in paragraph 8, below.
- 3. <u>SERVICES MAINTAINED BY THE CHD</u>. The parties mutually agree that the CHD shall provide those services as set forth on Part III of Attachment II hereof, in order to maintain the following three levels of service pursuant to Section 154.01(2), Florida Statutes, as defined below:
- a. "Environmental health services" are those services which are organized and operated to protect the health of the general public by monitoring and regulating activities in the environment which may contribute to the occurrence or transmission of disease. Environmental health services shall be supported by available federal, state and local

funds and shall include those services mandated on a state or federal level. Examples of environmental health services include, but are not limited to, food hygiene, safe drinking water supply, sewage and solid waste disposal, swimming pools, group care facilities, migrant labor camps, toxic material control, radiological health, and occupational health.

- b. "Communicable disease control services" are those services which protect the health of the general public through the detection, control, and eradication of diseases which are transmitted primarily by human beings. Communicable disease services shall be supported by available federal, state, and local funds and shall include those services mandated on a state or federal level. Such services include, but are not limited to, epidemiology, sexually transmissible disease detection and control, HIV/AIDS, immunization, tuberculosis control and maintenance of vital statistics.
- c. "Primary care services" are acute care and preventive services that are made available to well and sick persons who are unable to obtain such services due to lack of income or other barriers beyond their control. These services are provided to benefit individuals, improve the collective health of the public, and prevent and control the spread of disease. Primary health care services are provided at home, in group settings, or in clinics. These services shall be supported by available federal, state, and local funds and shall include services mandated on a state or federal level. Examples of primary health care services include, but are not limited to: first contact acute care services; chronic disease detection and treatment; maternal and child health services; family planning; nutrition; school health; supplemental food assistance for women, infants, and children; home health; and dental services.
- 4. <u>FUNDING</u>. The parties further agree that funding for the CHD will be handled as follows:
- a. The funding to be provided by the parties and any other sources are set forth in Part II of Attachment II hereof. This funding will be used as shown in Part I of Attachment II.
 - i. The State's appropriated responsibility (direct contribution excluding any state fees, Medicaid contributions or any other funds not listed on the Schedule C) as provided in Attachment II, Part II is an amount not to exceed \$ 3,482,644 (State General Revenue, State Funds, Other State Funds and Federal Funds listed on the Schedule C). The State's obligation to pay under this contract is contingent upon an annual appropriation by the Legislature.
 - ii. The County's appropriated responsibility (direct contribution excluding any fees, other cash or local contributions) as provided in Attachment II, Part II is an amount not to exceed \$\$620,301 (amount listed under the "Board of County Commissioners Annual Appropriations section of the revenue attachment).
- b. Overall expenditures will not exceed available funding or budget authority, whichever is less, (either current year or from surplus trust funds) in any service category. Unless requested otherwise, any surplus at the end of the term of this Agreement in the County Health Department Trust Fund that is attributed to the CHD shall be carried forward to the next contract period.

- c. Either party may establish service fees as allowed by law to fund activities of the CHD. Where applicable, such fees shall be automatically adjusted to at least the Medicaid fee-schedule.
- d. Either party may increase or decrease funding of this Agreement during the term hereof by notifying the other party in writing of the amount and purpose for the change in funding. If the State initiates the increase/decrease, the CHD will revise the Attachment II and send a copy of the revised pages to the County and the Department of Health, Bureau of Budget Management. If the County initiates the increase/decrease, the County shall notify the CHD. The CHD will then revise the Attachment II and send a copy of the revised pages to the Department of Health, Bureau of Budget Management.
 - e. The name and address of the official payee to who payments shall be made is:

County Health Department Trust Fund Okaloosa County 221 Hospital Dr NE Fort Walton Beach, FL 32548

- 5. <u>CHD DIRECTOR/ADMINISTRATOR</u>. Both parties agree the director/administrator of the CHD shall be a State employee or under contract with the State and will be under the day-to-day direction of the Deputy State Health Officer. The director/administrator shall be selected by the State with the concurrence of the County. The director/administrator of the CHD shall insure that non-categorical sources of funding are used to fulfill public health priorities in the community and the Long Range Program Plan. A report detailing the status of public health as measured by outcome measures and similar indicators will be sent by the CHD director/administrator to the parties no later than October 1 of each year (This is the standard quality assurance "County Health Profile" report located on the Office of Planning, Evaluation & Data Analysis Intranet site).
- 6. <u>ADMINISTRATIVE POLICIES AND PROCEDURES</u>. The parties hereto agree that the following standards should apply in the operation of the CHD:
- a. The CHD and its personnel shall follow all State policies and procedures, except to the extent permitted for the use of county purchasing procedures as set forth in subparagraph b., below. All CHD employees shall be State or State-contract personnel subject to State personnel rules and procedures. Employees will report time in the Health Management System compatible format by program component as specified by the State.
- b. The CHD shall comply with all applicable provisions of federal and state laws and regulations relating to its operation with the exception that the use of county purchasing procedures shall be allowed when it will result in a better price or service and no statewide Department of Health purchasing contract has been implemented for those goods or services. In such cases, the CHD director/administrator must sign a justification therefore, and all county-purchasing procedures must be followed in their entirety, and such compliance shall be documented. Such justification and compliance documentation shall

be maintained by the CHD in accordance with the terms of this Agreement. State procedures must be followed for all leases on facilities not enumerated in Attachment IV.

- c. The CHD shall maintain books, records and documents in accordance with those promulgated by the Generally Accepted Accounting Principles (GAAP) and Governmental Accounting Standards Board (GASB), and the requirements of federal or state law. These records shall be maintained as required by the Department of Health Policies and Procedures for Records Management and shall be open for inspection at any time by the parties and the public, except for those records that are not otherwise subject to disclosure as provided by law which are subject to the confidentiality provisions of paragraph 6.i., below. Books, records and documents must be adequate to allow the CHD to comply with the following reporting requirements:
 - i. The revenue and expenditure requirements in the Florida Accounting System Information Resource (FLAIR).
 - ii. The client registration and services reporting requirements of the minimum data set as specified in the most current version of the Client Information System/Health Management Component Pamphlet;
 - iii. Financial procedures specified in the Department of Health's Accounting Procedures Manuals, Accounting memoranda, and Comptroller's memoranda;
 - iv. The CHD is responsible for assuring that all contracts with service providers include provisions that all subcontracted services be reported to the CHD in a manner consistent with the client registration and service reporting requirements of the minimum data set as specified in the Client Information System/Health Management Component Pamphlet.
- d. All funds for the CHD shall be deposited in the County Health Department Trust Fund maintained by the state treasurer. These funds shall be accounted for separately from funds deposited for other CHDs and shall be used only for public health purposes in Okaloosa County.
- e. That any surplus/deficit funds, including fees or accrued interest, remaining in the County Health Department Trust Fund account at the end of the contract year shall be credited/debited to the state or county, as appropriate, based on the funds contributed by each and the expenditures incurred by each. Expenditures will be charged to the program accounts by state and county based on the ratio of planned expenditures in the core contract and funding from all sources is credited to the program accounts by state and county. The equity share of any surplus/deficit funds accruing to the state and county is determined each month and at contract year-end. Surplus funds may be applied toward the funding requirements of each participating governmental entity in the following year. However, in each such case, all surplus funds, including fees and accrued interest, shall remain in the trust fund until accounted for in a manner which clearly illustrates the amount which has been credited to each participating governmental entity. The planned use of

surplus funds shall be reflected in Attachment II, Part I of this contract, with special capital projects explained in Attachment V.

- f. There shall be no transfer of funds between the three levels of services without a contract amendment unless the CHD director/administrator determines that an emergency exists wherein a time delay would endanger the public's health and the Deputy State Health Officer has approved the transfer. The Deputy State Health Officer shall forward written evidence of this approval to the CHD within 30 days after an emergency transfer.
- g. The CHD may execute subcontracts for services necessary to enable the CHD to carry out the programs specified in this Agreement. Any such subcontract shall include all aforementioned audit and record keeping requirements.
- h. At the request of either party, an audit may be conducted by an independent CPA on the financial records of the CHD and the results made available to the parties within 180 days after the close of the CHD fiscal year. This audit will follow requirements contained in OMB Circular A-133 and may be in conjunction with audits performed by county government. If audit exceptions are found, then the director/administrator of the CHD will prepare a corrective action plan and a copy of that plan and monthly status reports will be furnished to the contract managers for the parties.
- i. The CHD shall not use or disclose any information concerning a recipient of services except as allowed by federal or state law or policy.
- j. The CHD shall retain all client records, financial records, supporting documents, statistical records, and any other documents (including electronic storage media) pertinent to this Agreement for a period of five (5) years after termination of this Agreement. If an audit has been initiated and audit findings have not been resolved at the end of five (5) years, the records shall be retained until resolution of the audit findings.
- k. The CHD shall maintain confidentiality of all data, files, and records that are confidential under the law or are otherwise exempted from disclosure as a public record under Florida law. The CHD shall implement procedures to ensure the protection and confidentiality of all such records and shall comply with sections 384.29, 381.004, 392.65 and 456.057, Florida Statutes, and all other state and federal laws regarding confidentiality. All confidentiality procedures implemented by the CHD shall be consistent with the Department of Health Information Security Policies, Protocols, and Procedures. The CHD shall further adhere to any amendments to the State's security requirements and shall comply with any applicable professional standards of practice with respect to client confidentiality.
- I. The CHD shall abide by all State policies and procedures, which by this reference are incorporated herein as standards to be followed by the CHD, except as otherwise permitted for some purchases using county procedures pursuant to paragraph 6.b. hereof.
- m. The CHD shall establish a system through which applicants for services and current clients may present grievances over denial, modification or termination of services. The CHD will advise applicants of the right to appeal a denial or exclusion from services, of

failure to take account of a client's choice of service, and of his/her right to a fair hearing to the final governing authority of the agency. Specific references to existing laws, rules or program manuals are included in Attachment I of this Agreement.

- n. The CHD shall comply with the provisions contained in the Civil Rights Certificate, hereby incorporated into this contract as Attachment III.
- o. The CHD shall submit quarterly reports to the county that shall include at least the following:
 - *i.* The DE385L1 Contract Management Variance Report and the DE580L1 Analysis of Fund Equities Report;
 - ii. A written explanation to the county of service variances reflected in the DE385L1 report if the variance exceeds or falls below 25 percent of the planned expenditure amount. However, if the amount of the service specific variance between actual and planned expenditures does not exceed three percent of the total planned expenditures for the level of service in which the type of service is included, a variance explanation is not required. A copy of the written explanation shall be sent to the Department of Health, Bureau of Budget Management.

- p. The dates for the submission of quarterly reports to the county shall be as follows unless the generation and distribution of reports is delayed due to circumstances beyond the CHD's control:
 - i. March 1, 2013 for the report period October 1, 2012 through December 31, 2012;
 - ii. June 1, 2013 for the report period October 1, 2012 through March 31, 2013;
 - iii. September 1, 2013 for the report period October 1, 2012 through June 30, 2013; and
 - iv. December 1, 2013 for the report period October 1, 2012 through September 30, 2013.

7. <u>FACILITIES AND EQUIPMENT</u>. The parties mutually agree that:

- a. CHD facilities shall be provided as specified in Attachment IV to this contract and the county shall own the facilities used by the CHD unless otherwise provided in Attachment IV.
- b. The county shall assure adequate fire and casualty insurance coverage for County-owned CHD offices and buildings and for all furnishings and equipment in CHD offices through either a self-insurance program or insurance purchased by the County.
- c. All vehicles will be transferred to the ownership of the County and registered as county vehicles. The county shall assure insurance coverage for these vehicles is available through either a self-insurance program or insurance purchased by the County. All vehicles will be used solely for CHD operations. Vehicles purchased through the County Health Department Trust Fund shall be sold at fair market value when they are no longer needed by the CHD and the proceeds returned to the County Health Department Trust Fund.

8. TERMINATION.

- a. <u>Termination at Will</u>. This Agreement may be terminated by either party without cause upon no less than one-hundred eighty (180) calendar days notice in writing to the other party unless a lesser time is mutually agreed upon in writing by both parties. Said notice shall be delivered by certified mail, return receipt requested, or in person to the other party's contract manager with proof of delivery.
- b. <u>Termination Because of Lack of Funds</u>. In the event funds to finance this Agreement become unavailable, either party may terminate this Agreement upon no less than twenty-four (24) hours notice. Said notice shall be delivered by certified mail, return receipt requested, or in person to the other party's contract manager with proof of delivery.
- c. <u>Termination for Breach</u>. This Agreement may be terminated by one party, upon no less than thirty (30) days notice, because of the other party's failure to perform an

obligation hereunder. Said notice shall be delivered by certified mail, return receipt requested, or in person to the other party's contract manager with proof of delivery. Waiver of breach of any provisions of this Agreement shall not be deemed to be a waiver of any other breach and shall not be construed to be a modification of the terms of this Agreement.

9. <u>MISCELLANEOUS</u>. The parties further agree:

- a. <u>Availability of Funds</u>. If this Agreement, any renewal hereof, or any term, performance or payment hereunder, extends beyond the fiscal year beginning July 1, 2013, it is agreed that the performance and payment under this Agreement are contingent upon an annual appropriation by the Legislature, in accordance with section 287.0582, Florida Statutes.
- b. <u>Contract Managers</u>. The name and address of the contract managers for the parties under this Agreement are as follows:

For the State:	For the County:
<u>Laura T. Green</u> Name	Gary Stanford Name
Business Manager Title	Finance Director Title
221 Hospital Dr NE	101 E James Lee Blvd
Fort Walton Beach, FL 32548 Address	Crestview, FL 32536 Address
(850) 833-9233 Telephone	(850) 689-5639 Telephone

If different contract managers are designated after execution of this Agreement, the name, address and telephone number of the new representative shall be furnished in writing to the other parties and attached to originals of this Agreement.

c. <u>Captions</u>. The captions and headings contained in this Agreement are for the convenience of the parties only and do not in any way modify, amplify, or give additional notice of the provisions hereof.

In WITNESS THEREOF, the parties hereto have caused this 25 page agreement to be executed by their undersigned officials as duly authorized effective the 1st day of October, 2012.

BOARD OF COUNTY COMMISSIONERS FOR OKALOOSA COUNTY

STATE OF FLORIDA DEPARTMENT OF HEALTH

SIGNED BY:	SIGNED BY: ROULL + FOR
NAME: Don Amunds	NAME: John H. Armstrong, MD
TITLE: Chairman	TITLE: Surgeon General/Secretary of Health
DATE: Sept. 4, 2012	DATE: 10/23/12
ATTESTED TO:	
SIGNED BY: Day J. Staff	SIGNED BY: Varan C. Chopus
NAME: Gary Stanford	NAME: Karen Chapman, MD, MPH
TITLE: Finance Director	TITLE: CHD Director
DATE: Sint 10 2012	DATE: 8/24/12

OKALOOSA COUNTY HEALTH DEPARTMENT

PROGRAM SPECIFIC REPORTING REQUIREMENTS AND PROGRAMS REQUIRING COMPLIANCE WITH THE PROVISIONS OF SPECIFIC MANUALS

Some health services must comply with specific program and reporting requirements in addition to the Personal Health Coding Pamphlet (DHP 50-20), Environmental Health Coding Pamphlet (DHP 50-21) and FLAIR requirements because of federal or state law, regulation or rule. If a county health department is funded to provide one of these services, it must comply with the special reporting requirements for that service. The services and the reporting requirements are listed below:

	<u>Service</u>	Requirement
1.	Sexually Transmitted Disease Program	Requirements as specified in FAC 64D-3, F.S. 381 and F.S. 384 and the CHD Guidebook.
2.	Dental Health	Monthly reporting on DH Form 1008*. Additional reporting requirements, under development, will be required. The additional reporting requirements will be communicated upon finalization.
3.	Special Supplemental Nutrition Program for Women, Infants and Children (including the WIC Breastfeeding Peer Counseling Program)	Service documentation and monthly financial reports as specified in DHM 150-24* and all federal, state and county requirements detailed in program manuals and published procedures.
4.	Healthy Start/ Improved Pregnancy Outcome	Requirements as specified in the 2007 Healthy Start Standards and Guidelines and as specified by the Healthy Start Coalitions in contract with each county health department.
5.	Family Planning	Periodic financial and programmatic reports as specified by the program office and in the CHD Guidebook, Internal Operating Policy FAMPLAN 14*
6.	Immunization	Periodic reports as specified by the department regarding the surveillance/investigation of reportable vaccine preventable diseases, vaccine usage accountability as documented in Florida SHOTS, the assessment of various immunization levels as documented in Florida SHOTS and forms reporting adverse events following immunization.
7.	Environmental Health	Requirements as specified in Environmental Health Programs Manual 150-4* and DHP 50-21*
8.	HIV/AIDS Program	Requirements as specified in F.S. 384.25 and 64D-3.016 and 3.017 F.A.C. and the CHD Guidebook. Case reporting should be on Adult HIV/AIDS Confidential Case Report CDC Form DH2139 and Pediatric HIV/AIDS Confidential Case Report CDC Form DH2140. Socio-

ATTACHMENT I (Continued)

demographic data on persons tested for HIV in CHD clinics should be reported on Lab Request DH Form 1628 or Post-Test Counseling DH Form 1628C. These reports are to be sent to the Headquarters HIV/AIDS office within 5 days of the initial post-test counseling appointment or within 90 days of the missed post-test counseling appointment.

9. School Health Services

Requirements as specified in the Florida School Health Administrative Guidelines (April 2007).

10. Tuberculosis

Tuberculosis Program Requirements as specified in FAC 64D-3, F.S. Specific Authority 381.0011(13), 381.003(2), 381.0031(6), 384.33, 392.53(2), 392.66 FS Law Implemented 381.0011(4), 381.003(1), 381.0031(1), (2), (6), 383.06, 384.23, 384.25, 385.202, 392.53 FS.381 and CHD Guidebook.

11. General Communicable Disease Control

Carry out surveillance for reportable communicable and other acute diseases, detect outbreaks, respond to individual cases of reportable diseases, investigate outbreaks, and carry out communication and quality assurance functions, as specified in the CHD Guide to Surveillance and Investigations.

^{*}or the subsequent replacement if adopted during the contract period.

OKALOOSA COUNTY HEALTH DEPARTMENT

PART I. PLANNED USE OF COUNTY HEALTH DEPARTMENT TRUST FUND BALANCES

	Estimated State Share of CHD Trust Fund Balance	Estimated County Share of CHD Trust Fund Balance	Total
1. CHD Trust Fund Ending Balance 09/30/12	356,753	873,430	1,230,183
Drawdown for Contract Year October 1, 2012 to September 30, 2013	189,288	118,047	307,335
 Special Capital Project use for Contract Year October 1, 2012 to September 30, 2013 	-	-	0
Balance Reserved for Contingency Fund October 1, 2012 to September 30, 2013	167,465	755,383	922,848

Special Capital Projects are new construction or renovation projects and new furniture or equipment associated with these projects, and mobile health vans.

OKALOOSA COUNTY HEALTH DEPARTMENT Part II. Sources of Contributions to County Health Department

nan Salah		State CHD Frust Fund	County CHD	Total CHD Trust Fund	Öther	
- 12 m	The first of the second of the	(cash)	Trust Fund	A CONTRACTOR OF THE CONTRACTOR	Contribution	Total
1. GENEI	RAL REVENUE - STATE	****			4.000.000.0000.0000.0000.0000.0000.000	
015040	AIDS PREVENTION	20,920	0	20,920	0	20,920
015040	AIDS SURVEILLANCE	0	0	0	0	0
015040	ALG/CESSPOOL IDENTIFICATION AND ELIMINATION	0	0	0	0	0
015040	ALG/CONTR TO CHDS-AIDS PATIENT CARE	100,000	0	100,000	0	100,000
015040	ALG/CONTR TO CHDS-AIDS PATIENT CARE NETWORK	0	0	0	0	0
015040	ALG/CONTR TO CHDS-SOVEREIGN IMMUNITY	0	0	0	0	0
015040	MINORITY OUTREACH-PENALVER CLINIC - MIAMI-DADE	0	0	0	0	0
015040	PREPAREDNESS GRANT MATCH	0	0	0	0	0
015040	SCHOOL HEALTH GENERAL REVENUE	0	0	0	0	0
015040	STATEWIDE DENTISTRY NETWORK - ESCAMBIA	0	0	0	0	0
015040	STD GENERAL REVENUE	0	0	0	0	0
015040	TREASURE COAST MIDWIFERY - MARTIN	0	0	0	0	0
015040	HEALTHY START MED-WAIVER - CLIENT SERVICES	0 .	0	0	0	0
015040	JESSIE TRICE CANCER CTR/HEALTH CHOICE - MIAMI-DADE	0	0	0	0	0
015040	LA LIGA-LEAGUE AGAINST CANCER - MIAMI-DADE	0	0	0	0	0
015040	MANATEE COUNTY RURAL HEALTH SERVICES	0	0	0	0	0
015040	METRO ORLANDO URBAN LEAGUE - ORANGE	0	0	0	0	0
015040	MIGRANT LABOR CAMP SANITATION	0	0	0	0	0
015040	DENTAL SPECIAL INITIATIVES	6,541	0	6,541	0	6,541
015040	DUVAL TEEN PREGANCY PREVENTION - DUVAL	0	0	0	0	0
015040	FAMILY PLANNING GENERAL REVENUE	53,579	0	53,579	0	53,579
015040	FL CLPPP SCREENING & CASE MANAGEMENT	0	0	0	0	0
015040	FL HEPATITIS & LIVER FAILURE PREVENTION/CONTROL	0	0	0	0	0
015040	HEALTHY START MED WAIVER - SOBRA	0	0	0	0	0
015040	ALG/IPO HEALTHY START/IPO	0	0	0	0	0
015040	ALG/PRIMARY CARE	0	0	0	0	0
015040	BREAST & CERVICAL - ADMINISTRATION/CASE MANAGEMENT	0	0	0	0	0
015040	COMMUNITY SMILES - MIAMI-DADE	0	0	0	0	0
015040	COMMUNITY TB PROGRAM	44,317	0	44,317	0	44,317
015040	COUNTY SPECIFIC DENTAL PROJECTS - ESCAMBIA	0	0	0	0	0
015050	NON-CATEGORICAL GENERAL REVENUE	1,089,454	0	1,089,454	0	1,089,454
GENERAL	REVENUE TOTAL	1,314,811	0	1,314,811	0	1,314,811
2. NON G	ENERAL REVENUE - STATE					
015010	SUPERACT	6,000	0	6,000	0	6,000
015010	ALG/CONTR. TO CHDS-SAFE DRINKING WATER PRG	0,000	0	0,000	0	0
015010	INDIRECT COST REIMBURSMENTS	56,140	. 0	56,140	0	56,140
015010	FOOD AND WATERBORNE DISEASE PROGRAM ADM TF/DACS	0	. 0	0	0	0
015010	WIC PROGRAM FOOD COST SUPPLEMENTAL	18,443	0	18,443	0	18,443
015010	PUBLIC SWIMMING POOL PROGRAM	0	0	0	0	0
015010	SCHOOL HEALTH TOBACCO TF	177,240	0	177,240	0	177,240
015010	TOBACCO ADMINISTRATION & MANAGEMENT	0	0	0	0	0
015010	TOBACCO COMMUNITY INTERVENTION	146,830	0	146,830	0	146,830
015010	TRANSFER FROM ANOTHER STATE AGENCY	0	0	0	0	0
015020	TRANSFER FROM ANOTHER STATE AGENCY	0	0	0	0	0
015020	TRANSFER FROM ANOTHER STATE AGENCY	0	0	0	0	0
015060	NON-CATEGORICAL TOBACCO REBASING	16,507	0	16,507	0	16,507

OKALOOSA COUNTY HEALTH DEPARTMENT Part II. Sources of Contributions to County Health Department

garanti da Santa Santa Santa Santa Santa Santa Santa Santa Santa		tate CHD rust Fund (cash)	County CHD Trust Fund	Total CHD Trust Fund (cash) C	Other ontribution	Total
NON GENI	ERAL REVENUE TOTAL	421,160	0	421,160	0	421,160
3. FEDER	AL FUNDS - State		•			
007000	ABSTINENCE EDUCATION GRANT PROGRAM	0	0	0	0	0
007000	AIDS PREVENTION	0	0	0	0	0
007000	AIDS SURVEILLANCE	0	0	0	0	0
007000	BIOTERRORISM HOSPITAL PREPAREDNESS	25,000	. 0	25,000	0	25,000
007000	CHRONIC DISEASE PREVENTION & HEALTH PROMOTION	32,000	0	32,000	0	32,000
007000	COASTAL BEACH MONITORING PROGRAM	15,049	0	15,049	0 .	15,049
007000	TUBERCULOSIS CONTROL - FEDERAL GRANT	0	0	0	0	0
007000	UNINTENDED/UNWANTED PREG-TEEN PREGNANCY PREV	46,480	0	46,480	0	46,480
007000	WIC ADMINISTRATION	854,514	0	854,514	. 0	854,514
007000	WIC BREASTFEEDING PEER COUNSELING	61,798	0	61,798	0	61,798
007000	STD FEDERAL GRANT - CSPS	0	0	0	0	0
007000	STD PROGRAM INFERTILITY PREVENTION PROJECT (IPP)	0	0	0	0	0
007000	SYPHILIS ELIMINATION	0	0	0	0	0
007000	TEENAGE PREGNANCY PREVENTION REPLICATION	72,122	0	72,122	0	72,122
007000	TITLE X HIV/AIDS PROJECT	0	0	0	. 0	0
007000	TOBACCO FAITH BASED PROJECT	0	0	0	0	0
007000	RAPE PREVENTION & EDUCATION	0	0	0	0	0
007000	RYAN WHITE	0	0	0	0	.0
007000	RYAN WHITE - EMERGING COMMUNITIES	0	0	0	0	0
007000	RYAN WHITE-AIDS DRUG ASSIST PROG-ADMIN	16,477	0	16,477	0	16,477
007000	RYAN WHITE-CONSORTIA	0	0	0	0	0
007000	SAFE SLEEP EDUCATION	0	0	0	0	0
007000	MINORITY INVOLVEMENT IN HIV/AIDS PROGRAM	0	0	0	0	0
007000	PHP - CITIES READINESS INITIATIVE	0	0	0	0	0
007000	PRECONCEPTION HEALTH CARE	0	0	0	0	0
007000	PREGNANCY ASSOCIATED MORTALITY PREVENTION	0	0	0	0	0
007000	PUBLIC HEALTH INFRASTRUCTURE COMP	1,074	0	1,074	0	1,074
007000	PUBLIC HEALTH PREPAREDNESS BASE	192,822	0	192,822	0	192,822
007000	IMMUNIZATION WIC LINKAGES	0	0	0	0	0
007000	MCH BGTF-GADSDEN SCHOOL CLINIC	0	0	0	0	0
007000	MCH BGTF-HEALTHY START COALITIONS	0	0	0	0	0
007000	MCH QUALITY IMPROVEMENT ACTIVITIES MCHBG	0	0	0	0	0
007000	MINORITY AIDS INITIATIVE	0	0	. 0	0	0
007000	MINORITY AIDS INITIATIVE TCE COLLABORATIVE	0	. 0	0	0	0
007000	FGTF/FAMILY PLANNING-TITLE X	97,508	0	97,508	0	97,508
007000	HEALTHY HOMES AND LEAD POISONING GRANT	0	0	0	0	0
007000	HIV HOUSING FOR PEOPLE LIVING WITH AIDS	0	0	0	0	0
007000	HIV INCIDENCE SURVEILLANCE	0	0	0	0	. 0
007000	IMMUNIZATION FEDERAL GRANT ACTIVITY SUPPORT	31,000	0	31,000	0	31,000
007000	IMMUNIZATION FIELD STAFF EXPENSE	0	0	0	0	0
007000	COLORECTAL CANCER SCREENING 2009-10	0	0	0	0	0
007000	DENTAL SERVICES	0	0	0	0	0
007000	ENHANCE COMPREHENSIVE PREVENTION PLANNING AND IMPL	0	0	0	0	0
007000	EXPANDED TESTING INITIATIVE (ETI)	0	0	0	0	0
007000	FGTF/AIDS MORBIDITY	0	0	0	0	0
007000	FGTF/BREAST & CERVICAL CANCER-ADMIN/CASE MAN	0	0	0	0	0 -

OKALOOSA COUNTY HEALTH DEPARTMENT Part II. Sources of Contributions to County Health Department

		State CHD Trust Fund (cash)		Total CHD Trust Fund (cash) C	Other ontribution	Total
3. FEDER	RAL FUNDS - State					
015009	MEDIPASS WAIVER-HLTHY STRT CLIENT SERVICES	0	0	0	0	0
015009	MEDIPASS WAIVER-SOBRA	0	0	0	0	0
007055	ARRA FEDERAL GRANT - SCHEDULE C	0	0	0	0	0
015075	SUMMER FEEDING PROGRAM INSPECTIONS	800	0	800	0	800
015075	SUMMER FOOD PROGRAM INSPECTIONS	0	0	0	0	0
FEDERAL	FUNDS TOTAL	1,446,644	0	1,446,644	0	1,446,644
4. FEES A	SSESSED BY STATE OR FEDERAL RULES - STATE					
001020	TANNING FACILITIES	4,843	0	4,843	0	4,843
001020	BODY PIERCING	0	0	0	. 0	0
001020	MIGRANT HOUSING PERMIT	0	0	0	0	0
001020	MOBILE HOME AND PARKS	13,262	0	13,262	0	13,262
001020	FOOD HYGIENE PERMIT	26,631	0	26,631	0	26,631
001020	BIOHAZARD WASTE PERMIT	0	0	0	0	0
001020	PRIVATE WATER CONSTR PERMIT	0	0	0	0	0
001020	PUBLIC WATER ANNUAL OPER PERMIT	0	0	0	0	0
001020	PUBLIC WATER CONSTR PERMIT	0 `	0	0	0	0
001020	NON-SDWA SYSTEM PERMIT	0	0	0	0	0
001020	SAFE DRINKING WATER	786	0	786	0	786
001020	SWIMMING POOLS	76,523	0	76,523	0	76,523
001092	OSTDS PERMIT FEE	126,787	0	126,787	0	126,787
001092	I & M ZONED OPERATING PERMIT	0	0	0	0	0
001092	AEROBIC OPERATING PERMIT	0	0	0	0	0
001092	SEPTIC TANK SITE EVALUATION	0	0	0	0	0
001092	NON SDWA LAB SAMPLE	0	0	0	0	0
001092	OSDS VARIANCE FEE	0	0	0	0	0
001092	ENVIRONMENTAL HEALTH FEES	1,990	0	1,990	0	1,990
001092	OSDS REPAIR PERMIT	0	0	0	0	0
001170	LAB FEE CHEMICAL ANALYSIS	0	0	0	0	0
001170	WATER ANALYSIS-POTABLE	0	0	0	0	0
001170	NONPOTABLE WATER ANALYSIS	0	0	0	0	0
010304	MQA INSPECTION FEE	0	0	0	0	0
001206	CENTRAL OFFICE SURCHARGE	27,055	0	27,055	0	27,055
FEES ASS	ESSED BY STATE OR FEDERAL RULES TOTAL	277,877	0	277,877	0	277,877
5. OTHER	R CASH CONTRIBUTIONS - STATE					
010304	STATIONARY POLLUTANT STORAGE TANKS	0	0	0	0	0
090001	DRAW DOWN FROM PUBLIC HEALTH UNIT	94,842	0	94,842	0	94,842
OTHER C	ASH CONTRIBUTIONS TOTAL	94,842	0	94,842	0	94,842
6. MEDIC	CAID - STATE/COUNTY					
001056	MEDICAID PHARMACY	0	0	0	0	0
001036	MEDICAID TB	0	0	0	0	0
001078	MEDICAID 1B MEDICAID ADMINISTRATION OF VACCINE	0	24,725	24,725	0	24,725
001078	MEDICAID CASE MANAGEMENT	0	0	0	0	0
001075	MEDICAID CHILD HEALTH CHECK UP	0	0	0	0	0
001081	MEDICAID DENTAL	0	625,936	625,936	0	625,936
Version:	1			•		Page 3 of 7

OKALOOSA COUNTY HEALTH DEPARTMENT Part II. Sources of Contributions to County Health Department

		State CHD Trust Fund (cash)	County CHD Trust Fund	Total CHD Trust Fund (cash)	Other Contribution	Total
6. MEDIO	CAID - STATE/COUNTY					
001083	MEDICAID FAMILY PLANNING	0	392,097	392,097	0	392,097
001087	MEDICAID STD	0	60,230	60,230	0	60,230
001089	MEDICAID AIDS	0	19,800	19,800	0	19,800
001147	MEDICAID HMO CAPITATION	0	0	0	0	0
001191	MEDICAID MATERNITY	0	0	0	0	0
001192	MEDICAID COMPREHENSIVE CHILD	0	14,500	14,500	0	14,500
001193	MEDICAID COMPREHENSIVE ADULT	0	37,600	37,600	0	37,600
001194	MEDICAID LABORATORY	0	0	0	0	0
001208	MEDIPASS \$3.00 ADM. FEE	0	0	0	0	0
001059	MEDICAID LOW INCOME POOL	0	1,196,003	1,196,003	0	1,196,003
001051	EMERGENCY MEDICAID	0	0	0	. 0	0 .
001058	MEDICAID - BEHAVIORAL HEALTH	0	0	0	0	0
001071	MEDICAID - ORTHOPEDIC	0	0	0	0	0
001072	MEDICAID - DERMATOLOGY	0	0	. 0	0	0
001075	MEDICAID - SCHOOL HEALTH CERTIFIED MATCH	0	0	. 0	0	0
001069	MEDICAID - REFUGEE HEALTH	0	0	0	0	0
001055	MEDICAID - HOSPITAL	0	0	0	0	0
001148	MEDICAID HMO NON-CAPITATION	0	0	0	0	0
001074	MEDICAID - NEWBORN SCREENING	0	0	. 0	0	0
MEDICAI		0	2,370,891	2,370,891	. 0	2,370,891
7. ALLO	CABLE REVENUE - STATE			2,0 / 0,0 / 1		
018000	REFUNDS	0	0	^	0	0
037000	PRIOR YEAR WARRANT	0	0	0	0	0
038000	12 MONTH OLD WARRANT	0	. 0	0	0	0
	BLE REVENUE TOTAL	0	0	0	0	0
8. OTHER	R STATE CONTRIBUTIONS NOT IN CHD TRUST FUND - STA	ATE		· ·		
	PHARMACY SERVICES	0	0		06.058	06.057
	LABORATORY SERVICES	. 0	. 0	0	96,057	96,057 57,086
	TB SERVICES	0	0	0	57,086	37,080
	IMMUNIZATION SERVICES	0	0	0	0	500 777
	STD SERVICES	0	0	0	580,727	580,727 0
	CONSTRUCTION/RENOVATION	0	0	0	0	0
	WIC FOOD	0	0	0	0	
	ADAP	0	0	0	3,614,880	3,614,880
	DENTAL SERVICES	0	0	0	385,495	385,495
	OTHER (SPECIFY)	. 0	0	0	0	0
		0	. 0	0	0	0
OTHER S	OTHER (SPECIFY) FATE CONTRIBUTIONS TOTAL	0	0	0	0 4,734,245	0
	T LOCAL CONTRIBUTIONS - BCC/TAX DISTRICT	v	U	0	4,734,243	4,734,245
		•				
008010	CONTRIBUTION FROM CITY GOVERNMENT	0	0	0	0	0
008020	CONTRIBUTION FROM HEALTH CARE TAX NOT THRU BCC	0	0	0	0	0
008040	BCC GRANT/CONTRACT	0	0	0	0	0
008030	CONTRIBUTION FROM HEALTH CARE TAX	0	0	0	0	0
008034	BCC CONTRIBUTION FROM GENERAL FUND	0	620,301	620,301	0	620,301
Version:	1					Page 4 of 7

OKALOOSA COUNTY HEALTH DEPARTMENT Part II. Sources of Contributions to County Health Department

		e CHD t Fund (cash)		Total CHD Frust Fund (cash) Co	Other entribution	Total			
DIRECT C	COUNTY CONTRIBUTION TOTAL	0	620,301	620,301	0	620,301			
10. FEES AUTHORIZED BY COUNTY ORDINANCE OR RESOLUTION - COUNTY									
001060	CHD SUPPORT POSITION	0	0	0	0	0			
001077	RABIES VACCINE	0	0	0	0	0			
001077	CHILD CAR SEAT PROG	0	0	0	0	0			
001077	PERSONAL HEALTH FEES	0	115,074	115,074	0	115,074			
001077	AIDS CO-PAYS	0	0	0	0	0			
001094	ADULT ENTER. PERMIT FEES	0	0	0	0	0			
001094	LOCAL ORDINANCE FEES	0	138,423	138,423	0	138,423			
001114	NEW BIRTH CERTIFICATES	0	45,884	45,884	0	45,884			
001115	VITAL STATISTICS - DEATH CERTIFICATE	0	126,600	126,600	0	126,600			
001117	VITAL STATS-ADM. FEE 50 CENTS	0	3,821	3,821	0	3,821			
001073	CO-PAY FOR THE AIDS CARE PROGRAM	0	0	0	0	0			
001025	CLIENT REVENUE FROM GRC	0	0	0	0	0			
001040	CELL PHONE ADMINISTRATIVE FEE	0	. 0	0	0	0			
FEES AUT	HORIZED BY COUNTY TOTAL	0	429,802	429,802	0	429,802			
11. OTHE	R CASH AND LOCAL CONTRIBUTIONS - COUNTY								
001009	RETURNED CHECK ITEM	0	0	0	0	0			
001029	THIRD PARTY REIMBURSEMENT	0	73,092	73,092	0	73,092			
001029	HEALTH MAINTENANCE ORGAN. (HMO)	0	0	0	0	0			
001054	MEDICARE PART D	0	0	0	0	0			
001077	RYAN WHITE TITLE II	0	0	0	0	0			
001090	MEDICARE PART B	0	10,965	10,965	0	10,965			
001190	HEALTH MAINTENANCE ORGANIZATION	0	0	0	0	0			
005040	INTEREST EARNED	0	0	0	0	0			
005041	INTEREST EARNED-STATE INVESTMENT ACCOUNT	0	29,798	29,798	0	29,798			
007010	U.S. GRANTS DIRECT	0	344,103	344,103	0	344,103			
008050	SCHOOL BOARD CONTRIBUTION	0	0	0	0	0			
008060	SPECIAL PROJECT CONTRIBUTION	0	0	0	0	0			
010300	SALE OF GOODS AND SERVICES TO STATE AGENCIES	0	0	0	0	0			
010301	EXP WITNESS FEE CONSULTNT CHARGES	0	0	0	0	0			
010405	SALE OF PHARMACEUTICALS	0	0	0	0	0			
010409	SALE OF GOODS OUTSIDE STATE GOVERNMENT	0	0	0	0	0			
011001	HEALTHY START COALITION CONTRIBUTIONS	0	423,603	423,603	0	423,603			
011007	CASH DONATIONS PRIVATE	0	0	0	0	0			
012020	FINES AND FORFEITURES	0	0	0	0	0			
012021	RETURN CHECK CHARGE	0	0	0	0	0			
028020	INSURANCE RECOVERIES-OTHER	0	0	0	0	0			
090002	DRAW DOWN FROM PUBLIC HEALTH UNIT	0	118,047	118,047	0	118,047			
011000	GRANT DIRECT-NOVA UNIVERSITY CHD TRAINING	0	0	0	0	0			
011000	GRANT-DIRECT-RYAN WHITE PART C CLIENT PAYMENTS	0	4,300	4,300	0	4,300			
011000	GRANT DIRECT-COUNTY HEALTH DEPARTMENT DIRECT SERVICES		0	0	0	0			
011000	DIRECT-ARROW	0	0	0	0	0			
011000	GRANT-DIRECT	0	0	0	0	0			
011000	GRANT-DIRECT	0	0	0	0	0			
011000	GRANT-DIRECT	0	0	0	0	0			
011000	GRANT DIRECT-ARROW	0	0	0	0	v			

OKALOOSA COUNTY HEALTH DEPARTMENT Part II. Sources of Contributions to County Health Department

10 (10 mg/s) 10 (10 mg/s) 10 (10 mg/s)		State CHD Trust Fund	County CHD	Total CHD Trust Fund	Other	Land Control
		(cash)	Trust Fund		ontribution	Total
11. OTHE	R CASH AND LOCAL CONTRIBUTIONS - COUNTY				•	
011000	GRANT DIRECT-QUANTUM DENTAL	0	0	0	0	0
011000	GRANT DIRECT-HEALTH CARE DISTRICT PAHOKEE	0	0	0	0	0
011000	GRANT-DIRECT	0	0	. 0	0	0
011000	GRANT-DIRECT	Ö	.0	0	0	0
011000	GRANT-DIRECT	0	0	0	0	0
011000	GRANT-DIRECT	0	0	0	0	0
010402	RECYCLED MATERIAL SALES	0	0	0	0	0
010303	FDLE FINGERPRINTING	0	0	0	0	0
007050	ARRA FEDERAL GRANT	0	0	0	0	0
001010	RECOVERY OF BAD CHECKS	0	0	0	0	0
008065	FCO CONTRIBUTION	0	0	0	0	0
011006	RESTRICTED CASH DONATION	0	0	0	0	0
028000	INSURANCE RECOVERIES	0	0	0	0	0
001033	CMS MANAGEMENT FEE - PMPMPC	0	0	0	0	0
010400	SALE OF GOODS OUTSIDE STATE GOVERNMENT	0	0	0	0	0
010500	REFUGEE HEALTH	0	0	0	. 0	0
005045	INTEREST EARNED-THIRD PARTY PROVIDER	0	0	0	0	0
005043	INTEREST EARNED-CONTRACT/GRANT	0	0	0	0	0
010306	DOH/DOC INTERAGENCY AGREEMENT	0	0	0	0	0
011002	ARRA FEDERAL GRANT - SUB-RECIPIENT	0	0	0	0	0
011004	LOW INCOME POOL - SUBRECIPIENT	0	0	0	0	0
OTHER CA	ASH AND LOCAL CONTRIBUTIONS TOTAL	0	1,003,908	1,003,908	0	1,003,908
12. ALLO	CABLE REVENUE - COUNTY					
018000	REFUNDS	0	0	0	0	0
037000	PRIOR YEAR WARRANT	0	0	0	0	0
038000	12 MONTH OLD WARRANT	0	0	0	0	0
COUNTY A	ALLOCABLE REVENUE TOTAL	0	0	0	0	0
13. BUILD	INGS - COUNTY					
	ANNUAL RENTAL EQUIVALENT VALUE	0	0	0	440,412	440,412
	GROUNDS MAINTENANCE	0	0	0	0	0
	OTHER -JANITORIAL SERVICES	0	0	0	56,298	56,298
	INSURANCE	0	0	0	0	0
	UTILITIES	0	0	0	0	0
	OTHER (SPECIFY)	0	0	0	0	0
	BUILDING MAINTENANCE	0	0	0	0	0
BUILDING	S TOTAL	0	0	0	496,710	496,710
14. OTHE	R COUNTY CONTRIBUTIONS NOT IN CHD TRUST I	FUND - COUNTY				
	EQUIPMENT/VEHICLE PURCHASES	0	0	0	0	0
	VEHICLE INSURANCE	0	0	0	0	0
	VEHICLE MAINTENANCE	0	0	0	0	0
	OTHER COUNTY CONTRIBUTION (SPECIFY)	0	0	0	0	0
	OTHER COUNTY CONTRIBUTION (SPECIFY)	0	0	0	0	0
OTHER CO	DUNTY CONTRIBUTIONS TOTAL	0	0	0	0	0

ATTACHMENT IL

OKALOOSA COUNTY HEALTH DEPARTMENT Part II. Sources of Contributions to County Health Department

October 1, 2012 to September 30, 2013

GRAND TOTAL CHD PROGRAM

ATTACHMENT II. OKALOOSA COUNTY HEALTH DEPARTMENT

Part III. Planned Staffing, Clients, Services, And Expenditures By Program Service Area Within Each Level Of Service

October 1, 2012 to September 30, 2013

	FTE's (0,00)	Clients Units	Services/ Visits	Ou LSt	arterly Expe 2nd (Whole doll	3rd	4th	State	County	Grand Total
A. COMMUNICABLE DISEASE CONTROL	L:									
IMMUNIZATION (101)	4.18	5,500	7,000	59,100	53,921	66,262	58,290	80,915	156,658	237,573
STD (102)	7.42	1,900	3,500	116,852	103,603	124,411	110,953	111,382	344,437	455,819
HIV/AIDS PREVENTION (03A1)	0.90	94	331	12,077	10,481	12,360	11,143	46,061	, 0	46,061
HIV/AIDS SURVEILLANCE (03A2)	0.00	0	0	0	0	0	0	0	0	0
HIV/AIDS PATIENT CARE (03A3)	5.06	170	1,100	128,674	128,231	168,055	142,390	187,547	379,803	567,350
ADAP (03A4)	0.43	68	816	5,655	4,907	5,787	5,217	21,566	0	21,566
TB CONTROL SERVICES (104)	1.88	25	550	18,469	16,452	19,832	17,646	72,399	0	72,399
COMM. DISEASE SURV. (106)	6.42	0	1,000	68,415	60,390	72,254	64,581	153,461	112,179	265,640
HEPATITIS PREVENTION (109)	0.10	25	100	864	750	884	798	3,296	0	3,296
PUBLIC HEALTH PREP AND RESP (116)	3.00	0	50	72,625	72,848	95,892	81,044	217,822	104,587	322,409
VITAL STATISTICS (180)	2.60	8,150	21,600	30,242	27,220	990,ڏڌ	29,296	0	119,848	119,848
COMMUNICABLE DISEASE SUBTOTAL	31.99	15,932	36,047	512,973	478,803	598,827	521,358	894,449	1,217,512	2,111,961
B. PRIMARY CARE:										
CHRONIC DISEASE SERVICES (210)	0.70	0	0	8,462	7,980	9,037	9,377	34,856	0	34,856
TOBACCO PREVENTION (212)	2.58	0	1,500	46,621	43,329	54,012	47,115	191,077	0	191,077
WIC (21W1)	22.40	8,100	33,000	289,451	265,017	326,582	286,820	1,167,870	0	1,167,870
WIC BREASTFEEDING PEER COUNSELING (21W	2) 1.86	2,000	3,500	18,655	17,650	22,301	19,299	77,905	0	77,905
FAMILY PLANNING (223)	12.33	3,800	7,600	198,130	178,793	217,812	192,598	286,026	501,307	787,333
IMPROVED PREGNANCY OUTCOME (225)	0.00	0	0	0	0	0	0	0	0	0
HEALTHY START PRENATAL (227)	6.65	1,200	15,600	100,986	94,130	117,606	102,454	77,688	337,488	415,176
COMPREHENSIVE CHILD HEALTH (229)	0.44	400	600	10,050	9,020	10,940	9,699	0	39,709	39,709
HEALTHY START INFANT (231)	2.58	1,350	9,700	34,302	29,768	35,103	31,648	44,706	86,115	130,821
SCHOOL HEALTH (234)	4.55	0	243,000	69,805	61,450	73,356	65,654	270,265	0	270,265
COMPREHENSIVE ADULT HEALTH (237)	15.88	2,000	9,000	304,509	278,986	343,975	302,004	0	1,229,474	1,229,474
COMMUNITY HEALTH DEVELOPMENT (238)	0.54	0	0	7,956	6,971	7,191	8,148	1,074	29,192	30,266
DENTAL HEALTH (240)	8.10	1,932	4,760	174,879	159,115	195,113	171,858	69,999	630,966	700,965
PRIMARY CARE SUBTOTAL	78.61	20,782	328,260	1,263,806	1,152,209	1,413,028	1,246,674	2,221,466	2,854,251	5,075,717
C. ENVIRONMENTAL HEALTH:										
Water and Onsite Sewage Programs										
COASTAL BEACH MONITORING (347)	0.41	630	630	7,186	6,748	8,477	7,360	29,771	0	29,771
LIMITED USE PUBLIC WATER SYSTEMS (357)	0.06	15	25	914	792	935	843	-	2,638	3,484
PUBLIC WATER SYSTEM (358)	0.00	0	0	0	0	0	0		0	0
PRIVATE WATER SYSTEM (359)	0.00	0	0	0	0	0	0		0	0
INDIVIDUAL SEWAGE DISP. (361)	4.31	583	2,000	76,277	71,787	90,335	78,366		117,849	316,765
,	4.78	1,228	2,655	84,377	79,327	99,747	86,569		120,487	350,020
Group Total Facility Programs	4.70	1,220	2,000	01,577	73,027	22,111	50,002		·	·
FOOD HYGIENE (348)	1.46	177	700	24,433	21,203	25,004	22,545	28,161	65,024	93,185
BODY PIERCING FACILITIES SERVICES	0.00	0	0	0	0	0	0		0	. 0
GROUP CARE FACILITY (351)	0.48	198	300	7,400	6,421	7,573	6,826	14,056	14,164	28,220
MIGRANT LABOR CAMP (352)	0.00	0	0	0	0	0	0	0	0	0
HOUSING, PUBLIC BLDG SAFETY, SANITATION (353)0.00	0	0	0	0	0	. 0	0	0	0

Version: 2 Page 1 of 2

ATTACHMENT II. OKALOOSA COUNTY HEALTH DEPARTMENT

Part III. Planned Staffing, Clients, Services, And Expenditures By Program Service Area Within Each Level Of Service

	repri.	/TI:	Committee		iarterly Expe					Cross
. The first of the state of th	FTE's (0.00)	Units	Services/ Visits	1st	2nd (Whole dolla	3rd (rs only)	4th	State	County	Grand Total
C. ENVIRONMENTAL HEALTH:	(0.00)	Ville			(TO BUT WOOD			Since	County	
Facility Programs										
. •	0.40	115	250	6.050	6.055	7 141	C 420	26.614	0	26,614
MOBILE HOME AND PARKS SERVICES (354)	0.49	117	350	6,979	6,055	7,141	6,439	26,614		•
SWIMMING POOLS/BATHING (360)	2.85	484	1,786	39,761	34,505	40,691	36,686	81,455 0	70,188 0	151,643 0
BIOMEDICAL WASTE SERVICES (364)	0.00	0	0	0	0	0	. 0	838		
TANNING FACILITY SERVICES (369)	0.06	19	48	877	762	898	808		2,507	3,345
Group Total Groundwater Contamination	5.34	995	3,184	79,450	68,946	81,307	73,304	151,124	151,883	303,007
STORAGE TANK COMPLIANCE (355)	0.00	0	0	0	0	0	0	0	0	0
SUPER ACT SERVICE (356)	0.00 0.16	27	50	2,644	2,296	2,706	2,440	10,086	0	10,086
, ,	0.16	27	50	2,644	2,296	2,706	2,440	10,086	0	10,086
Group Total Community Hygiene	0.10	21	30	2,044	2,290	2,700	2,740	10,000	U	10,000
TATTOO FACILITIES SERVICES	0.00	0	0	0	0		0	0	0	0
COMMUNITY ENVIR. HEALTH (345)	0.00	0	0	1.574	2,154	3,338	2,576	9,642	0	9,642
INJURY PREVENTION (346)	0.00	0	0	0	0	0	0	0	0	0
LEAD MONITORING SERVICES (350)	0.00	0	0	0	0	0	0	0	0	0
PUBLIC SEWAGE (362)	0.01	0	0	74	65	77	68	284	0	284
SOLID WASTE DISPOSAL (363)	0.00	0	0	0	0	0	0	0	0	0
SANITARY NUISANCE (365)	0.21	160	240	3,067	2,660	3,139	2,829	11,695	0	11,695
RABIES SURVEILLANCE/CONTROL SERVICES (3	366)1.59	750	1,500	21,178	18,378	21,673	19,540	0	80,769	80,769
ARBOVIRUS SURVEILLANCE (367)	0.00	0	0	0	0	0	0	0	0	0
RODENT/ARTHROPOD CONTROL (368)	0.00	0	0	0	0	0	0	0	0	0
WATER POLLUTION (370)	0.00	0	0	0	0	0	0	0	0	0
INDOOR AIR (371)	0.00	0	0	0	0	0	0	0	0	0
RADIOLOGICAL HEALTH (372)	0.00	0	0	0	0	0	0	0	0	0
TOXIC SUBSTANCES (373)	0.00	0	0	0	0	0	0	0	. 0	0
Group Total	1.81	910.	1,740	25,893	23,257	28,227	25,013	21,621	80,769	102,390
ENVIRONMENTAL HEALTH SUBTOTAL	12.09	3,160	7,629	192,364	173,826	211,987	187,326	412,364	353,139	765,503
D. NON-OPERATIONAL COSTS:										
NON-OPERATIONAL COSTS (599)	0.00	0	0	0	0	0	0	0	0	0
ENVIRONMENTAL HEALTH SURCHARGE (399)	0.00	0	0	4,297	6,036	9,462	7,260	27,055	0	27,055
NON-OPERATIONAL COSTS SUBTOTAL	0.00	0	0	4,297	6,036	9,462	7,260	27,055	0	27,055
TOTAL CONTRACT	122.69	39,874	371,936	1,973,440	1,810,874	2,233,304	1,962,618	3,555,334	4,424,902	7,980,236

OKALOOSA COUNTY HEALTH DEPARTMENT

CIVIL RIGHTS CERTIFICATE

The applicant provides this assurance in consideration of and for the purpose of obtaining federal grants, loans, contracts (except contracts of insurance or guaranty), property, discounts, or other federal financial assistance to programs or activities receiving or benefiting from federal financial assistance. The provider agrees to complete the Civil Rights Compliance Questionnaire, DH Forms 946 A and B (or the subsequent replacement if adopted during the contract period), if so requested by the department.

The applicant assures that it will comply with:

- 1. Title VI of the Civil Rights Act of 1964, as amended, 42 U.S.C., 2000 Et seq., which prohibits discrimination on the basis of race, color or national origin in programs and activities receiving or benefiting from federal financial assistance.
- 2. Section 504 of the Rehabilitation Act of 1973, as amended, 29 U.S.C. 794, which prohibits discrimination on the basis of handicap in programs and activities receiving or benefiting from federal financial assistance.
- 3. Title IX of the Education Amendments of 1972, as amended, 20 U.S.C. 1681 et seq., which prohibits discrimination on the basis of sex in education programs and activities receiving or benefiting from federal financial assistance.
- 4. The Age Discrimination Act of 1975, as amended, 42 U.S.C. 6101 et seq., which prohibits discrimination on the basis of age in programs or activities receiving or benefiting from federal financial assistance.
- 5. The Omnibus Budget Reconciliation Act of 1981, P.L. 97-35, which prohibits discrimination on the basis of sex and religion in programs and activities receiving or benefiting from federal financial assistance.
- 6. All regulations, guidelines and standards lawfully adopted under the above statutes. The applicant agrees that compliance with this assurance constitutes a condition of continued receipt of or benefit from federal financial assistance, and that it is binding upon the applicant, its successors, transferees, and assignees for the period during which such assistance is provided. The applicant further assures that all contracts, subcontractors, subgrantees or others with whom it arranges to provide services or benefits to participants or employees in connection with any of its programs and activities are not discriminating against those participants or employees in violation of the above statutes, regulations, guidelines, and standards. In the event of failure to comply, the applicant understands that the grantor may, at its discretion, seek a court order requiring compliance with the terms of this assurance or seek other appropriate judicial or administrative relief, to include assistance being terminated and further assistance being denied.

ATTACHMENT IV

OKALOOSA COUNTY HEALTH DEPARTMENT

FACILITIES UTILIZED BY THE COUNTY HEALTH DEPARTMENT

Facility <u>Description</u>

Location

Owned By

Okaloosa CHD

221 Hospital Dr NE

Okaloosa County

Fort Walton Beach, FL 32548

810 E. James Lee Blvd Crestview, FL 32536 Okaloosa County

ATTACHMENT V

OKALOOSA COUNTY HEALTH DEPARTMENT

SPECIAL PROJECTS SAVINGS PLAN

IDENTIFY THE AMOUNT OF CASH THAT IS ANTICIPATED TO BE SET ASIDE ANNUALLY FOR THE PROJECT.

CONTRACT YEAR	STATE	COUNTY	TOTAL
2009-2010	\$ 195,062	\$ 114,363	\$ 309,425
2010-2011	\$		
2011-2012	\$ 46,352	\$ 33,648	\$ 80,000
2012-2013	\$ 	\$	\$ -
2013-2014	\$ 	\$ 	\$ _
PROJECT TOTAL	\$ 241,414	\$ 148,011	\$ 389,425

SPECIAL PROJECT CONSTRUCTION/RENOVATION PLAN

PROJECT NAME:	Okaloosa CHD Renovation of the Fort Walton Beach Facility
LOCATION/ ADDRESS:	221 Hospital Dr NE, Fort Walton Beach, FL 32548
PROJECT TYPE:	NEW BUILDING ROOFING PLANNING STUDY OTHER
SQUARE FOOTAGE:	3500
PROJECT SUMMARY: Describe scope	of work in reasonable detail

Project ID 81146100

This is a renovation intended to repair and renovate the main lobby/entryway of the Fort Walton Beach facility and to refurbish 11 bathrooms. This project will be managed by the ODC. The main lobby/entryway has a lighting problem that cannot be fixed without taking down the ceiling. The project includes repairing damaged walls and replacing old flooring. The 11 bathrooms are in a serious state of disrepair since most are at least 30 years old. In addition, 3 of the women's bathrooms need to be redesigned to eliminate a safety risk when opening the entry door to the bathroom. Fixtures will be upgraded to energy-efficient/water saving devices that will ultimately save the CHD in utility costs. The OCHD is requesting \$400,000 of authority from GAFR 30 14XXXX for design and construction costs.

ESTIMATED PROJECT INFORMATION:

START DATE (initial expenditure of funds):		October-11
COMPLETION DATE:	_	June-13
DESIGN FEES:	\$	40,000
CONSTRUCTION COSTS:	\$	360,000
FURNITURE/EQUIPMENT S	\$	
TOTAL PROJECT COST:	\$	400,000
COST PER SQ FOOT:	\$	114.2857143

Special Capital Projects are new construction or renovation projects and new furniture or equipment associated with these projects and mobile health vans.

ATTACHMENT V

OKALOOSÁ COUNTY HEALTH DEPARTMENT

SPECIAL PROJECTS SAVINGS PLAN

IDENTIFY THE AMOUNT OF CASH THAT IS ANTICIPATED TO BE SET ASIDE ANNUALLY FOR THE PROJECT.

CONTRACT YEAR	STATE	9	COUNTY	TOTAL
2009-2010	\$ 	\$		\$ <u> </u>
2010-2011	\$ 			
2011-2012	\$ 83,928	\$	60,926	\$ 144,854
2012-2013	\$ 	\$		\$
2013-2014	\$ 	\$		\$
PROJECT TOTAL	\$ 83,928	\$	60,926	\$ 144,854

SPECIAL PROJECT CONSTRUCTION/RENOVATION PLAN

PROJECT NAME:	Okaloosa CHD Renovation of the Crestview Facility
LOCATION/ ADDRESS:	810 E. James Lee Blvd, Crestview, FL 32536
PROJECT TYPE:	NEW BUILDING ROOFING RENOVATION X PLANNING STUDY NEW ADDITION OTHER
SQUARE FOOTAGE:	3700
PROJECT SUMMARY: Describe	scope of work in reasonable detail.

Project ID 81146100

This is a renovation intended to improve the space utilization of an existing facility of the OCHD in order to accommodate the growing needs of Clinical Services, WIC and Environmental Health programs. This project will be managed by the ODC. The renovation will involve changes to existing walls and doors, renovation of aged bathrooms, flooring, etc. The OCHD is requesting \$150,000 of authority from GAFR 30 14XXXX for design and construction costs.

ESTIMATED PROJECT INFORMATION:

START DATE (initial expenditure of funds):		June-12
COMPLETION DATE:		June-13
DESIGN FEES:	\$	15,000
CONSTRUCTION COSTS:	\$_	135,000
FURNITURE/EQUIPMENT	\$	
TOTAL PROJECT COST:	\$_	150,000
COST PER SQ FOOT:	\$	40.54054054

Special Capital Projects are new construction or renovation projects and new furniture or equipment associated with these projects and mobile health vans.



October 22, 2012

The Honorable Don Amunds, Chairman Okaloosa Board of County Commissioners 302 N Wilson Street, Suite 203 Crestview, FL 32536

CONTRACT # C97-0025-HD FLORIDA DEPARTMENT OF HEALTH OKALOOSA CO. HEALTH OPERATION FUNDING **EXPIRES: 09/30/2013**

RE: FY 2012-13 Contract between the Okaloosa Board of County Commissioners and the Department of Health for operation of the Okaloosa County Health Department

Dear Chairman Amunds:

As specified in paragraph 4, section d., of the above referenced contract, either party may increase or decrease funds to the contract upon written notification to the other party. Accordingly, please find enclosed the following:

- Page 2 of the contract reflecting updated funding adjustments.
- · An updated summary of funding revisions.
- A revised Attachment II, Part I.
- Revised Attachment II, Parts II and III, incorporating the changes indicated in the summary and covering the period subsequent to the contract amendment.
- Revised Attachment V's

If you have any questions, please feel free to contact Susan Wagner at 833-9233 extension 2137.

Sincerely.

Karen A. Chapman, M.D., M.P.H.

Director

Okaloosa County Health Department

Enclosures

cc: Beth Benton, Bureau of Budget Management

funds and shall include those services mandated on a state or federal level. Examples of environmental health services include, but are not limited to, food hygiene, safe drinking water supply, sewage and solid waste disposal, swimming pools, group care facilities, migrant labor camps, toxic material control, radiological health, and occupational health.

- b. "Communicable disease control services" are those services which protect the health of the general public through the detection, control, and eradication of diseases which are transmitted primarily by human beings. Communicable disease services shall be supported by available federal, state, and local funds and shall include those services mandated on a state or federal level. Such services include, but are not limited to, epidemiology, sexually transmissible disease detection and control, HIV/AIDS, immunization, tuberculosis control and maintenance of vital statistics.
- c. "Primary care services" are acute care and preventive services that are made available to well and sick persons who are unable to obtain such services due to lack of income or other barriers beyond their control. These services are provided to benefit individuals, improve the collective health of the public, and prevent and control the spread of disease. Primary health care services are provided at home, in group settings, or in clinics. These services shall be supported by available federal, state, and local funds and shall include services mandated on a state or federal level. Examples of primary health care services include, but are not limited to: first contact acute care services; chronic disease detection and treatment; maternal and child health services; family planning; nutrition; school health; supplemental food assistance for women, infants, and children; home health; and dental services.
- 4. <u>FUNDING</u>. The parties further agree that funding for the CHD will be handled as follows:
- a. The funding to be provided by the parties and any other sources are set forth in Part II of Attachment II hereof. This funding will be used as shown in Part I of Attachment II.
 - i. The State's appropriated responsibility (direct contribution excluding any state fees, Medicaid contributions or any other funds not listed on the Schedule C) as provided in Attachment II, Part II is an amount not to exceed \$3,500,644 (State General Revenue, State Funds, Other State Funds and Federal Funds listed on the Schedule C). The State's obligation to pay under this contract is contingent upon an annual appropriation by the Legislature.
 - ii. The County's appropriated responsibility (direct contribution excluding any fees, other cash or local contributions) as provided in Attachment II, Part II is an amount not to exceed \$601,661 (amount listed under the "Board of County Commissioners Annual Appropriations section of the revenue attachment).
- b. Overall expenditures will not exceed available funding or budget authority, whichever is less, (either current year or from surplus trust funds) in any service category. Unless requested otherwise, any surplus at the end of the term of this Agreement in the County Health Department Trust Fund that is attributed to the CHD shall be carried forward to the next contract period.

Summary of Funding Revisions
Okaloosa County Health Department
Funding Revisions for Contract Year 2012-13

As of 10/17/12

Program	Previous As of 10/1/12	Updated As of 10/17/12	Increase/ Decrease
015040 - Community TB Program	44,317	45,933	1,616
007000 - Immunization Federal Grant Activity Support	31,000	47,384	16,384
090001 - Draw Down From Public Health Unit	94,842	(36,861)	(131,703)
001059 - Medicaid Low Income Pool	1,196,003	1,495,004	299,001
008034 - BCC Contribution from General Fund	620,301	601,661	(18,640)
090002 - Draw Down From Public Health Unit	118,047	(48,611)	(166,658)

OKALOOSA COUNTY HEALTH DEPARTMENT

PART I. PLANNED USE OF COUNTY HEALTH DEPARTMENT TRUST FUND BALANCES

	Estimated State Share of CHD Trust Fund Balance	Estimated County Share of CHD Trust Fund Balance	Total	
4 OUD Tout Food Food Food Food Food Food Food Foo				_
CHD Trust Fund Ending Balance 09/30/12	435,868	606,703	1,042,571	
Drawdown for Contract Year October 1, 2012 to September 30, 2013	57.585	(48,611)	8.974	
	07,000	(10,011)	0,014	
Special Capital Project use for Contract Year October 1, 2012 to September 30, 2013	45.715	60.285	106.000	
·	45,715			_
Balance Reserved for Contingency Fund October 1, 2012 to September 30, 2013	332,568	595,029	927,597	

Special Capital Projects are new construction or renovation projects and new furniture or equipment associated with these projects, and mobile health vans.

			is in this			
		not hind a like				
				i in allia		
1. GENER	AL REVENUE - STATE					
015040	AIDS PREVENTION	20,920	0	20,920	0	20,920
015040	AIDS FREVENTION AIDS SURVEILLANCE	0	0	20,920	0	0
015040	ALG/CESSPOOL IDENTIFICATION AND ELIMINATION	0	0	0	0	0
015040	ALG/CONTR TO CHDS-AIDS PATIENT CARE	100,000	0	100,000	0	100,000
015040	ALG/CONTR TO CHDS-AIDS PATIENT CARE NETWORK	0	0	0	0	0
015040	ALG/CONTR TO CHDS-SOVEREIGN IMMUNITY	0	0	0	0	0
015040	MINORITY OUTREACH-PENALVER CLINIC - MIAMI-DADE	0	0	0	.0	0
015040	PREPAREDNESS GRANT MATCH	0	0	0	0	0
015040	SCHOOL HEALTH GENERAL REVENUE	0	. 0	0	0	0
015040	STATEWIDE DENTISTRY NETWORK - ESCAMBIA	0	0	0	0	0
015040	STD GENERAL REVENUE	0	0	0	0	0
015040	TREASURE COAST MIDWIFERY - MARTIN	0	0	0	0	0
015040	HEALTHY START MED-WAIVER - CLIENT SERVICES	0	0	0	0	0
015040	JESSIE TRICE CANCER CTR/HEALTH CHOICE - MIAMI-DADE	0	0	0	0	0
015040	LA LIGA-LEAGUE AGAINST CANCER - MIAMI-DADE	0	0	0	0	0
015040	MANATEE COUNTY RURAL HEALTH SERVICES	0	0	0	0	0
015040	METRO ORLANDO URBAN LEAGUE - ORANGE	0	0	0	0	0
015040	MIGRANT LABOR CAMP SANITATION	0	. 0	0	0	0
015040	DENTAL SPECIAL INITIATIVES	6,541	0	6,541	0	6,541
015040	DUVAL TEEN PREGANCY PREVENTION - DUVAL	0	0	0	0	0 52.6 7 0
015040	FAMILY PLANNING GENERAL REVENUE	53,579	0	53,579	0	53,579
015040	FL CLPPP SCREENING & CASE MANAGEMENT	0	0	0	0	0
015040	FL HEPATITIS & LIVER FAILURE PREVENTION/CONTROL	0	0	0	0	0
015040	HEALTHY START MED WAIVER - SOBRA	0	. 0	0	0	0
015040	ALG/IPO HEALTHY START/IPO	U	0	0	0	n
015040	ALG/PRIMARY CARE	0	0	0	0	0
015040	BREAST & CERVICAL - ADMINISTRATION/CASE MANAGEMENT	. 0	0		0	0
015040	COMMUNITY SMILES - MIAMI-DADE	45,933	0	45,933	0	45,933
015040	COMMUNITY TB PROGRAM COUNTY SPECIFIC DENTAL PROJECTS - ESCAMBIA	0	0	45,933	0	0
015040	NON-CATEGORICAL GENERAL REVENUE	1,089,454	0	1,089,454	. 0	1,089,454
015050	NON-CATEGORICAL GENERAL REVENUE		-	1,007,404	_	
GENERAL	REVENUE TOTAL	1,316,427	. 0	1,316,427	0	1,316,427
2. NON G	ENERAL REVENUE - STATE					
015010	SUPERACT	6,000	0	6,000	. 0	6,000
015010	ALG/CONTR. TO CHDS-SAFE DRINKING WATER PRG	0	0	0	0	0
015010	INDIRECT COST REIMBURSMENTS	56,140	0	56,140	0	56,140
015010	FOOD AND WATERBORNE DISEASE PROGRAM ADM TF/DACS	0	0	0	0	0
015010	WIC PROGRAM FOOD COST SUPPLEMENTAL	18,443	0	18,443	0	18,443
015010	PUBLIC SWIMMING POOL PROGRAM	0	0	0	0	0
015010	SCHOOL HEALTH TOBACCO TF	177,240	0	177,240	0	177,240
015010	TOBACCO ADMINISTRATION & MANAGEMENT	0	0	> 0	0	0
015010	TOBACCO COMMUNITY INTERVENTION	146,830	. 0	146,830	0	146,830
015020	TRANSFER FROM ANOTHER STATE AGENCY	0	0	0	0	0
015020	TRANSFER FROM ANOTHER STATE AGENCY	0	0	0	0	0
015020	TRANSFER FROM ANOTHER STATE AGENCY	0	0	0	0	0
015060	NON-CATEGORICAL TOBACCO REBASING	16,507	0	16,507	0	16,507

		THE RESERVE OF THE PARTY.				
NON GEN	ERAL REVENUE TOTAL	421,160	. 0	421,160	0	421,160
3. FEDER	AL FUNDS - State			421,100		,
007000		•				•
007000	ABSTINENCE EDUCATION GRANT PROGRAM AIDS PREVENTION	0	. 0	0	0	0
007000	AIDS SURVEILLANCE	0	0	0	0	0
007000	BIOTERRORISM HOSPITAL PREPAREDNESS	25,000	0	0	0	25,000
007000	CHRONIC DISEASE PREVENTION & HEALTH PROMOTION	32,000	0	25,000	0	32,000
007000	COASTAL BEACH MONITORING PROGRAM	15,049	0	32,000 15,049	0	15,049
007000	TUBERCULOSIS CONTROL - FEDERAL GRANT	0	0	15,049	0	0
007000	UNINTENDED/UNWANTED PREG-TEEN PREGNANCY PREV	46,480	ō	46,480	0	46,480
007000	WIC ADMINISTRATION	854,514	0	854,514	0	854,514
007000	WIC BREASTFEEDING PEER COUNSELING	61,798	0	61,798	0	61,798
007000	STD FEDERAL GRANT - CSPS	. 0	0	01,750	0	0
007000	STD PROGRAM INFERTILITY PREVENTION PROJECT (IPP)	0	0	0	0	0
007000	SYPHILIS ELIMINATION	0	0	0	0	0
007000	TEENAGE PREGNANCY PREVENTION REPLICATION	72,122	0 ·	72,122	0	72,122
007000	TITLE X HIV/AIDS PROJECT	0	. 0	0	0	0
007000	TOBACCO FAITH BASED PROJECT	0	0	0	0	0
007000	RAPE PREVENTION & EDUCATION	0	0	0	0	0
007000	RYAN WHITE	0	. 0	0	0	0
007000	RYAN WHITE - EMERGING COMMUNITIES	0	. 0	0	0	0
007000	RYAN WHITE-AIDS DRUG ASSIST PROG-ADMIN	16,477	0	16,477	0	16,477
007000	RYAN WHITE-CONSORTIA	0	0	0	0	0
007000	SAFE SLEEP EDUCATION	0	0	0	0	0
007000	MINORITY INVOLVEMENT IN HIV/AIDS PROGRAM	0	0	0	0	0
007000	PHP - CITIES READINESS INITIATIVE	0	Ó	0	0	0
007000	PRECONCEPTION HEALTH CARE	. 0	. 0	0	0	0
007000	PREGNANCY ASSOCIATED MORTALITY PREVENTION	0	0	0	0	0
007000	PUBLIC HEALTH INFRASTRUCTURE COMP	1,074	0	1,074	0	1,074
007000	PUBLIC HEALTH PREPAREDNESS BASE	192,822	0	192,822	. 0	192,822
007000	IMMUNIZATION WIC LINKAGES	0	0	0	0	0
007000	MCH BGTF-GADSDEN SCHOOL CLINIC	0	0	.0	0	0
007000	MCH BGTF-HEALTHY START COALITIONS	0	0	0	0	0
007000	MCH QUALITY IMPROVEMENT ACTIVITIES MCHBG	0	0	0	0	0
007000	MINORITY AIDS INITIATIVE	0	0	0	0	0
007000	MINORITY AIDS INITIATIVE TCE COLLABORATIVE	0	. 0	0	0	0
007000	FGTF/FAMILY PLANNING-TITLE X	97,508	0	97,508	0	97,508
007000	HEALTHY HOMES AND LEAD POISONING GRANT	0	0	0	0	0
007000	HIV HOUSING FOR PEOPLE LIVING WITH AIDS	0	0	0	0 .	0
007000	HIV INCIDENCE SURVEILLANCE	0	0 .	0	0	0
007000 007000	IMMUNIZATION FEDERAL GRANT ACTIVITY SUPPORT	47,384 0	0	47,384	0	47,384
007000	IMMUNIZATION FIELD STAFF EXPENSE COLORECTAL CANCER SCREENING 2009-10	0	0 0	0	0	0
007000	DENTAL SERVICES	. 0	0	0	0	ν
007000	ENHANCE COMPREHENSIVE PREVENTION PLANNING AND IMPL	•	0	0	0	n
007000	EXPANDED TESTING INITIATIVE (ETI)	, 0	0	0	. 0	n v
007000	FGTF/AIDS MORBIDITY	0	0	0	0.	. 0
007000	FGTF/BREAST & CERVICAL CANCER-ADMIN/CASE MAN	0	0	0	0.	0
55.500	. C	•	v	U	V	•

		nga Maraka isayang				
		###				
		illi sazetana		An (an in the		
				hini h(Hen):		
			113-6-11145			
					Enternion :	
3. FEDER	RAL FUNDS - State					
015009	MEDIPASS WAIVER-HLTHY STRT CLIENT SERVICES	0	0	0	0	0
015009	MEDIPASS WAIVER-SOBRA	0	0	0	0	0
007055	ARRA FEDERAL GRANT - SCHEDULE C	0	0	0	0	0
015075	SUMMER FEEDING PROGRAM INSPECTIONS	800	0	800	0	800 .
015075 015075	SUMMER FOOD PROGRAM INSPECTIONS ENTER TITLE	0	0	0	0	0
		0	. 0	0	0	0
FEDERAL	FUNDS TOTAL	1,463,028	0	1,463,028	0	1,463,028
4. FEES A	SSESSED BY STATE OR FEDERAL RULES - STATE					
001020	TANNING FACILITIES	4,843	^	4.040	•	4 042
001020	BODY PIERCING	4,643	0	4,843 · 0	0	4,843 0
001020	MIGRANT HOUSING PERMIT	0	0	0	0	0
001020	MOBILE HOME AND PARKS	13,262	0	13,262	0	13,262
001020	FOOD HYGIENE PERMIT	26,631	0	26,631	0	26,631
001020	BIOHAZARD WASTE PERMIT	0	0	0	0	0
001020	PRIVATE WATER CONSTR PERMIT	0	0	0	0	0 .
001020	PUBLIC WATER ANNUAL OPER PERMIT	0	0	0	0	0
001020 001020	PUBLIC WATER CONSTR PERMIT	0	0	0	0	0
001020	NON-SDWA SYSTEM PERMIT SAFE DRINKING WATER	786	0	0 786	0	786
001020	SWIMMING POOLS	76,523	0	76,523	0	76,523
001092	OSTDS PERMIT FEE	126,787	0	126,787	0	126,787
001092	I & M ZONED OPERATING PERMIT	0	0	0	0	0
001092	AEROBIC OPERATING PERMIT	0	0	0	0	0
001092	SEPTIC TANK SITE EVALUATION	0	0	0	. 0	0
001092	NON SDWA LAB SAMPLE	0	. 0	0	0	0
001092	OSDS VARIANCE FEE	1 000	0	0	0	1.000
001092 001092	ENVIRONMENTAL HEALTH FEES OSDS REPAIR PERMIT	1,990 0	0	1,990	0	1,990 0
001170	LAB FEE CHEMICAL ANALYSIS	0	0	0	0	0
001170	WATER ANALYSIS-POTABLE	0	0	0	0	0
001170	NONPOTABLE WATER ANALYSIS	0	0	0	0	0
010304	MQA INSPECTION FEE	0	0	0	0	0
001206	CENTRAL OFFICE SURCHARGE	27,055	0	27,055	0	27,055
FEES ASS	ESSED BY STATE OR FEDERAL RULES TOTAL	277,877	0	277,877	0	277,877
5 OTHER	CASH CONTRIBUTIONS - STATE			•		
3. OTHER	CASH CONTRIBUTIONS - STATE					
010304	STATIONARY POLLUTANT STORAGE TANKS	0	0	0	0	0
090001	DRAW DOWN FROM PUBLIC HEALTH UNIT	-36,861	0	-36,861	0	-36,861
OTHER C	ASH CONTRIBUTIONS TOTAL	-36,861	0	-36,861	0	-36,861
6. MEDIC	AID - STATE/COUNTY					
001056	MEDICAID PHARMACY	0	0	0	0	0
001076	MEDICAID TB	. 0	0	0	0	0
001078	MEDICAID ADMINISTRATION OF VACCINE	0	24,725	24,725	0 ,	24,725
001079	MEDICAID CASE MANAGEMENT	0	0	0	0	0
001081	MEDICAID CHILD HEALTH CHECK UP	0	0	0	0	0

Working Copy ATTACHMENT IL

OKALOOSA COUNTY HEALTH DEPARTMENT Part II. Sources of Contributions to County Health Department

	October II, 2012 toxe					1000年
# ²⁷ (1)		itara (en 1) la usa (en 1)	County (Edal (M) Prost cond	Offic	
		(eash)	Trast Pund		Conta Burion	Forel
6. MEDIC	AID - STATE/COUNTY					
001082	MEDICAID DENTAL	0	625,936	625,936	0	625,936
001083	MEDICAID FAMILY PLANNING	0	392,097	392,097	0	392,097
001087	MEDICAID STD	0	60,230	60,230	0	60,230
001089	MEDICAID AIDS	0	19,800	19,800	0	19,800
001147	MEDICAID HMO CAPITATION	0	0	0	0	0
001191	MEDICAID MATERNITY	0	0	0	0	0
001192	MEDICAID COMPREHENSIVE CHILD	0	14,500	14,500	0	14,500
001193	MEDICAID COMPREHENSIVE ADULT	0	37,600	37,600	0 .	37,600
001194	MEDICAID LABORATORY	0	0	0	. 0	0
001208	MEDIPASS \$3.00 ADM, FEE	0	0	0	0	0
001059	MEDICAID LOW INCOME POOL	0	1,495,004	1,495,004	0	1,495,004
001051	EMERGENCY MEDICAID	0	0	0	0	0
001058	MEDICAID - BEHAVIORAL HEALTH	0	0	0	0	0
001071	MEDICAID - ORTHOPEDIC	. 0	0	0	0	0
001072	MEDICAID - DERMATOLOGY	0	0	0	0	. 0
001075	MEDICAID - SCHOOL HEALTH CERTIFIED MATCH	0	0	0	0	0
001069	MEDICAID - REFUGEE HEALTH	0	0	0	0	0
001055	MEDICAID - HOSPITAL	0	0	0	0	0
001148	MEDICAID HMO NON-CAPITATION	0	0	0	0	0
001074	MEDICAID - NEWBORN SCREENING	0	0	0	0	0
MEDICAL	D TOTAL	0	2,669,892	2,669,892	0	2,669,892
7. ALLOC	CABLE REVENUE - STATE					
018000	REFUNDS	0	0	0 .	0	0
037000	PRIOR YEAR WARRANT	0	0	0	. 0	0
038000	12 MONTH OLD WARRANT	0	0	0	0	0
	BLE REVENUE TOTAL	0	0	0	. 0	0
	R STATE CONTRIBUTIONS NOT IN CHD TRUST FUND - STA	ATE		_		
o. OTHER						06.057
	PHARMACY SERVICES	0	. 0	0	96,057	96,057
	LABORATORY SERVICES	0	0	0	57,086	57,086
	TB SERVICES	0	. 0	0	0	. 0
	IMMUNIZATION SERVICES	0	0	0	580,727	580,727
	STD SERVICES	0	0	0	0	0
	CONSTRUCTION/RENOVATION	0.	0	0	0	0
	WIC FOOD	0	0	0	3,614,880	3,614,880
	ADAP	0	0	0	385,495	385,495
	DENTAL SERVICES	0	0	0	0	0
	OTHER (SPECIFY)	0	0	0	0	0
	OTHER (SPECIFY)	0	0	0	0	. 0
OTHER S	TATE CONTRIBUTIONS TOTAL	. 0	0	0	4,734,245	4,734,245
9. DIREC	T LOCAL CONTRIBUTIONS - BCC/TAX DISTRICT					
008010	CONTRIBUTION FROM CITY GOVERNMENT	0	0	. 0	0	0
008020	CONTRIBUTION FROM HEALTH CARE TAX NOT THRU BCC	0	0	. 0	0	0
008040	BĆC GRANT/CONTRACT	0	0	0	0	0
008030	CONTRIBUTION FROM HEALTH CARE TAX	0	0	0	0	0

			THE S				
9. DIRECT LOCAL CONTRIBUTIONS - BECTAX DISTRICT 10. FEES AUTHORIZED BY COUNTY ORDINANCE OR RESOLUTION - COUNTY 10. FEES AUTHORIZED BY COUNTY ORDINANCE OR RESOLUTION - COUNTY 10. FEES AUTHORIZED BY COUNTY ORDINANCE OR RESOLUTION - COUNTY 10. FEES AUTHORIZED BY COUNTY ORDINANCE OR RESOLUTION - COUNTY 10. FEES AUTHORIZED BY COUNTY ORDINANCE OR RESOLUTION - COUNTY 10. FEES AUTHORIZED BY COUNTY ORDINANCE OR RESOLUTION - COUNTY 10. FEES AUTHORIZED BY COUNTY ORDINANCE OR RESOLUTION - COUNTY 10. COUNTY CHILD CAR SEAT PROG 10. 0. 0. 0. 0. 0. 0. 0. 0. 0. 0. 0. 0. 0						注重直接	
9. DIRECT LOCAL CONTRIBUTIONS - BECTAX DISTRICT 10. FEES AUTHORIZED BY COUNTY ORDINANCE OR RESOLUTION - COUNTY 10. FEES AUTHORIZED BY COUNTY ORDINANCE OR RESOLUTION - COUNTY 10. FEES AUTHORIZED BY COUNTY ORDINANCE OR RESOLUTION - COUNTY 10. FEES AUTHORIZED BY COUNTY ORDINANCE OR RESOLUTION - COUNTY 10. FEES AUTHORIZED BY COUNTY ORDINANCE OR RESOLUTION - COUNTY 10. FEES AUTHORIZED BY COUNTY ORDINANCE OR RESOLUTION - COUNTY 10. FEES AUTHORIZED BY COUNTY ORDINANCE OR RESOLUTION - COUNTY 10. COUNTY CHILD CAR SEAT PROG 10. 0. 0. 0. 0. 0. 0. 0. 0. 0. 0. 0. 0. 0							
						the Edition	
			weekir.				
					with the fact		
DIRECT COUNTY CONTRIBUTION TOTAL	9. DIREC	T LOCAL CONTRIBUTIONS - BCC/TAX DISTRICT					
DIRECT COUNTY CONTRIBUTION TOTAL 0	008034	BCC CONTRIBUTION FROM GENERAL FUND	0	601,661	601.661	0	601,661
10. FEES AUTHORIZED BY COUNTY ORDINANCE OR RESOLUTION - COUNTY 001060 CEID SUPPORT POSITION 0 0 0 0 0 0 0 0 0 0 0 0 0 0 0 0 0 0						0	601 661
001060	DIRECT (COUNTY CONTRIBUTION TOTAL	U	601,061	601,661	U	001,001
001077 CARBES VACCHE	10. FEES	AUTHORIZED BY COUNTY ORDINANCE OR RESOLUTION - CO	UNTY				
001077 CHILD CAR SEAT PROO	001000	OVER AVERDORIE DOCUMENTON	0	0	٥	٥	0
001077 RABLES VALCHED 0 0 0 0 0 0 0 0 0			0		0	-	0
001077			0	•	0	· ·	0
001077 PARSUNAL HEALTH PRES			0	-	115.074	•	115,074
001094 ADULT ENTER, PERMIT FEES 0 0 0 0 0 0 0 0 0		·	n		•	•	0
001094 LOCAL ORDINANCE FEES 0 138,423 138,423 0 138,423 00114 NEW BIRTH CERTIFICATES 0 45,884 45,884 0 45,884 00115 VITAL STATISTICS - DEATH CERTIFICATE 0 126,600 126,6			0	_	0	•	0
01114 NEW BIRTH CERTIFICATES 0 45,884 45,884 0 45,884 0115 01115 VITAL STATISTICS - DEATH CERTIFICATE 0 126,600 126,600 0 126,600 0117 0126,600 0117 0126,600 0117 0126,600 0117 0126,600			0	•	138.423	0	138,423
001115 VITAL STATISTICS - DEAH CERTIFICATE 0 126,600 1 26,600 0 126,600 001117 VITAL STATIS-ADM. FEE 50 CENTS 0 3,821 3,821 0 3,821 001073 COPAY POR THE AIDS CARE PROGRAM 0 0 0 0 0 001040 CELL PHONE ADMINISTRATIVE FEE 0 0 0 0 0 FEES AUTHORIZED BY COUNTY TOTAL 0 429,802 429,802 0 429,802 II. OTHER CASH AND LOCAL CONTRIBUTIONS - COUNTY O010099 RETURNED CHECK ITEM 0			0		• •	0	45,884
001117			0		· ·	0	126,600
001073 CO-PAY FOR THE AIDS CARE PROGRAM 0 2429,802 0 429,802 1 429,802 1 429,802 1 429,802 1 429,802 1 429,802 1 429,802 1 429,802 1 429,802 1 429,802 1 429,802 1 429,802 1 429,802 1 429,802 1 1429,802 1 429,802 1 429,802 1 1429,802 1 1429,802 2 29,802 2 73,902 0 73,092 10 0 0 0 0 0 0 0 0 0 <td></td> <td></td> <td>0</td> <td></td> <td>•</td> <td>0</td> <td>3,821</td>			0		•	0	3,821
O1025 CLIENT REVENUE FROM GRC		•	0	*		0	0
CELL PHONE ADMINISTRATIVE FEE			0	0	0	0	0
The company			0	0	0	0	0
11. OTHER CASH AND LOCAL CONTRIBUTIONS - COUNTY			٥	420.802	400.000	0.	429.802
001009 RETURNED CHECK ITEM 0 0 0 0 0 001029 THIRD PARTY REIMBURSEMENT 0 73,092 73,092 0 73,092 001029 HEALTH MAINTENANCE ORGAN. (HMO) 0<	FEES AU	THORIZED BY COUNTY TOTAL	v	429,802	429,802		,
O11099 RETURNED CHECK ITEM	11. OTH	ER CASH AND LOCAL CONTRIBUTIONS - COUNTY					
O11029	001000	NEW IDAICD OFFICE FEEL	0	0	0	0	0
001029 HEALITH MAINTENANCE ORGAN. (HMO) 0					•		73,092
MEDICARE PART D			0		-	0	0
001077 RYAN WHITE TITLE II 0 0 0 0 0 0 0 0 0 0 0 0 0 0 0 10,965 0 10,965 0 10,965 0 10,965 0 10,965 0 <td< td=""><td></td><td></td><td>0</td><td>0</td><td>•</td><td>0</td><td>0</td></td<>			0	0	•	0	0
001090 MEDICARE PART B 0 10,965 10,965 0 10,965 001190 HEALTH MAINTENANCE ORGANIZATION 0 29,798 0 29,798 0 29,798 0 29,798 0 29,798 0 29,798 0 29,798 0			0	0	0	0	0
001190 HEALTH MAINTENANCE ORGANIZATION 0			0	10,965	10.965	0	10,965
005040 INTEREST EARNED 0 29,798 0 344,103 344,103 344,103 0 344,103 0			0	_		0	0
005041 INTEREST EARNED-STATE INVESTMENT ACCOUNT 0 29,798 29,798 0 29,798 007010 U.S. GRANTS DIRECT 0 344,103 344,103 0 344,103 008050 SCHOOL BOARD CONTRIBUTION 0 0 0 0 0 0 008060 SPECIAL PROJECT CONTRIBUTION 0 0 0 0 0 0 010300 SALE OF GOODS AND SERVICES TO STATE AGENCIES 0 0 0 0 0 0 0 010301 EXP WITNESS FEE CONSULTINT CHARGES 0		-	0	0	0	0	0
007010 U.S. GRANTS DIRECT 0 344,103 344,103 0 344,103 008050 SCHOOL BOARD CONTRIBUTION 0 0 0 0 0 0 008060 SPECIAL PROJECT CONTRIBUTION 0 0 0 0 0 0 010300 SALE OF GOODS AND SERVICES TO STATE AGENCIES 0			0	29,798	29,798	0	29,798
008050 SCHOOL BOARD CONTRIBUTION 0 0 0 0 0 0 008060 SPECIAL PROJECT CONTRIBUTION 0 0 0 0 0 0 010300 SALE OF GOODS AND SERVICES TO STATE AGENCIES 0 0 0 0 0 0 010301 EXP WITNESS FEE CONSULTNT CHARGES 0			0	344,103	344,103	0	344,103
008060 SPECIAL PROJECT CONTRIBUTION 0			0	0	0	0	0
010300 SALE OF GOODS AND SERVICES TO STATE AGENCIES 0 0 0 0 0 010301 EXP WITNESS FEE CONSULTNT CHARGES 0 0 0 0 0 010405 SALE OF PHARMACEUTICALS 0 0 0 0 0 010409 SALE OF GOODS OUTSIDE STATE GOVERNMENT 0 0 0 0 0 011001 HEALTHY START COALITION CONTRIBUTIONS 0 423,603 423,603 0 423,603 011007 CASH DONATIONS PRIVATE 0 0 0 0 0 0 012020 FINES AND FORFEITURES 0 0 0 0 0 0 0 012021 RETURN CHECK CHARGE 0			0	0	0 .	0	=
010301 EXP WITNESS FEE CONSULTNT CHARGES 0 0 0 0 0 010405 SALE OF PHARMACEUTICALS 0 0 0 0 0 010409 SALE OF GOODS OUTSIDE STATE GOVERNMENT 0 0 0 0 0 011001 HEALTHY START COALITION CONTRIBUTIONS 0 423,603 423,603 0 423,603 011007 CASH DONATIONS PRIVATE 0 0 0 0 0 0 012020 FINES AND FORFEITURES 0 0 0 0 0 0 0 012021 RETURN CHECK CHARGE 0 0 0 0 0 0 0 0 028020 INSURANCE RECOVERIES-OTHER 0 0 0 0 0 0 0 090002 DRAW DOWN FROM PUBLIC HEALTH UNIT 0 -48,611 -48,611 0 -48,611 011000 GRANT DIRECT-NOVA UNIVERSITY CHD TRAINING 0 0 0 0 0 0			0	0	0	0	•
010405 SALE OF PHARMACEUTICALS 0 0 0 0 0 010409 SALE OF GOODS OUTSIDE STATE GOVERNMENT 0 0 0 0 0 011001 HEALTHY START COALITION CONTRIBUTIONS 0 423,603 423,603 0 423,603 011007 CASH DONATIONS PRIVATE 0 0 0 0 0 012020 FINES AND FORFEITURES 0 0 0 0 0 012021 RETURN CHECK CHARGE 0 0 0 0 0 028020 INSURANCE RECOVERIES-OTHER 0 0 0 0 0 090002 DRAW DOWN FROM PUBLIC HEALTH UNIT 0 -48,611 -48,611 0 -48,611 011000 GRANT DIRECT-NOVA UNIVERSITY CHD TRAINING 0 0 0 0 0 011000 GRANT-DIRECT-RYAN WHITE PART C CLIENT PAYMENTS 0 4,300 4,300 0 4,300 011000 DIRECT-ARROW 0 0 0 <t< td=""><td></td><td></td><td>0</td><td>0</td><td>0</td><td>0</td><td>-</td></t<>			0	0	0	0	-
010409 SALE OF GOODS OUTSIDE STATE GOVERNMENT 0 0 0 0 0 011001 HEALTHY START COALITION CONTRIBUTIONS 0 423,603 423,603 0 423,603 011007 CASH DONATIONS PRIVATE 0 0 0 0 0 012020 FINES AND FORFEITURES 0 0 0 0 0 012021 RETURN CHECK CHARGE 0 0 0 0 0 028020 INSURANCE RECOVERIES-OTHER 0 0 0 0 0 090002 DRAW DOWN FROM PUBLIC HEALTH UNIT 0 -48,611 -48,611 0 -48,611 011000 GRANT DIRECT-NOVA UNIVERSITY CHD TRAINING 0 0 0 0 0 011000 GRANT-DIRECT-RYAN WHITE PART C CLIENT PAYMENTS 0 4,300 4,300 0 4,300 011000 GRANT DIRECT-COUNTY HEALTH DEPARTMENT DIRECT SERVICES 0 0 0 0 0 011000 DIRECT-ARROW 0 0			0	0	0	0	-
011001 HEALTHY START COALITION CONTRIBUTIONS 0 423,603 423,603 0 423,603 011007 CASH DONATIONS PRIVATE 0 0 0 0 0 012020 FINES AND FORFEITURES 0 0 0 0 0 012021 RETURN CHECK CHARGE 0 0 0 0 0 028020 INSURANCE RECOVERIES-OTHER 0 0 0 0 0 090002 DRAW DOWN FROM PUBLIC HEALTH UNIT 0 -48,611 -48,611 0 -48,611 011000 GRANT DIRECT-NOVA UNIVERSITY CHD TRAINING 0 0 0 0 0 011000 GRANT-DIRECT-RYAN WHITE PART C CLIENT PAYMENTS 0 4,300 4,300 0 4,300 011000 GRANT DIRECT-COUNTY HEALTH DEPARTMENT DIRECT SERVICES 0 0 0 0 0 011000 DIRECT-ARROW 0 0 0 0 0 0		SALE OF GOODS OUTSIDE STATE GOVERNMENT	0	0	0	0	-
011007 CASH DONATIONS PRIVATE 0 0 0 0 0 012020 FINES AND FORFEITURES 0 0 0 0 0 012021 RETURN CHECK CHARGE 0 0 0 0 0 028020 INSURANCE RECOVERIES-OTHER 0 0 0 0 0 090002 DRAW DOWN FROM PUBLIC HEALTH UNIT 0 -48,611 -48,611 0 -48,611 011000 GRANT DIRECT-NOVA UNIVERSITY CHD TRAINING 0 0 0 0 0 011000 GRANT-DIRECT-RYAN WHITE PART C CLIENT PAYMENTS 0 4,300 4,300 0 4,300 011000 GRANT DIRECT-COUNTY HEALTH DEPARTMENT DIRECT SERVICES 0 0 0 0 0 011000 DIRECT-ARROW 0 0 0 0 0 0			0	423,603	423,603	0	
012020 FINES AND FORFEITURES 0 0 0 0 012021 RETURN CHECK CHARGE 0 0 0 0 0 028020 INSURANCE RECOVERIES-OTHER 0 0 0 0 0 090002 DRAW DOWN FROM PUBLIC HEALTH UNIT 0 -48,611 -48,611 0 -48,611 011000 GRANT DIRECT-NOVA UNIVERSITY CHD TRAINING 0 0 0 0 0 011000 GRANT-DIRECT-RYAN WHITE PART C CLIENT PAYMENTS 0 4,300 4,300 0 4,300 011000 GRANT DIRECT-COUNTY HEALTH DEPARTMENT DIRECT SERVICES 0 0 0 0 0 011000 DIRECT-ARROW 0 0 0 0 0 0			0	0	0	0	
012021 RETURN CHECK CHARGE 0 -48,611 0 -48,611 0 -48,611 0 -48,611 0 -48,611 0	012020	FINES AND FORFEITURES	0	0	0	0	_
028020 INSURANCE RECOVERIES-OTHER 0 0 0 0 0 0 0 0 0 0 0 -48,611 0 -48,611 0 -48,611 0 -48,611 0 -48,611 0	012021	RETURN CHECK CHARGE	0	0	0	0	-
090002 DRAW DOWN FROM PUBLIC HEALTH UNIT Close the public	028020	INSURANCE RECOVERIES-OTHER	0	0	0	0	•
011000 GRANT DIRECT-NOVA UNIVERSITY CHD TRAINING 0 0 0 0 0 0 0 0 0 0 0 0 0 0 0 0 0 0 4,300 0 4,300 0 4,300 0	090002	DRAW DOWN FROM PUBLIC HEALTH UNIT	0	-48,611	-48,611	0	
011000 GRANT-DIRECT-RYAN WHITE PART C CLIENT FATMENTS	011000	GRANT DIRECT-NOVA UNIVERSITY CHD TRAINING	0		0 .		=
011000 GRANT DIRECT-COUNTY HEALTH DEPARTMENT DIRECT SERVICES 0 0 0 0 0 0 0 0 0 0 0 0 0 0 0 0 0 0 0	011000			· ·	4,300		·
011000 DIRECT-ARROW	011000	GRANT DIRECT-COUNTY HEALTH DEPARTMENT DIRECT SERVICES		0	0	0	
011000 GRANT-DIRECT 0 0 0 0 0	011000	DIRECT-ARROW			0		-
	011000	GRANT-DIRECT	0	0	0	0	0

							1
							- Allendaria
11 25 134		induri Kirin	zakalan pir				
		ak igealiste.	action and				
							ARITHMA TO THE PERSON OF THE P
			3454048				
11. OTH	ER CASH AND LOCAL CONTRIBUTIONS - COUNTY	地球時期開展性質的影響					i
	an oliginia hour gold cold light cold li		•				
011000	GRANT-DIRECT	0	0	0	0	0	
011000	GRANT-DIRECT	0	0	0	0	0	
011000	GRANT DIRECT-ARROW	0	, 0	0	0	0	
011000	GRANT DIRECT-QUANTUM DENTAL	0	0	0	0	0	
011000 011000	GRANT DIRECT-HEALTH CARE DISTRICT PAHOKEE	0	0	0	0	0	
011000	GRANT-DIRECT	0	0	0	0	0 .	
011000	GRANT-DIRECT GRANT-DIRECT	0	0	0	0	0	
011000	GRANT-DIRECT	U	0	0	0	0	
011000	RECYCLED MATERIAL SALES	0	0	0	0	0	
010303	FDLE FINGERPRINTING	0	0	0	0	0	
007050	ARRA FEDERAL GRANT	0	0	0	. 0	. 0	
001010	RECOVERY OF BAD CHECKS	0	0	0	0	0	
008065	FCO CONTRIBUTION	0	0	0	0	0	
011006	RESTRICTED CASH DONATION	0	0	0	. 0	0	
028000	INSURANCE RECOVERIES	0	0	. 0	0	0	
001033	CMS MANAGEMENT FEE - PMPMPC	0	0	0	0	0	
010400	SALE OF GOODS OUTSIDE STATE GOVERNMENT	0	0	0	0	0	
010500	REFUGEE HEALTH	0	0	0	0	.0	
005045	INTEREST EARNED-THIRD PARTY PROVIDER	0	0	0	0	0	
005043	INTEREST EARNED-CONTRACT/GRANT	0	0	0	0	0	
010306	DOH/DOC INTERAGENCY AGREEMENT	0	0	0	0	0	
011002	ARRA FEDERAL GRANT - SUB-RECIPIENT	0	0	0	0	0	
011004	LOW INCOME POOL - SUBRECIPIENT	. 0	0	0	0	0	
OTHER C	ASH AND LOCAL CONTRIBUTIONS TOTAL	0	837,250	837,250	0	837,250	
			,	057,250		,	
12. ALLU	CABLE REVENUE - COUNTY						
018000	REFUNDS	0	0	0	0	0	
037000	PRIOR YEAR WARRANT	0	0	0	0	0	
038000	12 MONTH OLD WARRANT	0	0	0	0	0	
COUNTY	ALLOCABLE REVENUE TOTAL	0	0	0	0	0	
			V	U	v		
13. BUILI	DINGS - COUNTY						
	ANNUAL RENTAL EQUIVALENT VALUE	0	0.	0	440,412	440,412	
	GROUNDS MAINTENANCE	0	0	0	0	0	
	OTHER -JANITORIAL SERVICES	0	0	Ó	56,298	56,298	
	INSURANCE	0	0	0	0	0	
	UTILITIE\$	0	0	0	0	0	
	OTHER (SPECIFY)	0	0	0	0	0	
	BUILDING MAINTENANCE	0	0	0	0	0	
BUILDING	GS TOTAL	0	. 0	0	496,710	496,710	
44 0000			-	V		,	
14. OTHE	R COUNTY CONTRIBUTIONS NOT IN CHD TRUST FUN	D - COUNTY					
	EQUIPMENT/VEHICLE PURCHASES	0	0	0	0	0	
	VEHICLE INSURANCE	0	. 0	0	0	0	
	VEHICLE MAINTENANCE	0	0	0	0	0	
	OTHER COUNTY CONTRIBUTION (SPECIFY)	0	0	0	0	0	

這一個大學的學術學的學術學的學術學的學術學的學術學的學術學的學術學的學術學學的學術學
。 一种大量,是一种大量,是一种大量,是一种大量,是一种大量,是一种大量,是一种大量,是一种大量,是一种大量,是一种大量,是一种大量,是一种大量,是一种大量,是一种大量
OTHER COUNTY CONTRIBUTIONS NOT IN CHD TRUST FUND - COUNTY

OTHER COUNTY CONTRIBUTION (SPECIFY)	0	0	0	0	0
OTHER COUNTY CONTRIBUTIONS TOTAL	0	0	0	0	0
GRAND TOTAL CHD PROGRAM	3,441,631	4,538,605	7,980,236	5,230,955	13,211,191

		y ng y	in the little	in yezi.					
									4
								弹道部	
(1,1)									
·.•									
	ς ε Λ Λ	7 000	50 100	£2.001	KK 743	50 200	07 200	140.074	227 572
	•	•	•		=	-		•	237,573 455,819
	· ·	-	-		•			•	455,819
	94		-	•	-			0	40,001
5.06	170							_	567,350
0.43	68	816	5,655	-	5,787	5,217	21,566	379,803	21,566
1.88	25	550	18,469	16,452	19,832	•	72,399	0	72,399
6,42	0	1,000	68,415	60,390	72,254	64,581	103,612	162,028	265,640
0.10	25	100	864	750	884	798	3,296	0	3,296
3.00	0	50	72,625	72,848	95,892	81,044	217,822	104,587	322,409
2,60	8,150	21,600	30,242	27,220	33,090	29,296	0	119,848	119,848
31.99	15,932	36,047	512,973	478,803	598,827	521,358	824,794	1,287,167	2,111,961
							•		
0.70	0	0	8,462	7,980	9,037	9,377	34,856	. 0	34,856
2.58	0	1,500	46,621	43,329	54,012	47,115	191,077	0	191,077
22.40	8,100	33,000	289,451	265,017	326,582	•	•	0	1,167,870
2) 1.86	2,000	3,500	18,655	17,650	22,301	19,299	77,905	0	77,905
12.33	3,800	7,600	198,130	178,793	217,812	192,598	-	501,307	787,333
0.00	0	0	0	0	0	0	0	0	0
6.65	1,200	15,600	100,986	94,130	117,606	102,454	77,688	337,488	415,176
0.44	400	600	10,050	9,020	10,940	9,699	-	39,709	39,709
2.58	1,350	9,700	34,302	29,768	35,103	31,648	44,706	86,115	130,821
4.55	0	243,000	69,805	61,450	73,356	65,654	270,265	0	270,265
15.88	2,000	9,000	304,509	278,986	343,975	302,004	0	1,229,474	1,229,474
0.54	0	0	7,956	6,971	7,191	8,148	1,074	29,192	30,266
8.10	1,932	4,760	174,879	159,115	195,113	171,858	49,380	651,585	700,965
78.61	20,782	328,260	1,263,806	1,152,209	1,413,028	1,246,674	2,200,847	2,874,870	5,075,717
0.41	630	630	7,186	6,748	8,477	7,360	29,771	0	29,771
0.06	15	25	914	792	935	843	846	2,638	3,484
0.00	0	0	0	0	. 0	0	0	0	0
0.00	0	0	0	0	0	0	0	0	0
4.31	583	2,000	76,277	71,787	90,335	78,366	175,487	141,278	316,765
4.78	1,228	2,655	84,377	<i>7</i> 9,327	99,747	86,569	206,104	143,916	350,020
							•		
1.46	177	700	24,433	21,203	25,004	22,545	28,161	65,024	93,185
0.00	0	0	0	0	0	0		0	0
0.48	198	300	7,400	6,421	7,573	6,826		14,164	28,220
0.00	0	0	0	0	0	0		0	0
353)0.00	0	0	0	0	0	0	0	0	0
	4.18 7.42 0.90 0.00 5.06 0.43 1.88 6.42 0.10 3.00 2.60 31.99 0.70 2.58 22.40 2) 1.86 12.33 0.00 6.65 0.44 2.58 4.55 15.88 0.54 8.10 78.61	4.18 5,500 7.42 1,900 0.90 94 0.00 0 5.06 170 0.43 68 1.88 25 6.42 0 0.10 25 3.00 0 2.60 8,150 31.99 15,932 0.70 0 2.58 0 22.40 8,100 2) 1.86 2,000 12.33 3,800 0.00 0 6.65 1,200 0.44 400 2.58 1,350 4.55 0 15.88 2,000 0.44 400 2.58 1,350 4.55 0 15.88 2,000 0.54 0 8.10 1,932 78.61 20,782	2: 4.18	4.18 5,500 7,000 59,100 7.42 1,900 3,500 116,852 0.90 94 331 12,077 0.00 0 0 0 5.06 170 1,100 128,674 0.43 68 816 5,655 1.88 25 550 18,469 6.42 0 1,000 68,415 0.10 25 100 864 3.00 0 50 72,625 2.60 8,150 21,600 30,242 31.99 15,932 36,047 512,973 0.70 0 0 8,462 2.58 0 1,500 46,621 22.40 8,100 33,000 289,451 2) 1.86 2,000 3,500 18,655 12.33 3,800 7,600 198,130 0.00 0 0 0 0 6.65 1,200 15,600 100,986 0.44 400 600 10,050 2.58 1,350 9,700 34,302 4.55 0 243,000 69,805 15.88 2,000 9,000 304,509 0.54 0 0 7,956 8.10 1,932 4,760 174,879 78.61 20,782 328,260 1,263,806	### Control Co	2: 4.18 5,500 7,000 59,100 53,921 66,262 7.42 1,900 3,500 116,852 103,603 124,411 0.90 94 331 12,077 10,481 12,360 0.00 0 0 0 0 0 5.06 170 1,100 128,674 128,231 168,055 0.43 68 816 5,655 4,907 5,787 1.88 25 550 18,469 16,452 19,832 6.42 0 1,000 68,415 60,390 72,254 0.10 25 100 864 750 884 3.00 0 50 72,625 72,848 95,892 2.60 8,150 21,600 30,242 27,220 33,090 31.99 15,932 36,047 512,973 478,803 598,827 0.70 0 0 8,462 7,980 9,037 2.58 0 1,500 46,621 43,329 54,012 22.40 8,100 33,000 289,451 265,017 326,582 2) 1.86 2,000 3,500 18,655 17,650 22,301 12.33 3,800 7,600 198,130 178,793 217,812 0.00 0 0 0 0 0 0 0 6.65 1,200 15,600 100,986 94,130 117,606 0.44 400 600 10,050 9,020 10,940 2.58 1,350 9,700 34,302 29,768 35,103 4.55 0 243,000 69,805 61,450 73,356 15.88 2,000 9,000 304,509 278,986 343,975 0.54 0 0 7,956 6,971 7,191 8.10 1,932 4,760 174,879 159,115 195,113 78.61 20,782 328,260 1,263,806 1,152,209 1,413,028	2. 4.18 5,500 7,000 59,100 53,921 66,262 58,290 7.42 1,900 3,500 116,852 103,603 124,411 110,953 0.90 94 331 12,077 10,481 12,360 11,143 0.00 0 0 0 0 0 0 0 0 0 0 0 0 0 0 0 0 0	Color	1.0 1.0

			Merchanic								
	restroje Postali										
		. да (вн. 1 — 1 — 1 — 1 — 1 — 1 — 1 — 1 — 1 — 1 —									
						into propin					
C ENVIDONMENTA YEAR											
C. ENVIRONMENTAL HEALTH: Facility Programs											
	0.49	117	350	4.070	6.055	7 141	6,439	26.614	0	26 614	
MOBILE HOME AND PARKS SERVICES (354) SWIMMING POOLS/BATHING (360)	2.85	484	1.786	6,979	6,055 34,505	7,141 40,691	36,686	26,614 81,455	70,188	26,614 151,643	
BIOMEDICAL WASTE SERVICES (364)	0.00	404	1,780	39,761 0	34,303	40,091	30,000	01,433	70,188	151,045	
TANNING FACILITY SERVICES (369)	0.06	19	48	877	762	898	808	838	2,507	3,345	
· ·	5.34	995	3,184	79,450	68,946	81,307	73,304	151,124	151,883	303,007	•
Group Total Groundwater Contamination	3.54	773	5,104	17,430	00,540	01,507	75,504	151,124	151,005	303,007	
STORAGE TANK COMPLIANCE (355)	0.00	0	0	0	0	0	0	0	0	0	
SUPER ACT SERVICE (356)	0.16	27	50	2,644	2,296	2,706	2,440	10,086	0	10,086	
Group Total	0.16	27	50	2,644	2,296	2,706	2,440	10,086	0	10,086	
Community Hygiene						٠					
TATTOO FACILITIES SERVICES	0.00	0	0	0	0	0	0	0	0	0	
COMMUNITY ENVIR. HEALTH (345)	0.00	0	0	1,574	2,154	3,338	2,576	9,642	0	9,642	
INJURY PREVENTION (346)	0.00	0	0	0	. 0	0	0	0	. 0	0	
LEAD MONITORING SERVICES (350)	0.00	0	0	0	0	0	0	0	0	0	
PUBLIC SEWAGE (362)	0.01	0	0	74	65	77	68	284	0.	284	
SOLID WASTE DISPOSAL (363)	0.00	0	. 0	0	0	0	0	0	0	0	
SANITARY NUISANCE (365)	0.21	160	240	3,067	2,660	3,139	2,829	11,695	. 0	11,695	
RABIES SURVEILLANCE/CONTROL SERVICES (366)1.59	750	1,500	21,178	18,378	21,673	19,540	0	80,769	80,769	
ARBOVIRUS SURVEILLANCE (367)	0.00	0	0	0	0	0	0	0	0	0	
RODENT/ARTHROPOD CONTROL (368)	0.00	0	0	0	0	. 0	0	0	0	0	
WATER POLLUTION (370)	0.00	0	0	. 0	0	. 0	0	0	0	0	
INDOOR AIR (371)	0.00	0	0	0	0	0	0	0	0	0	
RADIOLOGICAL HEALTH (372)	0.00	0	0	0	0	0	0	0	0	0	
TOXIC SUBSTANCES (373)	0.00	0	0	0	0	0	0	0	0	0	
Group Total	1.81	910	1,740	25,893	23,257	28,227	25,013	21,621	80,769	102,390	
ENVIRONMENTAL HEALTH SUBTOTAL	12.09	3,160	7,629	192,364	173,826	211,987	187,326	388,935	376,568	765,503	
D. NON-OPERATIONAL COSTS:											
NON-OPERATIONAL COSTS (599)	0.00	0	0	0	0	0	0	0	0	0	
ENVIRONMENTAL HEALTH SURCHARGE (399)	0.00	0	0	4,297	6,036	9,462	7,260	27,055	0	27,055	
NON-OPERATIONAL COSTS SUBTOTAL	0.00	0	0	4,297	6,036	9,462	7,260	27,055	0	27,055	
TOTAL CONTRACT	122.69	39,874	371,936	1,973,440	1,810,874	2,233,304	1,962,618	3,441,631	4,538,605	7,980,236	

ATTACHMENT V

OKALOOSA COUNTY HEALTH DEPARTMENT

SPECIAL PROJECTS SAVINGS PLAN

IDENTIFY THE AMOUNT OF CASH THAT IS ANTICIPATED TO BE SET ASIDE ANNUALLY FOR THE PROJECT.

CONTRACT YEAR	STATE	COUNTY	TOTAL
2009-2010	\$ 192,092	\$ 112,623	\$ 304,715
2010-2011	\$	 	
2011-2012	\$ 	\$	\$
2012-2013	\$	\$ 	\$ •
2013-2014	\$ 	\$	\$
PROJECT TOTAL	\$ 192,092	\$ 112,623	\$ 304,715

SPECIAL PROJECT CONSTRUCTION/RENOVATION PLAN

PROJECT NAME:	Okaloosa CHD Renovation of the Fort Walton Beach Facility
LOCATION/ ADDRESS:	221 Hospital Dr NE, Fort Walton Beach, FL 32548
PROJECT TYPE:	NEW BUILDING ROOFING RENOVATION X PLANNING STUDY NEW ADDITION OTHER
SQUARE FOOTAGE:	3500
PROJECT SUMMARY: Describe	e scope of work in reasonable detail

Project ID 81146100

This is a renovation intended to repair and renovate the main lobby/entryway of the Fort Walton Beach facility and to refurbish 11 bathrooms. This project will be managed by the ODC. The main lobby/entryway has a lighting problem that cannot be fixed without taking down the ceiling. The project includes repairing damaged walls and replacing old flooring. The 11 bathrooms are in a serious state of disrepair since most are at least 30 years old. In addition, 3 of the women's bathrooms need to be redesigned to eliminate a safety risk when opening the entry door to the bathroom, Fixtures will be upgraded to energy-efficient/water saving devices that will ultimately save the CHD in utility costs. The OCHD is requesting \$320,000 of authority from GAFR 30 14XXXX for design and construction costs.

ESTIMATED PROJECT INFORMATION: START DATE (initial expenditure of funds): COMPLETION DATE: DESIGN FEES: CONSTRUCTION COSTS: FURNITURE/EQUIPMENT TOTAL PROJECT COST: COST PER SQ FOOT: SOCTOBER 11 October-11 October-11 Sune-13 288,000 288,000 91,42857143

Special Capital Projects are new construction or renovation projects and new furniture or equipment associated with these projects and mobile health vans.

ATTACHMENT V

OKALOOSA COUNTY HEALTH DEPARTMENT

SPECIAL PROJECTS SAVINGS PLAN

IDENTIFY THE AMOUNT OF CASH THAT IS ANTICIPATED TO BE SET ASIDE ANNUALLY FOR THE PROJECT.

CONTRACT YEAR	STATE	:	COUNTY	TOTAL
2009-2010	\$ 	\$		\$
2010-2011	\$		<u> </u>	
2011-2012	\$ 80,452	\$	58,402	\$ 138,854
2012-2013	\$ 47,477	\$	58,523	\$ 106,000
2013-2014	\$ 	\$		\$ -
PROJECT TOTAL	\$ 127,929	\$	116,925	\$ 244,854

SPECIAL PROJECT CONSTRUCTION/RENOVATION PLAN

PROJECT NAME:	Okaloosa CHD Renovation of the Crestview Facility	
LOCATION/ ADDRESS:	810 E. James Lee Blvd, Crestview, FL 32536	_
PROJECT TYPE:	NEW BUILDING ROOFING RENOVATION X PLANNING STUDY NEW ADDITION OTHER	
SQUARE FOOTAGE:	3700	
PROJECT SUMMARY: Describe	e scope of work in reasonable detail.	

Project ID 81146100

This is a renovation intended to improve the space utilization of an existing facility of the OCHD in order to accommodate the growing needs of Clinical Services, WIC and Environmental Health programs. This project will be managed by the ODC. The renovation will involve changes to existing walls and doors, renovation of aged bathrooms, flooring, etc. The OCHD is requesting \$250,000 of authority from GAFR 30 14XXXX for design and construction costs.

ESTIMATED PROJECT INFORMATION:

START DATE (initial expenditure of fundamental	ds):	June-12
COMPLETION DATE:		June-13
DESIGN FEES:	\$	25,000
CONSTRUCTION COSTS:	\$_	225,000
FURNITURE/EQUIPMENT	\$_	
TOTAL PROJECT COST:	\$	250,000
COST PER SQ FOOT:	\$	67.56756757

Special Capital Projects are new construction or renovation projects and new furniture or equipment associated with these projects and mobile health vans.

AGENDA

Okaloosa County Board of Commissioners September 4, 2012 – 6:00 p.m. Crestview Courthouse

- I. Public Information Update
- II. County Administrator's Update

III. Public Hearings

- Request public comment and final consideration concerning the Annual Rate Resolution for the Okaloosa County Beach Restoration Project Municipal Benefit Unit for FY 2012-2013. District: All.
- 2. Request public comment concerning the Local Mitigation Strategy Annual Report. District: All.

IV. Visitors

- 1. Karen A. Chapman, M.D., M.P.H., to address the Board concerning renewal of the annual contract for operations of the Okaloosa County Department of Health for contract year 2012 2013.
- 2. Major J.D. Peacock, Sheriff's Office, for Board direction concerning process approval, and consideration of the Sheriff's request for disbursement of State Law Enforcement Trust Funds.

V. Consent Agenda

- 1. August 7, 2012 Regular Meeting minutes.
- 2. August 7, 2012 Budget Workshop minutes.
- 3. August 9, 2012 Budget Workshop minutes.
- 4. Resolution amending the Fiscal Year 2012 Budget, General Fund, to reflect appropriations from Florida Coalition Against Domestic Violence for domestic violence and/or sexual assault law enforcement service units grant in the amount of \$97,557.
- 5. Resolution amending the Fiscal Year 2012 Budget, General Fund, to reflect appropriations from Florida Department of Emergency Management for additional award for homeland security program grant in the amount of \$95,000.
- 6. Resolution amending the Fiscal Year 2012 Budget, General Fund, to reflect appropriations from United States Department of Justice for Edward Byrne memorial justice assistance grant in the amount of \$27,194.
- 7. Request approval of final payment in the amount of \$40,754.66 to VT Milicom, Inc. for completion of the Okaloosa County Fiber Optic Network Mid Bay Ring Closure project.
- 8. Request approval of a Resolution which documents county support of a Fifth Amendment to the Florida Agreement and Declaration of Trust for the Florida Association of Counties.
- 9. Request approval of a Resolution approving the sale of a parcel of County owned land at 4548 Live Oak Church Road in Crestview.

Rev. 08/30/12

Meeting Summary Okaloosa County Board of Commissioners Tuesday, September 4, 2012–6:00 PM Crestview Courthouse

- I. Public Information Update
- II. County Administrator's Update
- III. Public Hearings
 - Request public comment and final consideration concerning the Annual Rate Resolution for the Okaloosa County Beach Restoration Project Municipal Benefit Unit for FY 2012-2013. District: All.

RESULT: ADOPTED [UNANIMOUS]

MOVER: Wayne Harris, Commissioner District 1

SECONDER: James Campbell, Commissioner District 5

AYES: Harris, Roberts, Amunds, Campbell, Parisot

2. Request public comment concerning the Local Mitigation Strategy Annual Report. District: All.

RESULT: ADOPTED [UNANIMOUS]

MOVER: James Campbell, Commissioner District 5
SECONDER: Bill Roberts, Commissioner District 3

AYES: Harris, Roberts, Amunds, Campbell, Parisot

IV. Visitors

1. Karen A. Chapman, M.D., M.P.H., to address the Board concerning renewal of the annual contract for operations of the Okaloosa County Department of Health for contract year 2012 – 2013.

RESULT: ADOPTED [UNANIMOUS]

MOVER: Wayne Harris, Commissioner District 1
SECONDER: James Campbell, Commissioner District 5

AYES: Harris, Roberts, Amunds, Campbell, Parisot

2. Major J.D. Peacock, Sheriff's Office, for Board direction concerning process approval, and consideration of the Sheriff's request for disbursement of State Law Enforcement Trust Funds.

V. Consent Agenda

1. August 7, 2012 Regular Meeting minutes.

Revised: 9/5/2012 Page 1 of 6



Rick Scott Governor Steven L. Harris, M.D., M.Sc. Interim State Surgeon General

March 28, 2012

The Honorable Don Amunds, Chairman Okaloosa Board of County Commissioners 302 N Wilson Street, Suite 203 Crestview, FL 32536 CONTRACT # C97-0025-HD FLORIDA DEPARTMENT OF HEALTH OKALOOSA CO. HEALTH OPERATION FUNDING EXPIRES: 09/30/2012

RE: FY 2011-12 Contract between the Okaloosa Board of County Commissioners and the Department of Health for operation of the Okaloosa County Health Department

Dear Chairman Amunds:

As specified in paragraph 4, section d., of the above referenced contract, either party may increase or decrease funds to the contract upon written notification to the other party. Accordingly, please find enclosed the following:

- Page 2 of the contract reflecting updated funding adjustments.
- · An updated summary of funding revisions.
- · A revised Attachment II, Part I.
- Revised Attachment II, Parts II and III, incorporating the changes indicated in the summary and covering the period subsequent to the contract amendment.

If you have any questions, please feel free to contact Susan Wagner at 833-9233 extension 2137.

Sincerely,

Karen A. Chapman, M.D., M.P.H.

Director

Okaloosa County Health Department

Enclosures

cc: Beth Benton, Bureau of Budget Management

funds and shall include those services mandated on a state or federal level. Examples of environmental health services include, but are not limited to, food hygiene, safe drinking water supply, sewage and solid waste disposal, swimming pools, group care facilities, migrant labor camps, toxic material control, radiological health, and occupational health.

- b. "Communicable disease control services" are those services which protect the health of the general public through the detection, control, and eradication of diseases which are transmitted primarily by human beings. Communicable disease services shall be supported by available federal, state, and local funds and shall include those services mandated on a state or federal level. Such services include, but are not limited to, epidemiology, sexually transmissible disease detection and control, HIV/AIDS, immunization, tuberculosis control and maintenance of vital statistics.
- c. "Primary care services" are acute care and preventive services that are made available to well and sick persons who are unable to obtain such services due to lack of income or other barriers beyond their control. These services are provided to benefit individuals, improve the collective health of the public, and prevent and control the spread of disease. Primary health care services are provided at home, in group settings, or in clinics. These services shall be supported by available federal, state, and local funds and shall include services mandated on a state or federal level. Examples of primary health care services include, but are not limited to: first contact acute care services; chronic disease detection and treatment; maternal and child health services; family planning; nutrition; school health; supplemental food assistance for women, infants, and children; home health; and dental services.
- 4. <u>FUNDING</u>. The parties further agree that funding for the CHD will be handled as follows:
- a. The funding to be provided by the parties and any other sources are set forth in Part II of Attachment II hereof. This funding will be used as shown in Part I of Attachment II.
 - i. The State's appropriated responsibility (direct contribution excluding any state fees, Medicaid contributions or any other funds not listed on the Schedule C) as provided in Attachment II, Part II is an amount not to exceed \$ 3,750,625 (State General Revenue, State Funds, Other State Funds and Federal Funds listed on the Schedule C). The State's obligation to pay under this contract is contingent upon an annual appropriation by the Legislature.
 - ii. The County's appropriated responsibility (direct contribution excluding any fees, other cash or local contributions) as provided in Attachment II, Part II is an amount not to exceed \$607,776 (amount listed under the "Board of County Commissioners Annual Appropriations section of the revenue attachment).
- b. Overall expenditures will not exceed available funding or budget authority, whichever is less, (either current year or from surplus trust funds) in any service category. Unless requested otherwise, any surplus at the end of the term of this Agreement in the County Health Department Trust Fund that is attributed to the CHD shall be carried forward to the next contract period.

Summary of Funding Revisions
Okaloosa County Health Department
Funding Revisions for Contract Year 2011-12

As of 3/27/12

	Previous	Updated	Increase/
Program	As of 12/29/11	As of 3/27/12	Decrease
015010 - Indirect Cost Reimbursement	9,004	56,140	47,136
015010 - WIC Program Food Costs Supplemental	•	91,302	91,302
015010 - Super Act	3,800	7,344	3,544
015010 - Tobacco Community Intervention	117,000	132,360	15,360
007000 - Volunteer Screenings-MRC	•	1,500	1,500
007000 - MCH Block Grant Special Projects (MCHS1/MCHSP)	95,351	90,043	(5,308)
015075 - Inspections of Summer Feeding Programs	•	831	831
001020 - Tanning Facilities	5,165	5,147	(18)
001020 - Food Hygiene Permit	27,302	27,239	(63)
001020 - Safe Drinking Water	1,522	1,270	(252)
090001 - Draw Down From Public Health Unit	189,859	74,993	(114,866)
001092 - Environmental Health Fees	2,295	1,395	(900)
011000 - NACCHO MRC Grant	-	5,000	5,000
001077 - Personal Health Fees	98,154	127,644	29,490
001094 - Local Ordinance Fees	143,567	143,654	87
001029 - Third Party Reimbursement	49,748	74,314	24,566
011001 - Healthy Start Coalition Contribution	470,958	394,676	(76,282)
090002 - Draw Down From Public Health Unit	143,111	54,416	(88,695)
001090 - Medicare Part B	8,628	11,388 _	2,760
Total			(64,808)

OKALOOSA COUNTY HEALTH DEPARTMENT

PART I. PLANNED USE OF COUNTY HEALTH DEPARTMENT TRUST FUND BALANCES

	Estimated State Share of CHD Trust Fund Balance	Estimated County Share of CHD Trust Fund Balance	Total
1. CHD Trust Fund Ending Balance 09/30/11	324,348	1,023,777	1,348,125
Drawdown for Contract Year October 1, 2011 to September 30, 2012	171,196	54,416	225,612
 Special Capital Project use for Contract Year October 1, 2011 to September 30, 2012 	•	· -	
Balance Reserved for Contingency Fund October 1, 2011 to September 30, 2012	153,152	969,361	1,122,513

Special Capital Projects are new construction or renovation projects and new furniture or equipment associated with these projects, and mobile health vans.

OKALOOSA COUNTY HEALTH DEPARTMENT Part II. Sources of Contributions to County Health Department

		State CHD Trust Fund (cash)	County CHD Trust Fund	Total CHD Trust Fund (cash)	Other Contribution	Total
. GENE	RAL REVENUE - STATE	CONTROL INC.	4,17,000,000,000,000	ALCOHOLOGICA STATE	EUR SCHOOL SE STATE SECURISION SE STATE	
015040	AIDS PREVENTION	20,920	0	20,920	0	20,920
015040	AIDS SURVEILLANCE	0	0	0	0	0
015040	ALG/CESSPOOL IDENTIFICATION AND ELIMINATION	0	0	0	0	0
015040	ALG/CONTR TO CHDS-AIDS PATIENT CARE	100,000	0	100,000	0	100,000
015040	ALG/CONTR TO CHDS-AIDS PATIENT CARE NETWORK	0	0	0	0	0
015040	ALG/CONTR. TO CHDS-SOVEREIGN IMMUNITY	0	0	0	0	0
015040	ALG/IPO HEALTHY START/IPO	0	0	0	0	0
015040	ALG/PRIMARY CARE	0	0	0	0	0
015040	ALPHA ONE PROGRAM - MIAMI-DADE	0	0	0	0	0
015040	CHILD HEALTH MEDICAL SERVICES	0	0	0	0	0
015040	CLOSING THE GAP PROGRAM	0	0	0	0	0
015040	COMMUNITY SMILES - MIAMI-DADE	0	0	0	0	0
015040	COMMUNITY TB PROGRAM	46,289	0	46,289	0	46,289
015040	COUNTY SPECIFIC DENTAL PROJECTS - ESCAMBIA	0	0	0	0	0
015040	DENTAL SPECIAL INITIATIVES	6,541	0	6,541	0	6,541
015040	DUVAL TEEN PREGNANCY PREVENTION	0	0	0	0	0
015040	FAMILY PLANNING GENERAL REVENUE	53,579	0	53,579	0	53,579
015040	FL CLPPP SCREENING & CASE MANAGEMENT	0	0	0	0	0
015040	FL HEPATITIS & LIVER FAILURE PREVENTION/CONTROL	0	0	0	0	0
015040	HEALTHY START MED WAIVER - SOBRA	0	0	0	0	0
015040	HEALTHY START MED-WAIVER - CLIENT SERVICES	0	0	0	0	0
015040	JESSIE TRICE CANCER CTR/HEALTH CHOICE - MIAMI-DADE	0	0	0	0	0
015040	LA LIGA-LEAGUE AGAINST CANCER - MIAMI-DADE	0	0	0	0	0
015040	MANATEE COUNTY RURAL HEALTH SERVICES	0	0	0	0	0
015040	METRO ORLANDO URBAN LEAGUE TEENAGE PREG PREV	0	0	0	0	0
015040	MIGRANT LABOR CAMP SANITATION	0	0	0	0	0
015040	MINORITY OUTREACH-PENALVER CLINIC - MIAMI-DADE	0	0	0	0	0
015040	SCHOOL HEALTH GENERAL REVENUE	0	0	0	0	0
015040	SPECIAL NEEDS SHELTER PROGRAM	0	0	0	0	0
015040	STATEWIDE DENTISTRY NETWORK - ESCAMBIA	0	0	0	0	0
015040	STD GENERAL REVENUE	0	0	0	0	0
015050	NON-CATEGORICAL GENERAL REVENUE	1,193,992	0	1,193,992	0	1,193,992
ENERAL	REVENUE TOTAL	1,421,321	0	1,421,321	0	1,421,321
. NON G	ENERAL REVENUE - STATE					
015010	INDIRECT COST REIMBURSEMENT	56,140	0	56,140	0	56,140
015010	WIC PROGRAM FOOD COSTS SUPPLEMENTAL	91,302	0	91,302	0	91,302
015010	ALG/PRIMARY CARE	0	0	0	0	0
015010	SUPER ACT	7,344	0	7,344	0	7,344
015010	FOOD AND WATERBORNE DISEASE PROGRAM ADM TF/DACS	0	0	0	0	0
015010	PUBLIC SWIMMING POOL PROGRAM	0	0	0	0	0
015010	SCHOOL HEALTH TOBACCO TF	177,240	0	177,240	0	177,240
015010	TOBACCO ADMINISTRATION & MANAGEMENT	0	0	0	0	0
015010	TOBACCO ADMINISTRATIVE SUPPORT	30,000	0	30,000	0	30,000
015010	TOBACCO COMMUNITY INTERVENTION	132,360	0	132,360	0	132,360
015020	TRANSFER FROM ANOTHER STATE AGENCY	0	0	0	0	0
015020	TRANSFER FROM ANOTHER STATE AGENCY	0	0	0	0	0
015020	TRANSFER FROM ANOTHER STATE AGENCY	0	0	0	0	0
				•		Page 1 of

OKALOOSA COUNTY HEALTH DEPARTMENT Part II. Sources of Contributions to County Health Department

		rust Fund (cash)	County CHD Trust Fund	Total CHD Trust Fund (cash)	Other Contribution	Total
. NON	GENERAL REVENUE - STATE	PERSONAL PROPERTY.	PROCESSION AND PROCES	ages was en Nomeston a	ATT AND SHELLED MOSHINGS FOR SHE	ESTO STOMEROIS, BE NOT EST STOME SEN
015060	NON-CATEGORICAL TOBACCO REBASING	43,617	0	43,617	0	43,617
ON GEN	NERAL REVENUE TOTAL	538,003	0	27.00	0	538,003
		550,005	v	538,003	v	338,003
. FEDE	RAL FUNDS - State					
007000	AIDS PREVENTION	0	0	0	0	0
007000	AIDS SURVEILLANCE	0	0	0	0	0
007000	BIOTERRORISM HOSPITAL PREPAREDNESS	25,000	0	25,000	0	25,000
007000	COASTAL BEACH MONITORING PROGRAM	14,483	0	14,483	0	14,483
007000	COLORECTAL CANCER SCREENING 2009-10	0	0	0	0	0
007000	ENHANCE COMPREHENSIVE PREVENTION PLANNING AND IMPL	0	0	0	0	(
007000	EXPANDED TESTING INITIATIVE (ETI)	0	0	0	0	(
007000	VOLUNTEER SCREENINGS-MRC	1,500	0	1,500	0	1,500
007000	FGTF/BREAST & CERVICAL CANCER-ADMIN/CASE MAN	0	0	0	0	(
007000	FGTF/FAMILY PLANNING TITLE X SPECIAL INITIATIVES	0	0	0	0	(
007000	FGTF/FAMILY PLANNING-TITLE X	105,716	0	105,716	0	105,716
007000	HEALTH PROGRAM FOR REFUGEES	0	0	0	0	(
007000	HEALTHY PEOPLE HEALTHY COMMUNITIES	7,981	0	7,981	0	7,98
007000	HIV HOUSING FOR PEOPLE LIVING WITH AIDS	0	0	0	0	(
007000	HIV INCIDENCE SURVEILLANCE	0	0	0	0	(
007000	IMMUNIZATION FEDERAL GRANT ACTIVITY SUPPORT	82,429	0	82,429	0	82,429
007000	IMMUNIZATION FIELD STAFF EXPENSE	0	0	0	0	(
007000	IMMUNIZATION WIC-LINKAGES	0	0	0	0	(
007000	IMMUNIZATION-WIC LINKAGES	0	0	0	0	(
007000	MCH BLOCK GRANT SPECIAL PROJECTS (MCHS1/MCHSP)	90,043	0	90,043	0	90,043
007000	MCH BGTF-HEALTHY START COALITIONS	0	0	0	0	
007000	ORAL HEALTH WORKFORCE ACTIVITIES	0	0	0	0	(
007000	PHP - CITIES READINESS INITIATIVE	0	0	0	0	(
007000	PUBLIC HEALTH PREPAREDNESS BASE	133,306	0	133,306	0	133,300
007000	RAPE PREVENTION & EDUCATION GRANT	0	0	0	0	(
007000	RYAN WHITE	0	0	0	0	(
007000	RYAN WHITE - EMERGING COMMUNITIES	0	0	0	0	(
007000	RYAN WHITE-AIDS DRUG ASSIST PROG-ADMIN	16,477	0	16,477	0	16,47
007000	RYAN WHITE-CONSORTIA	0	0	0	0	(
007000	STATE INDOOR RADON GRANT	0	0	0	0	(
007000	STD FEDERAL GRANT - CSPS	0	0	0	0	(
007000	STD PROGRAM INFERTILITY PREVENTION PROJECT (IPP)	0	0	0	0	(
007000	SYPHILIS ELIMINATION	0	0	0	0	(
007000	TEENAGE PREGNANCY PREVENTION REPLICATION 2010-11	11,184	0	11,184	0	11,18
007000	TEENAGE PREGNANCY PREVENTION REPLICATION 2011-12	55,919	0	55,919	0	55,919
007000	TITLE X HIV/AIDS PROJECT	0	0	0	0	(
007000	TITLE X MALE PROJECT	0	0	0	0	(
007000	TOBACCO FAITH BASED PROJECT	0	0	0	0	
007000	TUBERCULOSIS CONTROL - FEDERAL GRANT	0	0	0	0	(
007000	WIC ADMINISTRATION	812,198	0	812,198	0	812,19
007000	WIC BREASTFEEDING PEER COUNSELING	45,891	0	45,891	0	45,89
015009	MEDIPASS WAIVER-HLTHY STRT CLIENT SERVICES	0	0	0	0	(
015009	MEDIPASS WAIVER-SOBRA	0	0	0	0	(
007055	ARRA Federal Grant - Schedule C	0	0	0	0	(

OKALOOSA COUNTY HEALTH DEPARTMENT

Part II. Sources of Contributions to County Health Department

		State CHD Trust Fund	County	Total CHD Trust Fund	Other	
		(cash)	Trust Fund	(cash)	Contribution	Total
3. FEDE	RAL FUNDS - State					
015075	ON SITE SEWAGE TREATMENT & DISPOSAL SYSTEM	0	0	0	0	0
015075	SCHOOL HEALTH TITLE XXI	0	0	0	0	0
015075	INSPECTIONS OF SUMMER FEEDING PROGRAMS	831	0	831	0	831
015075	TRANSFER OF FEDERAL GRANT FROM OTHER AGENCY	0	0	0	0	0
FEDERAI	L FUNDS TOTAL	1,402,958	0	1,402,958	0	1,402,958
4. FEES	ASSESSED BY STATE OR FEDERAL RULES - STATE			1,102,730		
001020	TANNING FACILITIES	5,147	0	5,147	0	5,147
001020	BODY PIERCING	0	0	0,147	0	0
001020	MIGRANT HOUSING PERMIT	0	0	0	0	0
001020	MOBILE HOME AND PARKS	13,158	0	13,158	0	13,158
001020	FOOD HYGIENE PERMIT	27,239	0	27,239	0	27,239
001020	BIOHAZARD WASTE PERMIT	0	0	0	0	0
001020	PRIVATE WATER CONSTR PERMIT	0	0	0	0	0
001020	PUBLIC WATER ANNUAL OPER PERMIT	0	0	0	0	0
001020	PUBLIC WATER CONSTR PERMIT	0	0	0	0	0
001020	NON-SDWA_SYSTEM PERMIT	0	. 0	0	0	0
001020	SAFE DRINKING WATER	1,270	. 0	1,270	0	1,270
001020	SWIMMING POOLS	76,298	0	76,298	0	76,298
001092	OSTDS PERMIT FEE	174,282	0	174,282	0	174,282
001092	I & M ZONED OPERATING PERMIT	0	0	0	0	0
001092	AEROBIC OPERATING PERMIT	0	0	0	0	0
001092	SEPTIC TANK SITE EVALUATION	0	0	0	0	0
001092	NON SDWA LAB SAMPLE	0	0	0	0	0
001092	OSDS VARIANCE FEE	0	0	0	0	0
001092	ENVIRONMENTAL HEALTH FEES	1,395	0	1,395	0	1,395
001092	OSDS REPAIR PERMIT	0	0	0	0	0
001170	LAB FEE CHEMICAL ANALYSIS	0	0	0	0	0
001170	WATER ANALYSIS-POTABLE	0	0	0	0	0
001170	NONPOTABLE WATER ANALYSIS	0	0	0	0	0
010304	MQA INSPECTION FEE	0	0	0	0	0
001206	Central Office Surcharge	31,000	0	31,000	0	31,000
FEES ASS	ESSED BY STATE OR FEDERAL RULES TOTAL	329,789	0	329,789	0	329,789
5. OTHER	R CASH CONTRIBUTIONS - STATE					
010304	STATIONARY POLLUTANT STORAGE TANKS	0	0	0	0	0
090001	DRAW DOWN FROM PUBLIC HEALTH UNIT	74,993	0	74,993	0	74,993
OTHER C	ASH CONTRIBUTIONS TOTAL	74,993	0	74,993	0	74,993
6. MEDIC	CAID - STATE/COUNTY					
001056	MEDICAID PHARMACY	0	0	0	0	0
001076	MEDICAID TB	0	0	0	0	0
001078	MEDICAID ADMINISTRATION OF VACCINE	13,374	13,374	26,748	0	26,748
001079	MEDICAID CASE MANAGEMENT	0	0	0	0	0
001081	MEDICAID CHILD HEALTH CHECK UP	0	0	0	0	0
001082	MEDICAID DENTAL	261,272	331,720	592,992	0	592,992
001083	MEDICAID FAMILY PLANNING	39,210	352,887	392,097	0	392,097
Version:	4					Page 3 of 7

OKALOOSA COUNTY HEALTH DEPARTMENT Part II. Sources of Contributions to County Health Department

October 1, 2011 to September 30, 2012

		State CHD	County	Total CHD		
		Trust Fund (cash)	CHD Trust Fund	Trust Fund (cash)	Other Contribution	Total
6. MEDIC	CAID - STATE/COUNTY			100 A 10	The matter state the service	CHON ISTANIA STATE STREET, MAC
001087	MEDICAID STD	29,406	37,334	66,740	0	66,740
001089	MEDICAID AIDS	7,231	9,181	16,412	0	16,412
001147	Medicaid HMO Capitation	0	0	0	0	0
001191	MEDICAID MATERNITY	0	0	0	0	0
001192	MEDICAID COMPREHENSIVE CHILD	6,012	7,632	13,644	0	13,644
001193	MEDICAID COMPREHENSIVE ADULT	14,836	18,836	33,672	0	33,672
001194	MEDICAID LABORATORY	0	0	0	0	0
001208	MEDIPASS \$3.00 ADM. FEE	0	0	0	0	0
001059	Medicaid Low Income Pool	526,959	669,044	1,196,003	0	1,196,003
001051	Emergency Medicaid	0	0	0	0	0
001058	Medicaid - Behavioral Health	0	0	0	0	0
001071	Medicaid - Orthopedic	0	0	0	0	0
001072	Medicaid - Dermatology	0	0	0	0	0
001075	Medicaid - School Health Certified Match	0	0	0	0	0
001069	Medicaid - Refugee Health	0	0	0	0	0
001055	Medicaid - Hospital	0	0	0	0	0
001148	Medicaid HMO Non-Capitation	0	0	0	0	0
001074	Medicaid - Newborn Screening	0	0	0	0	0
MEDICAL		898,299	1,440,009	2,338,308	0	2,338,308
7. ALLOC	CABLE REVENUE - STATE			2,000,000		
018000	REFUNDS	0	0	0	0	0
037000	PRIOR YEAR WARRANT	0	0	0	0	0
038000	12 MONTH OLD WARRANT	0	0	0	0	0
ALLOCAE	BLE REVENUE TOTAL	0	0	0	0	0
8. OTHER	R STATE CONTRIBUTIONS NOT IN CHD TRUS	T FUND - STATE				
	PHARMACY SERVICES	0	0	0	93,240	93,240
	LABORATORY SERVICES	0	0	0	70,756	70,756
	TB SERVICES	0	0	0	0	0
	IMMUNIZATION SERVICES	0	0	0	558,937	558,937
	STD SERVICES	0	0	0	0	0
	CONSTRUCTION/RENOVATION	0	0	0	0	0
	WIC FOOD	0	0	0	3,614,880	3,614,880
	ADAP	0	0	0	546,818	546,818
	DENTAL SERVICES	0	0	0	0	0
	OTHER (SPECIFY)	0	0	0	0	0
	OTHER (SPECIFY)	0	0	0	0	0
OTHER S	TATE CONTRIBUTIONS TOTAL	0	0	0	4,884,631	4,884,631
9. DIREC	T LOCAL CONTRIBUTIONS - COUNTY					
008030	Contribution from Health Care Tax	0	0	0	0	0
008034	BCC Contribution from General Fund	0	607,776	607,776	0	607,776
DIRECT	COUNTY CONTRIBUTION TOTAL	0	607,776	607,776	0	607,776

10. FEES AUTHORIZED BY COUNTY ORDINANCE OR RESOLUTION - COUNTY

OKALOOSA COUNTY HEALTH DEPARTMENT Part II. Sources of Contributions to County Health Department

	只要是这个时间的企业。这位是我们的现在分词,我们就是一个一个一个一个一个一个一个一个一个一个一个一个一个一个一个一个一个一个一个	State CHD Frust Fund (cash)	County CHD Trust Fund	Total CHD Trust Fund (cash)	Other Contribution	Total
10. FEES	AUTHORIZED BY COUNTY ORDINANCE OR RESOLUTION	SACTOR DESCRIPTION OF STREET	BRICKSHOP STREET	SHORE OF THE RESIDENCE		HILLSON OF THE PARTY NAMES OF
001060	CHD SUPPORT POSITION	0	0	0	0	0
001077	RABIES VACCINE	0	0	0	0	0
001077	CHILD CAR SEAT PROG	0	0	0	0	0
001077	PERSONAL HEALTH FEES	0	127,644	127,644	0	127,644
001077	AIDS CO-PAYS	0	0	0	0	0
001094	ADULT ENTER, PERMIT FEES	0	0	0	0	0
001094	LOCAL ORDINANCE FEES	0	143,654	143,654	0	143,654
001114	NEW BIRTH CERTIFICATES	0	54,000	54,000	0	54,000
001115	Vital Statistics - Death Certificate	0	125,000	125,000	0	125,000
001117	VITAL STATS-ADM. FEE 50 CENTS	0	4,500	4,500	0	4,500
001073	Co-Pay for the AIDS Care Program	0	0	0	0	0
001025	Client Revenue from GRC	0	0	0	0	0
001040	Cell Phone Administrative Fee	0	0	0	0	0
FEES AUT	THORIZED BY COUNTY TOTAL	0	454,798	454,798	0	454,798
11. OTHE	CR CASH AND LOCAL CONTRIBUTIONS - COUNTY					
001009	RETURNED CHECK ITEM	0	0	0	0	0
001029	THIRD PARTY REIMBURSEMENT	0	74,314	74,314	0	74,314
001029	HEALTH MAINTENANCE ORGAN. (HMO)	0	0	0	0	0
001054	MEDICARE PART D	0	0	0	0	0
001077	RYAN WHITE TITLE II	0	0	0	0	0
001090	MEDICARE PART B	0	11,388	11,388	0	11,388
001190	Health Maintenance Organization	0	0	0	0	0
005040	INTEREST EARNED	0	0	0	0	0
005041	INTEREST EARNED-STATE INVESTMENT ACCOUNT	0	32,198	32,198	0	32,198
007010	U.S. GRANTS DIRECT	0	294,593	294,593	0	294,593
008010	Contribution from City Government	0	0	0	0	0
008020	Contribution from Health Care Tax not thru BCC	0	0	0	0	0
008050	School Board Contribution	0	0	0	0	0
008060	Special Project Contribution	0	0	0	0	0
010300	SALE OF GOODS AND SERVICES TO STATE AGENCIES	0	0	0	0	0
010301	EXP WITNESS FEE CONSULTNT CHARGES	0	0	0	0	0
010405	SALE OF PHARMACEUTICALS	0	0	0	0	0
010409	SALE OF GOODS OUTSIDE STATE GOVERNMENT	0	0	0	0	0
011001	HEALTHY START COALITION CONTRIBUTIONS	0	394,676	394,676	0	394,676
011007	CASH DONATIONS PRIVATE	0	0	394,070	0	0
012020	FINES AND FORFEITURES	0	0		0	0
012021	RETURN CHECK CHARGE	0	0	0	0	0
028020	INSURANCE RECOVERIES-OTHER	0	0	0	0	0
090002	DRAW DOWN FROM PUBLIC HEALTH UNIT	0	2000 S. C. C.	0	0	54,416
011000	GRANT DIRECT-RYAN WHITE PART C CLIENT PAYMENTS	0	54,416 3,500	54,416		3,500
011000		0		3,500	0	0
011000	GRANT-DIRECT	ES 0	0	0	0	0
011000	GRANT DIRECT-COUNTY HEALTH DEPARTMENT DIRECT SERVICE	.ES 0		0	0	0
	DIRECT-ARROW CRANT DIRECT	0	0	0	0	0
011000	GRANT-DIRECT	0	0	0	0	0
011000	GRANT-DIRECT		0	0	0	0
011000	GRANT DIRECT LIEALTH CARE DISTRICT BAHOVEE	0	0	0	0	0
011000	GRANT DIRECT-HEALTH CARE DISTRICT PAHOKEE	U	U	0	U	Page 5 of
ersion:	4					age o or

OKALOOSA COUNTY HEALTH DEPARTMENT Part II. Sources of Contributions to County Health Department

October 1, 2011 to September 30, 2012

	State CHD Trust Fund (cash)	County CHD Trust Fund	Total CHD Trust Fund (cash)	Other Contribution	Total
11. OTHER CASH AND LOCAL CONTRIBUTIONS - COUNTY	FOR THE SHARPSHORE TO SHARP OF THE	OCHOCA CONTRACTOR		LINE DES THE PARKET OF THE PARKET TO THE	
011000 GRANT-DIRECT	0	0	0	0	0
011000 GRANT-DIRECT	0	0	0	0	0
011000 GRANT-DIRECT	0	0	0	0	0
011000 GRANT-DIRECT	0	0	0	0	0
011000 GRANT-DIRECT	0	0	0	0	0
011000 GRANT DIRECT-NACCHO MRC	0	5,000	5,000	0	5,000
010402 Recycled Material Sales	0	0	0	0	0
010303 FDLE Fingerprinting	0	0	0	0	0
007050 ARRA Federal Grant	0	0	0	0	0
001010 Recovery of Bad Checks	0	0	0	0	0
008065 FCO Contribution	0	0	0	0	0
011006 Restricted Cash Donation	0	0	0	0	0
028000 Insurance Recoveries	0	0	0	0	0
001033 CMS Management Fee - PMPMPC	0	0	0	0	0
010400 Sale of Goods Outside State Government	0	0	0	0	0
010500 Refugee Health	0	0	0	0	0
005045 Interest Earned-Third Party Provider	0	0	0	0	0
005043 Interest Earned-Contract/Grant	0	0	0	0	0
010306 DOH/DOC Interagency Agreement	0	0	0	0	0
008040 BCC Grant/Contract	0	12,000	12,000	0	12,000
011002 ARRA Federal Grant - Sub-Recipient	0	0	0	0	0
OTHER CASH AND LOCAL CONTRIBUTIONS TOTAL	0	882,085	882,085	0	882,085
12. ALLOCABLE REVENUE - COUNTY					
018000 REFUNDS	0	0	0	0	0
037000 PRIOR YEAR WARRANT	0	0	0	0	0
038000 12 MONTH OLD WARRANT	0	0	0	0	0
COUNTY ALLOCABLE REVENUE TOTAL	0	0	0	0	0
13. BUILDINGS - COUNTY					
ANNUAL RENTAL EQUIVALENT VALUE	0	0	0	440,412	440,412
GROUNDS MAINTENANCE	0	0	0	0	0
OTHER - JANITORIAL SERVICES	0	0	0	51,180	51,180
INSURANCE	0	0	0	0	0
UTILITIES	0	0	0	0	0
OTHER (SPECIFY)	0	0	0	0	0
BUILDING MAINTENANCE	0	0	0	0	0
BUILDINGS TOTAL	0	0	0	491,592	491,592
14. OTHER COUNTY CONTRIBUTIONS NOT IN CHD TRUST FU	IND - COUNTY				
EQUIPMENT/VEHICLE PURCHASES	0	0	0	0	0
VEHICLE INSURANCE	0	0	0	0	0
VEHICLE MAINTENANCE	0	0	0	0	0
OTHER COUNTY CONTRIBUTION (SPECIFY)	0	0	0	0	0
OTHER COUNTY CONTRIBUTION (SPECIFY)	0	0	0	0	0
OTHER COUNTY CONTRIBUTIONS TOTAL	0	0			

Page 6 of 7

Version:

OKALOOSA COUNTY HEALTH DEPARTMENT Part II. Sources of Contributions to County Health Department

GRAND TOTAL CHD PROGRAM	(cash) 4,665,363	Trust Fund 3,384,668	(cash) 8.050.031	Other Contribution 5.376.223	Total 13,426,254	
	Trust Fund (cash)	CHD Trust Fund	Trust Fund	Other	Total	
在现代的。1980年,1980年	State CHD	County	Total CHD			

ATTACHMENT II. OKALOOSA COUNTY HEALTH DEPARTMENT

Part III. Planned Staffing, Clients, Services, And Expenditures By Program Service Area Within Each Level Of Service
October 1, 2011 to September 30, 2012

		Quarterly Expenditure Plan								
	FTE's (0.00)	Clients	Services/ Visits	1st	2nd (Whole dolla	3rd irs only)	4th	State	County	Grand Total
										5337635460
A. COMMUNICABLE DISEASE CONTRO	L:									
IMMUNIZATION (101)	4.27	6,000	8,000	74,223	54,139	94,183	60,188	213,511	69,222	282,733
STD (102)	7.69	1,800	3,000	106,806	101,604	134,223	98,956	356,613	84,976	441,589
HIV/AIDS PREVENTION (03A1)	0.37	0	0	4,673	13,258	10,792	8,563	37,286	0	37,286
HIV/AIDS SURVEILANCE (03A2)	0.00	0	0	0	0	0	0	0	0	0
HIV/AIDS PATIENT CARE (03A3)	5.11	167	668	115,061	117,667	188,372	107,962	211,288	317,774	529,062
ADAP (03A4)	0.20	42	504	4,630	4,890	6,057	4,526	20,103	0	20,103
TB CONTROL SERVICES (104)	1.92	25	550	14,599	16,706	21,543	14,773	67,621	0	67,621
COMM. DISEASE SURV. (106)	5.61	0	500	69,986	56,890	78,715	60,439	122,666	143,364	266,030
HEPATITIS PREVENTION (109)	0.12	25	100	725	407	682	541	2,355	0	2,355
PUBLIC HEALTH PREP AND RESP (116)	4.69	0	50	62,585	49,410	83,624	52,418	159,806	88,231	248,037
VITAL STATISTICS (180)	2.58	8,150	21,600	29,584	25,269	35,380	26,042	0	116,275	116,275
COMMUNICABLE DISEASE SUBTOTAL	32.56	16,209	34,972	482,872	440,240	653,571	434,408	1,191,249	819,842	2,011,091
B. PRIMARY CARE:										
CHRONIC DISEASE SERVICES (210)	0.28	0	50	2,211	85	1,108	909	4,313	0	4,313
TOBACCO PREVENTION (212)	2.40	0	1,020	40,769	44,977	62,527	40,232		0	188,505
WIC (21W1)	25.50	7,500	31,000	284,310	236,630	340,850		1,108,779	0	1,108,779
WIC BREASTFEEDING PEER COUNSELING (21W		2,400	3,600	16,321	12,315	18,591	13,587	60,814	0	60,814
FAMILY PLANNING (223)	12.43	4,000	9,000	192,346	163,514	229,365	168,953		390,467	754,178
IMPROVED PREGNANCY OUTCOME (225)	0.00	0	0	0	0	0	0		0	0
HEALTHY START PRENATAL (227)	7.80	3,800	7,200	99,781	75,450	115,654	83,016		309,092	373,901
COMPREHENSIVE CHILD HEALTH (229)	0.41	400	600	14,145	5,407	12,351	9,300	COLOR MANAGER	22,064	41,203
HEALTHY START INFANT (231)	2.29	3,300	4,500	31,867	30,813	37,531	29,786	70	85,584	129,997
SCHOOL HEALTH (234)	3.77	0	243,000	72,990	67,900	94,681	66,635		1,900	302,206
COMPREHENSIVE ADULT HEALTH (237)	15.78	1,700	8,000	292,708	331,818	506,638	289,640		1,024,578	1,420,804
COMMUNITY HEALTH DEVELOPMENT (238)	0.17	0	0	21,980	32,369	14,469	17,011	59,914	25,915	85,829
DENTAL HEALTH (240)	9.69	2,046	4,872	195,161	135,275	225,653	156,047	100 U.A. 100 A.A.	423,706	712,136
PRIMARY CARE SUBTOTAL	81.95	25,146	312,842	1,264,589	1,136,553			2,899,359	2,283,306	5,182,665
C. ENVIRONMENTAL HEALTH:										
Water and Onsite Sewage Programs	0.42	204	704	9 (77	£ 99£	12.071	((22	22 020	11 200	24.210
COASTAL BEACH MONITORING (347)	0.42	784	784	8,677	5,885	12,971	6,677		11,280	34,210
LIMITED USE PUBLIC WATER SYSTEMS (357)	0.08	17	27	974	1,396	1,427	1,131	3,564	1,364	4,928
PUBLIC WATER SYSTEM (358)	0.00	0	0	0	0	0	0		0	0
PRIVATE WATER SYSTEM (359)	0.00	0	0	0	70.540	0	0		0	0
INDIVIDUAL SEWAGE DISP. (361)	4.99	850	2,500	84,697	79,540	132,212	76,237		140,740	372,686
Group Total Facility Programs	5.49	1,651	3,311	94,348	86,821	146,610	84,045	258,440	153,384	411,824
FOOD HYGIENE (348)	1.48	176	700	23,646	25,557	29,610	23,500	73,731	28,582	102,313
Body Piercing Facilities Services	0.00	0	0	0	0	0	0	0	0	0
GROUP CARE FACILITY (351)	0.51	194	400	6,654	7,676	8,623	6,844	20,846	8,951	29,797
MIGRANT LABOR CAMP (352)	0.00	0	0	0	0	0	0	0	0	0
HOUSING, PUBLIC BLDG SAFETY, SANITATION (353)0.00	0	0	0	0	0	0	0	0	0

Version:

ATTACHMENT II. OKALOOSA COUNTY HEALTH DEPARTMENT

Part III. Planned Staffing, Clients, Services, And Expenditures By Program Service Area Within Each Level Of Service
October 1, 2011 to September 30, 2012

				Qı	arterly Expe	nditure Plan				
	FTE's		Services/	1st	2nd	3rd	4th			Grand
	(0.00)	Units	Visits		(Whole dolla	irs only)	100	State	County	Total
C. ENVIRONMENTAL HEALTH:										
Facility Programs										
MOBILE HOME AND PARKS SERVICES (354)	0.52	117	234	6,573	9,337	9,575	7,600	24,237	8,848	33,085
SWIMMING POOLS/BATHING (360)	2.75	485	2,100	43,840	21,442	39,286	31,178	77,153	58,593	135,746
BIOMEDICAL WASTE SERVICES (364)	0.00	0	0	0	0	0	0	0	0	0
TANNING FACILITY SERVICES (369)	0.20	22	44	978	541	913	725	3,157	0	3,157
Group Total	5.46	994	3,478	81,691	64,553	88,007	69,847	199,124	104,974	304,098
Groundwater Contamination										
STORAGE TANK COMPLIANCE (355)	0.00	0	0	0	0	0	0	0	0	0
SUPER ACT SERVICE (356)	0.10	20	40	2,408	3,954	3,829	3,038	12,325	904	13,229
Group Total	0.10	20	40	2,408	3,954	3,829	3,038	12,325	904	13,229
Community Hygiene										
TATTOO FACILITIES SERVICES	0.00	0	0	0	0	0	0	0	0	0
COMMUNITY ENVIR. HEALTH (345)	0.01	0	0	0	4	6,039	0	6,043	0	6,043
INJURY PREVENTION (346)	0.00	0	0	0	0	0	0	0	0	0
LEAD MONITORING SERVICES (350)	0.00	0	0	0	0	0	0	0	0	0
PUBLIC SEWAGE (362)	0.00	0	0	0	0	0	0	0	0	0
SOLID WASTE DISPOSAL (363)	0.00	0	0	0	0	0	0	0	0	0
SANITARY NUISANCE (365)	0.14	50	100	4,211	2,179	3,846	3,051	10,758	2,529	13,287
RABIES SURVEILLANCE/CONTROL SERVICES (366) 1.50	850	1,300	20,222	16,709	22,225	17,638	57,065	19,729	76,794
ARBOVIRUS SURVEILLANCE (367)	0.00	0	0	0	0	0	0	0	0	0
RODENT/ARTHROPOD CONTROL (368)	0.00	0	0	0	0	0	0	0	0	. 0
WATER POLLUTION (370)	0.00	0	0	0	0	0	0	0	0	0
INDOOR AIR (371)	0.00	0	0	0	0	0	0	0	0	0
RADIOLOGICAL HEALTH (372)	0.00	0	0	0	0	0	0	0	0	0
TOXIC SUBSTANCES (373)	0.00	0	0	0	0	0	0	0	0	0
Group Total	1.65	900	1,400	24,433	18,892	32,110	20,689	73,866	22,258	96,124
ENVIRONMENTAL HEALTH SUBTOTAL	12.70	3,565	8,229	202,880	174,220	270,556	177,619	543,755	281,520	825,275
D. NON-OPERATIONAL COSTS:										
Non-Operational Costs (599)	0.00	0	0	0	0	0	0	0	0	0
ENVIRONMENTAL HEALTH SURCHARGE (399)	0.00	0	0	4,583	5,579	16,244	4,594	31,000	0	31,000
NON-OPERATIONAL COSTS SUBTOTAL	0.00	0	0	4,583	5,579	16,244	4,594	31,000	0	31,000
TOTAL CONTRACT	127.21	44,920	356,043	1,954,924	1,756,592	2,599,789	1,738,726	4,665,363	3,384,668	8,050,031

CONTRACT # C97-0025-HD FLORIDA DEPARTMENT OF HEALTH OKALOOSA CO. HEALTH OPERATION FUNDING EXPIRES: 09/30/2012

CONTRACT BETWEEN OKALOOSA COUNTY BOARD OF COUNTY COMMISSIONERS AND STATE OF FLORIDA DEPARTMENT OF HEALTH FOR OPERATION OF THE OKALOOSA COUNTY HEALTH DEPARTMENT CONTRACT YEAR 2011-2012

This agreement ("Agreement") is made and entered into between the State of Florida, Department of Health ("State") and the Okaloosa County Board of County Commissioners ("County"), through their undersigned authorities, effective October 1, 2011.

RECITALS

- A. Pursuant to Chapter 154, F.S., the intent of the legislature is to "promote, protect, maintain, and improve the health and safety of all citizens and visitors of this state through a system of coordinated county health department services."
- B. County Health Departments were created throughout Florida to satisfy this legislative intent through "promotion of the public's health, the control and eradication of preventable diseases, and the provision of primary health care for special populations."
- C. Okaloosa County Health Department ("CHD") is one of the County Health Departments created throughout Florida. It is necessary for the parties hereto to enter into this Agreement in order to assure coordination between the State and the County in the operation of the CHD.

NOW THEREFORE, in consideration of the mutual promises set forth herein, the sufficiency of which are hereby acknowledged, the parties hereto agree as follows:

- 1. <u>RECITALS</u>. The parties mutually agree that the forgoing recitals are true and correct and incorporated herein by reference.
- 2. <u>TERM</u>. The parties mutually agree that this Agreement shall be effective from October 1, 2011, through September 30, 2012, or until a written agreement replacing this Agreement is entered into between the parties, whichever is later, unless this Agreement is otherwise terminated pursuant to the termination provisions set forth in paragraph 8, below.
- 3. <u>SERVICES MAINTAINED BY THE CHD</u>. The parties mutually agree that the CHD shall provide those services as set forth on Part III of Attachment II hereof, in order to maintain the following three levels of service pursuant to Section 154.01(2), Florida Statutes, as defined below:
- a. "Environmental health services" are those services which are organized and operated to protect the health of the general public by monitoring and regulating activities in the environment which may contribute to the occurrence or transmission of disease. Environmental health services shall be supported by available federal, state and local

funds and shall include those services mandated on a state or federal level. Examples of environmental health services include, but are not limited to, food hygiene, safe drinking water supply, sewage and solid waste disposal, swimming pools, group care facilities, migrant labor camps, toxic material control, radiological health, and occupational health.

- b. "Communicable disease control services" are those services which protect the health of the general public through the detection, control, and eradication of diseases which are transmitted primarily by human beings. Communicable disease services shall be supported by available federal, state, and local funds and shall include those services mandated on a state or federal level. Such services include, but are not limited to, epidemiology, sexually transmissible disease detection and control, HIV/AIDS, immunization, tuberculosis control and maintenance of vital statistics.
- c. "Primary care services" are acute care and preventive services that are made available to well and sick persons who are unable to obtain such services due to lack of income or other barriers beyond their control. These services are provided to benefit individuals, improve the collective health of the public, and prevent and control the spread of disease. Primary health care services are provided at home, in group settings, or in clinics. These services shall be supported by available federal, state, and local funds and shall include services mandated on a state or federal level. Examples of primary health care services include, but are not limited to: first contact acute care services; chronic disease detection and treatment; maternal and child health services; family planning; nutrition; school health; supplemental food assistance for women, infants, and children; home health; and dental services.
- 4. <u>FUNDING</u>. The parties further agree that funding for the CHD will be handled as follows:
- a. The funding to be provided by the parties and any other sources are set forth in Part II of Attachment II hereof. This funding will be used as shown in Part I of Attachment II.
 - i. The State's appropriated responsibility (direct contribution excluding any state fees, Medicaid contributions or any other funds not listed on the Schedule C) as provided in Attachment II, Part II is an amount not to exceed \$ 3,612,567 (State General Revenue, State Funds, Other State Funds and Federal Funds listed on the Schedule C). The State's obligation to pay under this contract is contingent upon an annual appropriation by the Legislature.
 - ii. The County's appropriated responsibility (direct contribution excluding any fees, other cash or local contributions) as provided in Attachment II, Part II is an amount not to exceed \$757,776 (amount listed under the "Board of County Commissioners Annual Appropriations section of the revenue attachment).
- b. Overall expenditures will not exceed available funding or budget authority, whichever is less, (either current year or from surplus trust funds) in any service category. Unless requested otherwise, any surplus at the end of the term of this Agreement in the County Health Department Trust Fund that is attributed to the CHD shall be carried forward to the next contract period.

- c. Either party may establish service fees as allowed by law to fund activities of the CHD. Where applicable, such fees shall be automatically adjusted to at least the Medicaid fee schedule.
- d. Either party may increase or decrease funding of this Agreement during the term hereof by notifying the other party in writing of the amount and purpose for the change in funding. If the State initiates the increase/decrease, the CHD will revise the Attachment II and send a copy of the revised pages to the County and the Department of Health, Bureau of Budget Management. If the County initiates the increase/decrease, the County shall notify the CHD. The CHD will then revise the Attachment II and send a copy of the revised pages to the Department of Health, Bureau of Budget Management.
 - e. The name and address of the official payee to who payments shall be made is:

County Health Department Trust Fund Okaloosa County 221 Hospital Dr NE Fort Walton Beach, FL 32548

- 5. <u>CHD DIRECTOR/ADMINISTRATOR</u>. Both parties agree the director/administrator of the CHD shall be a State employee or under contract with the State and will be under the day-to-day direction of the Deputy State Health Officer. The director/administrator shall be selected by the State with the concurrence of the County. The director/administrator of the CHD shall insure that non-categorical sources of funding are used to fulfill public health priorities in the community and the Long Range Program Plan. A report detailing the status of public health as measured by outcome measures and similar indicators will be sent by the CHD director/administrator to the parties no later than October 1 of each year (This is the standard quality assurance "County Health Profile" report located on the Office of Planning, Evaluation & Data Analysis Intranet site).
- 6. <u>ADMINISTRATIVE POLICIES AND PROCEDURES</u>. The parties hereto agree that the following standards should apply in the operation of the CHD:
- a. The CHD and its personnel shall follow all State policies and procedures, except to the extent permitted for the use of county purchasing procedures as set forth in subparagraph b., below. All CHD employees shall be State or State-contract personnel subject to State personnel rules and procedures. Employees will report time in the Health Management System compatible format by program component as specified by the State.
- b. The CHD shall comply with all applicable provisions of federal and state laws and regulations relating to its operation with the exception that the use of county purchasing procedures shall be allowed when it will result in a better price or service and no statewide Department of Health purchasing contract has been implemented for those goods or services. In such cases, the CHD director/administrator must sign a justification therefore, and all county-purchasing procedures must be followed in their entirety, and such compliance shall be documented. Such justification and compliance documentation shall

be maintained by the CHD in accordance with the terms of this Agreement. State procedures must be followed for all leases on facilities not enumerated in Attachment IV.

- c. The CHD shall maintain books, records and documents in accordance with those promulgated by the Generally Accepted Accounting Principles (GAAP) and Governmental Accounting Standards Board (GASB), and the requirements of federal or state law. These records shall be maintained as required by the Department of Health Policies and Procedures for Records Management and shall be open for inspection at any time by the parties and the public, except for those records that are not otherwise subject to disclosure as provided by law which are subject to the confidentiality provisions of paragraph 6.i., below. Books, records and documents must be adequate to allow the CHD to comply with the following reporting requirements:
 - i. The revenue and expenditure requirements in the Florida Accounting System Information Resource (FLAIR).
 - ii. The client registration and services reporting requirements of the minimum data set as specified in the most current version of the Client Information System/Health Management Component Pamphlet;
 - iii. Financial procedures specified in the Department of Health's Accounting Procedures Manuals, Accounting memoranda, and Comptroller's memoranda;
 - iv. The CHD is responsible for assuring that all contracts with service providers include provisions that all subcontracted services be reported to the CHD in a manner consistent with the client registration and service reporting requirements of the minimum data set as specified in the Client Information System/Health Management Component Pamphlet.
- d. All funds for the CHD shall be deposited in the County Health Department Trust Fund maintained by the state treasurer. These funds shall be accounted for separately from funds deposited for other CHDs and shall be used only for public health purposes in Okaloosa County.
- e. That any surplus/deficit funds, including fees or accrued interest, remaining in the County Health Department Trust Fund account at the end of the contract year shall be credited/debited to the state or county, as appropriate, based on the funds contributed by each and the expenditures incurred by each. Expenditures will be charged to the program accounts by state and county based on the ratio of planned expenditures in the core contract and funding from all sources is credited to the program accounts by state and county. The equity share of any surplus/deficit funds accruing to the state and county is determined each month and at contract year-end. Surplus funds may be applied toward the funding requirements of each participating governmental entity in the following year. However, in each such case, all surplus funds, including fees and accrued interest, shall remain in the trust fund until accounted for in a manner which clearly illustrates the amount which has been credited to each participating governmental entity. The planned use of

surplus funds shall be reflected in Attachment II, Part I of this contract, with special capital projects explained in Attachment V.

- f. There shall be no transfer of funds between the three levels of services without a contract amendment unless the CHD director/administrator determines that an emergency exists wherein a time delay would endanger the public's health and the Deputy State Health Officer has approved the transfer. The Deputy State Health Officer shall forward written evidence of this approval to the CHD within 30 days after an emergency transfer.
- g. The CHD may execute subcontracts for services necessary to enable the CHD to carry out the programs specified in this Agreement. Any such subcontract shall include all aforementioned audit and record keeping requirements.
- h. At the request of either party, an audit may be conducted by an independent CPA on the financial records of the CHD and the results made available to the parties within 180 days after the close of the CHD fiscal year. This audit will follow requirements contained in OMB Circular A-133 and may be in conjunction with audits performed by county government. If audit exceptions are found, then the director/administrator of the CHD will prepare a corrective action plan and a copy of that plan and monthly status reports will be furnished to the contract managers for the parties.
- i. The CHD shall not use or disclose any information concerning a recipient of services except as allowed by federal or state law or policy.
- j. The CHD shall retain all client records, financial records, supporting documents, statistical records, and any other documents (including electronic storage media) pertinent to this Agreement for a period of five (5) years after termination of this Agreement. If an audit has been initiated and audit findings have not been resolved at the end of five (5) years, the records shall be retained until resolution of the audit findings.
- k. The CHD shall maintain confidentiality of all data, files, and records that are confidential under the law or are otherwise exempted from disclosure as a public record under Florida law. The CHD shall implement procedures to ensure the protection and confidentiality of all such records and shall comply with sections 384.29, 381.004, 392.65 and 456.057, Florida Statutes, and all other state and federal laws regarding confidentiality. All confidentiality procedures implemented by the CHD shall be consistent with the Department of Health Information Security Policies, Protocols, and Procedures, dated April 2005, as amended, the terms of which are incorporated herein by reference. The CHD shall further adhere to any amendments to the State's security requirements and shall comply with any applicable professional standards of practice with respect to client confidentiality.
- I. The CHD shall abide by all State policies and procedures, which by this reference are incorporated herein as standards to be followed by the CHD, except as otherwise permitted for some purchases using county procedures pursuant to paragraph 6.b. hereof.
- m. The CHD shall establish a system through which applicants for services and current clients may present grievances over denial, modification or termination of services. The

CHD will advise applicants of the right to appeal a denial or exclusion from services, of failure to take account of a client's choice of service, and of his/her right to a fair hearing to the final governing authority of the agency. Specific references to existing laws, rules or program manuals are included in Attachment I of this Agreement.

- n. The CHD shall comply with the provisions contained in the Civil Rights Certificate, hereby incorporated into this contract as Attachment III.
- o. The CHD shall submit quarterly reports to the county that shall include at least the following:
 - i. The DE385L1 Contract Management Variance Report and the DE580L1 Analysis of Fund Equities Report;
 - ii. A written explanation to the county of service variances reflected in the DE385L1 report if the variance exceeds or falls below 25 percent of the planned expenditure amount. However, if the amount of the service specific variance between actual and planned expenditures does not exceed three percent of the total planned expenditures for the level of service in which the type of service is included, a variance explanation is not required. A copy of the written explanation shall be sent to the Department of Health, Bureau of Budget Management.

- p. The dates for the submission of quarterly reports to the county shall be as follows unless the generation and distribution of reports is delayed due to circumstances beyond the CHD's control:
 - i. March 1, 2012 for the report period October 1, 2011 through December 31, 2011;
 - ii. June 1, 2012 for the report period October 1, 2011 through March 31, 2012;
 - iii. September 1, 2012 for the report period October 1, 2011 through June 30, 2012; and
 - iv. December 1, 2012 for the report period October 1, 2011 through September 30, 2012.

7. FACILITIES AND EQUIPMENT. The parties mutually agree that:

- a. CHD facilities shall be provided as specified in Attachment IV to this contract and the county shall own the facilities used by the CHD unless otherwise provided in Attachment IV.
- b. The county shall assure adequate fire and casualty insurance coverage for County-owned CHD offices and buildings and for all furnishings and equipment in CHD offices through either a self-insurance program or insurance purchased by the County.
- c. All vehicles will be transferred to the ownership of the County and registered as county vehicles. The county shall assure insurance coverage for these vehicles is available through either a self-insurance program or insurance purchased by the County. All vehicles will be used solely for CHD operations. Vehicles purchased through the County Health Department Trust Fund shall be sold at fair market value when they are no longer needed by the CHD and the proceeds returned to the County Health Department Trust Fund.

8. TERMINATION.

- a. <u>Termination at Will</u>. This Agreement may be terminated by either party without cause upon no less than one-hundred eighty (180) calendar days notice in writing to the other party unless a lesser time is mutually agreed upon in writing by both parties. Said notice shall be delivered by certified mail, return receipt requested, or in person to the other party's contract manager with proof of delivery.
- b. <u>Termination Because of Lack of Funds</u>. In the event funds to finance this Agreement become unavailable, either party may terminate this Agreement upon no less than twenty-four (24) hours notice. Said notice shall be delivered by certified mail, return receipt requested, or in person to the other party's contract manager with proof of delivery.
- c. <u>Termination for Breach</u>. This Agreement may be terminated by one party, upon no less than thirty (30) days notice, because of the other party's failure to perform an

obligation hereunder. Said notice shall be delivered by certified mail, return receipt requested, or in person to the other party's contract manager with proof of delivery. Waiver of breach of any provisions of this Agreement shall not be deemed to be a waiver of any other breach and shall not be construed to be a modification of the terms of this Agreement.

9. <u>MISCELLANEOUS</u>. The parties further agree:

- a. <u>Availability of Funds</u>. If this Agreement, any renewal hereof, or any term, performance or payment hereunder, extends beyond the fiscal year beginning July 1, 2012, it is agreed that the performance and payment under this Agreement are contingent upon an annual appropriation by the Legislature, in accordance with section 287.0582, Florida Statutes.
- b. <u>Contract Managers</u>. The name and address of the contract managers for the parties under this Agreement are as follows:

For the State:	For the County:
Laura T. Green	Gary Stanford
Name	Name
Business Manager Title	Finance Director Title
221 Hospital Dr NE	101 E James Lee Blvd
Fort Walton Beach, FL 32548	Crestview, FL 32536
Address	Address
(850) 833-9233	(850) 689-5639
Telephone	Telephone

If different contract managers are designated after execution of this Agreement, the name, address and telephone number of the new representative shall be furnished in writing to the other parties and attached to originals of this Agreement.

c. <u>Captions</u>. The captions and headings contained in this Agreement are for the convenience of the parties only and do not in any way modify, amplify, or give additional notice of the provisions hereof.

In WITNESS THEREOF, the parties hereto have caused this $\underline{24}$ page agreement to be executed by their undersigned officials as duly authorized effective the 1^{st} day of October, 2011.

BOARD OF COUNTY COMMISSIONERS FOR OKALOOSA COUNTY

STATE OF FLORIDA DEPARTMENT OF HEALTH

SIGNED BY:	SIGNED BY: Mihal Mortoe
NAME: James Campbell	NAME: H. Frank Farmer, Jr., MD, PhD, FACP
TITLE: Chairman	TITLE: State Surgeon General
DATE: 9-9-1/	DATE: 10/3/11
ATTESTED TO:	
SIGNED BY: Say J. Starford	SIGNED BY: Kanen O. Che uno
NAME: Gary Stanford	NAME: Karen Chapman, MD., M.P.H.
TITLE: Finance Director	TITLE: CHD Director/Administrator
DATE: 9-13-11	DATE: 8/29/11

OKALOOSA COUNTY HEALTH DEPARTMENT

PROGRAM SPECIFIC REPORTING REQUIREMENTS AND PROGRAMS REQUIRING COMPLIANCE WITH THE PROVISIONS OF SPECIFIC MANUALS

Some health services must comply with specific program and reporting requirements in addition to the Personal Health Coding Pamphlet (DHP 50-20), Environmental Health Coding Pamphlet (DHP 50-21) and FLAIR requirements because of federal or state law, regulation or rule. If a county health department is funded to provide one of these services, it must comply with the special reporting requirements for that service. The services and the reporting requirements are listed below:

	Service		Requirement
1.	Sexually Transmitted Disease Program		Requirements as specified in FAC 64D-3, F.S. 381 and F.S. 384 and the CHD Guidebook.
2.	Dental Health		Monthly reporting on DH Form 1008*. Additional reporting requirements, under development, will be required. The additional reporting requirements will be communicated upon finalization.
3.	Special Supplemental Nutrition Program for Women, Infants and Children (including the WIC Breastfeeding Peer Counseling Program)		Service documentation and monthly financial reports as specified in DHM 150-24* and all federal, state and county requirements detailed in program manuals and published procedures.
4.	Healthy Start/ Improved Pregnancy Outcome	<i>(</i> ,	Requirements as specified in the 2007 Healthy Start Standards and Guidelines and as specified by the Healthy Start Coalitions in contract with each county health department.
5.	Family Planning		Periodic financial and programmatic reports as specified by the program office and in the CHD Guidebook, Internal Operating Policy FAMPLAN 14*
6.	Immunization	e ^{rec}	Periodic reports as specified by the department regarding the surveillance/investigation of reportable vaccine preventable diseases, vaccine usage accountability as documented in Florida SHOTS, the assessment of various immunization levels as documented in Florida SHOTS and forms reporting adverse events following immunization.
7.	Chronic Disease Program	,	Requirements as specified in the Healthy Communities, Healthy People Guidebook.
8.	Environmental Health		Requirements as specified in Environmental Health Programs Manual 150-4* and DHP 50-21*
9.	HIV/AIDS Program		Requirements as specified in F.S. 384.25 and 64D-3.016 and 3.017 F.A.C. and the CHD Guidebook. Case reporting should be on Adult HIV/AIDS Confidential Case Report CDC Form DH2139 and Pediatric HIV/AIDS Confidential Case Report CDC Form DH2140. Socio-

ATTACHMENT I (Continued)

demographic data on persons tested for HIV in CHD clinics should be reported on Lab Request DH Form 1628 or Post-Test Counseling DH Form 1628C. These reports are to be sent to the Headquarters HIV/AIDS office within 5 days of the initial post-test counseling appointment or within 90 days of the missed post-test counseling appointment.

10. School Health Services

Requirements as specified in the Florida School Health Administrative Guidelines (April 2007).

11. Tuberculosis

Tuberculosis Program Requirements as specified in FAC 64D-3, F.S. *Specific Authority 381.0011(13), 381.003(2), 381.0031(6), 384.33, 392.53(2), 392.66 FS Law Implemented 381.0011(4), 381.003(1), 381.0031(1), (2), (6), 383.06, 384.23, 384.25, 385.202, 392.53 FS.381 and CHD Guidebook.*

12. General Communicable Disease Control

Carry out surveillance for reportable communicable and other acute diseases, detect outbreaks, respond to individual cases of reportable diseases, investigate outbreaks, and carry out communication and quality assurance functions, as specified in the CHD Guide to Surveillance and Investigations.

^{*}or the subsequent replacement if adopted during the contract period.

OKALOOSA COUNTY HEALTH DEPARTMENT

PART I. PLANNED USE OF COUNTY HEALTH DEPARTMENT TRUST FUND BALANCES

	Estimated State Share of CHD Trust Fund Balance	Estimated County Share of CHD Trust Fund Balance	Total
1. CHD Trust Fund Ending Balance 09/30/11	418,455	1,070,710	1,489,165
2. Drawdown for Contract Year October 1, 2011 to September 30, 2012	344,999	258,779	603,778
 Special Capital Project use for Contract Year October 1, 2011 to September 30, 2012 	-	-	0
4. Balance Reserved for Contingency Fund October 1, 2011 to September 30, 2012	73,456	811,931	885,387

Special Capital Projects are new construction or renovation projects and new furniture or equipment associated with these projects, and mobile health vans.

OKALOOSA COUNTY HEALTH DEPARTMENT Part II. Sources of Contributions to County Health Department

		State CHD Trust Fund (cash)	County CHD Trust Fund	Total CHD Trust Fund (cash)	Other Contribution	Total
1. GENE	RAL REVENUE - STATE					
015040	AIDS PREVENTION	20,920	0	20,920	0	20,920
015040	AIDS SURVEILLANCE	0	0	0	0	0
015040	ALG/CESSPOOL IDENTIFICATION AND ELIMINATION	0	0	0	0	0
015040	ALG/CONTR TO CHDS-AIDS PATIENT CARE	100,000	0	100,000	0	100,000
015040	ALG/CONTR TO CHDS-AIDS PATIENT CARE NETWORK	0	0	0	0	0
015040	ALG/CONTR. TO CHDS-SOVEREIGN IMMUNITY	0	0	0	0	0
015040	ALG/IPO HEALTHY START/IPO	0	0	0	0	0
015040	ALG/PRIMARY CARE	0	0	0	0	0
015040	ALPHA ONE PROGRAM - MIAMI-DADE	0	0	0	0	0
015040	CHILD HEALTH MEDICAL SERVICES	0	0	0	0	0
015040	CLOSING THE GAP PROGRAM	0	0	0	0	0
015040	COMMUNITY SMILES - MIAMI-DADE	0	0	0	0	0
015040	COMMUNITY TB PROGRAM	44,501	0	44,501	0	44,501
015040	COUNTY SPECIFIC DENTAL PROJECTS - ESCAMBIA	0	0	0	0	0
015040	DENTAL SPECIAL INITIATIVES	6,541	0	6,541	0	6,541
015040	DUVAL TEEN PREGNANCY PREVENTION	0	0	0	0	0
015040	FAMILY PLANNING GENERAL REVENUE	53,579	0	53,579	0	53,579
015040	FL CLPPP SCREENING & CASE MANAGEMENT	0	0	0	0	0
015040	FL HEPATITIS & LIVER FAILURE PREVENTION/CONTROL	0	0	0	0	0
015040	HEALTHY START MED WAIVER - SOBRA	0	0	0	0	0
015040	HEALTHY START MED-WAIVER - CLIENT SERVICES	0	0 .	0	0	0 .
015040	JESSIE TRICE CANCER CTR/HEALTH CHOICE - MIAMI-DADE	0	0	0	0	0
015040	LA LIGA-LEAGUE AGAINST CANCER - MIAMI-DADE	0	0	0	0	0
015040	MANATEE COUNTY RURAL HEALTH SERVICES	0	0	0	0	0
015040	METRO ORLANDO URBAN LEAGUE TEENAGE PREG PREV	0	0	0	0	0
	MIGRANT LABOR CAMP SANITATION	0	0	0	0	0
015040	MINORITY OUTREACH-PENALVER CLINIC - MIAMI-DADE	0	0	0	0	0
015040	SCHOOL HEALTH GENERAL REVENUE	0	0	0	0	0
015040	SPECIAL NEEDS SHELTER PROGRAM	. 0	0	0	0	0
015040	STATEWIDE DENTISTRY NETWORK - ESCAMBIA	0	0	0	0	0
015040	STD GENERAL REVENUE	0	0	0	0	0
015050	NON-CATEGORICAL GENERAL REVENUE	1,338,230	0	1,338,230	0	1,338,230
GENERAL	REVENUE TOTAL	1,563,771	0	1,563,771	0	1,563,771
2. NON G	ENERAL REVENUE - STATE					
015010	ALG/CONTR, TO CHDS-BIOMEDICAL WASTE	0	0	0	0	0
015010	ALG/CONTR. TO CHDS-SAFE DRINKING WATER PRG	0	0	0	0	0
015010	ALG/PRIMARY CARE	0	0	0	0	0
015010	SUPER ACT	3,800	0	3,800	0	3,800
015010	FOOD AND WATERBORNE DISEASE PROGRAM ADM TF/DACS	0	0	0	0	0
015010	PUBLIC SWIMMING POOL PROGRAM	0	0	0	0	0
015010	SCHOOL HEALTH TOBACCO TF	177,240	0	177,240	0	177,240
015010	TOBACCO ADMINISTRATION & MANAGEMENT	0	0	0	0	0
015010	TOBACCO ADMINISTRATIVE SUPPORT	30,000	0	30,000	0	30,000
015010	TOBACCO COMMUNITY INTERVENTION	117,000	0	117,000	0	117,000
015020	TRANSFER FROM ANOTHER STATE AGENCY	0	0	0	0	0
015020	TRANSFER FROM ANOTHER STATE AGENCY	0	0	0	0	0
015020	TRANSFER FROM ANOTHER STATE AGENCY	0	0	0	0	0
Version:	2					Page 1 of 6

OKALOOSA COUNTY HEALTH DEPARTMENT Part II. Sources of Contributions to County Health Department

100 m 100 m 100 m		State CHD	County	Total CHD		
		Crust Fund	CHD	Trust Fund	Other	2000年1月1日
2. NON 0	GENERAL REVENUE - STATE	(cash)	Trust Fund	(cash)	Contribution	Total
	ENERAL REVENUE - STATE					
015060	NON-CATEGORICAL TOBACCO REBASING	43,617	0	43,617	0	43,617
NON GEN	ERAL REVENUE TOTAL	371,657	0	371,657	0	371,657
3. FEDER	RAL FUNDS - State			ŕ		
007000	AIDS PREVENTION	0	0	0	0	0
007000	AIDS SURVEILLANCE	0	0	0	0	0
007000	BIOTERRORISM HOSPITAL PREPAREDNESS	25,000	0	25,000	0	25,000
007000	COASTAL BEACH MONITORING PROGRAM	16,533	0	16,533	0	16,533
007000	COLORECTAL CANCER SCREENING 2009-10	0	0	0	0	0
007000	ENHANCE COMPREHENSIVE PREVENTION PLANNING AND IMPL	0	0	0	0	0
007000	EXPANDED TESTING INITIATIVE (ETI)	0	0	0	0	0
007000	FGTF/AIDS MORBIDITY	0	0	0	0	. 0
007000	FGTF/BREAST & CERVICAL CANCER-ADMIN/CASE MAN	0	0	0	0	0
007000	FGTF/FAMILY PLANNING TITLE X SPECIAL INITIATIVES	0	0	0	0	0
007000	FGTF/FAMILY PLANNING-TITLE X	105,716	0	105,716	0	105,716
007000	HEALTH PROGRAM FOR REFUGEES	0	0	0	0	0
007000	HEALTHY PEOPLE HEALTHY COMMUNITIES	23,944	0	23,944	0	23,944
007000	HIV HOUSING FOR PEOPLE LIVING WITH AIDS	0	0	0	0	0
007000	HIV INCIDENCE SURVEILLANCE	0	0	0	0	0
007000	IMMUNIZATION FEDERAL GRANT ACTIVITY SUPPORT	31,000	0	31,000	0	31,000
007000	IMMUNIZATION FIELD STAFF EXPENSE	0	0	0	0	0
007000	IMMUNIZATION WIC-LINKAGES	0	0	0	0	0
007000	IMMUNIZATION-WIC LINKAGES	0	0	0	0	0
007000	MCH BLOCK GRANT SPECIAL PROJECTS (MCHS1/MCHSP)	95,351	0	95,351	0	95,351
007000	MCH BGTF-HEALTHY START COALITIONS	0	0	0	0	0
007000	ORAL HEALTH WORKFORCE ACTIVITIES	0	0	0	0	0
007000	PHP - CITIES READINESS INITIATIVE	0	0	0	0	0
007000	PUBLIC HEALTH PREPAREDNESS BASE	133,306	0	133,306	0	133,306
007000	RAPE PREVENTION & EDUCATION GRANT	0	0	0	0	0
007000	RYAN WHITE	0	0	. 0	0	0
007000	RYAN WHITE - EMERGING COMMUNITIES	0	0	- O	0	0
007000	RYAN WHITE-AIDS DRUG ASSIST PROG-ADMIN	16,477	0	16,477	0	16,477
007000	RYAN WHITE-CONSORTIA	0	0	0	0	0
007000	STATE INDOOR RADON GRANT	0	0	0	0	0
007000	STD FEDERAL GRANT - CSPS	0	0	0	0	0
007000	STD PROGRAM INFERTILITY PREVENTION PROJECT (IPP)	0	0	0	0	0
007000	SYPHILIS ELIMINATION	0	0	0	0	0
007000	TEENAGE PREGNANCY PREVENTION REPLICATION 2010-11	11,184	0	11,184	0	11,184
007000	TEENAGE PREGNANCY PREVENTION REPLICATION 2011-12	55,919	0	55,919	0	55,919
007000	TITLE X HIV/AIDS PROJECT	0	0	0	. 0	0
007000	TITLE X MALE PROJECT	0	0	0	0	0
007000	TOBACCO FAITH BASED PROJECT	0	0	0	0	0
007000	TUBERCULOSIS CONTROL - FEDERAL GRANT	0	0	0	0	0
007000	WIC ADMINISTRATION	812,198	0	812,198	0	812,198
007000	WIC BREASTFEEDING PEER COUNSELING	45,891	0	45,891	0	45,891
015009	MEDIPASS WAIVER-HLTHY STRT CLIENT SERVICES	0	0	43,671	0	0
015009	MEDIPASS WAIVER-SOBRA	0	0	0	0	0
007055	ARRA Federal Grant - Schedule C	0	0	0	0	0
Version:	2			v	v	Page 2 of 6
						. ugo 2 01 0

OKALOOSA COUNTY HEALTH DEPARTMENT Part II. Sources of Contributions to County Health Department

10 mg 1 mg		State CHD Trust Fund	County CHD	Total CHD Trust Fund	Other	
Fire and the		(cash)	Trust Fund	(cash) C	ontribution	Total
3. FEDER	RAL FUNDS - State					
015075	ON SITE SEWAGE TREATMENT & DISPOSAL SYSTEM	0	0	0	0	0
015075	SCHOOL HEALTH TITLE XXI	0	0	0	0	0
FEDERAL	FUNDS TOTAL	1,372,519	0	1,372,519	0	1,372,519
4. FEES A	ASSESSED BY STATE OR FEDERAL RULES - STATE					
001020	TANNING FACILITIES	5,165	0	5,165	0	5,165
001020	BODY PIERCING	0	. 0	0	0	0
001020	MIGRANT HOUSING PERMIT	0	0	0	0	0
001020	MOBILE HOME AND PARKS	13,158	0	13,158	0	13,158
001020	FOOD HYGIENE PERMIT	27,302	0	27,302	0	27,302
001020	BIOHAZARD WASTE PERMIT	0	0	0	. 0	0
001020	PRIVATE WATER CONSTR PERMIT	0	0	0	0	0
001020	PUBLIC WATER ANNUAL OPER PERMIT	0	0	0	0	0
001020	PUBLIC WATER CONSTR PERMIT	0	0	0	0	0
001020	NON-SDWA SYSTEM PERMIT	0	0	0	0	0
001020	SAFE DRINKING WATER	1,522	0	1,522	0	1,522
001020	SWIMMING POOLS	76,298	0	76,298	0	76,298
001092	OSTDS PERMIT FEE	174,282	0	174,282	0	174,282
001092	I & M ZONED OPERATING PERMIT	0	0	0	0	0
001092	AEROBIC OPERATING PERMIT	0	0	0	0	0
001092	SEPTIC TANK SITE EVALUATION	0	0	0	0	0
001092	NON SDWA LAB SAMPLE	0	0	0	0	0
001092	OSDS VARIANCE FEE	0	0	0	0	0
001092	ENVIRONMENTAL HEALTH FEES	2,295	0	2,295	0	2,295
001092	OSDS REPAIR PERMIT	0	0	0	. 0	0
001170	LAB FEE CHEMICAL ANALYSIS	0	0	0	 0	0
001170	WATER ANALYSIS-POTABLE	0	0	0	0	0
001170	NONPOTABLE WATER ANALYSIS	0	0	0	0	0
010304	MQA INSPECTION FEE	0	0	0	0	0
001206	Central Office Surcharge	31,000	0	31,000	0	31,000
FEES ASS	ESSED BY STATE OR FEDERAL RULES TOTAL	331,022	0	331,022	0	331,022
5. OTHER	R CASH CONTRIBUTIONS - STATE					
010304	STATIONARY POLLUTANT STORAGE TANKS	0	0	0	0	0
090001	DRAW DOWN FROM PUBLIC HEALTH UNIT	344,999	0	344,999	0	344,999
OTHER C	ASH CONTRIBUTIONS TOTAL	344,999	0	344,999	0	344,999
6. MEDIC	CAID - STATE/COUNTY					
001056	MEDICAID PHARMACY	0	0	0	0	0
001076	MEDICAID TB	0	0	0	0	0
001078	MEDICAID ADMINISTRATION OF VACCINE	13,374	13,374	26,748	0	26,748
001079	MEDICAID CASE MANAGEMENT	0	0	0	0	0
001081	MEDICAID CHILD HEALTH CHECK UP	0	0	0	0	0
001082	MEDICAID DENTAL	304,818	387,006	691,824	0	691,824
001083	MEDICAID FAMILY PLANNING	39,210	352,887	392,097	0	392,097
001087	MEDICAID STD	29,406	37,334	66,740	0	66,740
001089	MEDICAID AIDS	11,637	14,775	26,412	0	26,412
	2	•		.,		Page 3 of 6
Version:	۷					

OKALOOSA COUNTY HEALTH DEPARTMENT Part II. Sources of Contributions to County Health Department

		State CHD Trust Fund	County CHD	Total CHD Trust Fund	Other	
6. MED	ICAID - STATE/COUNTY	(cash)	Trust Fund	(cash)	Contribution	Total
001147	Medicaid HMO Capitation	0	0	0	0	0
001191	MEDICAID MATERNITY	0	0	0	0	0
001192	MEDICAID COMPREHENSIVE CHILD	6,012	7,632	13,644	0	13,644
001193	MEDICAID COMPREHENSIVE ADULT	14,836	18,836	33,672	0	33,672
001194	MEDICAID LABORATORY	0	0	0	0	0
001208	MEDIPASS \$3.00 ADM. FEE	0	0	0	0	0
001059	Medicaid Low Income Pool	308,420	391,580	700,000	0	700,000
001051	Emergency Medicaid	0	0	0	0	0
001058	Medicaid - Behavioral Health	0	0	0	0	0
001071	Medicaid - Orthopedic	0	0	0	0	0
001072	Medicaid - Dermatology	0	0	0	0	0
001075	Medicaid - School Health Certified Match	0	0	0	0	0
001069 001055	Medicaid - Refugee Health	0	0	0	0	0
001033	Medicaid - Hospital	0	0	0	0	0
001148	Medicaid HMO Non-Capitation	0	0	. 0	0	0
001074	Medicaid - Newborn Screening	0	0	0	0	0
MEDICA	ID TOTAL	727,712	1,223,425	1,951,137	0	1,951,137
7. ALLO	CABLE REVENUE - STATE					
018000	REFUNDS	0	0	0	0	0
037000	PRIOR YEAR WARRANT	0	0	0	0	0
038000	12 MONTH OLD WARRANT	0	0	0	0	0
ALLOCA	BLE REVENUE TOTAL	0	0	0	0	0
8. OTHE	R STATE CONTRIBUTIONS NOT IN CHD TRUST	FUND - STATE				
	PHARMACY SERVICES	0	0	0	93,240	93,240
	LABORATORY SERVICES	0	0	0	70,756	70,756
	TB SERVICES	0	0	0	0	0
	IMMUNIZATION SERVICES	0	0	0	558,937	558,937
	STD SERVICES	0	0	0	0	0
	CONSTRUCTION/RENOVATION	0	0	0	0	0
	WIC FOOD	0	0	0	3,614,880	3,614,880
	ADAP	0	0	0	546,818	546,818
	DENTAL SERVICES	0	0	0	0	0
	OTHER (SPECIFY)	0	0	0	0	0
	OTHER (SPECIFY)	0	0	0	, 0	0
OTHER S	TATE CONTRIBUTIONS TOTAL	0	0	0	4,884,631	4,884,631
9. DIREC	CT LOCAL CONTRIBUTIONS - COUNTY					
008030	Contribution from Health Care Tax	0	0	0	0	. 0
008034	BCC Contribution from General Fund	0	757,776	757,776	0	757,776
	COUNTY CONTRIBUTION TOTAL	0	757,776	757,776	0	757,776
	AUTHORIZED BY COUNTY ORDINANCE OR RE	SOLUTION - COUNTY				
001060	CHD SUPPORT POSITION	0	0	0	. 0	0
001077	RABIES VACCINE	0	0	0	0	0
Version:	2					Page 4 of 6
						i age + 010

OKALOOSA COUNTY HEALTH DEPARTMENT
Part II. Sources of Contributions to County Health Department

	Total CHD Trust Fund (cash) Co 0 98,154 0 0 143,567 54,000 125,000 4,500 0 0 425,221 0 49,748 0 0 0 8,628	Other contribution	0 98,154 0 0 143,567 54,000 125,000 4,500 0 0 425,221 0 49,748 0 0
0 98,154 0 0 143,567 54,000 125,000 4,500 0 0 425,221	0 98,154 0 0 143,567 54,000 125,000 4,500 0 425,221 0 49,748 0 0 0	0 0 0 0 0 0 0 0 0 0 0 0 0 0 0 0 0 0 0	0 98,154 0 0 143,567 54,000 125,000 4,500 0 0 425,221
98,154 0 0 143,567 54,000 125,000 4,500 0 0 425,221 0 49,748 0 0	98,154 0 0 143,567 54,000 125,000 4,500 0 0 425,221	0 0 0 0 0 0 0 0 0	98,154 0 0 143,567 54,000 125,000 4,500 0 0 425,221
98,154 0 0 143,567 54,000 125,000 4,500 0 0 425,221 0 49,748 0 0	98,154 0 0 143,567 54,000 125,000 4,500 0 0 425,221	0 0 0 0 0 0 0 0 0	98,154 0 0 143,567 54,000 125,000 4,500 0 0 425,221
98,154 0 0 143,567 54,000 125,000 4,500 0 0 425,221 0 49,748 0 0	98,154 0 0 143,567 54,000 125,000 4,500 0 0 425,221	0 0 0 0 0 0 0 0 0	98,154 0 0 143,567 54,000 125,000 4,500 0 0 425,221
0 0 143,567 54,000 125,000 4,500 0 0 425,221	0 0 143,567 54,000 125,000 4,500 0 0 425,221	0 0 0 0 0 0 0 0 0	0 0 143,567 54,000 125,000 4,500 0 0 0 425,221
0 143,567 54,000 125,000 4,500 0 0 425,221 0 49,748 0 0 0	0 143,567 54,000 125,000 4,500 0 0 425,221 0 49,748 0 0 0	0 0 0 0 0 0 0 0	0 143,567 54,000 125,000 4,500 0 0 425,221 0 49,748 0 0
143,567 54,000 125,000 4,500 0 0 425,221	143,567 54,000 125,000 4,500 0 0 425,221	0 0 0 0 0 0 0	143,567 54,000 125,000 4,500 0 0 425,221
54,000 125,000 4,500 0 0 0 425,221 0 49,748 0 0	54,000 125,000 4,500 0 0 425,221 0 49,748 0 0	0 0 0 0 0 0	54,000 125,000 4,500 0 0 0 425,221
125,000 4,500 0 0 0 425,221 0 49,748 0 0	125,000 4,500 0 0 0 425,221 0 49,748 0 0	0 0 0 0 0 0	125,000 4,500 0 0 0 425,221 0 49,748 0
4,500 0 0 0 425,221 0 49,748 0 0	4,500 0 0 425,221 0 49,748 0 0	0 0 0 0 0	4,500 0 0 0 425,221 0 49,748 0
0 0 425,221 0 49,748 0 0	0 0 425,221 0 49,748 0 0	0 0 0 0	0 0 0 425,221 0 49,748 0
0 0 425,221 0 49,748 0 0	0 0 425,221 0 49,748 0 0	0 0 0 0 0 0 0	0 0 425,221 0 49,748 0
0 425,221 0 49,748 0 0	0 425,221 0 49,748 0 0	0 0 0 0 0 0	425,221 0 49,748 0
425,221 0 49,748 0 0	425,221 0 49,748 0 0 0	0 0 0 0 0	425,221 0 49,748 0
0 49,748 0 0	0 49,748 0 0	0 0 0 0	0 49,748 0 0
49,748 0 0 0	49,748 0 0	0 0 0 0	49,748 0 0
49,748 0 0 0	49,748 0 0	0 0 0 0	49,748 0 0
49,748 0 0 0	49,748 0 0	0 0 0 0	0 0
0 0 0	0 0 0	0 0 0	0 0
0 0	0 0	0	•
0	0	0	^
	•	-	0
	0,020		8,628
0	0	0	0
0	0	0	0
32,198	ū	0	32,198
292,500	32,198	0	292,500
292,300	292,500	0	2,2,300
-0-	0		
0	0	0	0
0	0	0	. 0
0		0	0
0	0	0	0
_	0		0
0	0	0	0.
470.059	0	0	470,958
470,958 0	470,958	0	470,538
0	0	•	0
•	0	0	0
-	_	•	0
	_	-	_
		•	258,779
	•		3,500
		-	0
•		•	0
	•		U
=	0	0	0
-	0	0	0
=	0	0	Û
	0	0	Û
-	0	0	O ~
0	0	0	Page 5 of 6
	0 0 258,779 3,500 0 0 0 0 0	0 0 258,779 258,779 3,500 3,500 0 0 0 0 0 0 0 0 0 0 0 0 0 0 0 0 0 0	0 0 0 0 0 258,779 0 3,500 0 0 0 0 0 0 0 0 0 0 0 0 0 0 0 0 0 0

OKALOOSA COUNTY HEALTH DEPARTMENT Part II. Sources of Contributions to County Health Department

October 1, 2011 to September 30, 2012

		State CHD	County	Total CHD		
te te de la companya		Trust Fund (cash)	CHD Trust Fund	Trust Fund	Other Contribution	Total
11. OTHE	ER CASH AND LOCAL CONTRIBUTIONS - COUNTY		: 11 ust 1 ung	(cash)	Continuin	LVIA
011000	GRANT-DIRECT	0	0	0	0	0
011000	GRANT-DIRECT	0	0	0	0	0
011000	GRANT-DIRECT	0	0	0	0	0
011000	GRANT DIRECT-ARROW	0	0	0	0	0
010402	Recycled Material Sales	0	0	0	0	0
010303	FDLE Fingerprinting	0	0	0	0	0
007050	ARRA Federal Grant	0	0 ·	0	0	0
001010	Recovery of Bad Checks	0	0	0	0	0
008065	FCO Contribution	0	0	0	0	0
011006	Restricted Cash Donation	0.	0	0	0	0
028000	Insurance Recoveries	0	0	0	0	0
001033	CMS Management Fee - PMPMPC	0	0	0	0	0
010400	Sale of Goods Outside State Government	0	0	0	0	0
010500	Refugee Health	0	0	0	0	0
005045	Interest Earned-Third Party Provider	0	0	0	0	0
005043	Interest Earned-Contract/Grant	0	0	0	0	0
010306	DOH/DOC Interagency Agreement	0	. 0	0	0	0
008040	BCC Grant/Contract	Õ	12,000	12,000	0	12,000
011002	ARRA Federal Grant - Sub-Recipient	0	0	0	0	0
OTHER C	ASH AND LOCAL CONTRIBUTIONS TOTAL	0	1,128,311	1,128,311	0	1,128,311
12. ALLO	CABLE REVENUE - COUNTY					
018000	REFUNDS	0	0	0	0	0
037000	PRIOR YEAR WARRANT	0	0	0	0	0
038000	12 MONTH OLD WARRANT	0	0	0	0	0
COUNTY	ALLOCABLE REVENUE TOTAL	0	0	0	0	0
13. BUILI	DINGS - COUNTY					
	ANNUAL RENTAL EQUIVALENT VALUE	0	0	0	440,412	440,412
	GROUNDS MAINTENANCE	0	0	0	0	0
	OTHER - JANITORIAL SERVICES	0	0	0	51,180	51,180
	INSURANCE	0	0	0	0	0
	UTILITIES	0	0	0	0	0
	OTHER (SPECIFY)	0	0	0	0	0
	BUILDING MAINTENANCE	0	0	0	0	0
BUILDING	GS TOTAL	0	0	0	491,592	491,592
14. OTHE	R COUNTY CONTRIBUTIONS NOT IN CHD TRUST F	UND - COUNTY				
	EQUIPMENT/VEHICLE PURCHASES	0	0	0	0	0 .
	VEHICLE INSURANCE	0	0	0	0	0
	VEHICLE MAINTENANCE	0	0	0	0	0
	OTHER COUNTY CONTRIBUTION (SPECIFY)	0	0	0	0	0
	OTHER COUNTY CONTRIBUTION (SPECIFY)	0	0	0	0	0
OTHER CO	DUNTY CONTRIBUTIONS TOTAL	0	0	0	0	0
GRAND TO	TAL CHD PROGRAM	4,711,680	3,534,733	8,246,413	5,376,223	13,622,636

Version:

ATTACHMENT IL OKALOOSA COUNTY HEALTH DEPARTMENT

Part III. Planned Staffing, Clients, Services, And Expenditures By Program Service Area Within Each Level Of Service
October 1, 2011 to September 30, 2012

Quarterly Expenditure Plan											
	FTE's	AND RESIDENCE OF THE PARTY OF T	Services/ Visits	ist :	2nd	3rd	4th) 02-2		Grand	
	(0.00)	Units	7 13113	The state of	(Whole doll	ars only) -		State	County	Total	
A. COMMUNICABLE DISEASE CONTROL	L:										
IMMUNIZATION (101)	4.27	6,000	8,000	69,487	57,610	65,155	54,077	181,626	64,703	246,329	
STD (102)	7.69	1,800	3,000	128,136	107,463	122,874	103,955	367,763	94,665	462,428	
HIV/AIDS PREVENTION (03A1)	0.37	0	0	7,209	6,103	7,037	6,042	26,391	0	26,391	
HIV/AIDS SURVEILANCE (03A2)	0.00	0	0	0	0	0	0	0	0	0	
HIV/AIDS PATIENT CARE (03A3)	5.11	167	668	151,500	123,615	137,631	111,024	202,495	321,275	523,770	
ADAP (03A4)	0.20	42	504	5,579	4,571	5,110	4,152	16,477	2,935	19,412	
TB CONTROL SERVICES (104)	1.92	25	550	23,294	19,397	22,026	18,412	83,129	0	83,129	
COMM, DISEASE SURV. (106)	5.61	0	500	59,654	50,370	57,957	49,565	110,524	107,022	217,546	
HEPATITIS PREVENTION (109)	0.12	25	100	1,098	931	1,072	920	4,021	0	4,021	
PUBLIC HEALTH PREP AND RESP (116)	4.69	0	50	96,285	79,824	90,272	74,914	252,293	89,002	341,295	
VITAL STATISTICS (180)	2.58	8,150	21,600	34,232	28,737	32,888	27,868	0	123,725	123,725	
COMMUNICABLE DISEASE SUBTOTAL	32.56	16,209	34,972	576,474	478,621	542,022	450,929	1,244,719	803,327	2,048,046	
3. PRIMARY CARE:											
CHRONIC DISEASE SERVICES (210)	0.28	0	50	14,036	10,924	11,579	8,468	45,007	0	45,007	
TOBACCO PREVENTION (212)	2.40	0	1,020	46,510	38,796	44,133	37,007	166,446	0	166,446	
WIC (21W1)	25.50	7,500	31,000	329,557	276,556	316,397	267,948	1,190,458	0	1,190,458	
WIC BREASTFEEDING PEER COUNSELING (21 W.	2) 1.43	2,400	3,600	17,884	15,055	17,273	14,703	64,915	0	64,915	
FAMILY PLANNING (223)	12.43	4,000	9,000	211,124	177,093	202,524	171,390	360,959	401,172	762,131	
IMPROVED PREGNANCY OUTCOME (225)	0.00	0	0	0	0	0	0	0	0	0	
HEALTHY START PRENATAL (227)	7.80	3,800	7,200	123,329	102,626	116,474	97,272	112,120	327,581	439,701	
COMPREHENSIVE CHILD HEALTH (229)	0.41	400	600	9,760	8,208	9,411	7,998	14,264	21,113	35,377	
HEALTHY START INFANT (231)	2.29	3,300	4,500	40,697	33,607	37,863	31,210	0	143,377	143,377	
SCHOOL HEALTH (234)	3.77	. 0	243,000	69,723	58,198	66,250	55,616	249,787	0	249,787	
COMPREHENSIVE ADULT HEALTH (237)	15.78	1,700	8,000	383,395	315,261	353,698	289,363	378,445	963,272	1,341,717	
COMMUNITY HEALTH DEVELOPMENT (238)	0.17	0	0	7,869	6,659	7,681	6,593	28,802	0	28,802	
DENTAL HEALTH (240)	9.69	2,046	4,872	245,989	203,166	228,921	188,737	315,587	551,226	866,813	
PRIMARY CARE SUBTOTAL	81.95	25,146	312,842	1,499,873	1,246,149	1,412,204	1,176,305	2,926,790	2,407,741	5,334,531	
C. ENVIRONMENTAL HEALTH:											
Water and Onsite Sewage Programs											
COASTAL BEACH MONITORING (347)	0.42	784	784	11,856	9,559	10,517	8,292	28,311	11,913	40,224	
LIMITED USE PUBLIC WATER SYSTEMS (357)	0.08	17	27	1,420	1,202	1,386	1,190	3,967	1,231	5,198	
PUBLIC WATER SYSTEM (358)	0.00	0	0	0	0	0	0	0	0	0	
PRIVATE WATER SYSTEM (359)	0.00	0	0	7	4	7	5	23	0	23	
INDIVIDUAL SEWAGE DISP. (361)	4.99	850	2,500	109,397	89,997	101,019	82,715	240,677	142,451	383,128	
Group Total Facility Programs	5.49	1,651	3,311	122,680	100,762	112,929	92,202	272,978	155,595	428,573	
FOOD HYGIENE (348)	1.48	176	700	25,473	21,559	24,864	21,344	67,135	26,105	93,240	
BODY ART (349)	0.00	0	0	0	0	0	0	0	0	0	
GROUP CARE FACILITY (351)	0.51	194	400	7,906	6,692	7,717	6,625	20,440	8,500	28,940	
MIGRANT LABOR CAMP (352)	0.00	0	0	0	0	0	0	0	0	0	
HOUSING, PUBLIC BLDG SAFETY, SANITATION (3	53)0.00	0	0	0	0	0	0	0	0	0	

ATTACHMENT II. OKALOOSA COUNTY HEALTH DEPARTMENT

Part III. Planned Staffing, Clients, Services, And Expenditures By Program Service Area Within Each Level Of Service
October 1, 2011 to September 30, 2012

	FTE's	Clients	Services/	1st	2nd	3rd	4th			Grand
	(0.00)	Units	Visits		(Whole doll:	irs only)		State	County	Total
C. ENVIRONMENTAL HEALTH:										
Facility Programs										
MOBILE HOME AND PARKS SERVICES (354)	0.52	117	234	7,540	6,382	7,360	6,318	20,429	7,171	27,600
SWIMMING POOLS/BATHING (360)	2.75	485	2,100	40,560	34,329	39,591	33,986	50,297	98,169	148,466
BIOMEDICAL WASTE SERVICES (364)	0.00	0	0	0	0	0	0	0	0	0
TANNING FACILITY SERVICES (369)	0.20	22	44	2,863	2,422	2,793	2,399	4,689	5,788	10,477
Group Total Groundwater Contamination	5.46	994	3,478	84,342	71,384	82,325	70,672	162,990	145,733	308,723
STORAGE TANK COMPLIANCE (355)	0.00	0	. 0	0	0	0	0	0	0	0
SUPER ACT SERVICE (356)	0.10	20	40	1,716	1,454	1,675	1,438	5,751	532	6,283
Group Total	0.10	20	40	1,716	1,454	1,675	1,438	5,751	532	6,283
Community Hygiene										
OCCUPATIONAL HEALTH (344)	0.00	0	0	0	0	0	0	0	0	0
COMMUNITY ENVIR. HEALTH (345)	0.01	0	0	147	125	6,145	123	6,540	0	6,540
INJURY PREVENTION (346)	0.00	0	0	0	0	0	0	0	0	0
LEAD MONITORING SERVICES (350)	0.00	0	0	0	0	0	0	0	0	0
PUBLIC SEWAGE (362)	0.00	0	0	0	0	0	0	0	0	0
SOLID WASTE DISPOSAL (363)	0.00	0	0	0	0	0	. 0	0	0	0
SANITARY NUISANCE (365)	0.14	50	100	1,915	1,619	1,869	1,605	5,181	1,827	7,008
RABIES SURVEILLANCE/CONTROL SERVICES (366)1.50	850	1,300	20,683	17,506	20,189	17,331	55,731	19,978	75,709
ARBOVIRUS SURVEILLANCE (367)	0.00	0	0	0	0	0	0	0	0	0
RODENT/ARTHROPOD CONTROL (368)	0.00	0	0	0	0	0	0	0	0	0
WATER POLLUTION (370)	0.00	. 0	0	0	0	0	0	0	0	0
INDOOR AIR (371)	0.00	0	0	0	0	0	0	0	0	0
RADIOLOGICAL HEALTH (372)	0.00	0	0	0	0	0	0	0	0	0
TOXIC SUBSTANCES (373)	0.00	0	0	0	. 0	0	0	0	0	0
Group Total	1.65	900	1,400	22,745	19,250	28,203	19,059	67,452	21,805	89,257
ENVIRONMENTAL HEALTH SUBTOTAL	12.70	3,565	8,229	231,483	192,850	225,132	183,371	509,171	323,665	832,836
D. NON-OPERATIONAL COSTS:				-						
Non-Operational Costs (599)	0.00	0	0	0	0	0	0	0	0	0
ENVIRONMENTAL HEALTH SURCHARGE (399)	0.00	0	0	10,095	7,653	7,872	5,380	31,000	0	31,000
NON-OPERATIONAL COSTS SUBTOTAL	0.00	0	0	10,095	7,653	7,872	5,380	31,000	0	31,000
TOTAL CONTRACT	127.21	44,920	356,043	2,317,925	1,925,273	2,187,230	1,815,985	4,711,680	3,534,733	8,246,413

OKALOOSA COUNTY HEALTH DEPARTMENT

CIVIL RIGHTS CERTIFICATE

The applicant provides this assurance in consideration of and for the purpose of obtaining federal grants, loans, contracts (except contracts of insurance or guaranty), property, discounts, or other federal financial assistance to programs or activities receiving or benefiting from federal financial assistance. The provider agrees to complete the Civil Rights Compliance Questionnaire, DH Forms 946 A and B (or the subsequent replacement if adopted during the contract period), if so requested by the department.

The applicant assures that it will comply with:

- 1. Title VI of the Civil Rights Act of 1964, as amended, 42 U.S.C., 2000 Et seq., which prohibits discrimination on the basis of race, color or national origin in programs and activities receiving or benefiting from federal financial assistance.
- 2. Section 504 of the Rehabilitation Act of 1973, as amended, 29 U.S.C. 794, which prohibits discrimination on the basis of handicap in programs and activities receiving or benefiting from federal financial assistance.
- 3. Title IX of the Education Amendments of 1972, as amended, 20 U.S.C. 1681 et seq., which prohibits discrimination on the basis of sex in education programs and activities receiving or benefiting from federal financial assistance.
- 4. The Age Discrimination Act of 1975, as amended, 42 U.S.C. 6101 et seq., which prohibits discrimination on the basis of age in programs or activities receiving or benefiting from federal financial assistance.
- 5. The Omnibus Budget Reconciliation Act of 1981, P.L. 97-35, which prohibits discrimination on the basis of sex and religion in programs and activities receiving or benefiting from federal financial assistance.
- 6. All regulations, guidelines and standards lawfully adopted under the above statutes. The applicant agrees that compliance with this assurance constitutes a condition of continued receipt of or benefit from federal financial assistance, and that it is binding upon the applicant, its successors, transferees, and assignees for the period during which such assistance is provided. The applicant further assures that all contracts, subcontractors, subgrantees or others with whom it arranges to provide services or benefits to participants or employees in connection with any of its programs and activities are not discriminating against those participants or employees in violation of the above statutes, regulations, guidelines, and standards. In the event of failure to comply, the applicant understands that the grantor may, at its discretion, seek a court order requiring compliance with the terms of this assurance or seek other appropriate judicial or administrative relief, to include assistance being terminated and further assistance being denied.

OKALOOSA COUNTY HEALTH DEPARTMENT

FACILITIES UTILIZED BY THE COUNTY HEALTH DEPARTMENT

Facility Description	<u>Location</u>	Owned By
Okaloosa CHD	221 Hospital Dr NE Fort Walton Beach, FL 32548	Okaloosa County
	810 E. James Lee Blvd Crestview, FL 32536	Okaloosa County

OKALOOSA COUNTY HEALTH DEPARTMENT

SPECIAL PROJECTS SAVINGS PLAN

IDENTIFY THE AMOUNT OF CASH THAT IS ANTICIPATED TO BE SET ASIDE ANNUALLY FOR THE PROJECT.

CONTRACT YEAR	STATE	COUNTY		<u>TOTAL</u>	
2009-2010	\$ 94,560	\$	55,440	\$ 150,000	
2010-2011	\$ 			 	
2011-2012	\$ 	\$		\$ -	
2012-2013	\$ 	\$		\$ -	
2013-2014	\$ 	\$	····	\$ 	
PROJECT TOTAL	\$ 94,560	\$	55,440	\$ 150,000	

SPECIAL PROJECT CONSTRUCTION/RENOVATION PLAN

SPECIAL PROD	JECT CONSTRUCTION	I/RENOVATION FLAN
PROJECT NAME:	Okaloosa CHD Renov	ation of the Crestview Facility
LOCATION/ ADDRESS:	810 E. James Lee Blvd	, Crestview, FL 32536
PROJECT TYPE:	NEW BUILDING X NEW ADDITION	ROOFING PLANNING STUDY OTHER
SQUARE FOOTAGE:	3700	
PROJECT SUMMARY: Describe scope	of work in reasonable de	tail.
to accommodate the growing need. This project will be managed by the G	s of Clinical Services, Wi CHD. The renovation will as, flooring, furniture, etc	n of an existing facility of the OCHD in order IC and Environmental Health programs. If involve changes to existing walls and The OCHD is requesting \$150,000 of
ESTIMATED PROJECT INFORMATION START DATE (initial expenditure of funds): COMPLETION DATE:	October-10 October-11	
CONSTRUCTION COSTS:	\$ 145,000 \$ 5,000 \$ 150,000	
COST PER SQ FOOT:	\$ 39.18918919	

Special Capital Projects are new construction or renovation projects and new furniture or equipment associated with these projects and mobile health vans.

OKALOOSA COUNTY HEALTH DEPARTMENT

SPECIAL PROJECTS SAVINGS PLAN

IDENTIFY THE AMOUNT OF CASH THAT IS ANTICIPATED TO BE SET ASIDE ANNUALLY FOR THE PROJECT.

CONTRACT YEAR	STATE	COUNTY	<u>TOTAL</u>
2009-2010	\$ 201,728	\$ 118,272	\$ 320,000
2010-2011	\$ 	 	
2011-2012	\$ 	\$ 	\$
2012-2013	\$ 	\$	\$
2013-2014	\$ 	\$	\$ _
PROJECT TOTAL	\$ 201,728	\$ 118,272	\$ 320,000

SPECIAL PROJECT CONSTRUCTION/RENOVATION PLAN

PROJECT NAME:	Okaloosa CHD Renovation of the Fort Walton Beach Facility
LOCATION/ ADDRESS:	221 Hospital Dr NE, Fort Walton Beach, FL 32548
PROJECT TYPE:	NEW BUILDING ROOFING RENOVATION PLANNING STUDY NEW ADDITION OTHER
SQUARE FOOTAGE:	3500
PROJECT SUMMARY: Describe	scope of work in reasonable detail.

This is a renovation intended to repair and renovate the main lobby/entryway of the Fort Walton Beach facility and to refurbish 11 bathrooms. This project will be managed by the CHD. The main lobby/entryway has a lighting problem that cannot be fixed without taking down the ceiling. The project includes repairing damaged walls and replacing old flooring. The 11 bathrooms are in a serious state of disrepair since most are at least 30 years old. In addition, 3 of the women's bathrooms need to be redesigned to eliminate a safety risk when opening the entry door to the bathroom. Fixtures will be upgraded to energy-efficient/water saving devices that will ultimately save the CHD in utility costs. The OCHD is requesting \$320,000 of authority from GAFR 30 14XXXXX for the construction costs.

ESTIMATED PROJECT INFORMATION START DATE (initial expenditure of funds) COMPLETION DATE:		October-11 June-12
DESIGN FEES: CONSTRUCTION COSTS: FURNITURE/EQUIPMENT	\$ - \$ -	320,000
TOTAL PROJECT COST: COST PER SQ FOOT:	\$ <u></u> \$	320,000 91.42857143

Special Capital Projects are new construction or renovation projects and new furniture or equipment associated with these projects and mobile health vans.



BOARD OF COUNTY COMMISSIONERS

AGENDA REQUEST

DATE:

August 30, 2011

TO:

Honorable Chairman and Members of the Board

FROM:

Karen A. Chapman, M.D., M.P.H.

Director, Okaloosa County Health Department

SUBJECT:

Approval of the Annual Contract between BCC and DOH for the Operations of

the OCHD for Contract Year 2011-2012.

DISRTICT:

All

Requesting Department: Health Department

STATEMENT OF ISSUE: Approval of Annual Contract between Okaloosa County Board of County Commissioners and Department of Health for the Operation of the Okaloosa County Health Department for Contract Year 2011-2012.

BACKGROUND: Annually, pursuant to Chapter 154, F.S., a contract is prepared to outline to services to be offered by the County Health Department along with funding for the operation. Contract for this year reflects a County appropriation of \$757,776 (which is the direct contribution excluding any fees or "other" local revenues) as provided in Attachment II, Part II.

RECOMMENDATIONS: Board approval and Chairman signs four sets of the contract for the operation of the Okaloosa County Health Department for Contract year 2011-2012. The four signed sets should be returned to the Okaloosa County Health Department to the attention of Laura Green. Okaloosa County Health Department will obtain signatures from the Surgeon. General of the Department of Health and return a signed original to the Board of County Commissioners.

ENCLOSURE: Contract for Fiscal Year 2011-2012

APPROVED BY:

COUNTY MANAGER

COUNTY MANAGER

DATE: 9-1-11



Jeb Bush Governor M. Rony François, M.D., M.S.P.H., Ph.D. Secretary

BOARD OF COUNTY COMMISSIONERS

AGENDA REQUEST

DATE:

August 31, 2010

TO:

Honorable Chairman and Members of the Board

FROM;

Karen A. Chapman, M.D., M.P.H.

Director, Okaloosa County Health Department

SUBJECT:

Approval of the Annual Contract between BCC and DOH for the Operations

of the OCHD for Contract Year 2010-2011

DISTRICT:

Αll

REQUESTING DEPARTMENT: Health Department

STATEMENT OF ISSUE: Approval of Annual Contract between Okaloosa County Board of County Commissioners and Department of Health for the Operation of the Okaloosa County Health Department for Contract Year 2010-2011.

BACKGROUND: Annually, pursuant to Chapter 154, F.S., a contract is prepared to outline the services to be offered by the County Health Department along with funding for the operation.

RECOMMENDATIONS: Board approval and Chairman signs four sets of the contract for the operation of the Okaloosa County Health Department for contract year 2010-2011. The four signed sets should be returned to the Okaloosa County Health Department to the attention of Laura Green. Okaloosa County Health Department will obtain signatures from the State Surgeon General of the Department of Health and return a signed original to the Board of County Commissioners.

ENCLOSURE: Contract for Fiscal Year 2010-2011

RECOMMENDED BY

DEPARTMENT HEAD

alibo

APPROVED BY:

COUNTY MANAGER

CONTRACT # C97-0025-HD FLORIDA DEPARTMENT OF HEALTH OKALOOSA CO. HEALTH OPERATION FUNDING EXPIRES: 9/30/2011

CONTRACT BETWEE OKALOOSA COUNTY BOARD OF COUNTY COMMISSIONERS AND STATE OF FLORIDA DEPARTMENT OF HEALTH FOR OPERATION OF THE OKALOOSACOUNTY HEALTH DEPARTMENT CONTRACT YEAR 2010-2011

This agreement ("Agreement") is made and entered into between the State of Florida, Department of Health ("State") and the Okaloosa County Board of County Commissioners ("County"), through their undersigned authorities, effective October 1, 2010.

RECITALS

- A. Pursuant to Chapter 154, F.S., the intent of the legislature is to "promote, protect, maintain, and improve the health and safety of all citizens and visitors of this state through a system of coordinated county health department services."
- B. County Health Departments were created throughout Florida to satisfy this legislative intent through "promotion of the public's health, the control and eradication of preventable diseases, and the provision of primary health care for special populations."
- C. Okaloosa County Health Department ("CHD") is one of the County Health Departments created throughout Florida. It is necessary for the parties hereto to enter into this Agreement in order to assure coordination between the State and the County in the operation of the CHD.

NOW THEREFORE, in consideration of the mutual promises set forth herein, the sufficiency of which are hereby acknowledged, the parties hereto agree as follows:

- 1. <u>RECITALS</u>. The parties mutually agree that the forgoing recitals are true and correct and incorporated herein by reference.
- 2. <u>TERM</u>. The parties mutually agree that this Agreement shall be effective from October 1, 2010, through September 30, 2011, or until a written agreement replacing this Agreement is entered into between the parties, whichever is later, unless this Agreement is otherwise terminated pursuant to the termination provisions set forth in paragraph 8, below.
- 3. <u>SERVICES MAINTAINED BY THE CHD</u>. The parties mutually agree that the CHD shall provide those services as set forth on Part III of Attachment II hereof, in order to maintain the following three levels of service pursuant to Section 154.01(2), Florida Statutes, as defined below:
- a. "Environmental health services" are those services which are organized and operated to protect the health of the general public by monitoring and regulating activities in the environment which may contribute to the occurrence or transmission of disease. Environmental health services shall be supported by available federal, state and local

funds and shall include those services mandated on a state or federal level. Examples of environmental health services include, but are not limited to, food hygiene, safe drinking water supply, sewage and solid waste disposal, swimming pools, group care facilities, migrant labor camps, toxic material control, radiological health, and occupational health.

- b. "Communicable disease control services" are those services which protect the health of the general public through the detection, control, and eradication of diseases which are transmitted primarily by human beings. Communicable disease services shall be supported by available federal, state, and local funds and shall include those services mandated on a state or federal level. Such services include, but are not limited to, epidemiology, sexually transmissible disease detection and control, HIV/AIDS, immunization, tuberculosis control and maintenance of vital statistics.
- c. "Primary care services" are acute care and preventive services that are made available to well and sick persons who are unable to obtain such services due to lack of income or other barriers beyond their control. These services are provided to benefit individuals, improve the collective health of the public, and prevent and control the spread of disease. Primary health care services are provided at home, in group settings, or in clinics. These services shall be supported by available federal, state, and local funds and shall include services mandated on a state or federal level. Examples of primary health care services include, but are not limited to: first contact acute care services; chronic disease detection and treatment; maternal and child health services; family planning; nutrition; school health; supplemental food assistance for women, infants, and children; home health; and dental services.
- 4. <u>FUNDING</u>. The parties further agree that funding for the CHD will be handled as follows:
- a. The funding to be provided by the parties and any other sources are set forth in Part II of Attachment II hereof. This funding will be used as shown in Part I of Attachment II.
 - i. The State's appropriated responsibility (direct contribution excluding any state fees, Medicaid contributions or any other funds not listed on the Schedule C) as provided in Attachment II, Part II is an amount not to exceed \$ 4,373,380 (State General Revenue, Other State Funds and Federal Funds listed on the Schedule C). The State's obligation to pay under this contract is contingent upon an annual appropriation by the Legislature.
 - ii. The County's appropriated responsibility (direct contribution excluding any fees, other cash or local contributions) as provided in Attachment II, Part II is an amount not to exceed \$189,444 (amount listed under the "Board of County Commissioners Annual Appropriations section of the revenue attachment).
- b. Overall expenditures will not exceed available funding or budget authority, whichever is less, (either current year or from surplus trust funds) in any service category. Unless requested otherwise, any surplus at the end of the term of this Agreement in the County Health Department Trust Fund that is attributed to the CHD shall be carried forward to the next contract period.

- c. Either party may establish service fees as allowed by law to fund activities of the CHD. Where applicable, such fees shall be automatically adjusted to at least the Medicaid fee schedule.
- d. Either party may increase or decrease funding of this Agreement during the term hereof by notifying the other party in writing of the amount and purpose for the change in funding. If the State initiates the increase/decrease, the CHD will revise the Attachment II and send a copy of the revised pages to the County and the Department of Health, Bureau of Budget Management. If the County initiates the increase/decrease, the County shall notify the CHD. The CHD will then revise the Attachment II and send a copy of the revised pages to the Department of Health, Bureau of Budget Management.
 - e. The name and address of the official payee to who payments shall be made is:

County Health Department Trust Fund Okaloosa County 221 Hospital Dr NE Fort Walton Beach, FL 32548

- 5. <u>CHD DIRECTOR/ADMINISTRATOR</u>. Both parties agree the director/administrator of the CHD shall be a State employee or under contract with the State and will be under the day-to-day direction of the Deputy State Health Officer. The director/administrator shall be selected by the State with the concurrence of the County. The director/administrator of the CHD shall insure that non-categorical sources of funding are used to fulfill public health priorities in the community and the Long Range Program Plan. A report detailing the status of public health as measured by outcome measures and similar indicators will be sent by the CHD director/administrator to the parties no later than October 1 of each year (*This is the standard quality assurance "County Health Profile" report located on the Office of Planning, Evaluation & Data Analysis Intranet site)*.
- 6. <u>ADMINISTRATIVE POLICIES AND PROCEDURES</u>. The parties hereto agree that the following standards should apply in the operation of the CHD:
- a. The CHD and its personnel shall follow all State policies and procedures, except to the extent permitted for the use of county purchasing procedures as set forth in subparagraph b., below. All CHD employees shall be State or State-contract personnel subject to State personnel rules and procedures. Employees will report time in the Health Management System compatible format by program component as specified by the State.
- b. The CHD shall comply with all applicable provisions of federal and state laws and regulations relating to its operation with the exception that the use of county purchasing procedures shall be allowed when it will result in a better price or service and no statewide Department of Health purchasing contract has been implemented for those goods or services. In such cases, the CHD director/administrator must sign a justification therefore, and all county-purchasing procedures must be followed in their entirety, and such compliance shall be documented. Such justification and compliance documentation shall

be maintained by the CHD in accordance with the terms of this Agreement. State procedures must be followed for all leases on facilities not enumerated in Attachment IV.

- c. The CHD shall maintain books, records and documents in accordance with those promulgated by the Generally Accepted Accounting Principles (GAAP) and Governmental Accounting Standards Board (GASB), and the requirements of federal or state law. These records shall be maintained as required by the Department of Health Policies and Procedures for Records Management and shall be open for inspection at any time by the parties and the public, except for those records that are not otherwise subject to disclosure as provided by law which are subject to the confidentiality provisions of paragraph 6.i., below. Books, records and documents must be adequate to allow the CHD to comply with the following reporting requirements:
 - i. The revenue and expenditure requirements in the Florida Accounting System Information Resource (FLAIR).
 - ii. The client registration and services reporting requirements of the minimum data set as specified in the most current version of the Client Information System/Health Management Component Pamphlet;
 - iii. Financial procedures specified in the Department of Health's Accounting Procedures Manuals, Accounting memoranda, and Comptroller's memoranda;
 - iv. The CHD is responsible for assuring that all contracts with service providers include provisions that all subcontracted services be reported to the CHD in a manner consistent with the client registration and service reporting requirements of the minimum data set as specified in the Client Information System/Health Management Component Pamphlet.
- d. All funds for the CHD shall be deposited in the County Health Department Trust Fund maintained by the state treasurer. These funds shall be accounted for separately from funds deposited for other CHDs and shall be used only for public health purposes in Okaloosa County.
- e. That any surplus/deficit funds, including fees or accrued interest, remaining in the County Health Department Trust Fund account at the end of the contract year shall be credited/debited to the state or county, as appropriate, based on the funds contributed by each and the expenditures incurred by each. Expenditures will be charged to the program accounts by state and county based on the ratio of planned expenditures in the core contract and funding from all sources is credited to the program accounts by state and county. The equity share of any surplus/deficit funds accruing to the state and county is determined each month and at contract year-end. Surplus funds may be applied toward the funding requirements of each participating governmental entity in the following year. However, in each such case, all surplus funds, including fees and accrued interest, shall remain in the trust fund until accounted for in a manner which clearly illustrates the amount which has been credited to each participating governmental entity. The planned use of

surplus funds shall be reflected in Attachment II, Part I of this contract, with special capital projects explained in Attachment V.

- f. There shall be no transfer of funds between the three levels of services without a contract amendment unless the CHD director/administrator determines that an emergency exists wherein a time delay would endanger the public's health and the Deputy State Health Officer has approved the transfer. The Deputy State Health Officer shall forward written evidence of this approval to the CHD within 30 days after an emergency transfer.
- g. The CHD may execute subcontracts for services necessary to enable the CHD to carry out the programs specified in this Agreement. Any such subcontract shall include all aforementioned audit and record keeping requirements.
- h. At the request of either party, an audit may be conducted by an independent CPA on the financial records of the CHD and the results made available to the parties within 180 days after the close of the CHD fiscal year. This audit will follow requirements contained in OMB Circular A-133 and may be in conjunction with audits performed by county government. If audit exceptions are found, then the director/administrator of the CHD will prepare a corrective action plan and a copy of that plan and monthly status reports will be furnished to the contract managers for the parties.
- i. The CHD shall not use or disclose any information concerning a recipient of services except as allowed by federal or state law or policy.
- j. The CHD shall retain all client records, financial records, supporting documents, statistical records, and any other documents (including electronic storage media) pertinent to this Agreement for a period of five (5) years after termination of this Agreement. If an audit has been initiated and audit findings have not been resolved at the end of five (5) years, the records shall be retained until resolution of the audit findings.
- k. The CHD shall maintain confidentiality of all data, files, and records that are confidential under the law or are otherwise exempted from disclosure as a public record under Florida law. The CHD shall implement procedures to ensure the protection and confidentiality of all such records and shall comply with sections 384.29, 381.004, 392.65 and 456.057, Florida Statutes, and all other state and federal laws regarding confidentiality. All confidentiality procedures implemented by the CHD shall be consistent with the Department of Health Information Security Policies, Protocols, and Procedures, dated April 2005, as amended, the terms of which are incorporated herein by reference. The CHD shall further adhere to any amendments to the State's security requirements and shall comply with any applicable professional standards of practice with respect to client confidentiality.
- I. The CHD shall abide by all State policies and procedures, which by this reference are incorporated herein as standards to be followed by the CHD, except as otherwise permitted for some purchases using county procedures pursuant to paragraph 6.b. hereof.
- m. The CHD shall establish a system through which applicants for services and current clients may present grievances over denial, modification or termination of services. The

CHD will advise applicants of the right to appeal a denial or exclusion from services, of failure to take account of a client's choice of service, and of his/her right to a fair hearing to the final governing authority of the agency. Specific references to existing laws, rules or program manuals are included in Attachment I of this Agreement.

- n. The CHD shall comply with the provisions contained in the Civil Rights Certificate, hereby incorporated into this contract as Attachment III.
- o. The CHD shall submit quarterly reports to the county that shall include at least the following:
 - *i.* The DE385L1 Contract Management Variance Report and the DE580L1 Analysis of Fund Equities Report;
 - *ii.* A written explanation to the county of service variances reflected in the DE385L1 report if the variance exceeds or falls below 25 percent of the planned expenditure amount. However, if the amount of the service specific variance between actual and planned expenditures does not exceed three percent of the total planned expenditures for the level of service in which the type of service is included, a variance explanation is not required. A copy of the written explanation shall be sent to the Department of Health, Bureau of Budget Management.

- p. The dates for the submission of quarterly reports to the county shall be as follows unless the generation and distribution of reports is delayed due to circumstances beyond the CHD's control:
 - i. March 1, 2011 for the report period October 1, 2010 through December 31, 2010;
 - ii. June 1, 2011 for the report period October 1, 2010 through March 31, 2011;
 - iii. September 1, 2011 for the report period October 1, 2010 through June 30, 2011; and
 - iv. December 1, 2011 for the report period October 1, 2010 through September 30, 2011.

7. FACILITIES AND EQUIPMENT. The parties mutually agree that:

- a. CHD facilities shall be provided as specified in Attachment IV to this contract and the county shall own the facilities used by the CHD unless otherwise provided in Attachment IV.
- b. The county shall assure adequate fire and casualty insurance coverage for County-owned CHD offices and buildings and for all furnishings and equipment in CHD offices through either a self-insurance program or insurance purchased by the County.
- c. All vehicles will be transferred to the ownership of the County and registered as county vehicles. The county shall assure insurance coverage for these vehicles is available through either a self-insurance program or insurance purchased by the County. All vehicles will be used solely for CHD operations. Vehicles purchased through the County Health Department Trust Fund shall be sold at fair market value when they are no longer needed by the CHD and the proceeds returned to the County Health Department Trust Fund.

8. TERMINATION.

- a. <u>Termination at Will</u>. This Agreement may be terminated by either party without cause upon no less than one-hundred eighty (180) calendar days notice in writing to the other party unless a lesser time is mutually agreed upon in writing by both parties. Said notice shall be delivered by certified mail, return receipt requested, or in person to the other party's contract manager with proof of delivery.
- b. <u>Termination Because of Lack of Funds</u>. In the event funds to finance this Agreement become unavailable, either party may terminate this Agreement upon no less than twenty-four (24) hours notice. Said notice shall be delivered by certified mail, return receipt requested, or in person to the other party's contract manager with proof of delivery.
- c. <u>Termination for Breach</u>. This Agreement may be terminated by one party, upon no less than thirty (30) days notice, because of the other party's failure to perform an

obligation hereunder. Said notice shall be delivered by certified mail, return receipt requested, or in person to the other party's contract manager with proof of delivery. Waiver of breach of any provisions of this Agreement shall not be deemed to be a waiver of any other breach and shall not be construed to be a modification of the terms of this Agreement.

9. MISCELLANEOUS. The parties further agree:

- a. <u>Availability of Funds</u>. If this Agreement, any renewal hereof, or any term, performance or payment hereunder, extends beyond the fiscal year beginning July 1, 2011, it is agreed that the performance and payment under this Agreement are contingent upon an annual appropriation by the Legislature, in accordance with section 287.0582, Florida Statutes.
- b. <u>Contract Managers</u>. The name and address of the contract managers for the parties under this Agreement are as follows:

For the State:	For the County:
Laura T. Green Name	Gary Stanford Name
Business Manager Title	Finance Director Title
221 Hospital Dr NE	101 E James Lee Blvd
Fort Walton Beach, FL 32548 Address	Crestview, FL 32536 Address
(850) 833-9233 Telephone	(850) 689-5639 Telephone

If different contract managers are designated after execution of this Agreement, the name, address and telephone number of the new representative shall be furnished in writing to the other parties and attached to originals of this Agreement.

c. <u>Captions</u>. The captions and headings contained in this Agreement are for the convenience of the parties only and do not in any way modify, amplify, or give additional notice of the provisions hereof.

In WITNESS THEREOF, the parties hereto have caused this 24 page agreement to be executed by their undersigned officials as duly authorized effective the 1st day of October, 2010.

BOARD OF COUNTY COMMISSIONERS

STATE OF FLORIDA

FOR OKALOOSA COUNTY

DEPARTMENT OF HEALTH

SIGNED BY:	SIGNED BY: Marked Who for
NAME: Wayne Hartis	NAME: Ana M. Viamonte Ros, M.D., M.P.H.
TITLE: Chairman	TITLE: State Surgeon General
DATE: Sept 7, 2010	DATE: 9/27/10
ATTESTED TO:	
SIGNED BY: Day J. Starf	SIGNED BY: Kanan Chapus
NAME: Gary Stanford	NAME: <u>Karen Chapman, M.D., M.P.H.</u>
TITLE: Finance Director	TITLE: CHD Director
DATE: Supt. 10, 2010	DATE: 9/1/10

OKALOOSA COUNTY HEALTH DEPARTMENT

PROGRAM SPECIFIC REPORTING REQUIREMENTS AND PROGRAMS REQUIRING COMPLIANCE WITH THE PROVISIONS OF SPECIFIC MANUALS

Some health services must comply with specific program and reporting requirements in addition to the Personal Health Coding Pamphlet (DHP 50-20), Environmental Health Coding Pamphlet (DHP 50-21) and FLAIR requirements because of federal or state law, regulation or rule. If a county health department is funded to provide one of these services, it must comply with the special reporting requirements for that service. The services and the reporting requirements are listed below:

	<u>Service</u>	<u>Requirement</u>
1.	Sexually Transmitted Disease Program	Requirements as specified in FAC 64D-3, F.S. 381 and F.S. 384 and the CHD Guidebook.
2.	Dental Health	Monthly reporting on DH Form 1008*. Additional reporting requirements, under development, will be required. The additional reporting requirements will be communicated upon finalization.
3.	Special Supplemental Nutrition Program for Women, Infants and Children (including the WIC Breastfeeding Peer Counseling Program)	Service documentation and monthly financial reports as specified in DHM 150-24* and all federal, state and county requirements detailed in program manuals and published procedures.
4.	Healthy Start/ Improved Pregnancy Outcome	Requirements as specified in the 2007 Healthy Start Standards and Guidelines and as specified by the Healthy Start Coalitions in contract with each county health department.
5.	Family Planning	Periodic financial and programmatic reports as specified by the program office and in the CHD Guidebook, Internal Operating Policy FAMPLAN 14*
6.	Immunization	Periodic reports as specified by the department regarding the surveillance/investigation of reportable vaccine preventable diseases, vaccine usage accountability as documented in Florida SHOTS, the assessment of various immunization levels as documented in Florida SHOTS and forms reporting adverse events following immunization.
7.	Chronic Disease Program	Requirements as specified in the Healthy Communities, Healthy People Guidebook.
8.	Environmental Health	Requirements as specified in Environmental Health Programs Manual 150-4* and DHP 50-21*
9.	HIV/AIDS Program	Requirements as specified in F.S. 384.25 and 64D-3.016 and 3.017 F.A.C. and the CHD Guidebook. Case reporting should be on Adult HIV/AIDS Confidential Case Report CDC Form DH2139 and Pediatric HIV/AIDS Confidential Case Report CDC Form DH2140. Socio-

ATTACHMENT I (Continued)

demographic data on persons tested for HIV in CHD clinics should be reported on Lab Request DH Form 1628 or Post-Test Counseling DH Form 1628C. These reports are to be sent to the Headquarters HIV/AIDS office within 5 days of the initial post-test counseling appointment or within 90 days of the missed post-test counseling appointment.

10. School Health Services

Requirements as specified in the Florida School Health Administrative Guidelines (April 2007).

11. Tuberculosis

Tuberculosis Program Requirements as specified in FAC 64D-3, F.S. *Specific Authority 381.0011(13), 381.003(2), 381.0031(6), 384.33, 392.53(2), 392.66 FS Law Implemented 381.0011(4), 381.003(1), 381.0031(1), (2), (6), 383.06, 384.23, 384.25, 385.202, 392.53 FS.381 and CHD Guidebook.*

12. General Communicable Disease Control

Carry out surveillance for reportable communicable and other acute diseases, detect outbreaks, respond to individual cases of reportable diseases, investigate outbreaks, and carry out communication and quality assurance functions, as specified in the CHD Guide to Surveillance and Investigations.

*or the subsequent replacement if adopted during the contract period.

OKALOOSA COUNTY HEALTH DEPARTMENT

PART I. PLANNED USE OF COUNTY HEALTH DEPARTMENT TRUST FUND BALANCES

	Estimated State Share of CHD Trust Fund Balance as of 09/30/10	Estimated County Share of CHD Trust Fund Balance as of 09/30/10	Total	
1. CHD Trust Fund Ending Balance 09/30/10	482,926	724,692	1,207,618	
Drawdown for Contract Year October 1, 2010 to September 30, 2011	391,976	229,814	621,790	
 Special Capital Project use for Contract Year October 1, 2010 to September 30, 2011 	-	- .	-	
Balance Reserved for Contingency Fund October 1, 2010 to September 30, 2011	90,950	494,878	585,828	_

Special Capital Projects are new construction or renovation projects and new furniture or equipment associated with these projects, and mobile health vans.

Pursuant to 154.02, F.S., At a minimum, the trust fund shall consist of: an operating reserve, consisting of 8.5 percent of the annual operating budget, maintained to ensure adequate cash flow from nonstate revenue sources.

OKALOOSA COUNTY HEALTH DEPARTMENT Part II, Sources of Contributions to County Health Department

		State CHD Trust Fund	County CHD	Total CHD		
		(cash)	Trust Fund	Trust Fund (cash)	Other Contribution	Total
1. GENEI	RAL REVENUE - STATE					
015040	ALG/CESSPOOL IDENTIFICATION AND ELIMINATION	0	0	0	0	0
015040	ALG/CONTR TO CHDS-AIDS PATIENT CARE	100,000	0	100,000	0	100,000
015040	ALG/CONTR TO CHDS-AIDS PATIENT CARE NETWORK	0	0	0	0	0
015040	ALG/CONTR TO CHDS-AIDS PREV & SURV & FIELD STAFF	26,657	0	26,657	0	26,657
015040	ALG/CONTR TO CHDS-DENTAL PROGRAM .	17,907	0	17,907	0	17,907
015040	ALG/CONTR TO CHDS-MIGRANT LABOR CAMP SANITATION	0	0	0	0	0
015040	MINORITY OUTREACH-PENALVER CLINIC - MIAMI-DADE	0	0	0	0	0
015040	PRIMARY CARE SPECIAL DENTAL PROJECTS	6,924	0	6,924	0	6,924
015040	SPECIAL NEEDS SHELTER PROGRAM	. 0	0	0	0	0
015040	STATEWIDE DENTISTRY NETWORK - ESCAMBIA	0	0	0	0	0
015040	STD GENERAL REVENUE	0	0	0	0	0
015040	VARICELLA IMMUNIZATION REQUIREMENT	10,959	0	10,959	0	10,959
015040	HEALTHY START MED WAIVER - SOBRA	0	0	0	0	0
015040	HEALTHY START MED-WAIVER - CLIENT SERVICES	0	0	0	0	0
015040	JESSIE TRICE CANCER CTR/HEALTH CHOICE - MIAMI-DADE	0	0	0	0	0
015040	LA LIGA CONTRA EL CANCER	0	0	0	0	0
015040	MANATEE COUNTY RURAL HEALTH SERVICES	0	0	0	0	0
015040	METRO ORLANDO URBAN LEAGUE TEENAGE PREG PREV	0	0	0	0	0
015040	COUNTY SPECIFIC DENTAL PROJECTS - ESCAMBIA	0	0	0	0	0
015040	DENTAL SPECIAL INITIATIVES	3,295	0	3,295	0	3,295
015040	DUVAL TEEN PREGNANCY PREVENTION	0	0	0	0	0
015040	FL CLPPP SCREENING & CASE MANAGEMENT	0	0	0	0	0
015040	FL HEPATITIS & LIVER FAILURE PREVENTION/CONTROL	. 0	0	0	0	0
015040	HEALTHY BEACHES MONITORING	20,450	0	20,450	0	20,450
015040	ALG/IPO HEALTHY START/IPO	0	0	20,430	0	0
015040	ALG/PRIMARY CARE	0	0	0	0	0
015040	ALG/SCHOOL HEALTH/SUPPLEMENTAL	0	0	0	0	0
015040	CHILD HEALTH MEDICAL SERVICES	0	0	0	0	0
015040	COMMUNITY SMILES - MIAMI-DADE	0	0	0	0	0
015040	COMMUNITY TB PROGRAM	53,990	0	53,990	0	53,990
015040	ALG/CONTR. TO CHDS-IMMUNIZATION OUTREACH TEAMS	17,146	0	17,146	0	17,146
015040	ALG/CONTR. TO CHDS-INDOOR AIR ASSIST PROG	0	0	0	0	0
015040	ALG/CONTR. TO CHDS-MCH HEALTH - FIELD STAFF COST	0	0	0	0	0
015040	ALG/CONTR. TO CHDS-SOVEREIGN IMMUNITY	0	0	0	0	0
015040	ALG/CONTRIBUTION TO CHDS-PRIMARY CARE	0	0	0	0	0
015040	ALG/FAMILY PLANNING	65,025	0	65,025	0	65,025
015050	ALG/CONTR TO CHDS	1,700,166	0	1,700,166	0	1,700,166
	REVENUE TOTAL	2,022,519	0	2,022,519	0	2,022,519
2. NON G	ENERAL REVENUE - STATE			2,022,519		
015010	ALC/CONTENTO CUIDS BED ASBIG TOD ACCO TE	۸	0	•	^	0
015010	ALG/CONTR TO CHOS REBASING TOBACCO TF	0	0	0	0	0
015010	ALG/CONTR. TO CHDS-BIOMEDICAL WASTE/DEP ADM TF	0	0	0	0	U
015010	ALG/CONTR. TO CHDS-SAFE DRINKING WATER PRG/DEP ADM	•	0	0	0	U 177 240
015010	BASIC SCHOOL HEALTH - TOBACCO TF	177,240	0	177,240	0	177,240
015010	CHD PROGRAM SUPPORT	0	0	0	0	0
015010	ENVIRONMENTAL HEALTH PACE PROJECTS	0	0	0	0	0
015010 015010	FOOD AND WATERBORNE DISEASE PROGRAM ADM TF/DACS	115 571	0	0	0	0
	FULL SERVICE SCHOOLS - TOBACCO TF 4	115,571	0	115,571	0	115,571 Page 1 of 7
Version:	7					i aye i Ui /

OKALOOSA COUNTY HEALTH DEPARTMENT Part II. Sources of Contributions to County Health Department

		State CHD Trust Fund	County CHD	Total CHD Trust Fund	Other	
		(cash)	Trust Fund		Contribution	Total
2. NON G	ENERAL REVENUE - STATE		and the second and of the second seco	Secretary and the second of th	The second secon	SECTION AND SECTIO
015010	IMMUNIZATION SPECIAL PROJECT	9,813	0	9,813	0	9,813
015010	PUBLIC SWIMMING POOL PROGRAM	0	0	0	0	0
015010	SUPER ACT	3,800	0	3,800	0	3,800
015010	TOBACCO COMMUNITY INTERVENTION	140,000	0	140,000	0	140,000
015020	TRANSFER FROM ANOTHER STATE AGENCY	0	0	0	0	0
015020	TRANSFER FROM ANOTHER STATE AGENCY	0	0	0	0	0
015020	TRANSFER FROM ANOTHER STATE AGENCY	0	0	0	0	. 0
015060	ALG/CONTR TO CHDS - REBASING TOBACCO TF	43,617	0	43,617	0	43,617
NON GEN	ERAL REVENUE TOTAL	490,041	0	490,041	0	490,041
3. FEDER	RAL FUNDS - State					
007000	AFRICAN AMERICAN TESTING INITIATIVE (AATI)	0	0	0	0	0
007000	AIDS PREVENTION	0	0	0	0	0
007000	AIDS SURVEILLANCE	0	0	0	0	0
007000	BIOTERRORISM HOSPITAL PREPAREDNESS	23,450	0	23,450	0	23,450
007000	CHILDHOOD LEAD POISONING PREVENTION	0	0	0	0	0
007000	COASTAL BEACH MONITORING PROGRAM	17,926	0	17,926	0	17,926
007000	TUBERCULOSIS CONTROL - FEDERAL GRANT	0	0	0	0	0
007000	WIC ADMINISTRATION	1,162,845	0	1,162,845	0	1,162,845
007000	WIC BREASTFEEDING PEER COUNSELING	45,869	0	45,869	0	45,869
007000	STD FEDERAL GRANT - CSPS	0	0	0	0	0
007000	STD PROGRAM - PHYSICIAN TRAINING CENTER	0	0	0	0	0
007000	STD PROGRAM - PHYSICIANS TRAINING CENTER	0	0	0	0	0
007000	STD PROGRAM INFERTILITY PREVENTION PROJECT (IPP)	0	0	0	0	0
007000	SYPHILIS ELIMINATION	0	0	0	0	0
007000	TITLE X MALE PROJECT	0	0	0	0	0
007000	RYAN WHITE	0	0	0	0	0
007000	RYAN WHITE - EMERGING COMMUNITIES	0	0	0	0	0
007000	RYAN WHITE PART B SUPPLEMENTAL	0	0	0	0	0
007000	RYAN WHITE-AIDS DRUG ASSIST PROG-ADMIN	16,477	0	16,477	0	16,477
007000	RYAN WHITE-CONSORTIA	0	0	0	0	0
007000	STATE INDOOR RADON GRANT	0	0	0	0	0
007000	NATIONAL COMPREHENSIVE CANCER CONTROL PROGRAM	0	0	0	0	0
007000	ORAL HEALTH WORKFORCE ACTIVITIES	0	0	0	0	0
007000	ORAL HEALTH WORKFORCE ACTIVITIES 2010-2011	0	0	0	0	0
007000	PHP - CITIES READINESS INITIATIVE	0	0	0	0	0
007000	PUBLIC HEALTH PREPAREDNESS BASE	127,610	0	127,610	0	127,610
007000	RAPE PREVENTION & EDUCATION GRANT	0	0	0	0	0
007000	IMMUNIZATION FIELD STAFF EXPENSE	0	0	0	0	0
007000	IMMUNIZATION SUPPLEMENTAL	0	0	0	0	0
007000	IMMUNIZATION WIC-LINKAGES	0	0	0	0	0
007000	IMMUNIZATION-WIC LINKAGES	0	0	0	0	0
007000	MCH BGTF-GADSDEN SCHOOL CLINIC	0	0	0	0	0
007000	MCH BGTF-HEALTHY START IPO	0	0	0	0	0
007000	FGTF/FAMILY PLANNING-TITLE X	97,508	0	97,508	0	97,508
007000	FGTF/IMMUNIZATION ACTION PLAN	50,800	0	50,800	0	50,800
007000	HEALTH PROGRAM FOR REFUGEES	0	0	0	0	0
007000	HEALTHY PEOPLE HEALTHY COMMUNITIES	28,041	0	28,041	0	28,041
Version:	4			•		Page 2 of 7

OKALOOSA COUNTY HEALTH DEPARTMENT Part II. Sources of Contributions to County Health Department

3. FEDERAL FUNDS - State 7. FEDERAL FUNDS - STATE OR FEDERAL RULES - STATE 7. FEDERAL FUNDS - STATE OR FEDERAL RULES - STATE 7. FEDERAL FUNDS - STATE OR FEDERAL RULES - STATE 7. FEDERAL FUNDS - STATE OR FERRIT 7. FEDERAL FUNDS - STATE OR FEDERAL FUNDS FUNDS 7. FEDERAL FUNDS - STATE OR FEDERAL RULES - STATE 7. FEDERAL FUNDS - STATE OR FEDERAL FUNDS FUNDS 7. FEDERAL FUNDS - STATE OR FEDERAL FUNDS FUNDS 7. FEDERAL FUNDS - STATE OR FEDERAL RULES - STATE OR FEDERAL RULES - STATE OR FEDERAL RULES - S			State CHD	County	Total CHD		
			Trust Fund (cash)	CHD Trust Fund	Trust Fund	Other	Total
007000	3. FEDE	RAL FUNDS - State					
007000 COLORECTAL CANCER SCREENING 2009-10 0 0 0 0 0 0 0 0 0	007000	HIV HOUSING FOR PEOPLE LIVING WITH AIDS	0	0	0	0	0
	007000	HIV INCIDENCE SURVEILLANCE	0	0	0	0	0
DOTTION FAMILY PLANING TITLE X 0 0 0 0 0 0 0 0 0	007000	COLORECTAL CANCER SCREENING 2009-10	0	0	0	0	0
	007000	DIABETES PREVENTION & CONTROL PROGRAM	0	0	0	0	0
O07000 FOTF/BREAST & CERVICAL CANCER-ADMIN/CASE MAN 0 0 0 0 0 0 0 0 0	007000	FAMILY PLANNING - TITLE X	0	0	0	0	0
007000 GTEFFAMILY PLANNING TITLE X SPECIAL INITIATIVES 0 0 0 0 0 0 0 0 0	007000	FGTF/AIDS MORBIDITY	0	0	0	0	0
0 0 0 0 0 0 0 0 0 0	007000	FGTF/BREAST & CERVICAL CANCER-ADMIN/CASE MAN	0	0	0	0	0
015090 MEDIPASS WAIVER SOBRA 0 0 0 0 0 0 0 0 0 0 0 0 0 0 0 0 0 0	007000	FGTF/FAMILY PLANNING TITLE X SPECIAL INITIATIVES	0	0	0	0	0
O	015009	MEDIPASS WAIVER-HLTHY STRT CLIENT SERVICES	0	0	0	0	0
007055 ARRA Federal Grant - Schedule C	015009	MEDIPASS WAIVER-SOBRA	0	0	0	0	0
PEDERAL FUNDS TOTAL	015075	SCHOOL HEALTH/SUPPLEMENTAL	0	0	0	0	0
FEDERAL FUNDS TOTAL	007055	ARRA Federal Grant - Schedule C	0	0	0	0	0
4. FEES ASSESSED BY STATE OR FEDERAL RULES - STATE 001020 TANNING FACILITIES	015075	Inspections of Summer Feeding Program	0	0	0	0	0
001020	FEDERAI	L FUNDS TOTAL	1,570,526	0	1,570,526	0	1,570,526
001020 BODY PIERCING	4. FEES	ASSESSED BY STATE OR FEDERAL RULES - STATE					
001020 BODY PIERCING	001020	TANNING FACILITIES	5,444	0	5,444	0	5,444
001020 MOBILE HOME AND PARKS 13,255 0 13,255 001020 FOOD HYGENE PERMIT 26,915 0 26,915 001020 BIOHAZARD WASTE PERMIT 0 0 0 0 001020 LIMITED USE PUBLIC WATER SYSTEMS 1,305 0 1,305 0 1,305 001020 PUBLIC WATER CONSTR PERMIT 0 0 0 0 0 0 001020 PUBLIC WATER CONSTR PERMIT 0 <t< td=""><td>001020</td><td>BODY PIERCING</td><td>0</td><td>0</td><td></td><td>0</td><td>0</td></t<>	001020	BODY PIERCING	0	0		0	0
001020 FOOD HYGIENE PERMIT 26,915 0 26,915 0 26,915 001020 BIOHAZARD WASTE PERMIT 0 0 0 0 0 001020 PUBLIC WATER ANNUAL OPER PERMIT 0 0 0 0 0 001020 PUBLIC WATER CONSTR PERMIT 0 0 0 0 0 001020 NON-SDWA SYSTEM PERMIT 0 0 0 0 0 001020 SWIMMING POOLS 76,590 0 76,590 0 76,590 001020 SWIMMING POOLS 76,590 0 76,590 0 76,590 001020 SWIMMING POOLS 76,590 0 76,590 0 76,590 001022 OSTDS PERMIT FEE 163,031 0 163,031 0 163,031 001092 AEROBIC OPERATING PERMIT 0 0 0 0 0 001092 AEROBIC OPERATING PERMIT 0 0 0 0 0 00	001020	MIGRANT HOUSING PERMIT	0	0	0	0	0
001020 FOOD HYGIENE PERMIT 26,915 0 26,915 0 26,915 001020 BIOHAZARD WASTE PERMIT 0 0 0 0 001020 LIMITED USE PUBLIC WATER SYSTEMS 1,305 0 1,305 0 001020 PUBLIC WATER ANNUAL OPER PERMIT 0 0 0 0 0 001020 PUBLIC WATER CONSTR PERMIT 0 0 0 0 0 0 001020 NON-SDWA SYSTEM PERMIT 0 0 0 0 0 0 001020 SAFE DRINKING WATER 0	001020	MOBILE HOME AND PARKS	13,255	0	13.255	0	13,255
001020	001020	FOOD HYGIENE PERMIT	26,915	0	Ť	0	26,915
001020 PUBLIC WATER ANNUAL OPER PERMIT 0	001020	BIOHAZARD WASTE PERMIT	0	0		0	0
001020 PUBLIC WATER ANNUAL OPER PERMIT 0	001020	LIMITED USE PUBLIC WATER SYSTEMS	1,305	0	1.305	0	1,305
001020 NON-SDWA SYSTEM PERMIT 0 0 0 0 0 001020 SAFE DRINKING WATER 0 0 0 0 0 001020 SWIMMING POOLS 76,590 0 76,590 0 76,590 001092 OSTDS PERMIT FEE 163,031 0 163,031 0 163,031 001092 AEROBIC OPERATING PERMIT 0 0 0 0 0 001092 AEROBIC OPERATING PERMIT 0 0 0 0 0 001092 AEROBIC OPERATING PERMIT 0 0 0 0 0 001092 SEPTIC TANK SITE EVALUATION 0 0 0 0 0 001092 SEPTIC TANK SITE EVALUATION 0 0 0 0 0 001092 NON SDWA LAB SAMPLE 0 0 0 0 0 001092 OSDS REPAIR PERMIT 0 0 0 0 0 001092 CNINORMENTAL HEA	001020	PUBLIC WATER ANNUAL OPER PERMIT	0	0		0	0
001020 SAFE DRINKING WATER 0 0 0 0 0 001020 SWIMMING POOLS 76,590 0 76,590 0 76,590 001092 OSTDS PERMIT FEE 163,031 0 163,031 0 163,031 001092 I & M ZONED OPERATING PERMIT 0 0 0 0 0 001092 AEROBIC OPERATING PERMIT 0 0 0 0 0 001092 AEROBIC OPERATING PERMIT 0 0 0 0 0 001092 SEPTIC TANK SITE EVALUATION 0 0 0 0 0 0 001092 NON SDWA LAB SAMPLE 0	001020	PUBLIC WATER CONSTR PERMIT	0	0	0	0	0
001020 SAIL DANNING WATER 0 0 76,590 001020 SWIMMING POOLS 76,590 0 76,590 001092 OSTDS PERMIT FEE 163,031 0 163,031 001092 I & M ZONED OPERATING PERMIT 0 0 0 0 001092 AEROBIC OPERATING PERMIT 0 0 0 0 0 001092 SEPTIC TANK SITE EVALUATION 0 0 0 0 0 0 001092 NON SDWA LAB SAMPLE 0 0 0 0 0 0 0 001092 OND SDWA LAB SAMPLE 0	001020	NON-SDWA SYSTEM PERMIT	0	0	0	0	0
001092 OSTDS PERMIT FEE 163,031 0 163,031 0 163,031 0 163,031 0 163,031 0 163,031 0 163,031 0 163,031 0 163,031 0	001020	SAFE DRINKING WATER	0	0	0	0	0
001092 OSTDS PERMIT FEE 163,031 0 163,031 0 163,031 001092 I & M ZONED OPERATING PERMIT 0 0 0 0 0 001092 AEROBIC OPERATING PERMIT 0 0 0 0 0 001092 SEPTIC TANK SITE EVALUATION 0 0 0 0 0 001092 NON SDWA LAB SAMPLE 0 0 0 0 0 001092 OND SDWA LAB SAMPLE 0 0 0 0 0 001092 OND SDWA LAB SAMPLE 0 0 0 0 0 001092 OND SDWA LAB SAMPLE 0 0 0 0 0 001092 OND SDWA LAB SAMPLE 0 0 0 0 0 001092 OND SDWA LAB SAMPLE 0 0 0 0 0 001170 LAB FEE CHEMICAL ANALYSIS 0 0 0 0 0 001170 WATER ANALYSIS-POTABLE	001020	SWIMMING POOLS	76,590	0	76,590	0	76,590
001092 I & M ZONED OPERATING PERMIT 0 0 0 0 0 001092 AEROBIC OPERATING PERMIT 0 0 0 0 0 001092 SEPTIC TANK SITE EVALUATION 0 0 0 0 0 001092 NON SDWA LAB SAMPLE 0 0 0 0 0 001092 OSDS VARIANCE FEE 0 0 0 0 0 001092 ENVIRONMENTAL HEALTH FEES 0 0 0 0 0 001092 OSDS REPAIR PERMIT 0 0 0 0 0 001170 LAB FEE CHEMICAL ANALYSIS 0 0 0 0 0 001170 WATER ANALYSIS-POTABLE 0 0 0 0 0 001170 NONPOTABLE WATER ANALYSIS 0 0 0 0 0 010304 MQA INSPECTION FEE 0 0 0 0 0 0 001206 CENTRAL OFFICE S	001092	OSTDS PERMIT FEE	163,031	0		0	163,031
001092 SEPTIC TANK SITE EVALUATION 0 0 0 0 001092 NON SDWA LAB SAMPLE 0 0 0 0 0 001092 OSDS VARIANCE FEE 0 0 0 0 0 001092 ENVIRONMENTAL HEALTH FEES 0 0 0 0 0 001092 OSDS REPAIR PERMIT 0 0 0 0 0 001170 LAB FEE CHEMICAL ANALYSIS 0 0 0 0 0 001170 WATER ANALYSIS-POTABLE 0 0 0 0 0 001170 NONPOTABLE WATER ANALYSIS 0 0 0 0 0 010304 MQA INSPECTION FEE 0 0 0 0 0 001206 CENTRAL OFFICE SURCHARGE 30,922 0 30,922 0 30,922 FEES ASSESSED BY STATE OR FEDERAL RULES TOTAL 317,462 0 317,462 0 317,462 5. OTHER CASH CONTRIBUTIONS	001092	I & M ZONED OPERATING PERMIT	0	0		0	0
001092 NON SDWA LAB SAMPLE 0 0 0 0 0 001092 OSDS VARIANCE FEE 0 0 0 0 0 001092 ENVIRONMENTAL HEALTH FEES 0 0 0 0 0 001092 OSDS REPAIR PERMIT 0 0 0 0 0 001170 LAB FEE CHEMICAL ANALYSIS 0 0 0 0 0 001170 WATER ANALYSIS-POTABLE 0 0 0 0 0 001170 NONPOTABLE WATER ANALYSIS 0 0 0 0 0 001170 NONPOTABLE WATER ANALYSIS 0 0 0 0 0 001170 NONPOTABLE WATER ANALYSIS 0 0 0 0 0 001206 CENTRAL OFFICE SURCHARGE 30,922 0 30,922 0 30,922 FEES ASSESSED BY STATE OR FEDERAL RULES TOTAL 317,462 0 317,462 0 317,462 5. O	001092	AEROBIC OPERATING PERMIT	0	0	0	0	0
001092 OSDS VARIANCE FEE 0 0 0 0 0 001092 ENVIRONMENTAL HEALTH FEES 0 0 0 0 0 001092 OSDS REPAIR PERMIT 0 0 0 0 0 001170 LAB FEE CHEMICAL ANALYSIS 0 0 0 0 0 001170 WATER ANALYSIS-POTABLE 0 0 0 0 0 001170 NONPOTABLE WATER ANALYSIS 0 0 0 0 0 001170 NONPOTABLE WATER ANALYSIS 0 0 0 0 0 001170 NONPOTABLE WATER ANALYSIS 0 0 0 0 0 001204 MQA INSPECTION FEE 0 0 0 0 0 0 001206 CENTRAL OFFICE SURCHARGE 30,922 0 30,922 0 317,462 0 317,462 0 317,462 0 317,462 0 317,462 0 317,462 0 </td <td>001092</td> <td>SEPTIC TANK SITE EVALUATION</td> <td>0</td> <td>0</td> <td>0</td> <td>0</td> <td>0</td>	001092	SEPTIC TANK SITE EVALUATION	0	0	0	0	0
001092 ENVIRONMENTAL HEALTH FEES 0 0 0 0 0 001092 OSDS REPAIR PERMIT 0 0 0 0 0 001170 LAB FEE CHEMICAL ANALYSIS 0 0 0 0 0 001170 WATER ANALYSIS-POTABLE 0 0 0 0 0 001170 NONPOTABLE WATER ANALYSIS 0 0 0 0 0 001170 NONPOTABLE WATER ANALYSIS 0 0 0 0 0 0011304 MQA INSPECTION FEE 0 0 0 0 0 001206 CENTRAL OFFICE SURCHARGE 30,922 0 30,922 0 30,922 FEES ASSESSED BY STATE OR FEDERAL RULES TOTAL 317,462 0 317,462 0 317,462 5. OTHER CASH CONTRIBUTIONS - STATE 010304 STATIONARY POLLUTANT STORAGE TANKS 0 0 0 0 0 391,976 070001 DRAW DOWN FROM PUBLIC HEALTH UNIT	001092	NON SDWA LAB SAMPLE	0	0	0	0	0
001092 OSDS REPAIR PERMIT 0 30,922 0 317,462 0 317,462 5 5 OTHER CASH CONTRIBUTIONS - STATE 0 0 0 0	001092	OSDS VARIANCE FEE	0	0	0	0	0
001170 LAB FEE CHEMICAL ANALYSIS 0 30,922 0 317,462 0 317,462 0 317,462 0 317,462 5 5 OTHER CASH CONTRIBUTIONS - STATE 0 0 0 0 0 0 0 0	001092	ENVIRONMENTAL HEALTH FEES	0	0	0	0	0
001170 WATER ANALYSIS-POTABLE 0 30,922 0 30,922 0 317,462 0 317,462 0 317,462 0 317,462 0 5. OTHER CASH CONTRIBUTIONS - STATE 0 0 0 0 0 0 0 0 0 0 0 0 0 0 0 0 0 0	001092	OSDS REPAIR PERMIT	0	0	0	0	0
001170 WATER ANALTSIS-FOTABLE 0 30,922 0 30,922 0 30,922 0 30,922 0 317,462 0 317,462 0 317,462 0 317,462 0 317,462 0 317,462 0 317,462 0 317,462 0 317,462 0 317,462 0 391,976 0 391,976 0 391,976 0 391,976	001170	LAB FEE CHEMICAL ANALYSIS	0	0	0	0	0
010304 MQA INSPECTION FEE 0 30,922 0 30,922 0 30,922 0 317,462 0 317,462 0 317,462 0 317,462 0 317,462 0 317,462 0 317,462 0	001170	WATER ANALYSIS-POTABLE	0	0	. 0	0	0
010304 INIQA INSPECTION TEE 0 0 0 0 0 30,922 0 30,922 0 30,922 0 30,922 0 30,922 0 317,462 0 317,462 0 317,462 0 317,462 0 317,462 0 317,462 0 391,976 0 391,976 0 391,976 0 391,976 0 391,976 0 391,976 0 391,976 0	001170	NONPOTABLE WATER ANALYSIS	0	0	0	0	0
FEES ASSESSED BY STATE OR FEDERAL RULES TOTAL 317,462 0 317,462 0 317,462 5. OTHER CASH CONTRIBUTIONS - STATE 010304 STATIONARY POLLUTANT STORAGE TANKS 0 0 0 0 0 0 0 0 0 0 0 0 0 0 391,976 0 391,97	010304	MQA INSPECTION FEE	0	0	0	0 .	0
5. OTHER CASH CONTRIBUTIONS - STATE 010304 STATIONARY POLLUTANT STORAGE TANKS 0 0 0 0 0 0 0 0 0 0 0 0 0 0 0 0 0 391,976 0 391,976 0 391,976 0 391,976 0 391,976 0 391,976 0 391,976 0 0 391,976 0	001206	CENTRAL OFFICE SURCHARGE	30,922	0	30,922	0	30,922
010304 STATIONARY POLLUTANT STORAGE TANKS 0 0 0 0 0 0 090001 DRAW DOWN FROM PUBLIC HEALTH UNIT 391,976 0 391,976 0 391,976 OTHER CASH CONTRIBUTIONS TOTAL 391,976 0 391,976 0 391,976	FEES ASS	SESSED BY STATE OR FEDERAL RULES TOTAL	317,462	0	317,462	0	317,462
090001 DRAW DOWN FROM PUBLIC HEALTH UNIT 391,976 0 391,976 0 391,976 OTHER CASH CONTRIBUTIONS TOTAL 391,976 0 391,976 0 391,976	5. OTHE	R CASH CONTRIBUTIONS - STATE					
OTHER CASH CONTRIBUTIONS TOTAL 391,976 0 391,976 0 391,976	010304	STATIONARY POLLUTANT STORAGE TANKS	0	0	0	0	0
57,70	090001	DRAW DOWN FROM PUBLIC HEALTH UNIT	391,976	0	391,976	0	391,976
Version: 4 Page 3 of 7	OTHER C	CASH CONTRIBUTIONS TOTAL	391,976	0	391,976	0	391,976
	Version:	4					Page 3 of 7

ATTACHMENT IL

OKALOOSA COUNTY HEALTH DEPARTMENT Part II. Sources of Contributions to County Health Department

		State CHD Trust Fund	County CHD	Total CHD Trust Fund	Other	
		(cash)	Trust Fund	(cash)	Contribution	/Total
6. MEDIC	AID - STATE/COUNTY					
001056	MEDICAID PHARMACY	0	0	0	0	0
001076	MEDICAID TB	0	0	0	0	0
001078	MEDICAID ADMINISTRATION OF VACCINE	17,000	17,000	34,000	0	34,000
001079	MEDICAID CASE MANAGEMENT	0	0	0	0	0
001081	MEDICAID CHILD HEALTH CHECK UP	0	0	0	0	0
001082	MEDICAID DENTAL	308,055	492,920	800,975	0	800,975
001083	MEDICAID FAMILY PLANNING	49,284	443,556	492,840	0	492,840
001087	MEDICAID STD	20,620	32,993	53,613	0	53,613
001089	MEDICAID AIDS	5,123	8,197	13,320	0	13,320
001147	Medicaid HMO Capitation	0	0	0	0	0
001191	MEDICAID MATERNITY	0	0	0	0	0
001192	MEDICAID COMPREHENSIVE CHILD	2,356	3,771	6,127	0	6,127
001193	MEDICAID COMPREHENSIVE ADULT	3,842	6,148	9,990	0	9,990
001194	MEDICAID LABORATORY	0	0	0	0	0
001208	MEDIPASS \$3.00 ADM. FEE	0	0	0	0	0
001059	Medicaid Low Income Pool	298,065	476,935	775,000	0	775,000
001051	Emergency Medicaid	0	0	0	0	0
001058	Medicaid - Behavioral Health	0	0	0	0	0
001071	Medicaid - Orthopedic	0	0	0	0	0
001072	Medicaid - Dermatology	0	0	0	0	0
001075	Medicaid - School Health Certified Match	. 0	0	0	0	0
001069	Medicaid - Refugee Health	0	0	0	0	0
001055	Medicaid - Hospital	0	0	. 0	0	0
001148	Medicaid HMO Non-Capitation	0	0	0	0	0
001074	Medicaid - Newborn Screening	0	0	0	0	0
MEDICAL	D TOTAL	704,345	1,481,520	2,185,865	0	2,185,865
7. ALLOC	ABLE REVENUE - STATE					
018000	REFUNDS	0	0	0	0	0
037000	PRIOR YEAR WARRANT	0	0	0	0	0
038000	12 MONTH OLD WARRANT	. 0	0	0	0	0
	BLE REVENUE TOTAL	0	0	0	0	0
	STATE CONTRIBUTIONS NOT IN CHD TRU	ST FUND - STATE		v		
			•			115 716
	PHARMACY SERVICES	0	0	0	115,716	115,716
	LABORATORY SERVICES	0	0	0	92,794	92,794
	TB SERVICES	. 0	0	0	0	0
	IMMUNIZATION SERVICES	0	0	0	555,097	555,097
	STD SERVICES	0	0	0	0	0
	CONSTRUCTION/RENOVATION	0	0	0	0	0
	WIC FOOD	0	0	0	3,828,061	3,828,061
	ADAP	0	0	0	549,317	549,317
	DENTAL SERVICES	0	0	0	0	0
	OTHER (SPECIFY)	0	. 0	0	0	0
	OTHER (SPECIFY)	0	0	0	0	0
OTHER ST	TATE CONTRIBUTIONS TOTAL	0	0	0	5,140,985	5,140,985

OKALOOSA COUNTY HEALTH DEPARTMENT Part II. Sources of Contributions to County Health Department

	THE PARTY OF THE P	State CHD		Total CHD		
		Trust Fund (cash)	CHD Trust Fund	Trust Fund (cash) (Other	Total
9. DIREC	T LOCAL CONTRIBUTIONS - COUNTY	A CONTRACT DE				
008030	Contribution from Health Care Tax	0	0	0	0	0
008034	BCC CONTRIBUTION FROM GENERAL FUND	0	189,444	189,444	0	189,444
DIRECT	COUNTY CONTRIBUTION TOTAL	0	189,444	189,444	0	189,444
10. FEES	AUTHORIZED BY COUNTY ORDINANCE OR RESOLUT	ION - COUNTY				
001060	CHD SUPPORT POSITION	0	0	0	0	0
001077	RABIES VACCINE	0	0	0	0	0
001077	CHILD CAR SEAT PROG	0	0	0	0	0
001077	PERSONAL HEALTH FEES	0	127,978	127,978	0	127,978
001077	AIDS CO-PAYS	0	0	0	0	0
001094	ADULT ENTER. PERMIT FEES	0	0	0	0	0
001094	LOCAL ORDINANCE FEES	0	140,478	140,478	0	140,478
001114	NEW BIRTH CERTIFICATES	0	47,890	47,890	0	47,890
001115	Vital Statistics - Death Certificate	0	135,590	135,590	0	135,590
001117	VITAL STATS-ADM. FEE 50 CENTS	0	4,259	4,259	0	4,259
001073	Co-Pay for the AIDS Care Program	0	0	0	0	0
001025	Client Revenue from GRC	0	0	0	0	0
001040	Cell Phone Administrative Fee	0	0	0	0	0
FEES AUT	THORIZED BY COUNTY TOTAL	0	456,195	456,195	0	456,195
11. OTHE	R CASH AND LOCAL CONTRIBUTIONS - COUNTY					
001009	RETURNED CHECK ITEM	0	0	0	0	0
001029	THIRD PARTY REIMBURSEMENT	0	40,464	40,464	0	40,464
001029	HEALTH MAINTENANCE ORGAN. (HMO)	0	0	0	0	0
001054	MEDICARE PART D	0	0	0	0	0
001077	RYAN WHITE TITLE II	0	0	0	0	0
001090	MEDICARE PART B	0	7,183	7,183	0	7,183
001190	Health Maintenance Organization	0	0	0	0	0
005040	INTEREST EARNED	0	0	0	0	0
005041	INTEREST EARNED-STATE INVESTMENT ACCOUNT	0	25,000	25,000	0	25,000
007010	U.S. GRANTS DIRECT - RYAN WHITE PART C	0	292,500	292,500	0	292,500
008010	Contribution from City Government	0	0	0	0	0
008020	Contribution from Health Care Tax not thru BCC	0	0	0	0	0
008050	School Board Contribution	0	0	0	0	0
008060	Special Project Contribution	0	0	0	0	0
010300	SALE OF GOODS AND SERVICES TO STATE AGENCIES	0	0	0	0	0
010301	EXP WITNESS FEE CONSULTNT CHARGES	0	0	0	0	0
010405	SALE OF PHARMACEUTICALS	0	. 0	0	0	0
010409	SALE OF GOODS OUTSIDE STATE GOVERNMENT	0	0	0	0	0
011001	HEALTHY START COALITION CONTRIBUTIONS	0	479,584	479,584	0	479,584
011007	CASH DONATIONS PRIVATE	0	0	0	0	0
012020	FINES AND FORFEITURES	0	0	Ó	0	0
012021	RETURN CHECK CHARGE	0	0	0	0	0
028020	INSURANCE RECOVERIES-OTHER	0	0	0	0	0
090002	DRAW DOWN FROM PUBLIC HEALTH UNIT	U	229,814	229,814	0	229,814
011000 011000	GRANT DIRECT. NACCHO MEDICAL DESERVE CORPS	0	3,766 5,000	3,766	0	3,766 5,000
011000	GRANT DIRECT - NACCHO MEDICAL RESERVE CORPS	V	5,000	5,000	0	2,000

OKALOOSA COUNTY HEALTH DEPARTMENT Part II. Sources of Contributions to County Health Department

October 1, 2010 to September 30, 2011

State CHD County Total CHD

		rust Fund	County CHD	Total CHD Trust Fund	Other	
		(cash)	Trust Fund		Contribution	Total
11. OTHE	R CASH AND LOCAL CONTRIBUTIONS - COUNTY			A ALERA CHILDRAN MARCHINE		
011000	GRANT DIRECT-COUNTY HEALTH DEPARTMENT DIRECT SERVIC	CES 0	0	0	0	0
011000	DIRECT-ARROW	0	0	0	0	0
011000	GRANT-DIRECT	0	0	0	0	0
011000	GRANT-DIRECT	0	0	0	0	0
011000	GRANT DIRECT-QUANTUM DENTAL	0	0	0	0	0
011000	GRANT DIRECT-HEALTH CARE DISTRICT PAHOKEE	0	0	0	0	0
011000	GRANT-DIRECT	0	0	0	0	0
011000	GRANT-DIRECT	0	0	0	0	0
011000	GRANT-DIRECT	0	0	0	0	0
011000	GRANT-DIRECT	0	0	0	0	0
011000	GRANT-DIRECT	0	0	0	0	0
011000	GRANT DIRECT-ARROW	0	0	0	0	0
010402	Recycled Material Sales	0	0	0	0	0
010303	FDLE Fingerprinting	0	0	0	0	0
007050	ARRA Federal Grant	0	0	0	0	0
001010	Recovery of Bad Checks	0	0	0	0	0
008065	FCO Contribution	0	0	0	0	0
011006	Restricted Cash Donation	0	0	0	0	0
028000	Insurance Recoveries	0	0	0	0	0
001033	CMS Management Fee - PMPMPC	0	0	0	0	0
010400	Sale of Goods Outside State Government	0	0	0	0	0
010500	Refugee Health	0	0	0	0	0
005045	Interest Earned-Third Party Provider	0	0	0	0	0
005043	Interest Earned-Contract/Grant	0	0	0	0	0
010306	DOH/DOC Interagency Agreement	0	0	0	0	0
008040	BCC GRANT/CONTRACT - EMS MEDICAL DIRECTOR	0	12,000	12,000	0	12,000
011002	ARRA Federal Grant - Sub-Recipient	0	0	0	0	0
OTHER C	ASH AND LOCAL CONTRIBUTIONS TOTAL	0	1,095,311	1,095,311	0	1,095,311
12. ALLO	CABLE REVENUE - COUNTY					
018000	REFUNDS	0	0	0	0	0
037000	PRIOR YEAR WARRANT	0	0	0	0	. 0
038000	12 MONTH OLD WARRANT	0	0	0	0	0
COUNTY	ALLOCABLE REVENUE TOTAL	0	0	0	0	0
13. BUILI	DINGS - COUNTY					
	ANNUAL RENTAL EQUIVALENT VALUE	0	0	0	440,412	440,412
	GROUNDS MAINTENANCE	. 0	0	0	0	0
	OTHER - OLD HOSPITAL RENOVATION	0	0	0	568,333	568,333
	INSURANCE	0	0	0	0	0
	UTILITIES	0	0	0	0	0
	OTHER - JANITORIAL SERVICES	0	0	0	51,180	51,180
	BUILDING MAINTENANCE	0	0	0	0	0
BUILDING	GS TOTAL	0	0	0	1,059,925	1,059,925
	R COUNTY CONTRIBUTIONS NOT IN CHD TRUST FUND -	COUNTY		ū		
	EQUIPMENT/VEHICLE PURCHASES	0	0	. 0	0	0
Version:	4	-	J	. 0	V	Page 6 of 7
						O

OKALOOSA COUNTY HEALTH DEPARTMENT Part II. Sources of Contributions to County Health Department

	State CHD Trust Fund (cash)	County CHD Trust Fund	Total CHD Trust Fund (cash)	Other Contribution	Total
14. OTHER COUNTY CONTRIBUTIONS NOT IN CHD TRUST FU	ND - COUNTY				
VEHICLE INSURANCE	0	0	0	0	0
VEHICLE MAINTENANCE	0	0	0	0	0
OTHER COUNTY CONTRIBUTION (SPECIFY)	0	0	0	0	0
OTHER COUNTY CONTRIBUTION (SPECIFY)	0	0	0	0	0
OTHER COUNTY CONTRIBUTIONS TOTAL	0	0	0	0	0
GRAND TOTAL CHD PROGRAM	5,496,869	3,222,470	8,719,339	6,200,910	14,920,249

ATTACHMENT II. OKALOOSA COUNTY HEALTH DEPARTMENT

Part III. Planned Staffing, Clients, Services, And Expenditures By Program Service Area Within Each Level Of Service
October 1, 2010 to September 30, 2011

	TOTAL STREET			renaren bezer ita	arterly Expe					
	FTE's (0.00)	Clients Units	Services	lst .	2nd(Whole doll	3rd ars only)	4th	State	County	Grand Total
	at a second								in (I pare la ≇e)	
A. COMMUNICABLE DISEASE CONTROL	.:									
IMMUNIZATION (101)	6.03	4,200	22,000	114,182	98,842	116,093	106,516	307,339	128,294	435,633
STD (102)	7.76	1,400	9,000	137,583	118,404	138,515	120,893	422,675	92,720	515,395
A.I.D.S. (103)	5.21	400	4,000	138,856	120,119	141,011	128,609	215,411	313,184	528,595
TB CONTROL SERVICES (104)	2.18	25	525	25,719	22,177	25,977	23,054	96,927	0	96,927
COMM. DISEASE SURV. (106)	3.00	0	50	40,954	35,205	41,152	35,555	41,885	110,981	152,866
HEPATITIS PREVENTION (109)	0.25	25	75	2,546	2,186	2,554	2,182	9,468	0	9,468
PUBLIC HEALTH PREP AND RESP (116)	7.46	0	400	123,217	106,301	124,565	111,061	460,144	5,000	465,144
VITAL STATISTICS (180)	2.75	8,106	21,535	44,212	38,033	44,481	38,685	0	165,411	165,411
COMMUNICABLE DISEASE SUBTOTAL	34.64	14,156	57,585	627,269	541,267	634,348	566,555	1,553,849	815,590	2,369,439
B. PRIMARY CARE:										
CHRONIC DISEASE SERVICES (210)	0.29	0	50	10,165	8,896	10,524	10,512	40,097	0	40,097
TOBACCO PREVENTION (212)	2.51	0	200	51,357	44,256	51,819	45,752	193,184	0	193,184
W.I.C. (221)	22.78	9,500	67,000	355,010	306,139	358,649	318,683	1,338,481	0	1,338,481
FAMILY PLANNING (223)	13.22	4,000	25,000	234,381	201,707	235,969	205,945	287,546	590,456	878,002
IMPROVED PREGNANCY OUTCOME (225)	0.00	0	0	0	0	0	0	0	0	0
HEALTHY START PRENATAL (227)	7.13	3,500	20,500	116,491	100,327	117,429	103,170	77,980	359,437	437,417
COMPREHENSIVE CHILD HEALTH (229)	0.35	250	600	8,742	7,520	8,791	7,625	21,307	11,371	32,678
HEALTHY START INFANT (231)	2.79	3,000	15,000	39,754	34,132	39,865	34,071	27,675	120,147	147,822
SCHOOL HEALTH (234)	3.36	0	243,000	61,776	53,188	62,241	54,537	231,742	0	231,742
COMPREHENSIVE ADULT HEALTH (237)	13.72	2,000	15,000	290,158	250,195	293,078	260,156	517,582	576,005	1,093,587
DENTAL HEALTH (240)	10.04	2,284	19,414	256,208	222,132	261,162	242,638	489,220	492,920	982,140
PRIMARY CARE SUBTOTAL	76.19	24,534	405,764	1,424,042	1,228,492	1,439,527	1,283,089	3,224,814	2,150,336	5,375,150
C. ENVIRONMENTAL HEALTH:										
Water and Onsite Sewage Programs										
COASTAL BEACH MONITORING (347)	0.81	784	784	18,424	16,013	18,857	17,866	71,160	0	71,160
LIMITED USE PUBLIC WATER SYSTEMS (357)	0.07	16	32	1,275	1,095	1,279	1,093	3,608	1,134	4,742
PUBLIC WATER SYSTEM (358)	0.00	0	0	0	0	0	0	0	0	0
PRIVATE WATER SYSTEM (359)	0.00	0	0	53	46	54	46	199	0	199
INDIVIDUAL SEWAGE DISP. (361)	3.76	715	2,000	93,677	81,362	95,771	90,244	293,681	67,373	361,054
Group Total	4.64	1,515	2,816	113,429	98,516	115,961	109,249	368,648	68,507	437,155
Facility Programs										
FOOD HYGIENE (348)	1.67	175	695	32,340	27,766	32,431	27,716	87,195	33,058	120,253
BODY ART (349)	0.00	0	0	0	0	0	0	0	0	0
GROUP CARE FACILITY (351)	0.83	191	382	15,501	13,308	15,544	13,285	39,891	17,747	57,638
MIGRANT LABOR CAMP (352)	0.00	0	0	0	0	0	0	0	0	0
HOUSING, PUBLIC BLDG SAFETY, SANITATION	(35 B)00	0	0	0	0	0	0	0	0	0
MOBILE HOME AND PARKS SERVICES (354)	0.38	116	232	6,043	5,189	6,060	5,179	16,725	5,746	22,471
SWIMMING POOLS/BATHING (360)	3.26	481	2,020	56,366	48,395	56,525	48,309	109,304	100,291	209,595
BIOMEDICAL WASTE SERVICES (364)	0.00	0	0	0	0	0	. 0		0	0
TANNING FACILITY SERVICES (369)	0.09	24	48	1,494	1,283	1,499	1,280	-	3,087	5,556
Group Total	6.23	987	3,377	111,744	95,941	112,059	95,769	255,584	159,929	415,513

Version:

ATTACHMENT II. OKALOOSA COUNTY HEALTH DEPARTMENT

Part III. Planned Staffing, Clients, Services, And Expenditures By Program Service Area Within Each Level Of Service

All the thing is a second of the comment		31 Project		Ţ, Qı	uarterly Expe	nditure Plai	Department of		27,53,774.0	
	FTE's	Clients		1st	2nd	3rd	4th			Grand
	(0.00)	Units	Services		(Whole dolla	ars only)		State	County	Total
C. ENVIRONMENTAL HEALTH:										
Groundwater Contamination										
STORAGE TANK COMPLIANCE (355)	0.00	0	0	0	0	0	0	0	0	0
SUPER ACT SERVICE (356)	0.09	20	40	1,696	1,456	1,701	1,454	5,795	512	6,307
Group Total	0.09	20	40	1,696	1,456	1,701	1,454	5,795	512	6,307
Community Hygiene										
OCCUPATIONAL HEALTH (344)	0.00	0	0	0	0	0	0	0	0	0
CONSUMER PRODUCT SAFETY (345)	0.03	0	0	3,049	2,700	3,217	3,483	12,449	0	12,449
INJURY PREVENTION (346)	0.00	0	0	0	. 0	0	0	0	0	0
LEAD MONITORING SERVICES (350)	0.00	0	0	0	0	0	0	0	0	0
PUBLIC SEWAGE (362)	0.00	0	0	0	0	0	0	0	0	0
SOLID WASTE DISPOSAL (363)	0.00	0	0	0	0	0	0	0	0	0
SANITARY NUISANCE (365)	0.11	25	50	2,998	2,576	3,006	2,570	8,156	2,994	11,150
RABIES SURVEILLANCE/CONTROL SERVICE	S (36d)46	850	1,300	24,789	21,283	24,858	21,246	67,574	24,602	92,176
ARBOVIRUS SURVEILLANCE (367)	0.00	0	0	0	0	0	0	0	0	0
RODENT/ARTHROPOD CONTROL (368)	0.00	0	0	0	0	0	0	0	0	0
WATER POLLUTION (370)	0.06	0	0	0	0	0	0	0	0	0
AIR POLLUTION (371)	0.00	0	0	0	0	0	0	0	0	0
RADIOLOGICAL HEALTH (372)	0.00	0	0	0	0	0	0	0	0	0
TOXIC SUBSTANCES (373)	0.00	0	0	0	0	0	0	0	0	0
Group Total	1.66	875	1,350	30,836	26,559	31,081	27,299	88,179	27,596	115,775
ENVIRONMENTAL HEALTH SUBTOTAL	12.62	3,397	7,583	257,705	222,472	260,802	233,771	718,206	256,544	974,750
D. SPECIAL CONTRACTS:										
SPECIAL CONTRACTS (599)	0.00	0	0	0	0	0	0	0	0	0
SPECIAL CONTRACTS SUBTOTAL	0.00	0	0	0	0	0	0	0	0	0
TOTAL CONTRACT	123.45	42,087	470,932	2,309,016	1,992,231	2,334,677	2,083,415	5,496,869	3,222,470	8,719,339

OKALOOSA COUNTY HEALTH DEPARTMENT

CIVIL RIGHTS CERTIFICATE

The applicant provides this assurance in consideration of and for the purpose of obtaining federal grants, loans, contracts (except contracts of insurance or guaranty), property, discounts, or other federal financial assistance to programs or activities receiving or benefiting from federal financial assistance. The provider agrees to complete the Civil Rights Compliance Questionnaire, DH Forms 946 A and B (or the subsequent replacement if adopted during the contract period), if so requested by the department.

The applicant assures that it will comply with:

- 1. Title VI of the Civil Rights Act of 1964, as amended, 42 U.S.C., 2000 Et seq., which prohibits discrimination on the basis of race, color or national origin in programs and activities receiving or benefiting from federal financial assistance.
- 2. Section 504 of the Rehabilitation Act of 1973, as amended, 29 U.S.C. 794, which prohibits discrimination on the basis of handicap in programs and activities receiving or benefiting from federal financial assistance.
- 3. Title IX of the Education Amendments of 1972, as amended, 20 U.S.C. 1681 et seq., which prohibits discrimination on the basis of sex in education programs and activities receiving or benefiting from federal financial assistance.
- 4. The Age Discrimination Act of 1975, as amended, 42 U.S.C. 6101 et seq., which prohibits discrimination on the basis of age in programs or activities receiving or benefiting from federal financial assistance.
- 5. The Omnibus Budget Reconciliation Act of 1981, P.L. 97-35, which prohibits discrimination on the basis of sex and religion in programs and activities receiving or benefiting from federal financial assistance.
- 6. All regulations, guidelines and standards lawfully adopted under the above statutes. The applicant agrees that compliance with this assurance constitutes a condition of continued receipt of or benefit from federal financial assistance, and that it is binding upon the applicant, its successors, transferees, and assignees for the period during which such assistance is provided. The applicant further assures that all contracts, subcontractors, subgrantees or others with whom it arranges to provide services or benefits to participants or employees in connection with any of its programs and activities are not discriminating against those participants or employees in violation of the above statutes, regulations, guidelines, and standards. In the event of failure to comply, the applicant understands that the grantor may, at its discretion, seek a court order requiring compliance with the terms of this assurance or seek other appropriate judicial or administrative relief, to include assistance being terminated and further assistance being denied.

OKALOOSA COUNTY HEALTH DEPARTMENT

FACILITIES UTILIZED BY THE COUNTY HEALTH DEPARTMENT

Facility Description

Location

Owned By

Okaloosa CHD

221 Hospital Dr NE

Okaloosa County

Fort Walton Beach, FL 32548

810 E. James Lee Blvd

Okaloosa County

Crestview, FL 32536

OKALOOSA COUNTY HEALTH DEPARTMENT

PRIMARY CARE

"Primary Care" as conceptualized for the county health departments and for the use of categorical Primary Care funds (revenue object code 015040) is defined as:

"Health care services for the prevention or treatment of acute or chronic medical conditions or minor injuries of individuals which is provided in a clinic setting and may include family planning and maternity care."

Describe the target population to be served with categorical Primary Care funds.

Eligible infants, children, adolescents and adults at or below 200% of poverty with appropriate sliding scale fee charges with those at 100% of poverty paying zero fee.

Does the health department intend to contract with other providers for the delivery of primary health care services using categorical (015040) Primary Care funds? If so, please identify the provider(s), describe the services to be delivered, and list the anticipated contractual amount by provider. In addition, contract providers are required to provide data on patients served and the services provided so that the patients may be registered and the service data entered into HMS.

N/A



Charlie Crist Governor Ana M. Viamonte Ros, M.D., M.P.H. State Surgeon General

July 27, 2010

The Honorable Wayne Harris, Chairman Okaloosa Board of County Commissioners 302 N Wilson Street, Suite 203 Crestview, FL 32536 CONTRACT # C97-0025-HD FLORIDA DEPARTMENT OF HEALTH OKALOOSA CO. HEALTH OPERATION FUNDING EXPIRES: 9/30/2010

RE: FY 2009-10 Contract between the Okaloosa Board of County Commissioners and the Department of Health for operation of the Okaloosa County Health Department

Dear Chairman Harris:

As specified in paragraph 4, section d., of the above referenced contract, either party may increase or decrease funds to the contract upon written notification to the other party. Accordingly, please find enclosed the following:

Revised Attachment V's

If you have any questions, please feel free to contact Susan Wagner at 833-9233 extension 2137.

Sincerely,

Karen A. Chapman, M.D., M.P.H.

Director

Okaloosa County Health Department

Enclosures

cc: Beth Benton, Bureau of Budget Management

OKALOOSA COUNTY HEALTH DEPARTMENT

SPECIAL PROJECTS SAVINGS PLAN

IDENTIFY THE AMOUNT OF CASH THAT IS ANTICIPATED TO BE SET ASIDE ANNUALLY FOR THE PROJECT.

CONTRACT YEAR	STATE	9	COUNTY	TOTAL
2006-2007	\$ 	\$		\$
2007-2008	\$ 			
2008-2009	\$ 252,600	\$	147,400	\$ 400,000
2009-2010	\$ ·	\$	-	\$ *
2010-2011	\$ 	\$		\$ *
PROJECT TOTAL	\$ 252,600	\$	147,400	\$ 400,000

SPECIAL PROJECT CONSTRUCTION/RENOVATION PLAN

PROJECT NAME:	New Dental Clinic for the Okaloosa CHD Existing county building next door to 221 Hospital Dr NE, FWB						
LOCATION/ ADDRESS:							
PROJECT TYPE:	NEW BUILDING ROOFING RENOVATION X PLANNING STUDY NEW ADDITION OTHER						
SQUARE FOOTAGE:	7500						
PROJECT SHMMARY: Describe	second of work in reasonable detail						

This is a joint partnership with the Okaloosa Board of County Commissioners and the Okaloosa County Health Department. This project will be managed by the CHD. This involves the renovation of the old hospital building collocated with the Fort Walton Beach offices of the OCHD at 221 Hospital Drive NE to establish an 8-chair dental clinic (with the infrastructure to expand to a total of 12-14 chairs) and the associated radiological and laboratory infrastructure, as well as office spaces. The renovation includes asbestos cleanup and abatement, dental clinic design and construction costs for the renovation (County funded - estimated at approximately \$831,624) including new plumbing, electrical, window openings and roof restoration. The OCHD is requesting \$400,000 authority from GAFR 30 14XXXX for the furniture and equipmentosts to complete this project.

ESTIMATED PROJECT INFORMATION START DATE (initial expenditure of funds): COMPLETION DATE:		October-10 December-11
DESIGN FEES:	\$_	
CONSTRUCTION COSTS:	\$_	
FURNITURE/EQUIPMENT	\$	400,000
TOTAL PROJECT COST:	\$ <u>¯</u>	400,000
COST PER SQ FOOT:	\$	0

Special Capital Projects are new construction or renovation projects and new furniture or equipment associated with these projects and mobile health vans.

OKALOOSA COUNTY HEALTH DEPARTMENT

SPECIAL PROJECTS SAVINGS PLAN

IDENTIFY THE AMOUNT OF CASH THAT IS ANTICIPATED TO BE SET ASIDE ANNUALLY FOR THE PROJECT.

CONTRACT YEAR	<u>STATE</u>	<u>(</u>	COUNTY		<u>TOTAL</u>
2006-2007	\$	\$		\$	•
2007-2008	\$ 			***************************************	-
2008-2009	\$ 	\$	*	\$	<u> </u>
2009-2010	\$ 94,725	\$	55,275	\$	150,000
2010-2011	\$ 	\$		\$	-
PROJECT TOTAL	\$ 94,725	\$	55,275	\$	150,000

SPECIAL PROJECT CONSTRUCTION/RENOVATION PLAN

SPECIAL PROJ	SPECIAL PROJECT CONSTRUCTION/RENOVATION PLAN						
PROJECT NAME:	Okaloosa CHD Renovation of the Crestview Facility						
LOCATION/ ADDRESS:	810 E. James Lee Blvd, Crestview, FL 32536						
PROJECT TYPE:	NEW BUILDING X NEW ADDITION	ROOFING PLANNING STUDY OTHER					
SQUARE FOOTAGE:	3700						
PROJECT SUMMARY: Describe scope	of work in reasonable deta	ail.					
to accommodate the growing needs This project will be managed by the C	of Clinical Services, WIC CHD. The renovation will s, and flooring, etc. The	of an existing facility of the OCHD in order C and Environmental Health programs. involve changes to existing walls and OCHD is requesting \$1.50,000 of authority					
ESTIMATED PROJECT INFORMATION: START DATE (initial expenditure of funds): COMPLETION DATE:	October-10 January-11						
DESIGN FEES: \$ CONSTRUCTION COSTS: \$ FURNITURE/EQUIPMENT \$ TOTAL PROJECT COST: \$	150,000						
COST BED SO FOOT:	40.54054054						

Special Capital Projects are new construction or renovation projects and new furniture or equipment associated with these projects and mobile health vans.

OKALOOSA COUNTY HEALTH DEPARTMENT

SPECIAL PROJECTS SAVINGS PLAN

IDENTIFY THE AMOUNT OF CASH THAT IS ANTICIPATED TO BE SET ASIDE ANNUALLY FOR THE PROJECT.

CONTRACT YEAR	STATE	COUNTY	<u>TOTAL</u>
2006-2007	\$ 	\$ 	\$ -
2007-2008	\$ 	 	 <u> </u>
2008-2009	\$ -	\$ _	\$
2009-2010	\$ 202,080	\$ 117,920	\$ 320,000
2010-2011	\$ 	\$	\$ *
PROJECT TOTAL	\$ 202,080	\$ 117,920	\$ 320,000

SPECIAL PROJECT CONSTRUCTION/RENOVATION PLAN

PROJECT NAME:	Okaloosa CHD Renovation of the Fort Walton Beach Facility				
LOCATION/ ADDRESS:	221 Hospital Dr NE, Fort Walton Beach, FL 32548				
PROJECT TYPE:	NEW BUILDING ROOFING RENOVATION X PLANNING STUDY NEW ADDITION OTHER				
SQUARE FOOTAGE:	3500				
PROJECT SUMMARY: Describ	e scope of work in reasonable detail.				

This is a renovation intended to repair and renovate the main lobby/entryway of the Fort Walton Beach facility and to refurbish 11 bathrooms. This project will be managed by the CHD. The main lobby/entryway has a lighting problem that cannot be fixed without taking down the ceiling. The project includes repairing damaged walls and replacing old flooring. The 11 bathrooms are in a serious state of disrepair since most are at least 30 years old. In addition, 3 of the women's bathrooms need to be redesigned to eliminate a safety risk when opening the entry door to the bathroom. Fixtures will be upgraded to energy-efficient/water saving devices that will ultimately save the CHD in utility costs. The OCHD is requesting \$320,000 of authority from GAFR 30 14XXXX for the construction costs.

ESTIMATED PROJECT INFORMA	ATION:	
START DATE (initial expenditure of fund	ds):	October-10
COMPLETION DATE:		June-11
DESIGN FEES:	\$	
CONSTRUCTION COSTS:	\$	320,000
FURNITURE/EQUIPMENT	\$	
TOTAL PROJECT COST:	\$	320,000

COST PER SQ FOOT:

Special Capital Projects are new construction or renovation projects and new furniture or equipment associated with these projects and mobile health vans.

\$ 91.42857143



Charlie Crist Governor

Ana M. Viamonte Ros, M.D., M.P.H. State Surgeon General

AMENDMENT

May 20, 2010

The Honorable Wayne Harris, Chairman Okaloosa Board of County Commissioners 302 N Wilson Street, Suite 203 Crestview, FL 32536 CONTRACT # C97-0025-HD FLORIDA DEPARTMENT OF HEALTH OKALOOSA CO. HEALTH OPERATION FUNDING EXPIRES: 9/30/2010

RE: FY 2009-10 Contract between the Okaloosa Board of County Commissioners and the Department of Health for operation of the Okaloosa County Health Department

Dear Chairman Harris:

As specified in paragraph 4, section d., of the above referenced contract, either party may increase or decrease funds to the contract upon written notification to the other party. Accordingly, please find enclosed the following:

- · Page 2 of the contract reflecting updated funding adjustments.
- An updated summary of funding revisions.
- A revised Attachment II. Part I.
- Revised Attachment II, Parts II and III, incorporating the changes indicated in the summary and covering the period subsequent to the contract amendment.
- Revised Attachment V

If you have any questions, please feel free to contact Susan Wagner at 833-9233 extension 2137.

Sincerely,

Karen A. Chapman, M.D., M.P.H.

Director

Okaloosa County Health Department

Enclosures

cc: Beth Benton, Bureau of Budget Management

funds and shall include those services mandated on a state or federal level. Examples of environmental health services include, but are not limited to, food hygiene, safe drinking water supply, sewage and solid waste disposal, swimming pools, group care facilities, migrant labor camps, toxic material control, radiological health, and occupational health.

- b. "Communicable disease control services" are those services which protect the health of the general public through the detection, control, and eradication of diseases which are transmitted primarily by human beings. Communicable disease services shall be supported by available federal, state, and local funds and shall include those services mandated on a state or federal level. Such services include, but are not limited to, epidemiology, sexually transmissible disease detection and control, HIV/AIDS, immunization, tuberculosis control and maintenance of vital statistics.
- c. "Primary care services" are acute care and preventive services that are made available to well and sick persons who are unable to obtain such services due to lack of income or other barriers beyond their control. These services are provided to benefit individuals, improve the collective health of the public, and prevent and control the spread of disease. Primary health care services are provided at home, in group settings, or in clinics. These services shall be supported by available federal, state, and local funds and shall include services mandated on a state or federal level. Examples of primary health care services include, but are not limited to: first contact acute care services; chronic disease detection and treatment; maternal and child health services; family planning; nutrition; school health; supplemental food assistance for women, infants, and children; home health; and dental services.
- 4. <u>FUNDING</u>. The parties further agree that funding for the CHD will be handled as follows:
- a. The funding to be provided by the parties and any other sources are set forth in Part II of Attachment II hereof. This funding will be used as shown in Part I of Attachment II.
 - i. The State's appropriated responsibility (direct contribution excluding any state fees, Medicaid contributions or any other funds not listed on the Schedule C) as provided in Attachment II, Part II is an amount not to exceed \$4,836,530 (State General Revenue, Other State Funds and Federal Funds listed on the Schedule C). The State's obligation to pay under this contract is contingent upon an annual appropriation by the Legislature.
 - ii. The County's appropriated responsibility (direct contribution excluding any fees, other cash or local contributions) as provided in Attachment II, Part II is an amount not to exceed \$526,234(amount listed under the "Board of County Commissioners Annual Appropriations section of the revenue attachment).
- b. Overall expenditures will not exceed available funding or budget authority, whichever is less, (either current year or from surplus trust funds) in any service category. Unless requested otherwise, any surplus at the end of the term of this Agreement in the County Health Department Trust Fund that is attributed to the CHD shall be carried forward to the next contract period.

Summary of Funding Revisions
Okaloosa County Health Department
Funding Revisions for Contract Year 2009-10

As of 5/20/10

	Previous	Updated	Increase/
Program	As of 3/24/09	As of 5/20/10	Decrease
015050 - ALG/Contr to CHDs	1,875,653	1,878,721	3,068
001092 - EH Fee State - Individual Sewage	119,114	149,114	30,000
090001 - Draw Down from Public Health Unit	(32,374)	55,772	88,146
001078 - Medicaid Administration of Vaccine	40,500	35,000	(5,500)
001083 - Medicaid Family Planning	415,000	380,000	(35,000)
001089 - Medicaid AIDS	20,040	16,000	(4,040)
001192 - Medicaid Comprehensive Child	8,500	7,500	(1,000)
001193 - Medicaid Comprehensive Adult	8,500	9,000	500
008034 - BCC Contribution from General Fund	789,351	526,234	(263,117)
001077 - Personal Health Fees	107,300	87,300	(20,000)
001029 - Third Party Reimbursement	59,000	51,180	(7,820)
001090 - Medicare Part B	3,500	4,645	1,145
090002 - Draw Down from Public Health Unit	(20,890)	32,545	53,435
011000 - Grant - Direct - RW Part C Client Payments	7,000	3,555	(3,445)
Total			(163,628)

OKALOOSA COUNTY HEALTH DEPARTMENT

PART I. PLANNED USE OF COUNTY HEALTH DEPARTMENT TRUST FUND BALANCES

	Estimated State Share of CHD Trust Fund Balance as of 09/30/09	Estimated County Share of CHD Trust Fund Balance as of 09/30/09	Total	
CHD Trust Fund Ending Balance 09/30/09	909,097	1,118,813	2,027,910	************
Drawdown for Contract Year October 1, 2009 to September 30, 2010	55,772	32,545	88,317	
 Special Capital Project use for Contract Year October 1, 2009 to September 30, 2010 	8,437	4,923	13,360	
Balance Reserved for Contingency Fund October 1, 2009 to September 30, 2010	844,888	1,081,345	1,926,233	Paga aggregation (magazina)

Note: The total of items 2, 3 and 4 must equal the ending balance in item 1.

Special Capital Projects are new construction or renovation projects and new furniture or equipment associated with these projects, and mobile health vans.

Pursuant to 154.02, F.S., At a minimum, the trust fund shall consist of: an operating reserve, consisting of 8.5 percent of the annual operating budget, maintained to ensure adequate cash flow from nonstate revenue sources.

OKALOOSA COUNTY HEALTH DEPARTMENT Part II. Sources of Contributions to County Health Department

		State CHD				
		Trust Fund	County CHD	Total CHD Trust Fund	Öther	
		(cash)	Trust Fund		ontribution	Total
1. GENE	RAL REVENUE - STATE					
015040	ALG/CONTR. TO CHDS-MCH HEALTH - FIELD STAFF COST	0	0	6	0	0
015040	ALG/CONTRIBUTION TO CHDS-PRIMARY CARE	ő	0	0	0	0
015040	ALG/IPO HEALTHY START/IPO	0	0	0	0	0
015040	ALG/SCHOOL HEALTH/SUPPLEMENTAL	n	0	0	0	0
015040	CLOSING THE GAP PROGRAM	õ	ő	0	0	0
015040	COMMUNITY SMILES - DADE	ő	ő	0	0	0
015040	COUNTY SPECIFIC DENTAL PROJECTS - ESCAMBIA	0	0	0	0	ő
015040	DUVAL TEEN PREGNANCY PREVENTION	0	0	0	0	0
015040	FL CLPPP SCREENING & CASE MANAGEMENT	0	ő	0	0	ő
015040	HEALTHY BEACHES MONITORING	20,450	0	20,450	0	20,450
015040	HEALTHY START MED-WAIVER - CLIENT SERVICES	0	ő	20,430	0	0
015040	MANATEE COUNTY RURAL HEALTH SERVICES	0	0	0	0	ñ
015040	MINORITY OUTREACH-PENALVER CLINIC-DADE	Ö	0	0	0	n
015040	SPECIAL NEEDS SHELTER PROGRAM	Ö	0	0	0	ů.
015040	STD GENERAL REVENUE	0	0	0	0	0
015040	ALG/CONTR TO CHDS-DENTAL PROGRAM	0	ō	0	ő	0
015040	ALG/CONTR. TO CHDS-IMMUNIZATION OUTREACH TEAMS	18,303	o	18,303	0	18,303
015040	ALG/CONTR TO CHDS-AIDS PATIENT CARE	100,000	0	100,000	ŏ	100,000
015040	ALG/CONTR TO CHDS-AIDS PREV & SURV & FIELD STAFF	27,768	ō	27,768	0	27,768
015040	ALG/CONTR. TO CHDS-INDOOR AIR ASSIST PROG	0	0	27,700	0	0
015040	ALG/CONTR TO CHDS-MIGRANT LABOR CAMP SANITATION	0	0	0	Ö	0
015040	ALG/FAMILY PLANNING	68,483	0	68,483	ő	68,483
015040	ALG/CONTR, TO CHDS-SOVEREIGN IMMUNITY	0	o	00,400	0	0
015040	VARICELLA IMMUNIZATION REQUIREMENT	10,959	0	10,959	0	10,959
015040	STATEWIDE DENTISTRY NETWORK - ESCAMBIA	0	0	0	0	0
015040	PRIMARY CARE SPECIAL DENTAL PROJECTS	0	0	ő	o	0
015040	METRO ORLANDO URBAN LEAGUE TEENAGE PREG PREV	0	0	0	ő	0
015040	LA LIGA CONTRA EL CANCER	0	ő	0	ñ	0
015040	HEALTHY START MED WAIVER - SOBRA	0	0	0	ō	0
015040	FL HEPATITIS & LIVER FAILURE PREVENTION/CONTROL	0	o	0	0	0
015040	ENHANCED DENTAL SERVICES	19,802	0	19,802	0	19,802
015040	DENTAL SPECIAL INITIATIVE PROJECTS	0	o	0	0	0
015040	COMMUNITY TB PROGRAM	56,454	0	56,454	0	56,454
015040	COMMUNITY ENVIRONMENTAL HEALTH ADVISORY BOARD	10,000	0	10,000	0	10,000
015040	CATE - ESCAMBIA	0	0	0	0	0
015040	ALG/PRIMARY CARE	19,111	0	19.111	0	19,111
015040	ALG/CESSPOOL IDENTIFICATION AND ELIMINATION	0	o	0	0	0
015050	ALG/CONTR TO CHDS	1,878,721	0	1,878,721	0	1,878,721
CHENTER	DED STENE TO COMPA 2	2,230,051	٥		0	2 220 021
GENERAL	REVENUE TOTAL	2.230,031	0	2,230,051	V	2,230,051
2. NON G	ENERAL REVENUE - STATE					
015010	IMMUNIZATION SPECIAL PROJECT	9,813	0	9,813	0	9,813
015010	TOBACCO COMMUNITY INTERVENTION	186,000	0	9,613 186,000	0	186,000
015010	SUPPLEMENTAL/COMPREHENSIVE SCHOOL HEALTH - TOB TF	0	0	100,000	0	0
015010	ALG/CONTR TO CHDS-REBASING TOBACCO TF	43,617	0	43,617	0	43,617
015010	ALG/CONTR. TO CHDS-BIOMEDICAL WASTE/DEP ADM TF	0	0	43,017	0	0
015010	ALG/CONTR. TO CHDS-SAFE DRINKING WATER PRG/DEP ADM	0	o	0	0	0
015010	BASIC SCHOOL HEALTH - TOBACCO TF	177,240	0	177,240	0	177,240
				- a ryme tV	**	

OKALOOSA COUNTY HEALTH DEPARTMENT Part II. Sources of Contributions to County Health Department

		State CHD Trust Fund (cash)	County CHD Trust Fund	Total CHD Trust Fund (cash)	Other Contribution	Total
2. NON G	ENERAL REVENUE - STATE				*	
015010	CHD PROGRAM SUPPORT	0	ø	ō	0	0
015010	SUPERACT	3,800	0	3,800	0	3,800
015010	FOOD AND WATERBORNE DISEASE PROGRAM ADM TF/DACS	0	0	0	0	0
015010	FULL SERVICE SCHOOLS - TOBACCO TF	115,571	0	115,571	0	115,571
015020	ALG/CONTR. TO CHDS-BIOMEDICAL WASTE/DEP ADM TE	0	0	0	0	0
015020	ALG/CONTR. TO CHDS-SAFE DRINKING WATER PRG/DEP ADM	0	0	0	0	0
015020	FOOD AND WATERBORNE DISEASE PROGRAM ADM TF/DACS	0	0	0	0	0
NON GENI	ERAL REVENUE TOTAL	536,041	0	536,041	0	536,041
3. FEDER	AL FUNDS - State					
007000	CHILDHOOD LEAD POISONING PREVENTION	0	0	0	0	0
007000	DIABETES PREVENTION & CONTROL PROGRAM	0	0	0	0	0
007000	FAMILY PLANNING EXPANSION FUNDS 2008-09	o	0	Ö	0	0
007000	FGTF/BREAST & CERVICAL CANCER-ADMIN/CASE MAN	0	0	0	0	0
007000	FGTF/FAMILY PLANNING-TITLE X	99,800	0	99,800	0	99,800
007000	FGTF/WIC ADMINISTRATION	1,108,423	0	1,108,423	0	1,108,423
007000	HEALTHY PEOPLE HEALTHY COMMUNITIES	19,155	0	19,155	0	19,155
007000	HINI MASS VACCINATION IMPLEMENTATION	159,955	0	159,955	0	159,955
007000	PUBLIC HEALTH EMERGENCY RESPONSE FOCUS AREA 3	364,276	0	364,276	0	364,276
007000	MCH BGTF-GADSDEN SCHOOL CLINIC	0	o	0	0	0
007000	PHP - CITIES READINESS INITIATIVE	0	0	0	0	0
007000	RAPE PREVENTION & EDUCATION GRANT	0	0	0	0	0
007000	RYAN WHITE	Ò	0	0	0	0
007000	BIOTERRORISM PLANNING & READINESS	9,981	0	9,981	0	9,981
007000	AFRICAN AMERICAN TESTING INITIATIVE (AATI)	0	0	0	0	0
007000	AIDS SURVEILLANCE	θ	0	0	0	0
907000	RYAN WHITE-AIDS DRUG ASSIST PROG-ADMIN	16,477	0	16,477	0	16,477
007000	STD PROGRAM -	0	0	Ü	0	0
007000	STD PROGRAM - PHYSICIANS TRAINING CENTER	0	0	0	0	0
007000	STD PROGRAM-INFERTILITY PREVENTION PROJECT (IPP)	0	0	0	0	0
007000	TITLE X HIV/AIDS PROJECT	0	0	0	0	0
007000	WIC BREASTFEEDING PEER COUNSELING	0	0	0	0	0
007000	TUBERCULOSIS CONTROL - FEDERAL GRANT	0	0	0	0	0
007000	SYPHILIS ELIMINATION	Ð	0	0	0	0
007000	STD PROGRAM INFERTILITY PREVENTION PROJECT (IPP)	0	0	0	0	0
007000	STD PROGRAM - PHYSICIAN TRAINING CENTER	0	0	0	0	0
907000	RYAN WHITE-CONSORTIA	0	0	0	0	0
007000	BIOTERRORISM HOSPITAL PREPAREDNESS	27,749	0	27,749	0	27,749
007000	VOLUNTEER SCREENING-MCR	3,855	0	3,855	0	3,855
007000	BIOTERRORISM SURVEILLANCE & EPIDEMIOLOGY	9,540	0	9,540	0	9,540
007000	COASTAL BEACH MONITORING PROGRAM	19,174	0	19,174	0	19,174
007000	FGTF/IMMUNIZATION ACTION PLAN	31,000	0	31,000	0	31,000
007000	FGTF/FAMILY PLANNING TITLE X SPECIAL INITIATIVES	0	0	0	0	0
007000	FGTF/AIDS MORBIDITY	0	0	0	0	0
007000	ENVIRONMENTAL & HEALTH EFFECT TRACKING	0	0	0	ø	0
007000	RYAN WHITE - EMERGING COMMUNITIES	0	0	0	0	0
007000	RISK COMMUNICATIONS	0	0	0	0	0
007000	PUBLIC HEALTH PREPAREDNESS BASE	118,659	0	118,659	0	118,659

OKALOOSA COUNTY HEALTH DEPARTMENT Part IL Sources of Contributions to County Health Department

		State CHD Trust Fund (cush)	County CHD Trust Fund	Total CHD Trust Fund (cash) C	Other Contribution	Total
3. FEDER	RAL FUNDS - State		Hust Fung	(CASII)	DESCIPATION	iviai
007000	MCH BGTF-HEALTHY START IPO	0	0	0	0	0
007000	IMMUNIZATION-WIC LINKAGES	0	0	0	0	0
007000	IMMUNIZATION SUPPLEMENTAL	0	0	o	ő	0
007000	HIV INCIDENCE SURVEILLANCE	0	0	0	o o	0
007000	HEALTH PROGRAM FOR REFUGEES	0	0	0	0	0
015009	MEDIPASS WAIVER-HLTHY STRT CLIENT SERVICES	0	0	0	0	0
015009	MEDIPASS WAIVER-SOBRA	0	0	0	0	0
015075	SCHOOL HEALTH/SUPPLEMENTAL	0	0	0	0	0
015075	Summer Feeding Program	0	o	0	0	0
007055	ARRA Federal Grant - Schedule C	21,404	0	21,404	0	21,404
FEDERAL	FUNDS TOTAL	2,009,448	0	2,009,448	0	2,009,448
4. FEES A	SSESSED BY STATE OR FEDERAL RULES - STATE					
001020	PERMIT - FOOD HYGIENE	33,849	0	33,849	0	33,849
001020	PERMIT - MOBILE HOME AND PARKS	13,525	0	13,525	0	13,525
001020	PERMIT - PRIVATE WATER SYSTEM	2,058	0	2,058	0	2,058
001020	PERMIT - SWIMMING POOLS/BATHING PLACES	74,903	0	74,903	0	74,903
001020	PERMIT - TANNING FACILITIES	6,518	o	6,518	0	6,518
001020	BIOHAZARD WASTE PERMIT	Ü	0	0	0	0
001020	PRIVATE WATER CONSTR PERMIT	0	0	0	0	0
001020	PUBLIC WATER ANNUAL OPER PERMIT	0	0-	0	0	0
001020	PUBLIC WATER CONSTR PERMIT	0	0	0	0	0
001020	NON-SDWA SYSTEM PERMIT	0	0	0	0	0
001020	SAFE DRINKING WATER	0	0	0	0	0
001020	SWIMMING POOLS	0	0	0	0	0
001092	EH FEE STATE - FOOD HYGIENE	1,780	0	1,780	0	1,780
001092	EH FEE STATE - SWIMMING POOLS/BATHING PLACES	2,080	0	2,080	0	2,080
001092	EH FEE STATE - INDIVIDUAL SEWAGE	149,114	0	149,114	0	149,114
001092	SEPTIC TANK SITE EVALUATION	0	0	0	0	0
001092	NON SDWA LAB SAMPLE	0	0	0	0	0
001092	OSDS VARIANCE FEE	0	0	0	0	0
001092	ENVIRONMENTAL HEALTH FEES	0	o	0	0	0
001092	OSDS REPAIR PERMIT	0	0	0	0	0
001170	LAB FEE CHEMICAL ANALYSIS	0	0	o	0	0
001170	WATER ANALYSIS-POTABLE	0	0	0	0	0
001170	NONPOTABLE WATER ANALYSIS	0	0	0	0	0 2 2 8 0
010304	MQA INSPECTION FEE	2,380	0	2,380	0	2,380
	ESSED BY STATE OR FEDERAL RULES TOTAL	286,207	0	286,207	0	286,207
	R CASH CONTRIBUTIONS - STATE	*		_		0
010304	STATIONARY POLLUTANT STORAGE TANKS	0	0	0	0	
090001	DRAW DOWN FROM PUBLIC HEALTH UNIT	55,772	0	55,772	0	55,772
OTHER C	ASH CONTRIBUTIONS TOTAL	55,772	0	55,772	0	55,772
6. MEDIC	CAID - STATE/COUNTY					
001056	MEDICAID PHARMACY	0	0	0	0	0
001076	MEDICAID TB	0	0	0	0	Ü

ATTACHMENT II.

OKALOOSA COUNTY HEALTH DEPARTMENT Part II. Sources of Contributions to County Health Department

		State CHD Trust Fund	County CHD	Total CHD Trust Fund	Other	
6. MEDIC	CAID - STATE/COUNTY	(cash)	Trost Fund	(cash)	Contribution	Total
001078	MEDICAID ADMINISTRATION OF VACCINE	17,500	t 7 #66	**************		22.000
001079	MEDICAID CASE MANAGEMENT	0	17,500 0	35,000	0	35,000
001081	MEDICAID CHILD HEALTH CHECK UP	0	0	0	0	0
001082	MEDICAID DENTAL	231.594	484,086	0 715,680	0	715,680
001083	MEDICAID FAMILY PLANNING	38,000	342,000	380,000	0	380,000
001087	MEDICAID STD	17,798	37,202	55,000	0	55,000
001089	MEDICAID AIDS	5,178	10,822	16,000	0	16,000
001147	MEDICAID HMO RATE	0	0	0	ő	0
001191	MEDICAID MATERNITY	0	0	0	0	0
001192	MEDICAID COMPREHENSIVE CHILD	2,427	5,073	7,500	ŏ	7,500
001193	MEDICAID COMPREHENSIVE ADULT	2,912	6,088	9,000	o O	9,000
001194	MEDICAID LABORATORY	0	0	0	0	0
001208	MEDIPASS \$3.00 ADM. FEE	0	0	0	0	0
001059	MEDICAID LOW INCOME POOL	250,790	524,210	775,000	0	775,000
001051	Emergency Medicaid	0	0	0	0	0
001058	Medicaid - Behavioral Health	0	0	0	0	0
001071	Medicaid - Orthopedic	0	0	0	0	0
001072	Medicaid - Dermatology	0	0	0	0	0
001075	Medicaid - School Health Certified Match	0	0	0	0	0
001069	Medicaid - Refugee Health	0	0	0	0	0
001055	Medicaid - Hospital	0	0	0	0	0
MEDICAL	D TOTAL	566,199	1,426,981	1,993,180	0	1.993,180
7. ALLOC	ABLE REVENUE - STATE					
018000	REFUNDS	0	0	0	6	Ó
037000	PRIOR YEAR WARRANT	0	0	0	0	0
038000	12 MONTH OLD WARRANT	0	0	0	0	0
ALLOCAB	SLE REVENUE TOTAL	0	0	0	0	0
8. OTHER	STATE CONTRIBUTIONS NOT IN CHD TRUST	FUND - STATE				
	PHARMACY SERVICES	0	0	0	150,060	150,060
	LABORATORY SERVICES	0	0	0	88,672	88,672
	TB SERVICES	0	0	0	0	0
	IMMUNIZATION SERVICES	0	0	0	549,358	549,358
	STD SERVICES	0	0	o	0	0
	CONSTRUCTION/RENOVATION	0	0	0	0	0
	WIC FOOD	0	0	0	4,500,940	4,500,940
	ADAP	0	0	0	399,954	399,954
	DENTAL SERVICES	0	0	0	0	0
	OTHER (SPECIFY)	0	0	θ	0	0
	OTHER (SPECIFY)	0	0	0	0	0
OTHER ST	TATE CONTRIBUTIONS TOTAL	0	0	0	5,688,984	5,688,984
9. DIRECT	I LOCAL CONTRIBUTIONS - COUNTY					
008030	Contribution from Health Care Tax	0	0	0	0	0
008034	BCC Contribution from General Fund	0	526,234	526,234	o	526,234

ATTACHMENT II.

OKALOOSA COUNTY HEALTH DEPARTMENT Part II. Sources of Contributions to County Health Department.

		State CHD Trust Fund	County CHD	Total CHD Trust Fund	Other	
		(cash)	Trust Fund		ontribution	Total
DIRECT C	OUNTY CONTRIBUTION TOTAL	0	526,234	526,234	0	526,234
10. FEES A	UTHORIZED BY COUNTY ORDINANCE OR RESOLUT	ION - COUNTY				
001060	CHD SUPPORT POSITION	0	0	0	0	0
001077	RABIES VACCINE	0	0	0	0	0
001077	CHILD CAR SEAT PROG	0	0	0	0	0
001077	PERSONAL HEALTH FEES	0	87,300	87,300	0	87,300
001077	AIDS CO-PAYS	0	0	0	0	0
001094	ADULT ENTER. PERMIT FEES	0	0	0	0	0
001094	EH FEE - COUNTY	0	167,362	167,362	0	167,362
001114	NEW BIRTH CERTIFICATES	0	39,500	39,500	0	39,500
001115	Vital Statistics - Death Certificate	0	128,800	128,800	0	128,800
001117	VITAL STATS-ADM, FEE 50 CENTS	0	3,300	3,300	0	3,300
001073	Co-Pay for the AIDS Care Program	0	0	0	0	0
001025	Client Revenue from GRC	0	0	0	0	0
001040	Cell Phone Administrative Fee	0	0	0	0	0
FEES AUT	HORIZED BY COUNTY TOTAL	0	426,262	426,262	0	426,262
11. OTHE	R CASH AND LOCAL CONTRIBUTIONS - COUNTY					
001009	RETURNED CHECK ITEM	0	0	0	0	0
001029	THIRD PARTY REIMBURSEMENT	0	51,180	51,180	0	51,180
001029	HEALTH MAINTENANCE ORGAN. (HMO)	0	0	0	0	0
001054	MEDICARE PART D	0	0	0	0	0
001077	RYAN WHITE TITLE II	0	0	0	0	0
001090	MEDICARE PART B	0	4,645	4,645	0	4,645
001190	Health Maintenance Organization	0	0	0	0	0
005040	INTEREST EARNED	0	Ö	0	0	0
005041	INTEREST EARNED-STATE INVESTMENT ACCOUNT	0	25,000	25,000	0	25,000
007010	U.S. GRANTS DIRECT - RW PART C	0	292,500	292,500	0	292,500
008010	Contribution from City Government	0	0	0	0	0
008020	Contribution from Health Care Tax not thru BCC	0	0	0	0	0
008050	School Board Contribution	0	35,087	35,087	0	35,087
008060	Special Project Contribution	0	0	0	0	0
010300	SALE OF GOODS AND SERVICES TO STATE AGENCIES	0	0	0	0	0
010301	EXP WITNESS FEE CONSULTNT CHARGES	0	0	0	0	0
010405	SALE OF PHARMACEUTICALS	0	0	0	0	0
010409	SALE OF GOODS OUTSIDE STATE GOVERNMENT	0	0	0	0	0
011000	GRANT DIRECT-NOVA UNIVERSITY CHD TRAINING	0	0	0	0	0
011000	GRANT-DIRECT	0	0	0	0	491.107
011001	HEALTHY START COALITION CONTRIBUTIONS	0	481,107	481,107	0	481,107 0
011007	CASH DONATIONS PRIVATE	0	0	0	0	0
012020	FINES AND FORFEITURES	0	0	0	0	0
012021	RETURN CHECK CHARGE	0	0	0	0	0
028020	INSURANCE RECOVERIES-OTHER	0	0 22 545	0	0	32,545
090002	DRAW DOWN FROM PUBLIC HEALTH UNIT	0	32,545 12,000	32,545	0	12,000
011000 011000	GRANT-DIRECT - EMS MEDICAL DIRECTOR SOW GRANT-DIRECT - RW PART C CLIENT PAYMENTS	0	3,555	12,000	0	3,555
01100	GRANT-DIRECT - TOBACCO COMMUNITY INTERVENTION	0	0	3,555 0	0	0
011000	GRANT-DIRECT	Ö	0	0	0	0
** * * * *****************************	Assessment of the second second of the second second of the second secon	~	~	w.	•	

OKALOOSA COUNTY HEALTH DEPARTMENT. Part II. Sources of Contributions to County Health Department

		State CHD Trust Fund		Total CHD Trust Fond	Other	
u orus		(cash) Ţ	Fust Fund	(cash) C	ontribution	Total
II. UTHE	R CASH AND LOCAL CONTRIBUTIONS - COUNTY					
011000	GRANT-DIRECT	0	0	0	0	0
011000	GRANT-DIRECT	0	0	0	0	0
011000	GRANT-DIRECT	0	0	0	0	0
011000	GRANT-DIRECT	0	0	0	θ	0
011000	GRANT-DIRECT	0	0	0	0	0
011000	GRANT DIRECT-ARROW	0	0	0	0	6
011000	GRANT DIRECT-QUANTUM DENTAL	0	0	. 0	0	6
011000	GRANT DIRECT-HEALTH CARE DISTRICT PAHOKEE	0	0	0	Ö	0
010402	Recycled Material Sales	0	0	0	0	0
010303	FDLE Fingerprinting	0	0	0	0	6
007050	ARRA Federal Grant	0	0	0	0	0
001010	Recovery of Bad Checks	0	0	0	0	0
008065	FCO Contribution	0	0	0	0	0
011006	Restricted Cash Donation	0	0	0	0	O
028000	Insurance Recoveries	0	0	0	0	0
001033	CMS Management Fee - PMPMPC	0	0	0	0	0
010400	Sale of Goods Outside State Government	0	0	0	0	0
010500	Refugee Health	0	0	0	0	0
005045 005043	Interest Earned-Third Party Provider	0	0	0	0	0
010306	Interest Earned-Contract/Grant	0	0	0	0	0
008040	DOH/DOC Interagency Agreement BCC Grant/Contract	0	0	0	0	0
		Ç.	0	0	0	0
OTHER C.	ASH AND LOCAL CONTRIBUTIONS TOTAL	0	937,619	937,619	0	937,619
12. ALLO	CABLE REVENUE - COUNTY					
018000	REFUNDS	0	0	0	0	0
037000	PRIOR YEAR WARRANT	0	0	0	0	0
038000	12 MONTH OLD WARRANT	0	0	0	0	0
COUNTY	ALLOCABLE REVENUE TOTAL	0	0	0	0	0
13. BUILI	DINGS - COUNTY					
	ANNUAL RENTAL EQUIVALENT VALUE	Ö	0	0	440,412	440,412
	GROUNDS MAINTENANCE	0	0	0	0	0
	OTHER (SPECIFY)	0	0	0	0	ō
	INSURANCE	0	0	0	ő	0
	UTILITIES	0	0	0	0	0
	OTHER (SPECIFY) - JANITORIAL SERVICES	0	0	0	51,180	51,180
	BUILDING MAINTENANCE	0	0	0	0	0
BUILDING	S TOTAL	0	0	0	491,592	491,592
14. OTHE	R COUNTY CONTRIBUTIONS NOT IN CHD TRUST FO	UND - COUNTY				
	EQUIPMENT/VEHICLE PURCHASES	0	0	۵	0	0
	VEHICLE INSURANCE	0	0	0	0	0
	VEHICLE MAINTENANCE	Ö	0	0	0	0
	OTHER COUNTY CONTRIBUTION (SPECIFY)	0	0	0	0	0
	OTHER COUNTY CONTRIBUTION (SPECIFY)	0	0	o	ő	0

ATTACHMENT II.

OKALOOSA COUNTY HEALTH DEPARTMENT Part II. Sources of Contributions to County Health Department

GRAND TOTAL CHD PROGRAM	5,683,718	3,317,096	9,000,814	6.180.576	15.181.390	
OTHER COUNTY CONTRIBUTIONS TOTAL	0	0	0	0	0	
	State CHD Trust Fund (cash)	County CHD Trust Fand	Total CHD Trust Fund (cash)	Other Contribution	Total	

ATTACHMENT II. OKALOOSA COUNTY HEALTH DEPARTMENT

Part III. Planned Staffing, Clients, Services, And Expenditures By Program Service Area Within Each Level Of Service
October 1, 2009 to September 30, 2010

							n				
	FTE's (0.00)	Clients	Services	lst	2nd	3rd	4th			Grand	
The second se	67	Unita	ountes		(** noic ga	llars only)		State	: County	/ Total	
A. COMMUNICABLE DISEASE CONTRO	L:										
VITAL STATISTICS(180)	3.16	7,720	20,510	41,130	37,29	7 43,990	35,329) o	157,746	157746	
IMMUNIZATION(101)	4.18	4,150	25,000	123,140			115,882			, -	
STD (102)	8.47	1,250	9,000	113,208	•		102,723			* "	
A.I.D.S. (103)	6.54	400	4,500	136,707	138,763		130,747	· ·			
TB CONTROL SERVICES (104)	2.74	75	500	21,136	20,549	,	21,740	***			
COMM. DISEASE SURV. (106)	2.88	Ó	50	38,892	32,632		33,213	•			
HEPATITIS PREVENTION (109)	0.29	35	70	1,192	1,725		1,228				
PUBLIC HEALTH PREP AND RESP(116)	6.86	0	450	376,994	388,194	, , , ,	163,815		0	. ,	
COMMUNICABLE DISEASE SUBTOTAL	35.12	13,630	60,080	852,399	819,986		*	2,066,210		,,	
B. PRIMARY CARE:		,			W. 2, 7 W.	777,010	004,077	2,000,210	954,868	3,021,078	
CHRONIC DISEASE SERVICES (210)	0.39	100	20	9 / 9 1	25. 4399.00						
TOBACCO PREVENTION (212)	2.41	0	30	7,631	9,475		12,771	27,408	17,568	44,976	
HOME HEALTH (215)	0.00	0	190	50,236	56,999		45,716	· · · · ·	0	216,208	
W.I.C. (221)	24.75		0	0	0		0		0	0	
FAMILY PLANNING(223)	19.64	7,963	69,835	304,738	284,847	,		1,328,516	0	1,328,516	
IMPROVED PREGNANCY OUTCOME (225)		3,200	22,000	236,849	196,031		201,007	284,268	589,865	874,133	
HEALTHY START PRENATAL (227)	0.00	0	0	0	0		0	0	0	0	
COMPREHENSIVE CHILD HEALTH (229)	8.69	3.000	20,000	100,445	105,095	129,788	93,402	65,553	363,177	428,730	
HEALTHY START INFANT(231)	0.91	200	600	8,842	4,834	8,112	6,314	24,215	3,887	28,102	
SCHOOL HEALTH (234)	2.29	2,500	14,500	40,635	30,507	42,604	34,605	20,265	128,086	148,351	
, ,	7.06	0	10,000	33,637	59,426	95,829	95,675	253,486	31,081	284,567	
COMPREHENSIVE ADULT HEALTH(237) DENTAL HEALTH(240)	12.06	2,500	25,000	230,743	245,223	310,956	253,729	457,991	582,660	1,040,651	
	8.08	1,800	14,900	173,220	176,794	215,683	159,610	301,293	424,014	725,307	
Healthy Start Interconception Woman (232)	0.00	0	0	0	0	0	0	0	0	0	
PRIMARY CARE SUBTOTAL	86.28	21,263	177,055	1,186,976	1,169,231	1,568,457	1,194,877	2,979,203	2,140,338	5,119,541	
C. ENVIRONMENTAL HEALTH:											
Water and Onsite Sewage Programs											
COASTAL BEACH MONITORING (347)	0.40	754	768	12,990	9,968	14,030	9,469	40,808	5,649	4E 467	
LIMITED USE PUBLIC WATER SYSTEMS(357)	0.10	13	68	977	1,874	1,724	1,401	4,540		46,457	
PUBLIC WATER SYSTEM (358)	0.00	0	0	0	0	0	0	0	1,436 0	5,976	
PRIVATE WATER SYSTEM (359)	0.00	0	0	0	180	110	89	379	•	0	
INDIVIDUAL SEWAGE DISP (361)	5.11	1,213	2,408	92,942	73,950	80,638	83,763	270,501	0	379	
Group Total	5.61	1,980	3,244	106,909	85,972	96,502	94,722	316,228	60,792	331,293	
Facility Programs					,	200000	274/44	310,220	67,877	384,105	
FOOD HYGIENE (348)	2.14	195	869	26,134	25,665	41,107	25,269	86,185	21.000	110 104	
BODY ART (349)	0.00	0	0	0	0	0	0	~ .	31,990	118,175	
GROUP CARE FACILITY (351)	1.41	396	642	26,427	10,075	21,717	17,640	0 53,420	22.420	0	
MIGRANT LABOR CAMP(352)	0.00	0	0	0	0	0	0	33,420	22,439	75.859	
HOUSING, PUBLIC BLDG SAFETY, SANITATION	35 9)00	0	0	0	0	0	0	0	0	0	
MOBILE HOME AND PARKS SERVICES (354)	0.34	127	308	7,415	2,133	5,668			0	0	
SWIMMING POOLS/BATHING (360)	2.77	510	1,456	30,450	17,301	55,886	4,604	14,687	5,133	19,820	
BIOMEDICAL WASTE SERVICES(364)	0.00	0	0	0	0		23,162	64,198	62,601	126,799	
• •	-	**		v	v	0	0	0	0	0	

ATTACHMENT II. OKALOOSA COUNTY HEALTH DEPARTMENT

Part III. Planned Staffing, Clients, Services, And Expenditures By Program Service Area Within Each Level Of Service
October 1, 2009 to September 30, 2010

percentage of the second second		100			uarterly Expe	nditore Pla	a de			
	FTE's (0.00)	Clients	Comme	İst	2nd	3rd	4th			Grand
C. ENVIRONMENTAL HEALTH:	(u.uu)	Units	Services		(Whole doll	ars only)		State	County	Total
Facility Programs										
* *										
TANNING FACILITY SERVICES(369)	0.13	45	106	1,630	-7	1,908	1,550	4,479	2,157	6,636
Group Total Groundwater Contamination	6.79	1,273	3,381	92,056	56,722	126,286	72,225	222,969	124,320	347,289
STORAGE TANK COMPLIANCE (355)	0.00	0	0	0	0	0	0	0	0	0
SUPER ACT SERVICE (356)	0.12	3	94	1,114	1,868	1,740	1,313	5,527	508	6,035
Group Total Community Hygiene	0.12	3	94	1,114	1,868	1,740	1,313	5,527	508	6,035
RADIOLOGICAL HEALTH(372)	0.00	0	0	0	0	0	0	0	0	0
TOXIC SUBSTANCES (373)	0.00	0	0	0	0	0	0	0	0	0
OCCUPATIONAL HEALTH(344)	0.00	0	0	0	0	0	0	0	0	0
CONSUMER PRODUCT SAFETY (345)	0.00	0	0	0	1,028	3,631	7.512	12,171	0	12,171
INJURY PREVENTION (346)	0.00	0	0	0	0	0	0	0	0	0
LEAD MONITORING SERVICES (350)	0.00	0	0	0	0	0	0	0	0	
PUBLIC SEWAGE (362)	0.00	0	0	0	0	0	0	0	Û	0
SOLID WASTE DISPOSAL(363)	0.00	0	0	0	0	0	0	0	0	0
SANITARY NUISANCE (365)	0.15	31	70	1.375	1.614	1.799	1.462	4,591	1,659	-
RABIES SURVEILLANCE/CONTROL SERVICE	S (36 0)44	366	923	24.131	25,811	30,018	24,385	76,819	27,526	6,250 104,345
ARBOVIRUS SURVEILLANCE (367)	0.00	0	0	0	0	0	0	70,619	27,320	
RODENT/ARTHROPOD CONTROL (368)	0.00	0	0	0	0	0	0	0	0	0
WATER POLLUTION (370)	0.00	0	0	o .	0	0	0	0	0	0
AIR POLLUTION (371)	0.00	0	0	0	0	0	0	0	0	0
Group Total	1.59	397	993	25,506	28,453	35,448	33,359	93,581	29.185	*
ENVIRONMENTAL HEALTH SUBTOTAL	14.11	3,653	7,712	225,585	173,015	259,976	201,619	638,305	29,183	122,766 860,195
D. SPECIAL CONTRACTS:				*	, .	,,,,,	,-,-	000,000	221,090	000,193
SPECIAL CONTRACTS (599)	0.00	0	0	0	0	0	0	ð	n	6
SPECIAL CONTRACTS SUBTOTAL	0.00	0	0	0	0	0	0	0	0	0
TOTAL CONTRACT	135.51	38,546	244,847	2,264,960	2,162,232 2		2,001,173	-		9,000,814

ATTACHMENT V

OKALOOSA COUNTY HEALTH DEPARTMENT

SPECIAL PROJECTS SAVINGS PLAN

IDENTIFY THE AMOUNT OF CASH THAT IS ANTICIPATED TO BE SET ASIDE ANNUALLY FOR THE PROJECT.

CONTRACT YEAR	STATE		COUNTY	TOTAL		
2006-2007	\$	\$		\$	**	
2007-2008	\$ 			***************************************	*	
2008-2009	\$ 353,640	\$	206,360	\$	560,000	
2009-2010	\$ 517,419	\$	301,930	\$	819,349	
2010-2011	\$	\$		\$	±-	
PROJECT TOTAL	\$ 871,059	\$	508,290	\$	1,379,349	

SPECIAL PROJECT CONSTRUCTION/RENOVATION PLAN

PROJECT NAME:	FWB Dental Clinic/Public Health Offices						
LOCATION/ ADDRESS:	Existing county building	Existing county building next door to 221 Hospital Dr NE, FWB					
PROJECT TYPE:	NEW BUILDING X NEW ADDITION	ROOFING PLANNING STUDY OTHER					
SQUARE FOOTAGE:	12000						
PROJECT SUMMARY: Describe scope	of work in reasonable det	ail.					
Clean asbestos from building and renova	ate it for a dental clinic & o	ffice space.					
ESTIMATED PROJECT INFORMATION START DATE (initial expenditure of funds): COMPLETION DATE:	October-10 December-13						
CONSTRUCTION COSTS: 5 FURNITURE/EQUIPMENT 5	90,000 1,010,000 400,000 1,500,000						
COST PER SQ FOOT:	\$ 91.66666667						

Special Capital Projects are new construction or renovation projects and new furniture or equipment associated with these projects and mobile health vans.

ATTACHMENT V

OKALOOSA COUNTY HEALTH DEPARTMENT

SPECIAL PROJECTS SAVINGS PLAN

IDENTIFY THE AMOUNT OF CASH THAT IS ANTICIPATED TO BE SET ASIDE ANNUALLY FOR THE PROJECT.

CONTRACT YEAR		<u>STATE</u>	Q	COUNTY	TOTAL
2006-2007	\$	**	\$		\$ ···
2007-2008	\$	**	\$	-	\$
2008-2009	5	8,437	\$	4,923	\$ 13,360
2009-2010	\$	7F	\$	***	\$ *
2010-2011	\$	~	\$	**	\$ ***
PROJECT TOTAL	\$	8,437	\$	4,923	\$ 13,360

SPECIAL PROJECT CONSTRUCTION/RENOVATION PLAN

PROJECT NAME:	Facility Renovations
LOCATION/ ADDRESS:	221 Hospital Dr NE, FWB
PROJECT TYPE:	NEW BUILDING ROOFING RENOVATION X PLANNING STUDY NEW ADDITION OTHER
SQUARE FOOTAGE:	31818
PROJECT SUMMARY: Describe scope of	of work in reasonable detail.
FWB facility: Harden the building against	vide equipment to accommodate generator. wind damage by installing window mesh screening. Project Completed 02/10***
ESTIMATED PROJECT INFORMATION: START DATE (initial expenditure of funds): COMPLETION DATE:	July-08 February-10
DESIGN FEES: \$ CONSTRUCTION COSTS: \$ FURNITURE/EQUIPMENT TOTAL PROJECT COST: \$	3/1001111/10011111111111111111111111111
COST PER SQ FOOT: \$	0

Special Capital Projects are new construction or renovation projects and new furniture or equipment associated with these projects and mobile health vans.

ATTACHMENT V

OKALOOSA COUNTY HEALTH DEPARTMENT

SPECIAL PROJECTS SAVINGS PLAN

STATE

\$

CONTRACT YEAR 2006-2007

IDENTIFY THE AMOUNT OF CASH THAT IS ANTICIPATED TO BE SET ASIDE ANNUALLY FOR THE PROJECT.

\$

COUNTY

TOTAL

\$

	2006-2007	3	Φ	Ψ
	2007-2008	\$	\$	
	2008-2009	\$	\$	\$
	2009-2010	\$ <u>178,935</u>	\$ <u>104,414</u> _	\$283,349
	2010-2011	\$	\$	\$
P	ROJECT TOTAL	\$ <u>178,935</u>	\$ <u>104,414</u>	\$283,349
	SPECIAL PRO	OJECT CONSTRUCTION	ON/RENOVATION PLAN	ı
PROJ	ECT NAME:	Mobile Dental Van		
LOCA	TION/ ADDRESS:	810 E James Lee Blv	rd, Crestview	
PROJ	ECT TYPE:	NEW BUILDING RENOVATION NEW ADDITION	ROOFING PLANNING STUDY OTHER	<u> </u>
SQUA	RE FOOTAGE:			
PROJ	ECT SUMMARY: Describe sco	pe of work in reasonable	detail.	
	Acquire a mob	ile dental van and needed	I infrastructure to support it.	
		Project Abandon	ed 5/10	
STAR	MATED PROJECT INFORMATION T DATE (initial expenditure of funds): PLETION DATE:			
CONS FURN	ON FEES: STRUCTION COSTS: IITURE/EQUIPMENT L PROJECT COST:	\$ \$ \$		
COST	PER SQ FOOT:	\$		

Special Capital Projects are new construction or renovation projects and new furniture or equipment associated with these projects and mobile health vans.

STANDARD CONTRACT BETWEEN

OKALOOSA COUNTY BOARD OF COUNTY COMMISSIONERS

AND

STATE OF FLORIDA DEPARTMENT OF HEALTH AND REHABILITATIVE SERVICES

Pursuant to Chapter 154, Florida Statutes this contract is entered into between the Department of Health and Rehabilitative Services, hereinafter referred to as the "department", and

Okaloosa County, hereinafter referred to as the "county". This contract stipulates the services that will be provided by the county public health unit, hereinafter referred to as the CPHU, the sources and amount of funds that will be committed to the provision of these services, the administrative and programmatic requirements which will govern the use of these funds, and the respective responsibilities of the department and the county in enabling the CPHU "to promote, protect, maintain, and improve the health and safety of the citizens and visitors through promotion of the public health, the control and eradication of preventable diseases, and the provision of primary health care for special populations."

`Department'', the State of Florida, Department of Health and Rehabilitative Services, or its successor in interest and is specifically intended to include the officers, agents, and employees of the Department. It is expressly understood by the parties that governmental reorganization occurs within the State of Florida and that named entity which is responsible for the operation of the County Public Health Units would change upon the formation of the new Department of Health during the duration of this contract. Upon the formation of the new Department of Health, the name `County Public Health Units' shall be changed to `County Health Departments' as amended in Section 154.02, F.S.

The word, `Department'', as used herein, is intended to subtend and include the entity which is responsible for the County Public Health Units in the State of Florida, regardless of name.

I. General Provision:

Both parties agree that the CPHU shall:

- A. Provide services according to the conditions specified in Attachment I and all other attachments to this contract; and
- B. Fund the services specified in Attachment II, Part III, at the funding level specified for each program service area in that attachment.

II. Federal State Laws and Regulations:

Both parties agree that the CPHU shall:

- A. Comply with the provisions contained in the Civil Rights Certificate, hereby incorporated into this contract as Attachment III;
- B. Comply with the provisions of 45 CFR, Part 74, and other applicable regulations if this contract contains federal funds;
- C. Comply with all applicable standards, orders, or regulations issued pursuant to the Clear Air Act as amended (42 USC 1857 et seq.) and the Federal Water Pollution Control Act as amended (33 USC 1368 et seq.), if this contract contains federal funds and the total contract amount is over \$100,000; and
- D. Comply with applicable sections of Chapter 427, Florida Statutes, (Transportation Services) and Chapter 41-2, Florida Administrative Code, (Coordinated Community Transportation Services) regarding the provision of transportation services for the transportation disadvantaged if this contract contains any state, federal or local funds which are used to provide for direct or indirect (ancillary) transportation services.

III. Records, Reports and Audits:

Both parties agree that the CPHU shall:

- A. Maintain books, records and documents in accordance with accounting procedures and practices which sufficiently and properly reflect all expenditures of funds provided by the department, the county and other sources under this contract. Books, records and documents must be adequate to enable the CPHU to comply with the following reporting requirements:
 - 1. The revenue and expenditure requirements in the State Automated Management Accounting Subsystem;
 - 2. The client registration and services reporting requirements of the minimum data set as specified in the Client Information System/Health Management Component Manual and any revisions subsequent to the January 1, 1984 version, or the equivalent as approved by the State Health Office. Any reporting system used by or on behalf of the CPHU to produce the above information must provide data in a machine readable format approved by the

department which can be transferred electronically to the Client Information System;

- 3. The CPHU is responsible for assuring that all contracts with service providers include provisions that all subcontracted services be reported back to the CPHU in a manner consistent with the client registration and service reporting requirements of the minimum data set as specified in the Client Information System/Health Management Component Manual and any revisions subsequent to the January 1, 1984 version;
- 4. Financial procedures specified in the department's Accounting Procedures Manuals, Accounting memoranda's, and Comptrollers memoranda's;
- 5. All appropriate CPHU employees shall report time in the Client Information System/Health Management Component compatible format by program component for at least the sample periods specified by the department; and
- 6. Any other state and county program specific reporting requirements detailed in attachments to this contract.
- B. Assure these records shall be subject during normal business hours to inspection, review or audit by state or county personnel duly authorized by the department or the county, as well as by federal personnel;
- C. Retain all financial records, supporting documents, statistical records, and any other documents pertinent to this contract in conformance with the retention schedules required in HRSM 15-1, "Records Management Manual";
- D. Allow persons duly authorized by state or county, and federal auditors, pursuant to 45 CFR, Part 74.24(a), (b), and (d) to have full access to, and the right to examine said records and documents during said retention period; and
- E. Include these aforementioned audit and record-keeping requirements in all approved subcontracts and assignments.

IV. Purchasing Procedures:

All county public health units will adhere to the State of Florida purchasing rules and regulations except when purchasing through the county to obtain a better price or service. When purchases are more cost effective through the

county, the county procedures and regulations will be followed. Copies of the State Purchasing Rules and Regulations shall be maintained at the CPHU and if any purchases are made through the county system, the County Procurement procedures must also be in place for audit and management purposes. When purchasing through the County system, the order and payment must be documented to note the county procedures were used because they were more cost effective. The CPHU may use the County Purchasing Department for purchasing and be reimbursed through the trust fund.

V. Monitoring:

Both parties agree that, as either determines necessary, the department and/or the county shall monitor the budget and services as detailed in Attachment II and operated by the CPHU or its subcontractor or assignee.

VI. Safequarding Information:

Both parties agree that the CPHU shall not use or disclose any information concerning a recipient of services under this contract for any purpose not in conformity with the state law, regulations or manual (HRSM 50-2 Security of Data and Information Technology) and federal regulation (45 CFR, part 205.50), except by written consent of the recipient, or his/her responsible parent or guardian when authorized by law.

VII. Assignments:

Both parties agree that the CPHU shall not assign the responsibility of this contract to another party without prior written approval of the department and the county. No such approval by the department and the county of any assignment shall be deemed in any event or in any manner to provide for the occurrence of any obligation of the department or the county in addition to the dollar amount agreed upon in this contract. All such assignments shall be subject to the conditions of this contract and to any conditions of approval that the department and the county shall deem necessary.

VIII.Subcontracts:

Both parties agree that the CPHU shall be permitted to execute subcontracts with the approval of the delegated authority in the department for services necessary to enable the CPHU to carry out the programs specified in this contract, provided that the amount of any such subcontract shall not be for more than ten (10) percent of the total value of this contract.

In the event that the CPHU needs to execute a subcontract for an amount greater than ten (10) percent of the value for this contract, both parties to this contract must agree in writing to such a subcontract prior to its execution.

No subcontracts shall be deemed in any manner to provide for the occurrence of any obligation of the department or the county in addition to the total dollar amount agreed upon in this contract. All such subcontracts shall be subject to the conditions of this contract and to any conditions of approval that the department and the county shall deem necessary.

IX. Insurance:

The County agrees to provide adequate fire and casualty insurance coverage for all furnishings and equipment in health unit offices and buildings. Buildings used by the health unit that are owned by the County, and all furnishings and equipment owned by the County, shall be insured through the County's insurance program, which shall be either a self-insurance program or insurance purchased by the County. For any buildings, furnishings and equipment used by the health unit but not owned or insured through the County, it is the responsibility of the health unit to obtain adequate insurance coverage either through the County, the state, or private insurance.

X. Payment for Services:

A. The department agrees:

To pay for services identified in Schedule "C" of the operating budget (General Revenue and Federal), and reflected in Attachment II, Part II, as the State's appropriated responsibility in an amount not to exceed \$2,534,398; and the State share of all state authorized fees in an anticipated amount of \$230,135. In addition, all "OTHER" state revenues from whatever sources to be appropriated to the HRS County Public Health Unit Trust Fund for services to be provided by the county health unit in an amount of \$853,559, for a grand total State cash contribution of \$3,618,092. The State's obligation to pay under this contract is contingent upon an annual appropriation by the legislature.

B. The county agrees:

To pay for services identified in Attachment II, Part II, as the county's responsibility in an appropriated amount not to exceed \$336,627. In addition, the county shall provide its share of all county authorized fees in an anticipated amount of \$314,909. These amounts,

plus any "OTHER" local revenues in the amount of \$101,215, includes all revenues from whatever sources to be appropriated to the HRS County Public Health Unit Trust Fund for services to be provided by the county health unit for a grand total county cash contribution of \$752,751.

XI. The department and the county mutually agree:

A. Effective date:

- 1. This contract shall begin on October 1, 19<u>96</u> or the date on which the contract has been signed by both parties, whichever is later.
- 2. This contract shall end on September 30, 1997.

B. Termination:

1. Termination because of lack of funds:

In the event funds to finance this contract become unavailable, either party may terminate the contract upon no less then twenty-four hours notice in writing to the other party. Said notice shall be delivered by certified mail, return receipt requested, or in person with proof of delivery. The department or the county shall be the final authority as to the availability of funds, staffing and services shall be reduced appropriately.

2. Termination for breach:

Unless breach is waived by either party in writing, either party may, by written notice to the other party, terminate this contract upon no less that twenty-four (24) hours notice. Said notice shall be delivered by certified mail, return receipt requested, or in person with proof of delivery. If applicable, either party may employ the default provisions in Chapter 13A-1, Florida Administrative Code. Waiver of breach of any provision of this contract shall not be deemed to be a waiver of any other breach and shall not be construed to be a modification of the terms of the contract. The provisions herein do not limit either party's right to remedies at law or to damages.

3. Termination at will:

This contract may be terminated by either party upon no less than thirty (30) days notice, without

cause. Said notice shall be delivered by certified mail, return receipt requested, or in person with proof of delivery.

C. Notice and contact:

The contract manager for the department for this contract is <u>George Stedman</u>. The representative of the county for this contract is <u>Robert D. McGuire</u>. In the event that different representatives are designated by either party after execution of this contract, notice of the name and address of the new representative will be rendered in writing to the other party and said notification attached to originals of this contract.

D. Modification:

Modifications of provisions of this contract shall, unless otherwise specified in Attachment I, be enforceable only when they have been reduced to writing and duly signed by both parties to this contract.

E. Name and address of payee:

The name and address of the official payee to whom the payment shall be made is: Public Health Unit Trust Fund, Okaloosa County, 221 Hospital Drive, NE Ft. Walton Beach, Florida 32548.

F. All terms and conditions included:

This contract and its attachments as referenced, (Attachment I through \underline{IX}), contain all the terms and conditions agreed upon by the parties.

In WITNESS THEREOF, the parties hereto have caused this $\underline{51}$ page contract to be executed by their undersigned officials as duly authorized.

	STATE OF FLORIDA DEPARTMENT OF HEALTH AND
BOARD OF COUNTY COMMISSIONERS FOR Okaloosa COUNTY	REHABILITATIVE SERVICES
SIGNED BY: Danis Deliler	SIGNED BY: Man allepite
_	(Department Authority)
NAME: <u>Dennis D. Nicholson</u>	NAME: Charles W. Bates
TITLE: Chairman	TITLE: District Administrator
DATE: 9/25/96	DATE: 9/20/96
ATTESTED TO:	Math Silling
SIGNED BY: TOPOLY MICHIELD	SIGNED BY: // (M) (D)
·	CPHU Director/Administrator
NAME: Robert D. McGuire	NAME: Matthew G.Kinzelman, M.D.
TITLE: Deputy Clerk of Courts	TITLE: CPHU Director
DATE: 9/25/96	DATE: 9/25/96
, ,	# 1 /

SPECIAL PROVISIONS

I. County Public Health Unit Trust Fund:

Both parties agree:

- A. That all funds to be expended by the CPHU shall be deposited in the County Public Health Unit Trust Fund (CPHUTF) maintained by the state treasurer.
- B. That all funds deposited in the County Public Health Unit Trust Fund shall be expended by the department solely for services rendered by the CPHU as specified in this contract. Nothing shall prohibit the rendering of additional services not specified in this contract.
- C. That funds deposited in the County Public Health Unit Trust Fund for the CPHU in Okaloosa County shall be accounted for separately from funds deposited for other CPHUs, and shall be used only for public health Okaloosa County. services in should the expenditures exceed total planned expenditure amount for either the county or the state as agreed to in this contract, the HRS county public health unit will, by agreement between the department and the county, draw down from the trust fund balance, if any, to cover the excess expenditures, or will cut back services to come within budget.
- That any surplus/deficit funds, including fees or D. accrued interest, remaining in the CPHUTF account at the end of the contract year shall be credited/debited to the state or county, as appropriate, based on the funds contributed by each and the expenditures incurred Expenditures will be charged to the program accounts by state and county based on the ratio of planned expenditures in the core contract, then funding from all sources is credited to the program accounts by and county. The equity share of surplus/deficit funds accruing to the state and county is determined each month and at contract year end. funds may be applied toward the funding requirements of each participating governmental entity in the following year. However, in each such case, all surplus funds, including fees and accrued interest, shall remain in the trust fund and shall be accounted for in a manner which clearly illustrates the amount has been credited to each participating which governmental entity. The planned use of surplus funds shall be reflected in Attachment II, Part I of this contract, with special projects explained in Attachment VIII:

- Funds designated for Special Projects must go capital projects and durable goods without Examples of projects significant recurring costs. this criteria include meeting construction renovation of facilities and associated infrastructure; purchase of information system hardware/software and purchase of telecommunications equipment. Examples of items not meeting this criteria include grant funds for such prevention direct services as tobacco provision of child safety seats; staff salaries; retirement obligations; rent/leases and funds held in anticipation of Medicaid paybacks and/or budget reductions. Special project amounts in ``3'' above should reflect the total amount of funds anticipated to be expended for special projects during the contract This includes funds to complete unfinished projects from previous years as well as for projects initiated during the contract year. More detailed Special Project information, including description and cost by each project, should be listed in Attachment VIII.
- 2) A cash reserve of 12 percent represents approximately six weeks of operating funds. Ongoing cash reserves in excess of 12 percent should be programmed to services.
- E. There shall be no transfers of funds between the three levels of services without a contract amendment duly signed by both parties to this contract and the proper budget amendments unless the CPHU director/administrator determines that an emergency exists wherein a time delay would endanger the public's health and the Deputy Secretary for Health has approved the transfer. The Deputy Secretary for Health shall forward written evidence of this approval to the CPHU within 30 days after an emergency transfer.
- F. That either party may increase or decrease funds to this contract by notifying the other party in writing of the amount and purpose for the increased/decreased funding, and allowing 30 days for written objection before the additional funds are released for expenditure or the state allocation is decreased. A decrease in funds must be related to a reduction, shortfall, or sequestering of anticipated appropriations.

- That the contract shall include as Part III of G. Attachment II a section entitled "Planned Staffing, Clients, Service and Expenditures by Type of Service Within Each Level of Service". This section shall include the following information for each type of service area within each level of service:
 - the planned number of full-time equivalents (FTE's) by level of service;

 - the planned number of services to be provided; the planned number of individuals/units to be served; and
 - the planned state and county expenditures.

Expenditure information shall be displayed quarterly plan to facilitate monitoring of contract performance.

- That adjustments in the planned expenditure of funds Η. for each type of service within each level of service are permitted without an amendment to this contract.
- That the CPHU shall submit quarterly reports to the I. county and the department which shall include at least the following sections:
 - A transmittal letter briefly summarizing CPHU activity year-to-date;
 - 2. DE385L1 - "CPHU Contract Management Variance Report;
 - 3. DE580L1 - "Analysis of Fund Equities"; and
 - A written explanation of the variances reflected 4. in the DE385L1 report for each quarter of the contract year if the CPHU exceeds the tolerance levels as specified below as of the end of the quarterly report period:
 - The cumulative percent variance cannot exceed a. than 25 percent the planned expenditures for a particular type of service or fall below planned expenditures by more than 25 percent.
 - However, if the cumulative amount of variance b. between actual and planned expenditures for the report period for a program service area does not exceed one percent of the cumulative planned expenditures for the level of service in which the type of service is included, a variance explanation is not required.

- 5. The CPHU Contract Management Variance Report shall:
 - a. Explain the reason for the variances in expenditures in any program service area which exceeds the tolerance levels established above;
 - b. Specify steps that will be taken to comply with the contract expenditure plan, including a contract amendment, if necessary; and
 - c. Provide a time table for completing the steps necessary to comply with the plan. Failure of the CPHU to accomplish the planned steps by the dates established in the written explanation shall constitute non-performance under the contract and the county or the department may withhold funds from contract or take other appropriate administrative action to achieve compliance.
- J. The required dates for the CPHU director's/ administrator's quarterly report to the county and the department shall be as follows:
 - March 1, 1997 for the report period October 1, 1996 through December 31, 1996;
 - June 1, 1997 for the report period October 1, 1996 through March 31, 1997;
 - 3. September 1, 1997 for the report period October 1, 1996 through June 30, 1997; and
 - 4. December 1, 19<u>97</u> for the report period October 1, 1996 through September 30, 19<u>97</u>.

II. Fees:

A. Environmental regulatory fees:

The department shall establish by administrative rule, fees for environmental regulatory functions designated in Attachment IV of this contract and conducted by the CPHU. Such fees shall supersede any environmental regulatory fees existing prior to the effective date of the department's rule. The county may, however, establish fees pursuant to section 381.0016, Florida Statutes, which are not inconsistent with department rules and to the statutes, after consultation with the department.

B. Communicable disease service fees:

The department may establish by administrative rule, fees for communicable disease services, other than environmental regulatory services, designated in this contract and conducted by the CPHU. The county may establish fees pursuant to section 381.0016, Florida Statutes, which are not inconsistent with department rules and other statutes. All state or federally authorized communicable disease services fees shall be listed in Attachment IV of this contract. All county authorized communicable disease services fees shall be listed in Attachment V of this contract.

C. Primary Care Fees:

The county may establish fees for primary care services designated in this contract and conducted by the CPHU except for those services for which fee schedules are specified in federal or state law or regulations.

Both parties further agree:

- 1. That such fees shall be established by resolution of the Board of County Commissioners, if promulgated by the county, or by administrative rule, if promulgated by the department;
- 2. That there shall be no duplication of fees by the department and the county for communicable disease or primary care services provided by the CPHU;
- 3. That primary care fees shall be listed in Attachment V (county) of this contract.
- D. Communicable disease and primary care fees shall automatically be established by the department and the county at the Medicaid rate upon signature of this contract unless otherwise specified by either party according to procedures set forth in II, B and C of this section.

E. Collection and use of fees:

Both parties agree that:

1. Proceeds from all fees collected by or on behalf of the CPHU, whether for environmental, communicable disease, or primary care services, shall only be used to fund services provided by the CPHU;

2. All fees collected by or on behalf of the CPHU shall be deposited with the State Treasury and credited to the County Public Health Unit Trust Fund or other appropriate state account if required by Florida Statute or the State Comptroller.

III. Service Policies and Standards:

.Both parties agree that the CPHU shall adhere to the service policies and standards published by the department in program manuals and other guidelines provided by the department, where they exist, as a guide for providing each funded service specified in Attachment II, Part III of this contract.

IV. Fair Hearing Guidelines:

The provider shall establish a system through which applicants for services and current clients may present grievances over denial, modification or termination of services. The contractor will advise applicants of the right to appeal a denial or exclusion from services, of failure to take account of a client's choice of service, and of his/her right to a fair hearing to the final governing authority of the agency. Specific references to existing laws, rules or program manuals are included in Attachment IX of this contract.

The provider shall post in a readily accessible location and visible to all clients either procedures or a poster informing clients how they may contact the Human Rights Advocacy Committee (HRAC).

V. Personnel:

Both parties agree:

- A. The CPHU shall have at least the following employees:
 - 1. A director or administrator appointed by the Secretary of the department after consultation with the Deputy Secretary for Health and with the concurrence of the Board of County Commissioners;
 - A full-time community health nurse;
 - 3. An environmental health specialist; and
 - 4. A clerk.

- B. That all department employees working in the CPHU shall be supervised by the department and subject to Department of Management Services rules.
- C. Staffing levels shall be established in this contract in Attachment II, Part III as FTE's, and may be changed in accordance with the availability of funds and/or program needs.
- D. The number and classification of employees working in the CPHU that are county employees rather than department employees shall be listed in Attachment VI of this contract.

VI. Facilities:

Both parties agree that:

- A. CPHU facilities shall be provided as specified in Attachment VII of this contract. This attachment shall include a description of all the facilities used by the CPHU, including the location of the facility and by whom the facility is owned;
- B. The county shall own the facilities used by the CPHU unless otherwise provided in Attachment VII of this contract; and
- C. Facilities and equipment provided by either party for the CPHU shall be used for public health services provided that the county shall have the right to use such facilities and equipment, owned or leased by the county, as the need arises, to the extent that such use would not impose an unwarranted interference with the operation of the CPHU.

VII. Use of Funds for Lobbying Prohibited:

The CPHU agrees to comply with the provisions of section 216.347, Florida Statutes, which prohibits the expenditure of contract funds for the purpose of lobbying the legislature or a state agency.

VIII.Method of payment:

- A. The county shall deposit its annual contribution to the County Public Health Unit Trust Fund as specified below.
 - 1. Contributions will be deposited into the County Public Health Unit Trust Fund in twelve (12) equal monthly deposits, by the 10th of each following month.

- 2. The County maintains the Janitorial Contract. The State will release 39,303.00 in October 1996 in a single payment to the Okaloosa County Board of County Commissioners to have associated costs reflected in Contract Management Reports with minimal bookkeeping transactions.
- B. The department shall release state contributions to this contract as follows:
 - Funds appropriated as "Aid to Local Government" shall be released in four quarterly amounts, at the beginning of each quarter of the contract year;
 - 2. WIC and other state funds appropriated in a cost reimbursement category (e.g. expense and special) shall be released on the basis of invoices documenting expenditures.
- IX. Laboratory and Pharmacy Support:

The department agrees to supply laboratory and pharmacy support services for the CPHU at least at the level provided in the prior state fiscal year if funds are available.

X. Emergencies:

Both parties agree, to the extent of their respective resources, that they may assist each other in meeting public health emergencies.

XI. Sponsorship:

In compliance with section 286.25, Florida Statutes, the provider assures that all notices, informational pamphlets, press releases, advertisements, descriptions of the sponsorship of the program, research reports, and similar public notices prepared and released by the provider shall include the statement:

Sponsored by <u>Okaloosa County Public Health Department</u>
Provider

and the State of Florida, Department of Health and Rehabilitative Services." If the sponsorship reference is in written material, the words, "State of Florida, Department of Health and Rehabilitative Services" shall appear in the same size letters or type as the name of the organization.

XII. Indicate in the space below the income eligibility limit for comprehensive primary care clients.

100% of OMB Poverty Guidelines.

XIII. Program Specific Reporting Requirements:

Specific information not available through CIS/HMC or SAMAS must be supplied by completing the following:

- B. Specify in the space below the amount of any county funds earmarked by the Board of County Commissioners for hospitalization in the Improved Pregnancy Outcome program if such funds are deposited in the CPHU Trust Fund and included in the IPO line on Attachment II, Part III, of this contract.

\$ N/A .

C. Complete the planned Family Planning budget information on the following page for this contract period.

XIV. County Fees:

Those individual fees established by the county per ordinance or resolution and listed in Attachment V shall automatically be adjusted to, at least, the Medicaid reimbursement rate without formal amendment to this contract in accordance with F.S. 154.06 should said reimbursement rate be increased or decreased. See Page 12, Section D.

COUNTY PUBLIC HEALTH UNIT PLANNED FAMILY PLANNING BUDGET FOR CONTRACT YEAR

	Schedule C					
Object Class	Title X	State FP General Revenue	Title XIX	Other (include G.R. non-categorical for FP)	Fees & 3rd Party	Total
Personnel Salaries	50,377	75,974	35,400	199,589		361,340
Fringe Benefits	0			145,306		145,306
Other	0			20,000	28,020	48,020
Contracts (excluding sterilizations)	<u>0</u>	11.505	en e			11,505
SUBTOTAL (must equal Schedule C Title X and/or State FP general revenue)	50,377	87,479	35,400	364,895	28,020	566,171
Sterilizations (if funds are in CPHU trust fund)	35,149					35,149
TOTAL*	85,526	87,479	35,400	364,895	28,020	601,320

^{*}Must equal family planning grand total on Attachment II, Part III of the contract.

ATTACHMENT II PLANNED FUNDING & EXPENDITURES

	Estimated State Share of CPHU Trust Fund Balance as of 09/30/96	Estimated County Share of CPHU Trust Fund Balance as of 09/30/96	Total
1. CPHUTF Ending Balance 09/30/96	\$922,503	\$661,565	\$1,584,068
 Drawdown for Contract Year October 1, 1996 to September 30, 1997 	\$600,000	0	\$600,000
 Special Project use for Contract Year October 1, 1996 to September 30, 1997 	\$234,135	\$661,565	\$895,700
4. Balance Reserved for Contingency Fund October 1, 1996 to September 30, 1997 (12% Recommended for Emergency or Cash Flow)	\$88,368	0	\$88,368

Part I. PLANNED USE OF COUNTY PUBLIC HEALTH UNIT TRUST FUND BALANCES

Note: The total of items 2, 3 and 4 must equal the ending balance in item 1.

Funds designated for Special Projects must go for capital projects and durable goods without significant recurring costs. Examples of projects meeting this criteria include construction and renovation of facilities and associated infrastructue; purchase of information system hardware/software and purchase of telecommunications equipment. Examples of items not meeting this criteria include grant funds for direct services such as tabocco prevention and provision of child safety seats; staff salaries; retirement obligations; rent/leases and funds held in anticipation of Medicaid paybacks and/or budget reductions. Special project amounts in "3" above should reflect the total amount of funds anticipated to be expended for special projects during the contract year. This includes funds to complete unfinished projects from previous years as well as for projects initiated during the contract year. More detailed Special Project information, including description and cost by each project, should be listed in Attachment VIII.

A cash reserve of 12 percent represents approximately six weeks of operating funds. Ongoing cash reserves in excess of 12 percent should be programmed to services.

ATTACHMENT II Okaloosa
Part II. SOURCES OF CONTRIBUTIONS TO CPHU

STATE		CPHU Trust Fund (Cash)	Other Contributions	Total
1. GE	NERAL REVENUE			
Revenue Object Code	ALG/Contributions to CPHU (Cat. 050329)			•
015050	Contribution To CPHU (050329)	957,661	0	957,661
015011	Primary Care (050329/050331)	296,726	0	296,726
015065	AIDS Prev & Surveillance (050329)	30,093	0	30,093
015050	Mig Lbr Camp Sanitation (050329)	0	0	0
015050	Home Health Svc Pilot (050329)	0	0	0
015050	Immunization Outreach Teams (050329)	13,899	0	13,899
015050	Community TB Program (050329)	33,501	0	33,501
015050	Indoor Air Assist (050329)	0	. 0	0
015048 015065	STD Program (050329)	. 0	0	0
015065	AIDS Patient Care (050026) School Health Serv (051106)	90.005	0	00 005
015115	School Health Suppl. (051106)	80,985	0	80,985 .0
015124	Imp. Pregnancy Outcome (050707)	95,223	0	95,223
015124	Imp. Pregnancy Outcome (050870)	11,788	. 0	11,788
015137	IPO/Healthy Start (050707)	134,731	0	134,731
015137	IPO/Healthy Start (050870)	134,731	0	134,731
015123	Family Planning (050001)	75,974	0	75,974
	Other General Revenue: (Specify by Object Code)			
		0	0	0
		0	0	0
•		0	0	0
		0	0	0
~-~-		0	0	0
Total St	ate General Revenue	1,730,581	0	1,730,581

ATTACHMENT II Okaloosa
Part II. SOURCES OF CONTRIBUTIONS TO CPHU

	STATE	CPHU Trust Fund (Cash)	Other Contributions	Total
2.	Other State Funds (Non General Revenue Funds)			
015121 010304 015026 015029 015029 015072	Superact Reimbursement Stationary Pollutant Storage-DER Bio-Medical Waste (DER) X-Ray Inspection - Transfer Radioactive License Fee Transfer Safe Drinking Water-DER	0 0 0 0 0	0 0 0 0 0	0 0 0 0 0
	Other Non General Revenue (Specify by Object Code)			
		0 0 0 0 0	0 0 0 0 0	0 0 , 0 0 0
Total St	ate Non General Revenue	0	0	0
3.	Federal Funds			
015049 015067 015084 015073 015127 015127 015132	STD Program (050329) Community TB (050329) Immunization Action Plan (050329) Immun/Project Field Staff (180000) MCH Grt. Child Health (050870) MCH Grt. Child Hlth (0-1),(050870) MCH Grt. Dental Projects (050870)	0 0 62,112 0 12,549 4,861 48,688	0 0 0 0 0	0 0 62,112 0 12,549 4,861 48,688
015133 015134	Family Planning (050001) MCH Grt. IPO (050707)	50,377 34,317	0	50,377 34,317

ATTACHMENT II Okaloosa
Part II. SOURCES OF CONTRIBUTIONS TO CPHU

	STATE	CPHU Trust Fund (Cash)	Other Contributions	Total
015104	NOV. G.A. TRO (050050)	05.400		25 422
015134	MCH Grt. IPO (050870)	25,432	0	25,432
015138	MCH Grt. Healthy Start (050707)	5,267	0	5,267
015138	MCH Grt. Healthy Start (050870)	13,315	0	13,315
015051	WIC Administration Transfer	546,899	0	546,899
015064	AIDS Prevention (050329)	0	0	0
015064	AIDS Surv/Serop	0	0	0
015064	Ryan White	0	0	0
015064	AIDS Epid research Study	0	0	0
015071	Water Quality Assurance	0	0	0
015071	OSHA Field Sanit Insp.	0	. 0	0
015058	PREV HLTH BLK GRT-Hypertension (180000) 0	0	0
015125	PREV HLTH BLK GRT-HERR (101505)	0	0	0
015063	PREV HLTH BLK GRT-Chronic Disease Init	0	0	0
015058	PREV HLTH BLK GRT-Svs to the Elderly	0	0	0
015030	PREV HLTH BLK GRT-Migrant Labor (18000	0) 0	0	0
015044	PREV HLTH BLK GRT-Rape Awareness	,	0	0
015045	PREV HLTH BLK GRT-Minority Wellness	0	0	0
	Other Federal Funds (Specify by Object Code)			
		0	0	0
		0	0	0
		0	0	0
		0	0	0
		0	0	0
Total Fe	deral Funds	803,817	0	803,817

ATTACHMENT II Okaloosa
Part II. SOURCES OF CONTRIBUTIONS TO CPHU

	STATE	CPHU Trust Fund (Cash)	Other Contributions	Total
4.	Fees Assessed by State or			
	Federal Rules or Regulations			
001091	Communicable Disease Fees	0	0	0
001092	Environmental Health Fees	61,390	0	61,390
001113	Mobile Home and Parks	11,960	0	11,960
001117	Vital Stats-Adm. Fee 50 cents	0	0	0
001132	Food Hygiene Permit	20,515	0	20,515
001133	OSDS Repair Permit	14,000	0	14,000
001134	OSDS Permit Fee	37,200	0	37,200
001135	OSDS Variance Fee	700	0	700
001136	I & M Zoned Operating Permit	300	0	300
001137	Aerobic Operating Permit	300	0	300
001138	Septic Tank Site Evaluation	40,400	0	40,400
001139	Migrant Housing Permit	0	0	0
001140	Biohazard Waste Permit	0	0	0
001141	Non-SDWA System Permit	0	0	0
001142	Non SDWA Lab Sample	0	0	. 0
001144	Tanning Facilities	8,575	0	8,575
001145	Swimming Pools	30,855	0	30,855
001164	Public Water Constr Permit	0	0	0
001165	Private Water Constr Permit	0	0	0
001166	Public Water Annual Oper Permit	285	0	285
015053	Bottled Water Trans Fees	0	0	0
	Other State Fees	•		
	(Specify by Object Code)			
		0	0	0
001026	Returned Check Ser Fees	45	0	45
010403	Fees-Copy of Public Doc	250	0	250
	Lab Fee Bacterial Analysis	160	0	160
001201	Research Fee-OSTDS	3,200	0	3,200
Total S	tate Fees	230,135	0	230,135

ATTACHMENT II Okaloosa
Part II. SOURCES OF CONTRIBUTIONS TO CPHU

090001 Dr	her Cash Contributions aw down from Public Health Unit ust Fund, if any. dicaid	600,000	0	
	ust Fund, if any.	600,000	0	
	dicaid		Ŭ	600,000
6. Me	uicaiu			
	U Incm: Medicd-Pharmacy	0	0	0
	U Incm: Medicd-Other	. 0	0	0
	U Incm: Medicd-EPSDT	21,621	0	21,621
	U Incm:Medicd-Dental U Incm:Medicd-FP	0	0	0
	U Incm:Medicd-Physician	35,400	0	35,400
	U Incm:Medicd-Physician U Incm:Medicd-Nursing	0	0	0
	U Incm:Medicd-Ndrsing	0	0	0
	U Incm: Medicaid Maternity	146	0	146
	U Incm: Medicaid Comp. Child	39,286	0	39,286
	U Incm: Medicaid Comp. Adult	34,100 58,058	0	34,100
001208 Me	dipass \$3.00 Adm. Fee	15,156	0 0	58,058 15,156
ot	her Medicaid (Specify by Object Cod	le)		
		0	0	0
001087 CHU	Incm:Medicaid-STD	2,992	0	2,992
		0	0	0
		0	0	0
		0	0	0
Total Medic	aid	206,759	0	206,759

ATTACHMENT II Okaloosa
Part II. SOURCES OF CONTRIBUTIONS TO CPHU

	STATE	CPHU Trust	Fund (Cash)	Other Contributions	Total
7.	Allocable Revenue (Specify by Object Code)				
			0	0	0
			0	0	0
			0	0	0
			0	0	0
			0	0	0
			0	0	0
			0	0	0
			0	<u> </u>	0
			0	0	0
			0	0	0
005040	Interest Earned State Investment		46,800	O	46,800
Total A	llocable Revenue		46,800	0	46,800

ATTACHMENT II Okaloosa
Part II. SOURCES OF CONTRIBUTIONS TO CPHU

	STATE	CPHU Trust Fund (Cash)	Other Contributions	Total
8.	Other State Contributions not			
	Deposited in the CPHU Trust Fund	0	0	0
	State Pharmacy Services	0	117,681	117,681
	State Laboratory Services	0	158,433	158,433
	State TB Services	0	0	0
	State Immunization Services	0	143,222	143,222
	State STD Services	0	18,369	18,369
	State Construction/Renovation	0	0	0
	WIC Food Other (Specify)	0	2,708,231	2,708,231
		0	0	0
		0	0	0
		0	0	0
		0	0	. 0
		0	0	.0
 Total	Other Non Cash Contributions	0	3,145,936	3,145,936
Total	State Contributions	3,618,092	3,145,936	6,764,028
		, -,	•	• •

ATTACHMENT II Okaloosa
Part II. SOURCES OF CONTRIBUTIONS TO CPHU

	COUNTY	CPHU Trust Fund (Cash)	Other Contributions	Total
1.	Board of County Commissioners Annual Appropriation:			
008030 008034	Grants-County Tax Direct Grants Cnty Commsn Other	0 336,627	0	0 336,627
2.	Fees Authorized by County Ordinance or Resolution:			
001077 001093 001094 001114 001115 001116 001060	Primary Care Fees Communicable Disease Fees Environmental Health Fees New Birth Certificates Death Certificates Computer Access Fee Vital Statistics Fees Other Other County Fees (Specify by Object Code)	165,120 35,634 0 26,000 71,452 1,362 250	0 0 0 0 0 0	165,120 35,634 0 26,000 71,452 1,362 250
001004 001117 001074	Child Car Seat Prog Vital Stats-Adm. Fee 50 Cents Adult Entertainment	0 4,000 1,691 9,400 0	0 0 0 0	0 4,000 1,691 9,400 0
Total C	ounty Fees	314,909	0	314,909

ATTACHMENT II Okaloosa
Part II. SOURCES OF CONTRIBUTIONS TO CPHU

	COUNTY	CPHU Trust Fund (Cash)	Other Contributions	Total
3.	Other Cash and Local Contributions			
090002	Draw down from Public Health Unit Trust Fund if any: (non revenue)	. 0	0	0
001090 008050	Medicare Grants-Cnty Sch Board Direct	1,500 49,000	0 0	1,500 49,000
	Other Local Contributions (Specify by Object Code)			
		0	0	0
		0	0	0
		0	0	0
		0	0	0
Total Ca	ash and Other Local Contributions	50,500	0	50,500

ATTACHMENT II Okaloosa
Part II. SOURCES OF CONTRIBUTIONS TO CPHU

COUNTY	CPHU Trust Fund (Cash)	Other Contributions	Total
4. Allocable Revenue (Specify by Object Code)			
001029 Third Party Reimbursement	0 37,515 0 0 0	0 0 0 0 0	0 37,515 0 0 0
	0 0 0 0	0 0 0 0	0 0 0
005040 Interest Earned State Investment	13,200	0	13,200
Total County Allocable Revenue	50,715	0	50,715
Total County Cash Contributions	752,751	0	752,751

ATTACHMENT II Okaloosa
Part II. SOURCES OF CONTRIBUTIONS TO CPHU

COUNTY	CPHU Trust Fund (Cash)	Other Contributions	Total
5. BUILDINGS:			
Annual Rental Equivalent Value	0	578,630	578,630
Maintenance	0	55,000	55,000
	0	0	0
	0	0	0
	0	0	0
	0	0	0
	0	0	0
Total Buildings	0	633,630	633,630
6. OTHER COUNTY CONTRIBUTIONS, NOT DEPOSIT	ITED	,	•
Purchasing and Inventory Su	pport 0	5,000	5,000
	0	, o	. 0
	0	0	0
	0	0	0
	. 0	0	0
Total Other Non-Cash Contributions	0	5,000	5,000
Total County Contributions	752,751	638,630	1,391,381

ATTACHMENT II Okaloosa
Part II. SOURCES OF CONTRIBUTIONS TO CPHU

Summary State and County	CPHU Trust Fund (Cash)	Other Contributions	Total
Total State Contributions	3,618,092	3,145,936	6,764,028
Total County Contributions	752,751	638,630	1,391,381
GRAND TOTAL CPHU PROGRAM	4,370,843	3,784,566	8,155,409

ATTACHMENT III

CIVIL RIGHTS CERTIFICATE

The applicant provides this assurance in consideration of and for the purpose of obtaining federal grants, loans, contracts (except contracts of insurance or guaranty), property, discounts, or other federal financial assistance to programs or activities receiving or benefiting from federal financial assistance. The provider agrees to complete the Civil Rights Compliance Questionnaire, HRS Forms 946 A and B, if so requested by the department.

The applicant assures that it will comply with:

- 1. Title VI of the Civil Rights Act of 1964, as amended, 42 U.S.C., 2000 Et seq., which prohibits discrimination on the basis of race, color or national origin in programs and activities receiving or benefiting from federal financial assistance.
- 2. Section 504 of the Rehabilitation Act of 1973, as amended, 29 U.S.C. 794, which prohibits discrimination on the basis of handicap in programs and activities receiving or benefiting for federal financial assistance.
- 3. Title IX of the Education Amendments of 1972, as amended, 20 U.S.C. 1681 et seq., which prohibits discrimination on the basis of sex in education programs and activities receiving or benefiting from federal financial assistance.
- 4. The Age Discrimination Act of 1975, as amended, 42 U.S.C. 6101 et seq., which prohibits discrimination on the basis of age in programs or activities receiving or benefiting for federal financial assistance.
- 5. The Omnibus Budget Reconciliation Act of 1981, P.L. 97-35, which prohibits discrimination on the basis of sex and religion in programs and activities receiving or benefiting from federal financial assistance.
- 6. All regulations, guidelines and standards lawfully adopted under the above statutes.

The applicant agrees that compliance with this assurance constitutes a condition of continued receipt of or benefit from federal financial assistance, and that it is binding upon the applicant, its successors, transferees, and assignees for the period during which such assistance is provided. The applicant further assures that all subcontractors, subgrantees or others with whom it arranges to provide services or benefits to participants or employees in connection with any of programs and activities are not discriminating against those participants or employees in violation of the above statutes, regulations, quidelines, and standards. In the event of failure to comply, applicant understands that the grantor may, at its discretion, seek a court order requiring compliance with the terms of this assurance or seek other appropriate judicial or administrative relief, to include assistance being terminated and further assistance being denied.

ATTACHMENT IV STATE FEE SCHEDULES, BY SERVICE

LEVE	L OF SERVICE/SERVICE:	<u>Fee</u>		Accri	al Reve ling To Trust	The
I.	COMMUNICABLE DISEASE:					
	AIDS, HIV, Alternate Site Testing	\$20 (c	optional)			
		<u>S</u>	Subtotal	\$	-0-	
II.	PRIMARY CARE:					
		<u>s</u>	Subtotal	\$	-0-	

ATTACHMENT IV STATE FEE SCHEDULES, BY SERVICE

III. ENVIRONMENTAL HEALTH:

Revenue
Object
A. ONSITE SEWAGE DISPOSAL (OSTDS) PROGRAM
Fee Code

The following fees are required to accompany application for site evaluations, construction or repair permits, and other services provided by the department.

Application for permitting of an onsite sewage treatment and disposal system which includes application and plan review,			
except repairs\$ 25 X	645	001092	16,125
Site evaluation for a new system\$ 60 X	660	001138	•
Site evaluation for a system repair\$ 40 X	20	001138	39,600 800
Site re-evaluation, new or repair\$ 40 χ	20	001138	800
Permit for new systems, including standard	0		0
subsurface, filled or mounded system\$ 55 (1	X 640		37,200
New system installation inspection\$ 55 (1	·	001092	37,200
Research fee to be collected in addition, and		•	3,,200
concurrent with the permit for a new system			
installation fee until 6/30/2002\$ 5 (2			3,200
Repair permit issuance which includes inspection. \$ 50 (1		001133	14,000
Inspection of system previously in use\$ 50 (1	k 80	001092	4,000
Reinspection fee per visit for site inspections			1,000
after system construction approval\$ 25 X	0	001092	0
Installation reinspection of non-compliant			_
system per each site visit\$ 25 x	21	001092	525
System abandonment permit, includes permit	21		222
issuance and inspection\$ 40 X	20	001092	800
Annual operating permit fee for systems in	20	001032	800
industrial, manufacturing, and equivalent			
areas, and for systems receiving commercial			
sewage waste\$150 X	2	001136	300
Amendments or changes to the operating			
permit during the permit period per change			
or amendment\$ 25 X	0.	001092	0
Aerobic treatment unit operating permit	•		•
per annum\$150 X	2	001137	300
Tank manufacturer's inspection per annum\$100 (4		001092	0.
Septage disposal service permit per annum\$ 50 X		001092	
Additional charge per pumpout vehicle \$ 25 \hat{X}	12 .	001092	600 275
Portable or temporary toilet service permit	11		215
per annum\$ 50 X	9	001092	450
Additional charge per pumpout vehicle\$ 25 X	Ó	001092	.50
Septage stabilization facility inspection	_		J
fee per annum per facility\$150 X	3	001092	450
Septage disposal site evaluation fee per annum\$100 X	3 3	001092	300
Aerobic treatment unit maintenance entity			
permit per annum\$ 25 X	1	001092	25
- · · · · · · · · · · · · · · · · · · ·	_		

Variance application for a single family residence per each lot or building site.....\$150 (3) X 2 001135 300 Variance application for a multi-family or commercial building per each building site.....\$200 (3) X 2 001135 400

- (1) Includes a \$5 surcharge collected by the CPHUs pursuant to construction permit issuance to be transferred to HSES to provide technical, monitoring, training and administrative assistance for this program using revenue object code 001203.
- (2) \$5 research fee to be transferred to HSES using revenue object code 001201.
- (3) . 50% of the variance application fee is placed in the applicable CPHU trust fund; 50% of fee placed in a specific HSES variance account using revenue object code 001204.
- (4) .50% of the septic tank manufacturer inspection fee to be transferred to IISES to provide engineer review of septic tank designs and onsite inspections using revenue object code 001203.

The following fees are required to accompany applications for innovative product approval, registration of individuals or for a certificate of authorization for partnerships and corporations. These fees are deposited by the Onsite Sewage Program Office (HSES).

Application for innovative product approval \$500 Application for registration including	
initial examination\$ 75 Initial registration\$ 75	COLLECTED BY
Renewal of registration\$ 75 Renewal of inactive registration\$100 Certificate of authorization each	SHO
two-year period\$120 Renewal of inactive certificate of	
authorization \$150	

156,850 GROSS

				Revenue
				Object
)	BATHING	PLACES	Fee	Code

B. PUBLIC SWIMMING POOLS AND BATHING PLACES

Annual Permits:

Up to (and including) 25,000 gallons.....\$ 75 (1)X 127 001145 9,525 More than 25,000 gallons......\$160 (1)X 133 001145 21,280 Exempted Condo Pools (over 32 units)....\$50 (1)X 1001145 21,280 Other Fees:

Plan Review (New Construction)......\$50 (1)X 0 001092 0 Plan review for modification of original construction........\$100 (2)X 0 001092 0 Plan/Application review fee for bathing place development.....\$150 (2)X 0 001092 0 Initial operating permit......\$150 (2)X 0 001092 0 Variance Applications......\$125 (2)X 0 001092 0 Variance Applications......\$125 (2)X 0 001145 0

(1) Ten percent (10%) of the permit fee is transferred to HSEH to provide training, monitoring, epidemiological support, program evaluations and technical assistance. Permit fees are prorated on a biannual basis. The 10% must be coded to the Planning and Evaluation Trust Fund in the following manner:

GF = 20, SF = 2, FID = 531003, BE = 60500200, IBI = 00, OCA = K3000, Object Code = 001205, State Program = 0402000004, SI = RV

- (2) Fee collected by HSEH, the 12 delegated counties and District I.
- (3) Fee collected by HSEH and the CPHUs then transferred to HSEH.

Revenue
Object
C. MOBILE NOME & RECREATIONAL VEHICLE PARKS Fee Code

Annual Permits:

5 - 14 Spaces\$50	(1) X	74 001113	3,700
15 - 171 Spaces\$3.50/space	(1) X	64 001113	8,260
172 and above\$600	(1) X	0 001113	0
			11.960

(1) Ten percent (10%) of the permit fee is transferred to HSEH to provide training, monitoring, epidemiological support, program evaluations and technical assistance. Permit fees are provated on a quarterly basis.

The 10% must be coded to the Administrative Trust Fund in the following manner:

GF = 10, SF = 2, FID \approx 021042, BE = 60500200, IBI \approx 00, OCA = UQ000, Object Code = 001113, State Program = 0402000004, SI = RV

Þ	. MIGRANT LABOR CAMPS	Fee	Revenue Object Code	
	Annual Permits:			
	Facilities with 5-50 occupants Facilities with 51-100 occupants Facilities with over 100 residents	\$225 X	001139	0 0 0
	o fees are transferred to headquarters and corated.	the permits are	not TOTAL	0
E.	BIOMEDICAL WASTE GENERATORS			
	Annual Permits:			
:	(Except Physician Office Generating less than 25 lbs./30 days)	\$ 55 X 0\$ 20 χ 0	001140 001140 001140	0 0 0
	Other Fees:		•	
	Reinspection (after the first reinspect Late renewal	\$ 25 X 0	001092 001092 001092	0 0 0
	fees are transferred to headquarters and orated.	the permits are	TOTAL	
F.	DRINKING WATER	Fee	Revenue Object Code	**
	Annual Permits:			
	Public Water Annual Operation Permit-L (Annual Operation Permit First Year) Public Water Annual Operation Permit-Li (Annual Operation Permit Second Year and Beyond)	\$ 75 (1)X mited Use		75 210
	Other Fees:	70 (1)^	2 001166	210
	Public Water Construction Permit-Limite Non-SDWA Lab Sample (Sample Collection/ of Analytical Results/Health Risk		0 001164	0
	Interpretation): Delineated Area Bacterial Sample Collection Chemical Sample Collection	\$ 50. X \$ 40 X \$ 60 X	0 001142 0 001142 0 001142 0 001142	0 0 0 0
••	Private Water Construction Permit (serving 3 or 4 non-rental residence: Reinspection of Private Water System Reinspection of Public Water System	\$ 25 X	0 001165 0 001092 0 001092	0 0 0

•	Delineated Area Clearance Fee\$50 X 0 Lab Fee Chemical Analysis\$100 (2K 0 Lab Fee Bacterial Analysis\$10 (2K 16	001092 001170 001170	, 0 0 160
	For Approved CPHUs:		
	Safe Drinking Water Fee CPNU retains 80% of the cost and transfers 20% to DEP (DEP will bill the CPHU annually) Fines and Forfeitures	001211	0
	Planning and Evaluation Trust Fund:		Ū
	Potable Water Analysis Fee\$10 (3) X 0 Non-potable Water Analysis Fee\$20 (3) X 0	001197 001197	0
(3.)	Ten percent (10%) of the permit fee is transferred to HSEH to training, monitoring, epidemiological support, program evaluat technical assistance. Permit fees are not prorated. The 10% coded to the Administrative Trust Fund in the following manner	ions and must be	
•	GF = 10, SF = 2, FID = 021042, BE = 60500200, IBI = 00, OCA =. Object Code = 001113, State Program = 0402000004, SI = RV	uqooo,	
(2)	Fees collected by the CPHUs on behalf of the state lab for cher bacterial analysis of water samples shall be deposited to State Health Programs, Planning and Evaluation Trust Fund:		l
·	GF = 20, SF = 2, FID = 531003, BE = 60500200, IBI = 00, OCA = J5A00, Object Code = 001170, State Program = 0402030001,	SI = RV	
(3)	These fees are deposited to the Planning and Evaluation Trust is Statewide Health Programs, using the following SAMAS account co		
	GF = 20, SF = 2, FID = 531003, BE = 60500200, IBI = 00, OCA = J5A00, State Program = 0402000004, SI = RV	44	5.00
•			
		Revenue Object	
G. F	OOD ESTABLISHMENTS Fee	Code .	
	Annual Permits:		
	Fraternal/Civic\$160 (1) X 24 School Cafeteria	001132	· 3840
	a. Operating for 9 months or less\$130 (1) x 34 b. Operating for more than 9 months\$160 (1) X 2	001132	4438
	Nospital/Nursing Food Service\$210 (1) X13, Novie Theaters\$160 (1) X 6	001132	2730 960
	Jails/Prisons\$210 (1) X 4	001132	840
,	Bars/Lounges (Drink Service Only)\$160 (1)X 34 Residential Facilities\$110 (1)X 4	001132 001132	5440 440
	Child Care Centers \$ 85 (1) \overline{X} 0	001132	0
•	Limited Food Service\$ 85 (1) X 1 Other Food Service\$160 (1) X 9	001132 001132	85 1440

•	Other Fees:	
	Plan Review	40 00 8 0
(1)	Ten percent (10%) of the permit fee is transferred to HSEH to provide training, monitoring, epidemiological support, program evaluations and technical assistance. Permit fees are prorated on a quarterly basis. The 10% must be coded to the Administrative Trust Fund in the following manner: GF = 10, SF = 2, FID = 021042, BE = 60500200, IBI = 00, OCA = 10000,	21
	Object Code ~ 001132, State Program = 0402000004, SI = RV	
	Revenue Object Fee Code	
	Annual Permits:	
	License Fee\$150(1) X 37 001144 Each Additional Device\$55 X 55 001144	5550 3025
	Total not to exceed \$315.00	
•	Other Fees:	
	Late Fee\$ 25 X 0 001092	. 0
(1)	Ten percent (10%) of the permit fee is transferred to HSEH to provide training, monitoring, epidemiological support, program evaluations and	

(1) Ten percent (10%) of the permit fee is transferred to HSEH to provide training, monitoring, epidemiological support, program evaluations and technical assistance. Permit fees are provated on a quarterly basis. The 10% must be coded to the Administrative Trust Fund in the following manner:

GF = 10, SF = 2, FID = 021042, BE = 60500200, IBI = 00, OCA = R9000, Object Code = 001144, State Program = 0402000004, SI = RV

.8575

155

TOTAL EXPECTED REVENUE

\$229,840

(NOTE: THE ABOVE FIGURES ARE BASED ON GROSS RECEIPTS ANTICIPATED AND INCLUDES ALL APPLICABLE STATE SURCHARGES. ACTUAL REVENUES ARE EXPECTED TO BE APPROXIMATELY \$19,319 LESS. SURCHARGES ARE TRANSFERRED TO STATE VIA SPECIAL OBJECT CODES.)

ATTACHMENT V COUNTY FEE SCHEDULES, BY SERVICE

LEVEL OF SERVICE/SERVICE:	Fee/Range	Estimated Annual Revenue Accruing To The
DEVEL OF SERVICE, SERVICE.	ree/kange	CPHU Trust Fund
I. COMMUNICABLE DISEASE: Vital Statistics: Birth Death Administrative Fee Computer Access Fee Search Fee STD HIV TESTING Injections	5.00 - 11.00 7.00 .50 2.00 3.00 - 60.00 0 - 45.00 0 - 20.00 0 - 50.00	26,000 71,452 1,600 1,362 250 4,500 6,225 25,000
	Subtotal	\$136,389
II. PRIMARY CARE: Menu Planning for Facilities Maternity P.E. Health Cards Laboratory Injections Family Planning Chronic Disease Other Clinical Services	150.00 0 - 1,600.00 0 - 100.00 0 - 10.00 0 - 75.00 0 - 50.00 0 - 100.00 0 - 25.00 0 - 100.00 Subtotal	900 2,100 19,000 5,400 5,000 75,000 28,020 700 29,000 \$165,120
III. ENVIRONMENTAL HEALTH:		
Adult Entertainment		9,400
	Subtotal	\$ 9,400
	Total County Fees	\$310,909

(Note: Complete listing of fees established by Board of County Commissioners on Resolution No. 95-20. The Fee Schedule may be changed at any time by approval of County Commissioners.)

ATTACHMENT VI

CLASSIFICATION AND NUMBER OF EMPLOYEES WORKING IN THE COUNTY PUBLIC HEALTH UNIT WHO ARE PAID BY THE COUNTY, BY LEVEL OF SERVICE, IF APPLICABLE

LEVEL OF SERVICE: Position Classification Number

I. COMMUNICABLE DISEASE: N/A

II. PRIMARY CARE: N/A

III. ENVIRONMENTAL HEATLH: N/A

ATTACHMENT VII

FACILITIES UTILIZED BY THE CPHU

Facility <u>Description</u>	Location	Owned By
A. Kielman Complex	221 Hospital Drive, NE Ft. Walton Beach, FL 32548	County
B. Crestview Health Clinic	810 James Lee Boulevard Highway 90 East Crestview, FL 32536	County

ATTACHMENT VIII

DESCRIPTION OF USE OF PUBLIC HEALTH UNIT TRUST FUND BALANCES FOR SPECIAL PROJECTS, IF APPLICABLE (From Attachment II, Part I)

A. Special Projects using organizational code "501" -

1. This special project code is being used for the continuation and tracking of special RTS communication grant for the immunization program for a period of 18 months - $\underline{$20,000}$.

Total Estimated Expenditure this fiscal year - \$20,000.

B. Special Project using Organizational Code "521" -

1. Federal grant - Tobacco Prevention & Control with American Lung Association -

Total Estimated Expenditure: \$25,000

4 A 1

(Note: This Special Project is not utilizing the CPHU Trust Fund and is reflected on Page 18. This fund is not part of the normal CPHU operation and only passes through the Trust Fund. This is a continuation of a 3 year grant.)

C. Special Projects using Organizational Code "517" -

1. The County has approved expansion of the Crestview Facility. Anticipated square footage is 14,000 square feet. This project has crossed over following fiscal years. Anticipated expenditures for FY 96-97 - \$505,700

Total Estimated Expenditures - \$505,700

D. Special Projects using Organizational Code "518" -

1. Expansion/Renovation to 3rd floor of Ft. Walton Beach Facility of 8,000 square feet - \$325,000

Total Estimated Expenditures - \$325,000

E. Special Projects using Organizational Code "519" -

1. Automation enhancements include software upgrades, computer stations, printers, etc. $-\frac{$20,000}{}$

Total Estimated Expenditures - \$20,000

Grand Total Estimated Expenditures for ALL Special Projects: \$895,700

ATTACHMENT IX

PROGRAM SPECIFIC REPORTING REQUIREMENTS AND PROGRAMS REQUIRING COMPLIANCE WITH THE PROVISIONS OF SPECIFIC MANUALS

Some health services must comply with specific program and reporting requirements in addition to the CIS/HMC minimum data set and the SAMAS 2.2 requirements because of federal or state law, regulation or rule. If a county public health unit is funded to provide one of these services, it must comply with the special reporting requirements for that service. The services and the reporting requirements are listed below:

<u>Service</u>

Requirement

- 1. Sexually Transmitted Disease Program
- Requirements as specified in HRSM 150-22. Requirements as specified in Policy 87-7-5 regarding State Health Office STD Program review and approval of personnel/budget actions.

2. Dental Health

- Monthly reporting on HRSH Form 1008.
- 3. Special Supplemental Food Program for Women, Infants and Children.
- Service documentation and monthly financial reports as specified in HRSM 150-24 and all federal, state and county requirements detailed in the program manuals and published procedures.
- 4. Improved Pregnancy Outcome
- Requirements as specified in HRSM 150-13A. Quarterly reports of services and outcome on HRSH Form 3096. Program Quarterly Progress Report, Quarterly Summary Report, Presumptive Eligibility/ Medicaid Determination Log by all providers authorized to determine presumptive eligibility.

5. Family Planning

Periodic financial and programmatic reports as specified in HRSM 150.27.

ATTACHMENT IX (Continued)

6.	Immunization

Periodic reports as specified by the department regarding the surveillance/investigation of reportable vaccine preventable diseases, vaccine usage accountability, the assessment of various immunization levels and forms reporting adverse events following immunization.

7. CPHU Program

Requirements as specified in HRSM 150-3 and HRSM 50-9.

8. Chronic Disease Program

Requirements as specified in the Reference Guide to CHIP and HRS forms identified in HRSM 150-8 and 150-12.

9. Environmental Health

Requirements as specified in HRSM 50-10.

10. AIDS Program

Requirements in HRSM 150-30 and case reporting on CDC Form 50.42. Socio-demographic data on persons tested for HIV in CPHU clinics should be reported on CDC HIV Counseling & Testing Report Form. These reports are to be sent to the Headquarters AIDS office within 30 days of the initial post-test appointment regardless of clients' return.

11. School Health Services

HRSM 150-25, including the requirement for an annual plan as a condition for funding.