

Dialight® LED Area Light

Technical Specification Sheet - Americas



Vigilant® LED Area Light

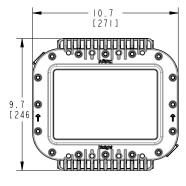
100-277 VAC, 120-250 VDC

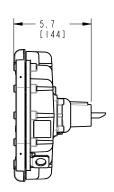


Certifications & Ratings*

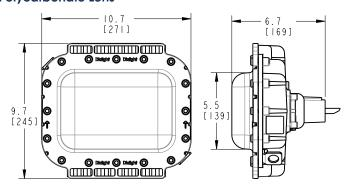
- 10 year warranty
- L70 > 150,000 hours @ 65°C
- UL 1598/A
- CSA C22.2 No. 250
- NOM
- IP66 / 67 / 69
- NEMA 4X
- · Factory sealed

Tempered Glass Lens





Polycarbonate Lens



Dimensions in inches [mm]

2

Additional dimensional drawings on pages 30-35

L&A

Mechanical Information:

Fixture weight: 10 lb (4.5 kg) - Polycarbonate lens

12 lb (5.5 kg) - Tempered glass lens with stainless steel bracket: 13 lb (5.9 kg) - Polycarbonate lens 15 lb (6.8 kg) - Tempered glass lens

Shipping weight: Add 2 lb (0.91 kg) to weights above

Impact rating: IK10 - Polycarbonate lens

IK07 - Tempered glass lens

Cabling: 10' STOOW 1.02 mm 18 AWG

Electrical Specifications:

Operating voltage: 100-277 VAC 50/60Hz, 120-250 VDC

Operating temperature: -40°F to +149°F (-40°C to +65°C)

EMC: FCC Title 47, Subpart B, Section 15,

Class A device CISPR-15

RF Immunity 20V/m 80MHz-1GHz.

Transient protection: 6 kV, 2 Ohm line-line and line-ground

Harmonics: IEC 61000-3-2, Class C

THD: < 20% **Power factor:** > 0.9

Construction:

Housing: Copper-free aluminum

Finish: Superior dual coat finish

- Sealed polyester topcoat

- Epoxy primer

Lens: Hard-coated polycarbonate

Tempered glass

Photometric Information:

CRI: 80

CCT: 5000K (cool white)

4000K (neutral white)

Optics: 360°

180° forward throw for 45° mounting

Wide for 0° mounting

All values typical unless otherwise stated (tolerance +/- 10%)



Vigilant® LED Area Light

100-277 VAC, 120-250 VDC with Universal Mounting Adapter

Universal Mounting Adapter



Wall & Ceiling Mount



45° Stanchion Mount



Conveyor Mount



45° Wall Mount



Certifications & Ratings*

- 10 year warranty
- L70 > 150,000h @ 65°C
- UL 1598/A
- CSA C22.2 No. 250
- NOM

*ETL listed

Mechanical Information:

Fixture weight:

UMA models:

12 lb (5.5 kg) - Polycarbonate lens
15 lb (6.8 kg) - Tempered glass lens
Wall mount models:

15 lb (6.8 kg) - Polycarbonate lens
18 lb (8.2 kg) - Tempered glass lens
45° wall mount models:

14 lb (6.4 kg) - Polycarbonate lens
17 lb (7.7 kg) - Tempered glass lens
45° stanchion mount:

15 lb (6.8 kg) - Polycarbonate lens
18 lb (8.2 kg) - Tempered glass lens
Ceiling mount:

14 lb (6.4 kg) - Polycarbonate lens

7 lb (7.7 kg) - Tempered glass lens

Shipping weight: Add 2 lb (0.91 kg) to weights above

Impact rating: IK10 - Polycarbonate lens IK07 - Tempered glass lens

Cabling: 14" leads 1.02 mm 18 AWG

Electrical Specifications:

Operating voltage: 100-277 VAC 50/60 Hz, 120-250 VDC
Operating temperature: -40°F to +149°F (-40°C to +65°C)

EMC: FCC Title 47, Subpart B, Section 15,

Class A device

CISPR-15

RF Immunity 20V/m 80MHz-1GHz.

Transient protection: 6 kV, 2 Ohm line-line and line-ground

Harmonics: IEC 61000-3-2, Class C

THD: < 20% Power factor: > 0.9

Construction:

Housing: Copper-free aluminum

Finish: Superior dual coat finish

- Sealed polyester topcoat

- Epoxy primer

Lens: Hard-coated polycarbonate

Tempered glass

Photometric Information:

CRI: 80

CCT: 5000K (cool white)

4000K (neutral white)

Optics: 360°

180° forward throw for 45° mounting

3

Wide for 0° mounting

All values typical unless otherwise stated (tolerance +/- 10%)

Additional dimensional drawings on pages 30-35

WARNING - INSTALLATION & SECONDARY RETENTION. Use of any Dialight products without proper installation (including secondary retention / netting) and periodic inspections could cause severe injury or death. Dialight recommends that all installations should use secondary retention / netting (appropriate to the installation environment) where applicable. It is the exclusive responsibility of the contractor, installer and/or end-user to: (a) determine the suitability of the product for its intended application; and, (b) ensure that the product is safely installed (with secondary retention / netting where appropriate) and in compliance with all applicable laws and regulations. To the extent permissible under applicable laws, Dialight disclaims all liability for personal injury and/or other damage resulting from any dislodgment or other dislocation of its products.

IP66 / 67 / 69


· Factory sealed

NEMA 4X



Vigilant® LED Area Light

100-277 VAC, 120-250 VDC



Project Information						
Part Number:						
Project:						
Fixture Type:		Date:				

Specifications					

Ordering Information

AL -	- UL				- 2	-			-	- N	- G -	- NLX
Product Code	Cert.	Lens Material	Beam Dist.	CCT & CRI	Oper. Voltage	Lumen Type	Controls	Mounting Options	HW Access.	Elect. Access.	Coatings	Battery

Prod	luct	Coc	le

Area Light

CCT & CRI

- Cool White 5000K 80 CRI
- Neutral White 4000K 80 CRI

Certification

UL 1598/A CSA 22.2 No. 250.0

Operating Voltage

Lumen Type

- Lens Material
- Polycarbonate Diffused 5
- Tempered Glass Clear

Beam Distribution

Α 1809

В

3609 W Wide

100-277 VAC, 120-250 VDC

- 3,100 Lumens
- 4,200 Lumens
- 5,700 Lumens
- 7,300 Lumens
- 9,000 Lumens
- *For lumen output see page 21

Controls

- Dimming (0-10V)
- No Option

Mounting Options

Retro-fit Adapter

Universal Mounting Adapter (UMA)

- В Swivel Bracket, Locking 0°-90° 316 Stainless Steel
- 3/4" NPT Pendant
- Appleton Mercmaster III Crouse-Hinds - Champ
- G GE Filtr-Gard
- н Thomas & Betts Hazlux
- Killark Certilite & Certilite V
- Appleton Mercmaster II
- Holophane Petrolux II and III
- Ceiling Mount
- 45° Stanchion Mount (S45)

34mm Conveyor Mount

- U UMA - Mounting Hub
- 0° Wall Mount (W01)
- 45° Wall Mount (W45)

Hardware Accessories

- For Mounting Options -A, C, F, G, H, K, M, S, U, V, W, Y (individual wire leads are terminated in adapter housing)
- 10 ft (3 meter) Power Cable for Mounting Options - B, N

Electrical Accessories

N No Option

Coatings

G Gray (RAL 7040)

Battery

NLX No Option

- 1) When ordering Beam Distribution W Wide: Lumen Type = 7.
- 2) When ordering Mounting Options "UMA" or "Retro-fit": Hardware Accessories = N.
- 3) When ordering Mounting Option U UMA Mounting Hub HZXW01, HZXW45, HZXS45, HZXFM or HZXCV34 are required. See page 28 for details.
- 4) Lumen outputs shown are for Tempered Glass lens, 360° optic. For additional options please see page 21.



Ordering Information







5

		100-277 VAC, 120-250 VDC Model										
Part Number	Initial Fixture Lumens	Wattage	lm/W	ССТ	Lens	Beam Distribution	Controls Option	Mounting				
ALUL-7AC2-9NNW-NGNLX	8,800	66	133	cw	Tempered Glass	180°	No Option	3/4" NPT				
ALUL-5AC2-9NNW-NGNLX	8,100	66	123	CW	Polycarbonate Diffused	180°	No Option	3/4" NPT				
ALUL-7BC2-9NNW-NGNLX	9,000	66	136	CW	Tempered Glass	360°	No Option	3/4" NPT				
ALUL-5BC2-9NNW-NGNLX	8,300	66	126	CW	Polycarbonate Diffused	360°	No Option	3/4" NPT				
ALUL-7AC2-7NNW-NGNLX	7,100	52	137	CW	Tempered Glass	180°	No Option	3/4" NPT				
ALUL-5AC2-7NNW-NGNLX	6,600	52	127	CW	Polycarbonate Diffused	180°	No Option	3/4" NPT				
ALUL-7BC2-7NNW-NGNLX	7,300	52	140	CW	Tempered Glass	360°	No Option	3/4" NPT				
ALUL-5BC2-7NNW-NGNLX	6,700	52	129	CW	Polycarbonate Diffused	360°	No Option	3/4" NPT				
ALUL-7WC2-7NNW-NGNLX	7,300	64	114	CW	Tempered Glass	Wide	No Option	3/4" NPT				
ALUL-5WC2-7NNW-NGNLX	6,700	64	105	CW	Polycarbonate Diffused	Wide	No Option	3/4" NPT				
ALUL-7AC2-6NNW-NGNLX	5,500	40	138	CW	Tempered Glass	180°	No Option	3/4" NPT				
ALUL-5AC2-6NNW-NGNLX	5,100	40	128	CW	Polycarbonate Diffused	180°	No Option	3/4" NPT				
ALUL-7BC2-6NNW-NGNLX	5,700	40	143	CW	Tempered Glass	360°	No Option	3/4" NPT				
ALUL-5BC2-6NNW-NGNLX	5,300	40	133	CW	Polycarbonate Diffused	360°	No Option	3/4" NPT				
ALUL-7AC2-4NNW-NGNLX	4,100	30	137	CW	Tempered Glass	180°	No Option	3/4" NPT				
ALUL-5AC2-4NNW-NGNLX	3,800	30	127	CW	Polycarbonate Diffused	180°	No Option	3/4" NPT				
ALUL-7BC2-4NNW-NGNLX	4,200	30	140	CW	Tempered Glass	360°	No Option	3/4" NPT				
ALUL-5BC2-4NNW-NGNLX	3,900	30	130	CW	Polycarbonate Diffused	360°	No Option	3/4" NPT				
ALUL-7AC2-3NNW-NGNLX	3,000	24	125	CW	Tempered Glass	180°	No Option	3/4" NPT				
ALUL-5AC2-3NNW-NGNLX	2,800	24	117	CW	Polycarbonate Diffused	180°	No Option	3/4" NPT				
ALUL-7BC2-3NNW-NGNLX	3,100	24	129	CW	Tempered Glass	360°	No Option	3/4" NPT				
ALUL-5BC2-3NNW-NGNLX	2,800	24	117	CW	Polycarbonate Diffused	360°	No Option	3/4" NPT				
	1	00-277 VA	C, 120-2	50 VDC	Model with Retro-fit Ada	apters - Crouse Hind	s					
ALUL-7BC2-7NCN-NGNLX	7,300	52	140	CW	Tempered Glass	360°	No Option	Retro-fit: Crouse H				
ALUL-5BC2-7NCN-NGNLX	6,700	52	129	CW	Polycarbonate Diffused	360°	No Option	Retro-fit: Crouse H				
ALUL-7BC2-6NCN-NGNLX	5,700	40	143	CW	Tempered Glass	360°	No Option	Retro-fit: Crouse H				
ALUL-5BC2-6NCN-NGNLX	5,300	40	133	CW	Polycarbonate Diffused	360°	No Option	Retro-fit: Crouse H				
		100-27	77 VAC, 1	20-250	VDC Model with Retro-	fit Adapters - GE						
ALUL-7BC2-7NGN-NGNLX	7,300	52	140	CW	Tempered Glass	360°	No Option	Retro-fit: GE				
ALUL-5BC2-7NGN-NGNLX	6,700	52	129	CW	Polycarbonate Diffused	360°	No Option	Retro-fit: GE				
ALUL-7BC2-6NGN-NGNLX	5,700	40	143	CW	Tempered Glass	360°	No Option	Retro-fit: GE				
ALUL-5BC2-6NGN-NGNLX	5,300	40	133	CW	Polycarbonate Diffused	360°	No Option	Retro-fit: GE				

See ordering chart for additional options.

For products that require 0-10V dimming, replace the 9th character "N" with "D". ALU-7BC2-9NNW-NGN becomes ALU-7BC2-9DNW-NGN.

DISCLAIMER. All product information provided is, to the best of Dialight's knowledge, accurate as of the date of publication. When ordering, refer to www.dialight.com for current versions of: (a) relevant product documentation (including the relevant product data sheets); (b) Dialight terms and conditions of sale; and, (c) the relevant product warranty. To the extent that any contract is deemed formed between Dialight and the purchaser of Dialight products and/or an end-user, versions of documents available at www.dialight.com as at the date of sale shall be the versions incorporated therein. In the event of any discrepancy between this document or information provided at www.dialight.com, the latter shall prevail.

⁰⁻¹⁰V dimming products are supplied with a 5 conductor cable.



Ordering Information









Vigilant® LED Area Light - 100-277 VAC, 120-250 VDC with Universal Mounting Adapter

100-277 VAC, 120-250 VDC with Universal Mounting Adapter									
Part Number	Initial Fixture Lumens	Wattage	lm/W	ССТ	Lens	Beam Distribution	Controls Option	Mounting	
ALUL-7AC2-7NUN-NGNLX	7,100	52	137	CW	Tempered Glass	180°	No Option	UMA Hub	
ALUL-5AC2-7NUN-NGNLX	6,600	52	127	CW	Polycarbonate Diffused	180°	No Option	UMA Hub	
ALUL-7BC2-7NUN-NGNLX	7,300	52	140	CW	Tempered Glass	360°	No Option	UMA Hub	
ALUL-5BC2-7NUN-NGNLX	6,700	52	129	CW	Polycarbonate Diffused	360°	No Option	UMA Hub	
ALUL-7AC2-6NUN-NGNLX	5,500	40	138	CW	Tempered Glass	180°	No Option	UMA Hub	
ALUL-5AC2-6NUN-NGNLX	5,100	40	128	CW	Polycarbonate Diffused	180°	No Option	UMA Hub	
ALUL-7BC2-6NUN-NGNLX	5,700	40	143	CW	Tempered Glass	360°	No Option	UMA Hub	
ALUL-5BC2-6NUN-NGNLX	5,300	40	133	CW	Polycarbonate Diffused	360°	No Option	UMA Hub	
ALUL-7AC2-7NSN-NGNLX	7.100	50	107	CW	Tamparad Class	1000	No Ontion	459 Changhian	
	7,100	52	137	CW	Tempered Glass	180°	No Option	45° Stanchion	
ALUL-5AC2-7NSN-NGNLX	6,600	52	127	CW	Polycarbonate Diffused	180°	No Option	45° Stanchion	
ALUL-7AC2-6NSN-NGNLX	5,500	40	138	CW	Tempered Glass	180°	No Option	45° Stanchion	
ALUL-5AC2-6NSN-NGNLX	5,100	40	128	CW	Polycarbonate Diffused	180°	No Option	45° Stanchion	
ALUL-7AC2-4NSN-NGNLX	4,100	30	137	CW	Tempered Glass	180°	No Option	45° Stanchion	
ALUL-5AC2-4NSN-NGNLX	3,800	30	127	CW	Polycarbonate Diffused	180°	No Option	45° Stanchion	
ALUL-7AC2-7NWN-NGNLX	7,100	52	137	CW	Tempered Glass	180°	No Option	45° Wall	
ALUL-5AC2-7NWN-NGNLX	6,600	52	127	CW	Polycarbonate Diffused	180°	No Option	45° Wall	
ALUL-7AC2-6NWN-NGNLX	5,500	40	138	CW	Tempered Glass	180°	No Option	45° Wall	
ALUL-5AC2-6NWN-NGNLX	5,100	40	128	CW	Polycarbonate Diffused	180°	No Option	45° Wall	
ALUL-7AC2-4NWN-NGNLX	4,100	30	137	CW	Tempered Glass	180°	No Option	45° Wall	
ALUL-5AC2-4NWN-NGNLX	3,800	30	127	CW	Polycarbonate Diffused	180°	No Option	45° Wall	
ALUL-7AC2-7NVN-NGNLX	7,100	52	137	CW	Tempered Glass	180°	No Option	0° Wall	
ALUL-5AC2-7NVN-NGNLX	6,600	52	127	CW	Polycarbonate Diffused	180°	No Option	0° Wall	
ALUL-7AC2-6NVN-NGNLX	5,500	40	138	CW	Tempered Glass	180°	No Option	0° Wall	
ALUL-5AC2-6NVN-NGNLX	5,100	40	128	CW	Polycarbonate Diffused	180°	No Option	0° Wall	
ALUL-7AC2-4NVN-NGNLX	4,100	30	137	CW	Tempered Glass	180°	No Option	0° Wall	
ALUL-5AC2-4NVN-NGNLX	3,800	30	127	CW	Polycarbonate Diffused	180°	No Option	0° Wall	
ALUL-7BC2-7NFN-NGNLX	7,100	52	137	CW	Tempered Glass	360°	No Option	Ceiling Mount	
ALUL-5BC2-7NFN-NGNLX	6,600	52	127	CW	Polycarbonate Diffused	360°	No Option	Ceiling Mount	
ALUL-7BC2-6NFN-NGNLX	5,500	40	138	CW	Tempered Glass	360°	No Option	Ceiling Mount	
ALUL-5BC2-6NFN-NGNLX	5,100	40	128	CW	Polycarbonate Diffused	360°	No Option	Ceiling Mount	
ALUL-7BC2-4NFN-NGNLX	4,100	30	137	CW	Tempered Glass	360°	No Option	Ceiling Mount	
ALUL-5BC2-4NFN-NGNLX	3,800	30	127	CW	Polycarbonate Diffused	360°	No Option	Ceiling Mount	

See ordering chart for additional options.

For products that require 0-10V dimming, replace the 9th character "N" with "D". ALU-7BC2-9NNW-NGN becomes ALU-7BC2-9DNW-NGN.

⁰⁻¹⁰V dimming products are supplied with a 5 conductor cable.



DuroSite® LED Area Light

347/480 VAC



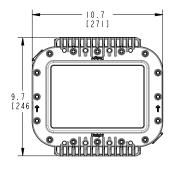


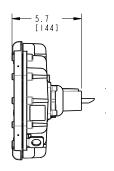
Certifications & Ratings*

- 5 year warranty
- L70 > 100,000h @ 25°C
- UI 1598/A
- CSA C22.2 No. 250

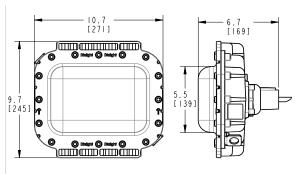
- NOM
- IP66 / 67
- NEMA 4X

Tempered Glass Lens





Polycarbonate Lens



Dimensions in inches [mm] Additional dimensional drawings on pages 30-35



Mechanical Information:

Fixture weight: 10 lb (4.5 kg) - Polycarbonate lens 12 lb (5.5 kg) - Tempered glass lens

with stainless steel bracket: 13 lb (5.9 kg) - Polycarbonate lens 15 lb (6.8 kg) - Tempered glass lens

Shipping weight: Add 2 lb (0.91 kg) to weights above

Cabling: 10' (3.5 m) 5 conductor SOOW

14" (0.4 m) 5 conductor SOOW Terminal block option available for wall,

wall 45° and stanchion 45°

Impact rating: IK10 - Polycarbonate lens

IK07 - Tempered glass lens

Cabling: 10' STOOW 1.02 mm 18 AWG

Electrical Specifications:

Operating voltage: 347/480 VAC

Total system power

consumption: See table

Operating temperature: -40°F to +149°F (-40°C to +65°C)

EMC: FCC Title 47, Subpart B, Section 15,

Class A device

CISPR-15

RF Immunity 20V/m 80MHz-1GHz.

Transient protection: 6 kV, 2 Ohm line-line and line-ground

Harmonics: IEC 61000-3-2, Class C

THD: < 20% Power factor: > 0.9

Construction:

Housing: Copper-free aluminum Finish: Superior dual coat finish

- Sealed polyester topcoat

- Epoxy primer

Lens: Hard-coated polycarbonate

Tempered glass

Photometric Information:

CRI:

CCT: 5000K (cool white)

Optics:

180° forward throw for 45° mounting

Wide for 0° mounting

All values typical unless otherwise stated (tolerance +/- 10%)

WARNING - INSTALLATION & SECONDARY RETENTION. Use of any Dialight products without proper installation (including secondary retention / netting) and periodic inspections could cause severe injury or death. Dialight recommends that all installations should use secondary retention / netting (appropriate to the installation environment) where applicable. It is the exclusive responsibility of the contractor, installer and/or end-user to: (a) determine the suitability of the product for its intended application; and, (b) ensure that the product is safely installed (with secondary retention / netting where appropriate) and in compliance with all applicable laws and regulations. To the extent permissible under applicable laws, Dialight disclaims all liability for personal injury and/or other damage resulting from any dislodgment or other dislocation of its products.



DuroSite® LED Area Light

347/480 VAC

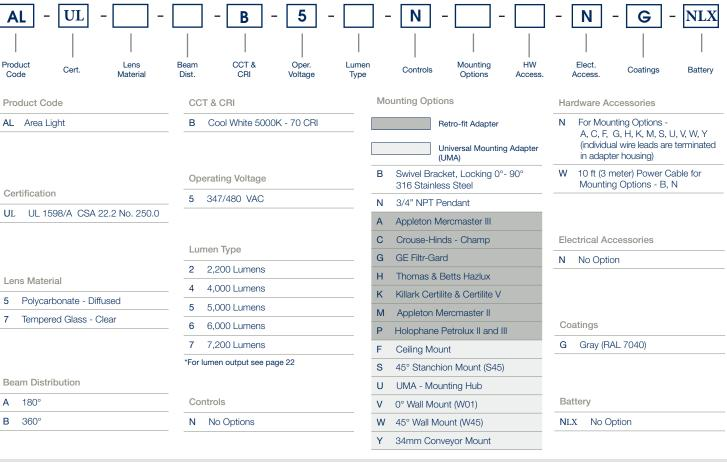




Project Information						
Part Number:						
Project:						
Fixture Type:		Date:				

Specifications					

Ordering Information



Notes

- 1) When using "UMA" or "Retro-fit" mounting options, Hardware Accessories = N.
- 2) Not all lumen options available for all voltage options, consult table.
- 3) When ordering Mounting Option U UMA Mounting Hub HZXW01, HZXW45, HZXS45, HZXFM or HZXCV34 are required. See page 28 for details.
- 4) Lumen outputs shown are for Tempered Glass lens, 360° optic. For additional options please see page 21.



Ordering Information

DuroSite® LED Area Light - 347/480 VAC





347/480 VAC Model									
Part Number	Initial Fixture Lumens	Wattage	lm/W	ССТ	Lens	Beam Distribution	Controls Option	Mounting	
ALUL-7BB5-7NNW-NGNLX	7,000	68	103	CW	Tempered Glass	360°	No Option	3/4" NPT	
ALUL-5BB5-7NNW-NGNLX	6,900	68	101	CW	Poylcarbonate Diffused	360°	No Option	3/4" NPT	
ALUL-7AB5-7NNW-NGNLX	7,000	68	103	CW	Tempered Glass	180°	No Option	3/4" NPT	
ALUL-5AB5-7NNW-NGNLX	6,900	68	101	CW	Poylcarbonate Diffused	180°	No Option	3/4" NPT	
ALUL-7BB5-6NNW-NGNLX	6,000	58	103	CW	Tempered Glass	360°	No Option	3/4" NPT	
ALUL-5BB5-6NNW-NGNLX	5,700	58	98	CW	Poylcarbonate Diffused	360°	No Option	3/4" NPT	
ALUL-7AB5-6NNW-NGNLX	6,000	58	103	CW	Tempered Glass	180°	No Option	3/4" NPT	
ALUL-5AB5-6NNW-NGNLX	6,000	58	103	CW	Poylcarbonate Diffused	180°	No Option	3/4" NPT	
ALUL-7BB5-4NNW-NGNLX	4,000	38	105	CW	Tempered Glass	360°	No Option	3/4" NPT	
ALUL-5BB5-4NNW-NGNLX	4,000	38	105	CW	Poylcarbonate Diffused	360°	No Option	3/4" NPT	
ALUL-7AB5-4NNW-NGNLX	4,000	38	105	CW	Tempered Glass	180°	No Option	3/4" NPT	
ALUL-5AB5-4NNW-NGNLX	4,000	38	105	CW	Poylcarbonate Diffused	180°	No Option	3/4" NPT	
	1	00-277 VA	C, 120-2	50 VDC	Model with Retro-fit Ada	apters - Crouse Hind	s		
ALUL-7BB5-6NCN-NGNLX	6,000	58	103	CW	Tempered Glass	360°	No Option	Retro-fit: Crouse Hinds	
ALUL-5BB5-6NCN-NGNLX	6,000	58	103	CW	Poylcarbonate Diffused	360°	No Option	Retro-fit: Crouse Hinds	
ALUL-7AB5-6NCN-NGNLX	6,000	58	103	CW	Tempered Glass	180°	No Option	Retro-fit: Crouse Hinds	
ALUL-5AB5-6NCN-NGNLX	6,000	58	103	CW	Poylcarbonate Diffused	180°	No Option	Retro-fit: Crouse Hinds	

See ordering chart for additional options.



100-277 VAC, 120-250 VDC





Certifications & Ratings*

- 10 year warranty
- L70 > 150,000 hours @ 65°C
- UL 844, UL 1598/A
- CSA C22,2 No. 250

ALD:

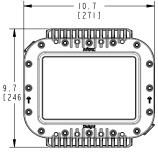
- Class I, Div. 2, Groups A, B, C, D
- · Class I. Zone 2. Group IIC

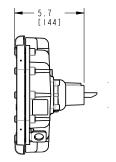
- Class I, Div. 2, Groups A, B, C, D

- CSA C22.2 No. 137-M81
- IP66 / 67 / 69
- NFMA 4X
- · Factory sealed
- Class III, Div. 1 & 2

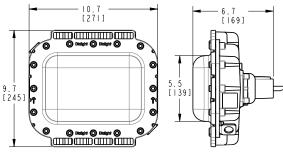
- Class I, Zone 2, Group IIC
- Class II, Div. 1, Groups E, F, G
- Zone 20 and 21
- · Class II, Div. 2 Groups F, G
- Zone 22
- Class III, Div. 1 & 2

Tempered Glass Lens





Polycarbonate Lens



Dimensions in inches [mm]

Additional dimensional drawings on pages 30-35

Mechanical Information:

Fixture weight: 10 lb (4.5 kg) - Polycarbonate lens 12 lb (5.5 kg) - Tempered glass lens with stainless steel bracket: 13 lb (5.9 kg) - Polycarbonate lens

15 lb (6.8 kg) - Tempered glass lens

Shipping weight: Add 2 lb (0.91 kg) to weights above

Impact rating: IK10 - Polycarbonate lens IK07 - Tempered glass lens

10' STOOW 1.02mm 18 AWG Cabling:

Electrical Specifications:

Operating voltage: 100-277 VAC 50/60Hz, 120-250 VDC

Total system power

consumption:

-40°F to +149°F (-40°C to +65°C) Operating temperature:

EMC: FCC Title 47, Subpart B, Section 15,

Class A device CISPR-15

RF Immunity 20V/m 80MHz-1GHz.

Transient protection: 6 kV, 2 Ohm line-line and line-ground

Harmonics: IEC 61000-3-2, Class C

THD. < 20% Power factor: > 0.9

Construction:

Housing: Copper-free aluminum Finish: Superior dual coat finish - Sealed polyester topcoat

- Epoxy primer

Hard-coated polycarbonate Lens:

Tempered glass

Photometric Information:

CRI:

CCT: 5000K (cool white)

4000K (neutral white)

Optics:

180° forward throw for 45° mounting

Wide for 0° mounting

All values typical unless otherwise stated (tolerance +/- 10%)

Temperature Ratings						
Ambient Temperature Range T4A	Ambient Temperature Range T5					
-40°F to +149°F (-40°C to +65°C)	-40°F to +113°F (-40°C to +45°C)					

WARNING - INSTALLATION & SECONDARY RETENTION. Use of any Dialight products without proper installation (including secondary retention / netting) and periodic inspections could cause severe injury or death. Dialight recommends that all installations should use secondary retention / netting (appropriate to the installation environment) where applicable. It is the exclusive responsibility of the contractor, installer and/or end-user to: (a) determine the suitability of the product for its intended application; and, (b) ensure that the product is safely installed (with secondary retention / netting where appropriate) and in compliance with all applicable laws and regulations. To the extent permissible under applicable laws, Dialight disclaims all liability for personal injury and/or other damage resulting from any dislodgment or other dislocation of its products.



100-277 VAC, 120-250 VDC with Universal Mounting Adapter

Universal Mounting Adapter

HZXCV34



Wall & Ceilina Mount

45° Wall Mount

HZXW45



45° Stanchion Mount



Ceiling Mount



Conveyor Mount

HZXFM



Certifications & Ratings*

- 10 year warranty
- L70 > 150,000 hours @ 65°C
- UL 844, UL 1598/A
- CSA C22.2 No. 250
- CSA C22.2 No. 137-M81
- IP66 / 67 / 69
- NEMA 4X
- Factory sealed

- Class I, Div. 2, Groups A, B, C, D
- · Class I, Zone 2, Group IIC
- Class I, Zone 2, Group IIC
- Class II, Div. 1, Groups E, F, G
- Zone 20 and 21
- Class I, Div. 2, Groups A, B, C, D
- · Class II, Div. 2 Groups F, G
- Zone 22
- Class III, Div. 1 & 2

• Class III, Div. 1 & 2

Mechanical Information:

Fixture weight:

UMA models: 12 lb (5.5 kg) - Polycarbonate lens 15 lb (6.8 kg) - Tempered glass lens Wall mount models: 15 lb (6.8 kg) - Polycarbonate lens 18 lb (8.2 kg) - Tempered glass lens 45° wall mount models: 14 lb (6.4 kg) - Polycarbonate lens 17 lb (7.7 kg) - Tempered glass lens 45° stanchion mount: 15 lb (6.8 kg) - Polycarbonate lens 18 lb (8.2 kg) - Tempered glass lens 14 lb (6.4 kg) - Polycarbonate lens Ceiling mount: 7 lb (7.7 kg) - Tempered glass lens

Shipping weight: Add 2 lb (0.91 kg) to weights above

Cabling: 14" leads 1.02 mm 18 AWG IK10 - Polycarbonate lens Impact rating: IK07 - Tempered glass lens

Electrical Specifications:

100-277 VAC 50/60Hz, 120-250 VDC Operating voltage: -40°F to +149°F (-40°C to +65°C) Operating temperature: EMC: FCC Title 47, Subpart B, Section 15,

Class A device

CISPR-15

RF Immunity 20V/m 80MHz-1GHz.

Harmonics: IEC 61000-3-2, Class C

THD: < 20% Power factor: > 0.9

Construction:

Transient protection:

Housing: Copper-free aluminum Finish: Superior dual coat finish Sealed polyester topcoat - Epoxy primer

Lens: Hard-coated polycarbonate

Tempered glass

Photometric Information:

CRI:

CCT: 5000K (cool white)

4000K (neutral white)

Optics: 3609

180° forward throw for 45° mounting

6 kV, 2 Ohm line-line and line-ground

Wide for 0° mounting

All values typical unless otherwise stated (tolerance +/- 10%)

Temperature Ratings						
Ambient Temperature Range T4A	Ambient Temperature Range T5					
-40°F to +149°F (-40°C to +65°C)	-40°F to +113°F (-40°C to +45°C)					

Additional dimensional drawings on pages 30-35

WARNING - INSTALLATION & SECONDARY RETENTION. Use of any Dialight products without proper installation (including secondary retention / netting) and periodic inspections could cause severe injury or death. Dialight recommends that all installations should use secondary retention / netting (appropriate to the installation environment) where applicable. It is the exclusive responsibility of the contractor, installer and/or end-user to: (a) determine the suitability of the product for its intended application; and, (b) ensure that the product is safely installed (with secondary retention / netting where appropriate) and in compliance with all applicable laws and regulations. To the extent permissible under applicable laws, Dialight disclaims all liability for personal injury and/or other damage resulting from any dislodgment or other dislocation of its products.



100-277 VAC, 120-250 VDC





Project	Information	Specifications				
Part Number:						
Project:						
Project:						
Fixture Type:	Date:					
Ordering Information						
AL	2 -	¬ _	- N - G - NLX			
AL		[- N - G - NEX			
Product Cert. Lens Code Material	Beam CCT & Oper. Lum Dist. CRI Voltage Typ		Elect. Coatings Battery Access.			
Code	Dist. On Voltage Typ	Options Access.	A00055.			
Product Code	CCT & CRI	Mounting Options	Hardware Accessories			
AL Area Light	C Cool White 5000K - 80 CRI	Retro-fit Adapter	N For Mounting Options -			
	N Neutral White 4000K - 80 CRI	Universal Mounting Adapter	A, C, F, G, H, K, M, S, U, V, W, Y (individual wire leads are terminated			
Certification		(UMA)	in adapter housing)			
D UL 844 Class I Div. 2,	Operating Voltage	B Swivel Bracket, Locking 0°- 90° 316 Stainless Steel	W 10 ft (3 meter) Power Cable for Mounting Options - B, N			
Class I, Zone 2, Group IIC, CSA C22.2 No. 137- M81	2 100-277 VAC, 120-250 VDC	N 3/4" NPT Pendant				
F UL 844 Class II Div. 1, 2		A Appleton Mercmaster III				
Class I Div. 2, Class III, Div. 1,2 CSA C22.2 No. 137- M81	Lumen Type	C Crouse-Hinds - Champ	Electrical Accessories			
	3 3,100 Lumens	G GE Filtr-Gard	N No Option			
Lens Material	4 4,200 Lumens	H Thomas & Betts Hazlux				
5 Polycarbonate - Diffused	6 5,700 Lumens	K Killark Certilite & Certilite V				
7 Tempered Glass - Clear	7 7,300 Lumens	M Appleton Mercmaster II	Coatings			
Tomporou diaco oleai	9 9,000 Lumens					
	*For lumen output see page 21	F Ceiling Mount	G Gray (RAL 7040)			
Beam Distribution		S 45° Stanchion Mount (S45)				
A 180° Controls		U UMA - Mounting Hub				
B 360°	D Dimming (0-10V)	V 0° Wall Mount (W01)	Battery			
W Wide	N No Option	W 45° Wall Mount (W45)	NI X No Ontion			

Wide

- 1) When ordering Beam Distribution W Wide: Lumen Type = 7.
- 2) When ordering Mounting Options "UMA" or "Retro-fit": Hardware Accessories = N.
- 3) When ordering Mounting Option U UMA Mounting Hub HZXW01, HZXW45, HZXS45, HZXFM or HZXCV34 are required. See page 28 for details.
- 4) Lumen outputs shown are for Tempered Glass lens, 360° optic. For additional options please see page 21.

No Option

DISCLAIMER. All product information provided is, to the best of Dialight's knowledge, accurate as of the date of publication. When ordering, refer to www.dialight.com for current versions of: (a) relevant product documentation (including the relevant product data sheets); (b) Dialight terms and conditions of sale; and, (c) the relevant product warranty. To the extent that any contract is deemed formed between Dialight and the purchaser of Dialight products and/or an end-user, versions of documents available at www.dialight.com, as at the date of sale shall be the versions incorporated therein. In the event of any discrepancy between this document or information provided at www.dialight.com, the latter shall prevail.

34mm Conveyor Mount

NLX No Option



Ordering Information

SafeSite® LED Area Light - 100-277 VAC, 120-250 VDC





			1	00-277	VAC, 120-250 VDC Mod	lel		
Part Number	Initial Fixture Lumens	Wattage	lm/W	ССТ	Lens	Beam Distribution	Controls Option	Mounting
ALD-7AC2-9NNW-NGNLX	8,800	66	133	cw	Tempered Glass	180°	No Option	3/4" NPT
ALD-5AC2-9NNW-NGNLX	8,100	66	123	CW	Polycarbonate Diffused	180°	No Option	3/4" NPT
ALD-7BC2-9NNW-NGNLX	9,000	66	136	CW	Tempered Glass	360°	No Option	3/4" NPT
ALD-5BC2-9NNW-NGNLX	8,300	66	126	CW	Polycarbonate Diffused	360°	No Option	3/4" NPT
ALD-7AC2-7NNW-NGNLX	7,100	52	137	CW	Tempered Glass	180°	No Option	3/4" NPT
ALD-5AC2-7NNW-NGNLX	6,600	52	127	CW	Polycarbonate Diffused	180°	No Option	3/4" NPT
ALD-7BC2-7NNW-NGNLX	7,300	52	140	CW	Tempered Glass	360°	No Option	3/4" NPT
ALD-5BC2-7NNW-NGNLX	6,700	52	129	CW	Polycarbonate Diffused	360°	No Option	3/4" NPT
ALD-7WC2-7NNW-NGNLX	7,300	64	114	CW	Tempered Glass	Wide	No Option	3/4" NPT
ALD-5WC2-7NNW-NGNLX	6,700	64	105	CW	Polycarbonate Diffused	Wide	No Option	3/4" NPT
ALD-7AC2-6NNW-NGNLX	5,500	40	138	CW	Tempered Glass	180°	No Option	3/4" NPT
ALD-5AC2-6NNW-NGNLX	5,100	40	128	CW	Polycarbonate Diffused	180°	No Option	3/4" NPT
ALD-7BC2-6NNW-NGNLX	5,700	40	143	CW	Tempered Glass	360°	No Option	3/4" NPT
ALD-5BC2-6NNW-NGNLX	5,300	40	133	CW	Polycarbonate Diffused	360°	No Option	3/4" NPT
ALD-7AC2-4NNW-NGNLX	4,100	30	137	CW	Tempered Glass	180°	No Option	3/4" NPT
ALD-5AC2-4NNW-NGNLX	3,800	30	127	CW	Polycarbonate Diffused	180°	No Option	3/4" NPT
ALD-7BC2-4NNW-NGNLX	4,200	30	140	CW	Tempered Glass	360°	No Option	3/4" NPT
ALD-5BC2-4NNW-NGNLX	3,900	30	130	CW	Polycarbonate Diffused	360°	No Option	3/4" NPT
ALD-7AC2-3NNW-NGNLX	3,000	24	125	CW	Tempered Glass	180°	No Option	3/4" NPT
ALD-5AC2-3NNW-NGNLX	2,800	24	117	CW	Polycarbonate Diffused	180°	No Option	3/4" NPT
ALD-7BC2-3NNW-NGNLX	3,100	24	129	CW	Tempered Glass	360°	No Option	3/4" NPT
ALD-5BC2-3NNW-NGNLX	2,800	24	117	CW	Polycarbonate Diffused	360°	No Option	3/4" NPT
	1	00-277 VA	C, 120-2	50 VDC	Model with Retro-fit Ada	apters - Crouse Hind	s	
ALD-7BC2-7NCN-NGNLX	7,300	52	140	CW	Tempered Glass	360°	No Option	Retro-fit: Crouse H
ALD-5BC2-7NCN-NGNLX	6,700	52	129	CW	Polycarbonate Diffused	360°	No Option	Retro-fit: Crouse H
ALD-7BC2-6NCN-NGNLX	5,700	40	143	CW	Tempered Glass	360°	No Option	Retro-fit: Crouse H
ALD-5BC2-6NCN-NGNLX	5,300	40	133	CW	Polycarbonate Diffused	360°	No Option	Retro-fit: Crouse H
		100-27	77 VAC, 1	20-250	VDC Model with Retro-	fit Adapters - GE		
ALD-7BC2-7NGN-NGNLX	7,300	52	140	CW	Tempered Glass	360°	No Option	Retro-fit: GE
ALD-5BC2-7NGN-NGNLX	6,700	52	129	CW	Polycarbonate Diffused	360°	No Option	Retro-fit: GE
ALD-7BC2-6NGN-NGNLX	5,700	40	143	CW	Tempered Glass	360°	No Option	Retro-fit: GE
ALD-5BC2-6NGN-NGNLX	5,300	40	133	cw	Polycarbonate Diffused	360°	No Option	Retro-fit: GE

See ordering chart for additional options.

For products that require 0-10V dimming, replace the 9th character "N" with "D". ALU-7BC2-9NNW-NGN becomes ALU-7BC2-9DNW-NGN.

0-10V dimming products are supplied with a 5 conductor cable.

DISCLAIMER. All product information provided is, to the best of Dialight's knowledge, accurate as of the date of publication. When ordering, refer to www.dialight.com for current versions of: (a) relevant product documentation (including the relevant product data sheets); (b) Dialight terms and conditions of sale; and, (c) the relevant product warranty. To the extent that any contract is deemed formed between Dialight and the purchaser of Dialight products and/or an end-user, versions of documents available at www.dialight.com, as at the date of sale shall be the versions incorporated therein. In the event of any discrepancy between this document or information provided at www.dialight.com, the latter shall prevail.



Ordering Information









100-277 VAC, 120-250 VDC with Universal Mounting Adapter								
Part Number	Initial Fixture Lumens	Wattage	lm/W	ССТ	Lens	Beam Distribution	Controls Option	Mounting
ALD-7AC2-7NUN-NGNLX	7,100	52	137	CW	Tempered Glass	180°	No Option	UMA Hub
ALD-5AC2-7NUN-NGNLX	6,600	52	127	CW	Polycarbonate Diffused	180°	No Option	UMA Hub
ALD-7BC2-7NUN-NGNLX	7,300	52	140	CW	Tempered Glass	360°	No Option	UMA Hub
ALD-5BC2-7NUN-NGNLX	6,700	52	129	CW	Polycarbonate Diffused	360°	No Option	UMA Hub
ALD-7AC2-6NUN-NGNLX	5,500	40	138	CW	Tempered Glass	180°	No Option	UMA Hub
ALD-5AC2-6NUN-NGNLX	5,100	40	128	CW	Polycarbonate Diffused	180°	No Option	UMA Hub
ALD-7BC2-6NUN-NGNLX	5,700	40	143	CW	Tempered Glass	360°	No Option	UMA Hub
ALD-5BC2-6NUN-NGNLX	5,300	40	133	CW	Polycarbonate Diffused	360°	No Option	UMA Hub
ALD-7AC2-7NSN-NGNLX	7,100	52	137	cw	Tempered Glass	180°	No Option	45° Stanchion
ALD-5AC2-7NSN-NGNLX	6,600	52	127	CW	Polycarbonate Diffused	180°	No Option	45° Stanchion
ALD-7AC2-6NSN-NGNLX	5,500	40	138	CW	Tempered Glass	180°	No Option	45° Stanchion
ALD-5AC2-6NSN-NGNLX	5,100	40	128	CW	Polycarbonate Diffused	180°	No Option	45° Stanchion
ALD-7AC2-4NSN-NGNLX	4,100	30	137	CW	Tempered Glass	180°	No Option	45° Stanchion
ALD-5AC2-4NSN-NGNLX	3,800	30	127	CW	Polycarbonate Diffused	180°	No Option	45° Stanchion
ALD-7AC2-7NWN-NGNLX	7,100	52	137	cw	Tempered Glass	180°	No Option	45° Wall
ALD-5AC2-7NWN-NGNLX	6,600	52	127	CW	Polycarbonate Diffused	180°	No Option	45° Wall
ALD-7AC2-6NWN-NGNLX	5,500	40	138	CW	Tempered Glass	180°	No Option	45° Wall
ALD-5AC2-6NWN-NGNLX	5,100	40	128	CW	Polycarbonate Diffused	180°	No Option	45° Wall
ALD-7AC2-4NWN-NGNLX	4,100	30	137	CW	Tempered Glass	180°	No Option	45° Wall
ALD-5AC2-4NWN-NGNLX	3,800	30	127	CW	Polycarbonate Diffused	180°	No Option	45° Wall
ALD-7AC2-7NVN-NGNLX	7,100	52	137	CW	Tempered Glass	180°	No Option	0° Wall
ALD-5AC2-7NVN-NGNLX	6,600	52	127	CW	Polycarbonate Diffused	180°	No Option	0° Wall
ALD-7AC2-6NVN-NGNLX	5,500	40	138	CW	Tempered Glass	180°	No Option	0° Wall
ALD-5AC2-6NVN-NGNLX	5,100	40	128	CW	Polycarbonate Diffused	180°	No Option	0° Wall
ALD-7AC2-4NVN-NGNLX	4,100	30	137	CW	Tempered Glass	180°	No Option	0° Wall
ALD-5AC2-4NVN-NGNLX	3,800	30	127	CW	Polycarbonate Diffused	180°	No Option	0° Wall
ALD-7BC2-7NFN-NGNLX	7,100	52	137	CW	Tempered Glass	360°	No Option	Ceiling Mount
ALD-5BC2-7NFN-NGNLX	6,600	52	127	CW	Polycarbonate Diffused	360°	No Option	Ceiling Mount
ALD-7BC2-6NFN-NGNLX	5,500	40	138	CW	Tempered Glass	360°	No Option	Ceiling Mount
ALD-5BC2-6NFN-NGNLX	5,100	40	128	CW	Polycarbonate Diffused	360°	No Option	Ceiling Mount
ALD-7BC2-4NFN-NGNLX	4,100	30	137	CW	Tempered Glass	360°	No Option	Ceiling Mount
	+	30	127	CW	Polycarbonate Diffused	360°	No Option	Ceiling Mount

See ordering chart for additional options.

For products that require 0-10V dimming, replace the 9th character "N" with "D". ALU-7BC2-9NNW-NGN becomes ALU-7BC2-9DNW-NGN.

0-10V dimming products are supplied with a 5 conductor cable.



Class I, Div. 1





Certifications & Ratings*

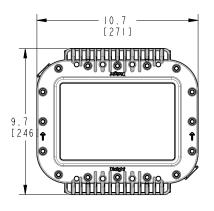
- 10 year warranty
- L70 > 150,000 hours @ 65°C
- UL 844, UL 1598/A
- CSA C22.2 No. 250
- CSA C22.2 No. 137-M81
- IP66 / 67 / 69
- NEMA 4X

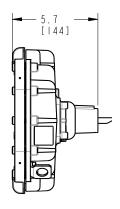
OR

- Class I, Division 1, Groups C-D Locations
- Class I, Zone 1, Group IIB

*ETL listed

- Factory sealed
- Class I, Division 1, Group B-D
 Locations
- Class I, Zone 1, Group IIB + Hydrogen
- Class II, Division 1, Groups E-G Locations
- Zone 21, Zone 22
- Class II, Division 1, Groups E-G Locations
- Zone 21, Zone 22





Dimensions in inches [mm]
Additional dimensional drawings on pages 30-35

Mechanical Information:

Fixture weight: 15 lb (6.8 kg)

Shipping weight: Add 2 lb (0.91 kg) to weights above

Cabling: 10' (3.5 m) 5 conductor SOOW

Impact rating: IK07 - Tempered glass lens

Cabling: 10' STOOW 1.02mm 18 AWG

Electrical Specifications:

Operating voltage: 100-277 VAC 50/60Hz, 120-250 VDC

Total system power

consumption: See table

Operating temperature: -40°F to +149°F (-40°C to +65°C)

EMC: FCC Title 47, Subpart B, Section 15,

Class A device CISPR-15

RF Immunity 20V/m 80MHz-1GHz.

Transient protection: 6 kV, 2 Ohm line-line and line-ground

Harmonics: IEC 61000-3-2, Class C

THD: < 20% Power factor: > 0.9

Construction:

Housing: Copper-free aluminum

Finish: Superior dual coat finish
- Sealed polyester topcoa

Sealed polyester topcoatEpoxy primer

Lens: Tempered glass

Photometric Information:

CRI: 80

CCT: 5000K (cool white)

4000K (neutral white)

Optics: 360°

180° forward throw for 45° mounting

Wide for 0° mounting

All values typical unless otherwise stated (tolerance +/- 10%)

Temperatu	re Ratings
Ambient Temperature Range T4A	Ambient Temperature Range T5
-40°F to +149°F (-40°C to +65°C)	-40°F to +113°F (-40°C to +45°C)

WARNING - INSTALLATION & SECONDARY RETENTION. Use of any Dialight products without proper installation (including secondary retention / netting) and periodic inspections could cause severe injury or death. Dialight recommends that all installations should use secondary retention / netting (appropriate to the installation environment) where applicable. It is the exclusive responsibility of the contractor, installer and/or end-user to: (a) determine the suitability of the product for its intended application; and, (b) ensure that the product is safely installed (with secondary retention / netting where appropriate) and in compliance with all applicable laws and regulations. To the extent permissible under applicable laws, Dialight disclaims all liability for personal injury and/or other damage resulting from any dislodgment or other dislocation of its products.



Class I, Div. 1



Project Informa	ation		Specific	ations		
Part Number:						
Project:						
Fixture Type:	Date:					
	0					
Ordering Information						
AL - C - 7 -	:	2 -	- W	- N - G - NLX		
Product Cert. Lens Beam	CCT & Op	per. Lumen Controls	Mounting HW	Elect. Coatings Battery		
Code Material Dist.	CRI Vol	Itage Type	Options Access.	Access.		
Product Code	CC	CT & CRI	_	Mounting Options		
AL Area Light	С	Cool White 5000K - 80 CRI	_	B Swivel Bracket, Locking 0°- 90° 316 Stainless Steel		
	N	Neutral White 4000K - 80 CRI	_	N 3/4" NPT		
Certification						
C Class I, Division 1, Group B-D Locations Class I, Zone 1, Group IIB + Hydrogen	Ор	perating Voltage				
Class II, Division 1, Groups E-G Locations Zone 21, Zone 22	2	100-277 VAC, 120-250 VDC		Hardware Accessories		
OR Class I, Division 1, Groups C-D Locations				W 10 ft (3 meter) Power Cable		
Class I, Zone 1, Group IIB	Lui	men Type				
Class II, Division 1, Groups E-G Locations Zone 21, Zone 22	3	3,001 - 4,000 Lumens	_	Electrical Accessories		
	4	4,001 - 5,000 Lumens		N No Option		
Lens Material	6	5,001 - 6,000 Lumens	_			
7 Tempered Glass - Clear	7	6,001 - 7,000 Lumens	_	Coatings		
	9	8,001 - 9,000 Lumens	_			
Beam Distribution				G Gray (RAL 7040)		
A 180°		ontrols	_			
B 360°	D	Dimming (0-10V)	_	Battery		
W Wide	N	No Option	_	NLX No Option		

DISCLAIMER. All product information provided is, to the best of Dialight's knowledge, accurate as of the date of publication. When ordering, refer to www.dialight.com for current versions of: (a) relevant product documentation (including the relevant product data sheets); (b) Dialight terms and conditions of sale; and, (c) the relevant product warranty. To the extent that any contract is deemed formed between Dialight and the purchaser of Dialight products and/or an end-user, versions of documents available at www.dialight.com as at the date of sale shall be the versions incorporated therein. In the event of any discrepancy between this document or information provided at www.dialight.com, the latter shall prevail.

Notes

2) For lumen output see page 21.

1) When ordering Beam Distribution \mathbf{W} - Wide: Lumen Type = 7.



Ordering Information

SafeSite® LED Area Light - Class I, Div. 1



Class I, Div. 1 Model								
Part Number	Initial Fixture Lumens	Wattage	lm/W	ССТ	Lens	Beam Distribution	Controls Option	Mounting
ALC-7BC2-9NNW-NGNLX	8,600	66	130	cw	Tempered Glass	360	No Option	3/4" NPT
ALC-7AC2-9NNW-NGNLX	8,400	66	127	CW	Tempered Glass	180	No Option	3/4" NPT
ALC-7BC2-7NNW-NGNLX	7,000	52	135	CW	Tempered Glass	360	No Option	3/4" NPT
ALC-7AC2-7NNW-NGNLX	6,800	52	131	CW	Tempered Glass	180	No Option	3/4" NPT
ALC-7BC2-6NNW-NGNLX	5,400	40	135	CW	Tempered Glass	360	No Option	3/4" NPT
ALC-7AC2-6NNW-NGNLX	5,300	40	133	CW	Tempered Glass	180	No Option	3/4" NPT
ALC-7BC2-4NNW-NGNLX	4,000	30	133	CW	Tempered Glass	360	No Option	3/4" NPT
ALC-7AC2-4NNW-NGNLX	3,900	30	130	CW	Tempered Glass	180	No Option	3/4" NPT
ALC-7BC2-3NNW-NGNLX	2,900	24	121	CW	Tempered Glass	360	No Option	3/4" NPT
ALC-7AC2-3NNW-NGNLX	2,900	24	121	CW	Tempered Glass	360	No Option	3/4" NPT
		100-	-277 VAC	, 120-2	50 VDC Model with Adju	stable Bracket		
ALC-7BC2-9NBW-NGNLX	8,600	66	130	CW	Tempered Glass	360	No Option	Stainless Steel Adjustable Bracket
ALC-7AC2-9NBW-NGNLX	8,400	66	127	CW	Tempered Glass	180	No Option	Stainless Steel Adjustable Bracket
ALC-7BC2-7NBW-NGNLX	7,000	52	135	CW	Tempered Glass	360	No Option	Stainless Steel Adjustable Bracket
ALC-7AC2-7NBW-NGNLX	6,800	52	131	CW	Tempered Glass	180	No Option	Stainless Steel Adjustable Bracket
ALC-7BC2-6NBW-NGNLX	5,400	40	135	cw	Tempered Glass	360	No Option	Stainless Steel Adjustable Bracket
ALC-7AC2-6NBW-NGNLX	5,300	40	133	CW	Tempered Glass	180	No Option	Stainless Steel Adjustable Bracket
ALC-7BC2-4NBW-NGNLX	4,000	30	133	CW	Tempered Glass	360	No Option	Stainless Steel Adjustable Bracket
ALC-7AC2-4NBW-NGNLX	3,900	30	130	CW	Tempered Glass	180	No Option	Stainless Steel Adjustable Bracket
ALC-7BC2-3NBW-NGNLX	2,900	24	121	CW	Tempered Glass	360	No Option	Stainless Steel Adjustable Bracket
ALC-7AC2-3NBW-NGNLX	2,900	24	121	CW	Tempered Glass	360	No Option	Stainless Steel Adjustable Bracket

See ordering chart for additional options.

347/480 VAC



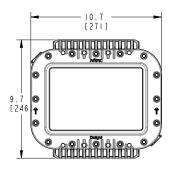


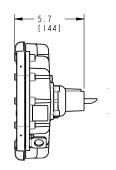
Certifications & Ratings*

- 5 year warranty
- UL 1598/A, UL 844
- L70 > 100,000h @ 25°C
- Class I, Div. 1, Groups B, C, D
- Class I, Div. 2, Groups A, B, C, D
- · Class II, Div. 1, Groups E, F, G

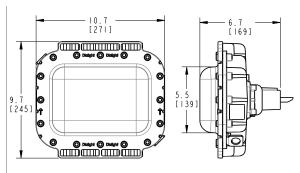
- Class III, Div. 1 & 2
- CSA C22.2 No. 137
- CSA C22.2 No. 250
- IP66 / 67
- NEMA 4X

Tempered Glass Lens





Polycarbonate Lens



Dimensions in inches [mm]

Additional dimensional drawings on pages 30-35

Mechanical Information:

Fixture weight: 10 lb (4.5 kg) - Polycarbonate lens 12 lb (5.5 kg) - Tempered glass lens 15 lb (6.8 kg) - Polycarbonate lens Wall mount models: 18 lb (8.2 kg) - Tempered glass lens 45° wall mount models: 14 lb (6.4 kg) - Polycarbonate lens 17 lb (7.7 kg) - Tempered glass lens 45° stanchion mount: 15 lb (6.8 kg) - Polycarbonate lens 18 lb (8.2 kg) - Tempered glass lens

Class I, Div. 1 model: 15 lb (6.8 kg)

Shipping weight: Add 2 lb (0.91 kg) to weights above

Impact rating: IK10 - Polycarbonate lens IK07 - Tempered glass lens

Cabling: 10' STOOW 1.02mm 18 AWG

Electrical Specifications:

347/480 VAC Operating voltage:

Total system power

consumption: See table

Operating temperature: -40°F to +149°F (-40°C to +65°C) EMC: FCC Title 47, Subpart B, Section 15,

Class A device

RF Immunity 20V/m 80MHz-1GHz.

Transient protection: 6 kV, 2 Ohm line-line and line-ground

IEC 61000-3-2, Class C Harmonics:

THD: < 20% Power factor: > 0 9

Construction:

Housing: Copper-free aluminum Finish: Superior dual coat finish

- Sealed polyester topcoat - Epoxy primer

Lens: Tempered glass

Photometric Information:

CRI:

CCT: 5000K (cool white)

Optics: 360°

180° forward throw for 45° mounting

All values typical unless otherwise stated (tolerance +/- 10%)

Temperature Ratings								
Ambient Temperature Range T4A	Ambient Temperature Range T5							
-40°F to +149°F (-40°C to +65°C)	-40°F to +113°F (-40°C to +45°C)							

WARNING - INSTALLATION & SECONDARY RETENTION. Use of any Dialight products without proper installation (including secondary retention / netting) and periodic inspections could cause severe injury or death. Dialight recommends that all installations should use secondary retention / netting (appropriate to the installation environment) where applicable. It is the exclusive responsibility of the contractor, installer and/or end-user to: (a) determine the suitability of the product for its intended application; and, (b) ensure that the product is safely installed (with secondary retention / netting where appropriate) and in compliance with all applicable laws and regulations. To the extent permissible under applicable laws, Dialight disclaims all liability for personal injury and/or other damage resulting from any dislodgment or other dislocation of its products.



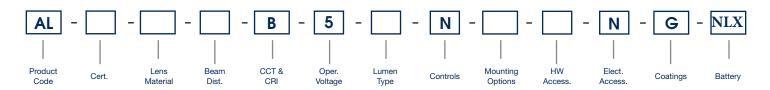
347/480 VAC





	Project Informat	Specification	
Part Number:			
Project:			
Fixture Type:		Date:	

Ordering Information



D	In control	Cada
Proc	iuci	Code

AL Area Light

Certification

- C Class I Div. 1 Groups C, D Class II Div. 1 Groups E, F, G CSA 22.2 No. 137
- D UL 844 Class I Div. 2CSA 22.2 No. 137 M81
- F UL 844 Class II Div. 1, 2 Class I Div. 2 CSA 22.2 No. 137 - M81
- P Class I Div. 1 Groups B, C, D Class II Div. 1 Groups E, F, G CSA 22.2 No. 137

Lens Material

- 5 Polycarbonate Diffused
- 7 Tempered Glass Clear

Beam Distribution

- A 180°
- B 360°

CCT & CRI

B Cool White 5000K - 70 CRI

Operating Voltage

5 347/480 VAC

Lumen Type

- 2 2,200 Lumens
- 4 4,000 Lumens
- 5 5,000 Lumens
- 6 6,000 Lumens
- 7 7.200 Lumens
- *For lumen output see page 22

Controls

N No Options

Mounting Options

Retro-fit Adapter

Universal Mounting Adapter (UMA)

- B Swivel Bracket, Locking 0°-90° 316 Stainless Steel
- N 3/4" NPT Pendant
- A Appleton Mercmaster III
- C Crouse-Hinds Champ
- G GE Filtr-Gard
- H Thomas & Betts Hazlux
- K Killark Certilite & Certilite V
- M Appleton Mercmaster II
- P Holophane Petrolux II and III
- F Ceiling Mount
- S 45° Stanchion Mount (S45)
- U UMA Mounting Hub
- V 0° Wall Mount (W01)
- W 45° Wall Mount (W45)
- Y 34mm Conveyor Mount

Hardware Accessories

- N For Mounting Options -A, C, F, G, H, K, M, S, U, V, W, Y (individual wire leads are terminated in adapter housing)
- W 10 ft (3 meter) Power Cable Mounting Options - B, N

Electrical Accessories

N No Option

Coatings

G Gray (RAL 7040)

Battery

NLX No Option

19

Notes

1) When using "UMA" or "Retro-fit" mounting options, Hardware Accessories = N.

2) When orderings Certification option C or P:

- Lens Material = 7 Glass Clear
- Mounting Option = N 3/4" NPT or B Swivel Bracket, Locking 0°- 90° 316 Stainless Steel
- Hardware Accessories = W 10 ft (3 meter) Power Cable for

3) Lumen outputs shown are for Tempered Glass lens, 360° optic. For additional options please see page 22.

DISCLAIMER. All product information provided is, to the best of Dialight's knowledge, accurate as of the date of publication. When ordering, refer to www.dialight.com for current versions of: (a) relevant product documentation (including the relevant product data sheets); (b) Dialight terms and conditions of sale; and, (c) the relevant product warranty. To the extent that any contract is deemed formed between Dialight and the purchaser of Dialight products and/or an end-user, versions of documents available at www.dialight.com, as at the date of sale shall be the versions incorporated therein. In the event of any discrepancy between this document or information provided at www.dialight.com, the latter shall prevail.



Ordering Information

SafeSite® LED Area Light - 347/480 VAC





347/480 VAC Model								
Part Number	Initial Fixture Lumens	Wattage	lm/W	ССТ	Lens	Beam Distribution	Controls Option	Mounting
ALD-7BB5-7NNW-NGNLX	7,200	68	106	CW	Tempered Glass	360°	No Option	3/4" NPT
ALD-5BB5-7NNW-NGNLX	7,000	68	103	CW	Polycarbonate Diffused	360°	No Option	3/4" NPT
ALD-7AB5-7NNW-NGNLX	7,200	68	106	CW	Tempered Glass	180°	No Option	3/4" NPT
ALD-5AB5-7NNW-NGNLX	7,000	68	103	CW	Polycarbonate Diffused	180°	No Option	3/4" NPT
ALD-7BB5-6NNW-NGNLX	6,000	58	103	CW	Tempered Glass	360°	No Option	3/4" NPT
ALD-5BB5-6NNW-NGNLX	5,700	58	98	CW	Polycarbonate Diffused	360°	No Option	3/4" NPT
ALD-7AB5-6NNW-NGNLX	6,000	58	103	CW	Tempered Glass	180°	No Option	3/4" NPT
ALD-5AB5-6NNW-NGNLX	6,000	58	103	CW	Polycarbonate Diffused	180°	No Option	3/4" NPT
ALD-7BB5-4NNW-NGNLX	4,000	38	105	CW	Tempered Glass	360°	No Option	3/4" NPT
ALD-5BB5-4NNW-NGNLX	3,800	38	100	CW	Polycarbonate Diffused	360°	No Option	3/4" NPT
ALD-7AB5-4NNW-NGNLX	4,000	38	105	CW	Tempered Glass	180°	No Option	3/4" NPT
ALD-5AB5-4NNW-NGNLX	3,800	38	100	CW	Polycarbonate Diffused	180°	No Option	3/4" NPT
	1	00-277 VA	C, 120-2	50 VDC	Model with Retro-fit Ada	apters - Crouse Hind	s	
ALD-7BB5-6NCN-NGNLX	6,000	58	103	CW	Tempered Glass	360°	No Option	Retro-fit: Crouse Hinds
ALD-5BB5-6NCN-NGNLX	6,000	58	103	CW	Polycarbonate Diffused	360°	No Option	Retro-fit: Crouse Hinds
ALD-7AB5-6NCN-NGNLX	6,000	58	103	CW	Tempered Glass	180°	No Option	Retro-fit: Crouse Hinds
ALD-5AB5-6NCN-NGNLX	6,000	58	103	CW	Polycarbonate Diffused	180°	No Option	Retro-fit: Crouse Hinds

See ordering chart for additional options.



Lumen Tables

Vigilant® & SafeSite® LED Area Light - 100-277 VAC, 120-250 VDC

	100-277 VAC, 120-250 VDC								
Output Family	Beam Distribution	Lens	Wattage	Lumens 5000 CCT	5000 CCT lm/W	Lumens 4000 CCT	4000 CCT lm/W	Lumens 2700 CCT	2700 CCT lm/W
		Tempered Glass		9000	136	8800	134	8200	124
	360°	Class I, Div 1 Glass		8600	131	8400	128	7900	120
9,000		Polycarbonate	66	8300	127	8100	123	7600	115
9,000		Tempered Glass	00	8800	134	8600	131	8000	121
	180°	Class I, Div 1 Glass		8400	128	8200	125	7700	117
		Polycarbonate		8100	124	7900	120	7400	112
		Tempered Glass		7300	140	7100	138	6700	129
	360°	Class I, Div 1 Glass]	7000	135	6800	132	6400	123
		Polycarbonate	52	6700	131	6500	126	6100	117
		Tempered Glass	52	7100	138	6900	134	6500	125
7,300	180°	Class I, Div 1 Glass]	6800	132	6600	128	6200	119
		Polycarbonate		6600	128	6400	124	6000	115
	Wide	Tempered Glass	64	7300	114	7100	112	6700	105
		Class I, Div 1 Glass		7000	110	6800	107	6400	100
		Polycarbonate		6700	106	6500	103	6100	95
		Tempered Glass		5700	143	5500	140	5200	130
	360°	Class I, Div 1 Glass]	5400	137	5200	132	4900	123
F 700		Polycarbonate		5300	133	5100	130	4800	120
5,700		Tempered Glass	40	5500	140	5300	135	5000	125
	180°	Class I, Div 1 Glass	i i	5300	134	5100	130	4800	120
		Polycarbonate	1	5100	130	4900	125	4600	115
		Tempered Glass		4200	140	4100	137	3800	127
	360°	Class I, Div 1 Glass]	4000	134	3900	131	3600	120
4.000		Polycarbonate	30	3900	130	3800	127	3900	130
4,200		Tempered Glass	30	4100	137	4000	134	4100	137
	180°	Class I, Div 1 Glass		3900	132	3800	127	3900	130
		Polycarbonate		3800	127	3700	124	3400	113
		Tempered Glass		3100	129	3000	127	2800	117
	360°	Class I, Div 1 Glass		2900	124	2900	121	2600	108
3,100		Polycarbonate	24	2800	120	2700	114	2500	104
3,100		Tempered Glass	24	3000	127	2900	123	2700	113
	180°	Class I, Div 1 Glass		2900	121	2800	118	2600	108
		Polycarbonate		2800	118	2700	114	2500	104

All values typical unless otherwise stated (tolerance +/- 10%) For lighting layouts, please find IES files at www.dialight.com



Lumen Tables

DuroSite® & SafeSite® LED Area Light - 347/480 VAC

				347/480 VAC			
Output Family	Beam Distribution	Lens	Wattage	Lumens 5000 CCT	5000 CCT lm/W	Lumens 4000 CCT	4000 CCT lm/W
		Tempered Glass		7200	107	7100	104
	360°	Class I, Div 1 Glass		6900	102	6800	100
7,250		Polycarbonate	68	6900	102	6800	100
7,250		Tempered Glass		7200	107	7100	104
	180°	Class I, Div 1 Glass		6900	102	6800	100
		Polycarbonate		6900	102	6800	100
		Tempered Glass		6000	103	5800	101
	360°	Class I, Div 1 Glass	1 [5700	99	5600	97
6,000		Polycarbonate	58	5700	99	5600	97
0,000		Tempered Glass] 56	6000	103	5800	101
	180°	Class I, Div 1 Glass		5700	99	5600	97
		Polycarbonate		5700	99	5600	97
		Tempered Glass		5000	106	4900	104
	360°	Class I, Div 1 Glass	1 [4800	102	4700	100
5,000	5,000	Polycarbonate	47	4800	102	4700	100
5,000		Tempered Glass	47	5000	106	4900	104
	180°	Class I, Div 1 Glass		4800	106	4700	100
		Polycarbonate		4800	102	4700	100
4,100	Wide	Polycarbonate	55	4100	75	4000	73
		Tempered Glass		4000	105	3900	103
	360°	Class I, Div 1 Glass	1 [3800	101	3700	99
4.000		Polycarbonate] ₀₀ [3800	101	3700	99
4,000		Tempered Glass	38	4000	105	3900	103
	180°	Class I, Div 1 Glass	1 [3800	101	3700	99
	ĺ	Polycarbonate	7 F	3800	101	3700	99
		Tempered Glass		2200	105	2200	105
	360°	Class I, Div 1 Glass		2200	105	2200	105
0.000	<u> </u>	Polycarbonate		2200	105	2200	105
2,200		Tempered Glass	21	2200	105	2200	105
	180°	Class I, Div 1 Glass		2200	105	2200	105
	ĺ	Polycarbonate	7 F	2200	105	2200	105

All values typical unless otherwise stated (tolerance +/- 10%) For lighting layouts, please find IES files at www.dialight.com

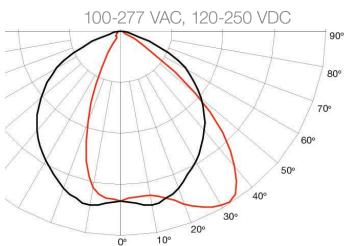
Measured LED temperature for an ambient temperature range of 25° C to 65° C and calculated lumen maintenance using TM-21 calculator and LED LM80 data. Data in the above tables relates to 100-277 VAC, 120-250 VDC product. For information about 347/480 VAC, 24-48 VDC, Battery back-up products please visit www.dialight.com.

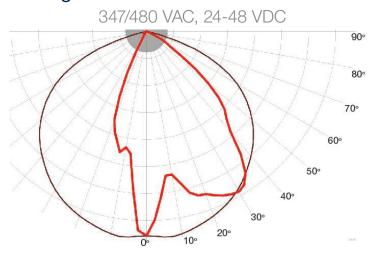


Beam Distribution

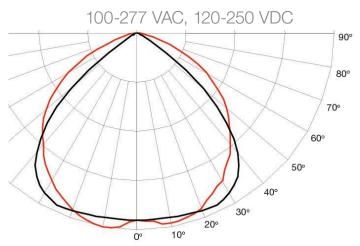


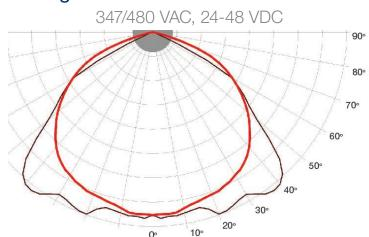
180° Beam Angle



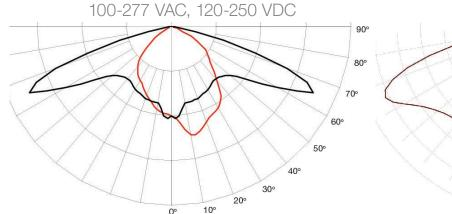


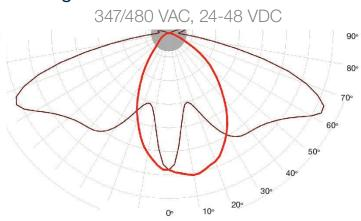
360° Beam Angle





Wide Beam Angle

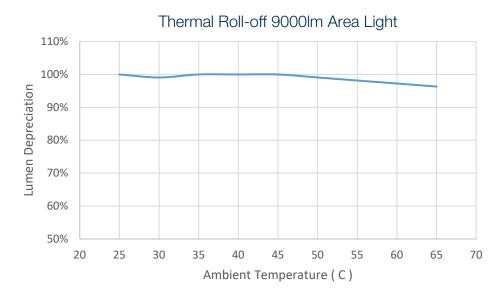






Thermal Roll-Off

Vigilant® & SafeSite® LED Area Light - 100-277 VAC, 120-250 VDC



Ambient Temperature (°C)	Lumen Degradation
25°	100%
30°	99%
35°	100%
40°	100%
45°	100%
50°	99%
55°	98%
60°	97%
65°	96%
65°	96%

All values typical unless otherwise stated (tolerance +/- 10%)

In Rush Current / Circuit Breakers

Vigilant® & SafeSite® LED Area Light - 100-277 VAC, 120-250 VDC

Model	Wattage	In rush current @ input voltage		Time duration of in rush current @ input voltage			
		120 VAC	230 VAC	277 VAC	120 VAC	230 VAC	277 VAC
9K	66	8A	15A	18A	1ms	1ms	1ms
7K	52	8A	15A	18A	1ms	1ms	1ms
7K Wide	64	8A	15A	18A	1ms	1ms	1ms
5.5K	40	8A	15A	18A	1ms	1ms	1ms
4K	30	8A	15A	18A	1ms	1ms	1ms
3K	24	8A	15A	18A	1ms	1ms	1ms

25



Mounting Options

Universal Mounting Adapter



Our new Universal Mounting Adapter, now provides even greater flexibility by allowing you to modify stock you have on-hand to configure based on the needs of your customer without having to stock a lot of factory installed systems. All available in UL1598/A and UL844 Class I, Div. 2, Class II, and Class III certified options, as well as CSA and NOM certifications.

Area Lights with Universal Mounting Adapter & Brackets Sold Separately



Area Lights with Purchased Brackets Factory Installed





Mounting Accessories



HZXSAFECBLS

Safety cable kit



Certified to: UL 50E • CSA C22.2 No. 94.2-07

HZXSTAN100S

• 1.00" (1.315" Pole OD) Slip-fit stanchion mount

HZXSTAN125S

• 1.25" (1.660" Pole OD) Slip-fit stanchion mount

HZXSTAN150S

• 1.50" (1.900" Pole OD) Slip-fit stanchion mount

HZXSTAN200S

• 2.00" (2.375" Pole OD) Slip-fit stanchion mount

HZXSTAN100T

• 1.00" (1.315" Pole OD) NPT threaded stanchion mount

HZXSTAN125T

• 1.25" (1.660" Pole OD) NPT threaded stanchion mount

HZXSTAN150T

• 1.50" (1.900" Pole OD) NPT threaded stanchion mount

HZXSTAN200T

• 2.00" (2.375" Pole OD) NPT threaded stanchion mount



HZXW3

• 316 stainless steel bracket

HZXW7

· Aluminum bracket



HZXW4

• 316 stainless steel bracket with pipe clamp

HZXW8

· Aluminum bracket with pipe clamp



Certified to: UL 50E • CSA C22.2 No. 94.2-07

HZXJB075

HZXJB150

• 0.75" Ceiling / Wall / Pole mount junction box HZXJB100

• 1.00" Ceiling / Wall / Pole mount junction box

1.25" Ceiling / Wall / Pole mount junction box

• 1.50" Ceiling / Wall / Pole mount junction box



Certified to: UL 50E • UL 1203

ISA 12.12.01 • CSA C22.2 No. 94.2-07

HBXC1

• 0.75" NPT Ceiling mount



Mounting Options

Retro-fit Adapters



Area Lights with Retro-fit Adapters



Killark® Certilite® & Certilite® V HZXTHKL



Appleton® Mercmaster III HZXTHAP



Crouse-Hinds Champ® HZXTHCH



Holophane® Petrolux II, III HZXTHP3



Appleton® Mercmaster II HZXTHM2



Thomas & Betts Hazlux® HZXTHTB



GE Filtr-Gard™ HZXTHGE



Retro-fit Options

Retro-fit adapters can be factory installed. See product ordering information for details.

Eaton's Crouse-Hinds - Champ®

GE Lighting Solutions - Filtr-Gard™

Holophane Petrolux® II, III

Thomas & Betts Hazlux®

Appleton® Mercmaster III

Appleton® Mercmaster II

Killark® Certilite® & Certilite® V









Eaton's Crouse-Hinds - Champ® - HZXTHCH						
Pendant	Ceiling	Wall	Stanchion	Quad Mount		
APM2	CM2	TWM2	JM5	QM25		
APM3	CM3	TWM3	PM5			
LIDN 42						



GE Lighting Solutions - Filtr-Gard™ - HZXTHGE						
Pendant	Ceiling	Wall	Stanchion	Quad Mount		
3P	3F	3C	3W	5S		
4P	4F		4W	6S		
				5J, 6J		



Holophane® Petrolux II, III - HZXTHP3						
Pendant Universal Stanchion Ceiling						
PD	UN	SA	CD	WL		
GH		ST	CE	W		
Р		А	B, C, D			



Retro-fit Options



Thomas & Betts Hazlux® - HZXTHTB							
Pendant Pendant Cone Flexible Pendant Ceiling Wall							
VP2	VA2	VF2	VC2	VB2			
VP3	VA3	VF3	VC3	VB3			
Wall	25° Angle Stanchion	25° AngleStanchion	Straight Stanchion	Straight Stanchion			
VB2-VIB	VS4	VS4-VIB	VL4	VL4-VIB			
VB3-VIB	VS5	VS5-VIB	VL5	VL5-VIB			



Appleton® Mercmaster III - HZXTHAP					
Pendant	Ceiling	Wall	Stanchion		
KPA- 75, 100	KPC-75	KPWB-75	KPS-125		
KPAF-75, 100	KPC-100	KPWB-100	KPS-150		
KPCH-75, 100			KPST-125		
			KPST-150		



Appleton® Mercmaster II - HZXTHM2						
Pendant Ceiling Wall Stanchion						
LPA-75	LPC-75	LPWB-75	LPS-125			
LPA-100	LPC-100	LPWB-100	LPS-150			



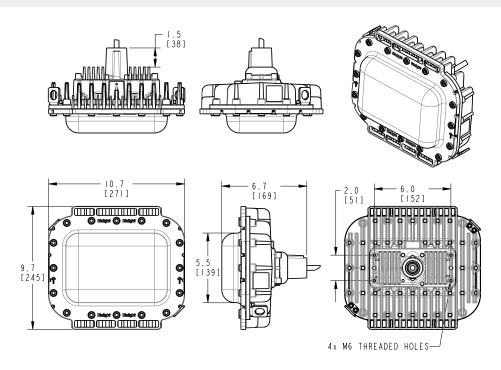
Killark® Certilite® & Certilite® V - HZXTHKL						
Pendant Ceiling Wall Stanchion						
VMA2B & VMA-2	VMX2B & VMX-2	VMB2B & VMB-2	VMD4B			
VMA3B & VMA-3	VMX3B & VMX-3	VMB3B & VMB-3	VMD5B			
VMC2B & VMC-2	VMX6B, 7B, 8B, 9B		VMS5B			
VMC3B & VMC-3						
VMF2B, 3B						

DISCLAIMER. All product information provided is, to the best of Dialight's knowledge, accurate as of the date of publication. When ordering, refer to www.dialight.com for current versions of: (a) relevant product documentation (including the relevant product data sheets); (b) Dialight terms and conditions of sale; and, (c) the relevant product warranty. To the extent that any contract is deemed formed between Dialight and the purchaser of Dialight products and/or an end-user, versions of documents available at www.dialight.com as at the date of sale shall be the versions incorporated therein. In the event of any discrepancy between this document or information provided at www.dialight.com, the latter shall prevail.

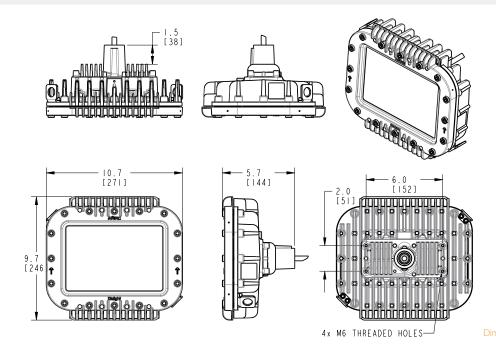


Dimensional Drawings - Area Light

Polycarbonate Lens



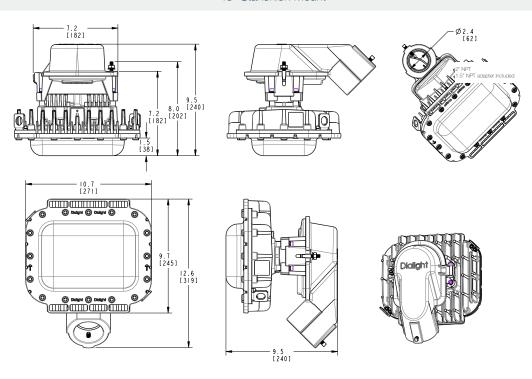
Tempered Glass Lens



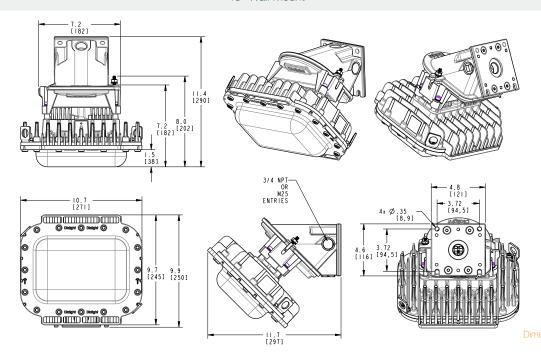


Dimensional Drawings - Universal Mounting Adapter

45° Stanchion Mount



45° Wall Mount

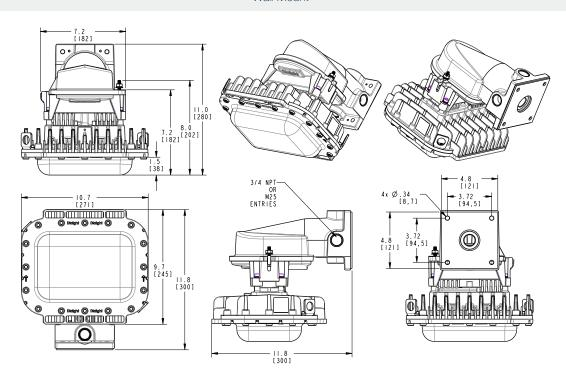


DISCLAIMER. All product information provided is, to the best of Dialight's knowledge, accurate as of the date of publication. When ordering, refer to www.dialight.com for current versions of: (a) relevant product documentation (including the relevant product data sheets); (b) Dialight terms and conditions of sale; and, (c) the relevant product warranty. To the extent that any contract is deemed formed between Dialight and the purchaser of Dialight products and/or an end-user, versions of documents available at www.dialight.com, as at the date of sale shall be the versions incorporated therein. In the event of any discrepancy between this document or information provided at www.dialight.com, the latter shall prevail.



Dimensional Drawings - Universal Mounting Adapters

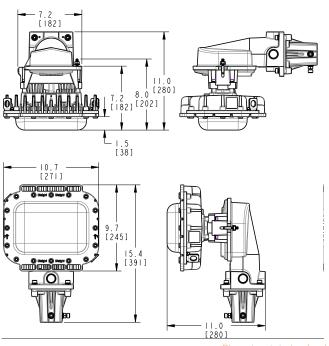
Wall Mount



Ceiling Mount

10.7

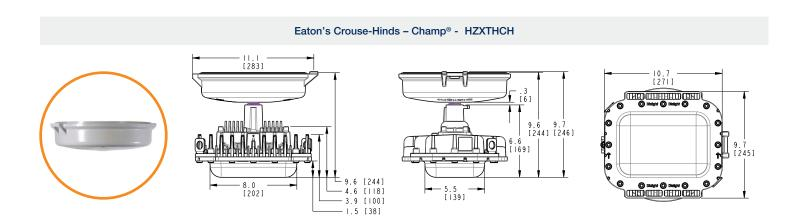
Conveyor Mount

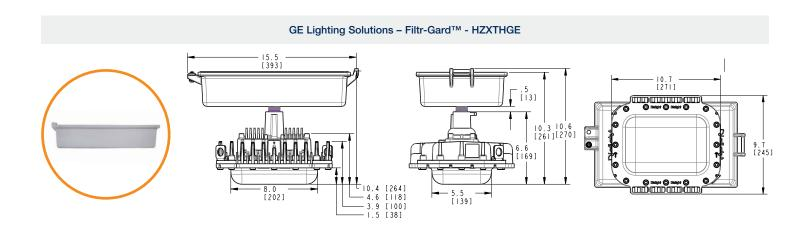


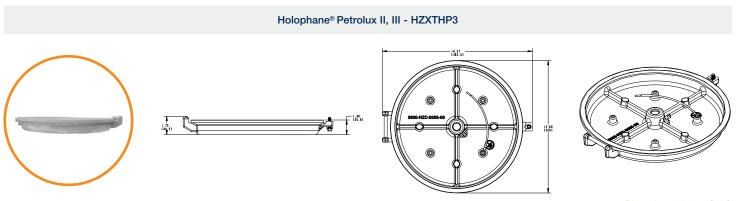
Dimensions in inches [mm]



Dimensional Drawings - Retro-fit Kits



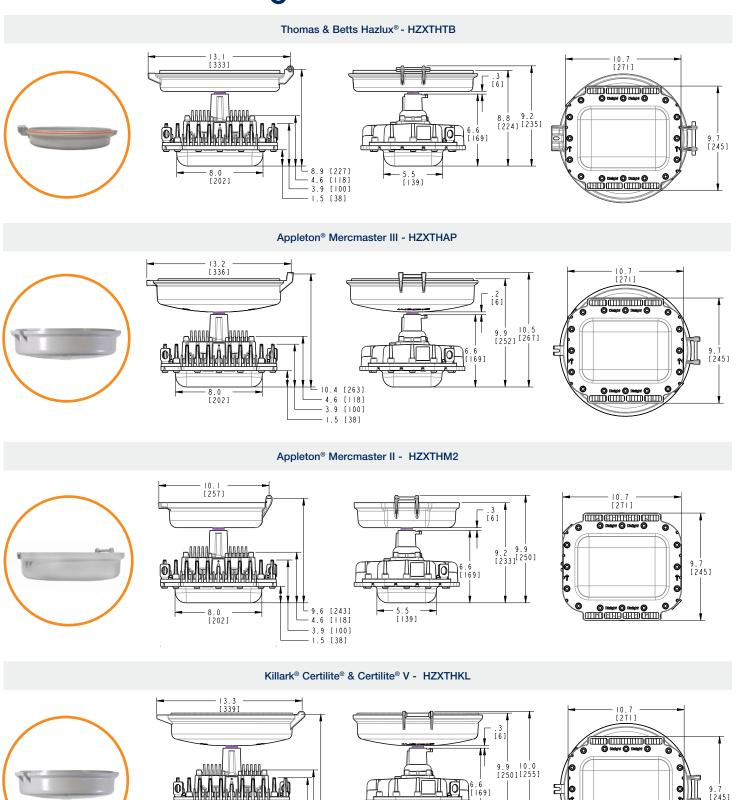




Dimensions in inches [mm



Dimensional Drawings - Retro-fit Kits



DISCLAIMER. All product information provided is, to the best of Dialight's knowledge, accurate as of the date of publication. When ordering, refer to www.dialight.com for current versions of: (a) relevant product documentation (including the relevant product data sheets); (b) Dialight terms and conditions of sale; and, (c) the relevant product warranty. To the extent that any contract is deemed formed between Dialight and the purchaser of Dialight products and/or an end-user, versions of documents available at www.dialight.com, as at the date of sale shall be the versions incorporated therein. In the event of any discrepancy between this document or information provided at www.dialight.com, the latter shall prevail.

[248] [118] [100]

8.0 [202]



Dimensional Drawings - Accessories

HZXW3, HZXW4, HZXW7, AND HZXW8

.25" thick; HZXW4 and HZWX8 will mount to 1.5" conduit and comes with pipe mount clamps.

4x .265

(6.73)

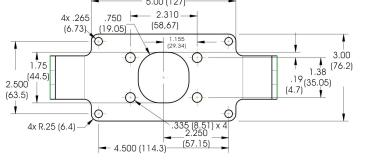
(19.05)

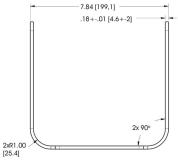
(58.67)

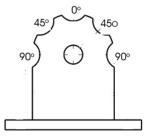
(29.34)

(29.34)

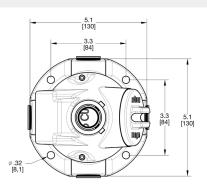
(300)

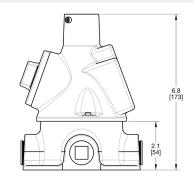




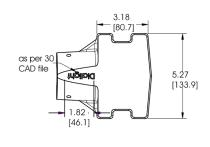


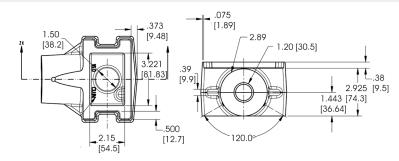
HBXC1



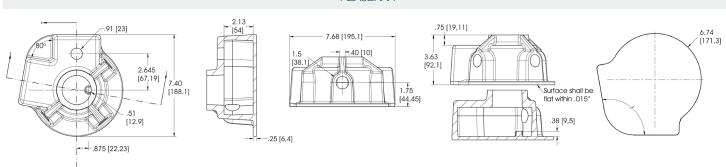


HZXSTANXXXX





HZXJBXXX



Dimensions in inches [mm]

North American HQ

1501 Route 34 South Farmingdale, NJ 07727

Tel: 732-919-3119 Fax: 732-751-5778 info@dialight.com

EMEA Technical Centre

Eiby Industrivei 91 B 2600 Glostrup

Tel: +45 8877 4545 (Denmark) Tel: +44 1638 666541 (UK)

Tel: +49 89 12089 5713 (Germany) Tel: +33 3 23 22 62 58 (France) sales-europe@dialight.com

Houston

16830 Barker Springs Rd Ste 407 Houston, TX 77084

Tel: 732-919-3119 Fax: 281-492-1531 info@dialight.com

Middle East

205, Clover Bay Tower, Al Abrai Street, Business Bay P.O. Box 123997 Dubai, U.A.E.

Tel: +971 (4) 818 31 56

Australia

108 Howe Street Osborne Park. WA 6017 Tel: +61 (0) 8 9244 7600 Fax: +61 (0) 8 9244 7601 info@dialight.com.au

Southeast Asia

33 Ubi Avenue 3 #07-72 Vertex (Tower A) Singapore 408868 Tel: +65 6578 7157 Fax: +65 6578 7150 enquiry@dialight.com.sg

Brazil

Alameda Mercurio, 225 – American Park Empresarial NR Indaiatuba - SP - 13347 - 662

Tel: +55 (19) 3113-4300 Fax: +55 (19) 3113-4300

brasil@dialight.com





DISTRIBUIDOR AUTORIZADO:

L&A ILUMINACION S.A DE C.V.

www.lyailuminacion.com.mx; Email: lya@lyailuminacion.com.mx Tel: CdMx: 55+5363 4861 / 8381; Tequisquiapan: 414 273 0605.

WARNING / DISCLAIMERS:

Installation & secondary retention. The use of this product without proper installation (including secondary retention / netting) and periodic inspections, could cause severe injury or death. Dialight recommends that all installations should use secondary retention / netting (appropriate to the installation environment) as applicable. Dialight products are intended for ultimate purchase, installation and operation by knowledgeable persons trained in the functional assessment, installation, use and maintenance of such products and all customers (including but not limited to end customers) are responsibility of the products for any given installation requirement. It is the exclusive responsibility of the contractor, installation end-user to: (a) determine the suitability of the product for its intended application; and, (b) ensure that the product is safely installed (with secondary retention / netting as appropriate) and in compliance with all applicable laws and regulations.

Product specifications & warranties. All product information provided is, to the best of Dialight's knowledge, accurate as of the date of publication. All values and performance data herein are design or typical values when measured under laboratory conditions. The information herein is subject to change without notice. The products / software detailed herein are subject to applicable warranties and conditions of use/purchase. Unless agreed otherwise in writing by an authorized representative of Dialight, Dialight terms and conditions of use/purchase. Unless agreed otherwise in writing by an authorized representative of Dialight, Dialight terms and conditions of sale sheets); (b) Dialight terms and conditions of sale sheets); (b) Dialight terms and conditions of sale; and, (c) the relevant product data sheets); (b) Dialight terms and conditions of sale; and, (c) the relevant product daranties. To the extent that any contract is deemed formed between Dialight and the purchaser of Dialight products and/or an end-user,