



Overview

These ProWire Unified Power wall mount models are single and dual voltage access power systems, precision wired for AMAG controllers. ProWire enables the specification and installation of **standardized access power equipment** across an enterprise for uniform operation, maintenance and servicing.

The C8 or M8 control modules provide eight access control inputs capable of voltage or dry contact activation, and eight outputs programmable for failsafe / failsecure operation at either 12 or 24 VDC and controlled by the power supply fire alarm interface. The D8 module provides eight auxiliary outputs. In these dual voltage systems each output is configurable for 12 or 24 VDC operation.

ProWire Unified Power enclosures are painted steel with removable backplate, lock, keys and tamper switch and come 100% factory tested – ready for final panel installation and field wire termination.


Product Features

- · Guarantees uniform installations across an enterprise
- Pre-installed wire harness for panel power, lock control, faults and tamper switch
- Point to point wiring; labeled, color coded, twisted pair, shielded communication
- Tie wrap or wire duct cable management options
- · Managed systems monitor power, batteries and eight outputs
- UL294, ULC S319 joint LSP / AMAG integrated listing

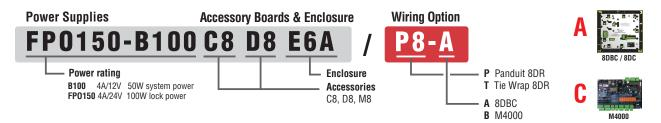
Enclosure Styles

• E4A, E6A - Wallmount





Model Nomenclature



*Base Model Number	Tie Wrap		Panduit		System Type	Distributed Outputs	Enclosure / Cable Mgmt
	T8-A	T8-C	P8-A	P8-C	STD / NETWORK	Auxiliary and Control	H x W x D (inches)
Dual voltage - 4A/12V and 4A/24V							
FP0150 - B100C8D8E4A /	T8-A	T8-C			Standard	8 auxiliary, 8 lock control	E4A 24 x 20 x 6.5 Tie Wrap
FP0150 – B100D8M8NL4E4A /	T8-A	T8-C			Networked	8 auxiliary, 8 managed	
FPO150 - B100C8D8E6A /	T8-A	T8-C	P8-A	P8-C	Standard	8 auxiliary, 8 lock control	E6A 30 x 23 x 6.5 Tie Wrap / Panduit
FPO150 – B100D8M8NL4E6A /	T8-A	T8-C	P8-A	P8-C	Networked	8 auxiliary, 8 managed	

^{*}Complete model number requires base and wiring suffix, i.e., FPO150-B100C82D8PE6A / P8-A

System Specifications

Power Supplies	FP0150	Power supply board 150W, 4A/24V				
	B100	Secondard voltage module, 4A/12V class 2 power limited				
		Input 120/230VAC 50/60Hz 170 Watts (1.42A)				
		Overload and short circuit protection				
		Over temperature protection Polarized AC power supply disconnect				
D. II						
Battery Charging		Independent built-in charger for sealed lead-acid or gel type batteries Microprocessor dual rate charging of 12 or 24V battery sets				
		Automatic switchover to standby battery when AC fails				
		Zero voltage drop when switched over to battery backup				
Supervision		AC Fault (form "C" contacts)				
•		System Fault (form "C" contacts)				
		System Fault conditions: Low or no battery short to earth ground power supply failure				
Distribution Modules	D8	8 auxiliary outputs, fused at 3A per output				
	C8	8 relay lock control outputs, fused at 3A per output				
	M8	8 relay managed outputs, fused at 3A per output				
Network Management	NL4	Four port module. Monitors and reports power supply status. Tests and reports battery health status.				
	M8	Monitors eight (8) individual outputs. Remote reset each output. Set window thresholds for voltage & current.				
Enclosures	E4A	Size: 24.00H x 20.00W x 6.50D in. (61.00 x 50.00 x 16.50 cm) Weight: 25 lbs.				
	E6A	Size: 30.00H x 23.00W x 6.50D in. (76.20 x 58.12 x 16.50 cm) Weight: 47 lbs.				
Wiring Suffix	T8-A P8-A	T = Tie Wrap P = Panduit 8 = Door count A = 8DBC				
	T8-C P8-C	T = Tie Wrap P = Panduit 8 = Door count C = M4000				
Regulatory Compliance	UL / ULC	UL294, ULC S319				
	CSA / FCC	CSA C22.2 #107.1 FCC Part 15, CSFM				

Board Locations / Wiring Examples






E6A

Tie Wrap example



Typical M2150 Wiring



LifeSafety Power, Inc.

899 E Park Avenue Libertyville, IL 60048 USA (888) 577-2898 info@lifesafetypower.com P01-1016A 08/19

LifeSafety Power warrants to the original purchaser only that all products will be free from defects in material or workmanship at time of shipment. This warranty is non-transferable. Our obligation under this warranty is limited to repair or replacement, at the sole discretion of LifeSafety Power, of products that are defective in material or workmanship at the time of shipment provided they were used within the specified ratings and installed in accordance with accepted engineering practices. Products in the Unified Wired Systems Classification will be wired to the LifeSafety Power description of operation unless otherwise stated. At the time of installation it is the obligation of the purchaser or final installer to verify that all wired terminations provide the desired operation. In no event shall LifeSafety Power be responsible for any special, incidental or consequential damages even if LifeSafety Power has been advised of the possibility of such damages. Customer hereby agrees to indemnify LifeSafety Power for and hold LifeSafety Power harmless from and against any and all loss, cost or expense (including reasonable attorneys' fees) directly or indirectly related to any claim with respect to Unified Wired™ systems classification products except to the extent any such claim shall result from the gross negligence or willful misconduct of LifeSafety Power.