



Lenovo ThinkAgile HX1320, HX1321, HX2320, HX2321, HX3320, HX3321 1U Appliances and Certified Nodes (Intel Xeon SP Gen 2)

Product Guide (withdrawn product)

The Lenovo ThinkAgile HX 1U Appliances & Certified Nodes are 2-socket 1U systems that feature the 2nd Generation Intel Xeon Scalable processors and are designed for deploying industry-leading hyperconvergence software from Nutanix on Lenovo enterprise platforms. Nutanix brings the benefits of web-scale technologies to enterprise applications through enterprise storage, data protection, infrastructure resilience, management and analytics, and security.

The 1U systems are available either as an Appliance (HXnnn0) or Certified Node (HXnnn1):

- HX1320 and HX1321 for entry systems
- HX2320 and HX2321 for remote office and branch office
- HX3320 and HX3321 for VDI, server virtualization, and private cloud
- HX3320 for HANA and HX3321 for HANA are 1U offerings designed for SAP HANA-based solutions

HX Appliances deliver fully validated and integrated Lenovo hardware and firmware, certified and preloaded with licensed Nutanix software. They also include ThinkAgile Advantage support with one single point of contact for support of the hardware and software.

HX Certified Nodes deliver fully validated Lenovo hardware and firmware, certified and can be preloaded with Nutanix software. Certified Nodes do not include licenses to Nutanix software and enhanced software support.



Figure 1. ThinkAgile HX3320 and HX3321 with 2.5-inch drive bays

Did you know?

The ThinkAgile HX 1U Appliances & Certified Nodes are built on the Lenovo ThinkSystem SR630 server that features enterprise-class reliability, management, and security.

The HX1320, HX2320 and HX3320 and HX3320 for HANA Appliances offer ThinkAgile Advantage Single Point of Support for quick 24/7 problem reporting and resolution.

Key features

Combining performance and flexibility, the HX 1U systems are a great choice for enterprises of all sizes. The systems offer a broad selection of processors, memory and drives, and offers high performance features that industries such as finance, healthcare and telco need. Outstanding reliability, availability, and serviceability (RAS) and high-efficiency design can improve your business environment and can help save operational costs.

Appliance features

The HX Series Appliances (HX1320, HX2320 and HX3320 and HX3320 for HANA) offer the following key features:

- Factory-integrated, pre-configured ready-to-go appliances built on proven and reliable Lenovo ThinkSystem servers that provide compute power for a variety of workloads and applications and powered by industry's most feature-rich hyperconverged infrastructure software from Nutanix.
- Provide quick and convenient path to implement a hyperconverged solution powered by Nutanix with "one stop shop" and a single point of contact provided by Lenovo for purchasing, deploying, and supporting the solution.
- Meet various workload demands with cost-efficient hybrid or performance-optimized all-flash storage (including all-NVMe) configurations.
- Deliver fully validated and integrated hardware and firmware that is certified with Nutanix software.
- Include Lenovo ThinkAgile Advantage Single Point of Support for quick 24/7 problem reporting and resolution.
- Offer Lenovo deployment services to get customers up and running quickly.

Certified Node features

The HX Certified Nodes (HX1321, HX2321 and HX3321 and HX3321 for HANA) offer the following key features:

- Built on proven and reliable Lenovo ThinkSystem servers that provide compute power for a variety of workloads and applications.
- Deliver fully validated and integrated hardware and firmware that is certified with Nutanix software.
- Preloaded with Nutanix software and ready for out-of-box deployment (Note: software licenses are not included).
- Provide flexibility in using the existing Nutanix term-based software licenses and active support contracts or purchasing new software licenses and support contracts from Nutanix.
- Offer optional Lenovo Professional Services to get customers up and running quickly

The Nutanix software running on the HX 1U systems delivers the following key features:

- A natively integrated solution for data protection and continuous availability at VM granularity that
 gives administrators an affordable range of options to meet the recovery point objectives (RPO) and
 recovery time objectives (RTO) for different applications.
- A fault resistant platform, with no single point of failure and no bottlenecks with shared-nothing architecture, where all data, metadata and services are distributed to all nodes within the cluster, that is built to detect, isolate and recover from failures anywhere in the system.
- An intuitive user-centric management experience to simplify every aspect of the IT infrastructure lifecycle and provide a single pane of glass to monitor and control Nutanix clusters, with simplified workflows and rich automation for common administrative tasks.

 Powerful security features, such as two-factor authentication and data-at-rest encryption, with a security development lifecycle that is integrated into product development to help customers meet the most stringent security requirements.

Hardware features

The ThinkAgile HX 1U Appliances & Certified Nodes systems are based on the SR630 and have the following hardware features:

Scalability and performance

The HX 1U systems offer numerous features to boost performance, improve scalability and reduce costs:

- Support one or two second-generation Intel Xeon Scalable processors:
 - Up to 28 cores and 56 threads per processor
 - Core speeds of up to 3.6 GHz
 - TDP ratings of up to 205 W
- Helps maximize system performance for data intensive applications with up to 2933 MHz memory speeds and up to 3 TB of memory capacity with 3DS RDIMMs.
- Offers flexible and scalable internal storage in a 1U rack form factor with up to 12x 2.5-inch drives for performance-optimized configurations or up to 4x 3.5-inch drives for capacity-optimized configurations
- Provides flexibility to use SAS, SATA, or NVMe drives in the same drive bays with a unique AnyBay design.
- Provides I/O scalability with the LOM slot, PCle 3.0 slot for an internal storage controller, and up to three PCl Express (PCle) 3.0 I/O expansion slots in a 1U rack form factor.

Availability and serviceability

The HX 1U systems provide many features to simplify serviceability and increase system uptime:

- Offers protection in the event of a non-correctable memory failure with Single Device Data Correction (SDDC, also known as Chipkill, requires x4-based DIMMs), Adaptive Double Device Data Correction (ADDDC, also known as Redundant Bit Steering (RBS), requires x4-based DIMMs and Intel Xeon Gold or Platinum processors), memory mirroring, and memory rank sparing.
- Provides easy access to upgrades and serviceable parts (such as processors, memory DIMMs, and adapter cards) with tool-less cover removal.
- Offers data protection and greater system uptime with hot-swap drives supporting basic or advanced RAID redundancy.
- Provides availability for business-critical applications with redundant hot-swap power supplies and redundant hot-swap fans.
- Simplifies servicing, speeds up problem resolution, and helps improve system availability with light path diagnostics.
- Allows preventive actions in advance of possible failure, thereby increasing server uptime and application availability with Proactive Platform Alerts (including PFA and SMART alerts) for processors, voltage regulators, memory, internal storage (SAS/SATA HDDs and SSDs, NVMe SSDs, M.2 storage, flash storage adapters), fans, power supplies, and server ambient and sub-component temperatures.
- Continuously monitors system parameters, triggers alerts, and performs recovery actions in case of failure to minimize downtime with Built-in XClarity Controller (XCC).
- Provides quick access to system status, firmware, network, health, and alerts information via Virtual Operator Panel from the XClarity Mobile App running on the Android or iOS mobile device that is connected to the front USB port with XClarity Controller access.
- Speeds up troubleshooting tasks to reduce service time with diagnostics built into the XClarity Provisioning Manager.

Manageability and security

Powerful systems management features simplify local and remote management of the HX 1U systems and deliver enterprise-class data protection:

- Provides advanced service processor control, monitoring, and alerting functions with XClarity Controller, a next generation service processor.
- Improves Unified Extensible Firmware Interface (UEFI) system setup, configuration, updates, simplified error handling, and operating system deployment with the embedded XClarity Provisioning Manager.
- Offers XClarity Essentials software tools that can help you set up, use, and maintain the server.
- Increases uptime, reduces costs, and improves productivity through advanced server management capabilities with Lenovo XClarity Administrator that provides comprehensive hardware management.
- Provides on-the-go monitoring and management of devices in XClarity Administrator from anywhere with the Lenovo XClarity mobile app, which can help improve efficiency and reduce downtime risks.
- Centralizes infrastructure resource management with Lenovo XClarity Integrators for VMware vCenter and Microsoft System Center, extending XClarity Administrator features to virtualization management software tools and enabling users to deploy and manage infrastructure end-to-end.
- Offers advanced cryptographic functionality (such as digital signatures and remote attestation) with an integrated Trusted Platform Module (TPM)
- Provides faster, stronger encryption with industry-standard AES NI support.
- Helps prevent certain classes of malicious buffer overflow attacks with Intel Execute Disable Bit functionality, when combined with a supporting operating system.
- Enhances security through hardware-based resistance to malicious software attacks with Intel Trusted Execution Technology, allowing an application to run in its own isolated space, protected from all other software running on a system.

Energy efficiency

The HX 1U systems offer the following energy-efficiency features to save energy, reduce operational costs, increase energy availability, and contribute to the green environment:

- Delivers impressive compute power per watt, featuring 80 PLUS Titanium and Platinum redundant power supplies.
- Enables customers to lower energy costs with design to meet ASHRAE A4 standards in select configurations.
- Reduces power drawn with Intel Intelligent Power Capability that powers individual processor elements on and off as needed.
- Helps reduce power consumption with variable speed fans.
- Helps achieve lower heat output and reduced cooling needs with Lenovo XClarity Energy Manager that provides advanced data center power notification, analysis, and policy-based management.

Components and connectors

The ThinkAgile HX 1U Appliances & Certified Nodes are based on the ThinkSystem SR630 server.

The following figure shows the front view of the HX1320, HX1321, HX2320 and HX2321 systems with 4x 3.5-inch drive bays.




Figure 2. Front view of HX1320, HX1321, HX2320 and HX2321 systems

The following figure shows the front view of the HX3320 and HX3321 systems with 10x 2.5-inch drive bays.

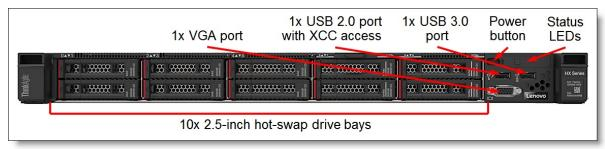


Figure 3. Front view of HX3320 and HX3321 systems

The following figure shows the rear view of the HX1320 and HX1321 with with 2x PCIe Gen 3 slots

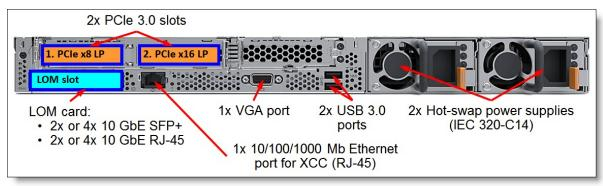


Figure 4. HX1320 and HX1321 rear view

The following figure shows the rear view of the HX2320, HX2321, HX3320 and HX3321 systems with 3x PCIe Gen 3 slots.

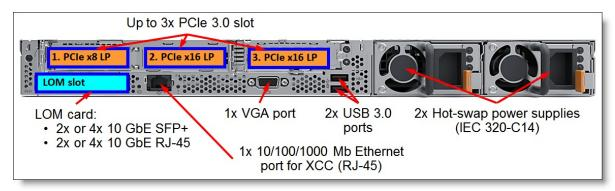


Figure 5. HX2320, HX2321, HX3320 and HX3321 rear view

The following figure shows the rear view of the HX3320 and HX3321 systems with 2 drives at the rear of the systems, a total of 12 drive bays

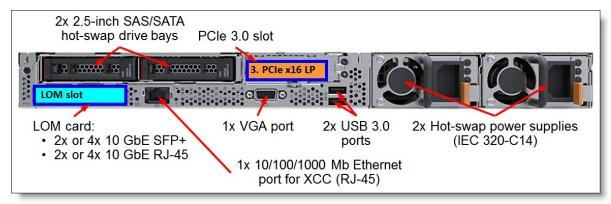


Figure 6. HX3320 and HX3321 12-drive bay rear view

Standard specifications

The ThinkAgile HX 1U Appliances & Certified Nodes are based on the ThinkSystem SR630 server.

The following table provides an overview comparison between the HX systems.

Table 1. Comparison of features

	HX1320 HX1321	HX2320 HX2321	HX3320 HX3321	HX3320 for HANA HX3321 for HANA
HX offering type	Appliance Certified Node	Appliance Certified Node	Appliance Certified Node	Appliance Certified Node
Target workloads	Entry systems	ROBO	VDI, server virtualization, private cloud	SAP HANA-based solutions
Base MTM	7X83CTO1WW 7Y89CTO1WW	7X83CTO5WW 7Y89CTO5WW	7X83CTO3WW 7Y89CTO3WW	7X83CTO8WW 7Y89CTO8WW
Form Factor	1U	1U	1U	1U
Base platform	SR630	SR630	SR630	SR630
CPU	1x Intel Xeon SP Gen 2	2x Intel Xeon SP Gen 2	2x Intel Xeon SP Gen 2	2x Intel Xeon SP Gen 2
Memory	12x DDR4 2933 MHz (768GB maximum)	24x DDR4 2933 MHz (1.5TB maximum)	24x DDR4 2933 MHz (3TB maximum)	24x DDR4 2933 MHz (3TB maximum)
Drive Bays	Front: 4x 3.5" SAS/SATA Rear: None	Front: 4x 3.5" SAS/SATA Rear: None	Front: 6x 2.5" SAS/SATA + 4x 2.5" AnyBay Rear: 2x 2.5" SAS/SATA (optional)	Front: 6x 2.5" SAS/SATA + 4x 2.5" AnyBay Rear: 2x 2.5" SAS/SATA (optional)
Drive Configuration	All Flash Hybrid	All Flash Hybrid	All Flash Hybrid	All Flash
НВА	430-8i HBA	430-8i HBA	430-16i HBA	430-16i HBA
Boot drives	2x M.2 SATA	2x M.2 SATA	2x M.2 SATA	2x M.2 SATA
Rear slots	2	3	3 (1 if rear drives configured)	3 (1 if rear drives configured)

	HX1320 HX1321	HX2320 HX2321	HX3320 HX3321	HX3320 for HANA HX3321 for HANA
LOM networking	1x 10Gb LOM adapter	1x 10Gb LOM adapter	1x 10Gb LOM adapter	1x 10Gb LOM adapter
PCIe networking	Up to 2x adapters 10Gb, 25Gb, 40Gb	Up to 3x adapters 10Gb, 25Gb, 40Gb	Up to 3x adapters 10Gb, 25Gb, 40Gb	Up to 3x adapters 10Gb, 25Gb, 40Gb
GPUs	No support	No support	No support	No support
Hypervisor	Nutanix AHV VMware ESXi Microsoft Windows Hyper-V	Nutanix AHV VMware ESXi Microsoft Windows Hyper-V	Nutanix AHV VMware ESXi Microsoft Windows Hyper-V	Nutanix AHV VMware ESXi

The following table lists the standard specifications.

Table 2. Standard specifications

Components	Specification
Machine types	7Z85 - Appliance - 3 year warranty 7D52 - Certified Node - 3 year warranty
Form factor	1U rack
Processor	Up to two 2nd Gen Intel Xeon Scalable processors: • HX1320 and HX1321: 1 processor maximum • HX2320, HX2321, HX3320, and HX3321: 2 processors
Chipset	Intel C624
Memory	12 DIMMs per processor. Each processor has six memory channels with two DIMMs per channel. Support for RDIMMs and 3DS RDIMMs up to 2933 MHz. DIMM support is as follows: • HX1320 and HX1321: 12 DIMMs (1 processor) • HX2320, HX2321, HX3320, and HX3321: 24 DIMMs (2 processors)
Persistent memory	Not supported
Memory maximum	 HX1320 and HX1321: 384 GB HX2320 and HX2321: 1.5 TB HX3320 and HX3321: 3.0 TB (requires L-suffix processor)
Memory protection	Error correction code (ECC), Single Device Data Correction (SDDC; for x4-based memory DIMMs), Adaptive Double Device Data Correction (ADDDC; for x4-based memory DIMMs, requires Intel Xeon Gold or Platinum processors), patrol scrubbing, and demand scrubbing.

Components	Specification
Drive bays	 HX1320 and HX1321: Front drive bays: 4x 3.5-inch SAS/SATA Rear drive bays: None
	 HX2320 and HX2321: Front drive bays: 4x 3.5-inch SAS/SATA Rear drive bays: None
	 HX3320 and HX3321: Front drive bays: 6x 2.5-inch SAS/SATA + 4x 2.5-inch AnyBay Rear drive bays: 2x 2.5-inch SAS/SATA (optional)
	 HX3320 and HX3321 for HANA: Front drive bays: 6x 2.5-inch SAS/SATA + 4x 2.5-inch AnyBay Rear drive bays: 2x 2.5-inch SAS/SATA (optional)
	Internal M.2 module supporting two M.2 drives, for OS boot support
Internal storage	 HX1320 and HX1321: Hybrid: 2 cache drives (SSDs) and 2 capacity drives (HDDs) All Flash: 2 or 4 SSDs
	 HX2320 and HX2321: Hybrid: 2 cache drives (SSDs) and 2 capacity drives (HDDs). All Flash: 2 or 4 SSDs
	 HX3320 and HX3321: Hybrid: 2 cache SSDs (SAS or SATA SSDs) and 4-10 capacity HDDs (SAS or SATA HDDs) in increments of 2 drives 4 cache SSDs and 8 capacity HDDs
	 All Flash: 2-12 capacity SSDs (SAS or SATA SSDs) in increments of 2 drives. 2 cache SSDs (NVMe PCle SSDs) and 4-10 capacity SSDs in increments of 2 drives. 4 cache SSDs and 8 capacity SSDs
	 HX3320 and HX3321 for HANA: No cache drives (NVMe PCIe SSDs) and 8-12 capacity drives (SAS or SATA SSDs) in increments of 2 drives 2 cache drives and 4-10 capacity drives in increments of 2 drives 4 cache drives and 8 capacity drives
	All cache drives in a system must be of the same model and capacity (same feature code). All capacity drives must also be of the same model and capacity.
Storage controller	 Onboard NVMe ports (RAID not supported) 12 Gb SAS/SATA non-RAID: 430-8i HBA 430-16i HBA
Network interfaces	 2x or 4x 10 GbE LOM base network ports, either RJ-45 or SFP+ 10GBASE-T, 10 GbE SFP+, 25 GbE SFP28, or 40 GbE QSFP28 network adapters. 1x RJ-45 10/100/1000 Mb Ethernet port for systems management.

Components	Specification
PCI expansion slots	Up to 3x rear-accessible PCle 3.0 slots, plus 1x internal PCle 3.0 slot for a storage controller, plus a slot dedicated to LOM network adapter adapter. Slot availability is based on riser selection and rear drive bay selection. Slot 1: PCle 3.0 x8; low profile (not available if rear drives configured) Slot 2: PCle 3.0 x16; low profile (not available if rear drives configured) Slot 3: PCle 3.0 x16; low profile (not available with HX1320 or HX1321) Slot 4: PCle 3.0 x8 (internal)
GPU support	No support
Ports	 Front: 1x USB 2.0 port with XClarity Controller access, 1x USB 3.0 port, 1x VGA port. Rear: 2x USB 3.0 ports, 1x VGA port.
Cooling	Five hot-swap system fans with N+1 redundancy.
Power supply	Two redundant hot-swap 550 W, 750 W, or 1100 W (100 - 240 V) High Efficiency Platinum, or 750 W (200 - 240 V) High Efficiency Titanium AC power supplies. HVDC support (China only).
Video	G200 graphics with 16 MB memory with 2D hardware accelerator, integrated into the XClarity Controller. Maximum resolution is 1920x1200 32bpp at 60Hz.
Hot-swap parts	Drives, power supplies, and fans.
Systems management	XClarity Controller (XCC) Enterprise (Pilot 4 chip), proactive platform alerts, light path diagnostics, XClarity Provisioning Manager, XClarity Administrator and XClarity Pro. XClarity Energy Manager (optional).
Security features	Power-on password, administrator's password, secure firmware updates, Trusted Platform Module 2.0 (TPM 2.0). Optional security bezel.
Software	 Appliances: Nutanix Acropolis: Starter, Pro, and Ultimate editions. Nutanix Prism, Nutanix Calm (optional), Nutanix Flow (optional).
	 Certified Nodes: Nutanix Acropolis Starter, Pro and Ultimate editions (licenses purchased separately from Nutanix or a Nutanix reseller).
Hypervisor	Nutanix AHV, VMware ESXi, Microsoft Windows Server Hyper-V
Hardware warranty	 Appliances: Three-, four-, or five-year customer-replaceable unit and onsite limited hardware warranty with ThinkAgile Advantage Support and selectable service levels: 9x5 next business day (NBD) parts delivered, 9x5 NBD onsite response, 24x7 coverage with 2-hour or 4-hour onsite response, or 6-hour or 24-hour committed repair (select areas). Also available are YourDrive YourData, Premier Support, and Enterprise Software Support.
	 Certified Nodes: Three, four, or five-year customer-replaceable unit and onsite limited warranty with selectable service levels: 9x5 coverage with next business day (NBD) parts delivered (base warranty), 9x5 coverage with NBD onsite response (Foundation Service), 24x7 coverage with 4-hour onsite response or 24-hour committed repair (select areas) (Essential Service), or 24x7 coverage with 2-hour onsite response or 6-hour committed repair (select areas) (Advanced Service). Also available are 1-year and 2-year post-warranty extensions, YourDrive YourData, and Enterprise Software Support.
Software maintenance	Three-, four-, or five-year software support and subscription (matches the duration of the selected warranty period).
Dimensions	Height: 43 mm (1.7 in.), width: 434 mm (17.1 in.), depth: 715 mm (28.1 in.).
Weight	Maximum configuration: 18.8 kg (41.4 lb).

Models

Factory-integrated models of the appliances and certified nodes are configured by using the Lenovo Data Center Solution Configurator (DCSC), http://dcsc.lenovo.com

During the configuration process, you are selecting one of the base Configure-to-Order (CTO) models first, and then you are adding components (processors, memory, drives, and network adapters) to the selected model according to the output from the Nutanix Sizer tool, http://services.nutanix.com/

Note: You are required to engage a Lenovo representative in the project that includes the ThinkAgile HX Series appliances. ThinkAgile HX Certified Nodes do not have this requirement.

The following table lists the base CTO models.

Table 3. Base CTO models

Base model	Description
7X83CTO1WW	ThinkAgile HX1320 Appliance
7Y89CTO1WW	ThinkAgile HX1321 Certified Node
7X83CTO5WW	ThinkAgile HX2320 Appliance
7Y89CTO5WW	ThinkAgile HX2321 Certified Node
7X83CTO3WW	ThinkAgile HX3320 Appliance
7Y89CTO3WW	ThinkAgile HX3321 Certified Node
7X83CTO8WW	ThinkAgile HX3320 Appliance for SAP HANA
7Y89CTO8WW	ThinkAgile HX3321 Certified Node for SAP HANA

Comparison with the ThinkSystem SR630

The ThinkAgile HX 1U Appliances & Certified Nodes are based on the ThinkSystem SR630 server, however there are key differences:

- No persistent memory support
- No onboard SATA controller support
- No RAID adapter support
- No VROC RAID support
- No SED drive support
- No Fibre Channel support
- No InfiniBand support

For details about the ThinkSystem SR630, see the SR630 product guide:

https://lenovopress.com/lp1049-thinksystem-sr630-server

To verify what specific hardware components are supported with the HX 1U systems, see the DCSC configurator:

https://dcsc.lenovo.com

Processors

The HX 1U systems support the following processors.

For details about these options, see the SR630 product guide: https://lenovopress.com/lp1049-thinksystem-sr630-server#processors

Support for additional processors: The table below lists the processors supported across all configurations. Additional processors may also be supported. Please contact your Lenovo representative regarding the support of additional options through our Special Bid ordering process.

Configuration rules regarding Hybrid configurations (configurations with HDDs as capacity drives and SSDs as cache drives):

- For the HX1320 and HX1321, hybrid storage configurations are not supported with processors with 26 cores or more
- For the HX2320 and HX2321, hybrid storage configurations are not supported with processors with 16 cores or more

Table 4. Processors

			Maximum supported									
Part number	Feature	Description	HX1320	HX1321	HX2320	HX2321	HX3320	HX3321	HX3320 HANA	HX3321 HANA		
Intel Xeon Sil	ver proces	sors										
4XG7A37936	B4HT	Intel Xeon Silver 4208 8C 85W 2.1GHz Processor	1	1	2	2	2	2	No	No		
4XG7A37933	B4HS	Intel Xeon Silver 4210 10C 85W 2.2GHz Processor	1	1	2	2	2	2	2	2		
4XG7A37988	B7N5	Intel Xeon Silver 4210R 10C 100W 2.4GHz Processor	1	1	2	2	2	2	2	2		
4XG7A37930	B4HR	Intel Xeon Silver 4214 12C 85W 2.2GHz Processor	1	1	2	2	2	2	2	2		
4XG7A37987	B7N6	Intel Xeon Silver 4214R 12C 100W 2.4GHz Processor	1	1	2	2	2	2	2	2		
4XG7A37927	B4HQ	Intel Xeon Silver 4215 8C 85W 2.5GHz Processor	1	1	2	2	2	2	2	2		
4XG7A63298	BAZU	Intel Xeon Silver 4215R 8C 130W 3.2GHz Processor	1	1	2	2	2	2	2	2		
4XG7A37924	B4HP	Intel Xeon Silver 4216 16C 100W 2.1GHz Processor	1	1	2	2	2	2	2	2		
Intel Xeon Go	ld process	ors										
4XG7A37917	B4HN	Intel Xeon Gold 5215 10C 85W 2.5GHz Processor	1	1	2	2	2	2	2	2		
4XG7A37911	B4P9	Intel Xeon Gold 5215L 10C 85W 2.5GHz Processor	1	1	2	2	2	2	2	2		
4XG7A37920	B4HM	Intel Xeon Gold 5217 8C 115W 3.0GHz Processor	1	1	2	2	2	2	2	2		
4XG7A37896	B4HL	Intel Xeon Gold 5218 16C 125W 2.3GHz Processor	1	1	2	2	2	2	2	2		
4XG7A63296	BAZS	Intel Xeon Gold 5218R 20C 125W 2.1GHz Processor	1	1	2	2	2	2	2	2		

				M	laxin	num	sup	oorte	d	
Part number	Feature	Description	HX1320	HX1321	HX2320	HX2321	HX3320	HX3321	HX3320 HANA	HX3321 HANA
4XG7A37893	B4HK	Intel Xeon Gold 5220 18C 125W 2.2GHz Processor	1	1	2	2	2	2	2	2
4XG7A37984	B7N9	Intel Xeon Gold 5220R 24C 150W 2.2GHz Processor	1	1	2	2	2	2	2	2
4XG7A38018	B6CW	Intel Xeon Gold 5220S 18C 125W 2.7GHz Processor	No	No	2	2	2	2	2	2
CTO only	BAZV	Intel Xeon Gold 6208U 16C 150W 2.9GHz Processor	1	1	No	No	No	No	No	No
4XG7A38022	B6CV	Intel Xeon Gold 6222V 20C 115W 1.8GHz Processor	1	1	2	2	2	2	2	2
4XG7A38020	B6CL	Intel Xeon Gold 6226 12C 125W 2.7GHz Processor	1	1	2	2	2	2	2	2
4XG7A63292	BAZW	Intel Xeon Gold 6226R 16C 150W 2.9GHz Processor	1	1	2	2	2	2	2	2
4XG7A37890	B4HJ	Intel Xeon Gold 6230 20C 125W 2.1GHz Processor	1	1	2	2	2	2	2	2
4XG7A15720	B5RY	Intel Xeon Gold 6230N 20C 125W 2.3GHz Processor	1	1	2	2	2	2	2	2
4XG7A63290	BAZX	Intel Xeon Gold 6230R 26C 150W 2.1GHz Processor	1	1	2	2	2	2	2	2
4XG7A38000	B6CK	Intel Xeon Gold 6234 8C 130W 3.3GHz Processor	1	1	2	2	2	2	2	2
4XG7A38024	B6CJ	Intel Xeon Gold 6238 22C 140W 2.1GHz Processor	1	1	2	2	2	2	2	2
4XG7A38002	B6CR	Intel Xeon Gold 6238L 22C 140W 2.1GHz Processor	1	1	2	2	2	2	2	2
4XG7A63288	BAZL	Intel Xeon Gold 6238R 28C 165W 2.2GHz Processor	1	1	2	2	2	2	2	2
4XG7A37884	В4НН	Intel Xeon Gold 6240 18C 150W 2.6GHz Processor	1	1	2	2	2	2	2	2
4XG7A38014	B6CS	Intel Xeon Gold 6240L 18C 150W 2.6GHz Processor	1	1	2	2	2	2	2	2
4XG7A63286	BAZM	Intel Xeon Gold 6240R 24C 165W 2.4GHz Processor	1	1	2	2	2	2	2	2
4XG7A37887	B4HG	Intel Xeon Gold 6242 16C 150W 2.8GHz Processor	1	1	2	2	2	2	2	2
4XG7A63284	BAZN	Intel Xeon Gold 6242R 20C 205W 3.1GHz Processor	No	No	No	No	2	2	2	2
4XG7A15875	B4HF	Intel Xeon Gold 6244 8C 150W 3.6GHz Processor	1	1	2	2	2	2	2	2
4XG7A37965	B6PD	Intel Xeon Gold 6246 12C 165W 3.3GHz Processor	1	1	2	2	2	2	2	2
4XG7A63282	BAZP	Intel Xeon Gold 6246R 16C 205W 3.4GHz Processor	No	No	No	No	2	2	2	2

			Maximum supported									
Part number	Feature	Description	HX1320	HX1321	HX2320	HX2321	HX3320	HX3321	HX3320 HANA	HX3321 HANA		
4XG7A15893	B4HE	Intel Xeon Gold 6248 20C 150W 2.5GHz Processor	1	1	2	2	2	2	2	2		
4XG7A63280	BAZQ	Intel Xeon Gold 6248R 24C 205W 3.0GHz Processor	No	No	No	No	2	2	2	2		
4XG7A15890	В4НС	Intel Xeon Gold 6252 24C 150W 2.1GHz Processor	1	1	2	2	2	2	2	2		
4XG7A15812	B6CT	Intel Xeon Gold 6252N 24C 150W 2.3GHz Processor	1	1	2	2	2	2	2	2		
4XG7A15873	B4HD	Intel Xeon Gold 6254 18C 200W 3.1GHz Processor	No	No	No	No	2	2	No	No		
4XG7A63278	BAZR	Intel Xeon Gold 6258R 28C 205W 2.7GHz Processor	No	No	No	No	2	2	2	2		
4XG7A38009	B6CU	Intel Xeon Gold 6262V 24C 135W 1.9GHz Processor	1	1	2	2	2	2	2	2		
Intel Xeon Pla	atinum prod	cessors										
4XG7A37899	B5RZ	Intel Xeon Platinum 8253 16C 125W 2.2GHz Processor	1	1	2	2	2	2	2	2		
4XG7A15888	В4НВ	Intel Xeon Platinum 8260 24C 165W 2.4GHz Processor	1	1	2	2	2	2	2	2		
4XG7A15886	B4P7	Intel Xeon Platinum 8260L 24C 165W 2.4GHz Processor	1	1	2	2	2	2	2	2		
4XG7A15871	В4НА	Intel Xeon Platinum 8268 24C 205W 2.9GHz Processor	1	1	2	2	2	2	2	2		
4XG7A15869	B4H9	Intel Xeon Platinum 8270 26C 205W 2.7GHz Processor	1	1	2	2	2	2	2	2		
4XG7A15882	B4H8	Intel Xeon Platinum 8276 28C 165W 2.2GHz Processor	1	1	2	2	2	2	2	2		
4XG7A15878	B4P6	Intel Xeon Platinum 8276L 28C 165W 2.2GHz Processor	1	1	2	2	2	2	2	2		
4XG7A15867	B4H7	Intel Xeon Platinum 8280 28C 205W 2.7GHz Processor	1	1	2	2	2	2	2	2		
4XG7A15863	B4P5	Intel Xeon Platinum 8280L 28C 205W 2.7GHz Processor	1	1	2	2	2	2	2	2		

Memory

The HX 1U systems support up to 12 DIMMs per processor. The HX1320 and HX1321 support 1 processor and 12 DIMMs. The HX2320, HX2321, HX3320, and HX3321 all support 2 processors and 24 DIMMs. Each processor has six memory channels (two integrated memory controllers with three memory channels per memory controller), and there are two DIMMs per channel.

Memory maximums are as follows:

- HX1320 and HX1321: 384 GB
- HX2320 and HX2321: 1.5 TB
- HX3320 and HX3321: 3.0 TB
- HX3320 and HX3321 for HANA: 3.0 TB

Only specific memory capacities are supported and only with certain DIMM combinations. In most configurations, all DIMMs must be of the same type, speed, rank, and capacity (the same part number or feature code). The only exception is with 576 GB of memory capacity, in which a combination of 16 GB and 32 GB DIMMs is used, and all DIMMs in the appliance must be of the same type and speed.

For more information about memory support, see the SR630 product guide: https://lenovopress.com/lp1049-thinksystem-sr630-server#memory-options

The following tables list the memory options that are available for selection for each HX system. It is possible to expand memory capacity after the initial deployment by adding more memory DIMMs to match one of the supported memory configurations.

- Memory for HX1320 and HX1321
- Memory for HX2320 and HX2321
- Memory for HX3320 and HX3321
- Memory for HX3320 and HX3321 for SAP HANA

Memory for HX1320 and HX1321

The following table lists the memory options that are available for the HX1320 and HX1321.

Table 5. Memory configuration selection options for HX1320 and HX1321

			Qı	uant	ity			
Part number	Feature code	Description	64 GB	85 96	128 GB*	192 GB	256 GB*	384 GB
ThinkSystem 2	2933 MHz	Performance+ RDIMMs						
4X77A12184	B5N6	16GB TruDDR4 Performance+ 2933MHz (2Rx8 1.2V) RDIMM	4	6	8	12	-	-
4X77A12185	B5N7	32GB TruDDR4 Performance+ 2933MHz (2Rx4 1.2V) RDIMM	-	-	-	-	8	12
ThinkSystem 2	2933 MHz	RDIMMs						
4ZC7A08707	B4LY	16GB TruDDR4 2933 MHz (1Rx4 1.2V) RDIMM	4	6	-	-	-	-
4ZC7A08706	B4H1	8GB TruDDR4 2933MHz (1Rx8 1.2V) RDIMM	-	12	-	-	-	-
4ZC7A08708	B4H2	16GB TruDDR4 2933MHz (2Rx8 1.2V) RDIMM	-	-	8	12	-	-
4ZC7A08709	B4H3	32GB TruDDR4 2933MHz (2Rx4 1.2V) RDIMM	-	-	-	-	8	12
ThinkSystem 2	2666 MHz	RDIMMs						
7X77A01303	AUNC	16GB TruDDR4 2666 MHz (2Rx8 1.2V) RDIMM	4	6	8	12	1	-
7X77A01304	AUND	32GB TruDDR4 2666 MHz (2Rx4 1.2V) RDIMM	-	-	-	-	8	12

^{*} System performance might be impacted due to unbalanced memory configuration.

Memory for HX2320 and HX2321

The following table lists the memory options that are available for the HX2320 and HX2321.

Table 6. Memory configuration selection options for HX2320 and HX2321

			Qu	anti	ity							
Part number	Feature code	Description	96 GB	128 GB*	192 GB	256 GB*	384 GB	512 GB*	576 GB	768 GB	1 TB*	1.5 TB
ThinkSystem 2	2933 MHz	Performance+ RDIMMs										
4X77A12184	B5N6	16GB TruDDR4 Performance+ 2933MHz (2Rx8 1.2V) RDIMM	-	8	12	1	-	-	-	-	-	-
4X77A12185	B5N7	32GB TruDDR4 Performance+ 2933MHz (2Rx4 1.2V) RDIMM	-	-	-	8	12	16	-	24	-	-
4X77A12186	B5N8	64GB TruDDR4 Performance+ 2933MHz (2Rx4 1.2V) RDIMM	-	-	-	1	-	8	-	12	16	24
ThinkSystem 2	2933 MHz	Performance+ 3DS RDIMMs										
4X77A12187	B5N9	128GB TruDDR4 Perf.+ 2933MHz (4Rx4 1.2V) 3DS RDIMM	-	-	-	-	-	-	-	-	-	12
ThinkSystem 2	2933 MHz	RDIMMs										
4ZC7A08706	B4H1	8GB TruDDR4 2933MHz (1Rx8 1.2V) RDIMM	12	•	ı	•	•	-	1	-	•	-
4ZC7A08708	B4H2	16GB TruDDR4 2933MHz (2Rx8 1.2V) RDIMM	-	8	12	1	1	-	12	-	ı	-
4ZC7A08709	B4H3	32GB TruDDR4 2933MHz (2Rx4 1.2V) RDIMM	-	•	-	8	12	16	12	24	1	-
4ZC7A08710	B4H4	64GB TruDDR4 2933MHz (2Rx4 1.2V) RDIMM	1	ı	-	ı	ı	8	1	12	16	24
ThinkSystem 2	2933 MHz	3DS RDIMMs										
4ZC7A15113	B587	128GB TruDDR4 2933MHz (4Rx4 1.2V) 3DS RDIMM	-	-	-	·	-	-	-	-	-	12
ThinkSystem 2	2666 MHz	RDIMMs										
7X77A01303	AUNC	16GB TruDDR4 2666 MHz (2Rx8 1.2V) RDIMM	-	8	12	ı	-	-	12	-	-	-
7X77A01304	AUND	32GB TruDDR4 2666 MHz (2Rx4 1.2V) RDIMM	-	-	-	8	12	16	12	24	-	-

^{*} System performance might be impacted due to unbalanced memory configuration.

Memory for HX3320 and HX3321

The following table lists the memory options that are available for the HX3320 and HX3321.

3TB memory configurations: Configurations of 3TB of total memory require that "L" processors be configured. Processors with an L suffix are required when more than 1TB of memory per processor is installed.

Table 7. Memory configuration selection options for HX3320 and HX3321

			Quantity									
Part number	Feature code	Description	128 GB*	192 GB	256 GB*	384 GB	512 GB*	576 GB	768 GB	1 TB*	1.5 TB	3 TB
ThinkSystem 2	2933 MHz	Performance+ RDIMMs										
4X77A12184	B5N6	16GB TruDDR4 Performance+ 2933MHz (2Rx8 1.2V) RDIMM	8	12	-	-	1	1	1	1	-	-
4X77A12185	B5N7	32GB TruDDR4 Performance+ 2933MHz (2Rx4 1.2V) RDIMM	-	-	8	12	16	1	24	1	-	-
4X77A12186	B5N8	64GB TruDDR4 Performance+ 2933MHz (2Rx4 1.2V) RDIMM	-	-	-	-	8	1	12	16	24	-
ThinkSystem 2	2933 MHz	Performance+ 3DS RDIMMs										
4X77A12187	B5N9	128GB TruDDR4 Perf.+ 2933MHz (4Rx4 1.2V) 3DS RDIMM	-	-	1	-	-	1	1	-	12	24
ThinkSystem 2	2933 MHz	RDIMMs										
4ZC7A08708	B4H2	16GB TruDDR4 2933MHz (2Rx8 1.2V) RDIMM	8	12	1	ı	-	12	-	1	•	-
4ZC7A08709	B4H3	32GB TruDDR4 2933MHz (2Rx4 1.2V) RDIMM	-	-	8	12	16	12	24	ı	-	-
4ZC7A08710	B4H4	64GB TruDDR4 2933MHz (2Rx4 1.2V) RDIMM	-	1	ı	-	8	-	12	16	24	-
ThinkSystem 2	2933 MHz	3DS RDIMMs										
4ZC7A15113	B587	128GB TruDDR4 2933MHz (4Rx4 1.2V) 3DS RDIMM	-	-	ı	-	-	-	-	-	12	24
ThinkSystem 2	2666 MHz	RDIMMs										
7X77A01303	AUNC	16GB TruDDR4 2666 MHz (2Rx8 1.2V) RDIMM	8	12	-	-	-	12	-	-	-	-
7X77A01304	AUND	32GB TruDDR4 2666 MHz (2Rx4 1.2V) RDIMM	-	-	8	12	16	12	24	-	-	-

^{*} System performance might be impacted due to unbalanced memory configuration.

Memory for HX3320 and HX3321 for SAP HANA

The following table lists the memory options that are available for the HX3320 and HX3321 for SAP HANA.

3TB memory configurations: Configurations of 3TB of total memory require that "L" processors be configured. Processors with an L suffix are required when more than 1TB of memory per processor is installed.

Table 8. Memory configuration selection options for HX3320 and HX3321 for SAP HANA

			Quantity								
Part number	Feature code	Description	192 GB	384 GB	85 973	B 5 89 <i>L</i>	1.125 TB	1.5 TB	3 TB		
ThinkSystem 2933 MHz Performance+ RDIMMs											
None*	B5N6	16GB TruDDR4 Performance+ 2933MHz (2Rx8 1.2V) RDIMM	12	24	1			-	-		
4X77A12185	B5N7	32GB TruDDR4 Performance+ 2933MHz (2Rx4 1.2V) RDIMM	-	12	-	24	-	-	-		
4X77A12186	B5N8	64GB TruDDR4 Performance+ 2933MHz (2Rx4 1.2V) RDIMM	-	-	-	12	-	24	-		
ThinkSystem 2933 MHz Performance+ 3DS RDIMMs											
4X77A12187	B5N9	128GB TruDDR4 Perf.+ 2933MHz (4Rx4 1.2V) 3DS RDIMM	-	-	-	-	-	12	24		
ThinkSystem 2	2933 MHz	RDIMMs									
4ZC7A08708	B4H2	16GB TruDDR4 2933MHz (2Rx8 1.2V) RDIMM	12	24	12	-	-	-	-		
4ZC7A08709	B4H3	32GB TruDDR4 2933MHz (2Rx4 1.2V) RDIMM	-	12	12	24	12	-	-		
4ZC7A08710	B4H4	64GB TruDDR4 2933MHz (2Rx4 1.2V) RDIMM	-	-	-	12	12	24	-		
ThinkSystem 2	2933 MHz	3DS RDIMMs									
4ZC7A15113	B587	128GB TruDDR4 2933MHz (4Rx4 1.2V) 3DS RDIMM	-	-	-	-	-	12	24		
ThinkSystem 2	2666 MHz	RDIMMs									
7X77A01303	AUNC	16GB TruDDR4 2666 MHz (2Rx8 1.2V) RDIMM	12	24	12	-	-	-	-		
7X77A01304	AUND	32GB TruDDR4 2666 MHz (2Rx4 1.2V) RDIMM	ı	12	12	24	-	-	-		

Internal storage

Internal storage configurations of the HX 1U systems are as follows. All drives are hot-swap and are accessible from the front or rear of the system:

- HX1320 and HX1321:
 - Front drive bays: 4x 3.5-inch SAS/SATA
 - · Rear drive bays: No support
- HX2320 and HX2321
 - Front drive bays: 4x 3.5-inch SAS/SATA
 - Rear drive bays: No support
- HX3320 and HX3321
 - Front drive bays: 6x 2.5-inch SAS/SATA and 4x 2.5-inch AnyBay
 - Rear drive bays: 2x 2.5-inch SAS/SATA
- HX3320 for HANA and HX3321 for HANA
 - Front drive bays: 6x 2.5-inch SAS/SATA and 4x 2.5-inch AnyBay
 - Rear drive bays: 2x 2.5-inch SAS/SATA

The server also supports M.2 drives for OS boot, installed in an M.2 adapter internal to the server. Two M.2 SATA SSDs are required for selection, and they must be of the same model and capacity.

Topics in this section:

- Configuration rules
- Backplanes
- Boot drive enablement

Configuration rules

Configuration rules for HX1320 and HX1321:

- For Hybrid configurations, the HX1320 supports 2 cache drives (SSDs) and 2 capacity drives (HDDs).
- For All Flash configurations, the HX1320 supports 2 or 4 SSDs
- All SSDs must be of the same model and capacity. All HDDs must be of the same type and capacity.

Configuration rules for HX2320 and HX2321:

- For Hybrid configurations, the systems support 2 cache drives (SSDs) and 2 capacity drives (HDDs).
- For All Flash configurations, the systems support 2 or 4 SSDs.
- All SSDs must be of the same model and capacity. All HDDs must be of the same model and capacity.

Configuration rules for HX3320 and HX3321:

- For Hybrid configurations, the systems support 4-10 capacity drives (HDDs) depending on the quantity of the cache drives (SSDs):
 - 2 cache drives: 4-10 capacity drives in increments of 2 drives.
 - 4 cache drives: 8 capacity drives.
- For Hybrid configurations, SATA and SAS SSDs are supported for cache, however NVMe drives are not supported for cache.
- For All Flash configurations, the systems support 2-12 capacity drives (SAS or SATA SSDs) depending on the quantity of the cache drives (NVMe SSDs):
 - No cache drives: 2-12 capacity drives in increments of 2 drives.
 - 2 cache drives: 4-10 capacity drives in increments of 2 drives.
 - 4 cache drives: 8 capacity drives.
- All cache drives must be of the same model and capacity. All capacity drives must be of the same model and capacity.
- The use of 12 drives is not supported with the following processors:
 - Processors with TDP > 125W
 - Intel Xeon 4210 processor
 - Intel Xeon 4210R processor

Configuration rules for HX3320 for HANA and HX3321 for HANA:

- Hybrid configurations are not supported
- Internal storage is defined as follows:
 - · Cache tier: NVMe SSD
 - Capacity tier: SAS or SATA SSD
- The systems support 4-12 capacity drives (SAS or SATA SSDs) depending on the quantity of the cache drives (NVMe PCIe SSDs):
 - No cache drives: 8-12 capacity drives in increments of 2 drives.
 - 2 cache drives: 4-10 capacity drives in increments of 2 drives.
 - 4 cache drives: 8 capacity drives.
- All cache drives must be of the same model and capacity. All capacity drives must be of the same model and capacity.
- The use of 12 drives is not supported with the following processors:
 - Processors with TDP > 125W

- Intel Xeon 4210 processor
- Intel Xeon 4210R processor

Backplanes

The choice of backplanes supported varies by system, as listed in the following table.

For details about these options, including configuration rules, see the SR630 product guide: https://lenovopress.com/lp1049-thinksystem-sr630-server#internal-storage

Table 9. Drive backplanes

			Maximum supported						
Feature	Description	HX1320	HX1321	HX2320	HX2321	HX3320	HX3321	HX3320 HANA	HX3321 HANA
Front 3.5-i	nch drive backplanes								
AUW8	ThinkSystem 3.5" SATA/SAS 4-Bay Backplane	1	1	1	1	No	No	No	No
Front 2.5-i	nch drive backplanes								
AUW9	ThinkSystem 1U 10x2.5" (6x SAS/SATA 4x AnyBay) Backplane	No	No	No	No	1	1	1	1
Rear 2.5-ii	nch drive backplane	-	-						
AUWJ	ThinkSystem SR630 Rear HDD/SSD Kit	No	No	No	No	1	1	1	1

Boot drive enablement

For OS boot functions, the systems also support two M.2 drives installed on an adapter internal to the server. The following table lists the supported controllers/enablement kits for M.2 boot drives.

For details about these options, including configuration rules, see the SR630 product guide: https://lenovopress.com/lp1049-thinksystem-sr630-server#internal-storage

Table 10. Boot drive enablement

			Maximum supported							
Part number	Feature	Description	HX1320	HX1321	HX2320	HX2321	HX3320	HX3321	HX3320 HANA	HX3321 HANA
7Y37A01092	AUMU	ThinkSystem M.2 Enablement Kit	1	1	1	1	1	1	1	1
7Y37A01093	AUMV	ThinkSystem M.2 with Mirroring Enablement Kit	1	1	1	1	1	1	1	1

Controllers for internal storage

The HX 1U systems support the following internal storage controllers.

For details about these options, see the SR630 product guide:

https://lenovopress.com/lp1049-thinksystem-sr630-server#controllers-for-internal-storage

Table 11. Controllers for internal storage

			Maximum supported							
Part number	Feature	Description	HX1320	HX1321	HX2320	HX2321	HX3320	HX3321	HX3320 HANA	HX3321 HANA
7Y37A01088	AUNL	ThinkSystem 430-8i SAS/SATA 12Gb HBA	1	1	1	1	No	No	No	No
4Y37A78601	BM51	ThinkSystem 440-8i SAS/SATA PCIe Gen4 12Gb HBA	1	1	1	1	No	No	No	No
7Y37A01089	AUNM	ThinkSystem 430-16i SAS/SATA 12Gb HBA	No	No	No	No	1	1	1	1
4Y37A78602	BM50	ThinkSystem 440-16i SAS/SATA PCIe Gen4 12Gb HBA	No	No	No	No	1	1	1	1

Internal drive options

The following table lists the supported drive options for the HX 1U systems.

Table 12. Internal drive options

			Maximum supported								
Part number	Feature	Description	HX1320	HX1321	HX2320	HX2321	HX3320	HX3321	HX3320 HANA	HX3321 HANA	
2.5-inch hot-s	swap 12 Gb	SAS HDDs									
7XB7A00069	B0YS	ThinkSystem 2.5" 2.4TB 10K SAS 12Gb Hot Swap 512e HDD	No	No	No	No	10	10	No	No	
2.5-inch hot-s	2.5-inch hot-swap 6 Gb SATA HDDs										
7XB7A00036	AUUE	ThinkSystem 2.5" 1TB 7.2K SATA 6Gb Hot Swap 512n HDD	No	No	No	No	10	10	No	No	
7XB7A00037	AUUJ	ThinkSystem 2.5" 2TB 7.2K SATA 6Gb Hot Swap 512e HDD	No	No	No	No	10	10	No	No	
2.5-inch hot-s	wap 24 Gb	SAS SSDs									
4XB7A80320	BNWF	ThinkSystem 2.5" PM1653 3.84TB Read Intensive SAS 24Gb HS SSD	No	No	No	No	12	12	12	12	
4XB7A80321	BP3E	ThinkSystem 2.5" PM1653 7.68TB Read Intensive SAS 24Gb HS SSD	No	No	No	No	12	12	12	12	
4XB7A80342	BNW6	ThinkSystem 2.5" PM1655 3.2TB Mixed Use SAS 24Gb HS SSD	No	No	No	No	12	12	12	12	
2.5-inch hot-s	2.5-inch hot-swap 12 Gb SAS SSDs										

			Maximum supported									
Part number	Feature	Description	HX1320	HX1321	HX2320	HX2321	HX3320	HX3321	HX3320 HANA	HX3321 HANA		
· · · · · · · · · · · · · · · · · · ·	Γ		1									
4XB7A17062	B8HU	ThinkSystem 2.5" PM1645a 800GB Mainstream SAS 12Gb Hot Swap SSD	No	No	No	No	12	12	12	12		
4XB7A17056	BC4R	ThinkSystem 2.5" PM1643a 15.36TB Entry SAS 12Gb Hot Swap SSD	No	No	No	No	12	12	No	No		
2.5-inch hot-swap 6 Gb SATA SSDs												
4XB7A17126	BA4T	ThinkSystem 2.5" S4620 960GB Mixed Use SATA 6Gb HS SSD	No	No	No	No	12	12	12	12		
4XB7A17127	BA4U	ThinkSystem 2.5" S4620 1.92TB Mixed Use SATA 6Gb HS SSD	No	No	No	No	12	12	12	12		
4XB7A17128	BK7L	ThinkSystem 2.5" S4620 3.84TB Mixed Use SATA 6Gb HS SSD	No	No	No	No	12	12	12	12		
4XB7A72440	BM89	ThinkSystem 2.5" PM893 1.92TB Read Intensive SATA 6Gb HS SSD	No	No	No	No	12	12	12	12		
4XB7A72441	BM88	ThinkSystem 2.5" PM893 3.84TB Read Intensive SATA 6Gb HS SSD	No	No	No	No	12	12	12	12		
4XB7A17103	BA7J	ThinkSystem 2.5" S4520 1.92TB Read Intensive SATA 6Gb HS SSD	No	No	No	No	12	12	12	12		
4XB7A17104	BK77	ThinkSystem 2.5" S4520 3.84TB Read Intensive SATA 6Gb HS SSD	No	No	No	No	12	12	12	12		
2.5-inch hot-s	swap PCle	4.0 NVMe SSDs										
4XB7A17154	BCFS	ThinkSystem 2.5" U.2 P5600 6.4TB Mixed Use NVMe PCIe 4.0 x4 HS SSD	No	No	No	No	4	4	4	4		
4XB7A13967	BNEJ	ThinkSystem 2.5" U.3 7450 MAX 1.6TB Mixed Use NVMe PCIe 4.0 x4 HS SSD	No	No	No	No	4	4	4	4		
4XB7A13970	BNEY	ThinkSystem 2.5" U.3 7450 MAX 3.2TB Mixed Use NVMe PCIe 4.0 x4 HS SSD	No	No	No	No	4	4	4	4		
4XB7A13971	BNEL	ThinkSystem 2.5" U.3 7450 MAX 6.4TB Mixed Use NVMe PCIe 4.0 x4 HS SSD	No	No	No	No	4	4	4	4		
4XB7A79647	BNF2	ThinkSystem 2.5" U.3 7450 PRO 1.92TB Read Intensive NVMe PCIe 4.0 x4 HS SSD	No	No	No	No	4	4	4	4		
4XB7A79648	BNF5	ThinkSystem 2.5" U.3 7450 PRO 3.84TB Read Intensive NVMe PCIe 4.0 x4 HS SSD	No	No	No	No	4	4	4	4		
4XB7A79649	BNF4	ThinkSystem 2.5" U.3 7450 PRO 7.68TB Read Intensive NVMe PCIe 4.0 x4 HS SSD	No	No	No	No	4	4	4	4		
4XB7A83097	BQAV	ThinkSystem 2.5" U.3 7450 PRO 15.36TB Read Intensive NVMe PCIe 4.0 x4 HS SSD	No	No	No	No	4	4	4	4		
4XB7A17145	BCFT	ThinkSystem 2.5" U.2 P5500 1.92TB Read Intensive NVMe PCIe 4.0 x4 HS SSD	No	No	No	No	4	4	4	4		
4XB7A17146	BCFW	ThinkSystem 2.5" U.2 P5500 3.84TB Read Intensive NVMe PCIe 4.0 x4 HS SSD	No	No	No	No	4	4	4	4		

				M	laxin	num	supp	orte	d	
Part number	Feature	Description	HX1320	HX1321	HX2320	HX2321	HX3320	HX3321	HX3320 HANA	HX3321 HANA
4XB7A17147	BCFU	ThinkSystem 2.5" U.2 P5500 7.68TB Read Intensive NVMe PCIe 4.0 x4 HS SSD	No	No	No	No	4	4	4	4
3.5-inch hot-s	swap 12 Gb									
7XB7A00043	AUU6	ThinkSystem 3.5" 4TB 7.2K SAS 12Gb Hot Swap 512n HDD	2	2	2	2	No	No	No	No
7XB7A00044	AUU7	ThinkSystem 3.5" 6TB 7.2K SAS 12Gb Hot Swap 512e HDD	2	2	2	2	No	No	No	No
7XB7A00045	B0YR	ThinkSystem 3.5" 8TB 7.2K SAS 12Gb Hot Swap 512e HDD	2	2	2	2	No	No	No	No
7XB7A00046	AUUG	ThinkSystem 3.5" 10TB 7.2K SAS 12Gb Hot Swap 512e HDD	2	2	2	2	No	No	No	No
7XB7A00067	B117	ThinkSystem 3.5" 12TB 7.2K SAS 12Gb Hot Swap 512e HDD	2	2	2	2	No	No	No	No
4XB7A80353	BPKU	ThinkSystem 3.5" 20TB 7.2K SAS 12Gb Hot Swap 512e HDD	2	2	2	2	No	No	No	No
3.5-inch hot-swap 6 Gb SATA HDDs										
7XB7A00051	AUU8	ThinkSystem 3.5" 4TB 7.2K SATA 6Gb Hot Swap 512n HDD	2	2	2	2	No	No	No	No
7XB7A00052	AUUA	ThinkSystem 3.5" 6TB 7.2K SATA 6Gb Hot Swap 512e HDD	2	2	2	2	No	No	No	No
7XB7A00053	AUU9	ThinkSystem 3.5" 8TB 7.2K SATA 6Gb Hot Swap 512e HDD	2	2	2	2	No	No	No	No
7XB7A00054	AUUB	ThinkSystem 3.5" 10TB 7.2K SATA 6Gb Hot Swap 512e HDD	2	2	2	2	No	No	No	No
7XB7A00068	B118	ThinkSystem 3.5" 12TB 7.2K SATA 6Gb Hot Swap 512e HDD	2	2	2	2	No	No	No	No
4XB7A13914	B7F0	ThinkSystem 3.5" 16TB 7.2K SATA 6Gb Hot Swap 512e HDD	2	2	2	2	No	No	No	No
3.5-inch hot-s	wap 24 Gb	SAS SSDs								
4XB7A80326	BNWH	ThinkSystem 3.5" PM1653 3.84TB Read Intensive SAS 24Gb HS SSD	4	4	4	4	No	No	No	No
4XB7A80327	BP3F	ThinkSystem 3.5" PM1653 7.68TB Read Intensive SAS 24Gb HS SSD	4	4	4	4	No	No	No	No
4XB7A80346	BNWB	ThinkSystem 3.5" PM1655 3.2TB Mixed Use SAS 24Gb HS SSD	4	4	4	4	No	No	No	No
3.5-inch hot-s	swap 12 Gb	SAS SSDs								
4XB7A17066	В8НТ	ThinkSystem 3.5" PM1645a 800GB Mainstream SAS 12Gb Hot Swap SSD	4	4	4	4	No	No	No	No
3.5-inch hot-s	swap 6 Gb	SATA SSDs								
4XB7A17138	BA4X	ThinkSystem 3.5" S4620 960GB Mixed Use SATA 6Gb HS SSD	4	4	4	4	No	No	No	No

			Maximum supported							
Part number	Feature	Description	HX1320	HX1321	HX2320	HX2321	HX3320	HX3321	HX3320 HANA	HX3321 HANA
4XB7A17139	BA4Y	ThinkSystem 3.5" S4620 1.92TB Mixed Use SATA 6Gb HS SSD	4	4	4	4	No	No	No	No
4XB7A17140	BK7P	ThinkSystem 3.5" S4620 3.84TB Mixed Use SATA 6Gb HS SSD	4	4	4	4	No	No	No	No
4XB7A17121	BA7N	ThinkSystem 3.5" S4520 1.92TB Read Intensive SATA 6Gb HS SSD	4	4	4	4	No	No	No	No
4XB7A17122	BK7F	ThinkSystem 3.5" S4520 3.84TB Read Intensive SATA 6Gb HS SSD	4	4	4	4	No	No	No	No
M.2 SATA dri	ves									
4XB7A82286	BQ1Z	ThinkSystem M.2 5400 PRO 240GB Read Intensive SATA 6Gb NHS SSD	2	2	2	2	2	2	2	2
4XB7A82287	BQ1Y	ThinkSystem M.2 5400 PRO 480GB Read Intensive SATA 6Gb NHS SSD	2	2	2	2	2	2	2	2
7N47A00130	AUUV	ThinkSystem M.2 128GB SATA 6Gbps Non-Hot Swap SSD	2	2	2	2	2	2	2	2

Network adapters

The HX 1U systems support the following networking options.

For details about the implementation of these networking options, see the SR630 product guide:

https://lenovopress.com/lp1049-thinksystem-sr630-server#i-o-expansion https://lenovopress.com/lp1049-thinksystem-sr630-server#network-adapters

Table 13. LOM network adapters

			Maximum supported							
Part number	Feature	Description	HX1320	HX1321	HX2320	HX2321	HX3320	HX3321	HX3320 HANA	HX3321 HANA
LOM cards -	10 Gb Ethe	rnet						•		
7ZT7A00548	AUKL	ThinkSystem 10Gb 2-port Base-T LOM	1	1	1	1	1	1	1	1
7ZT7A00546	AUKJ	ThinkSystem 10Gb 2-port SFP+ LOM	1	1	1	1	1	1	1	1
7ZT7A00549	AUKM	ThinkSystem 10Gb 4-port Base-T LOM	1	1	1	1	1	1	1	1
7ZT7A00547	AUKK	ThinkSystem 10Gb 4-port SFP+ LOM	1	1	1	1	1	1	1	1

Table 14. PCIe network adapters

			Maximum supported							
Part number	Feature	Description	HX1320	HX1321	HX2320	HX2321	HX3320	HX3321	HX3320 HANA	HX3321 HANA
10 Gb Ethern	et		•				•			
00MM860	ATPX	Intel X550-T2 Dual Port 10GBase-T Adapter	2	2	3	3	3	3	3	3
7ZT7A00537	AUKX	ThinkSystem Intel X710-DA2 PCIe 10Gb 2-Port SFP+ Ethernet Adapter	2	2	3	3	3	3	3	3
25 Gb Ethern	et									
4XC7A08316	BD49	ThinkSystem Broadcom 57454 10/25GbE SFP28 4-port PCIe Ethernet Adapter V2	1	1	1	1	1	1	1	1
01GR250	AUAJ	Mellanox ConnectX-4 Lx 10/25GbE SFP28 2-port PCIe Ethernet Adapter	2	2	3	3	3	3	3	3
4XC7A08249	B653	ThinkSystem Mellanox ConnectX-4 Lx 10/25GbE SFP28 2-port PCIe Ethernet Adapter	4	4	4	4	4	4	4	4
40 Gb Ethernet										
4XC7A08229	B31C	ThinkSystem Mellanox ConnectX-5 Ex 25/40GbE 2-port Low-Latency Adapter	1	1	2	2	2	2	2	2

Note: ThinkSystem Mellanox ConnectX-4 is the only adapter enabled for RDMA, minimum required quantity is two identical adapters.

Software

The HX 1U systems support the hypervisors listed in the following table. Hypervisors are installed on the 2x M.2 SSDs configured in a RAID-1 drive group.

Table 15. Hypervisors

Feature code	Description	Quantity
B15S	Nutanix SW Stack on Nutanix AHV	1
BG4Z	Nutanix SW Stack on VMware ESXi 6.7	1
BFT6	Nutanix SW Stack on VMware ESXi 7.0	1

Configuration notes:

- In ESXi-based environments, HX Series Appliances require VMware vCenter Server.
- The HX systems support the Nutanix Software Starter, Pro and Ultimate editions.
- The HX systems can be deployed as a cluster of 1, 2 or 3+ nodes. Cluster size varies by HX model selection. (AOS 5.17.1.3 or later).
- The HX systems support firmware updates from Nutanix Prism with the ThinkAgile HX Lifecycle Manager (UEFI, XCC, drives, network adapters, and SAS HBAs)

Nutanix licenses on certified nodes: The certified node ships with the Nutanix software preloaded, however Nutanix software licenses and software support are not included. Customers can use the existing Nutanix term-based software licenses and active support contracts, or they can purchase term-based software licenses and support contracts from Nutanix.

For the information on appliance firmware levels, hypervisor versions, and software versions that have been tested for interoperability, refer to the Lenovo ThinkAgile HX Series Best Recipes: http://datacentersupport.lenovo.com/us/en/solutions/ht505413

The ThinkAgile Appliances support the following software components:

- Nutanix Acropolis
- Nutanix Prism
- Nutanix Calm
- Nutanix Flow
- Nutanix Portfolio 2.0 (PnP) Licensing Model

Nutanix Acropolis

The integrated system can be configured with one of the Nutanix software editions that are listed in the following table. The Nutanix software is factory-preloaded and the appropriate license for the selected software edition can be downloaded from the Nutanix website to match the serial number of the integrated system.

Table 16. Nutanix software options (HX Integrated System only)

Feature code	Description	Quantity (per node)
B0VU	Nutanix Starter Edition	1
B0VV	Nutanix Pro Edition	1
B0VW	Nutanix Ultimate Edition	1

The editions have the following characteristics:

- The Starter edition offers the core set of Nutanix software functionality. This edition is ideal for small-scale deployments with a limited set of workloads.
- The Pro edition offers rich data services, along with resilience and management features. This edition is ideal for enterprises running multiple applications on a Nutanix cluster or with large-scale single workload deployments.
- The Ultimate edition offers the full suite of Nutanix software capabilities to tackle complex infrastructure challenges. This edition is ideal for multi-site deployments.

The following table compares key features of the Nutanix software editions. For more information, see the following web page:

https://www.nutanix.com/products/software-options

Table 17. Nutanix software editions feature comparison

Feature	Starter Edition	Pro Edition	Ultimate Edition	
Enterprise Storage	Enterprise Storage			
Cluster Size	12	No enforced limits on- prem. 16 nodes validated in AWS	No enforced limits on- prem. 16 nodes validated in AWS	
Heterogeneous Clusters	Included	Included	Included	

Feature	Starter Edition	Pro Edition	Ultimate Edition
VM-centric Snapshots & Clones	Included	Included	Included
Data Tiering	Included	Included	Included
Online Cluster Grow/Shrink	Included	Included	Included
Data Path Redundancy	Included	Included	Included
Tunable Redundancy Factor	2	2 or 3	2 or 3
Availability Domains	Node	Node, Block, Rack	Node, Block, Rack
Basic Compression (LZ4) - Inline and post process	Included	Included	Included
Deep Compression (LZ4HC) - Greater efficiency for cold data	No	Included	Included
Cache Deduplication	Included	Included	Included
Capacity Tier Deduplication	No	Included	Included
Erasure Coding (EC-X)	No	Included	Included
VM Centric Storage QoS	No	Included	Included
VM Flash Mode	No	No	Included
Consolidated Storage Service	s		
Volume Groups - for in-cluster VMs	Included	Included	Included
Volume Groups - external access	No	Included	Included
Nutanix Files	1 TiB Free Capacity	1 TiB Free Capacity	1 TiB Free Capacity
Nutanix Objects	2 TiB Free Capacity	2 TiB Free Capacity	2 TiB Free Capacity
Data Protection and Disaster	Recovery		
Async Replication (RPO = 1 hr or greater)	Included	Included	Included
Application Consistent Snapshots	Included	Included	Included
Self Service Restore	No	Included	Included
Multiple Site DR (many to one, one to many, many to many)	No	Adv Replication add-on license	Included
Metro Availability	No	Adv Replication add-on license	Included
Sync Replication (RPO = 0)	No	Adv Replication add-on license	Included
NearSync Replication (RPO = 1-15 min)	No	Adv Replication add-on license	Included
Advanced Orchestration with Runbook Automation	No	Adv Replication add-on license	Included
Security			
Client Authentication	Included	Included	Included
Cluster Lockdown	No	Included	Included
Data-at-Rest Encryption (Software-based & SED)	No	Add-on license available	Included
Native KMS	No	Add-on license available	Included

Feature	Starter Edition	Pro Edition	Ultimate Edition		
Management & Analytics	Management & Analytics				
Prism Starter	Included	Included	Included		
Insights	Included	Included	Included		
LCM	Included	Included	Included		
Foundation	Included	Included	Included		
Foundation Central	Included	Included	Included		
Supported Hypervisors					
Nutanix AHV	Included	Included	Included		
VMware ESXi	Included	Included	Included		
Included Hypervisor and Container Runtime					
Nutanix AHV (All Hypervisor Features Included)	Included	Included	Included		
Nutanix Karbon	Included	Included	Included		

Configuration notes:

- When adding software licenses after the initial deployment, customers should request a quote for the selected license part numbers from Lenovo and provide additional details on the existing installation.
- The total file/object storage capacity in Tebibytes (TiB) can be calculated by multiplying the total file/object storage capacity in Terabytes (TB) by 0.909495.

Nutanix Prism

Nutanix Prism gives administrators an easy way to manage virtual environments running on Acropolis, and it simplifies and streamlines common workflows for hypervisor and virtual machine lifecycle management.

Nutanix Prism is a part of the Nutanix software preloaded on the integrated system, and it includes the following components:

- Prism Starter (included in Starter, Pro, and Ultimate Nutanix software editions): Provides ability to configure, manage, and monitor a Nutanix cluster and centralized management of multiple local and remote Nutanix clusters.
- Prism Pro (selectable software license; optional): Enables efficiency evaluation, capacity planning, expansion recommendations, custom dashboards, and advanced search capabilities.
- Prism Ultimate (selectable software license; optional): Multiple Site DR, Sync Replication (RPO = 0), Data-at-Rest Encryption, VM Flash Mode, Metro Availability, Native KMS

The Prism Pro or Prism Ultimate software license can be added during the initial purchase by selecting one of the software options listed in the following table. These feature codes are only for HX integrated systems, not for certified nodes.

Table 18. Prism Pro selection options (HX Integrated Systems only)

Feature code	Description	Quantity (per node)
B0W4	Prism Pro	1
B0W5	XClarity Pro and Prism Pro	1
BMUM	Prism Ultimate	1
BMUN	XClarity Pro and Prism Ultimate	1

Also, Prism Starter can be upgraded to Prism Pro or Prism Ultimate after the initial deployment by purchasing one of the software license options listed in the following table. These part numbers are only for HX Integrated Systems, not for certified nodes.

Table 19. Prism Pro software license options (HX Integrated Systems only)

Part number	Feature code	Description	Quantity (per node)
Prism Pro licen	ses		
7S0P000UWW	AW87	Nutanix Prism Pro with 1Yr Support	1
7S0P000VWW	AW88	Nutanix Prism Pro with 2Yr Support	1
7S0P000WWW	AW89	Nutanix Prism Pro with 3Yr Support	1
7S0P000XWW	AW8A	Nutanix Prism Pro with 4Yr Support	1
7S0P000YWW	AW8B	Nutanix Prism Pro with 5Yr Support	1
Prism Ultimate	licenses		
7S0P002BWW	S6Q6	Nutanix Prism Ultimate per Node 1 Year	1
7S0P002CWW	S6Q7	Nutanix Prism Ultimate per Node 2 Year	1
7S0PCTO1WW	S6Q9	Nutanix Prism Ultimate per Node 4 Year	1
7S0PCTO1WW	S6Q8	Nutanix Prism Ultimate per Node 3 Year	1
7S0PCTO1WW	S6QA	Nutanix Prism Ultimate per Node 5 Year	1

Configuration note: When upgrading Prism Starter after the initial deployment, customers should request a quote for the selected Prism part numbers from Lenovo and provide additional details on the existing installation.

Nutanix Prism offers the following features:

- Single point of control
 - Accelerates enterprise-wide deployment
 - Manages capacity centrally
 - Adds nodes in minutes
 - Supports non-disruptive software upgrades with zero downtime
 - Integrates with REST APIs and PowerShell
 - Manages firmware updates with the ThinkAgile HX Lifecycle Manager (UEFI, XCC, drives, network adapters, and SAS HBAs)
- Monitoring and alerting
 - Tracks infrastructure utilization (storage, processor, memory)
 - Centrally monitors multiple clusters across multiple sites
 - Monitors per-VM performance and resource usage
 - Checks system health
 - · Generates alerts and notifications
- Integrated data protection
 - Offers customizable RPO/RTO and retention policies
 - Supports configurable per-VM replication (1:1, 1:many and many:1)
 - Provides efficient VM recovery
 - Deploys affordable DR and backup to the cloud
- Diagnostics and troubleshooting
 - Provides time-based historical views of VM activity
 - Performs proactive alert analysis
 - o Correlates alerts and events to quickly diagnose issues
 - Generates actionable alerts and reduces resolution times
 - Analyzes trending patterns for accurate capacity planning

Nutanix Calm

Nutanix Calm enables advanced application-level orchestration by providing a powerful, common management framework that can be leveraged by IT teams to rapidly create and deliver applications. The Calm software offers the following key features:

- Fully automates the provisioning, scaling, and deletion of traditional multi-tiered applications and distributed services.
- Simplifies the set-up and management of custom enterprise applications by incorporating all elements of each application, including relevant VMs, configurations, and related binaries, into an easy-to-useblueprint.
- Publishes blueprints through the Nutanix Marketplace, giving end users the ability to request IT services that can then be instantly provisioned.
- Maintains control with role-based governance that limits user operations based on permissions and logs all activities for end-to-end traceability.

The Calm software is licensed on a per-VM basis in 25 VM packs. The Calm software licenses can be added during the initial purchase by selecting the software option listed in the following table. Calm licenses are only for HX integrated systems, not for certified nodes.

Table 20. Calm software selection options (HX Integrated Systems only)

Feature code	Description	Quantity (per 25 VMs)
B4E4	Calm 25 License Pack	1

Also, Calm licenses can be added after the initial deployment by purchasing one of the software license options listed in the following table.

Table 21. Calm software license options (HX Integrated Systems only)

Part number	Feature code	Description	Quantity (per 25 VMs)
7S0P000ZWW	B3D7	Nutanix Calm Standard, Per 25 VMs w/1Yr Support	1
7S0P0010WW	B3D8	Nutanix Calm Standard, Per 25 VMs w/2Yr Support	1
7S0P0011WW	B3D9	Nutanix Calm Standard, Per 25 VMs w/3Yr Support	1
7S0P0012WW	B3DA	Nutanix Calm Standard, Per 25 VMs w/4Yr Support	1
7S0P0013WW	B3DB	Nutanix Calm Standard, Per 25 VMs w/5Yr Support	1

Configuration notes:

- Calm supports the AHV and ESXi hypervisors.
- When adding the Calm software licenses after the initial deployment, customers should request a
 quote for the selected Calm part numbers from Lenovo and provide additional details on the existing
 installation.

Nutanix Flow

Nutanix Flow delivers advanced networking and security services, providing visibility into the virtual network, application-centric protection from network threats, and automation of common networking operations. The Flow software offers the following key features:

- Real-time visualization of communications between VMs helps implement appropriate network policies in a Nutanix environment.
- Micro-segmentation provides granular control and governance of all traffic into and out of a virtual machine with network policies attached to individual VMs and applications, rather than specific network segments.
- API-based notifications enable third party network devices to automate network configuration changes, such as VLAN provisioning or policy updates, in response to VM lifecycle events, such as adding a new VM.
- Service insertion and chaining enables virtualized network functions from third-party software (such as virtual firewalls and load balancers) to be deployed with VM traffic in a Nutanix environment.

The Flow software is licensed on a per-node basis. The Flow software license can be added during the initial purchase by selecting the software option listed in the following table, These part numbers are only for HX integrated systems, not for certified nodes.

Table 22. Flow software selection options (HX Integrated Systems only)

Feature code	Description	Quantity (per node)
B4E5	Flow Single Node License	1

Also, Flow licenses can be added after the initial deployment by purchasing one of the software license options listed in the following table.

Table 23. Flow software license options (HX Integrated Systems only)

Part number	Feature code	Description	Quantity (per node)
7S0P0014WW	B3DC	Nutanix Flow, Per Node w/1Yr Support	1
7S0P0015WW	B3DD	Nutanix Flow, Per Node w/2Yr Support	1
7S0P0016WW	B3DE	Nutanix Flow, Per Node w/3Yr Support	1
7S0P0017WW	B3DF	Nutanix Flow, Per Node w/4Yr Support	1
7S0P0018WW	B3DG	Nutanix Flow, Per Node w/5Yr Support	1

Configuration notes:

- Flow supports the AHV hypervisors only.
- When adding the Flow software licenses after the initial deployment, customers should request a
 quote for the selected Flow part numbers from Lenovo and provide additional details on the existing
 installation.

Nutanix Portfolio 2.0 (PnP) Licensing Model

Nutanix is introducing an enterprise-ready unified cloud platform with our HCl solution as the foundation. The new, simplified product portfolio includes: Nutanix Cloud Platform (NCP), Nutanix Cloud Infrastructure (NCI) and Nutanix Cloud Manager (NCM), NCI-Data with 3 license tiers for each software edition. There are additional packages, Nutanix Unified Storage, Nutanix Database Service (NDB), and Nutanix Desktop Services (NDS), Virtual Desktop Infrastructure (VDI) & Nutanix Frame that are available.

The Nutanix software is available for all base CTO models.

The editions have the following characteristics:

Table 24. Software Editions

License Tier	Nutanix Cloud Platform (NCP)	Nutanix Cloud Infrastructure (NCI)	Nutanix Cloud Manager (NCM)	NCI-Data
Ultimate	NCI Ultimate NCM Ultimate	 Advanced DR: Sync, Near-Sync, Runbook Security: Microsegmentation, Encryption Cloud Native: Kubernetes Services 	Application AutomationSecurity General	No Mseg No Karbon
Pro	NCI Ultimate NCM Pro	Multisite Async DR Overlay Networking	Self Service Cost Governance	No Flow Networking
Starter	NCI Pro NCM Pro	AOS Storage + Compression + Dedup	Al Operations	No AHV Support

Nutanix Cloud Platform (NCP)

Nutanix Cloud Platform is the complete software edition package that includes both Nutanix Cloud Infrastructure (NCI) and Nutanix Cloud Manager (NCM). It is available in several editions to meet your infrastructure needs with the right set of capabilities.

Nutanix Cloud Infrastructure (NCI)

Nutanix Cloud Infrastructure (NCI) is a complete software stack to unify your hybrid cloud infrastructure including compute, storage and network, hypervisors and containers, in public or enterprise clouds; all with built-in resilience, self-healing, disaster recovery capabilities, and security. It includes enterprise data services and consolidated storage, data protection and disaster recovery, native virtualization and container management, networking and security.

For details on software editions see https://www.nutanix.com/products/cloud-platform/software-options#nci

Nutanix Cloud Manager (NCM)

Nutanix Cloud Manager (NCM) offers our customers simplicity and ease of use to build and grow their cloud deployments faster and realize rapid ROI, by providing intelligent operations, self service and orchestration, visibility and governance of spend, security and teams, all through a unified Multi-cloud management solution.

For details on software editions see https://www.nutanix.com/products/cloud-platform/software-options#ncm

Nutanix Unified Storage

Nutanix Unified Storage provides software-defined, scale-out storage solutions for enterprise NAS and object workloads for unstructured data, block storage for structured data, and backup storage. Nutanix Unified Storage replaces traditional independent storage services and brings NAS, object, and block workloads into a consolidated unified storage platform with all its benefits, including a unified control plane.

Nutanix Data Lens delivers cloud-based data governance for unstructured data stored in the Nutanix Unified Storage platform, including data lifecycle management, data security, ransomware protection, and audit compliance.

Nutanix Unified Storage and Data Lens are purchased and licensed on a per TiB usable basis.

For details on software editions see https://www.nutanix.com/products/cloud-platform/software-options#nus

Nutanix Database Service

Nutanix Database Service (NDB) is a Hybrid Multicloud DBaaS that enables small, nimble teams of DBAs to easily manage large fleets of databases using a single console and API, while enabling developers to self-service their database requests. NDB is purchased and licensed on a per core basis and is available either as a standalone or as an add-on to NCI. In the standalone version, NDB includes NCI Ultimate functionality in addition to database-specific capabilities and is licensed on a per-core basis.

For details on software editions see https://www.nutanix.com/products/cloud-platform/software-options#database

Nutanix Virtual Desktop Infrastructure (VDI) & Nutanix Frame

The Nutanix VDI per user model offers hybrid cloud infrastructure capabilities appropriate for on-prem virtual desktop infrastructure (VDI) and Desktop as a Service (DaaS) use cases with pricing based on a Maximum Concurrent User basis (maximum number of provisioned end-user VMs). VDI per user is an alternative to the core-based NCI licensing option and is designed to provide simple, transparent licensing for all VDI users, regardless of the underlying hardware, hypervisor, or cloud.

- Agnostic: Works with any EUC management platform including Citrix Virtual Apps & Desktops and VMware Horizon
- Term license: 1-year through 5-year options
 - Term license must run on a dedicated software licensed VDI cluster with no core-based licensing. Mixing of non-VDI workloads is not supported.
- Unified Storage: Built-in and also available as a per TiB base add-on
- · No additional license cost for DR site
- Portable across on-premises and public cloud, public cloud use requires Ultimate edition
- Available in Starter, Pro, and Ultimate editions
- Cloud Native and Database Service Add-ons not available with NCI VDI. Advanced Replication and Security Add-on features require NCI Ultimate edition

For details on software editions see https://www.nutanix.com/products/cloud-platform/software-options#vdi

License Options

ThinkAgile HX can be configured with one of the latest Nutanix software editions that are listed in the following table.

Table 25. Nutanix license options

Feature code	Description	Quantity Required
BVKU	Nutanix Cloud Platform Starter Edition	1 per node
BVKW	Nutanix Cloud Platform Pro Edition	1 per node
BVKY	Nutanix Cloud Platform Ultimate Edition	1 per node
BSPJ	Nutanix Cloud Infrastructure Starter Edition	1 per node
BSPG	Nutanix Cloud Infrastructure Pro Edition	1 per node
BSPL	Nutanix Cloud Infrastructure Ultimate Edition	1 per node
BSQ0	Nutanix Cloud Manager Starter Edition	1 per node
BSPY	Nutanix Cloud Manager Pro Edition	1 per node
BSQ2	Nutanix Cloud Manager Ultimate Edition	1 per node
BSPQ	NCI-Data Starter Edition	1 per node
BSPN	NCI-Data Pro Edition	1 per node
BSPS	NCI-Data Ultimate Edition	1 per node
BSQH	Nutanix Database Service (NDB) Platform	1 per node
BSQ7	End User Computing (EUC) Starter	1 for every 200 concurrent users
BSQ5	End User Computing (EUC) Pro	1 for every 200 concurrent users
BSQ9	End User Computing (EUC) Ultimate	1 for every 200 concurrent users
BSQD	Nutanix Unified Storage (NUS) Starter	1 per Tib
BSQB	Nutanix Unified Storage (NUS) Pro	1 per Tib

Warranty and Support

The ThinkAgile HX Series appliances can be configured with a three-, four, or five-year hardware warranty with 24x7 ThinkAgile Advantage Single Point of Support (Lenovo appliance hardware and Nutanix software) and various levels of coverage with a well-defined scope of services, including service hours, response time, term of service, and service agreement terms and conditions.

The Lenovo local support centers perform problem determination and resolution for hardware-related issues and escalate to Nutanix, on behalf of the customer, for software-related problem determination. Nutanix will contact the customer and will own the software-related problem resolution until closure.

For more information refer to the Lenovo Support Plan - ThinkAgile HX Appliance and Lenovo Converged HX Series

https://datacentersupport.lenovo.com/us/en/solutions/ht505404

The ThinkAgile HX Certified Nodes can be configured with three-, four, or five-year hardware warranty and various levels of service coverage with a well-defined scope of services, including service hours, response time, term of service, and service agreement terms and conditions.

The base warranty provides 9x5 Next Business Day response with parts delivered. Lenovo's additional support services provide a sophisticated, unified support structure for a customer's data center, with an experience consistently ranked number one in customer satisfaction worldwide.

For more information refer to the Lenovo Support Plan - ThinkAgile HX Certified Nodes https://support.lenovo.com/us/en/solutions/HT510301

Hardware warranty

The ThinkAgile HX 1U Appliances & Certified Nodes have a 3-year warranty:

- 7Z85 1U Appliance 3 year warranty
- 7D52 1U Certified Node 3 year warranty

The standard warranty terms are customer-replaceable unit (CRU) and onsite (for field-replaceable units FRUs only) with standard call center support during normal business hours and 9x5 Next Business Day Parts Delivered.

Lenovo's additional support services provide a sophisticated, unified support structure for your data center, with an experience consistently ranked number one in customer satisfaction worldwide. Available offerings include:

• Premier Support

Premier Support provides a Lenovo-owned customer experience and delivers direct access to technicians skilled in hardware, software, and advanced troubleshooting, in addition to the following:

- Direct technician-to-technician access through a dedicated phone line
- 24x7x365 remote support
- Single point of contact service
- End to end case management
- Third-party collaborative software support
- Online case tools and live chat support
- On-demand remote system analysis

• Warranty Upgrade (Preconfigured Support)

Services are available to meet the on-site response time targets that match the criticality of your systems.

- 3, 4, or 5 years of service coverage
- 1-vear or 2-vear post-warranty extensions
- **Foundation Service**: 9x5 service coverage with next business day onsite response. YourDrive YourData is an optional extra (see below).
- **Essential Service:** 24x7 service coverage with 4-hour onsite response or 24-hour committed repair (available only in select markets). Bundled with YourDrive YourData.
- **Advanced Service**: 24x7 service coverage with 2-hour onsite response or 6-hour committed repair (available only in select markets). Bundled with YourDrive YourData.

Managed Services

Lenovo Managed Services provides continuous 24x7 remote monitoring (plus 24x7 call center availability) and proactive management of your data center using state-of-the-art tools, systems, and practices by a team of highly skilled and experienced Lenovo services professionals.

Quarterly reviews check error logs, verify firmware & OS device driver levels, and software as needed. We'll also maintain records of latest patches, critical updates, and firmware levels, to ensure you systems are providing business value through optimized performance.

Technical Account Management (TAM)

A Lenovo Technical Account Manager helps you optimize the operation of your data center based on a deep understanding of your business. You gain direct access to your Lenovo TAM, who serves as your single point of contact to expedite service requests, provide status updates, and furnish reports to track incidents over time. In addition, your TAM will help proactively make service recommendations and manage your service relationship with Lenovo to make certain your needs are met.

• Enterprise Server Software Support

Enterprise Software Support is an additional support service providing customers with software support on Microsoft, Red Hat, SUSE, and VMware applications and systems. Around the clock availability for critical problems plus unlimited calls and incidents helps customers address challenges fast, without incremental costs. Support staff can answer troubleshooting and diagnostic questions, address product comparability and interoperability issues, isolate causes of problems, report defects to software vendors, and more.

• YourDrive YourData

Lenovo's YourDrive YourData is a multi-drive retention offering that ensures your data is always under your control, regardless of the number of drives that are installed in your Lenovo server. In the unlikely event of a drive failure, you retain possession of your drive while Lenovo replaces the failed drive part. Your data stays safely on your premises, in your hands. The YourDrive YourData service can be purchased in convenient bundles and is optional with Foundation Service. It is bundled with Essential Service and Advanced Service.

Health Check

Having a trusted partner who can perform regular and detailed health checks is central to maintaining efficiency and ensuring that your systems and business are always running at their best. Health Check supports Lenovo-branded server, storage, and networking devices, as well as select Lenovo-supported products from other vendors that are sold by Lenovo or a Lenovo-Authorized Reseller.

Examples of region-specific warranty terms are second or longer business day parts delivery or parts-only base warranty.

If warranty terms and conditions include onsite labor for repair or replacement of parts, Lenovo will dispatch a service technician to the customer site to perform the replacement. Onsite labor under base warranty is limited to labor for replacement of parts that have been determined to be field-replaceable units (FRUs). Parts that are determined to be customer-replaceable units (CRUs) do not include onsite labor under base warranty.

If warranty terms include parts-only base warranty, Lenovo is responsible for delivering only replacement parts that are under base warranty (including FRUs) that will be sent to a requested location for self-service. Parts-only service does not include a service technician being dispatched onsite. Parts must be changed at customer's own cost and labor and defective parts must be returned following the instructions supplied with the spare parts.

Lenovo Service offerings are region-specific. Not all preconfigured support and upgrade options are available in every region. For information about Lenovo service upgrade offerings that are available in your region, refer to the following resources:

- Service part numbers in Lenovo Data Center Solution Configurator (DCSC): http://dcsc.lenovo.com/#/services
- Lenovo Services Availability Locator http://lenovolocator.com/

For service definitions, region-specific details, and service limitations, please refer to the following documents:

- Lenovo Statement of Limited Warranty for Infrastructure Solutions Group (ISG) Servers and System Storage
 - http://pcsupport.lenovo.com/us/en/solutions/ht503310
- Lenovo Data Center Services Agreement http://support.lenovo.com/us/en/solutions/ht116628

Deployment services

The following optional Lenovo Professional Services are available to get customers up and running quickly.

- Basic Hardware Installation Services
 - Unpacking and inspecting the systems
 - Installing options and mounting the systems in a rack cabinet
 - Connecting the systems to electrical power and network
 - Checking and updating firmware to the latest levels
 - Verifying operations
 - Disposal of the packaging materials (within the customer site)
- Nutanix deployment services Base (per node)
 - Conducting remote preparation and planning
 - Verifying firmware versions and performing firmware updates, if needed
 - Installing and configuring hypervisor and Nutanix controller VM
 - Creating Nutanix cluster
 - Configuring storage
 - Configuring administrative features
- Nutanix deployment services Advanced (per cluster)
 - Configuring and integrating a virtualized environment
 - Nutanix containers and Acropolis (AHV) cluster
 - VMware vCenter Server and vSphere cluster (for VMware installations)
 - Microsoft Hyper-V cluster and System Center Virtual Machine Manager (for Microsoft installations)
 - Transferring knowledge
- Nutanix deployment services Advanced with XClarity (per cluster)
 - Nutanix deployment services Advanced
 - Installing Lenovo XClarity
 - Configuring Lenovo XClarity network settings and performing discovery and inventory
 - Installing system updates

The following table lists ThinkAgile Health Check & Deployment offerings are available for ThinkAgile HX customers. These offerings are performed by Lenovo Professional Services.

- Onsite Deployment: Install, configure, and validate solution on-site, and conduct knowledge transfer.
- Remote Deployment: Install, configure, and validate solution remotely, and conduct knowledge transfer.
- Remote Health Check: Report & remediation of hardware and cluster health issues, including firmware and software updates.

Note: For custom Hardware Installation and Deployment Services, please contact the Lenovo Professional Services team for sizing and pricing.

Table 26. Deployment offerings

Part number	Description
Onsite deployment services	
5MS7B00043	ThinkAgile HX Onsite Deployment (up to 3 nodes)
5MS7B00044	ThinkAgile HX Onsite Deployment (additional node)
Remote deployment services	
5MS7B00045	ThinkAgile HX Remote Deployment (up to 3 nodes)
5MS7B00046	ThinkAgile HX Remote Deployment (additional node)
5MS7A27430	ThinkAgile HX SAP HANA Deployment - Custom
Remote Health Check	
5MS7B00065	ThinkAgile HX 1X Remote Health Check (up to 3 node cluster)
5MS7B00066	ThinkAgile HX 1X Remote Health Check (additional node)
5MS7B00067	ThinkAgile HX 1X Remote Health Check & Update (up to 3 node cluster)
5MS7B00068	ThinkAgile HX 1X Remote Health Check & Update (additional node)

For more information, refer to the Data Center Implementation Services web page:

https://www.lenovo.com/us/en/data-center/services/implementation-services/

Lenovo Financial Services

Lenovo Financial Services reinforces Lenovo's commitment to deliver pioneering products and services that are recognized for their quality, excellence, and trustworthiness. Lenovo Financial Services offers financing solutions and services that complement your technology solution anywhere in the world.

We are dedicated to delivering a positive finance experience for customers like you who want to maximize your purchase power by obtaining the technology you need today, protect against technology obsolescence, and preserve your capital for other uses.

We work with businesses, non-profit organizations, governments and educational institutions to finance their entire technology solution. We focus on making it easy to do business with us. Our highly experienced team of finance professionals operates in a work culture that emphasizes the importance of providing outstanding customer service. Our systems, processes and flexible policies support our goal of providing customers with a positive experience.

We finance your entire solution. Unlike others, we allow you to bundle everything you need from hardware and software to service contracts, installation costs, training fees, and sales tax. If you decide weeks or months later to add to your solution, we can consolidate everything into a single invoice.

Our Premier Client services provide large accounts with special handling services to ensure these complex transactions are serviced properly. As a premier client, you have a dedicated finance specialist who manages your account through its life, from first invoice through asset return or purchase. This specialist develops an in-depth understanding of your invoice and payment requirements. For you, this dedication provides a high-quality, easy, and positive financing experience.

For your region-specific offers, please ask your Lenovo sales representative or your technology provider about the use of Lenovo Financial Services. For more information, see the following Lenovo website:

https://www.lenovo.com/us/en/landingpage/lenovo-financial-services/

Seller training courses

The following sales training courses are offered for employees and partners (login required). Courses are listed in date order.

1. Lenovo Data Center Product Portfolio

2024-04-22 | 20 minutes | Employees and Partners

This course introduces the Lenovo data center portfolio, and covers servers, storage, storage networking, and software-defined infrastructure products. After completing this course about Lenovo data center products, you will be able to identify product types within each data center family, describe Lenovo innovations that this product family or category uses, and recognize when a specific product should be selected.

Published: 2024-04-22 Length: 20 minutes

Employee link: Grow@Lenovo

Partner link: Lenovo Partner Learning

Course code: SXXW1110r7

2. VTT Cloud and Edge Architecture: Principal Consultant Overview

2024-04-10 | 50 minutes | Employees Only

Join Ruth Miller, Lenovo Principal Consultant, SSG Services for a data-led discussions to examine in detail customer IT environments, highlighting pain points, performance issues, edge and hybrid cloud strategy and carbon reduction capability.

Examples of workshop deliverables and outcomes will be discussed to illustrate the value of early engagement and discovery.

Published: 2024-04-10 Length: 50 minutes

Employee link: Grow@Lenovo Course code: DVCLD211

3. VTT Data Management How to sell storage - April 2024

2024-04-10 | 60 minutes | Employees Only

In this course, you will know:

- Why do we sell storage?
- What are the basics you need to get an opportunity rolling?
- Why Lenovo for Storage?
- What is happening in the market today?
- How to determine traction?

Published: 2024-04-10 Length: 60 minutes

Employee link: Grow@Lenovo Course code: DVDAT209

4. Data management Overview

2024-03-14 | 25 minutes | Employees and Partners

After completing this course you will be able to:

- 1. Know more about the data management trends and challenges
- 2. Understand the data management portfolio
- 3. Find out how data drives business value

Published: 2024-03-14 Length: 25 minutes

Employee link: Grow@Lenovo
Partner link: Lenovo Partner Learning

Course code: DSTOO201

5. Technical Overview: ThinkAgile HCI and Cloud Platforms

2024-03-07 | 35 minutes | Employees and Partners

This course is designed to give Lenovo sales and partner representatives a technical overview of Lenovo's ThinkAgile hyperconverged infrastructure and cloud platforms. Turnkey cloud platforms along with their architectural makeup, and container and data protection solutions are also covered.

Learning Objectives:

Describe Lenovo's ThinkAgile hyperconverged infrastructure and cloud platforms

• Explain do-it-yourself and turnkey cloud platforms along with their architectural makeup

• Describe container and data protection solutions

Published: 2024-03-07 Length: 35 minutes

Employee link: Grow@Lenovo

Partner link: Lenovo Partner Learning

Course code: DCLDT2001r3

6. Lenovo HX Business Conversations

2024-03-06 | 20 minutes | Employees and Partners

This course covers business conversations for Lenovo HX Hyperconverged solutions.

Course objectives:

- · Identify a potential Lenovo HX opportunity
- · Conduct effective discovery to reveal the customer's data center needs
- Probe the customer
- Ensure the customer knows you understand their issue(s)

Published: 2024-03-06 Length: 20 minutes

Employee link: Grow@Lenovo

Partner link: Lenovo Partner Learning

Course code: DCGHXB001

7. Whats new with ThinkAgile HX Al-Ready solutions and enabling edge to cloud

2024-02-15 | 70 minutes | Employees Only

Join Scott Ellis, Nutanix Solution Architect, Ritu Jain, Lenovo Product Manager and Adam Mandelbloom, Lenovo Technical Product Manager for a discussion on why many customers are looking for VMware alternatives these days, ThinkAgile HX is a compelling choice, learn how easy it is to migrate from VMWare to Nutanix and some of the benefits it can provide. Another hot topic these days is Artificial intelligence, and many times this takes place at the edge. Learn how Lenovo and Nutanix solve these challenges with compelling edge to cloud solutions.

Published: 2024-02-15 Length: 70 minutes

Employee link: Grow@Lenovo Course code: DVCLD209

8. Family Introduction: Converged and Hyperconverged

2024-01-25 | 15 minutes | Employees and Partners

This course is designed to give Lenovo sales a foundation on the characteristics of the Converged and Hyperconverged family. As an introduction to each family, this course also includes positioning, when to use a family and product, and keywords a client may use when discussing a converged or hyperconverged product.

Objectives:

- Family characteristics
- Priority positioning
- Product usage
- Key words and phrases

Published: 2024-01-25 Length: 15 minutes

Employee link: Grow@Lenovo

Partner link: Lenovo Partner Learning

Course code: SXSW1101r2

9. FY24Q3 Hybrid Cloud Update

2023-12-11 | 15 minutes | Employees and Partners

This update is designed to help you discuss the features and customer benefits of Lenovo ThinkAgile systems that use the 5th Gen Intel® Xeon® processors. Lenovo has also introduced a new service, Lenovo TruScale Hybrid Cloud for Edge, which provides agile and reliable infrastructure as a service where you need it, when you need it. New Professional Services for AI with NVIDIA provides customers with expert guidance for designing and implementing tailored AI solutions. Reasons to call your customer and talk about refreshing their infrastructure are also included as a guideline.

Published: 2023-12-11 Length: 15 minutes

Employee link: Grow@Lenovo

Partner link: Lenovo Partner Learning

Course code: SXXW2523a

10. VEEAM Solutions Sales Training

2023-09-27 | 20 minutes | Employees and Partners

In this course you will learn about Hyper-availability for the Always-On Enterprise.

By the end of this training, you should be able to:

Identify and explain the core products and solutions offered by Veeam.

Explain the key benefits and value propositions of integrating Veeam solutions with Lenovo products.

Published: 2023-09-27 Length: 20 minutes

Employee link: Grow@Lenovo

Partner link: Lenovo Partner Learning

Course code: DSTOO100

11. A Seller's Guide to Nutanix OEM 2.0

2023-08-24 | 90 minutes | Employees Only

In this Sales Team webinar, Mike Tilt, Ritu Jain and Brandon Saxton will cover the new Nutanix 2.0 pricing and packaging options to guide sellers on what the different types of offers, sales process and how to sell Nutanix 2.0. You will get an overview of OEM 2.0, Sales Process, PNP Pricing and Zone Information, and additional resources on Upgrade & Renewal SKUs and process.

Course Objectives

- · Defining Nutanix 2.0 Pricing and Packaging
- Describing OEM 2.0 Sales Process
- Identifying resources and support

Published: 2023-08-24 Length: 90 minutes

Employee link: Grow@Lenovo Course code: DSXNS101

12. Empowering Technical Sellers: Excelling In Transactional Workloads

2023-08-18 | 60 minutes | Employees and Partners

This training abstract outlines a comprehensive program designed to equip technical sellers with the knowledge and expertise required to effectively promote and sell Lenovo and Nutanix solutions for transactional workloads. By focusing on the unique capabilities and advantages of Lenovo and Nutanix infrastructure in handling high-performance transactional applications, this training program empowers technical sellers to engage with customers, understand their specific workload requirements, and articulate the value proposition of Lenovo and Nutanix offerings in this domain. The training program encompasses the following key areas:

- 1. Transactional Workloads Overview:
- 2. Lenovo and Nutanix Solutions for Transactional Workloads:
- 3. Product Portfolio Deep Dive:
- 4. Addressing Customer Requirements:
- 5. Solution Positioning and Sales Techniques:
- 6. Competitor Analysis:

Through this training, technical sellers will acquire the expertise necessary to engage with customers, understand their transactional workload requirements, and effectively position Lenovo and Nutanix solutions as the ideal choice for high-performance, mission-critical applications. By understanding the intricacies of Lenovo and Nutanix offerings in the transactional workload space, technical sellers will be empowered to drive successful sales engagements, build strong customer relationships, and contribute to the growth and success of their organization.

Published: 2023-08-18 Length: 60 minutes

Employee link: Grow@Lenovo

Partner link: Lenovo Partner Learning

Course code: DHXD201

13. Empowering Technical Sellers: Accelerating Lenovo and Nutanix Cloud Native-Container Application Solutions

2023-08-18 | 60 minutes | Employees and Partners

This training abstract outlines a comprehensive program specifically designed to equip technical sellers with the knowledge and expertise needed to effectively promote and sell Lenovo and Nutanix cloud native/container application solutions. By focusing on the integration of Lenovo and Nutanix technologies with modern application development practices, this training enables tech sellers to engage with customers, understand their requirements, and articulate the unique value proposition of Lenovo and Nutanix offerings in the cloud native and containerization landscape.

The training encompasses the following key areas:

- 1. Cloud Native and Containerization Fundamentals:
- 2. Lenovo and Nutanix Solutions Overview:
- 3. Product Portfolio Deep Dive:
- 4. Addressing Customer Needs:
- 5. Solution Positioning and Sales Techniques:
- 6. Competitor Analysis:
- 7. Technical Demonstration and Proof-of-Concept:

Throughout the training, tech sellers will gain the expertise necessary to engage with customers, understand their unique requirements, and effectively position Lenovo and Nutanix solutions as the go-to choice for cloud native and containerized application needs. By learning the intricacies of Lenovo and Nutanix offerings, technical sellers will be equipped to drive successful sales engagements, strengthen customer relationships, and contribute to the overall growth and success of the organization.

Published: 2023-08-18 Length: 60 minutes

Employee link: Grow@Lenovo

Partner link: Lenovo Partner Learning

Course code: DHXC201

14. ThinkAgile Accelerating Cloud Agility: HX Series Technical Presentation

2023-07-28 | 40 minutes | Employees and Partners

Amalu Santhosh, Lenovo Technical Product Manager, reviews the ThinkAgile HX product portfolio. She will walk you through a technical deep dive into HX workloads and discuss technical details and performance of the latest ThinkAgile HX solutions.

Published: 2023-07-28 Length: 40 minutes

Employee link: Grow@Lenovo

Partner link: Lenovo Partner Learning

Course code: DHXT201

15. Lenovo Data Center Product Portfolio

2023-07-21 | 15 minutes | Employees and Partners

This course introduces the Lenovo data center portfolio, and covers servers, storage, storage networking, and software-defined infrastructure products. After completing this course about Lenovo data center products, you will be able to identify product types within each data center family, describe Lenovo innovations that this product family or category uses, and recognize when a specific product should be selected.

Published: 2023-07-21 Length: 15 minutes

Employee link: Grow@Lenovo
Partner link: Lenovo Partner Learning

Course code: SXXW1110r6

16. VTT: SAP HANA Transition and Refresh Opportunity - July 2023

2023-07-14 | 60 minutes | Employees Only

In this session, we cover:

- What Next for SAP Clients?
- Lenovo Opportunity
- Lenovo Portfolio for SAP Solutions
- RISE with SAP

Published: 2023-07-14 Length: 60 minutes

Employee link: Grow@Lenovo Course code: DVDAT202

17. Cloud and HCI or Somewhere in Between

2023-07-11 | 40 minutes | Employees and Partners

Provides a brief overview of Lenovo Portfolio for HCI and Cloud including ThinkAgile HX, VX, MX Certified Nodes and Appliances, Azure, and Engineered Cloud Solutions. Review Scenarios and complete questions "choose your own adventure" to identify and qualify an opportunity as HCI or Cloud and which portfolio solution would be the best option.

Course objectives:

- Where in the Sales Cycle we are
- What is Cloud
- What is Hyperconverged Infrastructure (HCI)
- Review Lenovo Offerings in Cloud and HCI
- Scenarios

Published: 2023-07-11 Length: 40 minutes

Employee link: Grow@Lenovo

Partner link: Lenovo Partner Learning

Course code: DCLDS104r2

18. What's New with Nutanix 2.0? Portfolio and Licensing

2023-06-08 | 15 minutes | Employees and Partners

Nutanix has updated and simplified their licensing for our joint customers. This course is created to give sales and partners representatives an overview for the recent Nutanix licensing changes and their current options.

Course Objectives:

After completing this course, you should be able to:

- Describe the new Nutanix licensing rollout
- List the new pricing and packaging options

Published: 2023-06-08 Length: 15 minutes

Employee link: Grow@Lenovo

Partner link: Lenovo Partner Learning

Course code: DHXL001

19. Partner Technical Webinar - HX vs VX vs MX Panelist Discussion

2023-04-11 | 60 minutes | Employees and Partners

In this 60-minute replay, Joe Murphy moderated a panelist discussion on ThinkAgile SHI. Baker Hull, VMware represented VX; Mike Tilt, Lenovo Technical Sales Manager presented HX; Phil Searles, Lenovo Solution Architect represented MX; and Brandon Saxton Lenovo NA Product Manager for ThinkAgile made up the panelist. The focus was less on the differences but how to elevate the conversation to get to the best solution. No slides were presented.

Published: 2023-04-11 Length: 60 minutes

Employee link: Grow@Lenovo

Partner link: Lenovo Partner Learning

Course code: 033123

20. Partner Technical Webinar - ThinkAgile V3 Overview and SMB Express

2023-02-13 | 60 minutes | Employees and Partners

In this 60-minute replay, Joe Murphy and Dave Brown, Lenovo Solution Architects reviewed the new ThinkAgile V3 solutions. In addition, Dave did a lengthy demo and explanation of the new SMB Express feature of DCSC.

Published: 2023-02-13 Length: 60 minutes

Employee link: Grow@Lenovo

Partner link: Lenovo Partner Learning

Course code: 021023

21. Family Portfolio: ThinkAgile HX

2022-12-13 | 20 minutes | Employees and Partners

This course is designed to give Lenovo sales an introduction to Lenovo ThinkAgile HX appliances. This course also includes why a customer should choose Lenovo for their hyperconverged products.

Course objectives:

- Learn to identify products and features within the ThinkAgile HX family
- Describe Lenovo innovations that the ThinkAgile HX family uses
- Recognize when a specific product or products should be selected

Published: 2022-12-13 Length: 20 minutes

Employee link: Grow@Lenovo

Partner link: Lenovo Partner Learning

Course code: SXSW2109r3

22. ThinkAgile HX Seller Presentation

2022-11-01 | 25 minutes | Employees Only

Join Ritu Jain, Worldwide Product Manager for ThinkAgile, as she shares how ThinkAgile HX unique values, routes to market, how to position HX, and competitive landscape.

By the end of this training, you should be able to:

- Describe the ThinkAgile HX advantages
- Discover the routes to market & models available to sell
- Explain the HX solution positioning

Published: 2022-11-01 Length: 25 minutes

Employee link: Grow@Lenovo Course code: DHXSP101

23. ThinkAgile HX Customer Presentation

2022-10-31 | 25 minutes | Employees Only

Join Ritu Jain, Worldwide ThinkAgile Product Manager for ThinkAgile, as she shares trends shaping cloud deployment models, customer Hybrid cloud strategy and how ThinkAgile HX is helping customers in their journey.

By the end of this training, you should be able to:

- Describe the ThinkAgile HX Solution
- Discover the trends in the cloud industry
- Explain how HX is helping customers with evolving trends

Published: 2022-10-31 Length: 25 minutes

Employee link: Grow@Lenovo Course code: DHXCP101

24. Data Infrastructure Management - DM Series Storage

2022-10-28 | 25 minutes | Employees Only

This course provides a technical overview of the ThinkSystem DM series products. Course DDMO101 – Lenovo ThinkSystem DM & DE Series Overview is recommended prior to this course.

By the end of this course, you should be able to:

- Recognize the components of the Lenovo Data Management portfolio
- Discuss the features of the Lenovo Data Management components
- Describe the features of the SnapCenter software components

Published: 2022-10-28 Length: 25 minutes

Employee link: Grow@Lenovo Course code: DDM200

25. Lenovo ThinkAgile HX VDI Solution

2022-08-26 | 10 minutes | Employees Only

In this lightboard video, Eric Kern whiteboards Lenovo's ThinkAgile HX VDI Solution. Sellers will learn how it works and customer benefits. Updated August 26th, 2022. Objectives for this course:

- Understand how the VDI solution leverages the ThinkAgile HX platform with Citrix.
- Describe what actions a system administrator can perform in the Citrix portal.
- Explain how to manage the system remotely from a cloud infrastructure with Citrix.

Published: 2022-08-26 Length: 10 minutes

Employee link: Grow@Lenovo Course code: DSVC129

26. Lenovo's value-added Solutions Software and SDI -ThinkAgile HX - Best practices for Selling Software/ SDI Process

2022-08-23 | 60 minutes | Employees Only

ThinkAgile HX is one of the most important parts of the ThinkAgile Lenovo Portfolio of SDI, Software Defined Infrastructure but it can be challenging to manage the deal registration and quoting for ThinkAgile HX. Listen in on Part 1 of this recent North America webinar where Mike Tilt, Sales Engineer Director, discusses the overview of ThinkAgile HX sales process and how to obtain Deal protection. He also discusses best practices for interactions with Nutanix sellers and shares personal experiences as a former SDI focused seller.

Published: 2022-08-23 Length: 60 minutes

Employee link: Grow@Lenovo Course code: DCLDO121

Lenovo's value-added Solutions Software and SDI -ThinkAgile HX - Best practices for Selling Software/ SDI Process

2022-08-23 | 60 minutes | Employees Only

In this Part 2, a continuation of a recent North American Webinar, Mike Tilt, Sales Engineer Director, continues discussion of ThinkAgile HX sales process and dives into VLS. He also discusses best practices for interactions with Nutanix sellers and shares personal experiences as a former SDI focused seller.

Published: 2022-08-23 Length: 60 minutes

Employee link: Grow@Lenovo Course code: DCLDO122

28. Lenovo TruScale for Hosted Desktops with Nutanix

2022-08-22 | 15 minutes | Employees and Partners

By exemplifying the case of a customer who wants to move to a remote desktop public cloud solution, this 15-minute course offers an overview of the Lenovo TruScale for Hosted Desktops with Nutanix solution, including benefits, architecture, and value proposition.

Published: 2022-08-22 Length: 15 minutes

Employee link: Grow@Lenovo
Partner link: Lenovo Partner Learning

Course code: DSOLO109

29. Lenovo's value-added Solutions Software and SDI - ThinkAgile HX Licensing Update from Nutanix

2022-08-22 | 60 minutes | Employees Only

In this continuous series of recorded webinar for ThinkAgile, Ed Stickney, Nutanix Worldwide OEM Sales Strategy and Enablement Leader, reviews with the North American region the recent changes made to the Nutanix simplified licensing model and how it benefits your customers. He also discusses how the new licensing maps to the current licensing and how you can migrate your customers to the new licensing. Ed also provides you valuable feedback from audience questions.

Published: 2022-08-22 Length: 60 minutes

Employee link: Grow@Lenovo Course code: DCLDO120

30. Partner Technical Webinar - sizing ThinkAgile HX & VX

2022-08-01 | 60 minutes | Partners Only

In this 60-minute replay, we demonstrated how to size ThinkAgile VX and ThinkAgile HX. First Lenovo Solution Architect Joe Murphy reviewed the sizing methodology. Next, Lenovo Solution Architect Richard Smutzer demonstrated how to size ThinkAgile HX using Nutanix's sizing tool. Lenovo Solution Architect David Cianchetta closed the webinar by demonstrating ThinkAgile VX sizing using the VSAN sizer from VMware.

Published: 2022-08-01 Length: 60 minutes

Partner link: Lenovo Partner Learning

Course code: 072922

31. Partner Technical Webinar - Nutanix and ThinkAgile HX

2022-07-20 | 60 minutes | Partners Only

In this 60-minute replay, Brandon Saxton, Lenovo NA Product Manager, and Brendan McDermott, Senior Sales Engineer, reviewed the Nutanix Lenovo Partnership, the technology and the ThinkAgile HX offerings including both Integrated Systems and Certified Nodes. Based on some questions, a few slides were added at the end to compare ThinkAgile HX with the other ThinkAgile offerings.

Published: 2022-07-20 Length: 60 minutes

Partner link: Lenovo Partner Learning

Course code: 071522

32. ThinkAgile Advantage Services

2022-07-20 | 15 minutes | Employees and Partners

The goal of this training is to go through the details of ThinkAgile Advantage, and to provide everything you need to have customer conversations and to order ThinkAgile Advantage and recommended services.

Course objectives:

- 1. Learn about the customer challenges and benefits of ThinkAgile Advantage
- 2. Discover what it includes
- 3. Understand how to make the most of ThinkAgile products and solutions with the elevator pitch for customer conversations.

Published: 2022-07-20 Length: 15 minutes

Employee link: Grow@Lenovo
Partner link: Lenovo Partner Learning

Course code: DSVC121r2

33. Start the Conversation - Lenovo Cloud Strategy

2021-10-25 | 25 minutes | Employees and Partners

The purpose of this course is to help sellers use the Lenovo cloud strategy as a foundation to start the customer cloud conversation. Topics include:

Why customers choose the cloud

• The Lenovo Cloud Strategy

• Starting the customer cloud conversation

Published: 2021-10-25 Length: 25 minutes

Employee link: Grow@Lenovo
Partner link: Lenovo Partner Learning

Partner link. Lenovo Partner Learnii

Course code: DCLDS103r2

Related publications and links

For more information, see these resources:

- Lenovo ThinkAgile HX Series
 https://www.lenovo.com/us/en/data-center/software-defined-infrastructure/ThinkAgile-HX-Series/p/WMD00000326
- ThinkAgile HX Series Comparison reference https://lenovopress.com/lp1336-thinkagile-hx-series-comparison
- Interactive 3D Tour of ThinkAgile HX Series offerings: https://lenovopress.com/lp0454-lenovo-thinkagile-hx-series-interactive-3d-tour
- Lenovo Data Center Solution Configurator (DCSC): http://dcsc.lenovo.com
- Lenovo ThinkAgile product publications (user manuals): https://thinkagile.lenovofiles.com/help/index.jsp
- Nutanix documentation https://my.nutanix.com/
- Lenovo ThinkAgile HX Series Best Recipes http://datacentersupport.lenovo.com/us/en/solutions/ht505413
- Lenovo Data Center Support http://datacentersupport.lenovo.com

Related product families

Product families related to this document are the following:

- 2-Socket Rack Servers
- Hyperconverged Infrastructure
- Hyperconverged Infrastructure
- ThinkAgile HX Series for Nutanix

Notices

Lenovo may not offer the products, services, or features discussed in this document in all countries. Consult your local Lenovo representative for information on the products and services currently available in your area. Any reference to a Lenovo product, program, or service is not intended to state or imply that only that Lenovo product, program, or service may be used. Any functionally equivalent product, program, or service that does not infringe any Lenovo intellectual property right may be used instead. However, it is the user's responsibility to evaluate and verify the operation of any other product, program, or service. Lenovo may have patents or pending patent applications covering subject matter described in this document. The furnishing of this document does not give you any license to these patents. You can send license inquiries, in writing, to:

Lenovo (United States), Inc. 8001 Development Drive Morrisville, NC 27560 U.S.A.

Attention: Lenovo Director of Licensing

LENOVO PROVIDES THIS PUBLICATION "AS IS" WITHOUT WARRANTY OF ANY KIND, EITHER EXPRESS OR IMPLIED, INCLUDING, BUT NOT LIMITED TO, THE IMPLIED WARRANTIES OF NON-INFRINGEMENT, MERCHANTABILITY OR FITNESS FOR A PARTICULAR PURPOSE. Some jurisdictions do not allow disclaimer of express or implied warranties in certain transactions, therefore, this statement may not apply to you.

This information could include technical inaccuracies or typographical errors. Changes are periodically made to the information herein; these changes will be incorporated in new editions of the publication. Lenovo may make improvements and/or changes in the product(s) and/or the program(s) described in this publication at any time without notice.

The products described in this document are not intended for use in implantation or other life support applications where malfunction may result in injury or death to persons. The information contained in this document does not affect or change Lenovo product specifications or warranties. Nothing in this document shall operate as an express or implied license or indemnity under the intellectual property rights of Lenovo or third parties. All information contained in this document was obtained in specific environments and is presented as an illustration. The result obtained in other operating environments may vary. Lenovo may use or distribute any of the information you supply in any way it believes appropriate without incurring any obligation to you.

Any references in this publication to non-Lenovo Web sites are provided for convenience only and do not in any manner serve as an endorsement of those Web sites. The materials at those Web sites are not part of the materials for this Lenovo product, and use of those Web sites is at your own risk. Any performance data contained herein was determined in a controlled environment. Therefore, the result obtained in other operating environments may vary significantly. Some measurements may have been made on development-level systems and there is no guarantee that these measurements will be the same on generally available systems. Furthermore, some measurements may have been estimated through extrapolation. Actual results may vary. Users of this document should verify the applicable data for their specific environment.

© Copyright Lenovo 2024. All rights reserved.

This document, LP1521, was created or updated on December 8, 2023.

Send us your comments in one of the following ways:

- Use the online Contact us review form found at: https://lenovopress.lenovo.com/LP1521
- Send your comments in an e-mail to: comments@lenovopress.com

This document is available online at https://lenovopress.lenovo.com/LP1521.

Trademarks

Lenovo and the Lenovo logo are trademarks or registered trademarks of Lenovo in the United States, other countries, or both. A current list of Lenovo trademarks is available on the Web at https://www.lenovo.com/us/en/legal/copytrade/.

The following terms are trademarks of Lenovo in the United States, other countries, or both:

Lenovo®

AnyBay®

Lenovo Services

ThinkAgile®

ThinkSystem®

TruDDR4

XClarity®

The following terms are trademarks of other companies:

Intel® and Xeon® are trademarks of Intel Corporation or its subsidiaries.

Microsoft®, Hyper-V®, PowerShell, Windows Server®, and Windows® are trademarks of Microsoft Corporation in the United States, other countries, or both.

Other company, product, or service names may be trademarks or service marks of others.