
FLOOR BOXES



STANDARDS, 2014 NATIONAL ELECTRICAL CODE®

GENERAL INFORMATION

RACO® floor boxes are ideally suited for heavy floor traffic applications, such as shopping malls, retail stores, banks and schools. Floor boxes are installed in poured concrete floors and are fed with conduit. RACO's complete line includes both single service and three-service (power and voice/data) floor boxes, which are available in cast iron, stamped steel and PVC plastic. Floor box covers and carpet flanges are offered in brushed brass and textured thermoplastic in two designer colors, ivory and gray. RACO floor boxes:

- Are used in branch circuit wiring
- Accommodate wiring devices such as receptacles for voice/data
- Provide excellent protection for wiring system or devices
- Must be closed with a cover
- Permit access to conductors for maintenance

NON-ADJUSTABLE STYLE FEATURES

This type of box has no means for adjustment. It is usually installed in wooden floors or used for retro-fit in concrete:

RACO quality non-adjustable floor boxes feature:

- Rugged cast iron for strength and ground continuity
- Factory-installed ground wire
- Simple one-piece floor box design offers flexibility for power outlet or voice/data outlets
- Conveniently positioned conduit entries are tapped and plugged

FULLY-ADJUSTABLE FLOOR BOX FEATURES

This type of box has leveling screws for height and leveling adjustments to be made before the concrete is poured, and final leveling adjustments after the concrete is poured. The maximum leveling adjustment is a 7° tilt.

Fully-adjustable floor boxes feature:

- Concrete-tight floor boxes for use in power or voice/data
- Cast Iron boxes classified as watertight and concrete-tight, typically used below grade where excessive moisture is present.
- · Choice of materials stamped steel or cast iron
- Cast iron floor box including factory installed ground wire, and multiple gang boxes with one ground wire per gang
- Multiple gang boxes provided with low voltage partitions
- Ample wiring space for any combination of power outlet or voice/data outlets

STANDARD MATERIALS

- Nonmetallic floor box is made of heavy-duty PVC (Polyvinyl chloride) compound. Base material is recycled
- Steel floor boxes are made of .0625 inch thick steel
- Cast iron floor boxes are made from cast iron having a high tensile strength
- Solid brass covers and carpet flanges
- Nonmetallic floor box covers and carpet flanges are made of high strength thermoplastic (ABS)

STANDARD FINISHES

- Natural gray finish on nonmetallic floor box
- Nonmetallic floor box covers and carpet flanges are available in gray powder coat paint finish
- Steel boxes have a zinc coating
- Cast iron floor boxes have a gray powder coat paint finish
- Solid brass covers and carpet flanges have a brushed finish

COMPLIANCES

Floor boxes are subject to the same code require ments and minimum conductor fill requirements as other boxes. RACO floor boxes carry the following compliances:

- UL Standard 514-A
- Boxes are listed for their Electrical Applications (Electrical Codes), UL Green Book
- Federal Manufacturer's number 28488

REFERENCE DATA

 Minimum wiring capacity calculation can be found on pages A8 of this catalog

FLOOR BOX INSTALLATION

Installing a fully-adjustable floor box in a poured concrete floor: RACO provides with all box assemblies or flanges a metallic concrete cover. The concrete cover permits pouring concrete to the top of the box. The cover is then easily removed after the pour. To install the box:

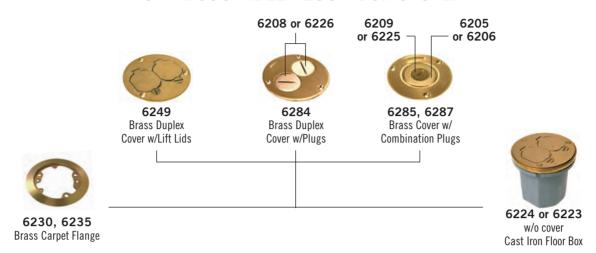
- Locate box and install conduit in accordance with local codes
- Secure box to reinforcing bar (mesh)
- Make pre-pour height and leveling adjustments
- · Grease inside of cement cover and install on box
- · Grease outside of cement cover
- Apply bead of grease on exposed portion of adjusting collar
- Tape cement cover to box
- · Pour concrete
- After the concrete has set, remove the concrete cover
- Pull wires and install wiring device
- Make final pour adjustments, and grout around the box if required
- Install cover plates and/or accessories



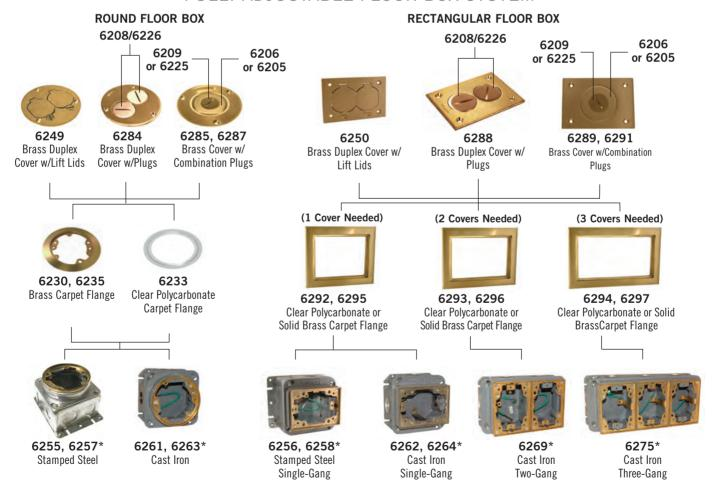
SUMMARY OF THE MOST OFTEN REQUESTED SECTIONS OF THE 2014 NATIONAL ELECTRICAL CODE®	HOW RACO® PRODUCTS HELP COMPLETE THE INSTALLATION
210-52 (a) Dwelling Unit Receptacle Outlets - General Provisions. In every kitchen, family room, dining room, living room, parlor, library, den, sun room, bedroom, recreation room, or similar room or area of dwelling units, receptacle outlets shall be installed so that no point along the floor line in any wall space is more than 6 feet, measured horizontally, from an outlet in that space, including any wall space 2 feet or more in width and the wall space occupied by fixed panels in exterior walls, but excluding sliding panels in exterior walls. The space afforded by fixed room dividers, such as freestanding bar-type counters or railings, shall be included in the 6-foot measurement.	Every 6 feet along the wall surface there should be a receptacle outlet regardless of the room within the dwelling. The purpose of this Article is to eliminate extension cords that are used within the dwelling. Electrically overloaded extension cords are often a source of fires. Installation of a RACO floor box may help alleviate the need for extension cords by locating receptacles where no wall outlets are installed. Receptacle outlets in floors can be counted as part of the required number of receptacles if they are within 18 inches of the wall.
250-146 Connecting Receptacle Grounding Terminal to Box. An equipment bonding jumper shall be used to connect the grounding terminal of a grounding-type receptacle to a grounded box. Exception (c): Floor boxes designed for and listed as providing satisfactory ground continuity between the box and the device.	All RACO floor boxes are designed and listed for having ground continuity without an equipment bonding jumper. RACO does provide on all of its cast floor boxes a factory-installed ground wire.
314.27(B) Outlet Boxes —Floor Boxes. Boxes listed specifically for this application shall be used for receptacles located in the floor. Exception: Boxes located in elevated floors of show windows and similar locations where the authority having jurisdiction judges them to be free from physical damage, moisture, and dirt.	Only boxes that are UL Listed for the application may be fastened into the floor.
800.133 (A) (1) (d) Installation of Communications Wires, Cables, and Equipment — Electric Light or Power Circuits. Communications conductors shall not be placed in any raceway, compartment, outlet box, junction box, or similar fitting with conductors of electric light or power circuits or Class 1 circuits.	This section applies when power and voice/data are brought to one enclosure. A means of dividing the wiring is required. Voltage dividers are available for the following floor box types: PVC floor box and rectangular fully-adjustable.

QUICK SELECTION GUIDE

NON-ADJUSTABLE FLOOR BOX SYSTEM

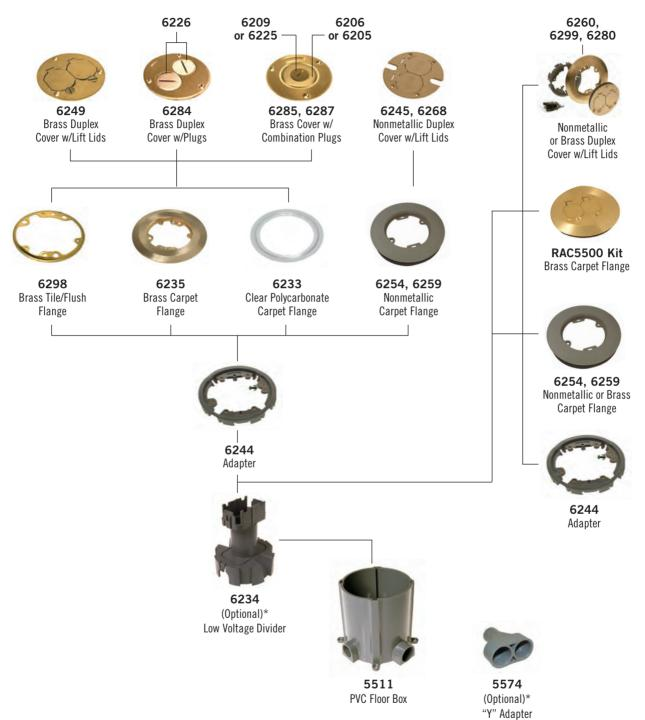


FULLY-ADJUSTABLE FLOOR BOX SYSTEM



^{*} Included brass tile ring must be removed and discarded before installation of brass carpet flanges. Polycarbonate flanges are installed between box and included brass ring.

PVC FLOOR BOX SYSTEM



^{*} Nonmetallic Box – Multi-Service Option: A voltage separation units allows the nonmetallic box to be used for telephone/data service as well as power. As shown, the unit has two pieces. The lower portion has openings on opposite sides for power wires and ramps on the other two sides for telephone/data wires. Power wires run inside tube and attach to duplex receptacle. Telephone/data wires run outside of tube and pass through grommet(s) in the cover.

Before installing lower part of voltage separation unit, cut off the same amount from the tube as you cut off the box. Complete the installation of the carpet flange, duplex receptacle and cover.

FOR CONCRETE POUR - NONMETALLIC







6234



5574



6244

APPLICATIONS

- Used in branch circuit wiring
- Accommodate wiring devices for various receptacles
- Permit access to conductors for maintenance

GENERAL FEATURES

- RACO® Nonmetallic floor box has been engineered from the inside out with features that reduce installation time and offer increased capabilities from one box in power, voice and data
- Hubbell® nonmetallic floor boxes are economical to install and easy to level off
- A wide choice of cover materials and finishes are available
- 3" minimum pour depth

LOW VOLTAGE DIVIDER FEATURES

- Installs inside 5511 floor box for multiservice applications. Use separate conduit runs for power and voice/data cables
- Accepts Hubbell® standard duplex receptacles or 15A Twist-Lok® duplex receptacles (HBL 4700 series)
- Power capacity 19.6 cubic inches plus 2.40 cubic inches per inch of tube

CAT. #	DESCRIPTION		UPC BAR CODE
Round F	loor Box and Accessories — Nonmetallic		
5511	19.5 Cu. In. Capacity per Inch of Height, 2 - 1" and 3/4" openings.	1	_
	Temporary Cover and (4) Reducer/Closer Plugs Included		
6234	Voltage Separation Unit, Optional	4	_
5574	3/4" Y Adapter, PVC	10	_
6244	Adapter Ring for all Nonmetallic and Brass Flanges	10	_

ADAPTER RING FEATURES

- High-strength rigid non-corrosive PVC construction
- Large capacity box: 100 cubic inches of volume (before cut)
- Molded T-slots permit the adapter ring to be secured to the box no matter where the box has been cut
- One-piece box with pre-molded conduit
 hubs
- RACO® Y-Adapter permits two parallel feeds of 3/4" conduit, or feed in/out of the same side

COMPLIANCE

• (L) 514A

FLOOR BOX KITS, COVERS AND FLANGES

NONMETALLIC/ROUND











6260

6299

6233

6245, 6268

6254, 6259

CAT.#	DESCRIPTION		STD. PKG.	UPC BAR CODE
Floor Box	Cover Assembly Kits — Nonmetallic			
6260	Adapter, Nonmetallic Ivory Carpet Flange, Ivory Duplex Cover - Kit	6-1/2"	10	11111111
6299	Adapter, Nonmetallic Gray Carpet Flange, Gray Duplex Cover - Kit	6-1/2"	10	11111111
Replacer	nent Covers and Carpet Flanges — Nonmetallic			
6233	Clear Polycarbonate Carpet Flange	5-1/4"	15	IIIIIIII
6245	Ivory Nonmetallic Duplex Cover with Lift Lids	_	10	—
6268	Gray Nonmetallic Duplex Cover with Lift Lids	_	10	_
6254	Ivory Nonmetallic Carpet Flange	6-1/4"	10	_
6259	Gray Nonmetallic Carpet Flange	6-1/4"	10	—

APPLICATIONS

 RACO® Nonmetallic floor box covers and flanges provide a quick, simple method of completing floor box installation on carpeted floor

PRODUCT FEATURES

- RACO® Nonmetallic carpet flanges and covers are available in gray or in ivory finish
- Covers are outfitted with duplex flaps that automatically close when not in use, preventing breakage and eliminating a potential trip hazard
- Cover design keeps debris out when receptacles are not in use
- Hubbell® RACO® carpet flanges and covers install quickly and easily with provided screws
- 3-service floor box cover with duplex flap, two 1/2" diameter low-voltage knockouts. Each low-voltage knockout can accommodate up to (1) 25 pair telephone cable or (1) 50 wire data communication cable NOTE: Brass cover is not 3-service

COMPLIANCE

• **(L)** 514A

FLOOR BOX COVERS AND FLANGES



APPLICATIONS

 Floor box flanges and covers are used to complete floor box installations on either carpet or tile

PRODUCT FEATURES

- Brass floor box covers are designed to be used with round RACO® carpet and tile flanges and RACO round full adjustable stamped steel and cast iron floor boxes
- Flanges are designed to be installed to RACO adapter ring, catalog number 6244
- 6230 is not designed to work with RACO 5511 nonmetallic floor box
- 6230 and 6235 are not designed to be used with RACO 6220
- Hubbell® RACO® carpet flanges, tile flanges and covers install quickly and easily with provided screws
- Order of installation:
 - 1. Install RACO floor box
 - 2. Install nonmetallic adapter ring (if round 5511 nonmetallic box is used)
 - 3. Install device to box or 6244 adapter
 - 4. Install carpet or tile flange
 - 5. Install cover to carpet or tile flange

COMPLIANCES

• **(**) File E195978

CATALOG #	DESCRIPTION	CARPET FLANGE 0.S. DIAMETER	STD. PKG.	BAR CODE
Round, Solid	d Brass Floor Box Cover Kit			
RAC5500KIT	Round, Brass Cover Kit	6-1/14"	10	IIIIIIII
6280	Brass Carpet Flange, Adapter and Duplex Cover Kit	6-1/2"	10	

CAT. #	DESCRIPTION		BAR CODE
3-7/8" D	ia., Round Covers – Brass		
6249	Brass Duplex Cover with Lift Lids	40	IIIIIIII
6284	Brass Duplex Cover with 2, 1-1/2" Threaded Plugs	40	IIIIIIII
6285	Brass Cover with 2-1/8" x 1" Combination Plugs	40	IIIIIIII
6287	Brass Cover with 2-1/8" x 3/4" Combination Plugs	40	IIIIIIII

CAT. #	DESCRIPTION	CARPET FLANGE 0.S. DIAMETER	STD. PKG.	BAR CODE
Carpet F	langes			
6230	Brass Carpet Flange, Mop-tight	5-1/4"	10	IIIIIIII
6235	Brass Carpet Flange*	6-1/4"	10	

*6235 not UL Listed

CAT.#	DESCRIPTION	TILE FLANGE O.S. DIAMETER	STD. PKG.	BAR CODE
Tile Flan	ge			
6298	Brass Tile/Flush Application Flange	4-3/16"	15	IIIIIIII

CAT. #	DESCRIPTION		STD. PKG.	BAR CODE
Flush Ca	p Rings			
6205	Brass, for 1" Plug	2-1/8"	30	IIIIIIII
6206	Brass, for 3/4" Plug	2-1/8"	30	



FLOOR BOXES FOR WOOD FLOORS





6224

6223

047 #	THREADE	ED / HUBS	CUBIC	STD.	UPC
CAT.#	SIDE	BOTTOM	INCHES	PKG.	BAR CODE
Duplex F	Receptacle Assembly				
6224	_	2-1/2"	18.5 (303.1 cm ³)	4	IIIIIIIII
Floor Box	X				
6223	_	2-1/2"	18.5 (303.1 cm³)	4	IIIIIIII

APPLICATIONS

- RACO® wood floor boxes provide flush service for power or voice/data
- Non-adjustable floor boxes may be used in wood or concrete floors and are suitable for carpet, tile or wood floor applications

PRODUCT FEATURES

- Boxes are non-adjustable
- Cast iron, water-tight
- Gray powder coat paint inside and out for additional corrosion resistance
- 1/2" and 3/4" threaded conduit openings are standard; all bottom openings are accessible
- If floor covering is used, discard included brass flush ring and replace with RACO® 6230 or 6235 brass carpet flange
- RACO® 6224 includes box, 6249 brass duplex cover with lift lids, and brass tile flange. Receptacle is not included
- RACO® 6223 for use with any RACO 3-7/8" diameter brass cover (6249, 6284, 6285, 6287). Cover must be ordered separately, brass tile flange included

COMPLIANCE

• (II) File E195978

FOR WOOD SUB FLOORS

FLOOR BOX ASSEMBLIES





6236











5236

6500BR, 6500NI

6239BP

6239NI, 6239SS

6239BK 6

6RF151SR

APPLICATIONS

 Floor box kits are used to complete floor box installations on either carpet, tile, or wood floors

PRODUCT FEATURES: 6236 AND 5236

- back wiring clamp type terminals accepts up to #10 wire
- 15A, 125V tamper resistant receptacle
- Brass finish cover plate is .058" thick, and 2-3/4" wide x 4-1/2" long
- 6236 includes 3-1/2" deep box

PRODUCT FEATURES: 6500BR ANS 6500NI

- Contains low profile, 15A 125V tamper resistant receptacle
- Adjustable up to 3/4"

PRODUCT FEATURES: 6239BP, 6239NI, 6239SS AND 6239BK

- · Can be used for power/data
- 15A, 125V tamper resistant receptacle
- Removable neoprene gaskets allow for independant use of either side of the receptacle with cover closed
- Recessed receptacle minimizes plug protrusion
- Height accessible adjustments after box is mounted

PRODUCT FEATURES: 6RF1515R

- Has solid brass cover and flange
- 15A, 125V tamper resistant receptacle
- Self leveling, easy screw fastening

COMPLIANCES

- **(**I) File E195978
- (F)
- c(0) us (6500BR & 6500NI only)

0.47 #		KNOCKOUTS		CUBIC	STD.	BAR
CAT.#	SIDE CONDUIT	SIDE CONDUIT	BOTTOM	INCHES	PKG.	CODE
Receptac	cle-Display Type – F	or Use in Dry Locations, E	Brass Finish Cover Plate and	Threade	ed Plug	7
5236	_	_	_	_	6	IIIIIIII
Floor Box Box for Nor		asket, Brass Finish	Cover Plate & Thread	led Plu	g – <i>F</i>	loor
6236	2 - 1/2"	4 - 1/2"	1 - 1/2"	18.0 (295 cm³)	4	IIIIIIII
Rectangu	ılar, Metallic Floor I	Box Kit — Brass Finish	or Nickel Finish Cover Plate)		
6500BR	2 - 1/2"	4 - 1/2"	_	18.5 (303.1 cm³)	10	IIIIIIII
6500NI	2 - 1/2"	4 - 1/2"	_	18.5 (303.1 cm ³)	10	IIIIIIII

CAT.#	DESCRIPTION	CU. In.	STD. PKG.	BAR Code
Round, R	ecessed Floor Boxes — Brass, Nickel, Stainless or Black Finish			
6239BP	Round, Brass Finish	28.0 (458.9 cm³)	10	IIIIIIII
6239NI	Round, Nickel Finish	28.0 (458.9 cm³)	10	IIIIIIII
6239SS	Round, Stainless Steel Finish	28.0 (458.9 cm³)	10	IIIIIIII
6239BK	Round, Black Finish	28.0 (458.9 cm³)	10	IIIIIIII
Round, D	rop-In Floor Box — Nonmetallic with Brass Flange and Cover, for Power o	r Data		
6RF151SR	Round, Drop-in, Brass	16.0 (262.1 cm ³)	10	IIIIIIII

CAT. #	DESCRIPTION	STD. PKG.	BAR CODE
Replacem	ent Plug for Floor Box Assemblies		
RP6236BP	Replacement Plug for 5236/6236	50	IIIIIIII
RP6500BR	Replacement Plug for 6500BR	50	IIIIIIII
RP6500NI	Replacement Plug for 6500NI	50	IIIIIIII





ROUND FLOOR BOXES





6255, 6257

6261, 6263

OAT #	KNOCKOUTS / HUBS		MIN. Depth of	BEFORE Pour ext.	AFTER POUR	CUBIC	STD.	UPC Bar
CAT.#	SIDE	BOTTOM	POUR	HT. ADJUST.	ADJUST.	INCHES	PKG.	CODE
Fully-Adj	ustable Floor B	ox — Stamped Ste	el					
6255	2 - 1/2", 2 - 3/4" 2 - 1", 2 - 1-1/4"	3 - 1/2", 2 - 3/4"	4"	1-1/4"	3/8"	54.0 (884.8 cm³)	4	IIIIIIII
6257	6 - 1/2", 4 - 3/4"	3 - 1/2"	3"	1-1/4"	3/8"	37.3 (611.2 cm³)	4	IIIIIIII
Fully-Adj	ustable Floor B	ox — Cast Iron						
6261	4 - 3/4"		3-3/4"	1-1/4"	3/8"	33.0 (540.7 cm³)	4	IIIIIIII
6263	4 - 3/4"	_	3"	1-1/4"	3/8"	30.0 (491.5 cm³)	4	IIIIIIII

APPLICATIONS

- Round floor boxes provide flush service for power or voice/data
- Floor boxes may be used for carpet or tile floor applications

CAST IRON FLOOR BOX PRODUCT FEATURES

- Cast iron, water-tight body, fully adjustable
- Grav powder coat paint inside and out for additional corrosion resistance
- 3/4" threaded conduit openings are standard

STAMPED STEEL FLOOR BOXES **PRODUCT FEATURES**

- Stamped steel, concrete-tight, fully adjustable
- · Zinc coated finish
- 1/2", 3/4", 1" and 1-1/4" knockouts; all bottom knockouts are accessible

GENERAL PRODUCT FEATURES

- Brass tile flange provided with box
- RACO® 6236 or 6235 carpet flange must be ordered separately (included brass tile ring must be discarded before installing carpet flange)
- RACO® 6249, 6284, 6285, 6287 brass cover must be ordered separately
- Interior and exterior leveling screws permit adjustment to meet finished floor
- Disposable concrete cap to prevent the entry of concrete during pour included

COMPLIANCES

• **(4)** File E195978

FOR CONCRETE POUR

RECTANGULAR FLOOR BOXES





6256, 6258

6262, 6264

APPLICATIONS

- RACO® rectangular series floor boxes are ideally suited for heavy floor traffic applications, such as malls, department stores, banks and schools
- Floor boxes are installed in poured concrete floors and are fed with conduit
- RACO® floor boxes are used in branch circuit wiring

CAST IRON FLOOR BOX PRODUCT FEATURES

- · Cast iron, water-tight body, fully adjustable
- Gray powder coat paint inside and out for additional corrosion resistance
- 3/4" threaded conduit openings are standard

STAMPED STEEL FLOOR BOXES PRODUCT FEATURES

- Stamped steel, concrete-tight, fully adjustable
- · Zinc coated finish

GENERAL PRODUCT FEATURES

- Brass tile flange provided with box
- RACO® 6292 or 6295 carpet flange must be ordered separately
- RACO® 6250, 6288, 6289 or 6291 brass cover must be ordered separately
- Interior and exterior leveling screws permit adjustment to meet finished floor
- Disposable concrete cap to prevent the entry of concrete during pour included

COMPLIANCES

• (L) File E195978

CAT #	KNOCKOUTS		MIN. Depth of	BEFORE Pour ext.	AFTER POUR Int. Final	CUBIC	STD.	UPC Bar
CAT. #	SIDE	воттом	POUR	HT. ADJUST.	ADJUST.	INCHES	PKG.	CODE
Single-G	ang Fully-Adjus	table Floor Box	- Stamped	l Steel				
6256	2 - 1/2", 2 - 3/4" 2 - 1", 2 - 1-1/4"	3 - 1/2", 2 - 3/4"	4"	1-1/4"	3/8"	54.0 (884.8 cm³)	4	IIIIIIII
6258	6 - 1/2", 4 - 3/4"	3 - 1/2", 2 - 3/4"	3"	1-1/4"	3/8"	37.3 (611.2 cm³)	4	IIIIIIII
Single-G	ang Fully-Adjus	table Floor Box	- Cast Iro	7				
6262	4 - 3/4"		3-3/4"	1-1/4"	3/8"	33.0 (540.7 cm³)	4	IIIIIIII
6264	4 - 3/4"	_	3"	1-1/4"	3/8"	30.0 (491.5 cm³)	4	IIIIIIII



RECTANGULAR FLOOR BOXES





6269 6275

0.17 #	THREADED / HUBS		MIN.	BEFORE	AFTER POUR	CUBIC INCHES	STD.	UPC
CAT. #	SIDE	BOTTOM	DEPTH OF Pour	POUR EXT. Ht. adjust.	INT. FINAL Adjust.	(CM³)	STD. PKG.	BAR Code
Two-Gan	g Fully-A	djustable	Floor Box	– Cast Iron				
6269	6 - 3/4"	_	3-3/4"	1-1/4"	5/8"	36.5 ea. Gang (598.0 cm³)	1	_
Three-Ga	ng Fully-	Adjustable	e Floor Bo	x — Cast Iron				
6275	8 - 3/4"	_	3-3/4"	1-1/4"	5/8"	34.8 Mid Gang (570.2 cm³) 36.5 End Gang (598.1 cm³)	1	_

APPLICATIONS

- RACO® rectangular series floor boxes are ideally suited for heavy floor traffic applications, such as malls, department stores, banks and schools
- Floor boxes are installed in poured concrete floors and are fed with conduit
- RACO® multiple-gang rectangular floor box series may be used for both single-service and three-service (power and voice/data) applications
- RACO® floor boxes are used in branch circuit wiring

CAST IRON FLOOR BOX PRODUCT FEATURES

- Cast iron, water-tight body, fully adjustable
- Gray powder coat paint inside and out for additional corrosion resistance
- Interior and exterior leveling screws permit adjustment to meet finished floor
- Removable partitions included to meet larger capacity requirements on two and three gang boxes
- Disposable concrete cap to prevent the entry of concrete during the pour included
- 3/4" threaded conduit openings are standard
- RACO® 6250, 6288, 6289 or 6291 brass cover must be ordered separately

COMPLIANCES

• **(III)** File E195978

FLOOR BOX COVERS AND FLANGES



APPLICATIONS

 RACO® rectangular floor box brass covers and flanges are used to complete floor box installations

PRODUCT FEATURES

- Rectangular brass covers are used with RACO single-gang, two-gang, and threegang rectangular floor boxes
- Covers are 3" wide x 4-5/32" long
- Cover screw centers are 3-5/32" x 2-1/8"
- Rectangular carpet flanges are available in brass or clear polycarbonate

COMPLIANCES

• **(**) File E195978

CAT. #	DESCRIPTION		UPC Bar Code
Rectange	ular Floor Box Covers – Brass		
6250	Brass Duplex Cover with Lift Lids	40	IIIIIIII
6288	Brass Duplex Cover with 2, 1-1/2" Threaded Plugs	40	IIIIIIII
6289	Brass Cover with 2-1/8" x 1" Combination Plugs	40	IIIIIIII
6291	Brass Cover with 2-1/8" x 3/4" Combination Plugs	40	IIIIIIII

CAT.#	DESCRIPTION	STD. PKG.	UPC Bar Code
Rectangu	ılar Carpet Flanges — Polycarbonate and Brass		
6292	Single-Gang, Brass	20	IIIIIIIII
6295	Single-Gang, Clear Polycarbonate	10	IIIIIIII
6293	Two-Gang, Brass	10	_
6296	Two-Gang, Clear Polycarbonate	10	_
6294	Three-Gang, Brass	10	IIIIIIII
6297	Three-Gang, Clear Polycarbonate	15	_



ACCESSORIES AND REPLACEMENT COVERS













6209, 6225

6208, 6226

6205, 6206

6228

6237

APPLICATIONS

6238

CAT.#	DESCRIPTION	THREAD Type	FITS RACO® Brass Cover	STD. PKG.	UPC Bar Code
Abandon	Plugs – Brass				
6209	3/4" Crowned, Slotted Plug	_	6287, 6291	30	IIIIIIII
6225	1" Crowned, Slotted Plug	_	6285, 6289	20	11111111
6226	1-1/2" Flush Slotted Plug	Fine	6284, 6288	25	11111111
6208	2-1/8" Flush Slotted Plug	Fine	6284, 6288	30	ШШ
6206	2-1/8" Flush Cap Ring for 3/4" Plug	_	6287, 6291	30	HIIIIII
6205	2-1/8" Flush Cap Ring for 1" Plug	_	6285, 6289	30	IIIIIIII

CAT. #	DESCRIPTION	THREAD Type	FITS RACO® Brass Cover	STD. PKG.	UPC Bar Code
Abandon	Plugs – Brass				
6209	3/4" Crowned, Slotted Plug	_	6287, 6291	30	11111111
6225	1" Crowned, Slotted Plug	_	6285, 6289	20	11111111
6226	1-1/2" Flush Slotted Plug	Fine	6284, 6288	25	IIIIIIII
6208	2-1/8" Flush Slotted Plug	Fine	6284, 6288	30	11111111
6206	2-1/8" Flush Cap Ring for 3/4" Plug	_	6287, 6291	30	11111111
6205	2-1/8" Flush Cap Ring for 1" Plug	_	6285, 6289	30	11111111

	1 0 1		,
	for replacement in brass covers		
•	Split nozzle for 2-1/8" threaded co	over	
	consists of interlocking halves tha	it prov	/ide
	a protective housing when assemb	bled.	
	The nozzle may be easily installed		out
	removing an electrical plug from o	cord.	
	Nozzle is brass colored plastic		

• Brass abandon plugs are sold separately

CAT.#	DESCRIPTION	STD. PKG.	UPC Bar Code
Replacer	nent Cover Flange and Adjustable Collars		
6228	Rectangular Cover Flange	15	_
6237	Rectangular Single-Gang Replacement Ajdustable Collar	10	_
6238	Round Replacement Adjustable Collar	4	_

SERVICE PEDESTALS AND ACCESSORIES



SERVICE PEDESTALS APPLICATIONS

- RACO® above-the-floor pedestals satisfy most service requirements
- These are the traditional metallic pedestals, offered as component parts to satisfy any combination of power or voice/data requirements

PRODUCT FEATURES

- Service pedestal housing die cast aluminum frame, aluminum housing
- Stainless steel face plates

PEDESTAL CAPACITY CHART

 (Power or voice/data devices) In certain cases, the pedestal will accommodate two receptacles. In other cases, a device may be too deep, and the maximum capacity is one receptacle

CAT.#	DESCRIPTION	STD. PKG.	UPC BAR CODE
Low-Prof	ile Service Pedestal Housing — Single Service for Power or Voice/Data		
6300	Frame Housing, 3/4" Chase Nipple, w/o Plates	4	IIIIIIII
6301	Frame Housing, 1" Chase Nipple, w/o Plates	4	11111111

CAT.#	DESCRIPTION		
Face Pla	tes		
6310	Rectangular Cover Flange	25	IIIIIIII
6311	Telephone Bushing with 1.00" ID and (2) 3/8" KO for Coaxial	25	IIIIIIII
6312	Single Receptacle Plate with 1.39" Opening	25	IIIIIIII
6313	Duplex Receptacle Plate	25	IIIIIIII
6314	Decorator Style Receptacle Plate	25	IIIIIIII
6315	Aluminum Plate with 1.11" KO	25	

MAX. # OF RECEPT.	DESCRIPTION	PLATE(S) QTY.	REQUIRED RACO® CAT.#
Voice/Dat	a Combinations		
1	Duplex Jack Outlet	1	6313, 6310
1	Decorator Style of Telephone Outlet	1	6314, 6310
2	Decorator Style of Coaxial Outlet	2	6314
0	Bushed Opening	1	6311, 6310
Power Co	mbinations		
2	Duplex Receptacles	2	6313
1	GFCI Receptacles	1	6314, 6310
1	Surge Duplex Receptacles	1	6314, 6310
2	Decorator Receptacles	2	6314
2	Single Receptacles	2	6312

DETAILED DRAWINGS





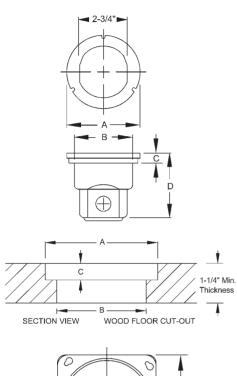
Cast Iron Floor Boxes - Non Adjustable - Floor Cut-out Dimensions			
CATALOG Number	A	В	C*
6224	4-3/16"	3-7/16"	5/8"

* If floor covering is used, vary counter bore depth accordingly.

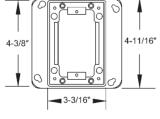
NOTE: Minimum floor thickness is 1-1/4". You may need to add support under the floor around the floor box opening.

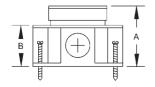
Round Floor Boxes - Adjustable			
CATALOG Number	A (MIN.)	A (MAX.)	В
6263	2.86"	3.19"	1.69"
6257	2.91"	3.29"	1.69"
6251	3.09"	3.47"	1.94"
6255	3.88"	4.26"	2.71"

Single Gang Floor Boxes - Adjustable				
CATALOG Number	A (MIN.)	A (MAX.)	В	
6264	2.88"	3.26"	1.81"	
6258	2.81"	3.19"	1.81"	
6262	3.19"	3.57"	2.06"	
6256	3.90"	4.28"	2.83"	



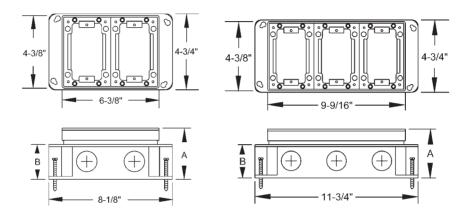
	4-11/16"
B B I	A
4-3/8"	4-11/16"



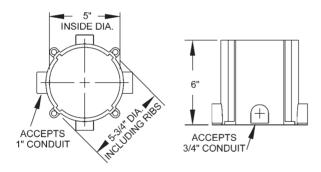


FLOOR BOXES

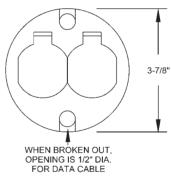
Multi-gang Floor Boxes - Adjustable			
CATALOG Number	A (MIN.)	A (MAX.)	В
6269	3.44"	4.07"	2.10"
6275	3.44"	4.07"	2.10"



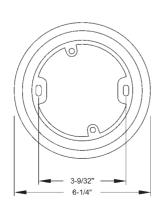
NONMETALLIC FLOOR BOX



REPLACEMENT COVERS



REPLACEMENT CARPET FLANGES



SERVICE PEDESTAL

